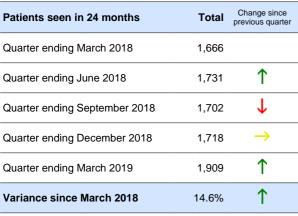


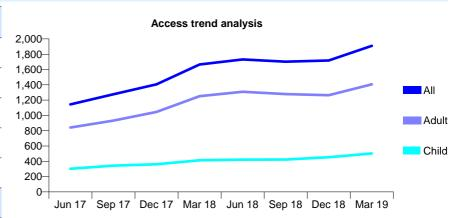
Q49 - Vital Signs At a Glance Contract Report for 100172/0000 - Year end March 2019

Name or company name	No.1 Victoria Terrace Ltd
Contract type name	PDS Contract
Purpose of contract	General
Contract start date	01/07/2016
Contract end date	31/03/2021

18/19 Contracted general activity (UDA)	4,640
Carry forward general activity (UDA)	-40
18/19 Contracted orthodontic activity (UOA)	0
Carry forward orthodontic activity (UOA)	0
Baseline contract value	£102,839.15

ACCESS*

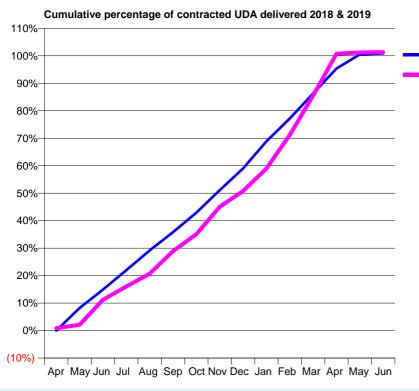




2018

2019

ACTIVITY



	Adjusted Scheduled Activity (UDA)				
Month	2018	2019			
April	0	40			
May	382	99			
June	692	519			
July	1,020	745			
August	1,354	962			
September	1,662	1,341			
October	1,992	1,629			
November	2,372	2,090			
December	2,737	2,356			
January	3,196	2,738			
February	3,582	3,304			
March	4,004	3,968			
April	4,425	4,676			
May	4,664	4,698			
June	4,680	4,701			

	Quantity	Base Number	Contract	AT	Region	England
% of FP17s for the same patient ID Re-attending within 3 months - Children	22	563	3.9%	10.0%	12.3%	11.8%
% of FP17s for the same patient ID Re-attending within 3 months - Adults	144	1,285	11.2%	14.3%	15.9%	15.7%
% of FP17s for the same patient ID Re-attending between 3 & 9 months - Children	251	563	44.6%	57.4%	60.2%	58.9%
% of FP17s for the same patient ID Re-attending between 3 & 9 months - Adults	326	1,285	25.4%	52.4%	53.0%	50.8%
% of FP17s for Band 1 Urgent Courses	105	1,883	5.6%	8.2%	9.1%	9.1%
% of FP17s Relating to Free Repair or Replacements	31	1,883	1.6%	1.1%	1.0%	0.8%
% of FP17s Relating to Continuations	30	1,883	1.6%	1.2%	1.0%	0.9%
% of Patients satisfied with the dentistry they have received	1	1	N/A	94.3%	93.2%	92.5%
% of Patients satisfied with the time they had to wait for an appointment	1	1	N/A	90.9%	88.1%	87.0%

^{*} This is based on patients treated on this contract for their most recent course of treatment.



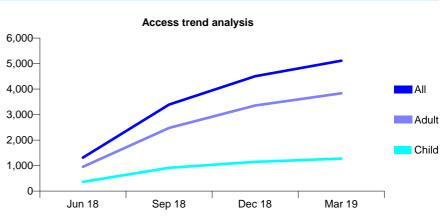
Q49 - Vital Signs At a Glance Contract Report for 100662/0000 - Year end March 2019

Name or company name	Genix Healthcare Ltd
Contract type name	GDS Contract
Purpose of contract	General
Contract start date	01/04/2018
Contract end date	

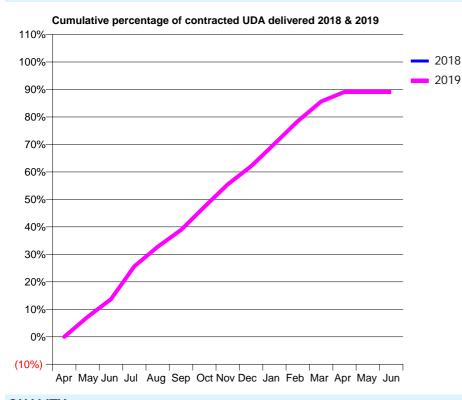
18/19 Contracted general activity (UDA)	21,849
Carry forward general activity (UDA)	0
18/19 Contracted orthodontic activity (UOA)	0
Carry forward orthodontic activity (UOA)	0
Baseline contract value	£551,194.26

ACCESS*





ACTIVITY



Adjusted Scheduled Activity (UDA)					
Month	2018	2019			
April	0	0			
May	0	1,583			
June	0	2,987			
July	0	5,604			
August	0	7,157			
September	0	8,495			
October	0	10,324			
November	0	12,117			
December	0	13,561			
January	0	15,343			
February	0	17,143			
March	0	18,703			
April	0	19,474			
May	0	19,474			
June	0	19,468			

QUALITY						
	Quantity	Base Number	Contract	AT	Region	England
% of FP17s for the same patient ID Re-attending within 3 months - Children	93	2,048	4.5%	10.0%	12.3%	11.8%
% of FP17s for the same patient ID Re-attending within 3 months - Adults	493	5,836	8.4%	14.3%	15.9%	15.7%
% of FP17s for the same patient ID Re-attending between 3 & 9 months - Children	582	2,048	28.4%	57.4%	60.2%	58.9%
% of FP17s for the same patient ID Re-attending between 3 & 9 months - Adults	1,368	5,836	23.4%	52.4%	53.0%	50.8%
% of FP17s for Band 1 Urgent Courses	223	8,232	2.7%	8.2%	9.1%	9.1%
% of FP17s Relating to Free Repair or Replacements	86	8,232	1.0%	1.1%	1.0%	0.8%
% of FP17s Relating to Continuations	44	8,232	0.5%	1.2%	1.0%	0.9%
% of Patients satisfied with the dentistry they have received	1	2	N/A	94.3%	93.2%	92.5%
% of Patients satisfied with the time they had to wait for an appointment	2	2	N/A	90.9%	88.1%	87.0%

^{*} This is based on patients treated on this contract for their most recent course of treatment.



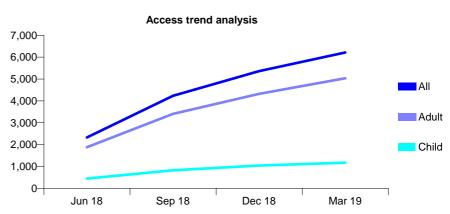
Q49 - Vital Signs At a Glance Contract Report for 100663/0000 - Year end March 2019

Name or company name	Genix Healthcare Ltd
Contract type name	GDS Contract
Purpose of contract	General
Contract start date	01/04/2018
Contract end date	

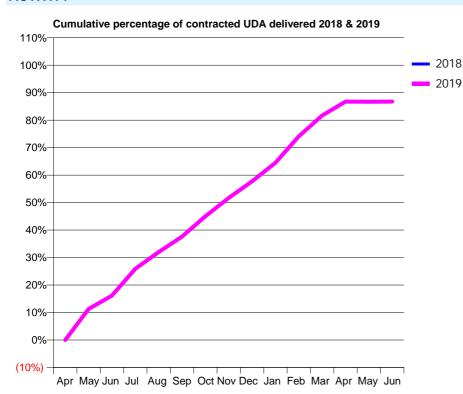
18/19 Contracted general activity (UDA)	21,849
Carry forward general activity (UDA)	0
18/19 Contracted orthodontic activity (UOA)	0
Carry forward orthodontic activity (UOA)	0
Baseline contract value	£551,194.26

ACCESS*





ACTIVITY



Adjusted Scheduled Activity (UDA)					
Month	2018	2019			
April	0	0			
May	0	2,468			
June	0	3,535			
July	0	5,667			
August	0	6,993			
September	0	8,223			
October	0	9,837			
November	0	11,304			
December	0	12,611			
January	0	14,094			
February	0	16,195			
March	0	17,846			
April	0	18,952			
May	0	18,943			
June	0	18,951			

	Quantity	Base Number	Contract	AT	Region	England
% of FP17s for the same patient ID Re-attending within 3 months - Children	60	1,852	3.2%	10.0%	12.3%	11.8%
% of FP17s for the same patient ID Re-attending within 3 months - Adults	642	8,036	8.0%	14.3%	15.9%	15.7%
% of FP17s for the same patient ID Re-attending between 3 & 9 months - Children	513	1,852	27.7%	57.4%	60.2%	58.9%
% of FP17s for the same patient ID Re-attending between 3 & 9 months - Adults	2,142	8,036	26.7%	52.4%	53.0%	50.8%
% of FP17s for Band 1 Urgent Courses	776	10,438	7.4%	8.2%	9.1%	9.1%
% of FP17s Relating to Free Repair or Replacements	125	10,438	1.2%	1.1%	1.0%	0.8%
% of FP17s Relating to Continuations	101	10,438	1.0%	1.2%	1.0%	0.9%
% of Patients satisfied with the dentistry they have received	3	3	N/A	94.3%	93.2%	92.5%
% of Patients satisfied with the time they had to wait for an appointment	3	3	N/A	90.9%	88.1%	87.0%

^{*} This is based on patients treated on this contract for their most recent course of treatment.



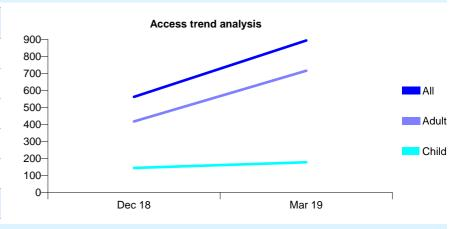
Q49 - Vital Signs At a Glance Contract Report for 100707/0000 - Year end March 2019

Name or company name	RLL LIMITED
Contract type name	PDS Contract
Purpose of contract	General
Contract start date	01/08/2018
Contract end date	30/09/2023

18/19 Contracted general activity (UDA)	5,750
Carry forward general activity (UDA)	0
18/19 Contracted orthodontic activity (UOA)	0
Carry forward orthodontic activity (UOA)	0
Baseline contract value	£187,091.20

ACCESS*

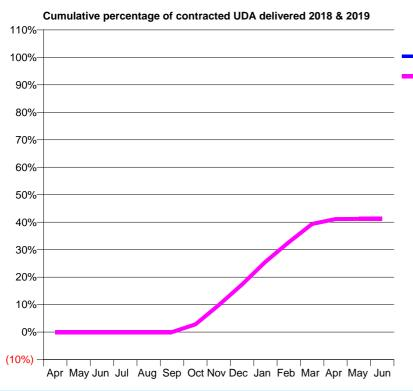
Patients seen in 24 months	Total	Change since previous quarter
Quarter ending March 2018	0	
Quarter ending June 2018	0	
Quarter ending September 2018	0	
Quarter ending December 2018	562	1
Quarter ending March 2019	894	1
Variance since March 2018	N/A	



2018

2019

ACTIVITY



Adjusted Scheduled Activity (UDA)			
Month	2018	2019	
April	0	0	
May	0	0	
June	0	0	
July	0	0	
August	0	0	
September	0	0	
October	0	161	
November	0	565	
December	0	997	
January	0	1,471	
February	0	1,881	
March	0	2,264	
April	0	2,366	
May	0	2,369	
June	0	2,369	

QUALITY

QO/LLITT						
	Quantity	Base Number	Contract	AT	Region	England
% of FP17s for the same patient ID Re-attending within 3 months - Children	6	201	3.0%	10.0%	12.3%	11.8%
% of FP17s for the same patient ID Re-attending within 3 months - Adults	62	817	7.6%	14.3%	15.9%	15.7%
% of FP17s for the same patient ID Re-attending between 3 & 9 months - Children	8	201	4.0%	57.4%	60.2%	58.9%
% of FP17s for the same patient ID Re-attending between 3 & 9 months - Adults	28	817	3.4%	52.4%	53.0%	50.8%
% of FP17s for Band 1 Urgent Courses	52	1,065	4.9%	8.2%	9.1%	9.1%
% of FP17s Relating to Free Repair or Replacements	15	1,065	1.4%	1.1%	1.0%	0.8%
% of FP17s Relating to Continuations	20	1,065	1.9%	1.2%	1.0%	0.9%
% of Patients satisfied with the dentistry they have received	0	0	N/A	94.3%	93.2%	92.5%
% of Patients satisfied with the time they had to wait for an appointment	0	0	N/A	90.9%	88.1%	87.0%

^{*} This is based on patients treated on this contract for their most recent course of treatment.



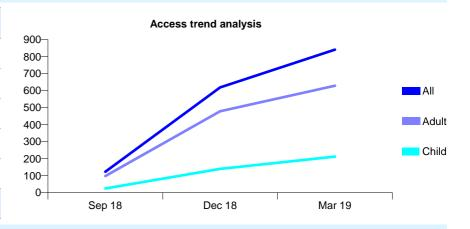
Q49 - Vital Signs At a Glance Contract Report for 100865/0000 - Year end March 2019

Name or company name	Mr M Hyder, Mr J Bedford and Mr B Lanesn
Contract type name	GDS Contract
Purpose of contract	General
Contract start date	01/09/2018
Contract end date	

18/19 Contracted general activity (UDA)	2,959
Carry forward general activity (UDA)	0
18/19 Contracted orthodontic activity (UOA)	0
Carry forward orthodontic activity (UOA)	0
Baseline contract value	£75,537.86

ACCESS*

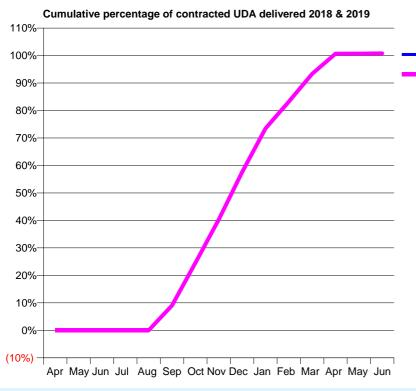
Patients seen in 24 months	Total	Change since previous quarter
Quarter ending March 2018	0	
Quarter ending June 2018	0	
Quarter ending September 2018	123	1
Quarter ending December 2018	619	1
Quarter ending March 2019	841	1
Variance since March 2018	N/A	



2018

2019

ACTIVITY



	Adjusted Scheduled Activi	ty (UDA)
Month	2018	2019
April	0	0
May	0	0
June	0	0
July	0	0
August	0	0
September	0	268
October	0	726
November	0	1,193
December	0	1,702
January	0	2,173
February	0	2,463
March	0	2,761
April	0	2,979
May	0	2,980
June	0	2,982

	Quantity	Base Number	Contract	AT	Region	England
% of FP17s for the same patient ID Re-attending within 3 months - Children	25	247	10.1%	10.0%	12.3%	11.8%
% of FP17s for the same patient ID Re-attending within 3 months - Adults	95	796	11.9%	14.3%	15.9%	15.7%
% of FP17s for the same patient ID Re-attending between 3 & 9 months - Children	18	247	7.3%	57.4%	60.2%	58.9%
% of FP17s for the same patient ID Re-attending between 3 & 9 months - Adults	48	796	6.0%	52.4%	53.0%	50.8%
% of FP17s for Band 1 Urgent Courses	170	1,122	15.2%	8.2%	9.1%	9.1%
% of FP17s Relating to Free Repair or Replacements	29	1,122	2.6%	1.1%	1.0%	0.8%
% of FP17s Relating to Continuations	0	1,122	0.0%	1.2%	1.0%	0.9%
% of Patients satisfied with the dentistry they have received	0	0	N/A	94.3%	93.2%	92.5%
% of Patients satisfied with the time they had to wait for an appointment	0	0	N/A	90.9%	88.1%	87.0%

^{*} This is based on patients treated on this contract for their most recent course of treatment.

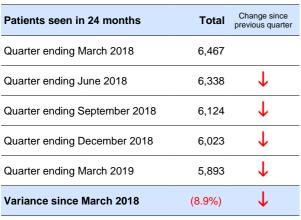


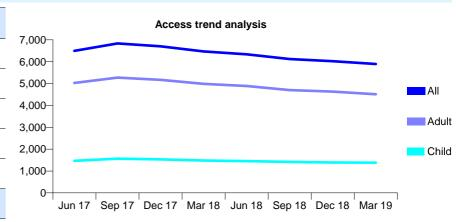
Q49 - Vital Signs At a Glance Contract Report for 101281/0036 - Year end March 2019

Name or company name	OASIS DENTAL CARE LTD
Traine or company name	OAGIO DEIVIAE OAKE ETD
Contract type name	GDS Contract
Purpose of contract	General
Contract start date	01/04/2006
Contract and date	

18/19 Contracted general activity (UDA)	25,973
Carry forward general activity (UDA)	0
18/19 Contracted orthodontic activity (UOA)	0
Carry forward orthodontic activity (UOA)	0
Baseline contract value	£642,449.42

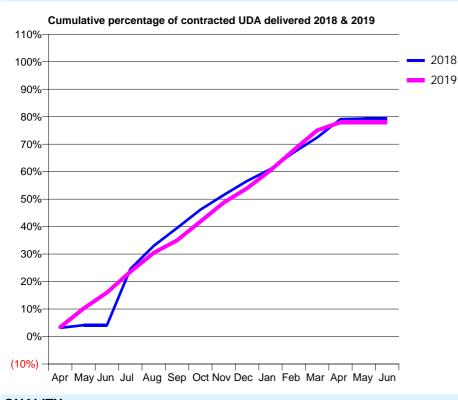
ACCESS*





2019

ACTIVITY



	Adjusted Scheduled Activ	ity (UDA)
Month	2018	2019
April	821	889
May	1,072	2,650
June	1,072	4,158
July	6,373	6,118
August	8,572	7,909
September	10,251	9,083
October	11,983	10,861
November	13,380	12,657
December	14,703	14,014
January	15,825	15,713
February	17,411	17,625
March	18,804	19,483
April	20,543	20,252
May	20,599	20,252
June	20,601	20,252

QUALITY						
	Quantity	Base Number	Contract	AT	Region	England
% of FP17s for the same patient ID Re-attending within 3 months - Children	157	1,968	8.0%	10.0%	12.3%	11.8%
% of FP17s for the same patient ID Re-attending within 3 months - Adults	1,062	6,551	16.2%	14.3%	15.9%	15.7%
% of FP17s for the same patient ID Re-attending between 3 & 9 months - Children	934	1,968	47.5%	57.4%	60.2%	58.9%
% of FP17s for the same patient ID Re-attending between 3 & 9 months - Adults	3,227	6,551	49.3%	52.4%	53.0%	50.8%
% of FP17s for Band 1 Urgent Courses	587	7,873	7.5%	8.2%	9.1%	9.1%
% of FP17s Relating to Free Repair or Replacements	78	7,873	1.0%	1.1%	1.0%	0.8%
% of FP17s Relating to Continuations	157	7,873	2.0%	1.2%	1.0%	0.9%
% of Patients satisfied with the dentistry they have received	2	2	N/A	94.3%	93.2%	92.5%
% of Patients satisfied with the time they had to wait for an appointment	1	2	N/A	90.9%	88.1%	87.0%

^{*} This is based on patients treated on this contract for their most recent course of treatment.

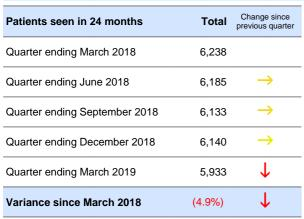


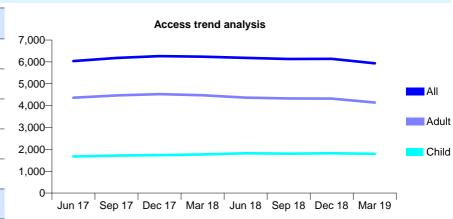
Q49 - Vital Signs At a Glance Contract Report for 101281/0069 - Year end March 2019

Name or company name	OASIS DENTAL CARE LTD
Contract type name	Pilot Contract
Purpose of contract	General and Orthodontic
Contract start date	01/04/2006
Contract end date	

18/19 Contracted general activity (UDA)	23,665
Carry forward general activity (UDA)	0
18/19 Contracted orthodontic activity (UOA)	0
Carry forward orthodontic activity (UOA)	0
Baseline contract value	£630,037.29

ACCESS*

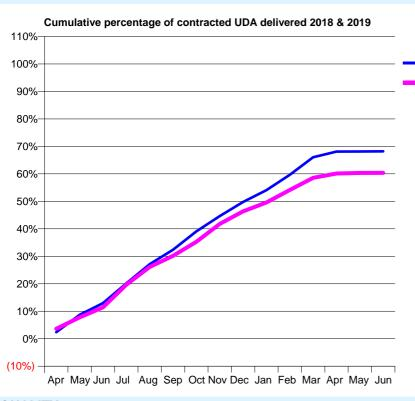




2018

2019

ACTIVITY



	Adjusted Scheduled Activ	ity (UDA)
Month	2018	2019
April	567	861
May	2,058	1,842
June	3,065	2,702
July	4,765	4,646
August	6,420	6,178
September	7,663	7,137
October	9,243	8,354
November	10,563	9,885
December	11,777	10,965
January	12,790	11,738
February	14,118	12,809
March	15,627	13,855
April	16,119	14,227
May	16,124	14,272
June	16,133	14,283

QO/LETT						
	Quantity	Base Number	Contract	AT	Region	England
% of FP17s for the same patient ID Re-attending within 3 months - Children	65	2,148	3.0%	10.0%	12.3%	11.8%
% of FP17s for the same patient ID Re-attending within 3 months - Adults	399	4,537	8.8%	14.3%	15.9%	15.7%
% of FP17s for the same patient ID Re-attending between 3 & 9 months - Children	1,177	2,148	54.8%	57.4%	60.2%	58.9%
% of FP17s for the same patient ID Re-attending between 3 & 9 months - Adults	2,176	4,537	48.0%	52.4%	53.0%	50.8%
% of FP17s for Band 1 Urgent Courses	47	6,649	0.7%	8.2%	9.1%	9.1%
% of FP17s Relating to Free Repair or Replacements	87	6,649	1.3%	1.1%	1.0%	0.8%
% of FP17s Relating to Continuations	126	6,649	1.9%	1.2%	1.0%	0.9%
% of Patients satisfied with the dentistry they have received	3	3	N/A	94.3%	93.2%	92.5%
% of Patients satisfied with the time they had to wait for an appointment	3	3	N/A	90.9%	88.1%	87.0%

^{*} This is based on patients treated on this contract for their most recent course of treatment.

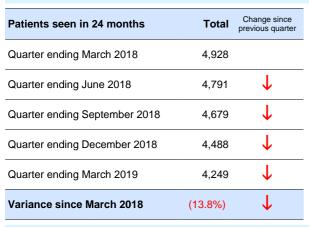


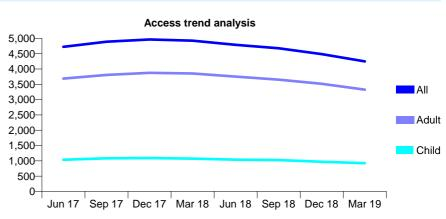
Q49 - Vital Signs At a Glance Contract Report for 101281/0202 - Year end March 2019

Name or company name	OASIS DENTAL CARE LTD
Contract type name	GDS Contract
Purpose of contract	General
Contract start date	18/05/2009
Contract end date	

18/19 Contracted general activity (UDA)	14,000
Carry forward general activity (UDA)	0
18/19 Contracted orthodontic activity (UOA)	0
Carry forward orthodontic activity (UOA)	0
Baseline contract value	£324,264.37

ACCESS*

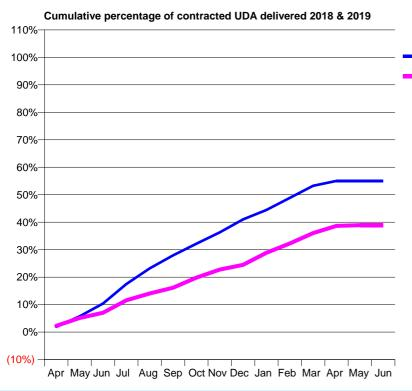




2018

2019

ACTIVITY



	Adjusted Scheduled Activi	ty (UDA)
Month	2018	2019
April	266	319
May	808	718
June	1,456	986
July	2,447	1,623
August	3,251	1,968
September	3,910	2,260
October	4,502	2,774
November	5,081	3,184
December	5,742	3,428
January	6,226	4,042
February	6,841	4,517
March	7,454	5,046
April	7,704	5,413
May	7,704	5,447
June	7,705	5,447

	Quantity	Base Number	Contract	AT	Region	England
% of FP17s for the same patient ID Re-attending within 3 months - Children	30	757	4.0%	10.0%	12.3%	11.8%
% of FP17s for the same patient ID Re-attending within 3 months - Adults	228	2,506	9.1%	14.3%	15.9%	15.7%
% of FP17s for the same patient ID Re-attending between 3 & 9 months - Children	211	757	27.9%	57.4%	60.2%	58.9%
% of FP17s for the same patient ID Re-attending between 3 & 9 months - Adults	548	2,506	21.9%	52.4%	53.0%	50.8%
% of FP17s for Band 1 Urgent Courses	648	3,360	19.3%	8.2%	9.1%	9.1%
% of FP17s Relating to Free Repair or Replacements	23	3,360	0.7%	1.1%	1.0%	0.8%
% of FP17s Relating to Continuations	22	3,360	0.7%	1.2%	1.0%	0.9%
% of Patients satisfied with the dentistry they have received	0	0	N/A	94.3%	93.2%	92.5%
% of Patients satisfied with the time they had to wait for an appointment	0	0	N/A	90.9%	88.1%	87.0%

^{*} This is based on patients treated on this contract for their most recent course of treatment.

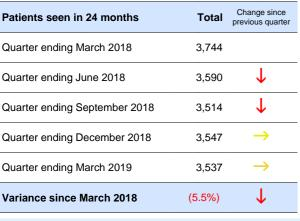


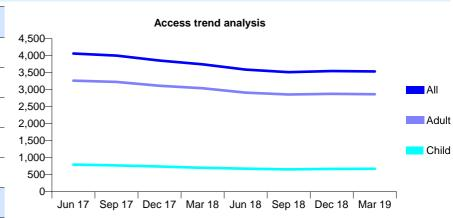
Q49 - Vital Signs At a Glance Contract Report for 101281/0203 - Year end March 2019

Name or company name	OASIS DENTAL CARE LTD
Contract type name	GDS Contract
Purpose of contract	General
Contract start date	18/05/2009
Contract end date	

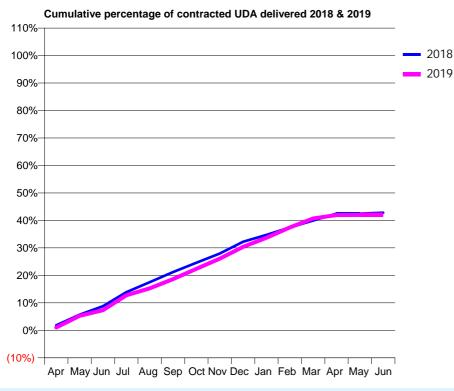
18/19 Contracted general activity (UDA)	14,000
Carry forward general activity (UDA)	0
18/19 Contracted orthodontic activity (UOA)	0
Carry forward orthodontic activity (UOA)	0
Baseline contract value	£324,264.37

ACCESS*





ACTIVITY



Adjusted Scheduled Activity (UDA)				
Month	2018	2019		
April	257	144		
May	797	739		
June	1,227	1,029		
July	1,943	1,786		
August	2,456	2,139		
September	2,968	2,606		
October	3,443	3,135		
November	3,913	3,650		
December	4,513	4,250		
January	4,864	4,718		
February	5,240	5,240		
March	5,592	5,699		
April	5,947	5,872		
May	5,947	5,876		
June	5,990	5,877		

	Quantity	Base Number	Contract	AT	Region	England
% of FP17s for the same patient ID Re-attending within 3 months - Children		653	4.7%	10.0%	12.3%	11.8%
% of FP17s for the same patient ID Re-attending within 3 months - Adults	274	2,567	10.7%	14.3%	15.9%	15.7%
% of FP17s for the same patient ID Re-attending between 3 & 9 months - Children	136	653	20.8%	57.4%	60.2%	58.9%
% of FP17s for the same patient ID Re-attending between 3 & 9 months - Adults	561	2,567	21.9%	52.4%	53.0%	50.8%
% of FP17s for Band 1 Urgent Courses	551	3,093	17.8%	8.2%	9.1%	9.1%
% of FP17s Relating to Free Repair or Replacements	51	3,093	1.6%	1.1%	1.0%	0.8%
% of FP17s Relating to Continuations	20	3,093	0.6%	1.2%	1.0%	0.9%
% of Patients satisfied with the dentistry they have received	0	0	N/A	94.3%	93.2%	92.5%
% of Patients satisfied with the time they had to wait for an appointment	0	0	N/A	90.9%	88.1%	87.0%

^{*} This is based on patients treated on this contract for their most recent course of treatment.

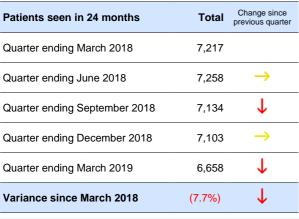


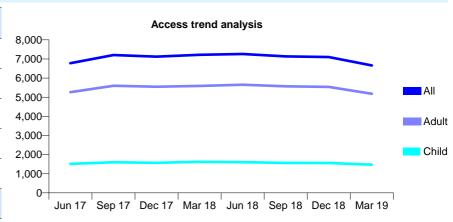
Q49 - Vital Signs At a Glance Contract Report for 101281/0205 - Year end March 2019

Name or company name	OASIS DENTAL CARE LTD
Contract type name	GDS Contract
Purpose of contract	General
Contract start date	04/08/2009
Contract and date	

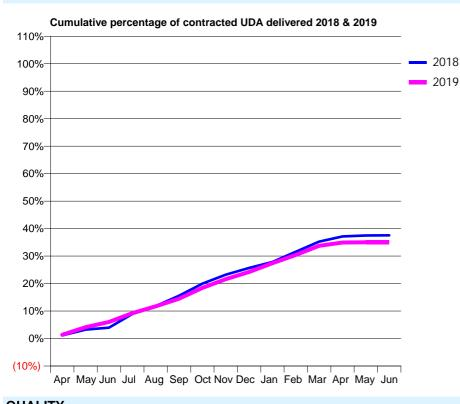
18/19 Contracted general activity (UDA)	28,000
Carry forward general activity (UDA)	0
18/19 Contracted orthodontic activity (UOA)	0
Carry forward orthodontic activity (UOA)	0
Baseline contract value	£648,528.73

ACCESS*





ACTIVITY



	Adjusted Scheduled Activ	vity (UDA)
Month	2018	2019
April	314	385
May	916	1,160
June	1,104	1,680
July	2,496	2,582
August	3,305	3,288
September	4,361	4,057
October	5,589	5,162
November	6,503	6,048
December	7,187	6,779
January	7,804	7,675
February	8,841	8,516
March	9,869	9,445
April	10,402	9,780
May	10,502	9,807
June	10,516	9,811
	10,510	

QUALITY						
	Quantity	Base Number	Contract	AT	Region	England
% of FP17s for the same patient ID Re-attending within 3 months - Children	38	1,298	2.9%	10.0%	12.3%	11.8%
% of FP17s for the same patient ID Re-attending within 3 months - Adults	374	4,532	8.3%	14.3%	15.9%	15.7%
% of FP17s for the same patient ID Re-attending between 3 & 9 months - Children	275	1,298	21.2%	57.4%	60.2%	58.9%
% of FP17s for the same patient ID Re-attending between 3 & 9 months - Adults	943	4,532	20.8%	52.4%	53.0%	50.8%
% of FP17s for Band 1 Urgent Courses	1,027	5,648	18.2%	8.2%	9.1%	9.1%
% of FP17s Relating to Free Repair or Replacements	25	5,648	0.4%	1.1%	1.0%	0.8%
% of FP17s Relating to Continuations	20	5,648	0.4%	1.2%	1.0%	0.9%
% of Patients satisfied with the dentistry they have received	1	1	N/A	94.3%	93.2%	92.5%
% of Patients satisfied with the time they had to wait for an appointment	0	1	N/A	90.9%	88.1%	87.0%

^{*} This is based on patients treated on this contract for their most recent course of treatment.

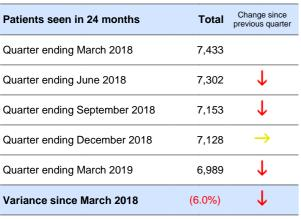


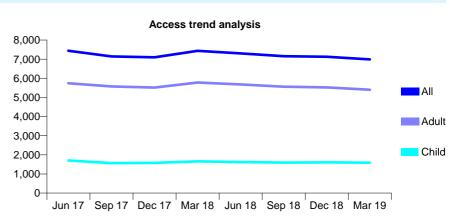
Q49 - Vital Signs At a Glance Contract Report for 101281/0206 - Year end March 2019

Name or company name	OASIS DENTAL CARE LTD	
Contract type name	GDS Contract	
Purpose of contract	General	
Contract start date	16/07/2009	
Contract end date		

18/19 Contracted general activity (UDA)	28,000
Carry forward general activity (UDA)	0
18/19 Contracted orthodontic activity (UOA)	0
Carry forward orthodontic activity (UOA)	0
Baseline contract value	£648,528.73

ACCESS*

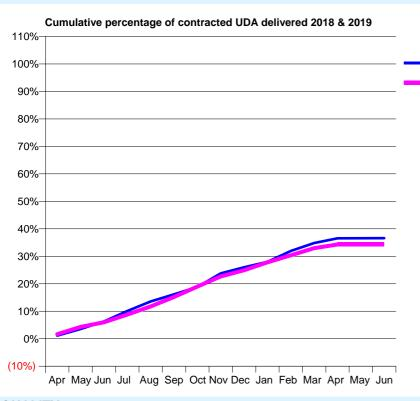




2018

2019

ACTIVITY



	Adjusted Scheduled Acti	vity (UDA)
Month	2018	2019
April	313	463
May	991	1,209
June	1,759	1,673
July	2,821	2,454
August	3,798	3,293
September	4,522	4,257
October	5,273	5,312
November	6,660	6,352
December	7,283	6,978
January	7,829	7,780
February	8,942	8,504
March	9,749	9,232
April	10,228	9,604
May	10,235	9,604
June	10,247	9,604

QUALITY

	Quantity	Base Number	Contract	AT	Region	England
% of FP17s for the same patient ID Re-attending within 3 months - Children		1,364	4.6%	10.0%	12.3%	11.8%
% of FP17s for the same patient ID Re-attending within 3 months - Adults	389	4,459	8.7%	14.3%	15.9%	15.7%
% of FP17s for the same patient ID Re-attending between 3 & 9 months - Children	181	1,364	13.3%	57.4%	60.2%	58.9%
% of FP17s for the same patient ID Re-attending between 3 & 9 months - Adults	793	4,459	17.8%	52.4%	53.0%	50.8%
% of FP17s for Band 1 Urgent Courses	920	5,752	16.0%	8.2%	9.1%	9.1%
% of FP17s Relating to Free Repair or Replacements	32	5,752	0.6%	1.1%	1.0%	0.8%
% of FP17s Relating to Continuations	36	5,752	0.6%	1.2%	1.0%	0.9%
% of Patients satisfied with the dentistry they have received	1	1	N/A	94.3%	93.2%	92.5%
% of Patients satisfied with the time they had to wait for an appointment	1	1	N/A	90.9%	88.1%	87.0%

^{*} This is based on patients treated on this contract for their most recent course of treatment.

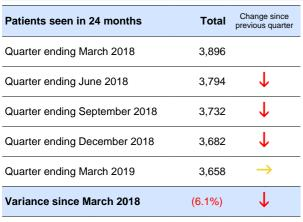


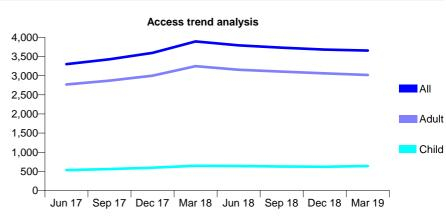
Q49 - Vital Signs At a Glance Contract Report for 101281/0222 - Year end March 2019

Name or company name	OASIS DENTAL CARE LTD
Contract type name	PDS Plus Contract
Purpose of contract	General
Contract start date	18/08/2010
Contract end date	31/03/2020

18/19 Contracted general activity (UDA)	14,000
Carry forward general activity (UDA)	0
18/19 Contracted orthodontic activity (UOA)	0
Carry forward orthodontic activity (UOA)	0
Baseline contract value	£178,616.15

ACCESS*

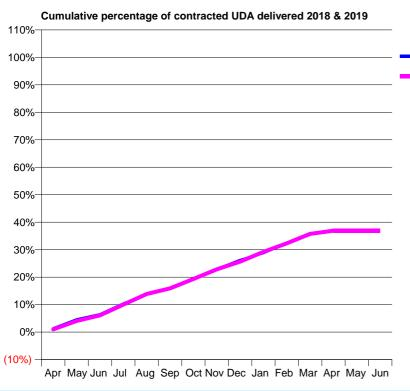




2018

2019

ACTIVITY



	Adjusted Scheduled Activi	ity (UDA)
Month	2018	2019
April	192	141
May	644	568
June	904	853
July	1,447	1,400
August	1,926	1,941
September	2,246	2,231
October	2,724	2,706
November	3,204	3,200
December	3,668	3,590
January	4,031	4,089
February	4,548	4,523
March	5,027	5,006
April	5,185	5,169
May	5,185	5,169
June	5,186	5,169

QUALITY

46.1						
	Quantity	Base Number	Contract	AT	Region	England
% of FP17s for the same patient ID Re-attending within 3 months - Children	26	563	4.6%	10.0%	12.3%	11.8%
% of FP17s for the same patient ID Re-attending within 3 months - Adults	378	2,629	14.4%	14.3%	15.9%	15.7%
% of FP17s for the same patient ID Re-attending between 3 & 9 months - Children	109	563	19.4%	57.4%	60.2%	58.9%
% of FP17s for the same patient ID Re-attending between 3 & 9 months - Adults	707	2,629	26.9%	52.4%	53.0%	50.8%
% of FP17s for Band 1 Urgent Courses	574	3,192	18.0%	8.2%	9.1%	9.1%
% of FP17s Relating to Free Repair or Replacements	15	3,192	0.5%	1.1%	1.0%	0.8%
% of FP17s Relating to Continuations	20	3,192	0.6%	1.2%	1.0%	0.9%
% of Patients satisfied with the dentistry they have received	0	0	N/A	94.3%	93.2%	92.5%
% of Patients satisfied with the time they had to wait for an appointment	0	0	N/A	90.9%	88.1%	87.0%

^{*} This is based on patients treated on this contract for their most recent course of treatment.

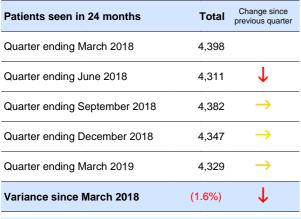


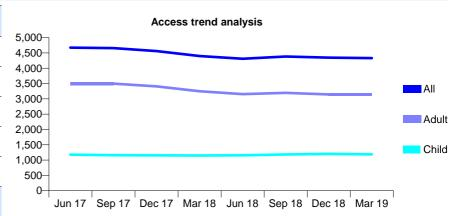
Q49 - Vital Signs At a Glance Contract Report for 101281/0223 - Year end March 2019

Name or company name	OASIS DENTAL CARE LTD
Contract type name	PDS Plus Contract
Purpose of contract	General
Contract start date	01/09/2010
Contract end date	31/03/2020

18/19 Contracted general activity (UDA)	18,000
Carry forward general activity (UDA)	0
18/19 Contracted orthodontic activity (UOA)	0
Carry forward orthodontic activity (UOA)	0
Baseline contract value	£329,496.64

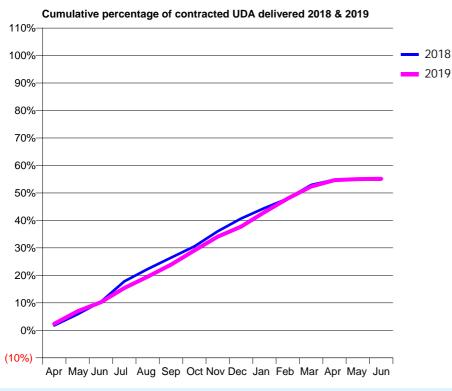
ACCESS*





2019

ACTIVITY



Adjusted Scheduled Activity (UDA)			
Month	2018	2019	
April	324	431	
May	1,061	1,252	
June	1,876	1,841	
July	3,208	2,772	
August	4,011	3,512	
September	4,760	4,300	
October	5,497	5,231	
November	6,487	6,135	
December	7,320	6,790	
January	8,007	7,741	
February	8,629	8,636	
March	9,521	9,418	
April	9,866	9,839	
May	9,881	9,905	
June	9,878	9,927	
Julio	3,070	3,321	

	Quantity	Base Number	Contract	AT	Region	England
% of FP17s for the same patient ID Re-attending within 3 months - Children	64	1,132	5.7%	10.0%	12.3%	11.8%
% of FP17s for the same patient ID Re-attending within 3 months - Adults	497	3,435	14.5%	14.3%	15.9%	15.7%
% of FP17s for the same patient ID Re-attending between 3 & 9 months - Children	291	1,132	25.7%	57.4%	60.2%	58.9%
% of FP17s for the same patient ID Re-attending between 3 & 9 months - Adults	1,186	3,435	34.5%	52.4%	53.0%	50.8%
% of FP17s for Band 1 Urgent Courses	555	4,594	12.1%	8.2%	9.1%	9.1%
% of FP17s Relating to Free Repair or Replacements	46	4,594	1.0%	1.1%	1.0%	0.8%
% of FP17s Relating to Continuations	44	4,594	1.0%	1.2%	1.0%	0.9%
% of Patients satisfied with the dentistry they have received	2	4	N/A	94.3%	93.2%	92.5%
% of Patients satisfied with the time they had to wait for an appointment	4	4	N/A	90.9%	88.1%	87.0%

^{*} This is based on patients treated on this contract for their most recent course of treatment.



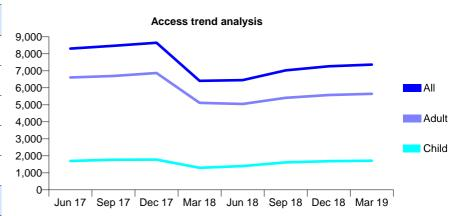
Q49 - Vital Signs At a Glance Contract Report for 101338/0046 - Year end March 2019

Name or company name	Whitecross Dental Care Limited
Contract type name	GDS Contract
Purpose of contract	General
Contract start date	01/02/2007
Contract end date	

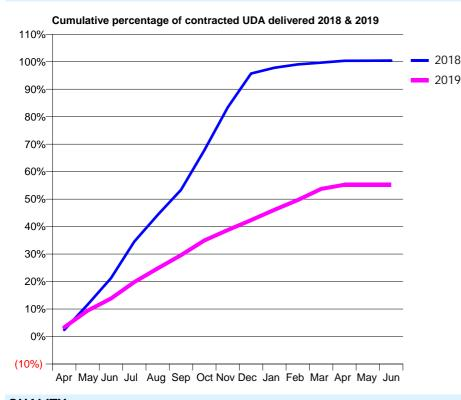
18/19 Contracted general activity (UDA)	34,237
Carry forward general activity (UDA)	-62
18/19 Contracted orthodontic activity (UOA)	0
Carry forward orthodontic activity (UOA)	0
Baseline contract value	£832,520.87

ACCESS*

Patients seen in 24 months	Total	Change since previous quarter
Quarter ending March 2018	6,410	
Quarter ending June 2018	6,452	\rightarrow
Quarter ending September 2018	7,029	1
Quarter ending December 2018	7,269	1
Quarter ending March 2019	7,365	\rightarrow
Variance since March 2018	14.9%	1



ACTIVITY



Adjusted Scheduled Activity (UDA)			
Month	2018	2019	
April	354	1,155	
May	1,709	3,225	
June	3,121	4,731	
July	5,085	6,786	
August	6,513	8,486	
September	7,855	10,140	
October	9,979	11,967	
November	12,271	13,265	
December	14,083	14,503	
January	14,394	15,787	
February	14,571	17,007	
March	14,668	18,389	
April	14,764	18,903	
May	14,773	18,904	
June	14,777	18,903	

QUALITY Quantity **Base Number** Contract ΑT Region **England** 10.0% % of FP17s for the same patient ID Re-attending within 3 months - Children 4.1% 12.3% 11.8% 92 2,230 15.7% % of FP17s for the same patient ID Re-attending within 3 months - Adults 695 6,790 10.2% 14.3% 15.9% % of FP17s for the same patient ID Re-attending between 3 $\&\,9$ months - Children 57.4% 60.2% 58.9% 803 2,230 36.0% 53.0% % of FP17s for the same patient ID Re-attending between 3 & 9 months - Adults 2,310 34.0% 52.4% 50.8% 6,790 % of FP17s for Band 1 Urgent Courses 1,131 9,209 12.3% 8.2% 9.1% 9.1% % of FP17s Relating to Free Repair or Replacements 0.8% 51 9,209 0.6% 1.1% 1.0% % of FP17s Relating to Continuations 64 9.209 0.7% 1.2% 1.0% 0.9% % of Patients satisfied with the dentistry they have received 6 N/A 94.3% 93.2% 92.5% 6 % of Patients satisfied with the time they had to wait for an appointment 4 N/A 90.9% 88.1% 87.0%

^{*} This is based on patients treated on this contract for their most recent course of treatment.



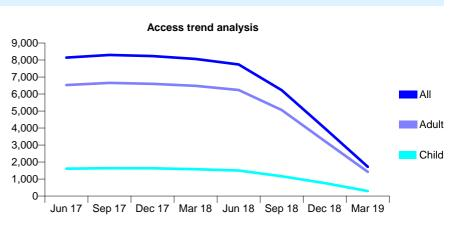
Q49 - Vital Signs At a Glance Contract Report for 101338/0071 - Year end March 2019

Nook Street Dental Practice Partnership
GDS Contract
General
01/12/2008
31/07/2018

18/19 Contracted general activity (UDA)	8,098
Carry forward general activity (UDA)	0
18/19 Contracted orthodontic activity (UOA)	0
Carry forward orthodontic activity (UOA)	0
Baseline contract value	£266,294.48

ACCESS*

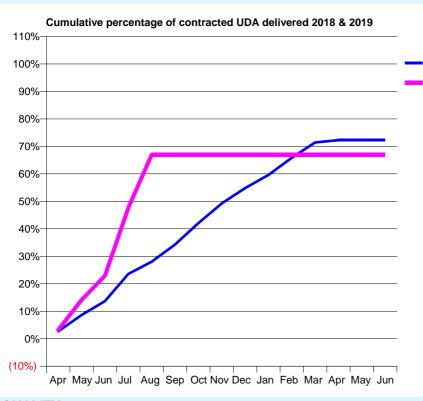
Patients seen in 24 months	Total	Change since previous quarter
Quarter ending March 2018	8,064	
Quarter ending June 2018	7,740	\
Quarter ending September 2018	6,228	\
Quarter ending December 2018	3,995	1
Quarter ending March 2019	1,720	1
Variance since March 2018	(78.7%)	Ţ



2018

2019

ACTIVITY



Adjusted Scheduled Activity (UDA)					
Month	2018	2019			
April	658	264			
May	2,097	1,144			
June	3,324	1,855			
July	5,728	3,854			
August	6,812	5,423			
September	8,328	5,423			
October	10,221	5,423			
November	11,956	5,423			
December	13,308	5,423			
January	14,480	5,423			
February	16,006	5,423			
March	17,354	5,423			
April	17,556	5,423			
May	17,563	5,423			
June	17,563	5,423			

QUALITY

	Quantity	Base Number	Contract	AT	Region	England
% of FP17s for the same patient ID Re-attending within 3 months - Children	31	746	4.2%	10.0%	12.3%	11.8%
% of FP17s for the same patient ID Re-attending within 3 months - Adults	184	2,762	6.7%	14.3%	15.9%	15.7%
% of FP17s for the same patient ID Re-attending between 3 & 9 months - Children	367	746	49.2%	57.4%	60.2%	58.9%
% of FP17s for the same patient ID Re-attending between 3 & 9 months - Adults	1,251	2,762	45.3%	52.4%	53.0%	50.8%
% of FP17s for Band 1 Urgent Courses	198	3,440	5.8%	8.2%	9.1%	9.1%
% of FP17s Relating to Free Repair or Replacements	13	3,440	0.4%	1.1%	1.0%	0.8%
% of FP17s Relating to Continuations	20	3,440	0.6%	1.2%	1.0%	0.9%
% of Patients satisfied with the dentistry they have received	1	1	N/A	94.3%	93.2%	92.5%
% of Patients satisfied with the time they had to wait for an appointment	0	1	N/A	90.9%	88.1%	87.0%

^{*} This is based on patients treated on this contract for their most recent course of treatment.



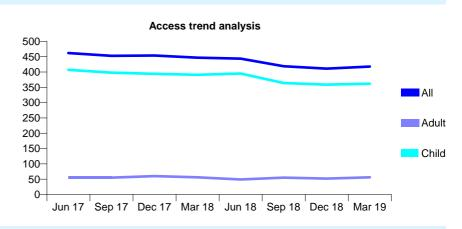
Q49 - Vital Signs At a Glance Contract Report for 105953/0001 - Year end March 2019

Name or company name	St Helen's Dental Practice Ltd
Contract type name	GDS Contract
Purpose of contract	General
Contract start date	01/05/2011
Contract end date	

18/19 Contracted general activity (UDA)	1,000
Carry forward general activity (UDA)	0
18/19 Contracted orthodontic activity (UOA)	0
Carry forward orthodontic activity (UOA)	0
Baseline contract value	£23,989.14

ACCESS*

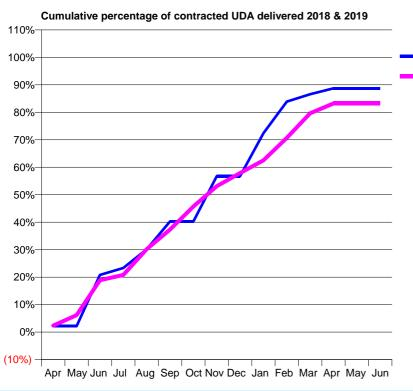
Patients seen in 24 months	Total	Change since previous quarter
Quarter ending March 2018	447	
Quarter ending June 2018	444	\rightarrow
Quarter ending September 2018	419	→
Quarter ending December 2018	411	→
Quarter ending March 2019	418	\rightarrow
Variance since March 2018	(6.5%)	\



2018

2019

ACTIVITY



Adjusted Scheduled Activity (UDA)				
Month	2018	2019		
April	22	24		
May	22	62		
June	208	189		
July	234	208		
August	302	302		
September	403	373		
October	403	457		
November	568	531		
December	568	579		
January	724	625		
February	839	707		
March	866	796		
April	887	832		
May	887	832		
June	887	832		

QUALITY

	Quantity	Base Number	Contract	AT	Region	England
% of FP17s for the same patient ID Re-attending within 3 months - Children	57	609	9.4%	10.0%	12.3%	11.8%
% of FP17s for the same patient ID Re-attending within 3 months - Adults	0	0	N/A	14.3%	15.9%	15.7%
% of FP17s for the same patient ID Re-attending between 3 & 9 months - Children	377	609	61.9%	57.4%	60.2%	58.9%
% of FP17s for the same patient ID Re-attending between 3 & 9 months - Adults	0	0	N/A	52.4%	53.0%	50.8%
% of FP17s for Band 1 Urgent Courses	1	617	0.2%	8.2%	9.1%	9.1%
% of FP17s Relating to Free Repair or Replacements	0	617	0.0%	1.1%	1.0%	0.8%
% of FP17s Relating to Continuations	6	617	1.0%	1.2%	1.0%	0.9%
% of Patients satisfied with the dentistry they have received	0	0	N/A	94.3%	93.2%	92.5%
% of Patients satisfied with the time they had to wait for an appointment	0	0	N/A	90.9%	88.1%	87.0%

^{*} This is based on patients treated on this contract for their most recent course of treatment.

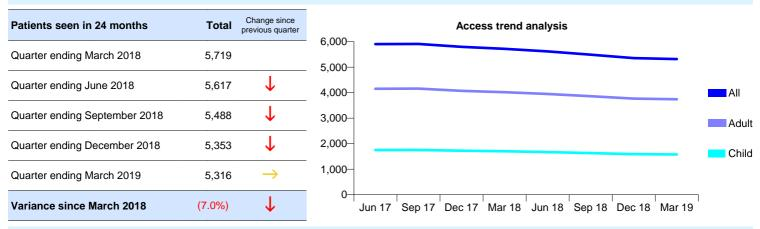


Q49 - Vital Signs At a Glance Contract Report for 106453/0001 - Year end March 2019

Name or company name	The Whitley Dental Clinic Partnership
Contract type name	GDS Contract
Purpose of contract	General
Contract start date	01/11/2013
Contract end date	

18/19 Contracted general activity (UDA)	13,393
Carry forward general activity (UDA)	0
18/19 Contracted orthodontic activity (UOA)	0
Carry forward orthodontic activity (UOA)	0
Baseline contract value	£331,930.11

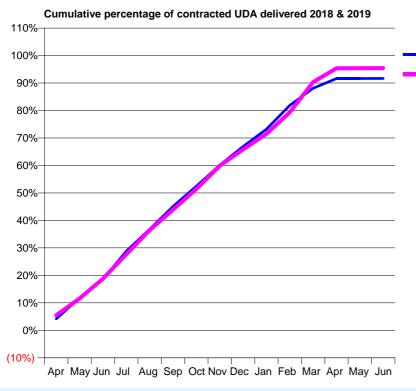
ACCESS*



2018

2019

ACTIVITY



Adjusted Scheduled Activity (UDA)				
Month	2018	2019		
April	556	736		
May	1,566	1,556		
June	2,466	2,514		
July	3,827	3,706		
August	4,886	4,886		
September	5,986	5,875		
October	6,969	6,888		
November	7,979	8,019		
December	8,883	8,817		
January	9,722	9,572		
February	10,875	10,625		
March	11,695	12,098		
April	12,168	12,770		
May	12,169	12,775		
June	12,173	12,776		

401.						
	Quantity	Base Number	Contract	AT	Region	England
% of FP17s for the same patient ID Re-attending within 3 months - Children	180	2,324	7.7%	10.0%	12.3%	11.8%
% of FP17s for the same patient ID Re-attending within 3 months - Adults	912	5,151	17.7%	14.3%	15.9%	15.7%
% of FP17s for the same patient ID Re-attending between 3 & 9 months - Children	1,293	2,324	55.6%	57.4%	60.2%	58.9%
% of FP17s for the same patient ID Re-attending between 3 & 9 months - Adults	2,756	5,151	53.5%	52.4%	53.0%	50.8%
% of FP17s for Band 1 Urgent Courses	691	7,149	9.7%	8.2%	9.1%	9.1%
% of FP17s Relating to Free Repair or Replacements	72	7,149	1.0%	1.1%	1.0%	0.8%
% of FP17s Relating to Continuations	46	7,149	0.6%	1.2%	1.0%	0.9%
% of Patients satisfied with the dentistry they have received	1	1	N/A	94.3%	93.2%	92.5%
% of Patients satisfied with the time they had to wait for an appointment	0	1	N/A	90.9%	88.1%	87.0%

^{*} This is based on patients treated on this contract for their most recent course of treatment.



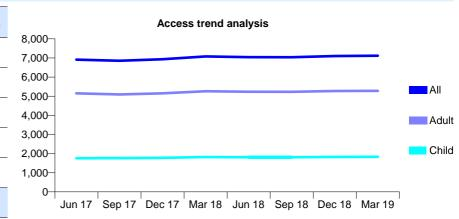
Q49 - Vital Signs At a Glance Contract Report for 109193/0001 - Year end March 2019

Name or company name	Browns; Dental Surgery
Contract type name	GDS Contract
Purpose of contract	General
Contract start date	09/10/2013
Contract end date	

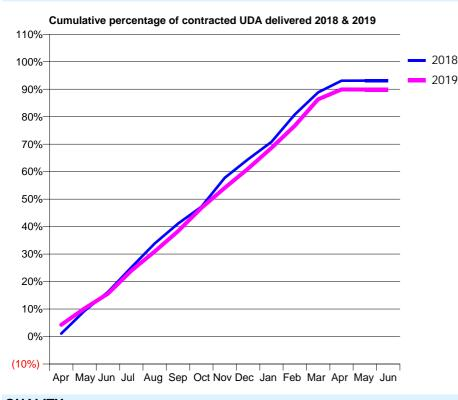
18/19 Contracted general activity (UDA)	20,616
Carry forward general activity (UDA)	0
18/19 Contracted orthodontic activity (UOA)	0
Carry forward orthodontic activity (UOA)	0
Baseline contract value	£555,415.18

ACCESS*





ACTIVITY



	Adjusted Scheduled Acti	vity (UDA)
Month	2018	2019
April	221	871
May	1,903	2,085
June	3,298	3,172
July	5,118	4,877
August	6,891	6,302
September	8,360	7,799
October	9,615	9,524
November	11,756	11,014
December	13,125	12,437
January	14,416	13,971
February	16,446	15,614
March	18,078	17,571
April	18,951	18,302
May	18,956	18,297
June	18,955	18,295

QUALITY Quantity **Base Number** Contract ΑT Region **England** 10.0% % of FP17s for the same patient ID Re-attending within 3 months - Children 5.5% 12.3% 11.8% 123 2,222 % of FP17s for the same patient ID Re-attending within 3 months - Adults 830 6,250 13.3% 14.3% 15.9% 15.7% % of FP17s for the same patient ID Re-attending between 3 $\&\,9$ months - Children 58.9% 1,046 2,222 47.1% 57.4% 60.2% 53.0% % of FP17s for the same patient ID Re-attending between 3 & 9 months - Adults 2,784 44.5% 52.4% 50.8% 6,250 % of FP17s for Band 1 Urgent Courses 8,373 7.5% 8.2% 9.1% 9.1% % of FP17s Relating to Free Repair or Replacements 2.1% 0.8% 177 8,373 1.1% 1.0% % of FP17s Relating to Continuations 164 8.373 2.0% 1.2% 1.0% 0.9% % of Patients satisfied with the dentistry they have received 3 N/A 94.3% 93.2% 92.5% 3 % of Patients satisfied with the time they had to wait for an appointment 3 N/A 90.9% 88.1% 87.0%

^{*} This is based on patients treated on this contract for their most recent course of treatment.



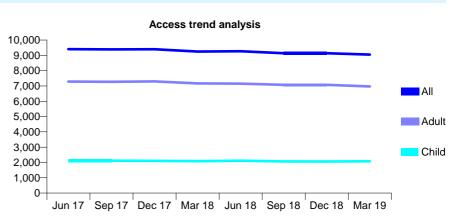
Q49 - Vital Signs At a Glance Contract Report for 109290/0001 - Year end March 2019

Name or company name	Kenton Park Dental Practice Partnership
Contract type name	GDS Contract
Purpose of contract	General
Contract start date	01/08/2013
Contract end date	

18/19 Contracted general activity (UDA)	25,000
Carry forward general activity (UDA)	0
18/19 Contracted orthodontic activity (UOA)	0
Carry forward orthodontic activity (UOA)	0
Baseline contract value	£652,685.12

ACCESS*

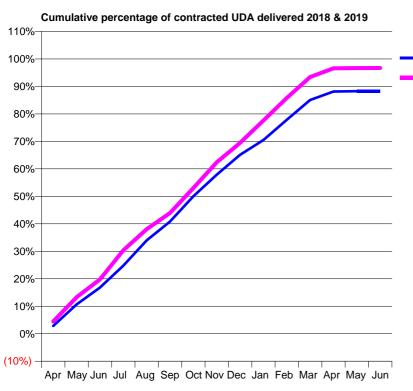




2018

2019

ACTIVITY



	Adjusted Scheduled Act	ivity (UDA)
Month	2018	2019
April	777	1,120
May	2,915	3,325
June	4,585	4,944
July	6,766	7,595
August	9,277	9,518
September	11,156	10,986
October	13,663	13,251
November	15,817	15,602
December	17,781	17,358
January	19,256	19,398
February	21,268	21,451
March	23,233	23,355
April	24,080	24,140
May	24,104	24,164
June	24,106	24,173

QUALITY

	Quantity	Base Number	Contract	AT	Region	England
% of FP17s for the same patient ID Re-attending within 3 months - Children	121	2,983	4.1%	10.0%	12.3%	11.8%
% of FP17s for the same patient ID Re-attending within 3 months - Adults	1,244	9,085	13.7%	14.3%	15.9%	15.7%
% of FP17s for the same patient ID Re-attending between 3 & 9 months - Children	1,924	2,983	64.5%	57.4%	60.2%	58.9%
% of FP17s for the same patient ID Re-attending between 3 & 9 months - Adults	4,926	9,085	54.2%	52.4%	53.0%	50.8%
% of FP17s for Band 1 Urgent Courses	1,150	11,984	9.6%	8.2%	9.1%	9.1%
% of FP17s Relating to Free Repair or Replacements	121	11,984	1.0%	1.1%	1.0%	0.8%
% of FP17s Relating to Continuations	194	11,984	1.6%	1.2%	1.0%	0.9%
% of Patients satisfied with the dentistry they have received	4	4	N/A	94.3%	93.2%	92.5%
% of Patients satisfied with the time they had to wait for an appointment	3	4	N/A	90.9%	88.1%	87.0%

^{*} This is based on patients treated on this contract for their most recent course of treatment.

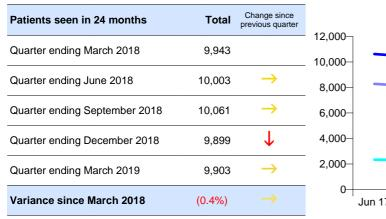


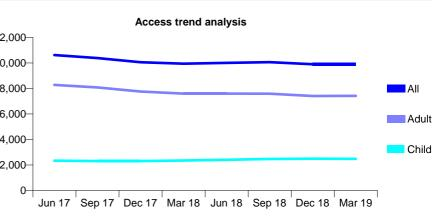
Q49 - Vital Signs At a Glance Contract Report for 109401/0002 - Year end March 2019

Name or company name	IDH 406 Ltd
Contract type name	GDS Contract
Purpose of contract	General
Contract start date	01/05/2009
Contract end date	

18/19 Contracted general activity (UDA)	28,624
Carry forward general activity (UDA)	0
18/19 Contracted orthodontic activity (UOA)	0
Carry forward orthodontic activity (UOA)	0
Baseline contract value	£702,591.88

ACCESS*

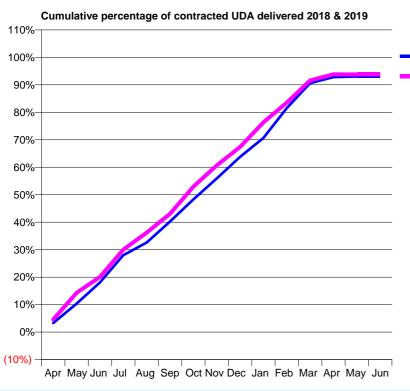




2018

2019

ACTIVITY



	Adjusted Scheduled Acti	vity (UDA)
Month	2018	2019
April	915	1,324
May	2,868	4,100
June	4,991	5,750
July	7,734	8,599
August	9,006	10,370
September	11,110	12,327
October	13,340	15,153
November	15,445	17,370
December	17,616	19,284
January	19,520	21,852
February	22,518	23,910
March	25,037	26,216
April	25,632	26,848
May	25,700	26,840
June	25,701	26,836

QUALITY

COALIT						
	Quantity	Base Number	Contract	AT	Region	England
% of FP17s for the same patient ID Re-attending within 3 months - Children	148	3,466	4.3%	10.0%	12.3%	11.8%
% of FP17s for the same patient ID Re-attending within 3 months - Adults	835	9,727	8.6%	14.3%	15.9%	15.7%
% of FP17s for the same patient ID Re-attending between 3 & 9 months - Children	1,901	3,466	54.8%	57.4%	60.2%	58.9%
% of FP17s for the same patient ID Re-attending between 3 & 9 months - Adults	4,966	9,727	51.1%	52.4%	53.0%	50.8%
% of FP17s for Band 1 Urgent Courses	887	13,198	6.7%	8.2%	9.1%	9.1%
% of FP17s Relating to Free Repair or Replacements	59	13,198	0.4%	1.1%	1.0%	0.8%
% of FP17s Relating to Continuations	107	13,198	0.8%	1.2%	1.0%	0.9%
% of Patients satisfied with the dentistry they have received	1	1	N/A	94.3%	93.2%	92.5%
% of Patients satisfied with the time they had to wait for an appointment	1	1	N/A	90.9%	88.1%	87.0%

^{*} This is based on patients treated on this contract for their most recent course of treatment.

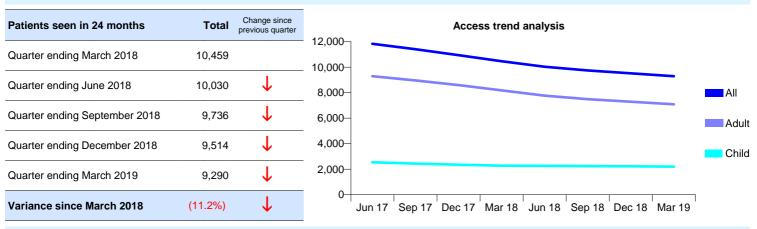


Q49 - Vital Signs At a Glance Contract Report for 116521/0001 - Year end March 2019

Name or company name	Central Dental Practice
Contract type name	GDS Contract
Purpose of contract	General
Contract start date	01/04/2010
Contract end date	

18/19 Contracted general activity (UDA)	36,564
Carry forward general activity (UDA)	-297
18/19 Contracted orthodontic activity (UOA)	0
Carry forward orthodontic activity (UOA)	0
Baseline contract value	£888,932.56

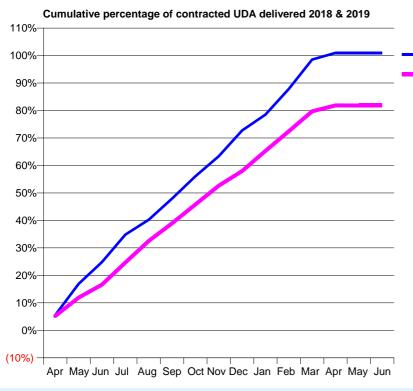
ACCESS*



2018

2019

ACTIVITY



	Adjusted Scheduled Activ	vity (UDA)
Month	2018	2019
April	1,245	1,909
May	3,804	4,354
June	5,588	6,076
July	7,830	9,018
August	9,050	11,893
September	10,780	14,236
October	12,608	16,746
November	14,252	19,252
December	16,359	21,187
January	17,663	23,874
February	19,767	26,494
March	22,170	29,132
April	22,716	29,921
May	22,713	29,918
June	22,713	29,915

*-						
	Quantity	Base Number	Contract	AT	Region	England
% of FP17s for the same patient ID Re-attending within 3 months - Children	218	3,248	6.7%	10.0%	12.3%	11.8%
% of FP17s for the same patient ID Re-attending within 3 months - Adults	1,131	9,453	12.0%	14.3%	15.9%	15.7%
% of FP17s for the same patient ID Re-attending between 3 & 9 months - Children	1,555	3,248	47.9%	57.4%	60.2%	58.9%
% of FP17s for the same patient ID Re-attending between 3 & 9 months - Adults	4,492	9,453	47.5%	52.4%	53.0%	50.8%
% of FP17s for Band 1 Urgent Courses	1,499	12,738	11.8%	8.2%	9.1%	9.1%
% of FP17s Relating to Free Repair or Replacements	139	12,738	1.1%	1.1%	1.0%	0.8%
% of FP17s Relating to Continuations	124	12,738	1.0%	1.2%	1.0%	0.9%
% of Patients satisfied with the dentistry they have received	4	5	N/A	94.3%	93.2%	92.5%
% of Patients satisfied with the time they had to wait for an appointment	4	5	N/A	90.9%	88.1%	87.0%

^{*} This is based on patients treated on this contract for their most recent course of treatment.

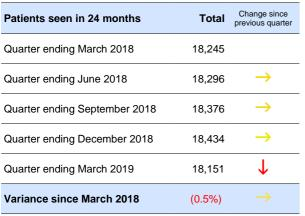


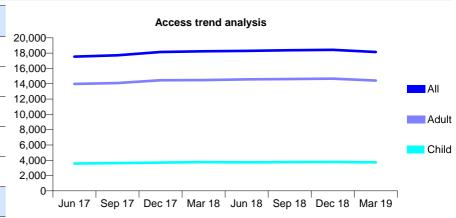
Q49 - Vital Signs At a Glance Contract Report for 116998/0001 - Year end March 2019

Name or company name	The Cowpen and Waterloo Dental Practice
Contract type name	GDS Contract
Purpose of contract	General
Contract start date	30/07/2013
Contract end date	

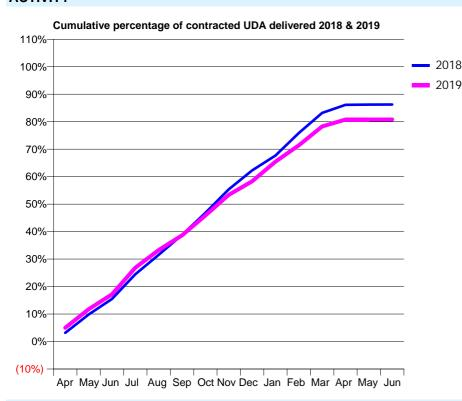
18/19 Contracted general activity (UDA)	58,847
Carry forward general activity (UDA)	0
18/19 Contracted orthodontic activity (UOA)	0
Carry forward orthodontic activity (UOA)	0
Baseline contract value	£1,925,194.19

ACCESS*





ACTIVITY



	Adjusted Scheduled Activ	vity (UDA)
Month	2018	2019
April	1,930	2,931
May	6,017	6,923
June	9,462	10,107
July	14,960	15,816
August	19,301	19,605
September	23,706	22,735
October	28,642	26,986
November	33,870	31,407
December	38,067	34,306
January	41,389	38,520
February	46,404	42,014
March	50,888	46,063
April	52,677	47,539
May	52,722	47,534
June	52,728	47,551

QUALITY Quantity **Base Number** Contract ΑT Region **England** 10.0% % of FP17s for the same patient ID Re-attending within 3 months - Children 5.9% 12.3% 11.8% 305 5,141 % of FP17s for the same patient ID Re-attending within 3 months - Adults 2,244 18,805 11.9% 14.3% 15.9% 15.7% % of FP17s for the same patient ID Re-attending between 3 $\&\,9$ months - Children 58.9% 3,056 5,141 59.4% 57.4% 60.2% 53.0% % of FP17s for the same patient ID Re-attending between 3 & 9 months - Adults 10,353 55.1% 52.4% 50.8% 18,805 % of FP17s for Band 1 Urgent Courses 2,078 23,710 8.8% 8.2% 9.1% 9.1% % of FP17s Relating to Free Repair or Replacements 208 23.710 0.8% 0.9% 1.1% 1.0% % of FP17s Relating to Continuations 324 23.710 1.4% 1.2% 1.0% 0.9% % of Patients satisfied with the dentistry they have received 4 N/A 94.3% 93.2% 92.5% 3 % of Patients satisfied with the time they had to wait for an appointment 3 N/A 90.9% 88.1% 87.0%

^{*} This is based on patients treated on this contract for their most recent course of treatment.

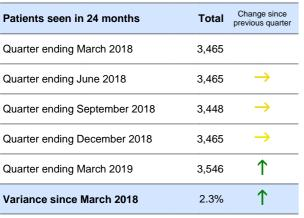


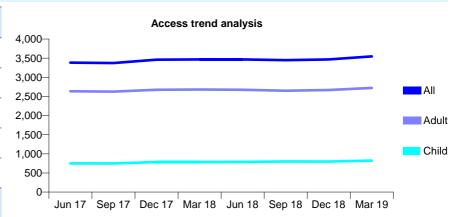
Q49 - Vital Signs At a Glance Contract Report for 123145/0001 - Year end March 2019

Name or company name	Melita Dental Practice Limited
Contract type name	GDS Contract
Purpose of contract	General
Contract start date	01/11/2012
Contract end date	

18/19 Contracted general activity (UDA)	8,408
Carry forward general activity (UDA)	-60
18/19 Contracted orthodontic activity (UOA)	0
Carry forward orthodontic activity (UOA)	0
Baseline contract value	£185,465.85

ACCESS*

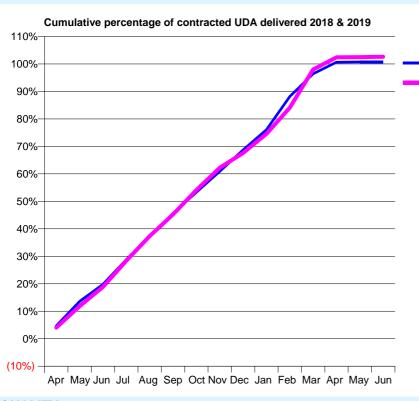




2018

2019

ACTIVITY



	Adjusted Scheduled Activ	ity (UDA)
Month	2018	2019
April	392	339
May	1,144	994
June	1,663	1,586
July	2,421	2,386
August	3,129	3,141
September	3,836	3,802
October	4,481	4,549
November	5,120	5,230
December	5,775	5,680
January	6,393	6,267
February	7,412	7,071
March	8,105	8,237
April	8,460	8,612
May	8,468	8,615
June	8,468	8,628

QUALITY

	Quantity	Base Number	Contract	AT	Region	England
% of FP17s for the same patient ID Re-attending within 3 months - Children	96	1,344	7.1%	10.0%	12.3%	11.8%
% of FP17s for the same patient ID Re-attending within 3 months - Adults	627	4,517	13.9%	14.3%	15.9%	15.7%
% of FP17s for the same patient ID Re-attending between 3 & 9 months - Children	934	1,344	69.5%	57.4%	60.2%	58.9%
% of FP17s for the same patient ID Re-attending between 3 & 9 months - Adults	3,085	4,517	68.3%	52.4%	53.0%	50.8%
% of FP17s for Band 1 Urgent Courses	457	5,302	8.6%	8.2%	9.1%	9.1%
% of FP17s Relating to Free Repair or Replacements	19	5,302	0.4%	1.1%	1.0%	0.8%
% of FP17s Relating to Continuations	44	5,302	0.8%	1.2%	1.0%	0.9%
% of Patients satisfied with the dentistry they have received	2	2	N/A	94.3%	93.2%	92.5%
% of Patients satisfied with the time they had to wait for an appointment	2	2	N/A	90.9%	88.1%	87.0%

^{*} This is based on patients treated on this contract for their most recent course of treatment.

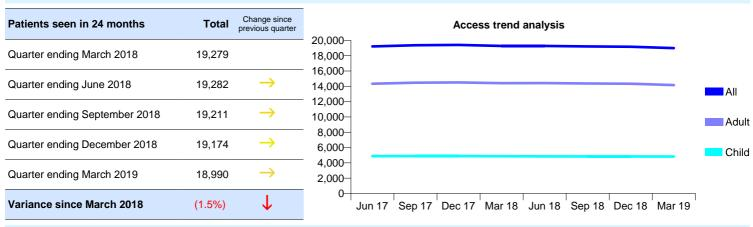


Q49 - Vital Signs At a Glance Contract Report for 126624/0001 - Year end March 2019

Name or company name	The Killingworth Dental Practice Partnership
Contract type name	GDS Contract
Purpose of contract	General and Orthodontic
Contract start date	01/05/2013
Contract end date	

18/19 Contracted general activity (UDA)	58,286
Carry forward general activity (UDA)	0
18/19 Contracted orthodontic activity (UOA)	2,619
Carry forward orthodontic activity (UOA)	0
Baseline contract value	£1,901,327.75

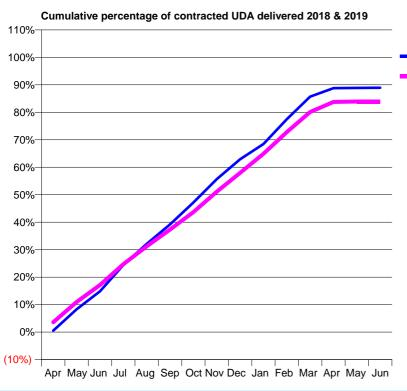
ACCESS*



2018

2019

ACTIVITY



Adherted Oak adeled Ass	thates (UDA)
Adjusted Scheduled Act	tivity (UDA)
2018	2019
323	2,104
4,848	6,392
8,647	9,994
14,221	14,403
18,718	18,191
22,840	21,762
27,486	25,453
32,433	29,785
36,655	33,766
39,899	37,835
45,162	42,426
49,956	46,690
51,743	48,832
51,808	48,902
51,833	48,912
	323 4,848 8,647 14,221 18,718 22,840 27,486 32,433 36,655 39,899 45,162 49,956 51,743 51,808

QUALITY

COALIT						
	Quantity	Base Number	Contract	AT	Region	England
% of FP17s for the same patient ID Re-attending within 3 months - Children		5,941	7.8%	10.0%	12.3%	11.8%
% of FP17s for the same patient ID Re-attending within 3 months - Adults		16,265	13.9%	14.3%	15.9%	15.7%
% of FP17s for the same patient ID Re-attending between 3 & 9 months - Children	2,967	5,941	49.9%	57.4%	60.2%	58.9%
% of FP17s for the same patient ID Re-attending between 3 & 9 months - Adults		16,265	46.3%	52.4%	53.0%	50.8%
% of FP17s for Band 1 Urgent Courses	2,387	22,073	10.8%	8.2%	9.1%	9.1%
% of FP17s Relating to Free Repair or Replacements	186	22,073	0.8%	1.1%	1.0%	0.8%
% of FP17s Relating to Continuations		22,073	1.5%	1.2%	1.0%	0.9%
% of Patients satisfied with the dentistry they have received	9	9	N/A	94.3%	93.2%	92.5%
% of Patients satisfied with the time they had to wait for an appointment	8	9	N/A	90.9%	88.1%	87.0%

^{*} This is based on patients treated on this contract for their most recent course of treatment.

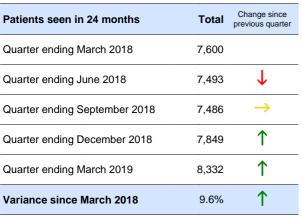


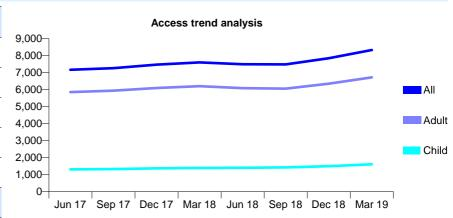
Q49 - Vital Signs At a Glance Contract Report for 127825/0001 - Year end March 2019

Name or company name	Chandlers Lane Dental Practice Ltd
Contract type name	GDS Contract
Purpose of contract	General and Orthodontic
Contract start date	01/05/2011
Contract end date	

18/19 Contracted general activity (UDA)	23,054
Carry forward general activity (UDA)	-104
18/19 Contracted orthodontic activity (UOA)	0
Carry forward orthodontic activity (UOA)	0
Baseline contract value	£578,612.75

ACCESS*

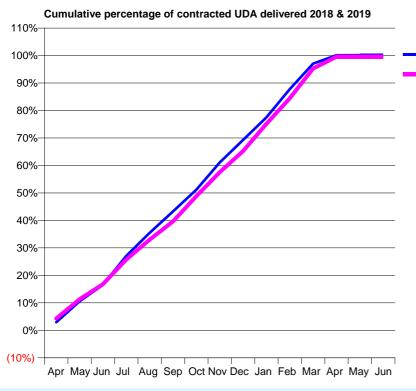




2018

2019

ACTIVITY



	Adjusted Scheduled Acti	vity (UDA)
Month	2018	2019
April	611	993
May	2,219	2,609
June	3,464	3,871
July	5,678	5,937
August	7,439	7,613
September	9,066	9,135
October	10,729	11,259
November	12,806	13,262
December	14,516	15,036
January	16,245	17,324
February	18,397	19,473
March	20,343	21,962
April	20,981	22,951
May	20,989	22,949
June	20,986	22,949

	Quantity	Base Number	Contract	AT	Region	England
% of FP17s for the same patient ID Re-attending within 3 months - Children	129	2,763	4.7%	10.0%	12.3%	11.8%
% of FP17s for the same patient ID Re-attending within 3 months - Adults	935	10,708	8.7%	14.3%	15.9%	15.7%
% of FP17s for the same patient ID Re-attending between 3 & 9 months - Children	1,970	2,763	71.3%	57.4%	60.2%	58.9%
% of FP17s for the same patient ID Re-attending between 3 & 9 months - Adults	7,366	10,708	68.8%	52.4%	53.0%	50.8%
% of FP17s for Band 1 Urgent Courses	473	13,605	3.5%	8.2%	9.1%	9.1%
% of FP17s Relating to Free Repair or Replacements	114	13,605	0.8%	1.1%	1.0%	0.8%
% of FP17s Relating to Continuations	150	13,605	1.1%	1.2%	1.0%	0.9%
% of Patients satisfied with the dentistry they have received	6	6	N/A	94.3%	93.2%	92.5%
% of Patients satisfied with the time they had to wait for an appointment	6	6	N/A	90.9%	88.1%	87.0%

^{*} This is based on patients treated on this contract for their most recent course of treatment.



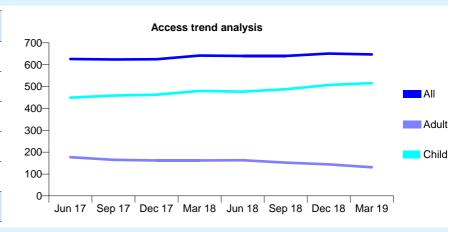
Q49 - Vital Signs At a Glance Contract Report for 128147/0001 - Year end March 2019

Name or company name	Derwent Dental Care Limited
Contract type name	GDS Contract
Purpose of contract	General
Contract start date	11/03/2011
Contract and date	

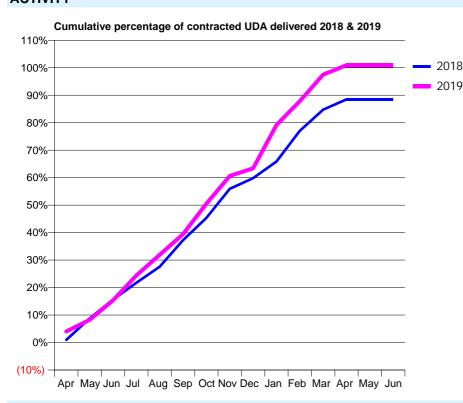
18/19 Contracted general activity (UDA)	1,700
Carry forward general activity (UDA)	0
18/19 Contracted orthodontic activity (UOA)	0
Carry forward orthodontic activity (UOA)	0
Baseline contract value	£41,340.97

ACCESS*

Patients seen in 24 months	Total	Change since previous quarter
Quarter ending March 2018	642	
Quarter ending June 2018	640	\rightarrow
Quarter ending September 2018	640	\rightarrow
Quarter ending December 2018	651	\rightarrow
Quarter ending March 2019	647	\rightarrow
Variance since March 2018	0.8%	\rightarrow



ACTIVITY



	Adjusted Scheduled Activi	ty (UDA)
Month	2018	2019
April	16	69
May	149	141
June	265	261
July	370	415
August	469	543
September	633	670
October	771	859
November	951	1,030
December	1,017	1,078
January	1,120	1,346
February	1,309	1,493
March	1,440	1,657
April	1,504	1,715
May	1,504	1,715
June	1,504	1,715

QUALITY Quantity **Base Number** Contract ΑT Region **England** 10.0% % of FP17s for the same patient ID Re-attending within 3 months - Children 55 876 6.3% 12.3% 11.8% 15.7% % of FP17s for the same patient ID Re-attending within 3 months - Adults 23 133 17.3% 14.3% 15.9% % of FP17s for the same patient ID Re-attending between 3 $\&\,9$ months - Children 57.4% 60.2% 58.9% 548 876 62.6% 53.0% % of FP17s for the same patient ID Re-attending between 3 & 9 months - Adults 78 58.6% 52.4% 50.8% 133 % of FP17s for Band 1 Urgent Courses 37 1,002 3.7% 8.2% 9.1% 9.1% % of FP17s Relating to Free Repair or Replacements 0 0.0% 1.0% 0.8% 1,002 1.1% % of FP17s Relating to Continuations 2 1,002 0.2% 1.2% 1.0% 0.9% % of Patients satisfied with the dentistry they have received 0 N/A 94.3% 93.2% 92.5% % of Patients satisfied with the time they had to wait for an appointment 0 N/A 90.9% 88.1% 87.0%

^{*} This is based on patients treated on this contract for their most recent course of treatment.

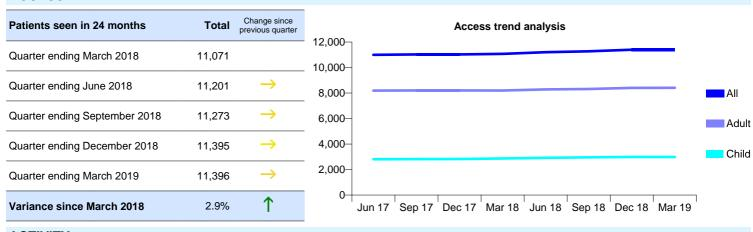


Q49 - Vital Signs At a Glance Contract Report for 130974/0001 - Year end March 2019

Name or company name	Heaton and Blakelaw Partnership
Contract type name	GDS Contract
Purpose of contract	General
Contract start date	27/10/2014
Contract end date	

18/19 Contracted general activity (UDA)	39,634
Carry forward general activity (UDA)	0
18/19 Contracted orthodontic activity (UOA)	0
Carry forward orthodontic activity (UOA)	0
Baseline contract value	£945,561.90

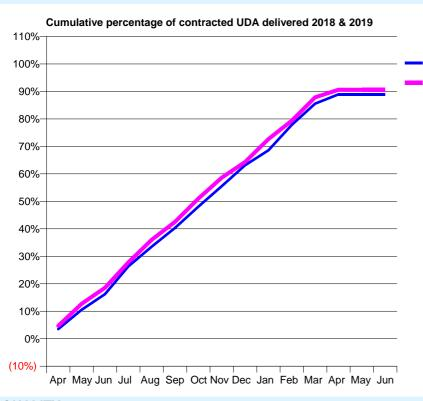
ACCESS*



2018

2019

ACTIVITY



	Adjusted Scheduled Activity (UDA)				
Month	2018	2019			
April	1,388	1,870			
May	4,179	5,032			
June	6,431	7,348			
July	10,434	11,011			
August	13,278	14,272			
September	15,977	16,855			
October	19,046	20,209			
November	22,009	23,228			
December	25,020	25,497			
January	27,171	28,788			
February	30,852	31,455			
March	33,911	34,807			
April	35,245	35,909			
May	35,244	35,896			
June	35,246	35,896			

QUALITY

	Quantity	Base Number	Contract	AT	Region	England
% of FP17s for the same patient ID Re-attending within 3 months - Children	182	4,132	4.4%	10.0%	12.3%	11.8%
% of FP17s for the same patient ID Re-attending within 3 months - Adults	1,225	11,012	11.1%	14.3%	15.9%	15.7%
% of FP17s for the same patient ID Re-attending between 3 & 9 months - Children	2,535	4,132	61.4%	57.4%	60.2%	58.9%
% of FP17s for the same patient ID Re-attending between 3 & 9 months - Adults	5,950	11,012	54.0%	52.4%	53.0%	50.8%
% of FP17s for Band 1 Urgent Courses	940	15,078	6.2%	8.2%	9.1%	9.1%
% of FP17s Relating to Free Repair or Replacements	187	15,078	1.2%	1.1%	1.0%	0.8%
% of FP17s Relating to Continuations	234	15,078	1.6%	1.2%	1.0%	0.9%
% of Patients satisfied with the dentistry they have received	4	4	N/A	94.3%	93.2%	92.5%
% of Patients satisfied with the time they had to wait for an appointment	4	4	N/A	90.9%	88.1%	87.0%

^{*} This is based on patients treated on this contract for their most recent course of treatment.



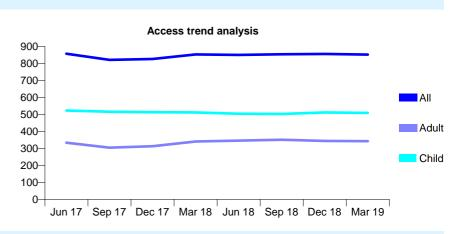
Q49 - Vital Signs At a Glance Contract Report for 131962/0001 - Year end March 2019

Name or company name	Gateshead Lobley Hill Partnership
Contract type name	GDS Contract
Purpose of contract	General
Contract start date	01/07/2013
Contract end date	

18/19 Contracted general activity (UDA)	2,475
Carry forward general activity (UDA)	0
18/19 Contracted orthodontic activity (UOA)	0
Carry forward orthodontic activity (UOA)	0
Baseline contract value	£68,916.77

ACCESS*

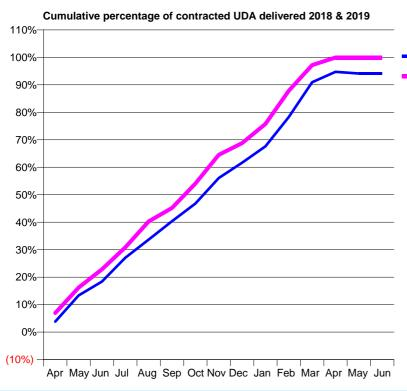
Patients seen in 24 months	Total	Change since previous quarter
Quarter ending March 2018	853	
Quarter ending June 2018	850	\rightarrow
Quarter ending September 2018	854	\rightarrow
Quarter ending December 2018	856	\rightarrow
Quarter ending March 2019	852	\rightarrow
Variance since March 2018	(0.1%)	\rightarrow



2018

2019

ACTIVITY



Adjusted Scheduled Activity (UDA)				
Month	2018	2019		
April	95	173		
May	331	401		
June	456	566		
July	670	764		
August	834	998		
September	998	1,118		
October	1,158	1,338		
November	1,388	1,597		
December	1,526	1,702		
January	1,673	1,875		
February	1,938	2,175		
March	2,251	2,405		
April	2,345	2,474		
May	2,329	2,474		
June	2,329	2,474		

	Quantity	Base Number	Contract	AT	Region	England
% of FP17s for the same patient ID Re-attending within 3 months - Children	82	922	8.9%	10.0%	12.3%	11.8%
% of FP17s for the same patient ID Re-attending within 3 months - Adults	80	465	17.2%	14.3%	15.9%	15.7%
% of FP17s for the same patient ID Re-attending between 3 & 9 months - Children	625	922	67.8%	57.4%	60.2%	58.9%
% of FP17s for the same patient ID Re-attending between 3 & 9 months - Adults	266	465	57.2%	52.4%	53.0%	50.8%
% of FP17s for Band 1 Urgent Courses	63	1,378	4.6%	8.2%	9.1%	9.1%
% of FP17s Relating to Free Repair or Replacements	4	1,378	0.3%	1.1%	1.0%	0.8%
% of FP17s Relating to Continuations	35	1,378	2.5%	1.2%	1.0%	0.9%
% of Patients satisfied with the dentistry they have received	0	0	N/A	94.3%	93.2%	92.5%
% of Patients satisfied with the time they had to wait for an appointment	0	0	N/A	90.9%	88.1%	87.0%

^{*} This is based on patients treated on this contract for their most recent course of treatment.



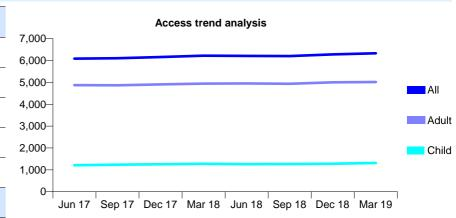
Q49 - Vital Signs At a Glance Contract Report for 132098/0001 - Year end March 2019

Name or company name	Ryton Dental Clinic
Contract type name	GDS Contract
Purpose of contract	General
Contract start date	01/11/2014
Contract and date	

18/19 Contracted general activity (UDA)	20,000
Carry forward general activity (UDA)	729
18/19 Contracted orthodontic activity (UOA)	0
Carry forward orthodontic activity (UOA)	0
Baseline contract value	£467,574.70

ACCESS*

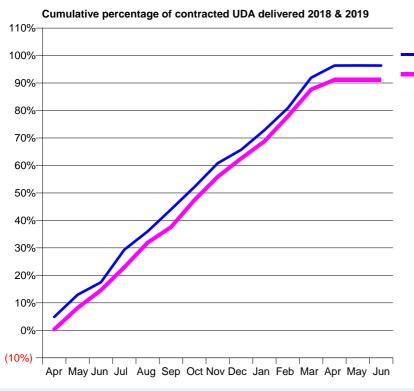
Patients seen in 24 months	Total	Change since previous quarter
Quarter ending March 2018	6,220	
Quarter ending June 2018	6,207	\rightarrow
Quarter ending September 2018	6,201	\rightarrow
Quarter ending December 2018	6,279	\rightarrow
Quarter ending March 2019	6,329	\rightarrow
Variance since March 2018	1.8%	\rightarrow



2018

2019

ACTIVITY



	Adjusted Scheduled Acti	vity (UDA)
Month	2018	2019
April	976	65
May	2,588	1,635
June	3,497	2,918
July	5,871	4,596
August	7,202	6,382
September	8,797	7,510
October	10,429	9,476
November	12,165	11,179
December	13,138	12,500
January	14,566	13,753
February	16,175	15,570
March	18,388	17,529
April	19,272	18,231
May	19,273	18,232
June	19,271	18,232

	Quantity	Base Number	Contract	AT	Region	England
% of FP17s for the same patient ID Re-attending within 3 months - Children	242	2,330	10.4%	10.0%	12.3%	11.8%
% of FP17s for the same patient ID Re-attending within 3 months - Adults	819	7,559	10.8%	14.3%	15.9%	15.7%
% of FP17s for the same patient ID Re-attending between 3 & 9 months - Children	1,447	2,330	62.1%	57.4%	60.2%	58.9%
% of FP17s for the same patient ID Re-attending between 3 & 9 months - Adults	4,893	7,559	64.7%	52.4%	53.0%	50.8%
% of FP17s for Band 1 Urgent Courses	343	8,914	3.8%	8.2%	9.1%	9.1%
% of FP17s Relating to Free Repair or Replacements	98	8,914	1.1%	1.1%	1.0%	0.8%
% of FP17s Relating to Continuations	166	8,914	1.9%	1.2%	1.0%	0.9%
% of Patients satisfied with the dentistry they have received	5	5	N/A	94.3%	93.2%	92.5%
% of Patients satisfied with the time they had to wait for an appointment	5	5	N/A	90.9%	88.1%	87.0%

^{*} This is based on patients treated on this contract for their most recent course of treatment.

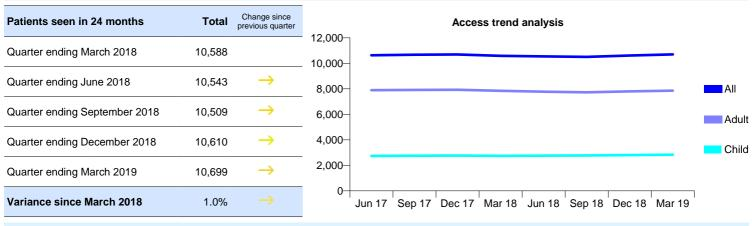


Q49 - Vital Signs At a Glance Contract Report for 133639/0001 - Year end March 2019

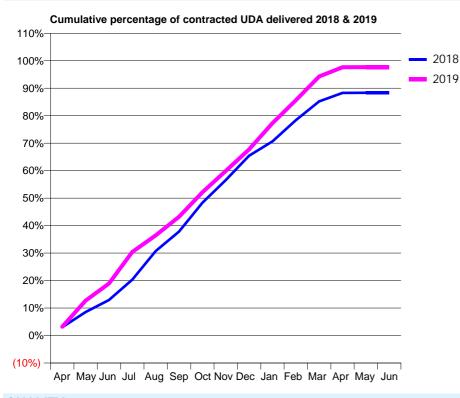
Name or company name	DP Rundle Dentalcare Partnership
Contract type name	GDS Contract
Purpose of contract	General
Contract start date	20/01/2014
Contract end date	

18/19 Contracted general activity (UDA)	27,000
Carry forward general activity (UDA)	0
18/19 Contracted orthodontic activity (UOA)	0
Carry forward orthodontic activity (UOA)	0
Baseline contract value	£799,593.33

ACCESS*



ACTIVITY



	Adjusted Scheduled Activ	ity (UDA)
Month	2018	2019
April	819	865
May	2,310	3,433
June	3,488	5,104
July	5,491	8,216
August	8,298	9,835
September	10,214	11,664
October	13,043	14,070
November	15,274	16,176
December	17,662	18,282
January	19,071	20,867
February	21,154	23,109
March	23,003	25,450
April	23,841	26,362
May	23,854	26,371
June	23,854	26,369

QUALITY						
	Quantity	Base Number	Contract	AT	Region	England
% of FP17s for the same patient ID Re-attending within 3 months - Children	170	3,521	4.8%	10.0%	12.3%	11.8%
% of FP17s for the same patient ID Re-attending within 3 months - Adults	1,398	10,092	13.9%	14.3%	15.9%	15.7%
% of FP17s for the same patient ID Re-attending between 3 & 9 months - Children	1,719	3,521	48.8%	57.4%	60.2%	58.9%
% of FP17s for the same patient ID Re-attending between 3 & 9 months - Adults	4,871	10,092	48.3%	52.4%	53.0%	50.8%
% of FP17s for Band 1 Urgent Courses	1,372	13,729	10.0%	8.2%	9.1%	9.1%
% of FP17s Relating to Free Repair or Replacements	83	13,729	0.6%	1.1%	1.0%	0.8%
% of FP17s Relating to Continuations	175	13,729	1.3%	1.2%	1.0%	0.9%
% of Patients satisfied with the dentistry they have received	6	6	N/A	94.3%	93.2%	92.5%
% of Patients satisfied with the time they had to wait for an appointment	6	6	N/A	90.9%	88.1%	87.0%

^{*} This is based on patients treated on this contract for their most recent course of treatment.

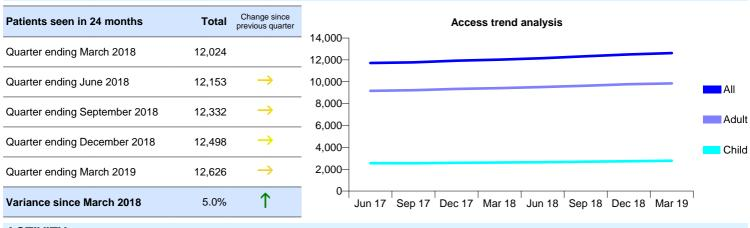


Q49 - Vital Signs At a Glance Contract Report for 134058/0001 - Year end March 2019

Name or company name	Alison Brett Dental Care LLP
Contract type name	GDS Contract
Purpose of contract	General and Orthodontic
Contract start date	01/08/2012
Contract end date	

18/19 Contracted general activity (UDA)	35,972
Carry forward general activity (UDA)	0
18/19 Contracted orthodontic activity (UOA)	0
Carry forward orthodontic activity (UOA)	0
Baseline contract value	£1,047,028.39

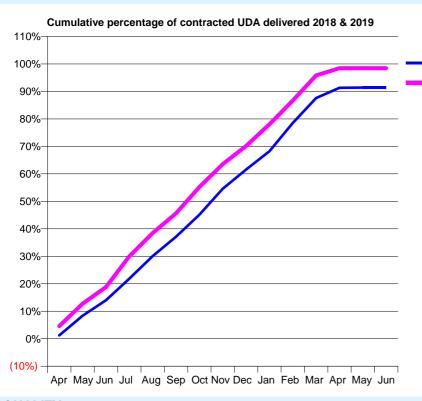
ACCESS*



2018

2019

ACTIVITY



Adjusted Scheduled Acti	vity (UDA)
2018	2019
425	1,650
2,939	4,596
4,896	6,759
7,657	10,786
10,533	13,842
12,999	16,408
15,807	19,855
19,121	22,846
21,557	25,229
23,902	28,073
27,509	31,180
30,682	34,471
31,983	35,414
32,021	35,416
32,021	35,414
	2018 425 2,939 4,896 7,657 10,533 12,999 15,807 19,121 21,557 23,902 27,509 30,682 31,983 32,021

QUALITY

	Quantity	Base Number	Contract	AT	Region	England
% of FP17s for the same patient ID Re-attending within 3 months - Children	391	5,025	7.8%	10.0%	12.3%	11.8%
% of FP17s for the same patient ID Re-attending within 3 months - Adults	2,215	15,161	14.6%	14.3%	15.9%	15.7%
% of FP17s for the same patient ID Re-attending between 3 & 9 months - Children	3,379	5,025	67.2%	57.4%	60.2%	58.9%
% of FP17s for the same patient ID Re-attending between 3 & 9 months - Adults	8,192	15,161	54.0%	52.4%	53.0%	50.8%
% of FP17s for Band 1 Urgent Courses	2,418	18,284	13.2%	8.2%	9.1%	9.1%
% of FP17s Relating to Free Repair or Replacements	154	18,284	0.8%	1.1%	1.0%	0.8%
% of FP17s Relating to Continuations	204	18,284	1.1%	1.2%	1.0%	0.9%
% of Patients satisfied with the dentistry they have received	6	6	N/A	94.3%	93.2%	92.5%
% of Patients satisfied with the time they had to wait for an appointment	5	6	N/A	90.9%	88.1%	87.0%

^{*} This is based on patients treated on this contract for their most recent course of treatment.

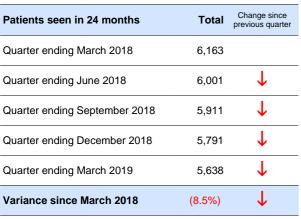


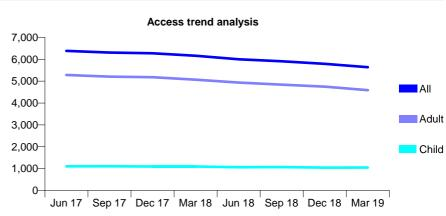
Q49 - Vital Signs At a Glance Contract Report for 136360/0001 - Year end March 2019

Name or company name	The Mill Dental Practice Partnership
Contract type name	GDS Contract
Purpose of contract	General
Contract start date	31/01/2014
Contract end date	

18/19 Contracted general activity (UDA)	18,058
Carry forward general activity (UDA)	0
18/19 Contracted orthodontic activity (UOA)	0
Carry forward orthodontic activity (UOA)	0
Baseline contract value	£478,521.08

ACCESS*

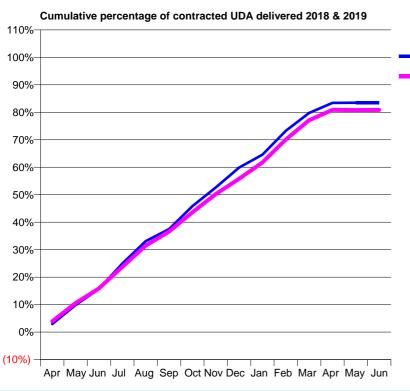




2018

2019

ACTIVITY



	Adjusted Scheduled Activ	ity (UDA)
Month	2018	2019
April	591	704
May	1,978	1,904
June	3,135	2,863
July	4,986	4,270
August	6,621	5,664
September	7,490	6,579
October	9,163	7,842
November	10,530	9,039
December	11,971	10,039
January	12,915	11,112
February	14,650	12,616
March	15,951	13,881
April	16,684	14,559
May	16,696	14,545
June	16,696	14,551

	Quantity	Base Number	Contract	AT	Region	England
% of FP17s for the same patient ID Re-attending within 3 months - Children	61	1,416	4.3%	10.0%	12.3%	11.8%
% of FP17s for the same patient ID Re-attending within 3 months - Adults	478	5,393	8.9%	14.3%	15.9%	15.7%
% of FP17s for the same patient ID Re-attending between 3 & 9 months - Children	846	1,416	59.7%	57.4%	60.2%	58.9%
% of FP17s for the same patient ID Re-attending between 3 & 9 months - Adults	3,036	5,393	56.3%	52.4%	53.0%	50.8%
% of FP17s for Band 1 Urgent Courses	320	6,759	4.7%	8.2%	9.1%	9.1%
% of FP17s Relating to Free Repair or Replacements	54	6,759	0.8%	1.1%	1.0%	0.8%
% of FP17s Relating to Continuations	84	6,759	1.2%	1.2%	1.0%	0.9%
% of Patients satisfied with the dentistry they have received	5	5	N/A	94.3%	93.2%	92.5%
% of Patients satisfied with the time they had to wait for an appointment	5	5	N/A	90.9%	88.1%	87.0%

^{*} This is based on patients treated on this contract for their most recent course of treatment.



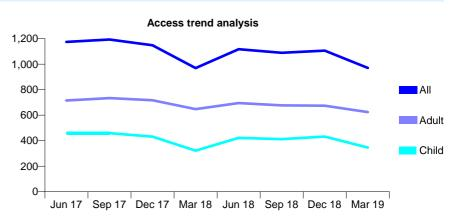
Q49 - Vital Signs At a Glance Contract Report for 140449/0001 - Year end March 2019

Name or company name	South Tyneside Foundation Trust
Contract type name	PDS Contract
Purpose of contract	General
Contract start date	01/06/2013
Contract end date	31/03/2020

18/19 Contracted general activity (UDA)	2,200
Carry forward general activity (UDA)	0
18/19 Contracted orthodontic activity (UOA)	0
Carry forward orthodontic activity (UOA)	0
Baseline contract value	£985,314.63

ACCESS*

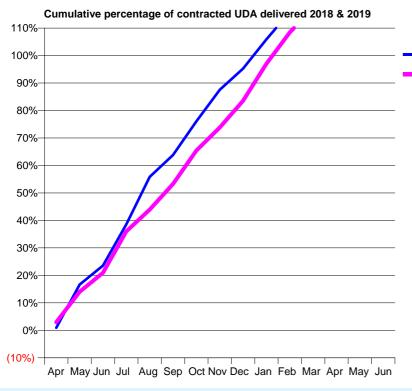
Patients seen in 24 months	Total	Change since previous quarter
Quarter ending March 2018	969	
Quarter ending June 2018	1,117	1
Quarter ending September 2018	1,089	1
Quarter ending December 2018	1,106	\rightarrow
Quarter ending March 2019	970	1
Variance since March 2018	0.1%	\rightarrow



2018

2019

ACTIVITY



Adjusted Scheduled Activity (UDA)				
Month	2018	2019		
April	20	65		
May	366	309		
June	518	461		
July	849	792		
August	1,229	967		
September	1,403	1,172		
October	1,674	1,439		
November	1,925	1,624		
December	2,095	1,838		
January	2,330	2,134		
February	2,547	2,386		
March	2,759	2,577		
April	2,909	2,664		
May	2,912	2,668		
June	2,912	2,668		

401.						
	Quantity	Base Number	Contract	AT	Region	England
% of FP17s for the same patient ID Re-attending within 3 months - Children	37	651	5.7%	10.0%	12.3%	11.8%
% of FP17s for the same patient ID Re-attending within 3 months - Adults	87	870	10.0%	14.3%	15.9%	15.7%
% of FP17s for the same patient ID Re-attending between 3 & 9 months - Children	225	651	34.6%	57.4%	60.2%	58.9%
% of FP17s for the same patient ID Re-attending between 3 & 9 months - Adults	427	870	49.1%	52.4%	53.0%	50.8%
% of FP17s for Band 1 Urgent Courses	29	1,499	1.9%	8.2%	9.1%	9.1%
% of FP17s Relating to Free Repair or Replacements	3	1,499	0.2%	1.1%	1.0%	0.8%
% of FP17s Relating to Continuations	30	1,499	2.0%	1.2%	1.0%	0.9%
% of Patients satisfied with the dentistry they have received	0	0	N/A	94.3%	93.2%	92.5%
% of Patients satisfied with the time they had to wait for an appointment	0	0	N/A	90.9%	88.1%	87.0%

^{*} This is based on patients treated on this contract for their most recent course of treatment.

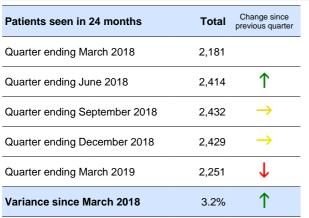


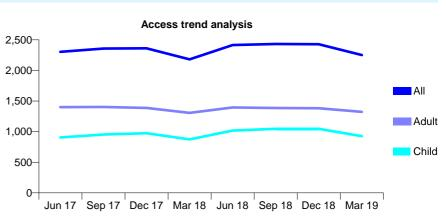
Q49 - Vital Signs At a Glance Contract Report for 140449/0002 - Year end March 2019

Name or company name	South Tyneside Foundation Trust
Contract type name	PDS Contract
Purpose of contract	General
Contract start date	01/06/2013
Contract and date	31/03/2020

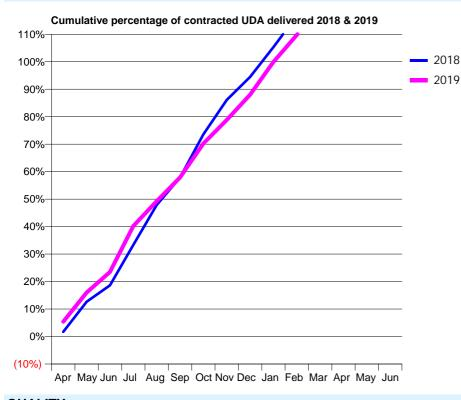
18/19 Contracted general activity (UDA)	5,050
Carry forward general activity (UDA)	0
18/19 Contracted orthodontic activity (UOA)	0
Carry forward orthodontic activity (UOA)	0
Baseline contract value	£2,111,906.47

ACCESS*





ACTIVITY



Adjusted Scheduled Activity (UDA)				
2018	2019			
87	272			
639	808			
940	1,186			
1,684	2,030			
2,417	2,488			
2,921	2,923			
3,715	3,546			
4,348	3,981			
4,770	4,444			
5,319	5,045			
5,894	5,543			
6,393	6,002			
6,736	6,300			
6,741	6,313			
6,744	6,313			
	2018 87 639 940 1,684 2,417 2,921 3,715 4,348 4,770 5,319 5,894 6,393 6,736 6,741			

QUALITY Quantity **Base Number** Contract ΑT Region **England** 10.0% % of FP17s for the same patient ID Re-attending within 3 months - Children 5.1% 12.3% 11.8% 72 1,401 % of FP17s for the same patient ID Re-attending within 3 months - Adults 122 1,783 6.8% 14.3% 15.9% 15.7% % of FP17s for the same patient ID Re-attending between 3 $\&\,9$ months - Children 350 1,401 25.0% 57.4% 60.2% 58.9% 53.0% % of FP17s for the same patient ID Re-attending between 3 & 9 months - Adults 948 53.2% 52.4% 50.8% 1,783 % of FP17s for Band 1 Urgent Courses 37 3,186 1.2% 8.2% 9.1% 9.1% % of FP17s Relating to Free Repair or Replacements 0.2% 6 3,186 1.1% 1.0% 0.8% % of FP17s Relating to Continuations 20 3.186 0.6% 1.2% 1.0% 0.9% % of Patients satisfied with the dentistry they have received N/A 94.3% 93.2% 92.5% 0 % of Patients satisfied with the time they had to wait for an appointment 0 N/A 90.9% 88.1% 87.0%

^{*} This is based on patients treated on this contract for their most recent course of treatment.

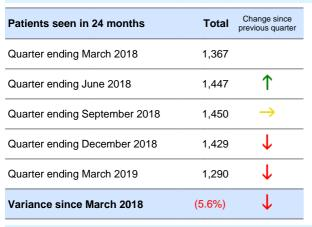


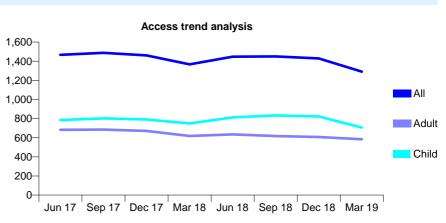
Q49 - Vital Signs At a Glance Contract Report for 140449/0003 - Year end March 2019

Name or company name	South Tyneside Foundation Trust
Contract type name	PDS Contract
Purpose of contract	General
Contract start date	01/06/2013
Contract end date	31/03/2020

18/19 Contracted general activity (UDA)	2,195
Carry forward general activity (UDA)	0
18/19 Contracted orthodontic activity (UOA)	0
Carry forward orthodontic activity (UOA)	0
Baseline contract value	£1,257,010.14

ACCESS*

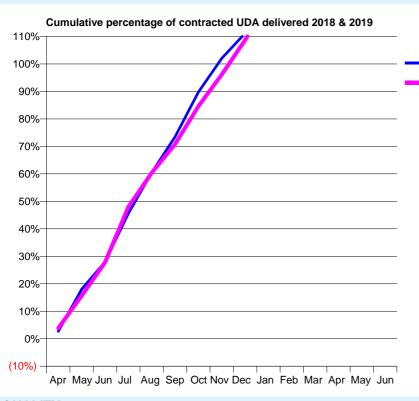




2018

2019

ACTIVITY



Adjusted Scheduled Activity (UDA)				
Month	2018	2019		
April	59	84		
May	396	343		
June	613	609		
July	1,000	1,052		
August	1,328	1,325		
September	1,611	1,553		
October	1,970	1,856		
November	2,240	2,111		
December	2,439	2,384		
January	2,804	2,705		
February	3,112	3,036		
March	3,338	3,237		
April	3,507	3,337		
May	3,522	3,350		
June	3,522	3,350		

QUALITY

	Quantity	Base Number	Contract	AT	Region	England
% of FP17s for the same patient ID Re-attending within 3 months - Children	172	1,128	15.2%	10.0%	12.3%	11.8%
% of FP17s for the same patient ID Re-attending within 3 months - Adults	93	737	12.6%	14.3%	15.9%	15.7%
% of FP17s for the same patient ID Re-attending between 3 & 9 months - Children	378	1,128	33.5%	57.4%	60.2%	58.9%
% of FP17s for the same patient ID Re-attending between 3 & 9 months - Adults	249	737	33.8%	52.4%	53.0%	50.8%
% of FP17s for Band 1 Urgent Courses	35	1,838	1.9%	8.2%	9.1%	9.1%
% of FP17s Relating to Free Repair or Replacements	2	1,838	0.1%	1.1%	1.0%	0.8%
% of FP17s Relating to Continuations	80	1,838	4.4%	1.2%	1.0%	0.9%
% of Patients satisfied with the dentistry they have received	0	0	N/A	94.3%	93.2%	92.5%
% of Patients satisfied with the time they had to wait for an appointment	0	0	N/A	90.9%	88.1%	87.0%

^{*} This is based on patients treated on this contract for their most recent course of treatment.

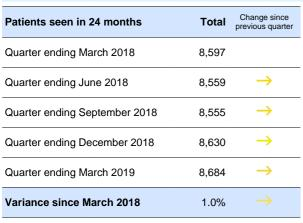


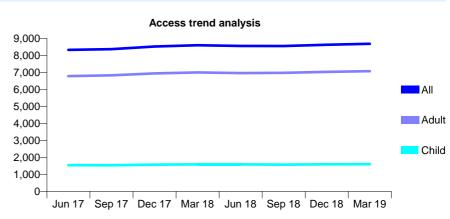
Q49 - Vital Signs At a Glance Contract Report for 141593/0001 - Year end March 2019

Name or company name	J R P Jones and Associates
Contract type name	GDS Contract
Purpose of contract	General and Orthodontic
Contract start date	01/03/2012
Contract end date	

18/19 Contracted general activity (UDA)	24,853
Carry forward general activity (UDA)	616
18/19 Contracted orthodontic activity (UOA)	342
Carry forward orthodontic activity (UOA)	0
Baseline contract value	£680,959.94

ACCESS*

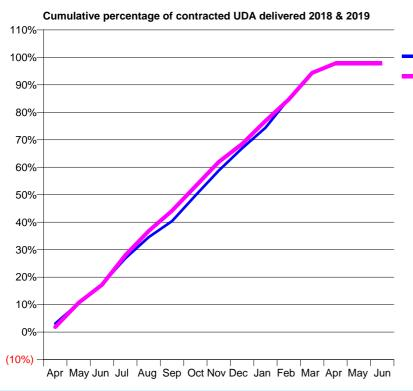




2018

2019

ACTIVITY



	Adjusted Scheduled Activity (UDA)						
Month	2018	2019					
April	823	460					
May	2,781	2,656					
June	4,584	4,275					
July	7,090	6,954					
August	9,129	9,147					
September	10,666	10,979					
October	13,124	13,186					
November	15,529	15,392					
December	17,669	17,018					
January	19,638	19,098					
February	22,434	21,052					
March	24,920	23,447					
April	25,794	24,307					
May	25,795	24,308					
June	25,795	24,308					

QUALITY

QO/LETT 1						
	Quantity	Base Number	Contract	AT	Region	England
% of FP17s for the same patient ID Re-attending within 3 months - Children		2,804	4.8%	10.0%	12.3%	11.8%
% of FP17s for the same patient ID Re-attending within 3 months - Adults		11,431	8.9%	14.3%	15.9%	15.7%
% of FP17s for the same patient ID Re-attending between 3 & 9 months - Children	2,183	2,804	77.9%	57.4%	60.2%	58.9%
% of FP17s for the same patient ID Re-attending between 3 & 9 months - Adults	8,369	11,431	73.2%	52.4%	53.0%	50.8%
% of FP17s for Band 1 Urgent Courses	614	13,793	4.5%	8.2%	9.1%	9.1%
% of FP17s Relating to Free Repair or Replacements		13,793	1.0%	1.1%	1.0%	0.8%
% of FP17s Relating to Continuations	117	13,793	0.8%	1.2%	1.0%	0.9%
% of Patients satisfied with the dentistry they have received	8	8	N/A	94.3%	93.2%	92.5%
% of Patients satisfied with the time they had to wait for an appointment	8	8	N/A	90.9%	88.1%	87.0%

^{*} This is based on patients treated on this contract for their most recent course of treatment.

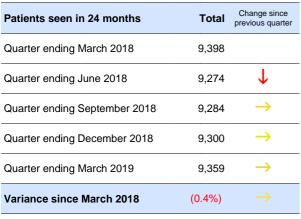


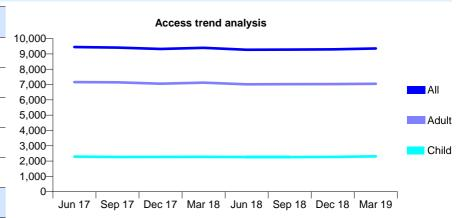
Q49 - Vital Signs At a Glance Contract Report for 141852/0001 - Year end March 2019

Name or company name	Perfect Smile Gateshead Partnership
Contract type name	GDS Contract
Purpose of contract	General and Orthodontic
Contract start date	01/07/2014
Contract end date	

18/19 Contracted general activity (UDA)	28,872
Carry forward general activity (UDA)	0
18/19 Contracted orthodontic activity (UOA)	500
Carry forward orthodontic activity (UOA)	0
Baseline contract value	£873,195.02

ACCESS*

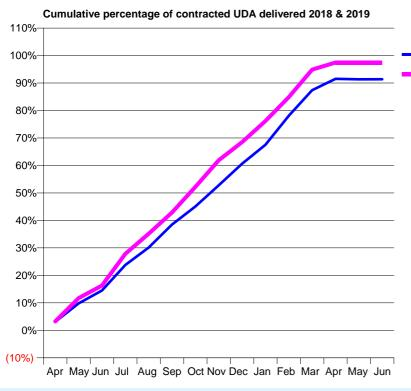




2018

2019

ACTIVITY



Adjusted Scheduled Activity (UDA)		
Month	2018	2019
April	902	933
May	2,834	3,385
June	4,185	4,704
July	6,861	8,031
August	8,696	10,159
September	11,116	12,385
October	13,013	15,072
November	15,245	17,872
December	17,508	19,774
January	19,492	21,991
February	22,542	24,503
March	25,227	27,393
April	26,423	28,140
May	26,378	28,140
June	26,384	28,137

	Quantity	Base Number	Contract	AT	Region	England
% of FP17s for the same patient ID Re-attending within 3 months - Children	209	2,811	7.4%	10.0%	12.3%	11.8%
% of FP17s for the same patient ID Re-attending within 3 months - Adults	773	8,180	9.4%	14.3%	15.9%	15.7%
% of FP17s for the same patient ID Re-attending between 3 & 9 months - Children	1,226	2,811	43.6%	57.4%	60.2%	58.9%
% of FP17s for the same patient ID Re-attending between 3 & 9 months - Adults	4,008	8,180	49.0%	52.4%	53.0%	50.8%
% of FP17s for Band 1 Urgent Courses	963	10,955	8.8%	8.2%	9.1%	9.1%
% of FP17s Relating to Free Repair or Replacements	152	10,955	1.4%	1.1%	1.0%	0.8%
% of FP17s Relating to Continuations	37	10,955	0.3%	1.2%	1.0%	0.9%
% of Patients satisfied with the dentistry they have received	5	5	N/A	94.3%	93.2%	92.5%
% of Patients satisfied with the time they had to wait for an appointment	5	5	N/A	90.9%	88.1%	87.0%

^{*} This is based on patients treated on this contract for their most recent course of treatment.

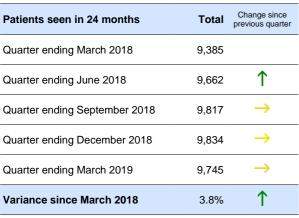


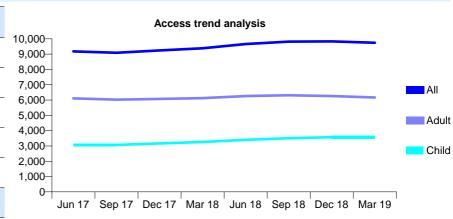
Q49 - Vital Signs At a Glance Contract Report for 142050/0001 - Year end March 2019

Name or company name	The Grainger Stockton, Birtley and Stanley
Contract type name	GDS Contract
Purpose of contract	General
Contract start date	01/02/2014
Contract end date	

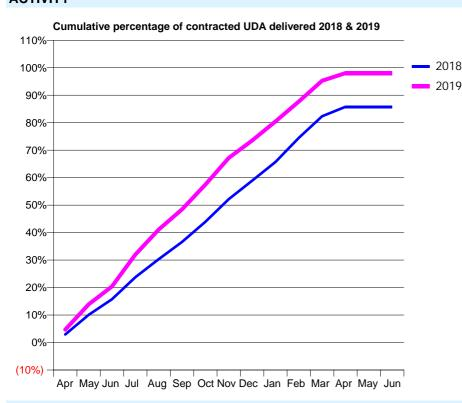
18/19 Contracted general activity (UDA)	32,500
Carry forward general activity (UDA)	0
18/19 Contracted orthodontic activity (UOA)	0
Carry forward orthodontic activity (UOA)	0
Baseline contract value	£782,568.24

ACCESS*





ACTIVITY



Adjusted Scheduled Act	ivity (UDA)
2018	2019
949	1,533
3,266	4,517
5,117	6,632
7,716	10,396
9,851	13,368
11,891	15,742
14,275	18,678
16,957	21,832
19,128	23,885
21,348	26,149
24,211	28,497
26,763	30,965
27,878	31,862
27,876	31,862
27,876	31,862
	2018 949 3,266 5,117 7,716 9,851 11,891 14,275 16,957 19,128 21,348 24,211 26,763 27,878 27,876

QUALITY Quantity **Base Number** Contract ΑT Region **England** 10.0% % of FP17s for the same patient ID Re-attending within 3 months - Children 5,577 4.9% 12.3% 11.8% 276 % of FP17s for the same patient ID Re-attending within 3 months - Adults 1,032 8,264 12.5% 14.3% 15.9% 15.7% % of FP17s for the same patient ID Re-attending between 3 $\&\,9$ months - Children 3,480 5,577 62.4% 57.4% 60.2% 58.9% 4,538 53.0% % of FP17s for the same patient ID Re-attending between 3 & 9 months - Adults 54.9% 52.4% 50.8% 8,264 % of FP17s for Band 1 Urgent Courses 885 13,843 6.4% 8.2% 9.1% 9.1% % of FP17s Relating to Free Repair or Replacements 0.8% 82 13,843 0.6% 1.1% 1.0% % of FP17s Relating to Continuations 180 13.843 1.3% 1.2% 1.0% 0.9% % of Patients satisfied with the dentistry they have received N/A 94.3% 93.2% 92.5% 3 3 % of Patients satisfied with the time they had to wait for an appointment 2 N/A 90.9% 88.1% 87.0%

^{*} This is based on patients treated on this contract for their most recent course of treatment.



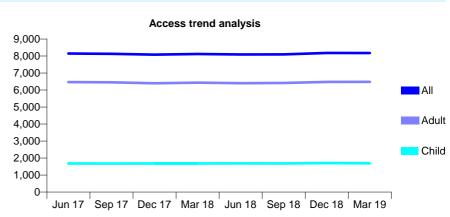
Q49 - Vital Signs At a Glance Contract Report for 143324/0001 - Year end March 2019

Name or company name	Perfect Smile Blaydon Partnership
Contract type name	GDS Contract
Purpose of contract	General
Contract start date	01/07/2014
Contract end date	

18/19 Contracted general activity (UDA)	22,584
Carry forward general activity (UDA)	857
18/19 Contracted orthodontic activity (UOA)	0
Carry forward orthodontic activity (UOA)	0
Baseline contract value	£727,413.63

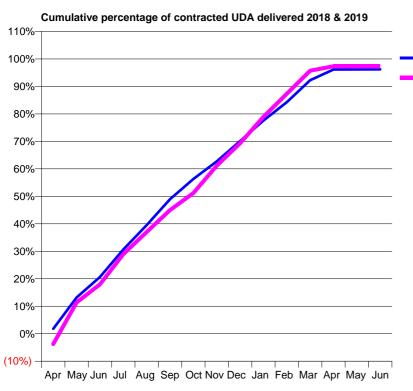
ACCESS*





2018

ACTIVITY



	Adjusted Scheduled Acti	vity (UDA)
Month	2018	2019
April	409	-857
Мау	2,986	2,574
June	4,660	4,051
July	6,924	6,535
August	8,932	8,365
September	11,053	10,160
October	12,716	11,558
November	14,162	13,808
December	15,831	15,650
January	17,516	17,823
February	19,032	19,720
March	20,834	21,614
April	21,710	21,986
May	21,724	21,986
June	21,727	21,986

QUALITY

	Quantity	Base Number	Contract	AT	Region	England
% of FP17s for the same patient ID Re-attending within 3 months - Children	54	1,982	2.7%	10.0%	12.3%	11.8%
% of FP17s for the same patient ID Re-attending within 3 months - Adults	724	7,367	9.8%	14.3%	15.9%	15.7%
% of FP17s for the same patient ID Re-attending between 3 & 9 months - Children	835	1,982	42.1%	57.4%	60.2%	58.9%
% of FP17s for the same patient ID Re-attending between 3 & 9 months - Adults	3,057	7,367	41.5%	52.4%	53.0%	50.8%
% of FP17s for Band 1 Urgent Courses	461	9,179	5.0%	8.2%	9.1%	9.1%
% of FP17s Relating to Free Repair or Replacements	88	9,179	1.0%	1.1%	1.0%	0.8%
% of FP17s Relating to Continuations	123	9,179	1.3%	1.2%	1.0%	0.9%
% of Patients satisfied with the dentistry they have received	6	6	N/A	94.3%	93.2%	92.5%
% of Patients satisfied with the time they had to wait for an appointment	5	6	N/A	90.9%	88.1%	87.0%

^{*} This is based on patients treated on this contract for their most recent course of treatment.

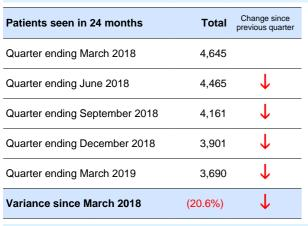


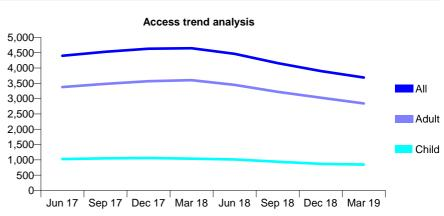
Q49 - Vital Signs At a Glance Contract Report for 143960/0001 - Year end March 2019

Name or company name	Dr I Chandler, Mr G Venchard, Mr Y Nojib
Contract type name	GDS Contract
Purpose of contract	General
Contract start date	31/01/2014
Contract end date	

18/19 Contracted general activity (UDA)	19,000
Carry forward general activity (UDA)	0
18/19 Contracted orthodontic activity (UOA)	0
Carry forward orthodontic activity (UOA)	0
Baseline contract value	£598,083.30

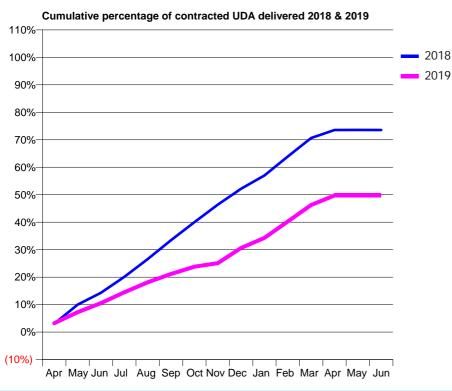
ACCESS*





2018

ACTIVITY



Adjusted Scheduled Activ	ity (UDA)
2018	2019
578	614
1,901	1,375
2,719	2,010
3,822	2,755
5,052	3,446
6,355	4,025
7,599	4,523
8,814	4,764
9,910	5,821
10,835	6,518
12,144	7,652
13,421	8,789
13,971	9,451
13,979	9,448
13,972	9,448
	578 1,901 2,719 3,822 5,052 6,355 7,599 8,814 9,910 10,835 12,144 13,421 13,971 13,979

QUALITY

QO/LETT 1						
	Quantity	Base Number	Contract	AT	Region	England
% of FP17s for the same patient ID Re-attending within 3 months - Children	60	897	6.7%	10.0%	12.3%	11.8%
% of FP17s for the same patient ID Re-attending within 3 months - Adults	310	2,733	11.3%	14.3%	15.9%	15.7%
% of FP17s for the same patient ID Re-attending between 3 & 9 months - Children	403	897	44.9%	57.4%	60.2%	58.9%
% of FP17s for the same patient ID Re-attending between 3 & 9 months - Adults	1,146	2,733	41.9%	52.4%	53.0%	50.8%
% of FP17s for Band 1 Urgent Courses	281	3,603	7.8%	8.2%	9.1%	9.1%
% of FP17s Relating to Free Repair or Replacements	24	3,603	0.7%	1.1%	1.0%	0.8%
% of FP17s Relating to Continuations	59	3,603	1.6%	1.2%	1.0%	0.9%
% of Patients satisfied with the dentistry they have received	1	2	N/A	94.3%	93.2%	92.5%
% of Patients satisfied with the time they had to wait for an appointment	1	2	N/A	90.9%	88.1%	87.0%

^{*} This is based on patients treated on this contract for their most recent course of treatment.



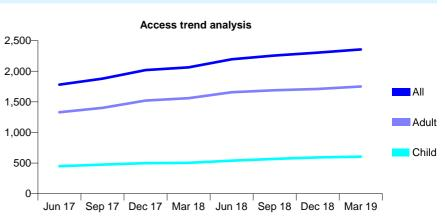
Q49 - Vital Signs At a Glance Contract Report for 144479/0001 - Year end March 2019

Name or company name	CSDP(UK) Ltd
Contract type name	GDS Contract
Purpose of contract	General
Contract start date	01/07/2010
Contract end date	

18/19 Contracted general activity (UDA)	6,622
Carry forward general activity (UDA)	-132
18/19 Contracted orthodontic activity (UOA)	0
Carry forward orthodontic activity (UOA)	0
Baseline contract value	£185,343.81

ACCESS*

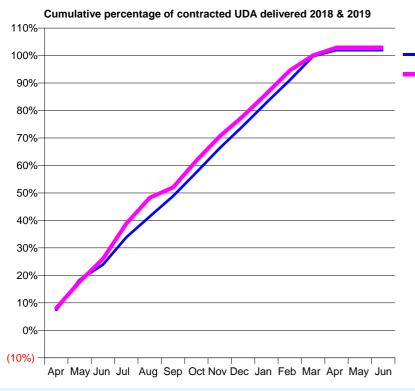




2018

2019

ACTIVITY



Adjusted Scheduled Activity (UDA)			
Month	2018	2019	
April	492	537	
May	1,218	1,173	
June	1,583	1,723	
July	2,243	2,572	
August	2,741	3,194	
September	3,233	3,443	
October	3,807	4,089	
November	4,393	4,675	
December	4,926	5,162	
January	5,487	5,703	
February	6,029	6,259	
March	6,605	6,627	
April	6,755	6,812	
May	6,754	6,812	
June	6,754	6,812	

1						
	Quantity	Base Number	Contract	AT	Region	England
% of FP17s for the same patient ID Re-attending within 3 months - Children	35	939	3.7%	10.0%	12.3%	11.8%
% of FP17s for the same patient ID Re-attending within 3 months - Adults	157	2,121	7.4%	14.3%	15.9%	15.7%
% of FP17s for the same patient ID Re-attending between 3 & 9 months - Children	541	939	57.6%	57.4%	60.2%	58.9%
% of FP17s for the same patient ID Re-attending between 3 & 9 months - Adults	1,105	2,121	52.1%	52.4%	53.0%	50.8%
% of FP17s for Band 1 Urgent Courses	110	3,078	3.6%	8.2%	9.1%	9.1%
% of FP17s Relating to Free Repair or Replacements	25	3,078	0.8%	1.1%	1.0%	0.8%
% of FP17s Relating to Continuations	35	3,078	1.1%	1.2%	1.0%	0.9%
% of Patients satisfied with the dentistry they have received	1	1	N/A	94.3%	93.2%	92.5%
% of Patients satisfied with the time they had to wait for an appointment	1	1	N/A	90.9%	88.1%	87.0%

^{*} This is based on patients treated on this contract for their most recent course of treatment.

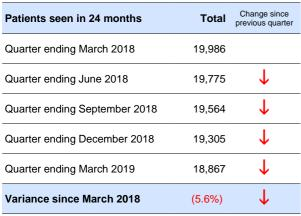


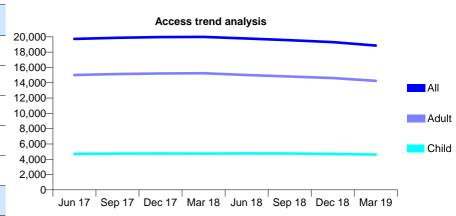
Q49 - Vital Signs At a Glance Contract Report for 144770/0001 - Year end March 2019

Name or company name	Newcastle and Wallsend Dental Practice Pa
Contract type name	GDS Contract
Purpose of contract	General
Contract start date	01/05/2013
Contract end date	

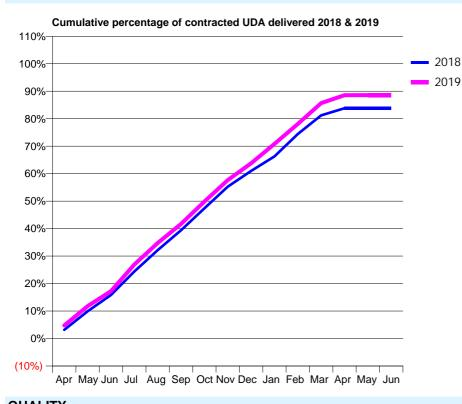
18/19 Contracted general activity (UDA)	52,238
Carry forward general activity (UDA)	0
18/19 Contracted orthodontic activity (UOA)	0
Carry forward orthodontic activity (UOA)	0
Baseline contract value	£1,379,913.02

ACCESS*





ACTIVITY



	Adjusted Scheduled Activ	vity (UDA)
Month	2018	2019
April	2,044	2,489
May	6,423	6,151
June	10,247	9,001
July	15,797	14,060
August	20,822	18,160
September	25,503	21,786
October	30,677	26,038
November	35,773	30,116
December	39,470	33,310
January	42,898	36,995
February	48,177	40,794
March	52,578	44,748
April	54,256	46,255
May	54,252	46,266
June	54,252	46,279

QUALITY Quantity **Base Number** Contract ΑT Region **England** 10.0% % of FP17s for the same patient ID Re-attending within 3 months - Children 5.3% 12.3% 11.8% 297 5,642 % of FP17s for the same patient ID Re-attending within 3 months - Adults 1,828 16,382 11.2% 14.3% 15.9% 15.7% % of FP17s for the same patient ID Re-attending between 3 $\&\,9$ months - Children 3,101 5,642 55.0% 57.4% 60.2% 58.9% 53.0% % of FP17s for the same patient ID Re-attending between 3 & 9 months - Adults 52.0% 52.4% 50.8% 8,513 16,382 % of FP17s for Band 1 Urgent Courses 2,015 21,981 9.2% 8.2% 9.1% 9.1% % of FP17s Relating to Free Repair or Replacements 0.8% 176 21,981 0.8% 1.1% 1.0% % of FP17s Relating to Continuations 283 21.981 1.3% 1.2% 1.0% 0.9% % of Patients satisfied with the dentistry they have received N/A 94.3% 93.2% 92.5% 8 % of Patients satisfied with the time they had to wait for an appointment 7 N/A 90.9% 88.1% 87.0%

^{*} This is based on patients treated on this contract for their most recent course of treatment.

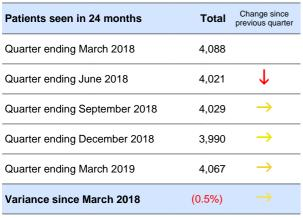


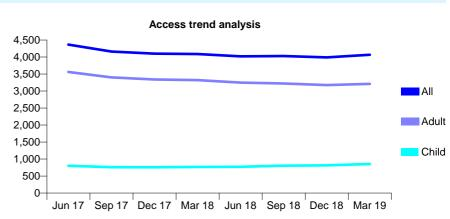
Q49 - Vital Signs At a Glance Contract Report for 144878/0001 - Year end March 2019

Name or company name	Geoff Antons Limited
Contract type name	GDS Contract
Purpose of contract	General
Contract start date	01/04/2008
Contract end date	

18/19 Contracted general activity (UDA)	19,462
Carry forward general activity (UDA)	0
18/19 Contracted orthodontic activity (UOA)	0
Carry forward orthodontic activity (UOA)	0
Baseline contract value	£527,290.60

ACCESS*

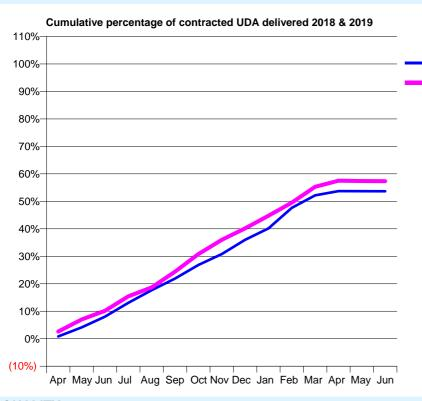




2018

2019

ACTIVITY



Adjusted Scheduled Activity (U		
Month	2018	2019
April	161	510
May	802	1,362
June	1,560	1,974
July	2,543	3,000
August	3,434	3,637
September	4,258	4,749
October	5,221	5,995
November	5,998	7,001
December	7,003	7,812
January	7,813	8,709
February	9,267	9,636
March	10,154	10,761
April	10,455	11,193
May	10,449	11,167
June	10,443	11,159

QUALITY

	Quantity	Base Number	Contract	AT	Region	England
% of FP17s for the same patient ID Re-attending within 3 months - Children	83	1,435	5.8%	10.0%	12.3%	11.8%
% of FP17s for the same patient ID Re-attending within 3 months - Adults	507	4,921	10.3%	14.3%	15.9%	15.7%
% of FP17s for the same patient ID Re-attending between 3 & 9 months - Children	934	1,435	65.1%	57.4%	60.2%	58.9%
% of FP17s for the same patient ID Re-attending between 3 & 9 months - Adults	3,164	4,921	64.3%	52.4%	53.0%	50.8%
% of FP17s for Band 1 Urgent Courses	282	6,367	4.4%	8.2%	9.1%	9.1%
% of FP17s Relating to Free Repair or Replacements	97	6,367	1.5%	1.1%	1.0%	0.8%
% of FP17s Relating to Continuations	63	6,367	1.0%	1.2%	1.0%	0.9%
% of Patients satisfied with the dentistry they have received	1	1	N/A	94.3%	93.2%	92.5%
% of Patients satisfied with the time they had to wait for an appointment	1	1	N/A	90.9%	88.1%	87.0%

^{*} This is based on patients treated on this contract for their most recent course of treatment.

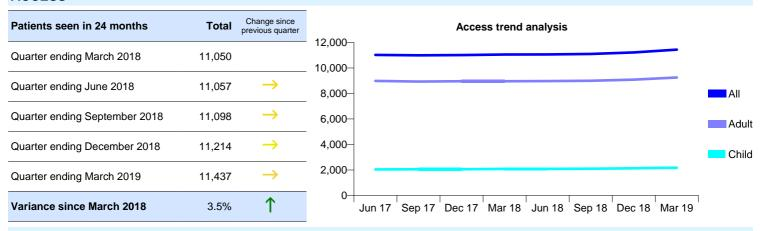


Q49 - Vital Signs At a Glance Contract Report for 148792/0001 - Year end March 2019

Name or company name	Perfect Smile North Shields Partnership
Contract type name	GDS Contract
Purpose of contract	General
Contract start date	01/07/2014
Contract end date	

18/19 Contracted general activity (UDA)	36,119
Carry forward general activity (UDA)	0
18/19 Contracted orthodontic activity (UOA)	0
Carry forward orthodontic activity (UOA)	0
Baseline contract value	£871,122.84

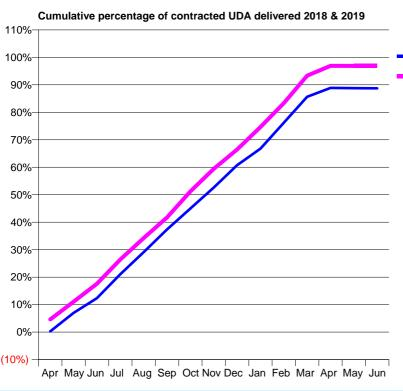
ACCESS*



2018

2019

ACTIVITY



Adjusted Scheduled Activity (UI			
Month	2018	2019	
April	100	1,667	
May	2,529	3,998	
June	4,468	6,363	
July	7,611	9,549	
August	10,516	12,360	
September	13,491	15,072	
October	16,249	18,502	
November	19,006	21,463	
December	21,931	24,004	
January	24,117	26,958	
February	27,526	30,105	
March	30,924	33,708	
April	32,090	35,001	
May	32,070	34,990	
June	32,052	34,987	

QUALITY

COALIT						
	Quantity	Base Number	Contract	AT	Region	England
% of FP17s for the same patient ID Re-attending within 3 months - Children	181	3,353	5.4%	10.0%	12.3%	11.8%
% of FP17s for the same patient ID Re-attending within 3 months - Adults	1,606	14,293	11.2%	14.3%	15.9%	15.7%
% of FP17s for the same patient ID Re-attending between 3 & 9 months - Children	2,196	3,353	65.5%	57.4%	60.2%	58.9%
% of FP17s for the same patient ID Re-attending between 3 & 9 months - Adults	9,578	14,293	67.0%	52.4%	53.0%	50.8%
% of FP17s for Band 1 Urgent Courses	828	17,751	4.7%	8.2%	9.1%	9.1%
% of FP17s Relating to Free Repair or Replacements	219	17,751	1.2%	1.1%	1.0%	0.8%
% of FP17s Relating to Continuations	83	17,751	0.5%	1.2%	1.0%	0.9%
% of Patients satisfied with the dentistry they have received	3	3	N/A	94.3%	93.2%	92.5%
% of Patients satisfied with the time they had to wait for an appointment	2	3	N/A	90.9%	88.1%	87.0%

^{*} This is based on patients treated on this contract for their most recent course of treatment.



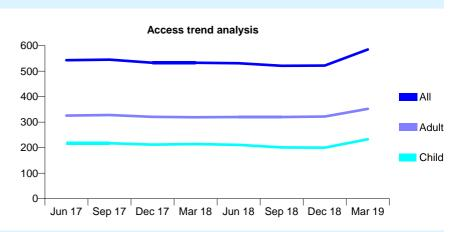
Q49 - Vital Signs At a Glance Contract Report for 150622/0001 - Year end March 2019

Name or company name	Newgate Dental Practice
Contract type name	GDS Contract
Purpose of contract	General
Contract start date	29/07/2014
Contract end date	

18/19 Contracted general activity (UDA)	1,759
Carry forward general activity (UDA)	0
18/19 Contracted orthodontic activity (UOA)	0
Carry forward orthodontic activity (UOA)	0
Baseline contract value	£40,014.08

ACCESS*

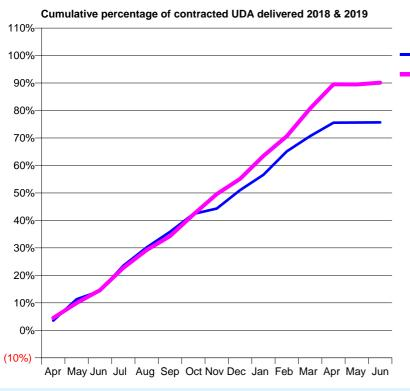
Patients seen in 24 months	Total	Change since previous quarter
Quarter ending March 2018	533	
Quarter ending June 2018	531	\rightarrow
Quarter ending September 2018	521	
Quarter ending December 2018	522	\rightarrow
Quarter ending March 2019	585	1
Variance since March 2018	9.8%	↑



2018

2019

ACTIVITY



Adjusted Scheduled Activity (UDA			
Month	2018	2019	
April	62	79	
May	199	175	
June	252	257	
July	414	400	
August	531	514	
September	630	602	
October	745	741	
November	779	872	
December	897	970	
January	996	1,117	
February	1,146	1,243	
March	1,243	1,419	
April	1,329	1,575	
May	1,330	1,574	
June	1,331	1,585	

	Quantity	Base Number	Contract	AT	Region	England
% of FP17s for the same patient ID Re-attending within 3 months - Children	21	371	5.7%	10.0%	12.3%	11.8%
% of FP17s for the same patient ID Re-attending within 3 months - Adults	78	511	15.3%	14.3%	15.9%	15.7%
% of FP17s for the same patient ID Re-attending between 3 & 9 months - Children	255	371	68.7%	57.4%	60.2%	58.9%
% of FP17s for the same patient ID Re-attending between 3 & 9 months - Adults	292	511	57.1%	52.4%	53.0%	50.8%
% of FP17s for Band 1 Urgent Courses	43	923	4.7%	8.2%	9.1%	9.1%
% of FP17s Relating to Free Repair or Replacements	11	923	1.2%	1.1%	1.0%	0.8%
% of FP17s Relating to Continuations	13	923	1.4%	1.2%	1.0%	0.9%
% of Patients satisfied with the dentistry they have received	1	1	N/A	94.3%	93.2%	92.5%
% of Patients satisfied with the time they had to wait for an appointment	0	1	N/A	90.9%	88.1%	87.0%

^{*} This is based on patients treated on this contract for their most recent course of treatment.

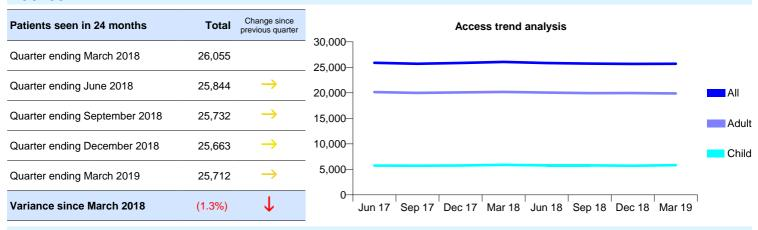


Q49 - Vital Signs At a Glance Contract Report for 150886/0001 - Year end March 2019

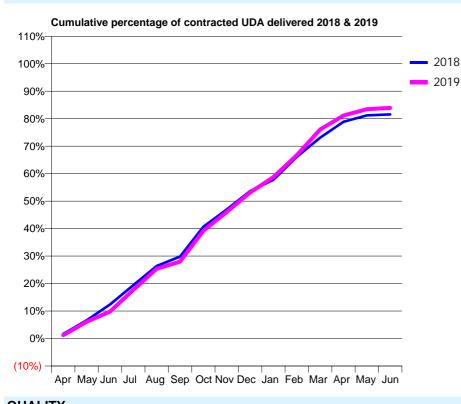
Name or company name	Silver and Charlton
Contract type name	GDS Contract
Purpose of contract	General
Contract start date	01/07/2013
Contract and data	

18/19 Contracted general activity (UDA)	86,878
Carry forward general activity (UDA)	0
18/19 Contracted orthodontic activity (UOA)	0
Carry forward orthodontic activity (UOA)	0
Baseline contract value	£2,470,808.07

ACCESS*



ACTIVITY



	Adjusted Scheduled Activ	vity (UDA)
Month	2018	2019
April	1,537	1,050
May	6,034	5,307
June	11,239	8,492
July	17,620	15,388
August	23,977	22,066
September	27,096	24,300
October	36,965	34,082
November	42,691	40,000
December	48,747	46,150
January	52,491	51,062
February	60,089	57,993
March	66,399	66,092
April	71,671	70,496
May	73,792	72,489
June	74,096	72,891

QUALITY						
	Quantity	Base Number	Contract	AT	Region	England
% of FP17s for the same patient ID Re-attending within 3 months - Children	483	6,674	7.2%	10.0%	12.3%	11.8%
% of FP17s for the same patient ID Re-attending within 3 months - Adults	3,509	23,256	15.1%	14.3%	15.9%	15.7%
% of FP17s for the same patient ID Re-attending between 3 & 9 months - Children	2,503	6,674	37.5%	57.4%	60.2%	58.9%
% of FP17s for the same patient ID Re-attending between 3 & 9 months - Adults	9,207	23,256	39.6%	52.4%	53.0%	50.8%
% of FP17s for Band 1 Urgent Courses	2,242	29,572	7.6%	8.2%	9.1%	9.1%
% of FP17s Relating to Free Repair or Replacements	488	29,572	1.7%	1.1%	1.0%	0.8%
% of FP17s Relating to Continuations	623	29,572	2.1%	1.2%	1.0%	0.9%
% of Patients satisfied with the dentistry they have received	7	8	N/A	94.3%	93.2%	92.5%
% of Patients satisfied with the time they had to wait for an appointment	8	8	N/A	90.9%	88.1%	87.0%

^{*} This is based on patients treated on this contract for their most recent course of treatment.



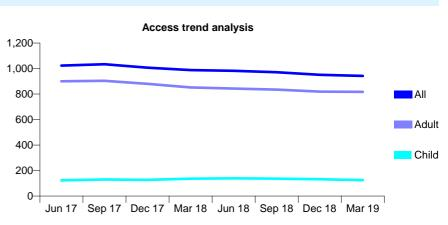
Q49 - Vital Signs At a Glance Contract Report for 153923/0001 - Year end March 2019

Name or company name	Mr Devanand Isukapatla	
Contract type name	GDS Contract	
Purpose of contract	General	
Contract start date	01/11/2015	
Contract end date		

18/19 Contracted general activity (UDA)	3,371
Carry forward general activity (UDA)	0
18/19 Contracted orthodontic activity (UOA)	0
Carry forward orthodontic activity (UOA)	0
Baseline contract value	£87,620.67

ACCESS*

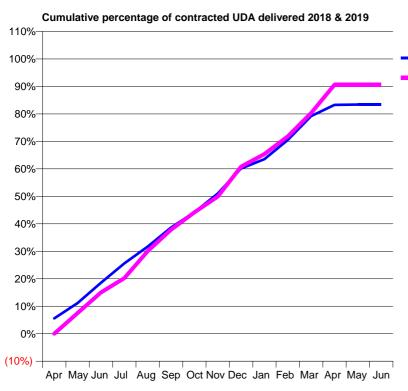




2018

2019

ACTIVITY



	Adjusted Scheduled Activ	ity (UDA)
Month	2018	2019
April	189	0
May	377	254
June	626	506
July	863	682
August	1,068	1,013
September	1,302	1,275
October	1,490	1,489
November	1,720	1,683
December	2,027	2,049
January	2,141	2,204
February	2,378	2,422
March	2,670	2,707
April	2,807	3,055
May	2,811	3,055
June	2,811	3,055

QUALITY

	Quantity	Base Number	Contract	AT	Region	England
% of FP17s for the same patient ID Re-attending within 3 months - Children	20	236	8.5%	10.0%	12.3%	11.8%
% of FP17s for the same patient ID Re-attending within 3 months - Adults	167	1,278	13.1%	14.3%	15.9%	15.7%
% of FP17s for the same patient ID Re-attending between 3 & 9 months - Children	154	236	65.3%	57.4%	60.2%	58.9%
% of FP17s for the same patient ID Re-attending between 3 & 9 months - Adults	863	1,278	67.5%	52.4%	53.0%	50.8%
% of FP17s for Band 1 Urgent Courses	96	1,586	6.1%	8.2%	9.1%	9.1%
% of FP17s Relating to Free Repair or Replacements	16	1,586	1.0%	1.1%	1.0%	0.8%
% of FP17s Relating to Continuations	40	1,586	2.5%	1.2%	1.0%	0.9%
% of Patients satisfied with the dentistry they have received	1	1	N/A	94.3%	93.2%	92.5%
% of Patients satisfied with the time they had to wait for an appointment	1	1	N/A	90.9%	88.1%	87.0%

^{*} This is based on patients treated on this contract for their most recent course of treatment.

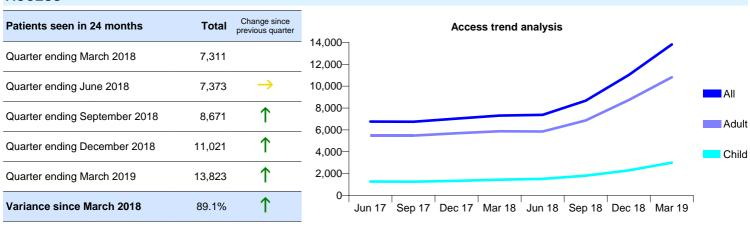


Q49 - Vital Signs At a Glance Contract Report for 156663/0001 - Year end March 2019

Name or company name	The Belvedere Dental Practice Ltd
Contract type name	GDS Contract
Purpose of contract	General and Orthodontic
Contract start date	01/09/2010
Contract end date	

18/19 Contracted general activity (UDA)	44,000
Carry forward general activity (UDA)	40
18/19 Contracted orthodontic activity (UOA)	0
Carry forward orthodontic activity (UOA)	0
Baseline contract value	£1,077,120.00

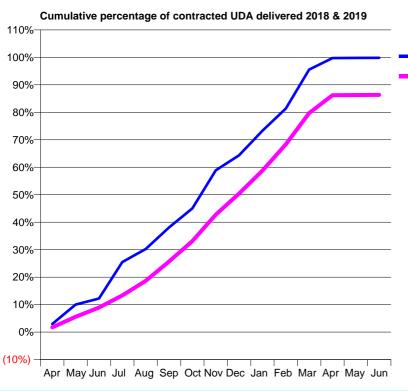
ACCESS*



2018

2019

ACTIVITY



	vity (UDA)	
Month	2018	2019
April	625	760
May	2,125	2,463
June	2,586	3,920
July	5,394	5,873
August	6,399	8,206
September	8,062	11,303
October	9,534	14,577
November	12,458	18,803
December	13,619	22,186
January	15,505	25,864
February	17,216	30,072
March	20,214	35,062
April	21,105	37,929
May	21,116	37,968
June	21,123	37,986

QO/LLITT						
	Quantity	Base Number	Contract	AT	Region	England
% of FP17s for the same patient ID Re-attending within 3 months - Children	248	4,432	5.6%	10.0%	12.3%	11.8%
% of FP17s for the same patient ID Re-attending within 3 months - Adults	2,079	15,709	13.2%	14.3%	15.9%	15.7%
% of FP17s for the same patient ID Re-attending between 3 & 9 months - Children	1,985	4,432	44.8%	57.4%	60.2%	58.9%
% of FP17s for the same patient ID Re-attending between 3 & 9 months - Adults	6,595	15,709	42.0%	52.4%	53.0%	50.8%
% of FP17s for Band 1 Urgent Courses	2,040	21,014	9.7%	8.2%	9.1%	9.1%
% of FP17s Relating to Free Repair or Replacements	113	21,014	0.5%	1.1%	1.0%	0.8%
% of FP17s Relating to Continuations	281	21,014	1.3%	1.2%	1.0%	0.9%
% of Patients satisfied with the dentistry they have received	7	7	N/A	94.3%	93.2%	92.5%
% of Patients satisfied with the time they had to wait for an appointment	5	7	N/A	90.9%	88.1%	87.0%

^{*} This is based on patients treated on this contract for their most recent course of treatment.



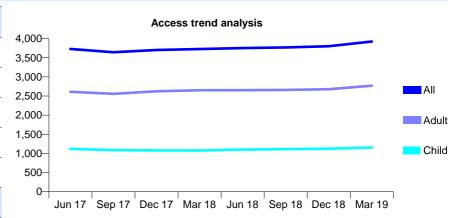
Q49 - Vital Signs At a Glance Contract Report for 157457/0001 - Year end March 2019

Name or company name	Northumbria Dental Care Limited
Contract type name	Pilot Contract
Purpose of contract	General and Orthodontic
Contract start date	01/01/2012
Contract end date	

18/19 Contracted general activity (UDA)	13,343
Carry forward general activity (UDA)	0
18/19 Contracted orthodontic activity (UOA)	420
Carry forward orthodontic activity (UOA)	0
Baseline contract value	£455,504.37

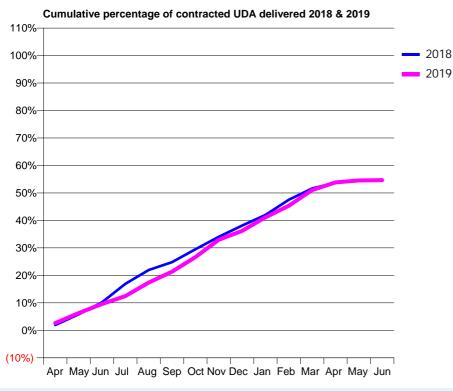
ACCESS*





2019

ACTIVITY



Adjusted Scheduled Activity (UDA)				
Month	2018	2019		
April	245	350		
May	739	836		
June	1,293	1,277		
July	2,147	1,664		
August	2,789	2,320		
September	3,154	2,848		
October	3,749	3,554		
November	4,327	4,397		
December	4,846	4,829		
January	5,339	5,485		
February	6,039	6,048		
March	6,565	6,812		
April	6,832	7,183		
May	6,924	7,277		
June	6,972	7,295		

	Quantity	Base Number	Contract	AT	Region	England
% of FP17s for the same patient ID Re-attending within 3 months - Children	87	1,326	6.6%	10.0%	12.3%	11.8%
% of FP17s for the same patient ID Re-attending within 3 months - Adults	309	2,782	11.1%	14.3%	15.9%	15.7%
% of FP17s for the same patient ID Re-attending between 3 & 9 months - Children	496	1,326	37.4%	57.4%	60.2%	58.9%
% of FP17s for the same patient ID Re-attending between 3 & 9 months - Adults	929	2,782	33.4%	52.4%	53.0%	50.8%
% of FP17s for Band 1 Urgent Courses	166	3,259	5.1%	8.2%	9.1%	9.1%
% of FP17s Relating to Free Repair or Replacements	10	3,259	0.3%	1.1%	1.0%	0.8%
% of FP17s Relating to Continuations	31	3,259	1.0%	1.2%	1.0%	0.9%
% of Patients satisfied with the dentistry they have received	3	3	N/A	94.3%	93.2%	92.5%
% of Patients satisfied with the time they had to wait for an appointment	3	3	N/A	90.9%	88.1%	87.0%

^{*} This is based on patients treated on this contract for their most recent course of treatment.

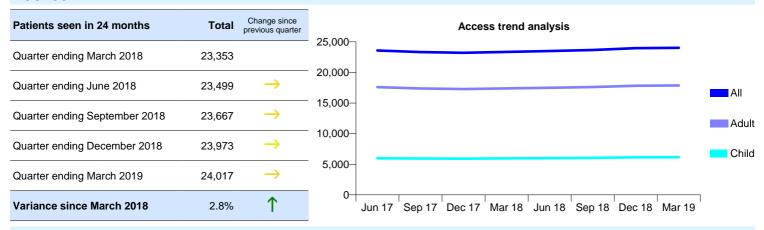


Q49 - Vital Signs At a Glance Contract Report for 159891/0001 - Year end March 2019

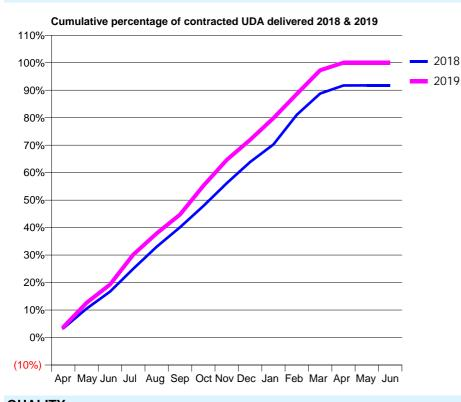
Name or company name	The Southwick and Whitburn Dental Practic
Contract type name	GDS Contract
Purpose of contract	General
Contract start date	01/04/2014
Contract end date	

18/19 Contracted general activity (UDA)	64,555
Carry forward general activity (UDA)	0
18/19 Contracted orthodontic activity (UOA)	0
Carry forward orthodontic activity (UOA)	0
Baseline contract value	£1,783,765.76

ACCESS*



ACTIVITY



	Adjusted Scheduled Act	ivity (UDA)
Month	2018	2019
April	2,177	2,431
May	6,899	8,173
June	10,912	12,442
July	16,367	19,491
August	21,596	24,459
September	26,229	28,872
October	31,297	35,656
November	36,726	41,730
December	41,751	46,430
January	45,942	51,541
February	52,996	57,214
March	58,045	62,773
April	59,961	64,567
May	59,986	64,568
June	59,984	64,570

QUALITY						
	Quantity	Base Number	Contract	AT	Region	England
% of FP17s for the same patient ID Re-attending within 3 months - Children	574	8,288	6.9%	10.0%	12.3%	11.8%
% of FP17s for the same patient ID Re-attending within 3 months - Adults	2,457	22,241	11.0%	14.3%	15.9%	15.7%
% of FP17s for the same patient ID Re-attending between 3 & 9 months - Children	4,314	8,288	52.1%	57.4%	60.2%	58.9%
% of FP17s for the same patient ID Re-attending between 3 & 9 months - Adults	11,278	22,241	50.7%	52.4%	53.0%	50.8%
% of FP17s for Band 1 Urgent Courses	2,758	30,566	9.0%	8.2%	9.1%	9.1%
% of FP17s Relating to Free Repair or Replacements	149	30,566	0.5%	1.1%	1.0%	0.8%
% of FP17s Relating to Continuations	277	30,566	0.9%	1.2%	1.0%	0.9%
% of Patients satisfied with the dentistry they have received	19	20	95.0%	94.3%	93.2%	92.5%
% of Patients satisfied with the time they had to wait for an appointment	18	20	90.0%	90.9%	88.1%	87.0%

^{*} This is based on patients treated on this contract for their most recent course of treatment.

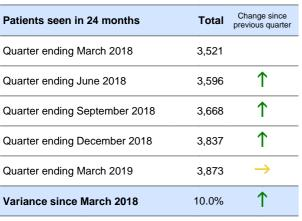


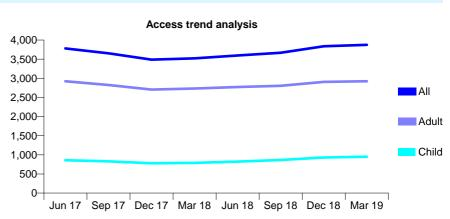
Q49 - Vital Signs At a Glance Contract Report for 160296/0001 - Year end March 2019

Name or company name	Queen Street Dental Practice Partnership
Contract type name	GDS Contract
Purpose of contract	General
Contract start date	22/10/2009
Contract end date	

18/19 Contracted general activity (UDA)	12,600
Carry forward general activity (UDA)	123
18/19 Contracted orthodontic activity (UOA)	0
Carry forward orthodontic activity (UOA)	0
Baseline contract value	£351,637.21

ACCESS*

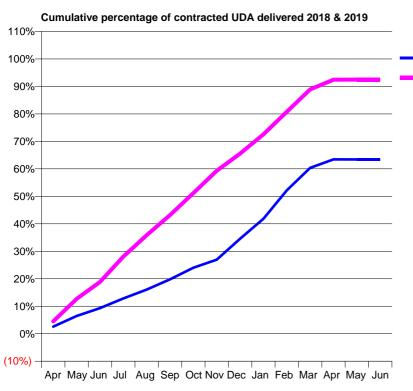




2018

2019

ACTIVITY



Adjusted Scheduled Activity (UDA				
Month	2018	2019		
April	310	568		
May	774	1,597		
June	1,118	2,370		
July	1,540	3,537		
August	1,925	4,519		
September	2,376	5,441		
October	2,881	6,451		
November	3,234	7,474		
December	4,147	8,258		
January	5,021	9,141		
February	6,263	10,177		
March	7,244	11,200		
April	7,614	11,649		
May	7,611	11,650		
June	7,611	11,650		

QUALITY

407.2.1						
	Quantity	Base Number	Contract	AT	Region	England
% of FP17s for the same patient ID Re-attending within 3 months - Children	121	1,696	7.1%	10.0%	12.3%	11.8%
% of FP17s for the same patient ID Re-attending within 3 months - Adults	576	4,473	12.9%	14.3%	15.9%	15.7%
% of FP17s for the same patient ID Re-attending between 3 & 9 months - Children	837	1,696	49.4%	57.4%	60.2%	58.9%
% of FP17s for the same patient ID Re-attending between 3 & 9 months - Adults	2,072	4,473	46.3%	52.4%	53.0%	50.8%
% of FP17s for Band 1 Urgent Courses	492	6,227	7.9%	8.2%	9.1%	9.1%
% of FP17s Relating to Free Repair or Replacements	78	6,227	1.3%	1.1%	1.0%	0.8%
% of FP17s Relating to Continuations	94	6,227	1.5%	1.2%	1.0%	0.9%
% of Patients satisfied with the dentistry they have received	0	0	N/A	94.3%	93.2%	92.5%
% of Patients satisfied with the time they had to wait for an appointment	0	0	N/A	90.9%	88.1%	87.0%

^{*} This is based on patients treated on this contract for their most recent course of treatment.

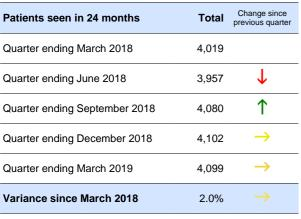


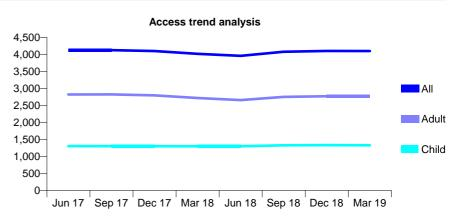
Q49 - Vital Signs At a Glance Contract Report for 162507/0001 - Year end March 2019

Name or company name	Tyneview Dental Practice
Contract type name	GDS Contract
Purpose of contract	General
Contract start date	04/06/2015
Contract end date	

18/19 Contracted general activity (UDA)	13,000
Carry forward general activity (UDA)	-259
18/19 Contracted orthodontic activity (UOA)	0
Carry forward orthodontic activity (UOA)	0
Baseline contract value	£325,070.09

ACCESS*

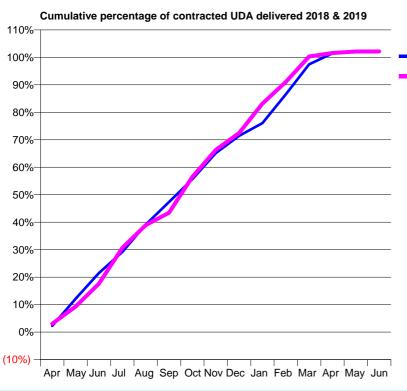




2018

2019

ACTIVITY



	Adjusted Scheduled Activ	vity (UDA)
Month	2018	2019
April	295	395
May	1,582	1,209
June	2,798	2,290
July	3,789	3,985
August	5,088	5,060
September	6,152	5,644
October	7,235	7,344
November	8,469	8,621
December	9,287	9,417
January	9,885	10,810
February	11,247	11,834
March	12,670	13,041
April	13,189	13,203
May	13,259	13,274
June	13,259	13,280

	Quantity	Base Number	Contract	AT	Region	England
% of FP17s for the same patient ID Re-attending within 3 months - Children	86	1,649	5.2%	10.0%	12.3%	11.8%
% of FP17s for the same patient ID Re-attending within 3 months - Adults	310	2,858	10.8%	14.3%	15.9%	15.7%
% of FP17s for the same patient ID Re-attending between 3 & 9 months - Children	817	1,649	49.5%	57.4%	60.2%	58.9%
% of FP17s for the same patient ID Re-attending between 3 & 9 months - Adults	1,028	2,858	36.0%	52.4%	53.0%	50.8%
% of FP17s for Band 1 Urgent Courses	434	4,193	10.4%	8.2%	9.1%	9.1%
% of FP17s Relating to Free Repair or Replacements	29	4,193	0.7%	1.1%	1.0%	0.8%
% of FP17s Relating to Continuations	4	4,193	0.1%	1.2%	1.0%	0.9%
% of Patients satisfied with the dentistry they have received	1	3	N/A	94.3%	93.2%	92.5%
% of Patients satisfied with the time they had to wait for an appointment	2	3	N/A	90.9%	88.1%	87.0%

^{*} This is based on patients treated on this contract for their most recent course of treatment.



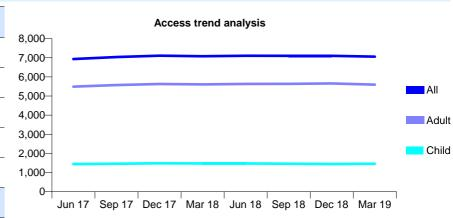
Q49 - Vital Signs At a Glance Contract Report for 168564/0001 - Year end March 2019

Name or company name	The Grainger Stockton, Birtley and Stanley
Contract type name	GDS Contract
Purpose of contract	General
Contract start date	01/02/2014
Contract end date	

18/19 Contracted general activity (UDA)	21,272
Carry forward general activity (UDA)	-416
18/19 Contracted orthodontic activity (UOA)	0
Carry forward orthodontic activity (UOA)	0
Baseline contract value	£483,636.47

ACCESS*

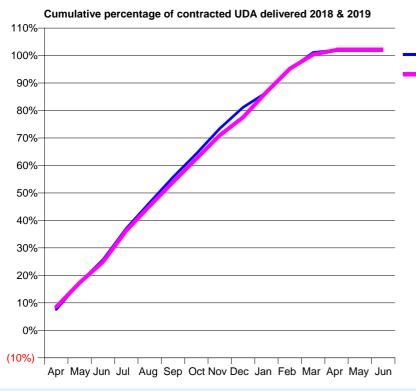
Patients seen in 24 months	Total	Change since previous quarter
Quarter ending March 2018	7,079	
Quarter ending June 2018	7,106	\rightarrow
Quarter ending September 2018	7,103	\rightarrow
Quarter ending December 2018	7,103	\rightarrow
Quarter ending March 2019	7,058	\rightarrow
Variance since March 2018	(0.3%)	\rightarrow



2018

2019

ACTIVITY



	Adjusted Scheduled Activ	vity (UDA)
Month	2018	2019
April	1,623	1,821
May	3,693	3,684
June	5,462	5,294
July	7,891	7,720
August	9,889	9,632
September	11,856	11,472
October	13,675	13,284
November	15,623	15,103
December	17,265	16,486
January	18,413	18,442
February	20,187	20,248
March	21,508	21,348
April	21,688	21,704
May	21,688	21,704
June	21,688	21,703

	Quantity	Base Number	Contract	AT	Region	England
% of FP17s for the same patient ID Re-attending within 3 months - Children	84	2,228	3.8%	10.0%	12.3%	11.8%
% of FP17s for the same patient ID Re-attending within 3 months - Adults	573	7,754	7.4%	14.3%	15.9%	15.7%
% of FP17s for the same patient ID Re-attending between 3 & 9 months - Children	1,442	2,228	64.7%	57.4%	60.2%	58.9%
% of FP17s for the same patient ID Re-attending between 3 & 9 months - Adults	4,939	7,754	63.7%	52.4%	53.0%	50.8%
% of FP17s for Band 1 Urgent Courses	469	10,052	4.7%	8.2%	9.1%	9.1%
% of FP17s Relating to Free Repair or Replacements	10	10,052	0.1%	1.1%	1.0%	0.8%
% of FP17s Relating to Continuations	22	10,052	0.2%	1.2%	1.0%	0.9%
% of Patients satisfied with the dentistry they have received	4	6	N/A	94.3%	93.2%	92.5%
% of Patients satisfied with the time they had to wait for an appointment	5	6	N/A	90.9%	88.1%	87.0%

^{*} This is based on patients treated on this contract for their most recent course of treatment.

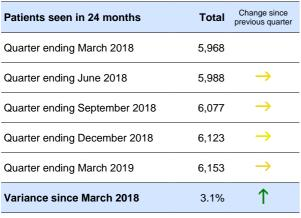


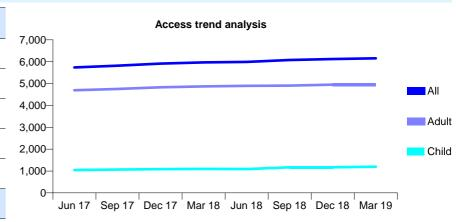
Q49 - Vital Signs At a Glance Contract Report for 168866/0001 - Year end March 2019

Name or company name	H Singh & Associates Ltd
Contract type name	GDS Contract
Purpose of contract	General and Orthodontic
Contract start date	01/04/2010
Contract end date	

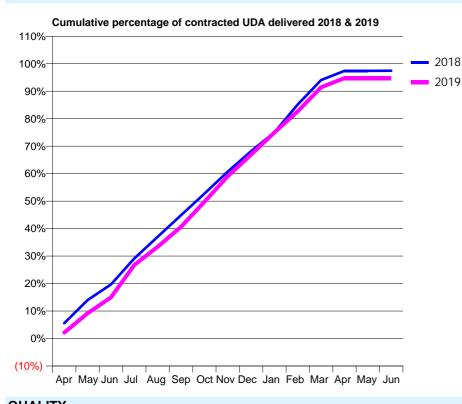
18/19 Contracted general activity (UDA)	18,452
Carry forward general activity (UDA)	469
18/19 Contracted orthodontic activity (UOA)	0
Carry forward orthodontic activity (UOA)	0
Baseline contract value	£510,929.93

ACCESS*





ACTIVITY



	Adjusted Scheduled Activ	rity (UDA)
Month	2018	2019
April	1,032	399
May	2,580	1,693
June	3,629	2,762
July	5,373	4,943
August	6,829	6,166
September	8,276	7,497
October	9,725	9,175
November	11,204	10,898
December	12,578	12,346
January	13,841	13,833
February	15,718	15,257
March	17,355	16,869
April	17,973	17,486
May	17,971	17,487
June	17,983	17,487

QUALITY						
	Quantity	Base Number	Contract	AT	Region	England
% of FP17s for the same patient ID Re-attending within 3 months - Children	116	1,664	7.0%	10.0%	12.3%	11.8%
% of FP17s for the same patient ID Re-attending within 3 months - Adults	1,527	7,582	20.1%	14.3%	15.9%	15.7%
% of FP17s for the same patient ID Re-attending between 3 & 9 months - Children	780	1,664	46.9%	57.4%	60.2%	58.9%
% of FP17s for the same patient ID Re-attending between 3 & 9 months - Adults	3,815	7,582	50.3%	52.4%	53.0%	50.8%
% of FP17s for Band 1 Urgent Courses	917	9,212	10.0%	8.2%	9.1%	9.1%
% of FP17s Relating to Free Repair or Replacements	246	9,212	2.7%	1.1%	1.0%	0.8%
% of FP17s Relating to Continuations	162	9,212	1.8%	1.2%	1.0%	0.9%
% of Patients satisfied with the dentistry they have received	2	2	N/A	94.3%	93.2%	92.5%
% of Patients satisfied with the time they had to wait for an appointment	2	2	N/A	90.9%	88.1%	87.0%

^{*} This is based on patients treated on this contract for their most recent course of treatment.

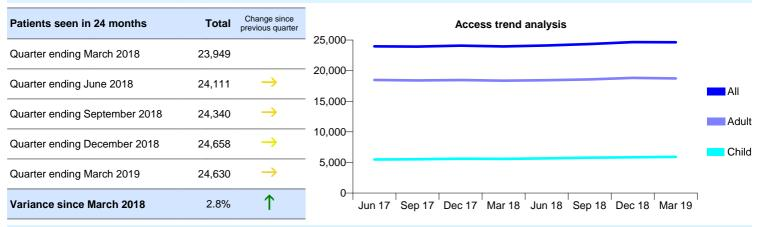


Q49 - Vital Signs At a Glance Contract Report for 170011/0001 - Year end March 2019

Name or company name	SRDP
Contract type name	GDS Contract
Purpose of contract	General and Orthodontic
Contract start date	01/10/2007
Contract end date	

18/19 Contracted general activity (UDA)	71,715
Carry forward general activity (UDA)	0
18/19 Contracted orthodontic activity (UOA)	1,281
Carry forward orthodontic activity (UOA)	0
Baseline contract value	£2,148,966.03

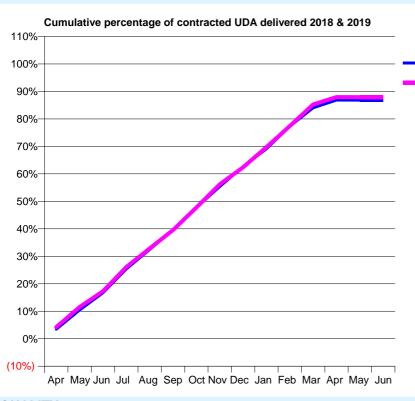
ACCESS*



2018

2019

ACTIVITY



	Adjusted Scheduled Acti	vity (UDA)
Month	2018	2019
April	2,521	3,001
May	7,762	8,221
June	12,427	12,304
July	18,916	18,569
August	24,218	23,403
September	29,549	28,155
October	35,582	34,005
November	41,323	40,020
December	46,733	44,421
January	51,590	49,658
February	57,702	55,119
March	62,750	60,716
April	64,839	62,614
May	64,828	62,605
June	64,825	62,604

QUALITY

407.						
	Quantity	Base Number	Contract	AT	Region	England
% of FP17s for the same patient ID Re-attending within 3 months - Children	481	7,789	6.2%	10.0%	12.3%	11.8%
% of FP17s for the same patient ID Re-attending within 3 months - Adults	2,703	22,388	12.1%	14.3%	15.9%	15.7%
% of FP17s for the same patient ID Re-attending between 3 & 9 months - Children	3,852	7,789	49.5%	57.4%	60.2%	58.9%
% of FP17s for the same patient ID Re-attending between 3 & 9 months - Adults	10,411	22,388	46.5%	52.4%	53.0%	50.8%
% of FP17s for Band 1 Urgent Courses	2,110	29,388	7.2%	8.2%	9.1%	9.1%
% of FP17s Relating to Free Repair or Replacements	286	29,388	1.0%	1.1%	1.0%	0.8%
% of FP17s Relating to Continuations	467	29,388	1.6%	1.2%	1.0%	0.9%
% of Patients satisfied with the dentistry they have received	7	7	N/A	94.3%	93.2%	92.5%
% of Patients satisfied with the time they had to wait for an appointment	6	7	N/A	90.9%	88.1%	87.0%

^{*} This is based on patients treated on this contract for their most recent course of treatment.

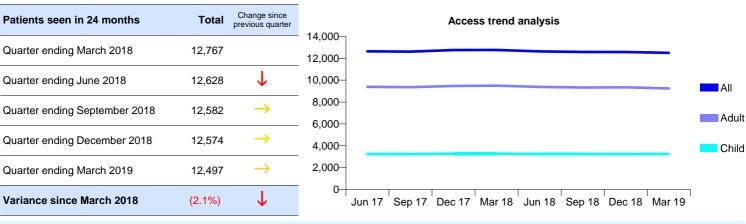


Q49 - Vital Signs At a Glance Contract Report for 170941/0001 - Year end March 2019

Name or company name	InDental Practice Limited
Contract type name	GDS Contract
Purpose of contract	General
Contract start date	01/07/2008
Contract end date	

18/19 Contracted general activity (UDA)	38,323
Carry forward general activity (UDA)	-731
18/19 Contracted orthodontic activity (UOA)	0
Carry forward orthodontic activity (UOA)	0
Baseline contract value	£1,172,314.43

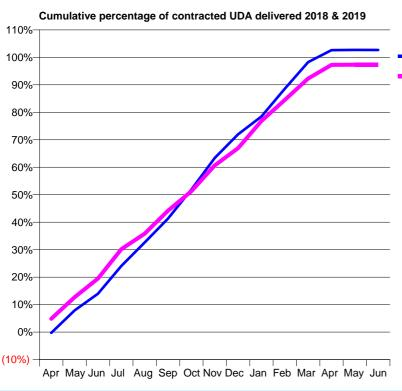
ACCESS*



2018

2019

ACTIVITY



Adjusted Scheduled Act	ivity (UDA)
2018	2019
-107	1,812
2,898	4,754
5,106	7,280
8,808	11,260
11,928	13,369
15,105	16,493
18,963	19,126
23,172	22,646
26,313	24,980
28,686	28,671
32,375	31,537
35,915	34,431
37,510	36,286
37,533	36,310
37,530	36,316
	2018 -107 2,898 5,106 8,808 11,928 15,105 18,963 23,172 26,313 28,686 32,375 35,915 37,510 37,533

QO/LLITT						
	Quantity	Base Number	Contract	AT	Region	England
% of FP17s for the same patient ID Re-attending within 3 months - Children	369	4,547	8.1%	10.0%	12.3%	11.8%
% of FP17s for the same patient ID Re-attending within 3 months - Adults	2,397	12,521	19.1%	14.3%	15.9%	15.7%
% of FP17s for the same patient ID Re-attending between 3 & 9 months - Children	2,479	4,547	54.5%	57.4%	60.2%	58.9%
% of FP17s for the same patient ID Re-attending between 3 & 9 months - Adults	6,223	12,521	49.7%	52.4%	53.0%	50.8%
% of FP17s for Band 1 Urgent Courses	1,840	16,497	11.2%	8.2%	9.1%	9.1%
% of FP17s Relating to Free Repair or Replacements	213	16,497	1.3%	1.1%	1.0%	0.8%
% of FP17s Relating to Continuations	111	16,497	0.7%	1.2%	1.0%	0.9%
% of Patients satisfied with the dentistry they have received	4	4	N/A	94.3%	93.2%	92.5%
% of Patients satisfied with the time they had to wait for an appointment	4	4	N/A	90.9%	88.1%	87.0%

^{*} This is based on patients treated on this contract for their most recent course of treatment.

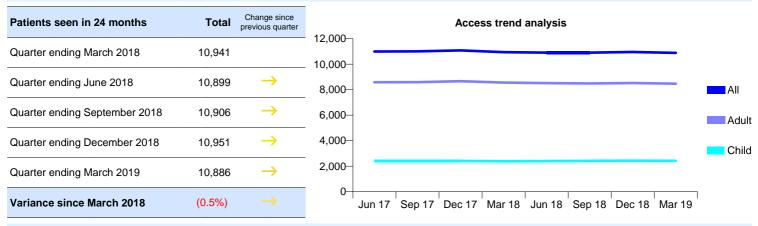


Q49 - Vital Signs At a Glance Contract Report for 172847/0001 - Year end March 2019

Name or company name	Newcastle and Wallsend Dental Practice Pa
Contract type name	GDS Contract
Purpose of contract	General
Contract start date	01/05/2013
Contract end date	

18/19 Contracted general activity (UDA)	32,000
Carry forward general activity (UDA)	0
18/19 Contracted orthodontic activity (UOA)	0
Carry forward orthodontic activity (UOA)	0
Baseline contract value	£861,734.40

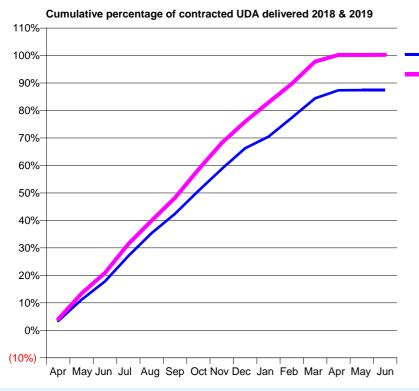
ACCESS*



2018

2019

ACTIVITY



	Adjusted Scheduled Acti	vity (UDA)
Month	2018	2019
April	1,261	1,305
May	4,109	4,299
June	6,549	6,689
July	9,945	10,052
August	13,009	12,788
September	15,597	15,435
October	18,655	18,719
November	21,595	21,821
December	24,348	24,294
January	25,901	26,526
February	28,437	28,719
March	31,042	31,302
April	32,106	32,068
May	32,134	32,063
June	32,125	32,086

	Quantity	Base Number	Contract	AT	Region	England
% of FP17s for the same patient ID Re-attending within 3 months - Children	129	3,291	3.9%	10.0%	12.3%	11.8%
% of FP17s for the same patient ID Re-attending within 3 months - Adults	1,216	10,719	11.3%	14.3%	15.9%	15.7%
% of FP17s for the same patient ID Re-attending between 3 & 9 months - Children	1,736	3,291	52.7%	57.4%	60.2%	58.9%
% of FP17s for the same patient ID Re-attending between 3 & 9 months - Adults	5,344	10,719	49.9%	52.4%	53.0%	50.8%
% of FP17s for Band 1 Urgent Courses	932	13,923	6.7%	8.2%	9.1%	9.1%
% of FP17s Relating to Free Repair or Replacements	137	13,923	1.0%	1.1%	1.0%	0.8%
% of FP17s Relating to Continuations	203	13,923	1.5%	1.2%	1.0%	0.9%
% of Patients satisfied with the dentistry they have received	4	4	N/A	94.3%	93.2%	92.5%
% of Patients satisfied with the time they had to wait for an appointment	3	4	N/A	90.9%	88.1%	87.0%

^{*} This is based on patients treated on this contract for their most recent course of treatment.

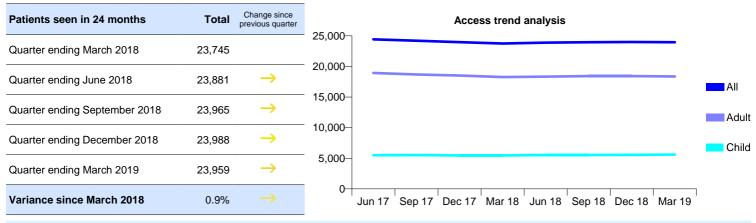


Q49 - Vital Signs At a Glance Contract Report for 176648/0001 - Year end March 2019

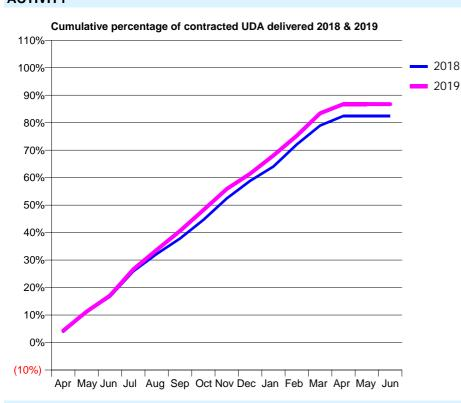
Name or company name	South Tyneside Smiles Limited
Contract type name	GDS Contract
Purpose of contract	General and Orthodontic
Contract start date	01/04/2008
Contract and date	

18/19 Contracted general activity (UDA)	84,051
Carry forward general activity (UDA)	0
18/19 Contracted orthodontic activity (UOA)	2,119
Carry forward orthodontic activity (UOA)	0
Baseline contract value	£2,465,573.76

ACCESS*



ACTIVITY



Adjusted Scheduled Ac	tivity (UDA)
2018	2019
3,382	3,645
9,611	9,475
14,354	14,337
22,292	22,361
27,726	28,316
32,536	34,106
38,378	40,477
45,069	46,920
50,567	51,592
55,066	57,169
61,970	63,203
67,881	70,047
70,888	72,860
70,896	72,857
70,895	72,849
	2018 3,382 9,611 14,354 22,292 27,726 32,536 38,378 45,069 50,567 55,066 61,970 67,881 70,888 70,896

QUALITY						
	Quantity	Base Number	Contract	AT	Region	England
% of FP17s for the same patient ID Re-attending within 3 months - Children	572	8,636	6.6%	10.0%	12.3%	11.8%
% of FP17s for the same patient ID Re-attending within 3 months - Adults	2,953	24,618	12.0%	14.3%	15.9%	15.7%
% of FP17s for the same patient ID Re-attending between 3 & 9 months - Children	4,898	8,636	56.7%	57.4%	60.2%	58.9%
% of FP17s for the same patient ID Re-attending between 3 & 9 months - Adults	12,360	24,618	50.2%	52.4%	53.0%	50.8%
% of FP17s for Band 1 Urgent Courses	2,425	32,334	7.5%	8.2%	9.1%	9.1%
% of FP17s Relating to Free Repair or Replacements	247	32,334	0.8%	1.1%	1.0%	0.8%
% of FP17s Relating to Continuations	505	32,334	1.6%	1.2%	1.0%	0.9%
% of Patients satisfied with the dentistry they have received	12	13	92.3%	94.3%	93.2%	92.5%
% of Patients satisfied with the time they had to wait for an appointment	12	13	92.3%	90.9%	88.1%	87.0%

^{*} This is based on patients treated on this contract for their most recent course of treatment.



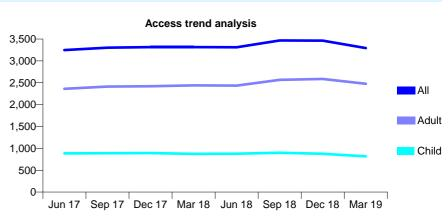
Q49 - Vital Signs At a Glance Contract Report for 177644/0001 - Year end March 2019

Name or company name	Goodteeth Dental Surgeries Ltd
Contract type name	GDS Contract
Purpose of contract	General and Orthodontic
Contract start date	01/09/2009
Contract end date	

18/19 Contracted general activity (UDA)	8,745
Carry forward general activity (UDA)	-134
18/19 Contracted orthodontic activity (UOA)	418
Carry forward orthodontic activity (UOA)	0
Baseline contract value	£240,365.08

ACCESS*

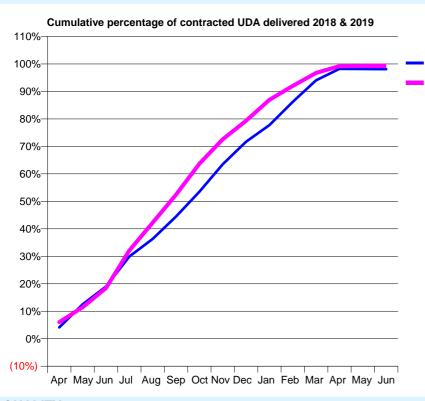




2018

2019

ACTIVITY



	Adjusted Scheduled Activity (UDA)		
Month	2018	2019	
April	359	530	
May	1,094	1,002	
June	1,661	1,612	
July	2,616	2,809	
August	3,177	3,693	
September	3,887	4,583	
October	4,678	5,570	
November	5,552	6,348	
December	6,268	6,937	
January	6,799	7,604	
February	7,538	8,045	
March	8,225	8,458	
April	8,590	8,676	
May	8,584	8,681	
June	8,578	8,681	

QUALITY

	Quantity	Base Number	Contract	AT	Region	England
% of FP17s for the same patient ID Re-attending within 3 months - Children	75	1,037	7.2%	10.0%	12.3%	11.8%
% of FP17s for the same patient ID Re-attending within 3 months - Adults	420	2,967	14.2%	14.3%	15.9%	15.7%
% of FP17s for the same patient ID Re-attending between 3 & 9 months - Children	561	1,037	54.1%	57.4%	60.2%	58.9%
% of FP17s for the same patient ID Re-attending between 3 & 9 months - Adults	1,323	2,967	44.6%	52.4%	53.0%	50.8%
% of FP17s for Band 1 Urgent Courses	504	3,970	12.7%	8.2%	9.1%	9.1%
% of FP17s Relating to Free Repair or Replacements	75	3,970	1.9%	1.1%	1.0%	0.8%
% of FP17s Relating to Continuations	47	3,970	1.2%	1.2%	1.0%	0.9%
% of Patients satisfied with the dentistry they have received	0	0	N/A	94.3%	93.2%	92.5%
% of Patients satisfied with the time they had to wait for an appointment	0	0	N/A	90.9%	88.1%	87.0%

^{*} This is based on patients treated on this contract for their most recent course of treatment.



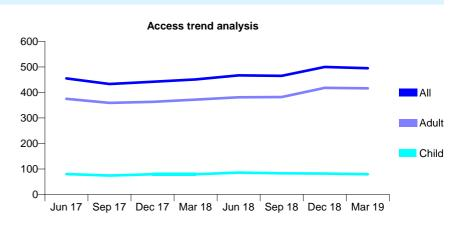
Q49 - Vital Signs At a Glance Contract Report for 177644/0002 - Year end March 2019

Name or company name	Alston Dental Practice Limited
Contract type name	GDS Contract
Purpose of contract	General
Contract start date	01/09/2009
Contract end date	

18/19 Contracted general activity (UDA)	1,500
Carry forward general activity (UDA)	0
18/19 Contracted orthodontic activity (UOA)	0
Carry forward orthodontic activity (UOA)	0
Baseline contract value	£44,050.39

ACCESS*

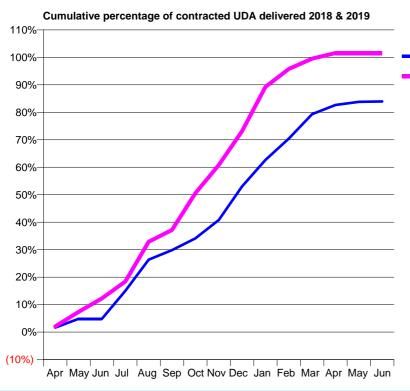
Patients seen in 24 months	Total	Change since previous quarter
Quarter ending March 2018	451	
Quarter ending June 2018	467	1
Quarter ending September 2018	465	\rightarrow
Quarter ending December 2018	500	1
Quarter ending March 2019	495	$\overline{\downarrow}$
Variance since March 2018	9.8%	1



2018

2019

ACTIVITY



Adjusted Scheduled Activity (UDA)			
Month	2018	2019	
April	25	31	
May	73	111	
June	73	184	
July	225	276	
August	395	493	
September	448	557	
October	512	759	
November	612	912	
December	795	1,097	
January	940	1,339	
February	1,057	1,437	
March	1,190	1,493	
April	1,240	1,524	
May	1,257	1,524	
June	1,259	1,524	

QUALITY

QO/LETT						
	Quantity	Base Number	Contract	AT	Region	England
% of FP17s for the same patient ID Re-attending within 3 months - Children	5	101	5.0%	10.0%	12.3%	11.8%
% of FP17s for the same patient ID Re-attending within 3 months - Adults	37	479	7.7%	14.3%	15.9%	15.7%
% of FP17s for the same patient ID Re-attending between 3 & 9 months - Children	51	101	50.5%	57.4%	60.2%	58.9%
% of FP17s for the same patient ID Re-attending between 3 & 9 months - Adults	225	479	47.0%	52.4%	53.0%	50.8%
% of FP17s for Band 1 Urgent Courses	14	564	2.5%	8.2%	9.1%	9.1%
% of FP17s Relating to Free Repair or Replacements	0	564	0.0%	1.1%	1.0%	0.8%
% of FP17s Relating to Continuations	5	564	0.9%	1.2%	1.0%	0.9%
% of Patients satisfied with the dentistry they have received	1	2	N/A	94.3%	93.2%	92.5%
% of Patients satisfied with the time they had to wait for an appointment	2	2	N/A	90.9%	88.1%	87.0%

^{*} This is based on patients treated on this contract for their most recent course of treatment.



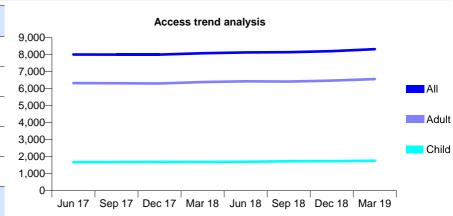
Q49 - Vital Signs At a Glance Contract Report for 180866/0001 - Year end March 2019

Name or company name	Perfect Smile Acorn Dental Partnership
Contract type name	GDS Contract
Purpose of contract	General
Contract start date	01/07/2014
Contract end date	

18/19 Contracted general activity (UDA)	20,230
Carry forward general activity (UDA)	-115
18/19 Contracted orthodontic activity (UOA)	0
Carry forward orthodontic activity (UOA)	0
Baseline contract value	£578,855.21

ACCESS*

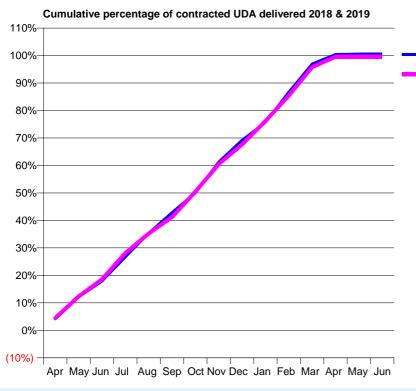




2018

2019

ACTIVITY



Adjusted Scheduled Activity (UDA)		
Month	2018	2019
April	839	905
May	2,443	2,498
June	3,615	3,751
July	5,390	5,683
August	7,155	7,124
September	8,671	8,332
October	10,118	10,209
November	12,397	12,235
December	13,997	13,682
January	15,308	15,403
February	17,541	17,277
March	19,612	19,372
April	20,316	20,142
May	20,345	20,142
June	20,345	20,139

	Quantity	Base Number	Contract	AT	Region	England
% of FP17s for the same patient ID Re-attending within 3 months - Children	156	2,572	6.1%	10.0%	12.3%	11.8%
% of FP17s for the same patient ID Re-attending within 3 months - Adults	1,275	8,361	15.2%	14.3%	15.9%	15.7%
% of FP17s for the same patient ID Re-attending between 3 & 9 months - Children	1,422	2,572	55.3%	57.4%	60.2%	58.9%
% of FP17s for the same patient ID Re-attending between 3 & 9 months - Adults	3,905	8,361	46.7%	52.4%	53.0%	50.8%
% of FP17s for Band 1 Urgent Courses	953	10,183	9.4%	8.2%	9.1%	9.1%
% of FP17s Relating to Free Repair or Replacements	183	10,183	1.8%	1.1%	1.0%	0.8%
% of FP17s Relating to Continuations	200	10,183	2.0%	1.2%	1.0%	0.9%
% of Patients satisfied with the dentistry they have received	10	10	100.0%	94.3%	93.2%	92.5%
% of Patients satisfied with the time they had to wait for an appointment	9	10	90.0%	90.9%	88.1%	87.0%

^{*} This is based on patients treated on this contract for their most recent course of treatment.

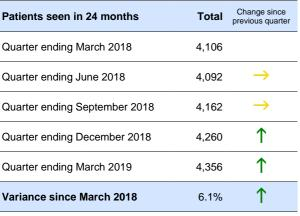


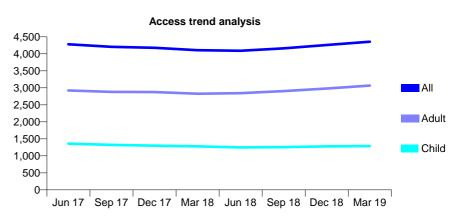
Q49 - Vital Signs At a Glance Contract Report for 181986/0001 - Year end March 2019

Name or company name	Perfect Smile Laburnum Partnership
Contract type name	GDS Contract
Purpose of contract	General
Contract start date	01/07/2014
Contract end date	

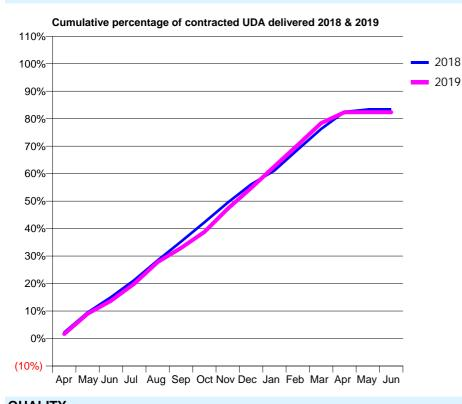
18/19 Contracted general activity (UDA)	15,771
Carry forward general activity (UDA)	0
18/19 Contracted orthodontic activity (UOA)	0
Carry forward orthodontic activity (UOA)	0
Baseline contract value	£383,881.19

ACCESS*





ACTIVITY



	Adjusted Scheduled Act	ivity (UDA)
Month	2018	2019
April	351	263
May	1,478	1,422
June	2,349	2,165
July	3,320	3,149
August	4,437	4,389
September	5,499	5,194
October	6,592	6,118
November	7,717	7,453
December	8,748	8,634
January	9,538	9,882
February	10,731	11,111
March	11,896	12,365
April	12,872	12,988
Мау	12,997	12,990
June	12,997	12,989

QUALITY						
	Quantity	Base Number	Contract	AT	Region	England
% of FP17s for the same patient ID Re-attending within 3 months - Children	103	1,842	5.6%	10.0%	12.3%	11.8%
% of FP17s for the same patient ID Re-attending within 3 months - Adults	529	3,923	13.5%	14.3%	15.9%	15.7%
% of FP17s for the same patient ID Re-attending between 3 & 9 months - Children	1,019	1,842	55.3%	57.4%	60.2%	58.9%
% of FP17s for the same patient ID Re-attending between 3 & 9 months - Adults	1,817	3,923	46.3%	52.4%	53.0%	50.8%
% of FP17s for Band 1 Urgent Courses	280	5,634	5.0%	8.2%	9.1%	9.1%
% of FP17s Relating to Free Repair or Replacements	27	5,634	0.5%	1.1%	1.0%	0.8%
% of FP17s Relating to Continuations	120	5,634	2.1%	1.2%	1.0%	0.9%
% of Patients satisfied with the dentistry they have received	1	1	N/A	94.3%	93.2%	92.5%
% of Patients satisfied with the time they had to wait for an appointment	1	1	N/A	90.9%	88.1%	87.0%

^{*} This is based on patients treated on this contract for their most recent course of treatment.

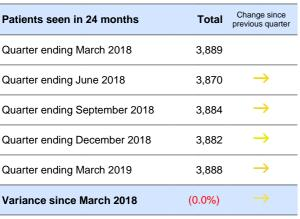


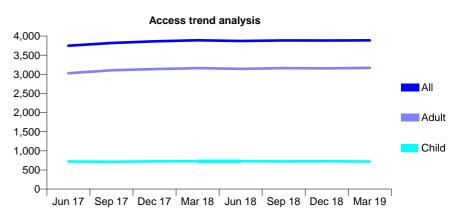
Q49 - Vital Signs At a Glance Contract Report for 182834/0001 - Year end March 2019

Name or company name	Princes Street Dental Practice Limited
Contract type name	GDS Contract
Purpose of contract	General
Contract start date	01/04/2011
Contract end date	

18/19 Contracted general activity (UDA)	8,772
Carry forward general activity (UDA)	-175
18/19 Contracted orthodontic activity (UOA)	0
Carry forward orthodontic activity (UOA)	0
Baseline contract value	£201,042.15

ACCESS*

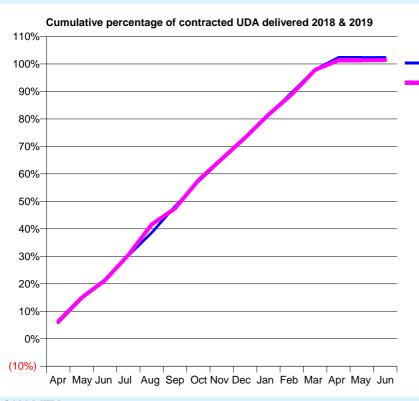




2018

2019

ACTIVITY



	Adjusted Scheduled Activity	ty (UDA)
Month	2018	2019
April	510	554
May	1,285	1,309
June	1,867	1,866
July	2,652	2,671
August	3,383	3,650
September	4,224	4,159
October	5,016	5,057
November	5,721	5,738
December	6,406	6,415
January	7,130	7,148
February	7,862	7,802
March	8,598	8,581
April	8,978	8,889
May	8,978	8,889
June	8,980	8,892

QUALITY

	Quantity	Base Number	Contract	AT	Region	England
% of FP17s for the same patient ID Re-attending within 3 months - Children	73	1,095	6.7%	10.0%	12.3%	11.8%
% of FP17s for the same patient ID Re-attending within 3 months - Adults	481	3,970	12.1%	14.3%	15.9%	15.7%
% of FP17s for the same patient ID Re-attending between 3 & 9 months - Children	667	1,095	60.9%	57.4%	60.2%	58.9%
% of FP17s for the same patient ID Re-attending between 3 & 9 months - Adults	1,776	3,970	44.7%	52.4%	53.0%	50.8%
% of FP17s for Band 1 Urgent Courses	263	4,999	5.3%	8.2%	9.1%	9.1%
% of FP17s Relating to Free Repair or Replacements	37	4,999	0.7%	1.1%	1.0%	0.8%
% of FP17s Relating to Continuations	59	4,999	1.2%	1.2%	1.0%	0.9%
% of Patients satisfied with the dentistry they have received	4	4	N/A	94.3%	93.2%	92.5%
% of Patients satisfied with the time they had to wait for an appointment	4	4	N/A	90.9%	88.1%	87.0%

^{*} This is based on patients treated on this contract for their most recent course of treatment.

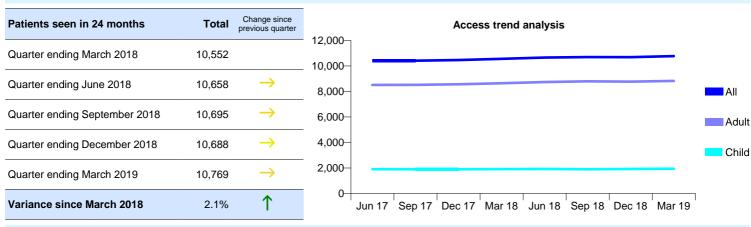


Q49 - Vital Signs At a Glance Contract Report for 183962/0001 - Year end March 2019

Name or company name	Goodwin and Associates
Contract type name	Pilot Contract
Purpose of contract	General and Orthodontic
Contract start date	01/04/2008
Contract end date	31/03/2020

18/19 Contracted general activity (UDA)	29,752
Carry forward general activity (UDA)	0
18/19 Contracted orthodontic activity (UOA)	0
Carry forward orthodontic activity (UOA)	0
Baseline contract value	£786,007.13

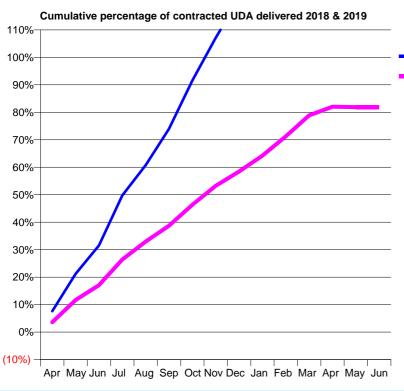
ACCESS*



2018

2019

ACTIVITY



	Adjusted Scheduled Activity (UDA)				
Month	2018	2019			
April	1,133	1,071			
May	3,156	3,483			
June	4,693	5,079			
July	7,400	7,869			
August	9,039	9,805			
September	11,006	11,517			
October	13,623	13,797			
November	15,937	15,845			
December	18,042	17,380			
January	19,662	19,111			
February	22,012	21,204			
March	24,734	23,468			
April	25,716	24,396			
May	25,704	24,364			
June	25,694	24,362			

QUALITY

QO/LETT						
	Quantity	Base Number	Contract	AT	Region	England
% of FP17s for the same patient ID Re-attending within 3 months - Children		3,055	6.6%	10.0%	12.3%	11.8%
% of FP17s for the same patient ID Re-attending within 3 months - Adults	1,573	10,670	14.7%	14.3%	15.9%	15.7%
% of FP17s for the same patient ID Re-attending between 3 & 9 months - Children	1,884	3,055	61.7%	57.4%	60.2%	58.9%
% of FP17s for the same patient ID Re-attending between 3 & 9 months - Adults	4,266	10,670	40.0%	52.4%	53.0%	50.8%
% of FP17s for Band 1 Urgent Courses	1,220	13,721	8.9%	8.2%	9.1%	9.1%
% of FP17s Relating to Free Repair or Replacements	51	13,721	0.4%	1.1%	1.0%	0.8%
% of FP17s Relating to Continuations	44	13,721	0.3%	1.2%	1.0%	0.9%
% of Patients satisfied with the dentistry they have received	6	6	N/A	94.3%	93.2%	92.5%
% of Patients satisfied with the time they had to wait for an appointment	5	6	N/A	90.9%	88.1%	87.0%

^{*} This is based on patients treated on this contract for their most recent course of treatment.



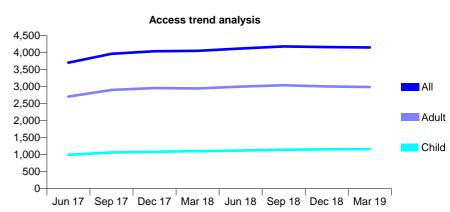
Q49 - Vital Signs At a Glance Contract Report for 185590/0001 - Year end March 2019

Name or company name	The Grange Dental Centre	
Contract type name	GDS Contract	
Purpose of contract	General	
Contract start date	01/10/2015	
Contract end date		

18/19 Contracted general activity (UDA)	7,838
Carry forward general activity (UDA)	0
18/19 Contracted orthodontic activity (UOA)	0
Carry forward orthodontic activity (UOA)	0
Baseline contract value	£175,063.06

ACCESS*

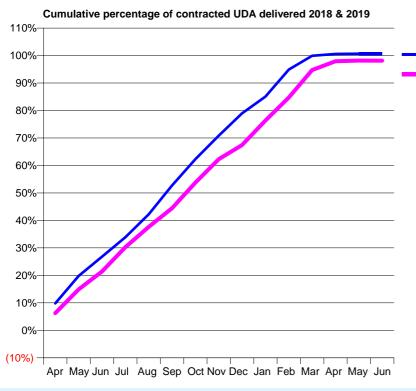




2018

2019

ACTIVITY



	Adjusted Scheduled Activity (UDA)				
Month	2018	2019			
April	714	490			
May	1,442	1,167			
June	1,951	1,677			
July	2,468	2,371			
August	3,076	2,952			
September	3,840	3,482			
October	4,540	4,211			
November	5,163	4,882			
December	5,754	5,285			
January	6,197	5,983			
February	6,917	6,640			
March	7,280	7,425			
April	7,330	7,676			
May	7,336	7,693			
June	7,336	7,692			

1						
	Quantity	Base Number	Contract	AT	Region	England
% of FP17s for the same patient ID Re-attending within 3 months - Children	145	1,775	8.2%	10.0%	12.3%	11.8%
% of FP17s for the same patient ID Re-attending within 3 months - Adults	567	3,578	15.8%	14.3%	15.9%	15.7%
% of FP17s for the same patient ID Re-attending between 3 & 9 months - Children	1,043	1,775	58.8%	57.4%	60.2%	58.9%
% of FP17s for the same patient ID Re-attending between 3 & 9 months - Adults	1,427	3,578	39.9%	52.4%	53.0%	50.8%
% of FP17s for Band 1 Urgent Courses	474	4,645	10.2%	8.2%	9.1%	9.1%
% of FP17s Relating to Free Repair or Replacements	57	4,645	1.2%	1.1%	1.0%	0.8%
% of FP17s Relating to Continuations	20	4,645	0.4%	1.2%	1.0%	0.9%
% of Patients satisfied with the dentistry they have received	2	2	N/A	94.3%	93.2%	92.5%
% of Patients satisfied with the time they had to wait for an appointment	2	2	N/A	90.9%	88.1%	87.0%

^{*} This is based on patients treated on this contract for their most recent course of treatment.

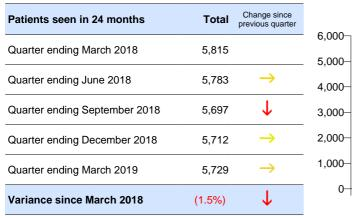


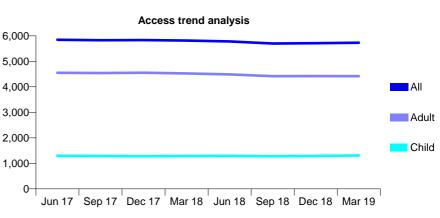
Q49 - Vital Signs At a Glance Contract Report for 185957/0001 - Year end March 2019

Name or company name	T. S. Lalli Limited
Contract type name	GDS Contract
Purpose of contract	General
Contract start date	01/11/2006
Contract end date	

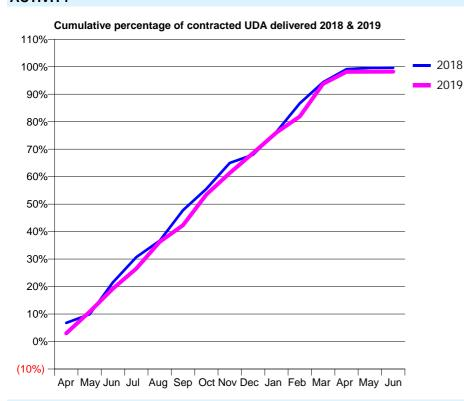
18/19 Contracted general activity (UDA)	13,428
Carry forward general activity (UDA)	46
18/19 Contracted orthodontic activity (UOA)	0
Carry forward orthodontic activity (UOA)	0
Baseline contract value	£390,048.41

ACCESS*





ACTIVITY



	Adjusted Scheduled Activity (UDA)				
Month	2018	2019			
April	911	402			
May	1,330	1,452			
June	2,893	2,588			
July	4,125	3,565			
August	4,925	4,870			
September	6,416	5,684			
October	7,461	7,182			
November	8,725	8,232			
December	9,128	9,207			
January	10,246	10,211			
February	11,638	10,998			
March	12,670	12,592			
April	13,309	13,181			
May	13,371	13,183			
June	13,382	13,188			

QUALITY						
	Quantity	Base Number	Contract	AT	Region	England
% of FP17s for the same patient ID Re-attending within 3 months - Children	88	1,664	5.3%	10.0%	12.3%	11.8%
% of FP17s for the same patient ID Re-attending within 3 months - Adults	700	5,528	12.7%	14.3%	15.9%	15.7%
% of FP17s for the same patient ID Re-attending between 3 & 9 months - Children	846	1,664	50.8%	57.4%	60.2%	58.9%
% of FP17s for the same patient ID Re-attending between 3 & 9 months - Adults	2,744	5,528	49.6%	52.4%	53.0%	50.8%
% of FP17s for Band 1 Urgent Courses	487	7,245	6.7%	8.2%	9.1%	9.1%
% of FP17s Relating to Free Repair or Replacements	31	7,245	0.4%	1.1%	1.0%	0.8%
% of FP17s Relating to Continuations	35	7,245	0.5%	1.2%	1.0%	0.9%
% of Patients satisfied with the dentistry they have received	34	35	97.1%	94.3%	93.2%	92.5%
% of Patients satisfied with the time they had to wait for an appointment	32	35	91.4%	90.9%	88.1%	87.0%

^{*} This is based on patients treated on this contract for their most recent course of treatment.



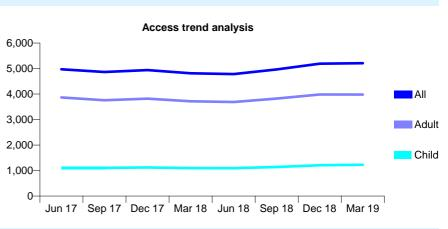
Q49 - Vital Signs At a Glance Contract Report for 186481/0001 - Year end March 2019

Name or company name	Bensham and Sunniside Dental Practices
Contract type name	GDS Contract
Purpose of contract	General and Orthodontic
Contract start date	12/07/2013
Contract end date	

18/19 Contracted general activity (UDA)	18,310
Carry forward general activity (UDA)	280
18/19 Contracted orthodontic activity (UOA)	0
Carry forward orthodontic activity (UOA)	0
Baseline contract value	£445,443.48

ACCESS*

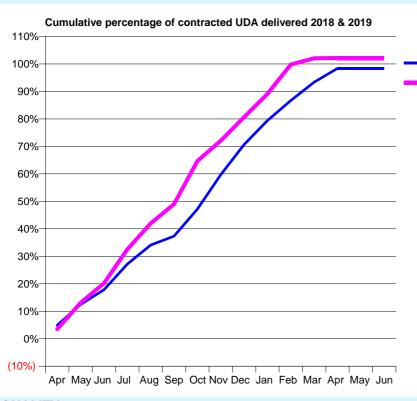




2018

2019

ACTIVITY



	Adjusted Scheduled Acti	vity (UDA)
Month	2018	2019
April	852	643
May	2,162	2,397
June	3,083	3,693
July	4,701	5,953
August	5,901	7,688
September	6,458	8,965
October	8,164	11,839
November	10,332	13,196
December	12,225	14,762
January	13,748	16,314
February	15,006	18,271
March	16,159	18,688
April	17,033	18,703
May	17,033	18,703
June	17,030	18,703
	-	

QUALITY

	Quantity	Base Number	Contract	AT	Region	England
% of FP17s for the same patient ID Re-attending within 3 months - Children	167	1,616	10.3%	10.0%	12.3%	11.8%
% of FP17s for the same patient ID Re-attending within 3 months - Adults	1,052	5,181	20.3%	14.3%	15.9%	15.7%
% of FP17s for the same patient ID Re-attending between 3 & 9 months - Children	744	1,616	46.0%	57.4%	60.2%	58.9%
% of FP17s for the same patient ID Re-attending between 3 & 9 months - Adults	2,011	5,181	38.8%	52.4%	53.0%	50.8%
% of FP17s for Band 1 Urgent Courses	816	6,495	12.6%	8.2%	9.1%	9.1%
% of FP17s Relating to Free Repair or Replacements	27	6,495	0.4%	1.1%	1.0%	0.8%
% of FP17s Relating to Continuations	87	6,495	1.3%	1.2%	1.0%	0.9%
% of Patients satisfied with the dentistry they have received	4	4	N/A	94.3%	93.2%	92.5%
% of Patients satisfied with the time they had to wait for an appointment	3	4	N/A	90.9%	88.1%	87.0%

^{*} This is based on patients treated on this contract for their most recent course of treatment.

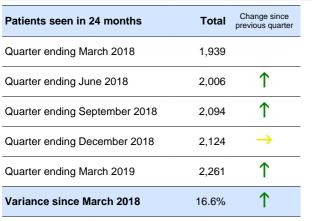


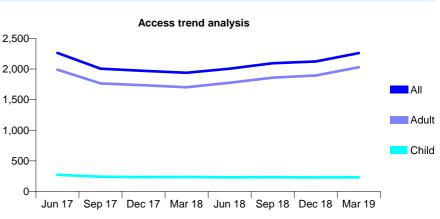
Q49 - Vital Signs At a Glance Contract Report for 187879/0001 - Year end March 2019

Name or company name	Newcastle Dental Care Practice Partnership
Contract type name	GDS Contract
Purpose of contract	General
Contract start date	01/03/2014
Contract end date	

18/19 Contracted general activity (UDA)	14,000
Carry forward general activity (UDA)	0
18/19 Contracted orthodontic activity (UOA)	0
Carry forward orthodontic activity (UOA)	0
Baseline contract value	£434,697.56

ACCESS*

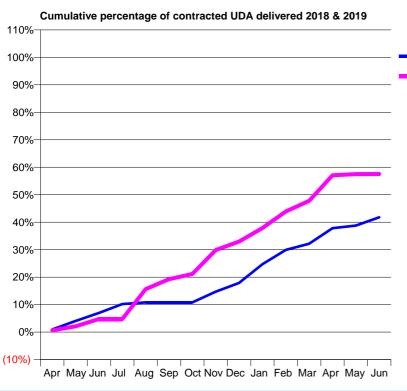




2018

2019

ACTIVITY



	Adjusted Scheduled Activ	rity (UDA)
Month	2018	2019
April	139	87
May	568	296
June	975	668
July	1,429	668
August	1,512	2,192
September	1,512	2,694
October	1,512	2,963
November	2,061	4,181
December	2,504	4,611
January	3,462	5,300
February	4,190	6,147
March	4,502	6,689
April	5,293	7,989
May	5,427	8,049
June	5,847	8,052

QUALITY

COALIT						
	Quantity	Base Number	Contract	AT	Region	England
% of FP17s for the same patient ID Re-attending within 3 months - Children		269	8.6%	10.0%	12.3%	11.8%
% of FP17s for the same patient ID Re-attending within 3 months - Adults	389	2,614	14.9%	14.3%	15.9%	15.7%
% of FP17s for the same patient ID Re-attending between 3 & 9 months - Children	90	269	33.5%	57.4%	60.2%	58.9%
% of FP17s for the same patient ID Re-attending between 3 & 9 months - Adults	907	2,614	34.7%	52.4%	53.0%	50.8%
% of FP17s for Band 1 Urgent Courses	202	2,903	7.0%	8.2%	9.1%	9.1%
% of FP17s Relating to Free Repair or Replacements	35	2,903	1.2%	1.1%	1.0%	0.8%
% of FP17s Relating to Continuations	18	2,903	0.6%	1.2%	1.0%	0.9%
% of Patients satisfied with the dentistry they have received	3	3	N/A	94.3%	93.2%	92.5%
% of Patients satisfied with the time they had to wait for an appointment	3	3	N/A	90.9%	88.1%	87.0%

^{*} This is based on patients treated on this contract for their most recent course of treatment.

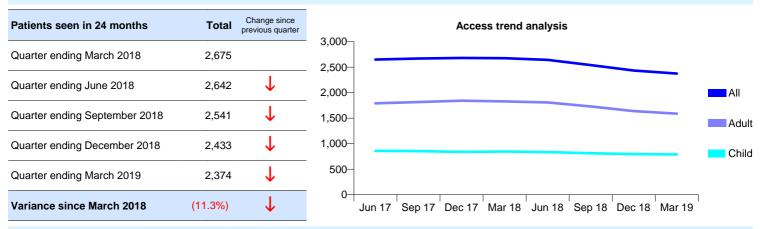


Q49 - Vital Signs At a Glance Contract Report for 193372/0001 - Year end March 2019

Name or company name	Alistair Bartlett Dental Practice Limited
Contract type name	GDS Contract
Purpose of contract	General
Contract start date	01/08/2012
Contract end date	

18/19 Contracted general activity (UDA)	5,800
Carry forward general activity (UDA)	0
18/19 Contracted orthodontic activity (UOA)	0
Carry forward orthodontic activity (UOA)	0
Baseline contract value	£151,238.20

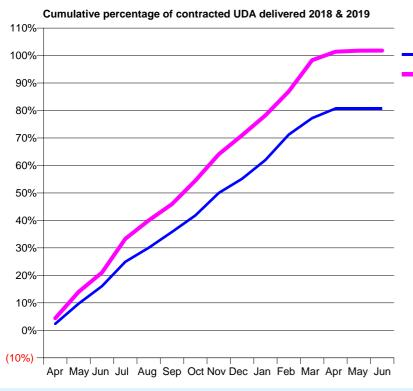
ACCESS*



2018

2019

ACTIVITY



	Adjusted Scheduled Acti	vity (UDA)
Month	2018	2019
April	186	257
May	767	811
June	1,267	1,218
July	1,967	1,931
August	2,369	2,320
September	2,823	2,665
October	3,297	3,161
November	3,943	3,715
December	4,350	4,117
January	4,890	4,539
February	5,621	5,046
March	6,091	5,701
April	6,365	5,882
May	6,365	5,903
June	6,365	5,904

	Quantity	Base Number	Contract	AT	Region	England
% of FP17s for the same patient ID Re-attending within 3 months - Children	84	1,113	7.5%	10.0%	12.3%	11.8%
% of FP17s for the same patient ID Re-attending within 3 months - Adults	303	2,078	14.6%	14.3%	15.9%	15.7%
% of FP17s for the same patient ID Re-attending between 3 & 9 months - Children	615	1,113	55.3%	57.4%	60.2%	58.9%
% of FP17s for the same patient ID Re-attending between 3 & 9 months - Adults	1,142	2,078	55.0%	52.4%	53.0%	50.8%
% of FP17s for Band 1 Urgent Courses	278	3,174	8.8%	8.2%	9.1%	9.1%
% of FP17s Relating to Free Repair or Replacements	23	3,174	0.7%	1.1%	1.0%	0.8%
% of FP17s Relating to Continuations	48	3,174	1.5%	1.2%	1.0%	0.9%
% of Patients satisfied with the dentistry they have received	2	2	N/A	94.3%	93.2%	92.5%
% of Patients satisfied with the time they had to wait for an appointment	1	2	N/A	90.9%	88.1%	87.0%

^{*} This is based on patients treated on this contract for their most recent course of treatment.

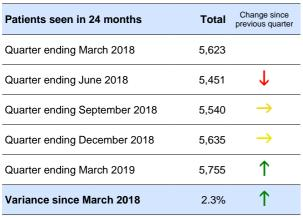


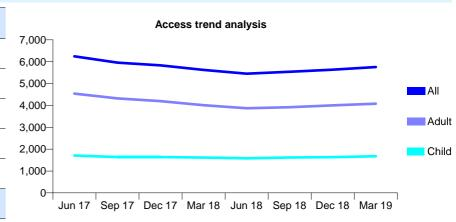
Q49 - Vital Signs At a Glance Contract Report for 193372/0002 - Year end March 2019

Name or company name	Alistair Bartlett Dental Practice Limited
Contract type name	GDS Contract
Purpose of contract	General
Contract start date	01/08/2012
Contract end date	

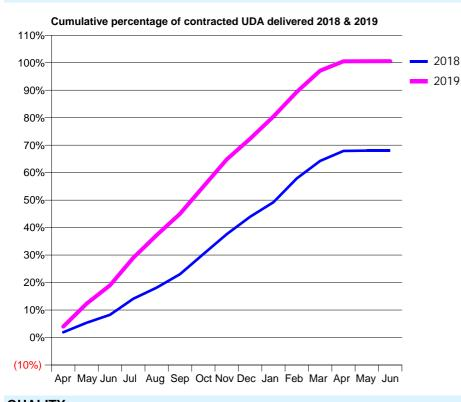
18/19 Contracted general activity (UDA)	21,000
Carry forward general activity (UDA)	0
18/19 Contracted orthodontic activity (UOA)	0
Carry forward orthodontic activity (UOA)	0
Baseline contract value	£491,271.72

ACCESS*





ACTIVITY



Adjusted Scheduled Activity (UDA)				
Month	2018	2019		
April	436	834		
May	1,229	2,593		
June	1,890	3,987		
July	3,232	6,091		
August	4,161	7,823		
September	5,283	9,456		
October	6,956	11,538		
November	8,616	13,610		
December	10,064	15,189		
January	11,272	16,892		
February	13,263	18,771		
March	14,722	20,392		
April	15,548	21,108		
Мау	15,573	21,117		
June	15,574	21,118		

QUALITY						
	Quantity	Base Number	Contract	AT	Region	England
% of FP17s for the same patient ID Re-attending within 3 months - Children	255	3,202	8.0%	10.0%	12.3%	11.8%
% of FP17s for the same patient ID Re-attending within 3 months - Adults	892	6,580	13.6%	14.3%	15.9%	15.7%
% of FP17s for the same patient ID Re-attending between 3 & 9 months - Children	2,016	3,202	63.0%	57.4%	60.2%	58.9%
% of FP17s for the same patient ID Re-attending between 3 & 9 months - Adults	3,796	6,580	57.7%	52.4%	53.0%	50.8%
% of FP17s for Band 1 Urgent Courses	779	9,754	8.0%	8.2%	9.1%	9.1%
% of FP17s Relating to Free Repair or Replacements	164	9,754	1.7%	1.1%	1.0%	0.8%
% of FP17s Relating to Continuations	111	9,754	1.1%	1.2%	1.0%	0.9%
% of Patients satisfied with the dentistry they have received	1	1	N/A	94.3%	93.2%	92.5%
% of Patients satisfied with the time they had to wait for an appointment	1	1	N/A	90.9%	88.1%	87.0%

^{*} This is based on patients treated on this contract for their most recent course of treatment.



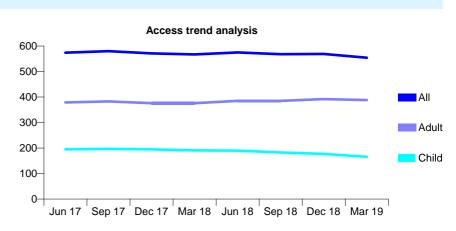
Q49 - Vital Signs At a Glance Contract Report for 194948/0001 - Year end March 2019

Name or company name	Wessington Way Dental Practice
Contract type name	GDS Contract
Purpose of contract	General
Contract start date	01/10/2015
Contract end date	

18/19 Contracted general activity (UDA)	2,400
Carry forward general activity (UDA)	0
18/19 Contracted orthodontic activity (UOA)	0
Carry forward orthodontic activity (UOA)	0
Baseline contract value	£60,634.38

ACCESS*

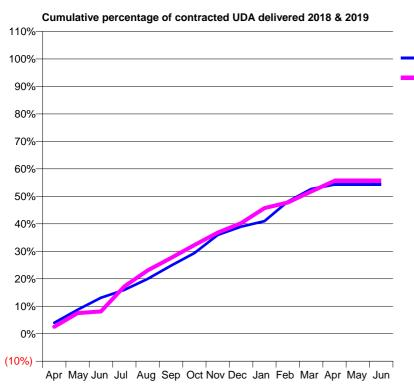
Patients seen in 24 months	Total	Change since previous quarter
Quarter ending March 2018	567	
Quarter ending June 2018	575	\rightarrow
Quarter ending September 2018	568	1
Quarter ending December 2018	569	\rightarrow
Quarter ending March 2019	554	1
Variance since March 2018	(2.3%)	Ţ



2018

2019

ACTIVITY



Adjusted Scheduled Activity (UDA)				
Month	2018	2019		
April	95	60		
May	210	180		
June	314	195		
July	383	413		
August	479	553		
September	594	662		
October	704	774		
November	863	883		
December	935	966		
January	983	1,097		
February	1,155	1,146		
March	1,264	1,242		
April	1,302	1,335		
May	1,302	1,335		
June	1,302	1,335		

QUALITY

	Quantity	Base Number	Contract	AT	Region	England
% of FP17s for the same patient ID Re-attending within 3 months - Children	13	309	4.2%	10.0%	12.3%	11.8%
% of FP17s for the same patient ID Re-attending within 3 months - Adults	67	588	11.4%	14.3%	15.9%	15.7%
% of FP17s for the same patient ID Re-attending between 3 & 9 months - Children	224	309	72.5%	57.4%	60.2%	58.9%
% of FP17s for the same patient ID Re-attending between 3 & 9 months - Adults	395	588	67.2%	52.4%	53.0%	50.8%
% of FP17s for Band 1 Urgent Courses	88	918	9.6%	8.2%	9.1%	9.1%
% of FP17s Relating to Free Repair or Replacements	5	918	0.5%	1.1%	1.0%	0.8%
% of FP17s Relating to Continuations	0	918	0.0%	1.2%	1.0%	0.9%
% of Patients satisfied with the dentistry they have received	0	0	N/A	94.3%	93.2%	92.5%
% of Patients satisfied with the time they had to wait for an appointment	0	0	N/A	90.9%	88.1%	87.0%

^{*} This is based on patients treated on this contract for their most recent course of treatment.



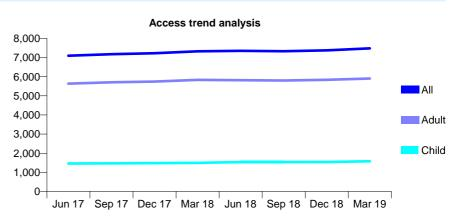
Q49 - Vital Signs At a Glance Contract Report for 196851/0001 - Year end March 2019

Name or company name	Low Fell Dental Practice
Contract type name	GDS Contract
Purpose of contract	General
Contract start date	01/10/2013
Contract end date	

18/19 Contracted general activity (UDA)	25,488
Carry forward general activity (UDA)	0
18/19 Contracted orthodontic activity (UOA)	0
Carry forward orthodontic activity (UOA)	0
Baseline contract value	£758,211.57

ACCESS*

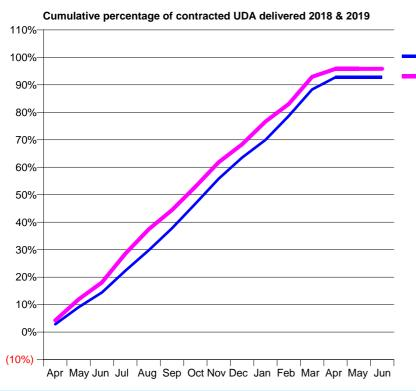




2018

2019

ACTIVITY



	Adjusted Scheduled Activity (UDA)				
Month	2018	2019			
April	731	1,089			
May	2,308	3,038			
June	3,680	4,610			
July	5,693	7,269			
August	7,594	9,534			
September	9,635	11,324			
October	11,912	13,479			
November	14,238	15,764			
December	16,182	17,423			
January	17,826	19,523			
February	20,060	21,162			
March	22,511	23,678			
April	23,636	24,415			
May	23,637	24,414			
June	23,638	24,425			

QUALITY

QO/LETT 1						
	Quantity	Base Number	Contract	AT	Region	England
% of FP17s for the same patient ID Re-attending within 3 months - Children		2,737	5.6%	10.0%	12.3%	11.8%
% of FP17s for the same patient ID Re-attending within 3 months - Adults		9,137	11.7%	14.3%	15.9%	15.7%
% of FP17s for the same patient ID Re-attending between 3 & 9 months - Children	1,828	2,737	66.8%	57.4%	60.2%	58.9%
% of FP17s for the same patient ID Re-attending between 3 & 9 months - Adults	5,712	9,137	62.5%	52.4%	53.0%	50.8%
% of FP17s for Band 1 Urgent Courses	884	11,846	7.5%	8.2%	9.1%	9.1%
% of FP17s Relating to Free Repair or Replacements		11,846	0.7%	1.1%	1.0%	0.8%
% of FP17s Relating to Continuations		11,846	1.5%	1.2%	1.0%	0.9%
% of Patients satisfied with the dentistry they have received		3	N/A	94.3%	93.2%	92.5%
% of Patients satisfied with the time they had to wait for an appointment		3	N/A	90.9%	88.1%	87.0%

^{*} This is based on patients treated on this contract for their most recent course of treatment.



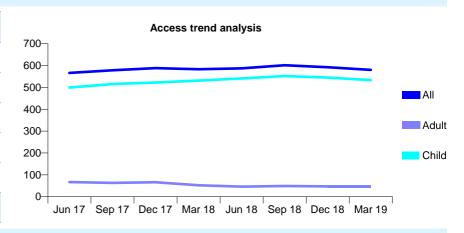
Q49 - Vital Signs At a Glance Contract Report for 203947/0001 - Year end March 2019

Name or company name	Campbell and Wilson Dental Practice
Contract type name	GDS Contract
Purpose of contract	General
Contract start date	01/07/2012
Contract end date	

18/19 Contracted general activity (UDA)	1,839
Carry forward general activity (UDA)	0
18/19 Contracted orthodontic activity (UOA)	0
Carry forward orthodontic activity (UOA)	0
Baseline contract value	£44,719.62

ACCESS*

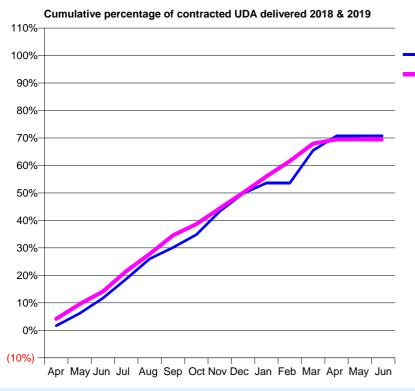
Patients seen in 24 months	Total	Change since previous quarter
Quarter ending March 2018	583	
Quarter ending June 2018	587	\rightarrow
Quarter ending September 2018	601	1
Quarter ending December 2018	592	1
Quarter ending March 2019	580	1
Variance since March 2018	(0.5%)	\rightarrow



2018

2019

ACTIVITY



Adjusted Scheduled Activity (UDA)			
Month	2018	2019	
April	31	77	
May	113	176	
June	216	260	
July	344	396	
August	479	511	
September	554	635	
October	640	711	
November	796	816	
December	915	920	
January	985	1,030	
February	985	1,133	
March	1,204	1,250	
April	1,301	1,278	
May	1,301	1,279	
June	1,301	1,279	

QUALITY

	Quantity	Base Number	Contract	AT	Region	England
% of FP17s for the same patient ID Re-attending within 3 months - Children	102	1,056	9.7%	10.0%	12.3%	11.8%
% of FP17s for the same patient ID Re-attending within 3 months - Adults	0	0	N/A	14.3%	15.9%	15.7%
% of FP17s for the same patient ID Re-attending between 3 & 9 months - Children	769	1,056	72.8%	57.4%	60.2%	58.9%
% of FP17s for the same patient ID Re-attending between 3 & 9 months - Adults	0	0	N/A	52.4%	53.0%	50.8%
% of FP17s for Band 1 Urgent Courses	8	993	0.8%	8.2%	9.1%	9.1%
% of FP17s Relating to Free Repair or Replacements	0	993	0.0%	1.1%	1.0%	0.8%
% of FP17s Relating to Continuations	0	993	0.0%	1.2%	1.0%	0.9%
% of Patients satisfied with the dentistry they have received	0	0	N/A	94.3%	93.2%	92.5%
% of Patients satisfied with the time they had to wait for an appointment	0	0	N/A	90.9%	88.1%	87.0%

^{*} This is based on patients treated on this contract for their most recent course of treatment.

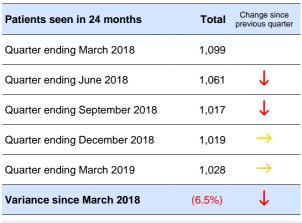


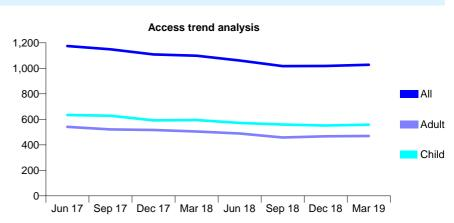
Q49 - Vital Signs At a Glance Contract Report for 209503/0001 - Year end March 2019

Name or company name	MRS AE PASS
Contract type name	GDS Contract
Purpose of contract	General
Contract start date	01/04/2006
Contract end date	

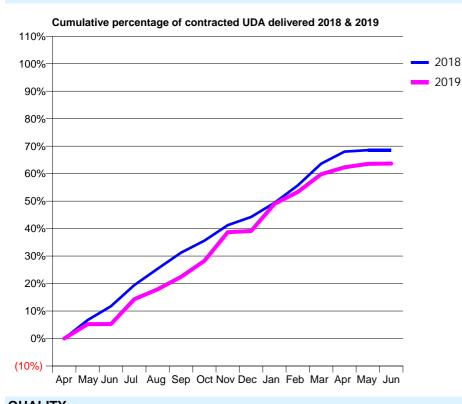
18/19 Contracted general activity (UDA)	3,700
Carry forward general activity (UDA)	0
18/19 Contracted orthodontic activity (UOA)	0
Carry forward orthodontic activity (UOA)	0
Baseline contract value	£82,127.29

ACCESS*





ACTIVITY



	Adjusted Scheduled Activ	ity (UDA)
Month	2018	2019
April	0	0
May	248	193
June	435	194
July	720	531
August	941	663
September	1,156	830
October	1,318	1,046
November	1,526	1,431
December	1,637	1,448
January	1,827	1,813
February	2,062	1,974
March	2,354	2,212
April	2,516	2,305
May	2,536	2,352
June	2,536	2,356

QUALITY Quantity **Base Number** Contract ΑT Region **England** 10.0% % of FP17s for the same patient ID Re-attending within 3 months - Children 850 7.5% 12.3% 11.8% 64 % of FP17s for the same patient ID Re-attending within 3 months - Adults 121 535 22.6% 14.3% 15.9% 15.7% % of FP17s for the same patient ID Re-attending between 3 $\&\,9$ months - Children 58.9% 553 850 65.1% 57.4% 60.2% 53.0% % of FP17s for the same patient ID Re-attending between 3 & 9 months - Adults 265 49.5% 52.4% 50.8% 535 % of FP17s for Band 1 Urgent Courses 61 1,376 4.4% 8.2% 9.1% 9.1% % of FP17s Relating to Free Repair or Replacements 0.8% 0 1,376 0.0% 1.1% 1.0% % of FP17s Relating to Continuations 0 1,376 0.0% 1.2% 1.0% 0.9% % of Patients satisfied with the dentistry they have received N/A 94.3% 93.2% 92.5% 0 0 % of Patients satisfied with the time they had to wait for an appointment 0 N/A 90.9% 88.1% 87.0%

^{*} This is based on patients treated on this contract for their most recent course of treatment.



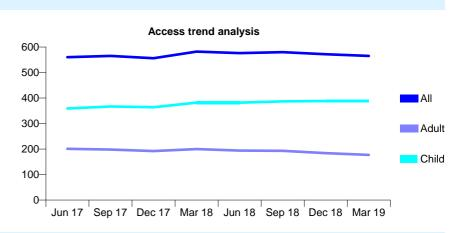
Q49 - Vital Signs At a Glance Contract Report for 213756/0002 - Year end March 2019

Name or company name	Lismore House Dental Care
Contract type name	GDS Contract
Purpose of contract	General
Contract start date	26/12/2012
Contract end date	

18/19 Contracted general activity (UDA)	1,300
Carry forward general activity (UDA)	0
18/19 Contracted orthodontic activity (UOA)	0
Carry forward orthodontic activity (UOA)	0
Baseline contract value	£31,613.69

ACCESS*

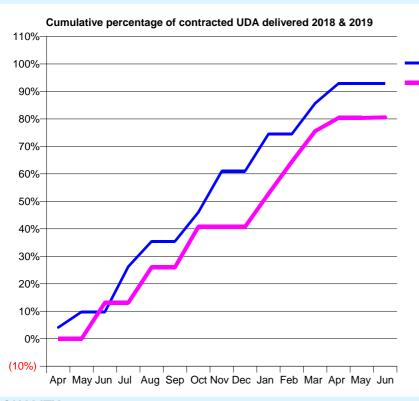
Patients seen in 24 months	Total	Change since previous quarter
Quarter ending March 2018	582	
Quarter ending June 2018	576	1
Quarter ending September 2018	580	\rightarrow
Quarter ending December 2018	572	1
Quarter ending March 2019	565	1
Variance since March 2018	(2.9%)	Ţ



2018

2019

ACTIVITY



Adjusted Scheduled Activi	ty (UDA)
2018	2019
53	0
127	0
127	171
342	171
461	339
461	339
598	529
793	529
793	529
968	685
968	837
1,114	982
1,207	1,044
1,207	1,044
1,207	1,047
	2018 53 127 127 127 342 461 461 598 793 793 968 968 1,114 1,207 1,207

QUALITY

	Quantity	Base Number	Contract	AT	Region	England
% of FP17s for the same patient ID Re-attending within 3 months - Children	26	652	4.0%	10.0%	12.3%	11.8%
% of FP17s for the same patient ID Re-attending within 3 months - Adults	33	193	17.1%	14.3%	15.9%	15.7%
% of FP17s for the same patient ID Re-attending between 3 & 9 months - Children	513	652	78.7%	57.4%	60.2%	58.9%
% of FP17s for the same patient ID Re-attending between 3 & 9 months - Adults	107	193	55.4%	52.4%	53.0%	50.8%
% of FP17s for Band 1 Urgent Courses	34	809	4.2%	8.2%	9.1%	9.1%
% of FP17s Relating to Free Repair or Replacements	0	809	0.0%	1.1%	1.0%	0.8%
% of FP17s Relating to Continuations	0	809	0.0%	1.2%	1.0%	0.9%
% of Patients satisfied with the dentistry they have received	0	0	N/A	94.3%	93.2%	92.5%
% of Patients satisfied with the time they had to wait for an appointment	0	0	N/A	90.9%	88.1%	87.0%

^{*} This is based on patients treated on this contract for their most recent course of treatment.



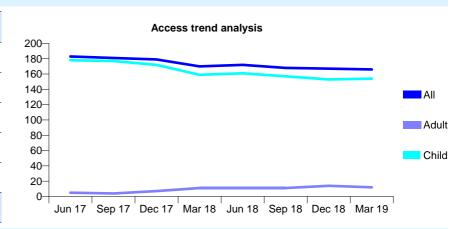
Q49 - Vital Signs At a Glance Contract Report for 214922/0001 - Year end March 2019

Name or company name	MISS AL DAVIDSON
Contract type name	GDS Contract
Purpose of contract	General and Orthodontic
Contract start date	01/04/2006
Contract end date	

18/19 Contracted general activity (UDA)	650
Carry forward general activity (UDA)	0
18/19 Contracted orthodontic activity (UOA)	33
Carry forward orthodontic activity (UOA)	0
Baseline contract value	£21,833.62

ACCESS*

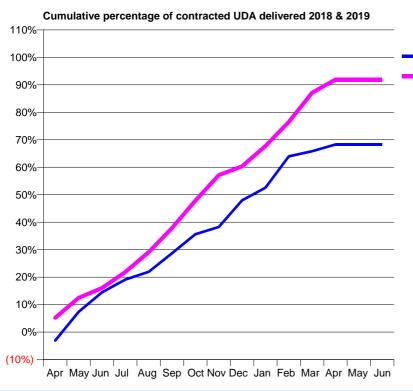
Patients seen in 24 months	Total	Change since previous quarter
Quarter ending March 2018	170	
Quarter ending June 2018	172	\rightarrow
Quarter ending September 2018	168	1
Quarter ending December 2018	167	\rightarrow
Quarter ending March 2019	166	\rightarrow
Variance since March 2018	(2.4%)	Ţ



2018

2019

ACTIVITY



Adjusted Scheduled Activity	ty (UDA)
2018	2019
-20	34
48	81
94	104
124	142
143	189
187	246
232	311
249	371
312	392
342	440
416	497
428	566
444	597
444	597
444	597
	-20 48 94 124 143 187 232 249 312 342 416 428 444 444

	Quantity	Base Number	Contract	AT	Region	England
% of FP17s for the same patient ID Re-attending within 3 months - Children	45	365	12.3%	10.0%	12.3%	11.8%
% of FP17s for the same patient ID Re-attending within 3 months - Adults	1	1	100.0%	14.3%	15.9%	15.7%
% of FP17s for the same patient ID Re-attending between 3 & 9 months - Children	241	365	66.0%	57.4%	60.2%	58.9%
% of FP17s for the same patient ID Re-attending between 3 & 9 months - Adults	0	1	0.0%	52.4%	53.0%	50.8%
% of FP17s for Band 1 Urgent Courses	2	280	0.7%	8.2%	9.1%	9.1%
% of FP17s Relating to Free Repair or Replacements	0	280	0.0%	1.1%	1.0%	0.8%
% of FP17s Relating to Continuations	4	280	1.4%	1.2%	1.0%	0.9%
% of Patients satisfied with the dentistry they have received	0	0	N/A	94.3%	93.2%	92.5%
% of Patients satisfied with the time they had to wait for an appointment	0	0	N/A	90.9%	88.1%	87.0%

^{*} This is based on patients treated on this contract for their most recent course of treatment.



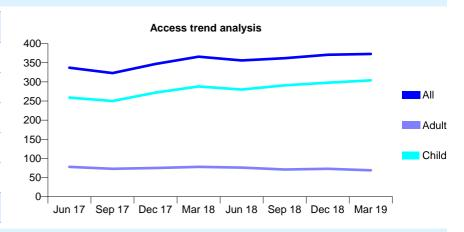
Q49 - Vital Signs At a Glance Contract Report for 215031/0001 - Year end March 2019

Name or company name	MR RJ GOVAN
Contract type name	GDS Contract
Purpose of contract	General and Orthodontic
Contract start date	01/04/2006
Contract end date	

18/19 Contracted general activity (UDA)	1,100
Carry forward general activity (UDA)	0
18/19 Contracted orthodontic activity (UOA)	442
Carry forward orthodontic activity (UOA)	0
Baseline contract value	£48,162.69

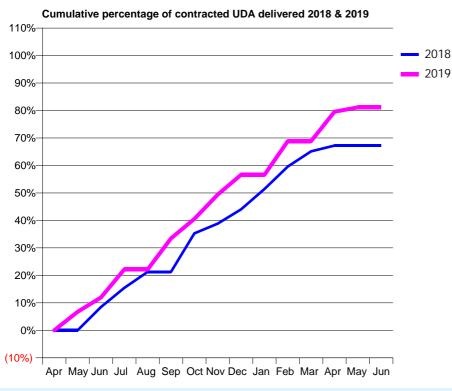
ACCESS*

Patients seen in 24 months	Total	Change since previous quarter
Quarter ending March 2018	366	
Quarter ending June 2018	356	\
Quarter ending September 2018	362	\rightarrow
Quarter ending December 2018	371	1
Quarter ending March 2019	373	\rightarrow
Variance since March 2018	1.9%	\rightarrow



2019

ACTIVITY



Adjusted Scheduled Activity (UDA)			
Month	2018	2019	
April	0	0	
May	0	74	
June	93	131	
July	170	244	
August	234	244	
September	234	368	
October	388	446	
November	427	543	
December	484	623	
January	565	623	
February	656	757	
March	717	757	
April	740	875	
May	740	893	
June	740	893	

	Quantity	Base Number	Contract	AT	Region	England
% of FP17s for the same patient ID Re-attending within 3 months - Children	94	513	18.3%	10.0%	12.3%	11.8%
% of FP17s for the same patient ID Re-attending within 3 months - Adults	3	30	10.0%	14.3%	15.9%	15.7%
% of FP17s for the same patient ID Re-attending between 3 & 9 months - Children	301	513	58.7%	57.4%	60.2%	58.9%
% of FP17s for the same patient ID Re-attending between 3 & 9 months - Adults	24	30	80.0%	52.4%	53.0%	50.8%
% of FP17s for Band 1 Urgent Courses	30	589	5.1%	8.2%	9.1%	9.1%
% of FP17s Relating to Free Repair or Replacements	1	589	0.2%	1.1%	1.0%	0.8%
% of FP17s Relating to Continuations	0	589	0.0%	1.2%	1.0%	0.9%
% of Patients satisfied with the dentistry they have received	3	3	N/A	94.3%	93.2%	92.5%
% of Patients satisfied with the time they had to wait for an appointment	2	3	N/A	90.9%	88.1%	87.0%

^{*} This is based on patients treated on this contract for their most recent course of treatment.

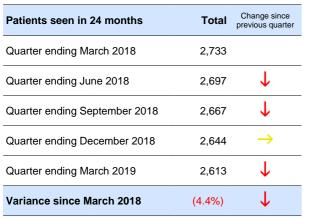


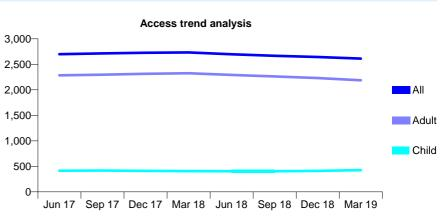
Q49 - Vital Signs At a Glance Contract Report for 218731/0001 - Year end March 2019

Name or company name	Mr S Harrison, Mr S Solaiman and Mr K Nig
Contract type name	GDS Contract
Purpose of contract	General and Orthodontic
Contract start date	01/04/2006
Contract end date	

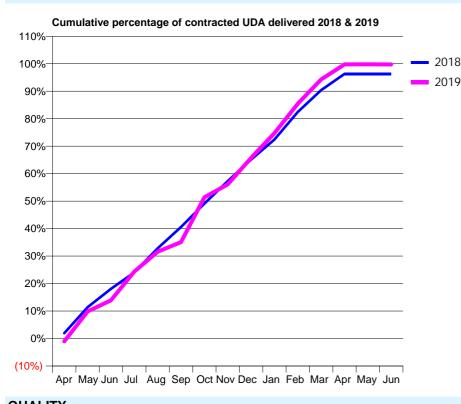
18/19 Contracted general activity (UDA)	8,954
Carry forward general activity (UDA)	330
18/19 Contracted orthodontic activity (UOA)	0
Carry forward orthodontic activity (UOA)	0
Baseline contract value	£206,445.88

ACCESS*





ACTIVITY



Adjusted Scheduled Activity (UDA)				
Month	2018	2019		
April	174	-96		
May	1,021	883		
June	1,618	1,247		
July	2,157	2,180		
August	2,942	2,828		
September	3,634	3,141		
October	4,396	4,602		
November	5,132	5,022		
December	5,828	5,884		
January	6,483	6,692		
February	7,385	7,652		
March	8,092	8,442		
April	8,624	8,932		
May	8,624	8,935		
June	8,624	8,929		

QUALITY Quantity **Base Number** Contract ΑT Region **England** 10.0% 12.3% 11.8% % of FP17s for the same patient ID Re-attending within 3 months - Children 9.1% 56 618 15.7% % of FP17s for the same patient ID Re-attending within 3 months - Adults 433 3,110 13.9% 14.3% 15.9% % of FP17s for the same patient ID Re-attending between 3 $\&\,9$ months - Children 60.2% 58.9% 384 618 62.1% 57.4% 2,062 53.0% % of FP17s for the same patient ID Re-attending between 3 & 9 months - Adults 66.3% 52.4% 50.8% 3,110 % of FP17s for Band 1 Urgent Courses 171 3,689 4.6% 8.2% 9.1% 9.1% % of FP17s Relating to Free Repair or Replacements 0.8% 16 3,689 0.4% 1.1% 1.0% % of FP17s Relating to Continuations 60 3.689 1.6% 1.2% 1.0% 0.9% % of Patients satisfied with the dentistry they have received N/A 94.3% 93.2% 92.5% 0 % of Patients satisfied with the time they had to wait for an appointment 0 N/A 90.9% 88.1% 87.0%

^{*} This is based on patients treated on this contract for their most recent course of treatment.

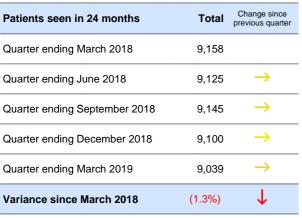


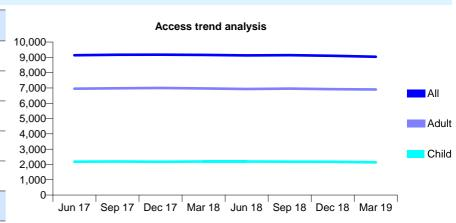
Q49 - Vital Signs At a Glance Contract Report for 219576/0001 - Year end March 2019

Name or company name	MR DJ WHITE
Contract type name	GDS Contract
Purpose of contract	General and Orthodontic
Contract start date	01/04/2006
Contract end date	

18/19 Contracted general activity (UDA)	28,704
Carry forward general activity (UDA)	0
18/19 Contracted orthodontic activity (UOA)	100
Carry forward orthodontic activity (UOA)	0
Baseline contract value	£783,626.05

ACCESS*

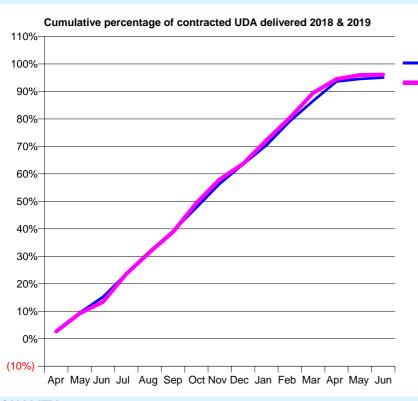




2018

2019

ACTIVITY



	Adjusted Scheduled Activ	ity (UDA)
Month	2018	2019
April	735	763
May	2,789	2,637
June	4,480	3,846
July	6,968	6,769
August	9,379	9,048
September	11,554	11,151
October	14,078	14,171
November	16,651	16,651
December	18,720	18,268
January	20,775	20,723
February	23,350	23,075
March	25,526	25,681
April	27,616	27,123
May	27,898	27,547
June	28,035	27,580

QUALITY

	Quantity	Base Number	Contract	AT	Region	England
% of FP17s for the same patient ID Re-attending within 3 months - Children	344	3,040	11.3%	10.0%	12.3%	11.8%
% of FP17s for the same patient ID Re-attending within 3 months - Adults	2,065	10,041	20.6%	14.3%	15.9%	15.7%
% of FP17s for the same patient ID Re-attending between 3 & 9 months - Children	1,326	3,040	43.6%	57.4%	60.2%	58.9%
% of FP17s for the same patient ID Re-attending between 3 & 9 months - Adults	4,521	10,041	45.0%	52.4%	53.0%	50.8%
% of FP17s for Band 1 Urgent Courses	1,757	12,692	13.8%	8.2%	9.1%	9.1%
% of FP17s Relating to Free Repair or Replacements	334	12,692	2.6%	1.1%	1.0%	0.8%
% of FP17s Relating to Continuations	205	12,692	1.6%	1.2%	1.0%	0.9%
% of Patients satisfied with the dentistry they have received	9	10	90.0%	94.3%	93.2%	92.5%
% of Patients satisfied with the time they had to wait for an appointment	10	10	100.0%	90.9%	88.1%	87.0%

^{*} This is based on patients treated on this contract for their most recent course of treatment.

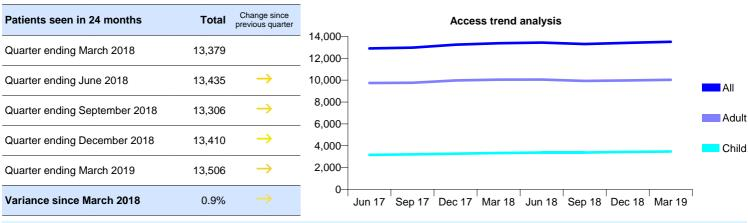


Q49 - Vital Signs At a Glance Contract Report for 220639/0001 - Year end March 2019

Name or company name	MR PG KILKER
Contract type name	GDS Contract
Purpose of contract	General and Orthodontic
Contract start date	01/04/2006
Contract end date	

18/19 Contracted general activity (UDA)	32,937
Carry forward general activity (UDA)	-394
18/19 Contracted orthodontic activity (UOA)	0
Carry forward orthodontic activity (UOA)	0
Baseline contract value	£911,294.20

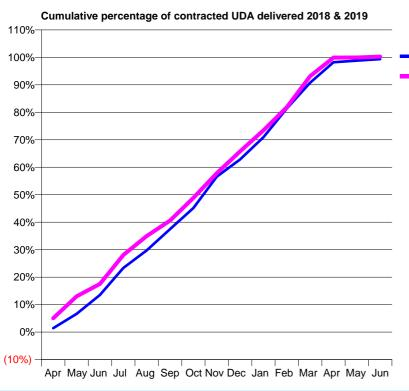
ACCESS*



2018

2019

ACTIVITY



	Adjusted Scheduled Acti	vity (UDA)
Month	2018	2019
April	477	1,665
May	2,193	4,296
June	4,456	5,783
July	7,683	9,246
August	9,795	11,511
September	12,341	13,369
October	14,869	16,092
November	18,633	19,040
December	20,698	21,667
January	23,357	24,187
February	26,802	26,956
March	29,896	30,679
April	32,353	32,905
May	32,541	32,909
June	32,716	33,019

QUALITY

QO/LETT						
	Quantity	Base Number	Contract	AT	Region	England
% of FP17s for the same patient ID Re-attending within 3 months - Children	285	4,052	7.0%	10.0%	12.3%	11.8%
% of FP17s for the same patient ID Re-attending within 3 months - Adults	1,572	10,889	14.4%	14.3%	15.9%	15.7%
% of FP17s for the same patient ID Re-attending between 3 & 9 months - Children	1,513	4,052	37.3%	57.4%	60.2%	58.9%
% of FP17s for the same patient ID Re-attending between 3 & 9 months - Adults	3,950	10,889	36.3%	52.4%	53.0%	50.8%
% of FP17s for Band 1 Urgent Courses	1,570	14,200	11.1%	8.2%	9.1%	9.1%
% of FP17s Relating to Free Repair or Replacements	229	14,200	1.6%	1.1%	1.0%	0.8%
% of FP17s Relating to Continuations	78	14,200	0.5%	1.2%	1.0%	0.9%
% of Patients satisfied with the dentistry they have received	5	6	N/A	94.3%	93.2%	92.5%
% of Patients satisfied with the time they had to wait for an appointment	6	6	N/A	90.9%	88.1%	87.0%

^{*} This is based on patients treated on this contract for their most recent course of treatment.



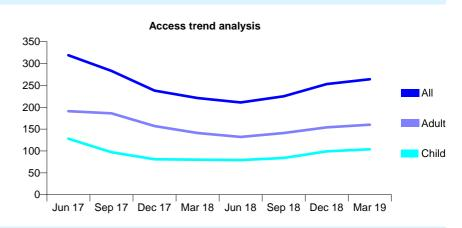
Q49 - Vital Signs At a Glance Contract Report for 224499/0001 - Year end March 2019

Name or company name	MR DS ROW
Contract type name	GDS Contract
Purpose of contract	General
Contract start date	01/04/2006
Contract end date	

18/19 Contracted general activity (UDA)	1,218
Carry forward general activity (UDA)	0
18/19 Contracted orthodontic activity (UOA)	0
Carry forward orthodontic activity (UOA)	0
Baseline contract value	£29,085.83

ACCESS*

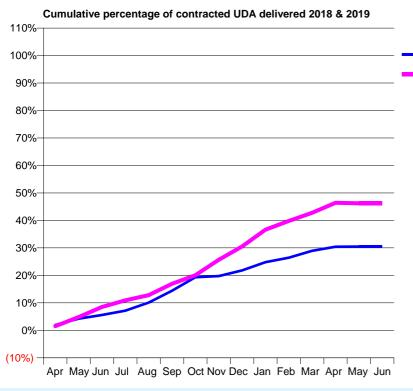
Patients seen in 24 months	Total	Change since previous quarter
Quarter ending March 2018	221	
Quarter ending June 2018	211	1
Quarter ending September 2018	225	<u> </u>
Quarter ending December 2018	253	1
Quarter ending March 2019	264	1
Variance since March 2018	19.5%	1



2018

2019

ACTIVITY



Adjusted Scheduled Activity (UDA				
Month	2018	2019		
April	23	18		
May	52	59		
June	68	103		
July	87	133		
August	123	156		
September	175	207		
October	235	244		
November	240	313		
December	266	372		
January	302	446		
February	322	485		
March	352	521		
April	370	565		
May	371	563		
June	371	563		

	Quantity	Base Number	Contract	AT	Region	England
% of FP17s for the same patient ID Re-attending within 3 months - Children	8	151	5.3%	10.0%	12.3%	11.8%
% of FP17s for the same patient ID Re-attending within 3 months - Adults	19	196	9.7%	14.3%	15.9%	15.7%
% of FP17s for the same patient ID Re-attending between 3 & 9 months - Children	47	151	31.1%	57.4%	60.2%	58.9%
% of FP17s for the same patient ID Re-attending between 3 & 9 months - Adults	76	196	38.8%	52.4%	53.0%	50.8%
% of FP17s for Band 1 Urgent Courses	27	347	7.8%	8.2%	9.1%	9.1%
% of FP17s Relating to Free Repair or Replacements	0	347	0.0%	1.1%	1.0%	0.8%
% of FP17s Relating to Continuations	0	347	0.0%	1.2%	1.0%	0.9%
% of Patients satisfied with the dentistry they have received	0	0	N/A	94.3%	93.2%	92.5%
% of Patients satisfied with the time they had to wait for an appointment	0	0	N/A	90.9%	88.1%	87.0%

^{*} This is based on patients treated on this contract for their most recent course of treatment.



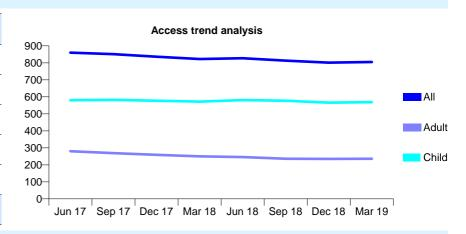
Q49 - Vital Signs At a Glance Contract Report for 229261/0001 - Year end March 2019

Name or company name	Simpson, Nisbet, Hamburger & Sadler
Contract type name	GDS Contract
Purpose of contract	General
Contract start date	01/04/2006
Contract and date	

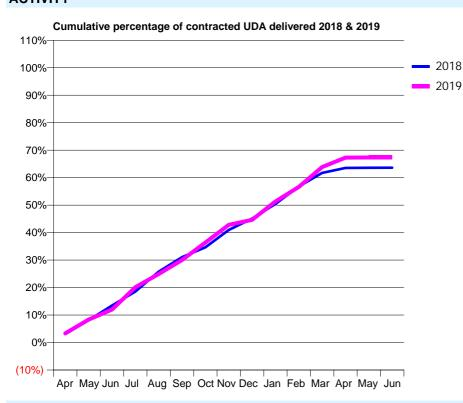
18/19 Contracted general activity (UDA)	3,017
Carry forward general activity (UDA)	0
18/19 Contracted orthodontic activity (UOA)	0
Carry forward orthodontic activity (UOA)	0
Baseline contract value	£70,986.86

ACCESS*

Patients seen in 24 months	Total	Change since previous quarter
Quarter ending March 2018	822	
Quarter ending June 2018	827	\rightarrow
Quarter ending September 2018	813	1
Quarter ending December 2018	801	1
Quarter ending March 2019	805	\rightarrow
Variance since March 2018	(2.1%)	1



ACTIVITY



Adjusted Scheduled Activi	ity (UDA)
2018	2019
93	100
246	252
405	361
560	606
778	753
938	906
1,045	1,098
1,236	1,292
1,361	1,346
1,522	1,549
1,713	1,708
1,862	1,927
1,917	2,030
1,918	2,032
1,919	2,032
	93 246 405 560 778 938 1,045 1,236 1,361 1,522 1,713 1,862 1,917 1,918

QUALITY Quantity **Base Number** Contract ΑT Region **England** 10.0% % of FP17s for the same patient ID Re-attending within 3 months - Children 209 17.5% 12.3% 11.8% 1,193 15.7% % of FP17s for the same patient ID Re-attending within 3 months - Adults 37 270 13.7% 14.3% 15.9% % of FP17s for the same patient ID Re-attending between 3 $\&\,9$ months - Children 57.4% 60.2% 58.9% 793 1,193 66.5% 53.0% % of FP17s for the same patient ID Re-attending between 3 & 9 months - Adults 177 65.6% 52.4% 50.8% 270 % of FP17s for Band 1 Urgent Courses 34 1,485 2.3% 8.2% 9.1% 9.1% % of FP17s Relating to Free Repair or Replacements 0 1,485 0.0% 1.0% 0.8% 1.1% % of FP17s Relating to Continuations 0 1.485 0.0% 1.2% 1.0% 0.9% % of Patients satisfied with the dentistry they have received 2 2 N/A 94.3% 93.2% 92.5% % of Patients satisfied with the time they had to wait for an appointment 2 N/A 90.9% 88.1% 87.0%

^{*} This is based on patients treated on this contract for their most recent course of treatment.



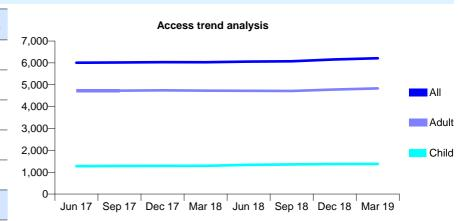
Q49 - Vital Signs At a Glance Contract Report for 230618/0001 - Year end March 2019

Name or company name	Grangetown Family Dental Health
Contract type name	GDS Contract
Purpose of contract	General
Contract start date	01/04/2006
Contract end date	

18/19 Contracted general activity (UDA)	20,660
Carry forward general activity (UDA)	0
18/19 Contracted orthodontic activity (UOA)	0
Carry forward orthodontic activity (UOA)	0
Baseline contract value	£556,350.67

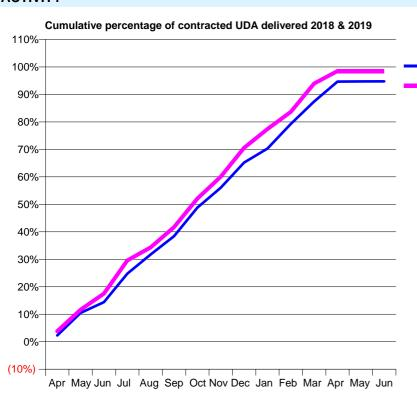
ACCESS*





2018

ACTIVITY



	Adjusted Scheduled Activ	ity (UDA)
Month	2018	2019
April	472	791
May	2,169	2,407
June	2,975	3,616
July	5,115	6,110
August	6,560	7,096
September	7,932	8,616
October	10,080	10,760
November	11,580	12,412
December	13,471	14,576
January	14,519	15,992
February	16,375	17,283
March	18,058	19,413
April	19,557	20,352
May	19,572	20,353
June	19,573	20,353

QUALITY

	Quantity	Base Number	Contract	AT	Region	England
% of FP17s for the same patient ID Re-attending within 3 months - Children	141	2,302	6.1%	10.0%	12.3%	11.8%
% of FP17s for the same patient ID Re-attending within 3 months - Adults	1,202	8,274	14.5%	14.3%	15.9%	15.7%
% of FP17s for the same patient ID Re-attending between 3 & 9 months - Children	1,558	2,302	67.7%	57.4%	60.2%	58.9%
% of FP17s for the same patient ID Re-attending between 3 & 9 months - Adults	5,385	8,274	65.1%	52.4%	53.0%	50.8%
% of FP17s for Band 1 Urgent Courses	699	10,456	6.7%	8.2%	9.1%	9.1%
% of FP17s Relating to Free Repair or Replacements	63	10,456	0.6%	1.1%	1.0%	0.8%
% of FP17s Relating to Continuations	127	10,456	1.2%	1.2%	1.0%	0.9%
% of Patients satisfied with the dentistry they have received	1	1	N/A	94.3%	93.2%	92.5%
% of Patients satisfied with the time they had to wait for an appointment	1	1	N/A	90.9%	88.1%	87.0%

^{*} This is based on patients treated on this contract for their most recent course of treatment.

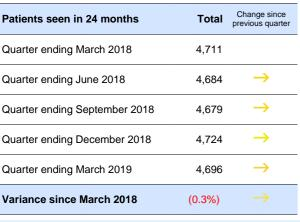


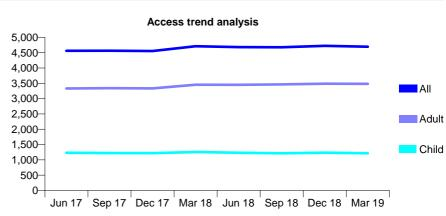
Q49 - Vital Signs At a Glance Contract Report for 232750/0002 - Year end March 2019

Name or company name	Mr Ridgway and Mr Pearey
Contract type name	GDS Contract
Purpose of contract	General
Contract start date	01/09/2011
Contract end date	

18/19 Contracted general activity (UDA)	16,393
Carry forward general activity (UDA)	0
18/19 Contracted orthodontic activity (UOA)	0
Carry forward orthodontic activity (UOA)	0
Baseline contract value	£439,220.60

ACCESS*

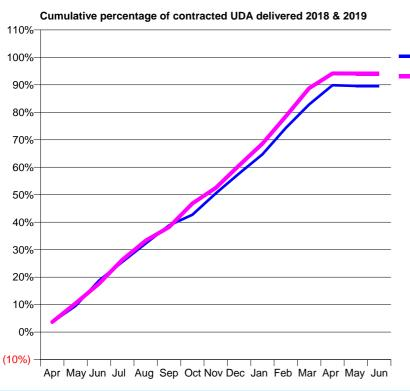




2018

2019

ACTIVITY



	Adjusted Scheduled Activity (UDA)				
Month	2018	2019			
April	605	603			
May	1,581	1,719			
June	3,091	2,888			
July	4,221	4,313			
August	5,328	5,460			
September	6,415	6,262			
October	7,054	7,677			
November	8,337	8,607			
December	9,530	9,943			
January	10,687	11,243			
February	12,273	12,875			
March	13,679	14,551			
April	14,837	15,434			
May	14,791	15,426			
June	14,792	15,426			

	Quantity	Base Number	Contract	AT	Region	England
% of FP17s for the same patient ID Re-attending within 3 months - Children	148	1,486	10.0%	10.0%	12.3%	11.8%
% of FP17s for the same patient ID Re-attending within 3 months - Adults	807	4,593	17.6%	14.3%	15.9%	15.7%
% of FP17s for the same patient ID Re-attending between 3 & 9 months - Children	648	1,486	43.6%	57.4%	60.2%	58.9%
% of FP17s for the same patient ID Re-attending between 3 & 9 months - Adults	2,107	4,593	45.9%	52.4%	53.0%	50.8%
% of FP17s for Band 1 Urgent Courses	424	5,993	7.1%	8.2%	9.1%	9.1%
% of FP17s Relating to Free Repair or Replacements	184	5,993	3.1%	1.1%	1.0%	0.8%
% of FP17s Relating to Continuations	55	5,993	0.9%	1.2%	1.0%	0.9%
% of Patients satisfied with the dentistry they have received	5	5	N/A	94.3%	93.2%	92.5%
% of Patients satisfied with the time they had to wait for an appointment	5	5	N/A	90.9%	88.1%	87.0%

^{*} This is based on patients treated on this contract for their most recent course of treatment.



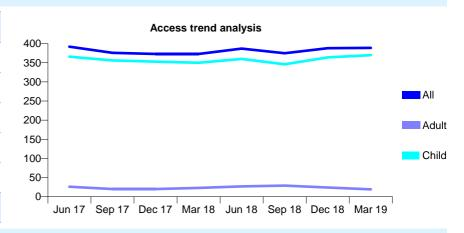
Q49 - Vital Signs At a Glance Contract Report for 233099/0001 - Year end March 2019

Name or company name	MR AW LEYS
Contract type name	GDS Contract
Purpose of contract	General
Contract start date	01/04/2006
Contract end date	

18/19 Contracted general activity (UDA)	1,034
Carry forward general activity (UDA)	0
18/19 Contracted orthodontic activity (UOA)	0
Carry forward orthodontic activity (UOA)	0
Baseline contract value	£24,382.62

ACCESS*

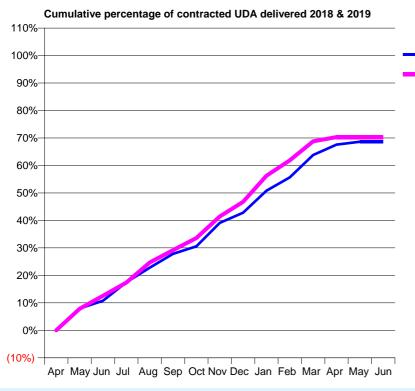
Patients seen in 24 months	Total	Change since previous quarter
Quarter ending March 2018	373	
Quarter ending June 2018	387	1
Quarter ending September 2018	375	1
Quarter ending December 2018	388	1
Quarter ending March 2019	389	\rightarrow
Variance since March 2018	4.3%	1



2018

2019

ACTIVITY



	Adjusted Scheduled Activity (UDA)				
Month	2018	2019			
April	0	0			
May	82	81			
June	111	130			
July	181	180			
August	236	255			
September	288	301			
October	316	347			
November	404	428			
December	442	483			
January	525	582			
February	576	640			
March	660	711			
April	699	727			
May	710	727			
June	710	727			

1.5						
	Quantity	Base Number	Contract	AT	Region	England
% of FP17s for the same patient ID Re-attending within 3 months - Children	62	569	10.9%	10.0%	12.3%	11.8%
% of FP17s for the same patient ID Re-attending within 3 months - Adults	0	0	N/A	14.3%	15.9%	15.7%
% of FP17s for the same patient ID Re-attending between 3 & 9 months - Children	303	569	53.3%	57.4%	60.2%	58.9%
% of FP17s for the same patient ID Re-attending between 3 & 9 months - Adults	0	0	N/A	52.4%	53.0%	50.8%
% of FP17s for Band 1 Urgent Courses	11	538	2.0%	8.2%	9.1%	9.1%
% of FP17s Relating to Free Repair or Replacements	1	538	0.2%	1.1%	1.0%	0.8%
% of FP17s Relating to Continuations	0	538	0.0%	1.2%	1.0%	0.9%
% of Patients satisfied with the dentistry they have received	0	0	N/A	94.3%	93.2%	92.5%
% of Patients satisfied with the time they had to wait for an appointment	0	0	N/A	90.9%	88.1%	87.0%

^{*} This is based on patients treated on this contract for their most recent course of treatment.



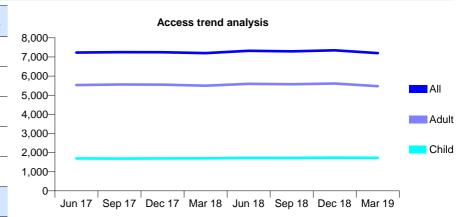
Q49 - Vital Signs At a Glance Contract Report for 235296/0001 - Year end March 2019

Name or company name	MR RK SAJJANHAR
Contract type name	GDS Contract
Purpose of contract	General
Contract start date	01/04/2006
Contract end date	

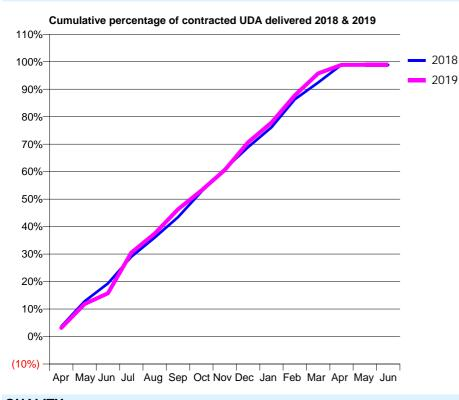
18/19 Contracted general activity (UDA)	21,582
Carry forward general activity (UDA)	251
18/19 Contracted orthodontic activity (UOA)	0
Carry forward orthodontic activity (UOA)	0
Baseline contract value	£678,347.24

ACCESS*





ACTIVITY



	Adjusted Scheduled Activ	vity (UDA)
Month	2018	2019
April	788	677
May	2,765	2,558
June	4,169	3,399
July	6,264	6,593
August	7,775	8,085
September	9,371	9,990
October	11,374	11,468
November	13,160	13,075
December	14,867	15,247
January	16,427	16,806
February	18,626	18,942
March	19,946	20,666
April	21,340	21,334
May	21,343	21,340
June	21,331	21,341

QUALITY						
	Quantity	Base Number	Contract	AT	Region	England
% of FP17s for the same patient ID Re-attending within 3 months - Children	143	2,763	5.2%	10.0%	12.3%	11.8%
% of FP17s for the same patient ID Re-attending within 3 months - Adults	1,181	8,283	14.3%	14.3%	15.9%	15.7%
% of FP17s for the same patient ID Re-attending between 3 & 9 months - Children	1,877	2,763	67.9%	57.4%	60.2%	58.9%
% of FP17s for the same patient ID Re-attending between 3 & 9 months - Adults	4,857	8,283	58.6%	52.4%	53.0%	50.8%
% of FP17s for Band 1 Urgent Courses	694	10,751	6.5%	8.2%	9.1%	9.1%
% of FP17s Relating to Free Repair or Replacements	249	10,751	2.3%	1.1%	1.0%	0.8%
% of FP17s Relating to Continuations	65	10,751	0.6%	1.2%	1.0%	0.9%
% of Patients satisfied with the dentistry they have received	3	4	N/A	94.3%	93.2%	92.5%
% of Patients satisfied with the time they had to wait for an appointment	3	4	N/A	90.9%	88.1%	87.0%

^{*} This is based on patients treated on this contract for their most recent course of treatment.



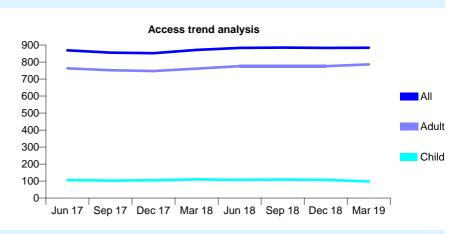
Q49 - Vital Signs At a Glance Contract Report for 237728/0001 - Year end March 2019

Name or company name	MISS SL GOODMAN	
Contract type name	GDS Contract	
Purpose of contract	General	
Contract start date	01/04/2006	
Contract end date		

18/19 Contracted general activity (UDA)	2,425
Carry forward general activity (UDA)	-45
18/19 Contracted orthodontic activity (UOA)	0
Carry forward orthodontic activity (UOA)	0
Baseline contract value	£66,444.68

ACCESS*

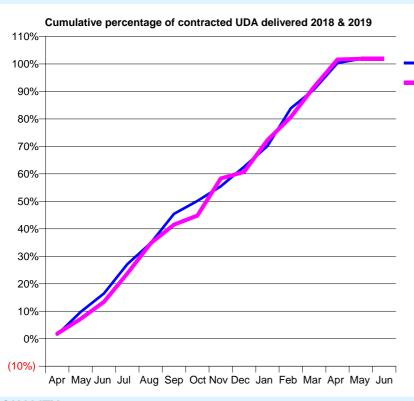
Patients seen in 24 months	Total	Change since previous quarter
Quarter ending March 2018	871	
Quarter ending June 2018	883	\rightarrow
Quarter ending September 2018	885	\rightarrow
Quarter ending December 2018	883	\rightarrow
Quarter ending March 2019	884	\rightarrow
Variance since March 2018	1.5%	\rightarrow



2018

2019

ACTIVITY



Adjusted Scheduled Activity (UDA)			
Month	2018	2019	
April	37	45	
May	236	175	
June	399	325	
July	657	575	
August	844	842	
September	1,102	1,007	
October	1,216	1,087	
November	1,345	1,415	
December	1,517	1,472	
January	1,700	1,752	
February	2,033	1,956	
March	2,200	2,223	
April	2,433	2,464	
May	2,470	2,470	
June	2,470	2,470	

QUALITY

	Quantity	Base Number	Contract	AT	Region	England
% of FP17s for the same patient ID Re-attending within 3 months - Children	11	131	8.4%	10.0%	12.3%	11.8%
% of FP17s for the same patient ID Re-attending within 3 months - Adults	92	927	9.9%	14.3%	15.9%	15.7%
% of FP17s for the same patient ID Re-attending between 3 & 9 months - Children	67	131	51.1%	57.4%	60.2%	58.9%
% of FP17s for the same patient ID Re-attending between 3 & 9 months - Adults	471	927	50.8%	52.4%	53.0%	50.8%
% of FP17s for Band 1 Urgent Courses	32	1,053	3.0%	8.2%	9.1%	9.1%
% of FP17s Relating to Free Repair or Replacements	17	1,053	1.6%	1.1%	1.0%	0.8%
% of FP17s Relating to Continuations	16	1,053	1.5%	1.2%	1.0%	0.9%
% of Patients satisfied with the dentistry they have received	2	2	N/A	94.3%	93.2%	92.5%
% of Patients satisfied with the time they had to wait for an appointment	2	2	N/A	90.9%	88.1%	87.0%

^{*} This is based on patients treated on this contract for their most recent course of treatment.

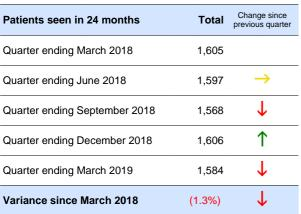


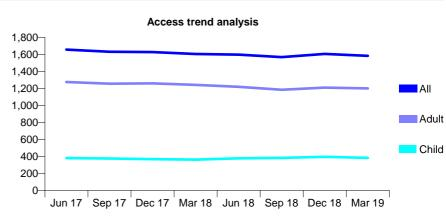
Q49 - Vital Signs At a Glance Contract Report for 243469/0002 - Year end March 2019

Name or company name	MR PP NANA
Contract type name	GDS Contract
Purpose of contract	General
Contract start date	24/02/2014
Contract end date	

18/19 Contracted general activity (UDA)	7,000
Carry forward general activity (UDA)	0
18/19 Contracted orthodontic activity (UOA)	0
Carry forward orthodontic activity (UOA)	0
Baseline contract value	£202,809.61

ACCESS*

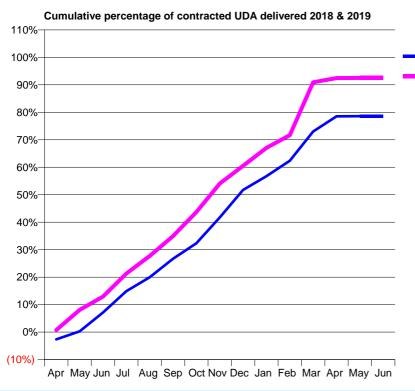




2018

2019

ACTIVITY



	Adjusted Scheduled Activ	ity (UDA)
Month	2018	2019
April	-186	52
May	19	567
June	498	904
July	1,044	1,491
August	1,398	1,941
September	1,870	2,445
October	2,263	3,058
November	2,921	3,785
December	3,622	4,236
January	3,972	4,694
February	4,367	5,017
March	5,110	6,363
April	5,496	6,471
May	5,502	6,477
June	5,502	6,477

QO/LLITT						
	Quantity	Base Number	Contract	AT	Region	England
% of FP17s for the same patient ID Re-attending within 3 months - Children	11	405	2.7%	10.0%	12.3%	11.8%
% of FP17s for the same patient ID Re-attending within 3 months - Adults	157	1,445	10.9%	14.3%	15.9%	15.7%
% of FP17s for the same patient ID Re-attending between 3 & 9 months - Children	186	405	45.9%	57.4%	60.2%	58.9%
% of FP17s for the same patient ID Re-attending between 3 & 9 months - Adults	736	1,445	50.9%	52.4%	53.0%	50.8%
% of FP17s for Band 1 Urgent Courses	0	1,798	0.0%	8.2%	9.1%	9.1%
% of FP17s Relating to Free Repair or Replacements	0	1,798	0.0%	1.1%	1.0%	0.8%
% of FP17s Relating to Continuations	57	1,798	3.2%	1.2%	1.0%	0.9%
% of Patients satisfied with the dentistry they have received	2	2	N/A	94.3%	93.2%	92.5%
% of Patients satisfied with the time they had to wait for an appointment	2	2	N/A	90.9%	88.1%	87.0%

^{*} This is based on patients treated on this contract for their most recent course of treatment.



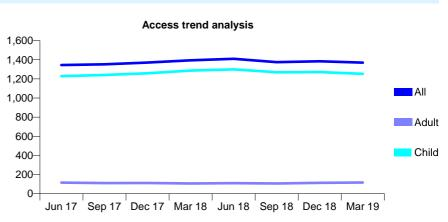
Q49 - Vital Signs At a Glance Contract Report for 245380/0001 - Year end March 2019

Name or company name	MR JI SPEDDING
Contract type name	GDS Contract
Purpose of contract	General and Orthodontic
Contract start date	01/04/2006
Contract end date	

18/19 Contracted general activity (UDA)	3,500
Carry forward general activity (UDA)	0
18/19 Contracted orthodontic activity (UOA)	176
Carry forward orthodontic activity (UOA)	0
Baseline contract value	£89,505.41

ACCESS*

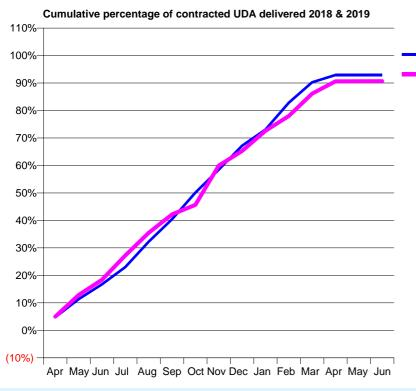




2018

2019

ACTIVITY



	Adjusted Scheduled Activ	ity (UDA)
Month	2018	2019
April	167	176
May	397	451
June	585	643
July	806	953
August	1,130	1,242
September	1,415	1,477
October	1,753	1,598
November	2,046	2,099
December	2,350	2,283
January	2,557	2,541
February	2,899	2,730
March	3,159	3,015
April	3,252	3,171
May	3,252	3,172
June	3,252	3,173

	Quantity	Base Number	Contract	AT	Region	England
% of FP17s for the same patient ID Re-attending within 3 months - Children	143	2,452	5.8%	10.0%	12.3%	11.8%
% of FP17s for the same patient ID Re-attending within 3 months - Adults	0	0	N/A	14.3%	15.9%	15.7%
% of FP17s for the same patient ID Re-attending between 3 & 9 months - Children	1,993	2,452	81.3%	57.4%	60.2%	58.9%
% of FP17s for the same patient ID Re-attending between 3 & 9 months - Adults	0	0	N/A	52.4%	53.0%	50.8%
% of FP17s for Band 1 Urgent Courses	67	2,442	2.7%	8.2%	9.1%	9.1%
% of FP17s Relating to Free Repair or Replacements	0	2,442	0.0%	1.1%	1.0%	0.8%
% of FP17s Relating to Continuations	3	2,442	0.1%	1.2%	1.0%	0.9%
% of Patients satisfied with the dentistry they have received	0	0	N/A	94.3%	93.2%	92.5%
% of Patients satisfied with the time they had to wait for an appointment	0	0	N/A	90.9%	88.1%	87.0%

^{*} This is based on patients treated on this contract for their most recent course of treatment.

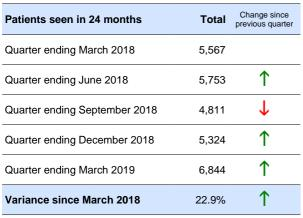


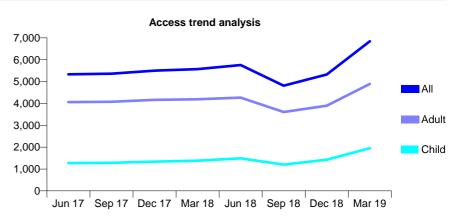
Q49 - Vital Signs At a Glance Contract Report for 275786/0005 - Year end March 2019

Name or company name	MR MA QURAISHI
Contract type name	GDS Contract
Purpose of contract	General
Contract start date	01/11/2010
Contract end date	

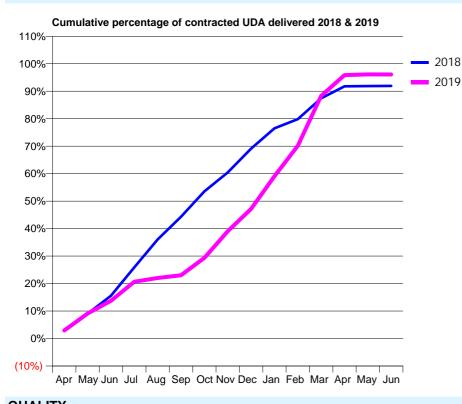
18/19 Contracted general activity (UDA)	24,120
Carry forward general activity (UDA)	0
18/19 Contracted orthodontic activity (UOA)	0
Carry forward orthodontic activity (UOA)	0
Baseline contract value	£547,403.56

ACCESS*





ACTIVITY



	Adjusted Scheduled Activ	vity (UDA)
Month	2018	2019
April	685	707
May	1,925	2,201
June	3,319	3,307
July	5,521	4,985
August	7,688	5,318
September	9,442	5,549
October	11,410	7,079
November	12,878	9,417
December	14,723	11,375
January	16,299	14,242
February	17,008	16,917
March	18,623	21,291
April	19,552	23,117
May	19,575	23,180
June	19,586	23,177

QUALITY						
	Quantity	Base Number	Contract	AT	Region	England
% of FP17s for the same patient ID Re-attending within 3 months - Children	117	2,578	4.5%	10.0%	12.3%	11.8%
% of FP17s for the same patient ID Re-attending within 3 months - Adults	627	6,175	10.2%	14.3%	15.9%	15.7%
% of FP17s for the same patient ID Re-attending between 3 & 9 months - Children	930	2,578	36.1%	57.4%	60.2%	58.9%
% of FP17s for the same patient ID Re-attending between 3 & 9 months - Adults	2,146	6,175	34.8%	52.4%	53.0%	50.8%
% of FP17s for Band 1 Urgent Courses	810	8,994	9.0%	8.2%	9.1%	9.1%
% of FP17s Relating to Free Repair or Replacements	55	8,994	0.6%	1.1%	1.0%	0.8%
% of FP17s Relating to Continuations	46	8,994	0.5%	1.2%	1.0%	0.9%
% of Patients satisfied with the dentistry they have received	0	0	N/A	94.3%	93.2%	92.5%
% of Patients satisfied with the time they had to wait for an appointment	0	0	N/A	90.9%	88.1%	87.0%

^{*} This is based on patients treated on this contract for their most recent course of treatment.

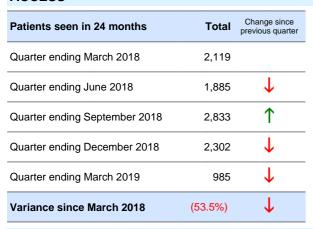


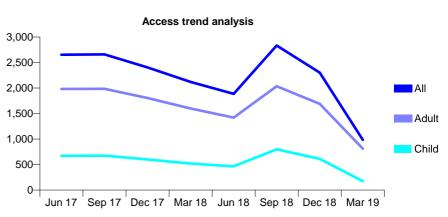
Q49 - Vital Signs At a Glance Contract Report for 275786/0006 - Year end March 2019

Name or company name	MR MA QURAISHI
Contract type name	GDS Contract
Purpose of contract	General
Contract start date	01/07/2011
Contract end date	31/12/2018

18/19 Contracted general activity (UDA)	7,880
Carry forward general activity (UDA)	0
18/19 Contracted orthodontic activity (UOA)	0
Carry forward orthodontic activity (UOA)	0
Baseline contract value	£177,329.20

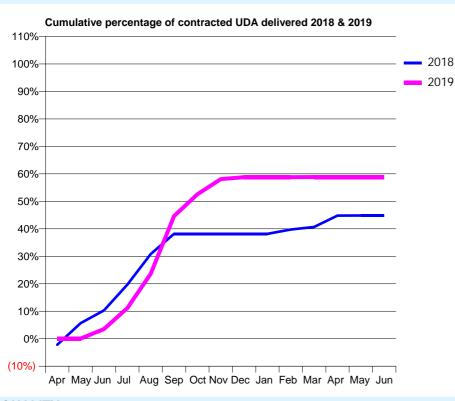
ACCESS*





2018

ACTIVITY



	Adjusted Scheduled Activi	ity (UDA)
Month	2018	2019
April	-232	3
May	596	4
June	1,082	277
July	2,067	878
August	3,238	1,863
September	4,009	3,513
October	4,009	4,140
November	4,009	4,576
December	4,009	4,632
January	4,009	4,633
February	4,174	4,633
March	4,275	4,637
April	4,708	4,637
May	4,711	4,637
June	4,711	4,637

QUALITY

	Quantity	Base Number	Contract	AT	Region	England
% of FP17s for the same patient ID Re-attending within 3 months - Children	13	621	2.1%	10.0%	12.3%	11.8%
% of FP17s for the same patient ID Re-attending within 3 months - Adults	93	1,621	5.7%	14.3%	15.9%	15.7%
% of FP17s for the same patient ID Re-attending between 3 & 9 months - Children	73	621	11.8%	57.4%	60.2%	58.9%
% of FP17s for the same patient ID Re-attending between 3 & 9 months - Adults	225	1,621	13.9%	52.4%	53.0%	50.8%
% of FP17s for Band 1 Urgent Courses	138	1,991	6.9%	8.2%	9.1%	9.1%
% of FP17s Relating to Free Repair or Replacements	12	1,991	0.6%	1.1%	1.0%	0.8%
% of FP17s Relating to Continuations	7	1,991	0.4%	1.2%	1.0%	0.9%
% of Patients satisfied with the dentistry they have received	1	1	N/A	94.3%	93.2%	92.5%
% of Patients satisfied with the time they had to wait for an appointment	1	1	N/A	90.9%	88.1%	87.0%

^{*} This is based on patients treated on this contract for their most recent course of treatment.

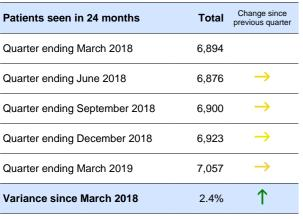


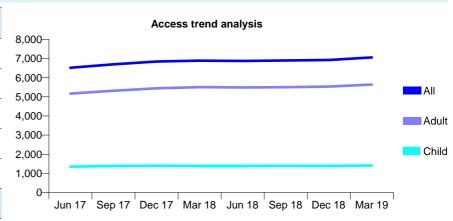
Q49 - Vital Signs At a Glance Contract Report for 303194/0003 - Year end March 2019

Name or company name	MR AA WAUGH
Contract type name	GDS Contract
Purpose of contract	General
Contract start date	01/06/2014
Contract end date	

18/19 Contracted general activity (UDA)	20,525
Carry forward general activity (UDA)	0
18/19 Contracted orthodontic activity (UOA)	0
Carry forward orthodontic activity (UOA)	0
Baseline contract value	£463,817.99

ACCESS*

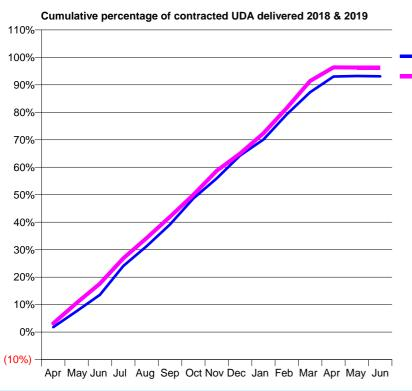




2018

2019

ACTIVITY



	Adjusted Scheduled Act	ivity (UDA)
Month	2018	2019
April	387	655
May	1,618	2,178
June	2,880	3,622
July	5,101	5,514
August	6,625	7,030
September	8,296	8,616
October	10,302	10,265
November	11,848	12,057
December	13,608	13,334
January	14,838	14,852
February	16,788	16,744
March	18,488	18,758
April	19,693	19,775
May	19,736	19,764
June	19,708	19,765

	Quantity	Base Number	Contract	AT	Region	England
% of FP17s for the same patient ID Re-attending within 3 months - Children	105	1,785	5.9%	10.0%	12.3%	11.8%
% of FP17s for the same patient ID Re-attending within 3 months - Adults	579	5,975	9.7%	14.3%	15.9%	15.7%
% of FP17s for the same patient ID Re-attending between 3 & 9 months - Children	902	1,785	50.5%	57.4%	60.2%	58.9%
% of FP17s for the same patient ID Re-attending between 3 & 9 months - Adults	2,662	5,975	44.6%	52.4%	53.0%	50.8%
% of FP17s for Band 1 Urgent Courses	259	7,701	3.4%	8.2%	9.1%	9.1%
% of FP17s Relating to Free Repair or Replacements	60	7,701	0.8%	1.1%	1.0%	0.8%
% of FP17s Relating to Continuations	163	7,701	2.1%	1.2%	1.0%	0.9%
% of Patients satisfied with the dentistry they have received	2	2	N/A	94.3%	93.2%	92.5%
% of Patients satisfied with the time they had to wait for an appointment	2	2	N/A	90.9%	88.1%	87.0%

^{*} This is based on patients treated on this contract for their most recent course of treatment.

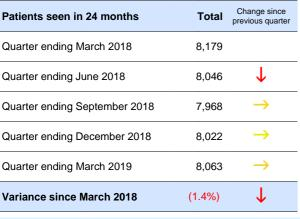


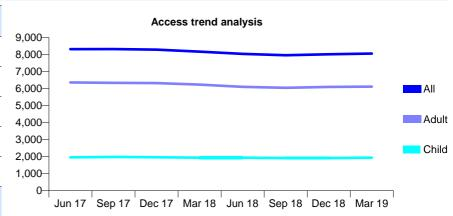
Q49 - Vital Signs At a Glance Contract Report for 303194/0004 - Year end March 2019

Name or company name	MR AA WAUGH
Contract type name	GDS Contract
Purpose of contract	General
Contract start date	01/06/2014
Contract end date	

18/19 Contracted general activity (UDA)	26,423
Carry forward general activity (UDA)	0
18/19 Contracted orthodontic activity (UOA)	0
Carry forward orthodontic activity (UOA)	0
Baseline contract value	£637,883.54

ACCESS*

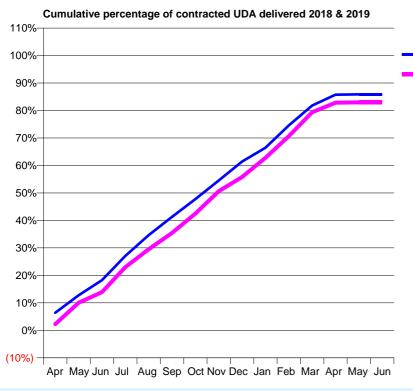




2018

2019

ACTIVITY



Adjusted Scheduled Activity (UDA)				
Month	2018	2019		
April	1,880	597		
May	3,747	2,654		
June	5,360	3,668		
July	7,947	6,076		
August	10,171	7,800		
September	12,124	9,361		
October	14,017	11,226		
November	16,013	13,379		
December	18,027	14,740		
January	19,510	16,586		
February	21,889	18,667		
March	24,015	20,962		
April	25,176	21,889		
May	25,210	21,917		
June	25,207	21,917		

	Quantity	Base Number	Contract	AT	Region	England
% of FP17s for the same patient ID Re-attending within 3 months - Children	128	2,539	5.0%	10.0%	12.3%	11.8%
% of FP17s for the same patient ID Re-attending within 3 months - Adults	653	7,048	9.3%	14.3%	15.9%	15.7%
% of FP17s for the same patient ID Re-attending between 3 & 9 months - Children	1,339	2,539	52.7%	57.4%	60.2%	58.9%
% of FP17s for the same patient ID Re-attending between 3 & 9 months - Adults	3,712	7,048	52.7%	52.4%	53.0%	50.8%
% of FP17s for Band 1 Urgent Courses	431	9,497	4.5%	8.2%	9.1%	9.1%
% of FP17s Relating to Free Repair or Replacements	60	9,497	0.6%	1.1%	1.0%	0.8%
% of FP17s Relating to Continuations	161	9,497	1.7%	1.2%	1.0%	0.9%
% of Patients satisfied with the dentistry they have received	4	4	N/A	94.3%	93.2%	92.5%
% of Patients satisfied with the time they had to wait for an appointment	4	4	N/A	90.9%	88.1%	87.0%

^{*} This is based on patients treated on this contract for their most recent course of treatment.



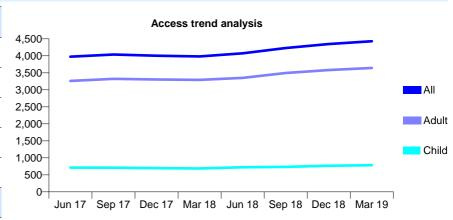
Q49 - Vital Signs At a Glance Contract Report for 306266/0001 - Year end March 2019

Name or company name	Mr YA Nojib and Mr J Robinson
Contract type name	GDS Contract
Purpose of contract	General
Contract start date	01/04/2006
Contract and date	

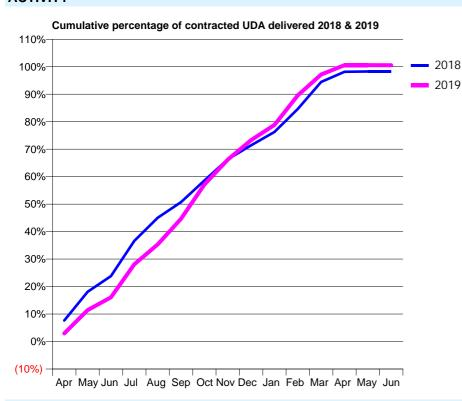
18/19 Contracted general activity (UDA)	10,755
Carry forward general activity (UDA)	173
18/19 Contracted orthodontic activity (UOA)	0
Carry forward orthodontic activity (UOA)	0
Baseline contract value	£301,340.77

ACCESS*

Patients seen in 24 months	Total	Change since previous quarter
Quarter ending March 2018	3,981	
Quarter ending June 2018	4,074	1
Quarter ending September 2018	4,231	1
Quarter ending December 2018	4,349	1
Quarter ending March 2019	4,430	\rightarrow
Variance since March 2018	11.3%	1



ACTIVITY



	Adjusted Scheduled Activi	ty (UDA)
Month	2018	2019
April	765	319
May	1,809	1,231
June	2,381	1,731
July	3,664	3,020
August	4,503	3,802
September	5,070	4,803
October	5,857	6,145
November	6,630	7,120
December	7,138	7,880
January	7,627	8,478
February	8,464	9,637
March	9,446	10,449
April	9,815	10,817
May	9,827	10,817
June	9,827	10,814

QUALITY						
	Quantity	Base Number	Contract	AT	Region	England
% of FP17s for the same patient ID Re-attending within 3 months - Children	60	1,144	5.2%	10.0%	12.3%	11.8%
% of FP17s for the same patient ID Re-attending within 3 months - Adults	709	5,092	13.9%	14.3%	15.9%	15.7%
% of FP17s for the same patient ID Re-attending between 3 & 9 months - Children	606	1,144	53.0%	57.4%	60.2%	58.9%
% of FP17s for the same patient ID Re-attending between 3 & 9 months - Adults	2,478	5,092	48.7%	52.4%	53.0%	50.8%
% of FP17s for Band 1 Urgent Courses	525	5,576	9.4%	8.2%	9.1%	9.1%
% of FP17s Relating to Free Repair or Replacements	55	5,576	1.0%	1.1%	1.0%	0.8%
% of FP17s Relating to Continuations	83	5,576	1.5%	1.2%	1.0%	0.9%
% of Patients satisfied with the dentistry they have received	2	2	N/A	94.3%	93.2%	92.5%
% of Patients satisfied with the time they had to wait for an appointment	2	2	N/A	90.9%	88.1%	87.0%

^{*} This is based on patients treated on this contract for their most recent course of treatment.



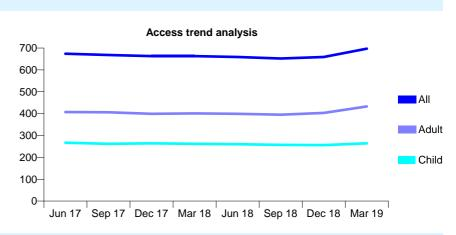
Q49 - Vital Signs At a Glance Contract Report for 309516/0001 - Year end March 2019

Name or company name	DR ID GRIME
Contract type name	GDS Contract
Purpose of contract	General
Contract start date	01/04/2006
Contract end date	

18/19 Contracted general activity (UDA)	1,650
Carry forward general activity (UDA)	0
18/19 Contracted orthodontic activity (UOA)	0
Carry forward orthodontic activity (UOA)	0
Baseline contract value	£43,434.14

ACCESS*

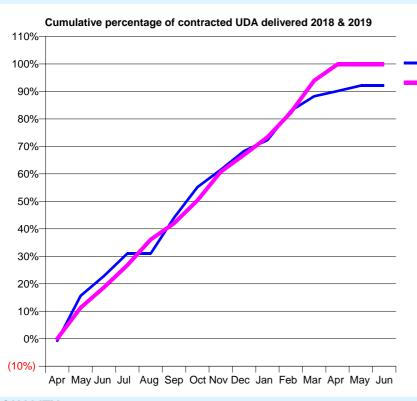
Patients seen in 24 months	Total	Change since previous quarter
Quarter ending March 2018	663	
Quarter ending June 2018	659	\rightarrow
Quarter ending September 2018	652	\
Quarter ending December 2018	659	\rightarrow
Quarter ending March 2019	697	1
Variance since March 2018	5.1%	1



2018

2019

ACTIVITY



Adjusted Scheduled Activity (UDA)				
Month	2018	2019		
April	-13	0		
May	258	186		
June	377	308		
July	512	441		
August	512	596		
September	726	692		
October	910	830		
November	1,015	1,003		
December	1,127	1,104		
January	1,192	1,210		
February	1,368	1,359		
March	1,456	1,549		
April	1,487	1,648		
May	1,520	1,648		
June	1,520	1,648		

QUALITY

	Quantity	Base Number	Contract	AT	Region	England
% of FP17s for the same patient ID Re-attending within 3 months - Children	15	382	3.9%	10.0%	12.3%	11.8%
% of FP17s for the same patient ID Re-attending within 3 months - Adults	74	585	12.6%	14.3%	15.9%	15.7%
% of FP17s for the same patient ID Re-attending between 3 & 9 months - Children	252	382	66.0%	57.4%	60.2%	58.9%
% of FP17s for the same patient ID Re-attending between 3 & 9 months - Adults	338	585	57.8%	52.4%	53.0%	50.8%
% of FP17s for Band 1 Urgent Courses	45	976	4.6%	8.2%	9.1%	9.1%
% of FP17s Relating to Free Repair or Replacements	1	976	0.1%	1.1%	1.0%	0.8%
% of FP17s Relating to Continuations	10	976	1.0%	1.2%	1.0%	0.9%
% of Patients satisfied with the dentistry they have received	2	2	N/A	94.3%	93.2%	92.5%
% of Patients satisfied with the time they had to wait for an appointment	2	2	N/A	90.9%	88.1%	87.0%

^{*} This is based on patients treated on this contract for their most recent course of treatment.



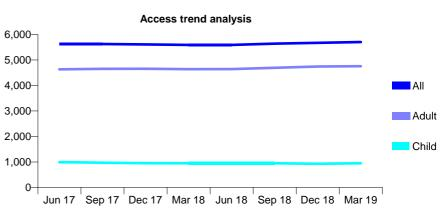
Q49 - Vital Signs At a Glance Contract Report for 320978/0001 - Year end March 2019

Name or company name	N Suggett and B Suggett
Contract type name	GDS Contract
Purpose of contract	General and Orthodontic
Contract start date	01/04/2006
Contract end date	

18/19 Contracted general activity (UDA)	13,257
Carry forward general activity (UDA)	352
18/19 Contracted orthodontic activity (UOA)	0
Carry forward orthodontic activity (UOA)	0
Baseline contract value	£401,010.27

ACCESS*

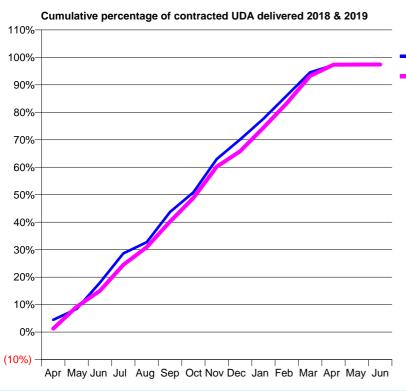




2018

2019

ACTIVITY



Adjusted Scheduled Activity (UDA)				
Month	2018	2019		
April	602	170		
May	1,134	1,225		
June	2,420	1,995		
July	3,845	3,246		
August	4,395	4,096		
September	5,868	5,330		
October	6,828	6,474		
November	8,456	7,982		
December	9,410	8,723		
January	10,426	9,862		
February	11,559	11,044		
March	12,692	12,357		
April	13,049	12,900		
May	13,073	12,908		
June	13,075	12,911		

	Quantity	Base Number	Contract	AT	Region	England
% of FP17s for the same patient ID Re-attending within 3 months - Children	93	1,221	7.6%	10.0%	12.3%	11.8%
% of FP17s for the same patient ID Re-attending within 3 months - Adults	1,127	6,036	18.7%	14.3%	15.9%	15.7%
% of FP17s for the same patient ID Re-attending between 3 & 9 months - Children	622	1,221	50.9%	57.4%	60.2%	58.9%
% of FP17s for the same patient ID Re-attending between 3 & 9 months - Adults	2,753	6,036	45.6%	52.4%	53.0%	50.8%
% of FP17s for Band 1 Urgent Courses	734	6,637	11.1%	8.2%	9.1%	9.1%
% of FP17s Relating to Free Repair or Replacements	40	6,637	0.6%	1.1%	1.0%	0.8%
% of FP17s Relating to Continuations	104	6,637	1.6%	1.2%	1.0%	0.9%
% of Patients satisfied with the dentistry they have received	1	2	N/A	94.3%	93.2%	92.5%
% of Patients satisfied with the time they had to wait for an appointment	2	2	N/A	90.9%	88.1%	87.0%

^{*} This is based on patients treated on this contract for their most recent course of treatment.



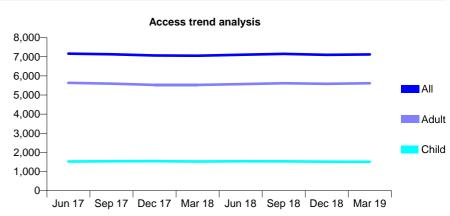
Q49 - Vital Signs At a Glance Contract Report for 324604/0001 - Year end March 2019

Name or company name	MR MG HAILS
Contract type name	GDS Contract
Purpose of contract	General and Orthodontic
Contract start date	01/04/2006
Contract end date	

18/19 Contracted general activity (UDA)	19,424
Carry forward general activity (UDA)	285
18/19 Contracted orthodontic activity (UOA)	0
Carry forward orthodontic activity (UOA)	0
Baseline contract value	£456,220.48

ACCESS*

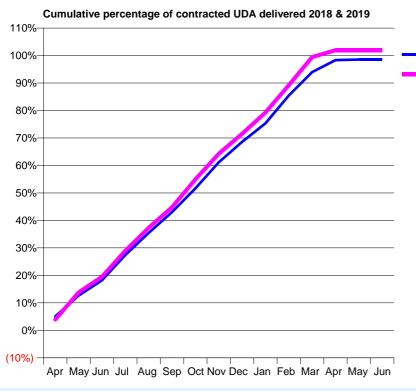
Patients seen in 24 months	Total	Change since previous quarter
Quarter ending March 2018	7,053	
Quarter ending June 2018	7,107	\rightarrow
Quarter ending September 2018	7,150	\rightarrow
Quarter ending December 2018	7,102	\rightarrow
Quarter ending March 2019	7,121	\rightarrow
Variance since March 2018	1.0%	\rightarrow



2018

2019

ACTIVITY



	Adjusted Scheduled Activ	ity (UDA)
Month	2018	2019
April	983	759
May	2,458	2,683
June	3,532	3,787
July	5,327	5,624
August	6,887	7,248
September	8,359	8,705
October	10,034	10,668
November	11,877	12,479
December	13,317	13,890
January	14,630	15,401
February	16,598	17,331
March	18,250	19,315
April	19,103	19,799
May	19,139	19,801
June	19,139	19,801

1						
	Quantity	Base Number	Contract	AT	Region	England
% of FP17s for the same patient ID Re-attending within 3 months - Children	137	2,032	6.7%	10.0%	12.3%	11.8%
% of FP17s for the same patient ID Re-attending within 3 months - Adults	963	7,250	13.3%	14.3%	15.9%	15.7%
% of FP17s for the same patient ID Re-attending between 3 & 9 months - Children	1,072	2,032	52.8%	57.4%	60.2%	58.9%
% of FP17s for the same patient ID Re-attending between 3 & 9 months - Adults	3,465	7,250	47.8%	52.4%	53.0%	50.8%
% of FP17s for Band 1 Urgent Courses	796	9,160	8.7%	8.2%	9.1%	9.1%
% of FP17s Relating to Free Repair or Replacements	71	9,160	0.8%	1.1%	1.0%	0.8%
% of FP17s Relating to Continuations	145	9,160	1.6%	1.2%	1.0%	0.9%
% of Patients satisfied with the dentistry they have received	4	4	N/A	94.3%	93.2%	92.5%
% of Patients satisfied with the time they had to wait for an appointment	4	4	N/A	90.9%	88.1%	87.0%

^{*} This is based on patients treated on this contract for their most recent course of treatment.

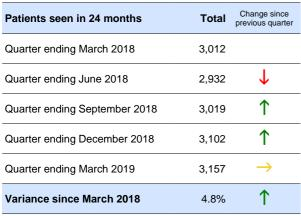


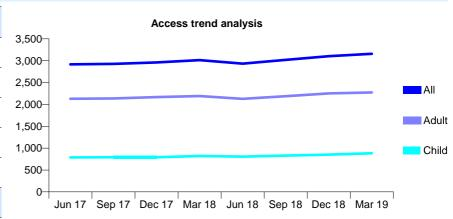
Q49 - Vital Signs At a Glance Contract Report for 327646/0001 - Year end March 2019

Name or company name	MR TW CHEUNG
Contract type name	GDS Contract
Purpose of contract	General
Contract start date	01/04/2006
Contract end date	

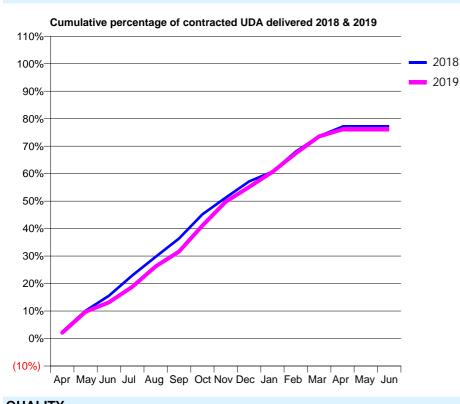
18/19 Contracted general activity (UDA)	12,362
Carry forward general activity (UDA)	0
18/19 Contracted orthodontic activity (UOA)	0
Carry forward orthodontic activity (UOA)	0
Baseline contract value	£297,223.96

ACCESS*





ACTIVITY



	Adjusted Scheduled Activity (UDA)				
Month	2018	2019			
April	305	262			
May	1,252	1,204			
June	1,925	1,631			
July	2,840	2,331			
August	3,676	3,246			
September	4,499	3,912			
October	5,585	5,077			
November	6,337	6,155			
December	7,067	6,813			
January	7,504	7,491			
February	8,408	8,331			
March	9,104	9,091			
April	9,531	9,409			
May	9,531	9,409			
June	9,531	9,409			

QUALITY						
	Quantity	Base Number	Contract	AT	Region	England
% of FP17s for the same patient ID Re-attending within 3 months - Children	55	1,235	4.5%	10.0%	12.3%	11.8%
% of FP17s for the same patient ID Re-attending within 3 months - Adults	330	3,016	10.9%	14.3%	15.9%	15.7%
% of FP17s for the same patient ID Re-attending between 3 & 9 months - Children	692	1,235	56.0%	57.4%	60.2%	58.9%
% of FP17s for the same patient ID Re-attending between 3 & 9 months - Adults	1,607	3,016	53.3%	52.4%	53.0%	50.8%
% of FP17s for Band 1 Urgent Courses	281	4,234	6.6%	8.2%	9.1%	9.1%
% of FP17s Relating to Free Repair or Replacements	47	4,234	1.1%	1.1%	1.0%	0.8%
% of FP17s Relating to Continuations	26	4,234	0.6%	1.2%	1.0%	0.9%
% of Patients satisfied with the dentistry they have received	1	1	N/A	94.3%	93.2%	92.5%
% of Patients satisfied with the time they had to wait for an appointment	1	1	N/A	90.9%	88.1%	87.0%

^{*} This is based on patients treated on this contract for their most recent course of treatment.



All

Adult

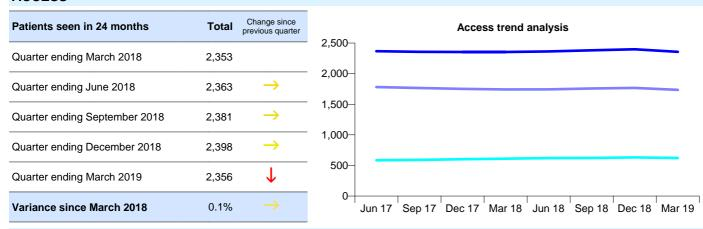
Child

Q49 - Vital Signs At a Glance Contract Report for 329711/0001 - Year end March 2019

Name or company name	MR S NEPALI	
Contract type name	GDS Contract	
Purpose of contract	General and Orthodontic	
Contract start date	01/04/2006	
Contract end date		

18/19 Contracted general activity (UDA)	9,100
Carry forward general activity (UDA)	0
18/19 Contracted orthodontic activity (UOA)	250
Carry forward orthodontic activity (UOA)	0
Baseline contract value	£235,440.04

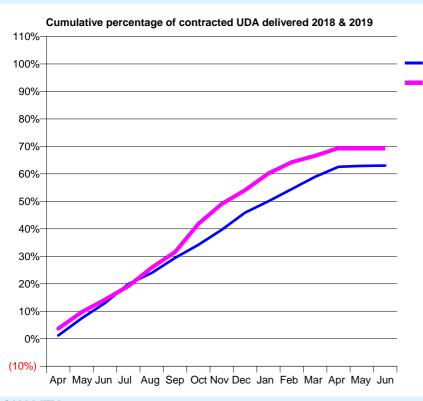
ACCESS*



2018

2019

ACTIVITY



	Adjusted Scheduled Activ	rity (UDA)
Month	2018	2019
April	108	334
May	675	883
June	1,181	1,295
July	1,812	1,744
August	2,177	2,354
September	2,675	2,870
October	3,111	3,804
November	3,608	4,463
December	4,175	4,918
January	4,552	5,477
February	4,956	5,849
March	5,363	6,058
April	5,693	6,315
May	5,723	6,315
June	5,735	6,315

QUALITY

	Quantity	Base Number	Contract	AT	Region	England
% of FP17s for the same patient ID Re-attending within 3 months - Children	60	778	7.7%	10.0%	12.3%	11.8%
% of FP17s for the same patient ID Re-attending within 3 months - Adults	308	2,203	14.0%	14.3%	15.9%	15.7%
% of FP17s for the same patient ID Re-attending between 3 & 9 months - Children	382	778	49.1%	57.4%	60.2%	58.9%
% of FP17s for the same patient ID Re-attending between 3 & 9 months - Adults	1,092	2,203	49.6%	52.4%	53.0%	50.8%
% of FP17s for Band 1 Urgent Courses	263	2,905	9.1%	8.2%	9.1%	9.1%
% of FP17s Relating to Free Repair or Replacements	30	2,905	1.0%	1.1%	1.0%	0.8%
% of FP17s Relating to Continuations	34	2,905	1.2%	1.2%	1.0%	0.9%
% of Patients satisfied with the dentistry they have received	1	1	N/A	94.3%	93.2%	92.5%
% of Patients satisfied with the time they had to wait for an appointment	1	1	N/A	90.9%	88.1%	87.0%

^{*} This is based on patients treated on this contract for their most recent course of treatment.

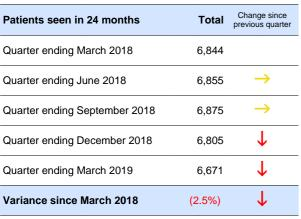


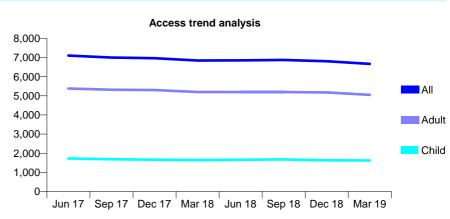
Q49 - Vital Signs At a Glance Contract Report for 331015/0001 - Year end March 2019

Name or company name	MR KC MCCARTHY
Contract type name	GDS Contract
Purpose of contract	General
Contract start date	01/04/2006
Contract end date	

18/19 Contracted general activity (UDA)	16,342
Carry forward general activity (UDA)	0
18/19 Contracted orthodontic activity (UOA)	0
Carry forward orthodontic activity (UOA)	0
Baseline contract value	£448,774.64

ACCESS*

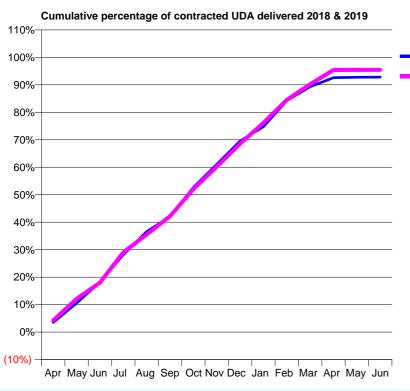




2018

2019

ACTIVITY



	Adjusted Scheduled Activ	ity (UDA)
Month	2018	2019
April	579	697
May	1,726	1,982
June	2,982	2,944
July	4,594	4,741
August	5,975	5,808
September	6,860	6,893
October	8,596	8,495
November	9,969	9,840
December	11,352	11,202
January	12,210	12,448
February	13,753	13,815
March	14,579	14,741
April	15,118	15,588
May	15,141	15,596
June	15,148	15,601

QO/LETT 1						
	Quantity	Base Number	Contract	AT	Region	England
% of FP17s for the same patient ID Re-attending within 3 months - Children	61	1,636	3.7%	10.0%	12.3%	11.8%
% of FP17s for the same patient ID Re-attending within 3 months - Adults	432	4,832	8.9%	14.3%	15.9%	15.7%
% of FP17s for the same patient ID Re-attending between 3 & 9 months - Children	329	1,636	20.1%	57.4%	60.2%	58.9%
% of FP17s for the same patient ID Re-attending between 3 & 9 months - Adults	1,166	4,832	24.1%	52.4%	53.0%	50.8%
% of FP17s for Band 1 Urgent Courses	262	6,626	4.0%	8.2%	9.1%	9.1%
% of FP17s Relating to Free Repair or Replacements	113	6,626	1.7%	1.1%	1.0%	0.8%
% of FP17s Relating to Continuations	108	6,626	1.6%	1.2%	1.0%	0.9%
% of Patients satisfied with the dentistry they have received	0	0	N/A	94.3%	93.2%	92.5%
% of Patients satisfied with the time they had to wait for an appointment	0	0	N/A	90.9%	88.1%	87.0%

^{*} This is based on patients treated on this contract for their most recent course of treatment.

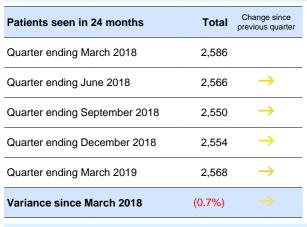


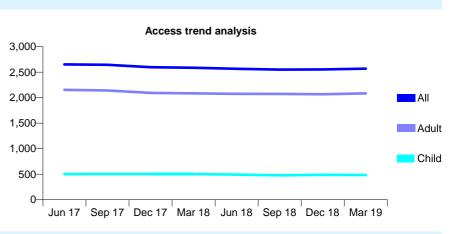
Q49 - Vital Signs At a Glance Contract Report for 333026/0002 - Year end March 2019

Name or company name	MR K NUTT
Contract type name	GDS Contract
Purpose of contract	General
Contract start date	01/04/2006
Contract end date	

18/19 Contracted general activity (UDA)	8,454
Carry forward general activity (UDA)	-99
18/19 Contracted orthodontic activity (UOA)	0
Carry forward orthodontic activity (UOA)	0
Baseline contract value	£213,454.44

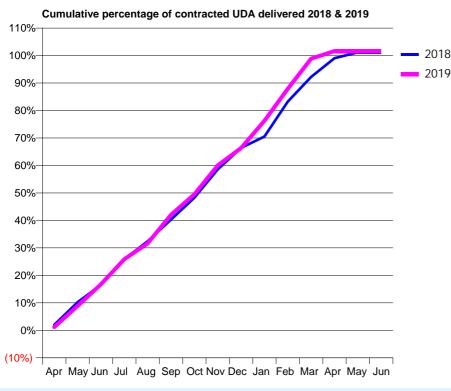
ACCESS*





2019

ACTIVITY



	Adjusted Scheduled Activity	ty (UDA)
Month	2018	2019
April	169	99
May	867	750
June	1,400	1,417
July	2,190	2,189
August	2,742	2,679
September	3,406	3,553
October	4,082	4,184
November	4,951	5,076
December	5,612	5,608
January	5,963	6,447
February	7,037	7,431
March	7,795	8,357
April	8,371	8,590
May	8,553	8,590
June	8,553	8,590

	Quantity	Base Number	Contract	AT	Region	England
% of FP17s for the same patient ID Re-attending within 3 months - Children	38	834	4.6%	10.0%	12.3%	11.8%
% of FP17s for the same patient ID Re-attending within 3 months - Adults	606	3,681	16.5%	14.3%	15.9%	15.7%
% of FP17s for the same patient ID Re-attending between 3 & 9 months - Children	625	834	74.9%	57.4%	60.2%	58.9%
% of FP17s for the same patient ID Re-attending between 3 & 9 months - Adults	2,321	3,681	63.1%	52.4%	53.0%	50.8%
% of FP17s for Band 1 Urgent Courses	260	4,261	6.1%	8.2%	9.1%	9.1%
% of FP17s Relating to Free Repair or Replacements	43	4,261	1.0%	1.1%	1.0%	0.8%
% of FP17s Relating to Continuations	79	4,261	1.9%	1.2%	1.0%	0.9%
% of Patients satisfied with the dentistry they have received	4	4	N/A	94.3%	93.2%	92.5%
% of Patients satisfied with the time they had to wait for an appointment	4	4	N/A	90.9%	88.1%	87.0%

^{*} This is based on patients treated on this contract for their most recent course of treatment.

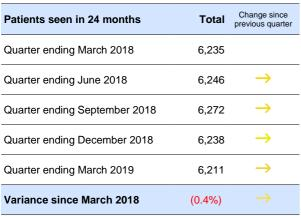


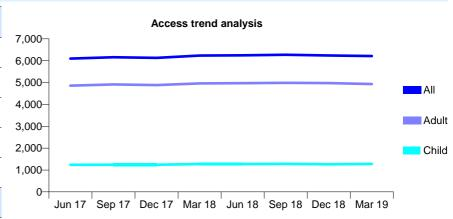
Q49 - Vital Signs At a Glance Contract Report for 334189/0001 - Year end March 2019

Name or company name	MR GW MAW
Contract type name	GDS Contract
Purpose of contract	General
Contract start date	01/04/2006
Contract end date	

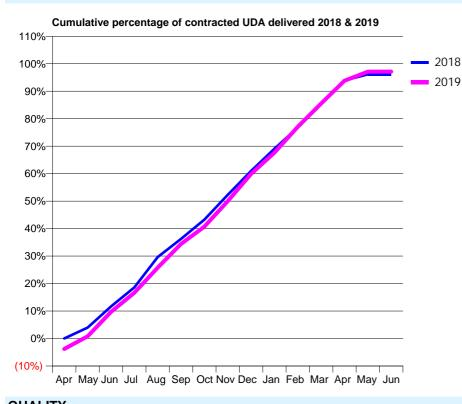
18/19 Contracted general activity (UDA)	19,221
Carry forward general activity (UDA)	736
18/19 Contracted orthodontic activity (UOA)	0
Carry forward orthodontic activity (UOA)	0
Baseline contract value	£455,346.25

ACCESS*





ACTIVITY



	Adjusted Scheduled Act	ivity (UDA)
Month	2018	2019
April	0	-736
May	762	158
June	2,238	1,859
July	3,576	3,200
August	5,698	4,955
September	6,968	6,613
October	8,313	7,828
November	10,051	9,611
December	11,717	11,511
January	13,273	13,002
February	14,761	14,812
March	16,416	16,433
April	18,049	18,035
May	18,479	18,664
June	18,485	18,667

QUALITY						
	Quantity	Base Number	Contract	AT	Region	England
% of FP17s for the same patient ID Re-attending within 3 months - Children	144	1,950	7.4%	10.0%	12.3%	11.8%
% of FP17s for the same patient ID Re-attending within 3 months - Adults	1,032	7,054	14.6%	14.3%	15.9%	15.7%
% of FP17s for the same patient ID Re-attending between 3 & 9 months - Children	1,167	1,950	59.8%	57.4%	60.2%	58.9%
% of FP17s for the same patient ID Re-attending between 3 & 9 months - Adults	3,891	7,054	55.2%	52.4%	53.0%	50.8%
% of FP17s for Band 1 Urgent Courses	800	9,073	8.8%	8.2%	9.1%	9.1%
% of FP17s Relating to Free Repair or Replacements	66	9,073	0.7%	1.1%	1.0%	0.8%
% of FP17s Relating to Continuations	130	9,073	1.4%	1.2%	1.0%	0.9%
% of Patients satisfied with the dentistry they have received	3	3	N/A	94.3%	93.2%	92.5%
% of Patients satisfied with the time they had to wait for an appointment	3	3	N/A	90.9%	88.1%	87.0%

^{*} This is based on patients treated on this contract for their most recent course of treatment.



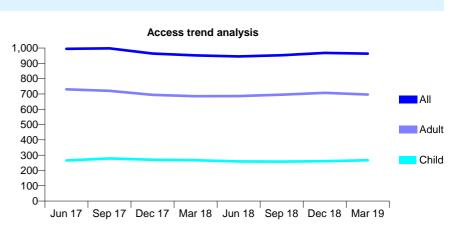
Q49 - Vital Signs At a Glance Contract Report for 334952/0001 - Year end March 2019

Name or company name	MR JP OLD	
Contract type name	GDS Contract	
Purpose of contract	General	
Contract start date	01/04/2006	
Contract end date		

18/19 Contracted general activity (UDA)	2,872
Carry forward general activity (UDA)	-144
18/19 Contracted orthodontic activity (UOA)	0
Carry forward orthodontic activity (UOA)	0
Baseline contract value	£85,081.61

ACCESS*

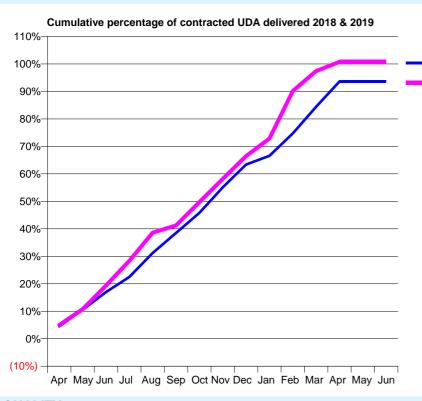
Patients seen in 24 months	Total	Change since previous quarter
Quarter ending March 2018	952	
Quarter ending June 2018	945	\rightarrow
Quarter ending September 2018	953	\rightarrow
Quarter ending December 2018	968	\rightarrow
Quarter ending March 2019	963	\rightarrow
Variance since March 2018	1.2%	\rightarrow



2018

2019

ACTIVITY



	Adjusted Scheduled Activ	vity (UDA)
Month	2018	2019
April	129	144
May	302	309
June	488	555
July	645	814
August	896	1,108
September	1,106	1,184
October	1,316	1,427
November	1,583	1,671
December	1,821	1,908
January	1,911	2,092
February	2,146	2,589
March	2,424	2,797
April	2,689	2,894
May	2,689	2,894
June	2,689	2,894
	,	

QUALITY

	Quantity	Base Number	Contract	AT	Region	England
% of FP17s for the same patient ID Re-attending within 3 months - Children	68	496	13.7%	10.0%	12.3%	11.8%
% of FP17s for the same patient ID Re-attending within 3 months - Adults	169	1,233	13.7%	14.3%	15.9%	15.7%
% of FP17s for the same patient ID Re-attending between 3 & 9 months - Children	336	496	67.7%	57.4%	60.2%	58.9%
% of FP17s for the same patient ID Re-attending between 3 & 9 months - Adults	732	1,233	59.4%	52.4%	53.0%	50.8%
% of FP17s for Band 1 Urgent Courses	88	1,623	5.4%	8.2%	9.1%	9.1%
% of FP17s Relating to Free Repair or Replacements	5	1,623	0.3%	1.1%	1.0%	0.8%
% of FP17s Relating to Continuations	47	1,623	2.9%	1.2%	1.0%	0.9%
% of Patients satisfied with the dentistry they have received	1	1	N/A	94.3%	93.2%	92.5%
% of Patients satisfied with the time they had to wait for an appointment	1	1	N/A	90.9%	88.1%	87.0%

^{*} This is based on patients treated on this contract for their most recent course of treatment.

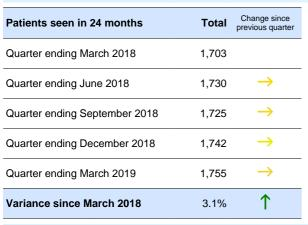


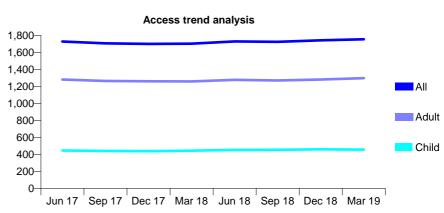
Q49 - Vital Signs At a Glance Contract Report for 334952/0002 - Year end March 2019

Name or company name	MR JP OLD
Contract type name	GDS Contract
Purpose of contract	General
Contract start date	01/04/2006
Contract end date	

18/19 Contracted general activity (UDA)	4,832
Carry forward general activity (UDA)	0
18/19 Contracted orthodontic activity (UOA)	0
Carry forward orthodontic activity (UOA)	0
Baseline contract value	£143,133.07

ACCESS*

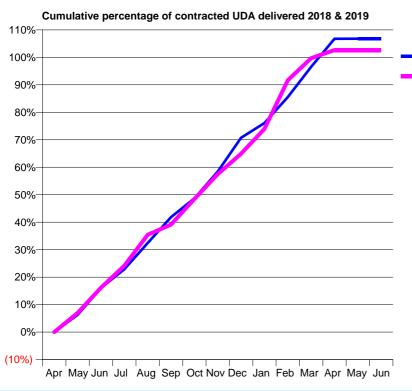




2018

2019

ACTIVITY



Adjusted Scheduled Activity (UDA)				
Month	2018	2019		
April	0	0		
May	305	338		
June	774	780		
July	1,105	1,167		
August	1,568	1,712		
September	2,022	1,890		
October	2,352	2,341		
November	2,825	2,777		
December	3,417	3,137		
January	3,677	3,573		
February	4,134	4,429		
March	4,664	4,816		
April	5,158	4,959		
May	5,159	4,959		
June	5,159	4,959		

QUALITY

QO/LETT 1						
	Quantity	Base Number	Contract	AT	Region	England
% of FP17s for the same patient ID Re-attending within 3 months - Children	100	857	11.7%	10.0%	12.3%	11.8%
% of FP17s for the same patient ID Re-attending within 3 months - Adults	371	2,376	15.6%	14.3%	15.9%	15.7%
% of FP17s for the same patient ID Re-attending between 3 & 9 months - Children	603	857	70.4%	57.4%	60.2%	58.9%
% of FP17s for the same patient ID Re-attending between 3 & 9 months - Adults	1,477	2,376	62.2%	52.4%	53.0%	50.8%
% of FP17s for Band 1 Urgent Courses	161	3,012	5.3%	8.2%	9.1%	9.1%
% of FP17s Relating to Free Repair or Replacements	6	3,012	0.2%	1.1%	1.0%	0.8%
% of FP17s Relating to Continuations	49	3,012	1.6%	1.2%	1.0%	0.9%
% of Patients satisfied with the dentistry they have received	0	0	N/A	94.3%	93.2%	92.5%
% of Patients satisfied with the time they had to wait for an appointment	0	0	N/A	90.9%	88.1%	87.0%

^{*} This is based on patients treated on this contract for their most recent course of treatment.



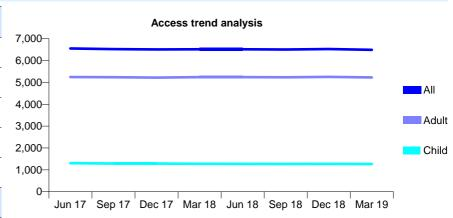
Q49 - Vital Signs At a Glance Contract Report for 336610/0001 - Year end March 2019

Name or company name	MISS EL ALPIN
Contract type name	GDS Contract
Purpose of contract	General
Contract start date	01/04/2006
Contract end date	

18/19 Contracted general activity (UDA)	22,901
Carry forward general activity (UDA)	0
18/19 Contracted orthodontic activity (UOA)	0
Carry forward orthodontic activity (UOA)	0
Baseline contract value	£530,030.56

ACCESS*

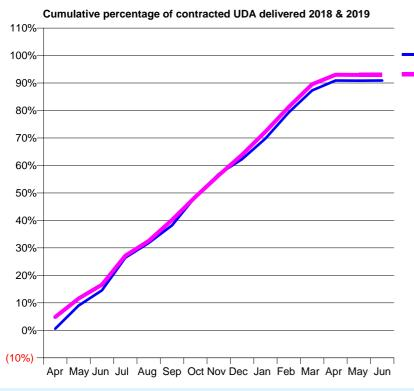
Patients seen in 24 months	Total	Change since previous quarter
Quarter ending March 2018	6,515	
Quarter ending June 2018	6,513	\rightarrow
Quarter ending September 2018	6,501	\rightarrow
Quarter ending December 2018	6,523	\rightarrow
Quarter ending March 2019	6,487	\rightarrow
Variance since March 2018	(0.4%)	\rightarrow



2018

2019

ACTIVITY



	Adjusted Scheduled Act	ivity (UDA)
Month	2018	2019
April	137	1,112
May	2,062	2,653
June	3,330	3,804
July	6,054	6,224
August	7,275	7,453
September	8,743	9,203
October	11,128	11,123
November	13,014	12,924
December	14,264	14,638
January	15,984	16,560
February	18,162	18,615
March	19,993	20,501
April	20,812	21,298
May	20,806	21,283
June	20,816	21,282

	Quantity	Base Number	Contract	AT	Region	England
% of FP17s for the same patient ID Re-attending within 3 months - Children	139	1,925	7.2%	10.0%	12.3%	11.8%
% of FP17s for the same patient ID Re-attending within 3 months - Adults	1,001	7,331	13.7%	14.3%	15.9%	15.7%
% of FP17s for the same patient ID Re-attending between 3 & 9 months - Children	1,215	1,925	63.1%	57.4%	60.2%	58.9%
% of FP17s for the same patient ID Re-attending between 3 & 9 months - Adults	4,044	7,331	55.2%	52.4%	53.0%	50.8%
% of FP17s for Band 1 Urgent Courses	436	9,219	4.7%	8.2%	9.1%	9.1%
% of FP17s Relating to Free Repair or Replacements	153	9,219	1.7%	1.1%	1.0%	0.8%
% of FP17s Relating to Continuations	234	9,219	2.5%	1.2%	1.0%	0.9%
% of Patients satisfied with the dentistry they have received	2	2	N/A	94.3%	93.2%	92.5%
% of Patients satisfied with the time they had to wait for an appointment	2	2	N/A	90.9%	88.1%	87.0%

^{*} This is based on patients treated on this contract for their most recent course of treatment.

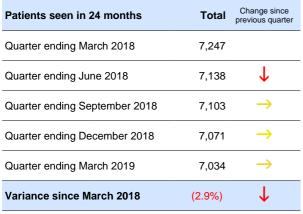


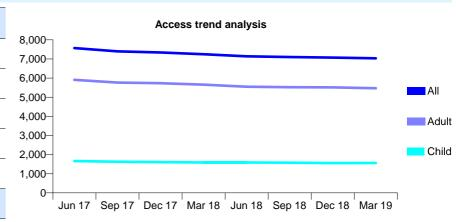
Q49 - Vital Signs At a Glance Contract Report for 336610/0002 - Year end March 2019

Name or company name	MISS EL ALPIN
Contract type name	GDS Contract
Purpose of contract	General
Contract start date	01/02/2007
Contract end date	

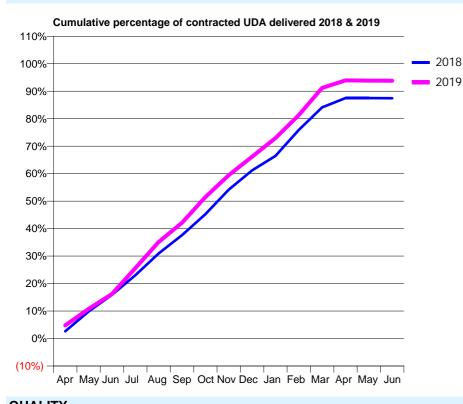
18/19 Contracted general activity (UDA)	21,500
Carry forward general activity (UDA)	0
18/19 Contracted orthodontic activity (UOA)	0
Carry forward orthodontic activity (UOA)	0
Baseline contract value	£606,201.36

ACCESS*





ACTIVITY



Adjusted Scheduled Activity (UDA				
Month	2018	2019		
April	590	1,030		
May	2,221	2,319		
June	3,575	3,481		
July	5,177	5,509		
August	6,971	7,557		
September	8,459	9,052		
October	10,180	11,070		
November	12,188	12,786		
December	13,760	14,223		
January	14,952	15,680		
February	17,079	17,485		
March	18,929	19,602		
April	19,689	20,192		
May	19,688	20,178		
June	19,676	20,169		

QUALITY Quantity **Base Number** Contract ΑT Region **England** 10.0% % of FP17s for the same patient ID Re-attending within 3 months - Children 5.8% 12.3% 11.8% 128 2,211 % of FP17s for the same patient ID Re-attending within 3 months - Adults 934 7,484 12.5% 14.3% 15.9% 15.7% % of FP17s for the same patient ID Re-attending between 3 $\&\,9$ months - Children 1,179 2,211 53.3% 57.4% 60.2% 58.9% 53.0% % of FP17s for the same patient ID Re-attending between 3 & 9 months - Adults 52.0% 52.4% 50.8% 3.892 7,484 % of FP17s for Band 1 Urgent Courses 371 9,605 3.9% 8.2% 9.1% 9.1% % of FP17s Relating to Free Repair or Replacements 1.7% 0.8% 167 9,605 1.1% 1.0% % of FP17s Relating to Continuations 181 9.605 1.9% 1.2% 1.0% 0.9% % of Patients satisfied with the dentistry they have received N/A 94.3% 93.2% 92.5% 2 3 % of Patients satisfied with the time they had to wait for an appointment 2 N/A 90.9% 88.1% 87.0%

^{*} This is based on patients treated on this contract for their most recent course of treatment.

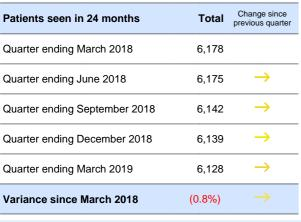


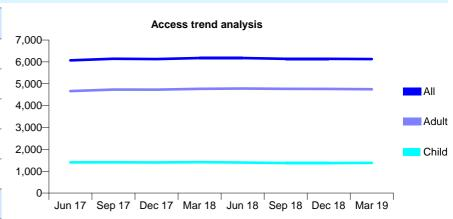
Q49 - Vital Signs At a Glance Contract Report for 336610/0003 - Year end March 2019

Name or company name	MISS EL ALPIN
Contract type name	GDS Contract
Purpose of contract	General
Contract start date	08/02/2007
Contract end date	

18/19 Contracted general activity (UDA)	19,468
Carry forward general activity (UDA)	0
18/19 Contracted orthodontic activity (UOA)	0
Carry forward orthodontic activity (UOA)	0
Baseline contract value	£428,572.12

ACCESS*

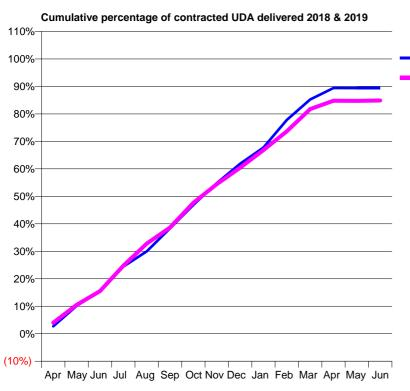




2018

2019

ACTIVITY



	Adjusted Scheduled Activity (UDA)				
Month	2018	2019			
April	525	781			
May	1,969	2,042			
June	3,045	3,019			
July	4,743	4,817			
August	5,816	6,382			
September	7,449	7,530			
October	9,102	9,274			
November	10,640	10,596			
December	12,011	11,757			
January	13,158	13,008			
February	15,106	14,340			
March	16,550	15,910			
April	17,362	16,508			
May	17,357	16,497			
June	17,356	16,523			

QUALITY

QO/LETT						
	Quantity	Base Number	Contract	AT	Region	England
% of FP17s for the same patient ID Re-attending within 3 months - Children	79	1,851	4.3%	10.0%	12.3%	11.8%
% of FP17s for the same patient ID Re-attending within 3 months - Adults	686	6,070	11.3%	14.3%	15.9%	15.7%
% of FP17s for the same patient ID Re-attending between 3 & 9 months - Children	1,067	1,851	57.6%	57.4%	60.2%	58.9%
% of FP17s for the same patient ID Re-attending between 3 & 9 months - Adults	3,273	6,070	53.9%	52.4%	53.0%	50.8%
% of FP17s for Band 1 Urgent Courses	305	7,766	3.9%	8.2%	9.1%	9.1%
% of FP17s Relating to Free Repair or Replacements	173	7,766	2.2%	1.1%	1.0%	0.8%
% of FP17s Relating to Continuations	158	7,766	2.0%	1.2%	1.0%	0.9%
% of Patients satisfied with the dentistry they have received	2	2	N/A	94.3%	93.2%	92.5%
% of Patients satisfied with the time they had to wait for an appointment	1	2	N/A	90.9%	88.1%	87.0%

^{*} This is based on patients treated on this contract for their most recent course of treatment.



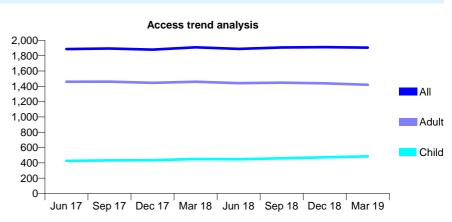
Q49 - Vital Signs At a Glance Contract Report for 336610/0004 - Year end March 2019

Name or company name	MISS EL ALPIN
Contract type name	GDS Contract
Purpose of contract	General
Contract start date	01/05/2010
Contract end date	

18/19 Contracted general activity (UDA)	6,000
Carry forward general activity (UDA)	0
18/19 Contracted orthodontic activity (UOA)	0
Carry forward orthodontic activity (UOA)	0
Baseline contract value	£132,352.81

ACCESS*

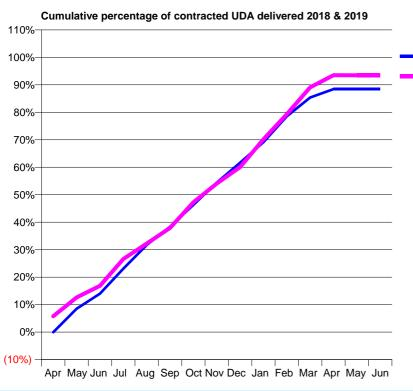
Patients seen in 24 months	Total	Change since previous quarter
Quarter ending March 2018	1,910	
Quarter ending June 2018	1,889	1
Quarter ending September 2018	1,908	\rightarrow
Quarter ending December 2018	1,912	\rightarrow
Quarter ending March 2019	1,906	\rightarrow
Variance since March 2018	(0.2%)	\rightarrow



2018

2019

ACTIVITY



Adjusted Scheduled Activ	ity (UDA)
2018	2019
-4	347
512	757
840	1,012
1,385	1,596
1,903	1,933
2,299	2,274
2,778	2,835
3,265	3,243
3,697	3,602
4,147	4,210
4,711	4,759
5,122	5,344
5,307	5,609
5,307	5,608
5,307	5,608
	2018 -4 512 840 1,385 1,903 2,299 2,778 3,265 3,697 4,147 4,711 5,122 5,307 5,307

QO/LLITT						
	Quantity	Base Number	Contract	AT	Region	England
% of FP17s for the same patient ID Re-attending within 3 months - Children	47	672	7.0%	10.0%	12.3%	11.8%
% of FP17s for the same patient ID Re-attending within 3 months - Adults	279	1,884	14.8%	14.3%	15.9%	15.7%
% of FP17s for the same patient ID Re-attending between 3 & 9 months - Children	387	672	57.6%	57.4%	60.2%	58.9%
% of FP17s for the same patient ID Re-attending between 3 & 9 months - Adults	895	1,884	47.5%	52.4%	53.0%	50.8%
% of FP17s for Band 1 Urgent Courses	185	2,570	7.2%	8.2%	9.1%	9.1%
% of FP17s Relating to Free Repair or Replacements	56	2,570	2.2%	1.1%	1.0%	0.8%
% of FP17s Relating to Continuations	44	2,570	1.7%	1.2%	1.0%	0.9%
% of Patients satisfied with the dentistry they have received	3	3	N/A	94.3%	93.2%	92.5%
% of Patients satisfied with the time they had to wait for an appointment	3	3	N/A	90.9%	88.1%	87.0%

^{*} This is based on patients treated on this contract for their most recent course of treatment.

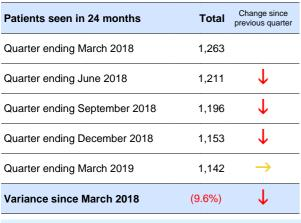


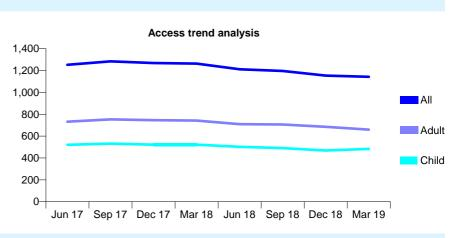
Q49 - Vital Signs At a Glance Contract Report for 338206/0001 - Year end March 2019

Name or company name	MRS J CANTY
Contract type name	GDS Contract
Purpose of contract	General and Orthodontic
Contract start date	01/04/2006
Contract end date	

18/19 Contracted general activity (UDA)	5,000
Carry forward general activity (UDA)	0
18/19 Contracted orthodontic activity (UOA)	0
Carry forward orthodontic activity (UOA)	0
Baseline contract value	£124,550.68

ACCESS*

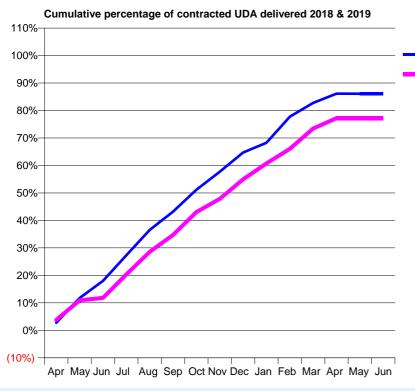




2018

2019

ACTIVITY



Adjusted Scheduled Activity (UDA		
Month	2018	2019
April	146	191
May	623	545
June	954	590
July	1,448	1,018
August	1,936	1,428
September	2,289	1,735
October	2,711	2,151
November	3,058	2,392
December	3,428	2,746
January	3,618	3,037
February	4,121	3,302
March	4,386	3,671
April	4,565	3,860
May	4,562	3,860
June	4,562	3,860

	Quantity	Base Number	Contract	AT	Region	England
% of FP17s for the same patient ID Re-attending within 3 months - Children	22	525	4.2%	10.0%	12.3%	11.8%
% of FP17s for the same patient ID Re-attending within 3 months - Adults	160	816	19.6%	14.3%	15.9%	15.7%
% of FP17s for the same patient ID Re-attending between 3 & 9 months - Children	244	525	46.5%	57.4%	60.2%	58.9%
% of FP17s for the same patient ID Re-attending between 3 & 9 months - Adults	316	816	38.7%	52.4%	53.0%	50.8%
% of FP17s for Band 1 Urgent Courses	76	1,334	5.7%	8.2%	9.1%	9.1%
% of FP17s Relating to Free Repair or Replacements	0	1,334	0.0%	1.1%	1.0%	0.8%
% of FP17s Relating to Continuations	1	1,334	0.1%	1.2%	1.0%	0.9%
% of Patients satisfied with the dentistry they have received	0	0	N/A	94.3%	93.2%	92.5%
% of Patients satisfied with the time they had to wait for an appointment	0	0	N/A	90.9%	88.1%	87.0%

^{*} This is based on patients treated on this contract for their most recent course of treatment.



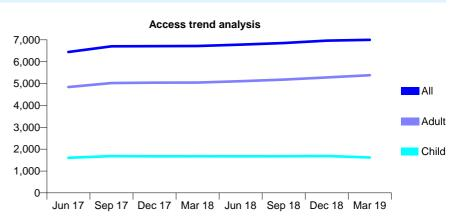
Q49 - Vital Signs At a Glance Contract Report for 340103/0001 - Year end March 2019

Name or company name	MRS JA COATES
Contract type name	GDS Contract
Purpose of contract	General
Contract start date	07/06/2007
Contract end date	

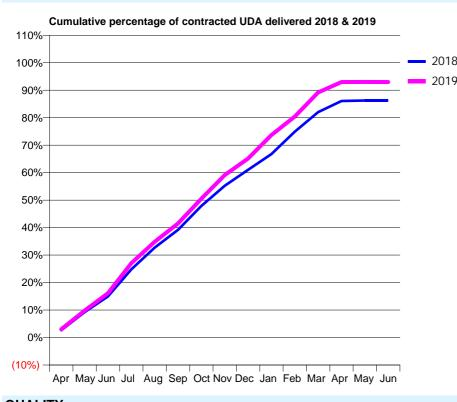
18/19 Contracted general activity (UDA)	20,527
Carry forward general activity (UDA)	0
18/19 Contracted orthodontic activity (UOA)	0
Carry forward orthodontic activity (UOA)	0
Baseline contract value	£590,188.97

ACCESS*





ACTIVITY



	Adjusted Scheduled Activ	vity (UDA)
Month	2018	2019
April	563	619
May	1,972	2,008
June	3,192	3,310
July	5,286	5,551
August	6,978	7,156
September	8,357	8,521
October	10,213	10,369
November	11,777	12,135
December	13,013	13,374
January	14,239	15,125
February	15,979	16,506
March	17,488	18,306
April	18,357	19,084
May	18,391	19,090
June	18,391	19,086

QUALITY Quantity **Base Number** Contract ΑT Region **England** 10.0% % of FP17s for the same patient ID Re-attending within 3 months - Children 7.0% 12.3% 11.8% 141 2,018 % of FP17s for the same patient ID Re-attending within 3 months - Adults 1,068 6,871 15.5% 14.3% 15.9% 15.7% % of FP17s for the same patient ID Re-attending between 3 $\&\,9$ months - Children 58.9% 979 2,018 48.5% 57.4% 60.2% 3,081 53.0% % of FP17s for the same patient ID Re-attending between 3 & 9 months - Adults 44.8% 52.4% 50.8% 6,871 % of FP17s for Band 1 Urgent Courses 1,135 8,893 12.8% 8.2% 9.1% 9.1% % of FP17s Relating to Free Repair or Replacements 219 8,893 0.8% 2.5% 1.1% 1.0% % of FP17s Relating to Continuations 99 8.893 1.1% 1.2% 1.0% 0.9% % of Patients satisfied with the dentistry they have received 7 N/A 94.3% 93.2% 92.5% 7 % of Patients satisfied with the time they had to wait for an appointment 7 N/A 90.9% 88.1% 87.0%

^{*} This is based on patients treated on this contract for their most recent course of treatment.



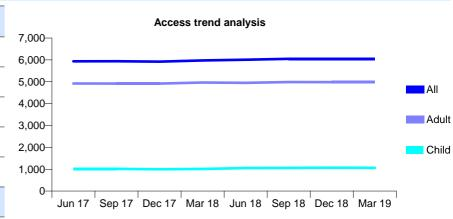
Q49 - Vital Signs At a Glance Contract Report for 341894/0001 - Year end March 2019

Name or company name	MR YA NOJIB
Contract type name	GDS Contract
Purpose of contract	General
Contract start date	14/04/2007
Contract end date	

18/19 Contracted general activity (UDA)	18,117
Carry forward general activity (UDA)	-128
18/19 Contracted orthodontic activity (UOA)	0
Carry forward orthodontic activity (UOA)	0
Baseline contract value	£499,624.64

ACCESS*

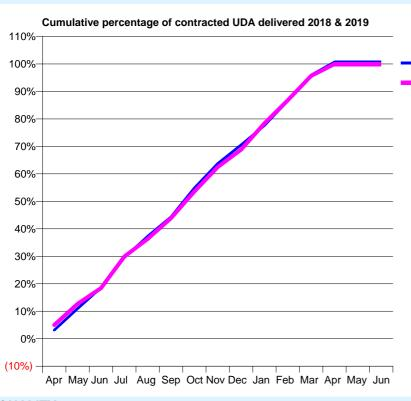




2018

2019

ACTIVITY



Adjusted Scheduled Activ	ity (UDA)
2018	2019
571	903
1,990	2,305
3,353	3,335
5,348	5,418
6,755	6,584
8,035	7,950
9,939	9,705
11,553	11,318
12,774	12,467
14,060	14,202
15,685	15,724
17,380	17,330
18,243	18,112
18,244	18,112
18,245	18,112
	2018 571 1,990 3,353 5,348 6,755 8,035 9,939 11,553 12,774 14,060 15,685 17,380 18,243 18,244

QUALITY

	Quantity	Base Number	Contract	AT	Region	England
% of FP17s for the same patient ID Re-attending within 3 months - Children	117	1,819	6.4%	10.0%	12.3%	11.8%
% of FP17s for the same patient ID Re-attending within 3 months - Adults	1,155	8,297	13.9%	14.3%	15.9%	15.7%
% of FP17s for the same patient ID Re-attending between 3 & 9 months - Children	1,189	1,819	65.4%	57.4%	60.2%	58.9%
% of FP17s for the same patient ID Re-attending between 3 & 9 months - Adults	5,601	8,297	67.5%	52.4%	53.0%	50.8%
% of FP17s for Band 1 Urgent Courses	325	9,542	3.4%	8.2%	9.1%	9.1%
% of FP17s Relating to Free Repair or Replacements	159	9,542	1.7%	1.1%	1.0%	0.8%
% of FP17s Relating to Continuations	223	9,542	2.3%	1.2%	1.0%	0.9%
% of Patients satisfied with the dentistry they have received	2	2	N/A	94.3%	93.2%	92.5%
% of Patients satisfied with the time they had to wait for an appointment	2	2	N/A	90.9%	88.1%	87.0%

^{*} This is based on patients treated on this contract for their most recent course of treatment.



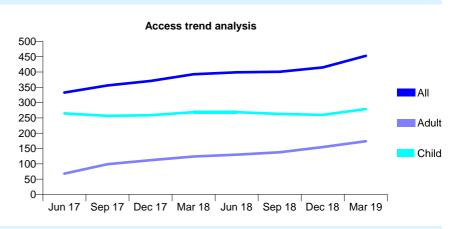
Q49 - Vital Signs At a Glance Contract Report for 341894/0004 - Year end March 2019

Name or company name	MR YA NOJIB
Contract type name	GDS Contract
Purpose of contract	General
Contract start date	01/04/2011
Contract end date	

18/19 Contracted general activity (UDA)	2,031
Carry forward general activity (UDA)	0
18/19 Contracted orthodontic activity (UOA)	0
Carry forward orthodontic activity (UOA)	0
Baseline contract value	£44,792.18

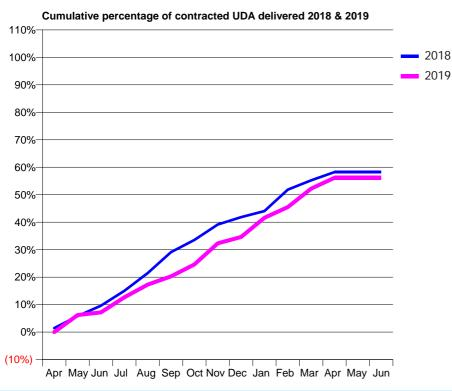
ACCESS*

Patients seen in 24 months	Total	Change since previous quarter
Quarter ending March 2018	393	
Quarter ending June 2018	399	\rightarrow
Quarter ending September 2018	401	\rightarrow
Quarter ending December 2018	415	1
Quarter ending March 2019	453	1
Variance since March 2018	15.3%	1



2018

ACTIVITY



	Adjusted Scheduled Activi	ty (UDA)
Month	2018	2019
April	30	0
May	118	126
June	196	145
July	305	257
August	437	351
September	591	412
October	681	500
November	795	656
December	850	703
January	895	845
February	1,053	924
March	1,121	1,060
April	1,183	1,141
May	1,183	1,141
June	1,183	1,141

QUALITY

46.1						
	Quantity	Base Number	Contract	AT	Region	England
% of FP17s for the same patient ID Re-attending within 3 months - Children	40	502	8.0%	10.0%	12.3%	11.8%
% of FP17s for the same patient ID Re-attending within 3 months - Adults	21	194	10.8%	14.3%	15.9%	15.7%
% of FP17s for the same patient ID Re-attending between 3 & 9 months - Children	339	502	67.5%	57.4%	60.2%	58.9%
% of FP17s for the same patient ID Re-attending between 3 & 9 months - Adults	95	194	49.0%	52.4%	53.0%	50.8%
% of FP17s for Band 1 Urgent Courses	34	691	4.9%	8.2%	9.1%	9.1%
% of FP17s Relating to Free Repair or Replacements	0	691	0.0%	1.1%	1.0%	0.8%
% of FP17s Relating to Continuations	5	691	0.7%	1.2%	1.0%	0.9%
% of Patients satisfied with the dentistry they have received	0	0	N/A	94.3%	93.2%	92.5%
% of Patients satisfied with the time they had to wait for an appointment	0	0	N/A	90.9%	88.1%	87.0%

^{*} This is based on patients treated on this contract for their most recent course of treatment.

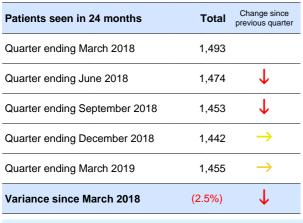


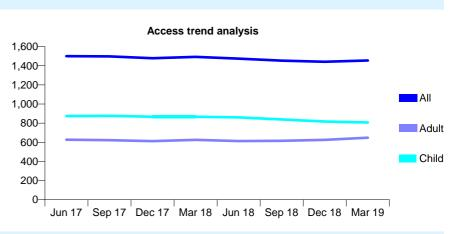
Q49 - Vital Signs At a Glance Contract Report for 344702/0001 - Year end March 2019

Name or company name	MRS EM GRIFFIN
Contract type name	GDS Contract
Purpose of contract	General
Contract start date	01/01/2012
Contract end date	

18/19 Contracted general activity (UDA)	4,000
Carry forward general activity (UDA)	98
18/19 Contracted orthodontic activity (UOA)	0
Carry forward orthodontic activity (UOA)	0
Baseline contract value	£100,546.73

ACCESS*

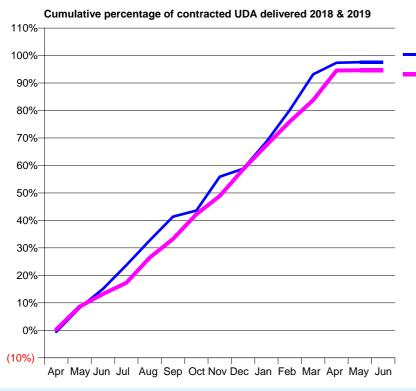




2018

2019

ACTIVITY



	Adjusted Scheduled Activ	vity (UDA)
Month	2018	2019
April	-23	14
May	326	345
June	603	529
July	948	691
August	1,309	1,059
September	1,654	1,331
October	1,744	1,690
November	2,236	1,955
December	2,352	2,342
January	2,745	2,695
February	3,207	3,038
March	3,726	3,350
April	3,894	3,783
May	3,902	3,786
June	3,902	3,786

	Quantity	Base Number	Contract	AT	Region	England
% of FP17s for the same patient ID Re-attending within 3 months - Children	129	1,483	8.7%	10.0%	12.3%	11.8%
% of FP17s for the same patient ID Re-attending within 3 months - Adults	118	905	13.0%	14.3%	15.9%	15.7%
% of FP17s for the same patient ID Re-attending between 3 & 9 months - Children	1,130	1,483	76.2%	57.4%	60.2%	58.9%
% of FP17s for the same patient ID Re-attending between 3 & 9 months - Adults	608	905	67.2%	52.4%	53.0%	50.8%
% of FP17s for Band 1 Urgent Courses	121	2,506	4.8%	8.2%	9.1%	9.1%
% of FP17s Relating to Free Repair or Replacements	6	2,506	0.2%	1.1%	1.0%	0.8%
% of FP17s Relating to Continuations	9	2,506	0.4%	1.2%	1.0%	0.9%
% of Patients satisfied with the dentistry they have received	1	1	N/A	94.3%	93.2%	92.5%
% of Patients satisfied with the time they had to wait for an appointment	1	1	N/A	90.9%	88.1%	87.0%

^{*} This is based on patients treated on this contract for their most recent course of treatment.

Figures in italics indicate the base number of FP17s or Patient Questionnaire responses are less than 100. N/A is shown where the base number of responses is less than 10 during the period. % is calculated as Quantity/Base number*100



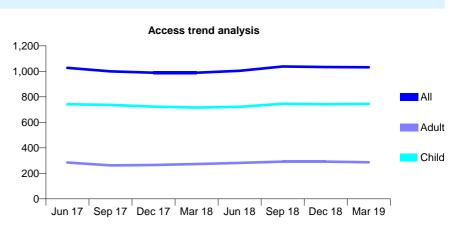
Q49 - Vital Signs At a Glance Contract Report for 357499/0001 - Year end March 2019

Name or company name	MR TD DAVIES
Contract type name	GDS Contract
Purpose of contract	General
Contract start date	01/08/2012
Contract and date	

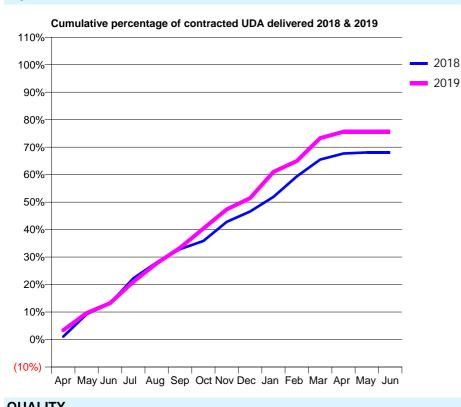
18/19 Contracted general activity (UDA)	3,093
Carry forward general activity (UDA)	0
18/19 Contracted orthodontic activity (UOA)	0
Carry forward orthodontic activity (UOA)	0
Baseline contract value	£69,999.13

ACCESS*





ACTIVITY



Adjusted Scheduled Activity (UDA)				
2018	2019			
33	105			
286	299			
406	409			
689	649			
868	859			
1,017	1,031			
1,109	1,248			
1,325	1,465			
1,441	1,592			
1,606	1,886			
1,836	2,009			
2,025	2,267			
2,094	2,339			
2,106	2,339			
2,106	2,339			
	2018 33 286 406 689 868 1,017 1,109 1,325 1,441 1,606 1,836 2,025 2,094 2,106			

QUALITY						
	Quantity	Base Number	Contract	AT	Region	England
% of FP17s for the same patient ID Re-attending within 3 months - Children	70	1,104	6.3%	10.0%	12.3%	11.8%
% of FP17s for the same patient ID Re-attending within 3 months - Adults	67	334	20.1%	14.3%	15.9%	15.7%
% of FP17s for the same patient ID Re-attending between 3 & 9 months - Children	645	1,104	58.4%	57.4%	60.2%	58.9%
% of FP17s for the same patient ID Re-attending between 3 & 9 months - Adults	149	334	44.6%	52.4%	53.0%	50.8%
% of FP17s for Band 1 Urgent Courses	35	1,434	2.4%	8.2%	9.1%	9.1%
% of FP17s Relating to Free Repair or Replacements	0	1,434	0.0%	1.1%	1.0%	0.8%
% of FP17s Relating to Continuations	18	1,434	1.3%	1.2%	1.0%	0.9%
% of Patients satisfied with the dentistry they have received	0	0	N/A	94.3%	93.2%	92.5%
% of Patients satisfied with the time they had to wait for an appointment	0	0	N/A	90.9%	88.1%	87.0%

^{*} This is based on patients treated on this contract for their most recent course of treatment.

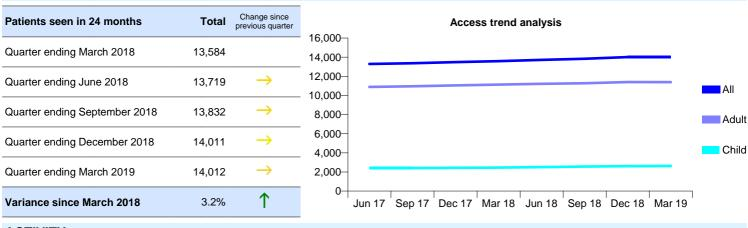


Q49 - Vital Signs At a Glance Contract Report for 358398/0001 - Year end March 2019

Name or company name	MR DJ RYNN
Contract type name	GDS Contract
Purpose of contract	General
Contract start date	01/04/2011
Contract end date	

18/19 Contracted general activity (UDA)	37,204
Carry forward general activity (UDA)	-544
18/19 Contracted orthodontic activity (UOA)	0
Carry forward orthodontic activity (UOA)	0
Baseline contract value	£890,928.54

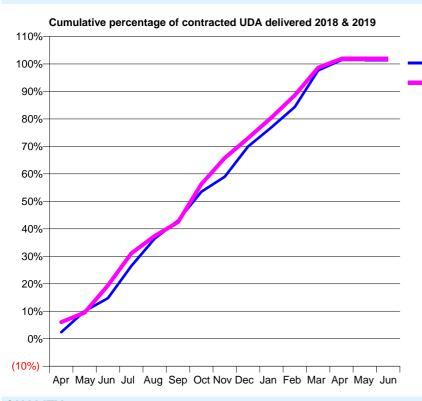
ACCESS*



2018

2019

ACTIVITY



	Adjusted Scheduled Acti	ivity (UDA)
Month	2018	2019
April	878	2,255
May	3,732	3,547
June	5,484	7,230
July	9,843	11,559
August	13,569	13,913
September	15,994	15,790
October	19,892	20,945
November	21,937	24,467
December	26,028	27,154
January	28,627	29,947
February	31,391	32,969
March	36,329	36,697
April	37,742	37,902
May	37,749	37,908
June	37,748	37,903

QUALITY

	Quantity	Base Number	Contract	AT	Region	England
% of FP17s for the same patient ID Re-attending within 3 months - Children	283	4,554	6.2%	10.0%	12.3%	11.8%
% of FP17s for the same patient ID Re-attending within 3 months - Adults	2,165	19,264	11.2%	14.3%	15.9%	15.7%
% of FP17s for the same patient ID Re-attending between 3 & 9 months - Children	3,348	4,554	73.5%	57.4%	60.2%	58.9%
% of FP17s for the same patient ID Re-attending between 3 & 9 months - Adults	13,949	19,264	72.4%	52.4%	53.0%	50.8%
% of FP17s for Band 1 Urgent Courses	1,342	22,610	5.9%	8.2%	9.1%	9.1%
% of FP17s Relating to Free Repair or Replacements	200	22,610	0.9%	1.1%	1.0%	0.8%
% of FP17s Relating to Continuations	222	22,610	1.0%	1.2%	1.0%	0.9%
% of Patients satisfied with the dentistry they have received	9	9	N/A	94.3%	93.2%	92.5%
% of Patients satisfied with the time they had to wait for an appointment	9	9	N/A	90.9%	88.1%	87.0%

^{*} This is based on patients treated on this contract for their most recent course of treatment.

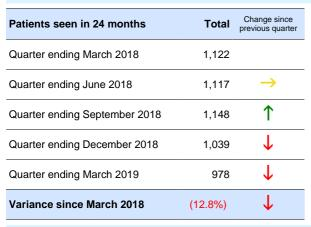


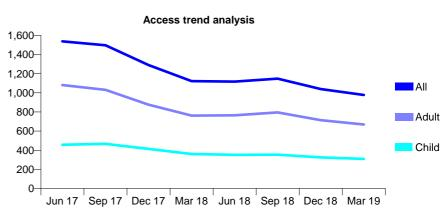
Q49 - Vital Signs At a Glance Contract Report for 367672/0001 - Year end March 2019

Name or company name	MR GA HARRISON
Contract type name	GDS Contract
Purpose of contract	General
Contract start date	01/08/2006
Contract end date	

18/19 Contracted general activity (UDA)	2,190
Carry forward general activity (UDA)	5
18/19 Contracted orthodontic activity (UOA)	0
Carry forward orthodontic activity (UOA)	0
Baseline contract value	£53,251.24

ACCESS*

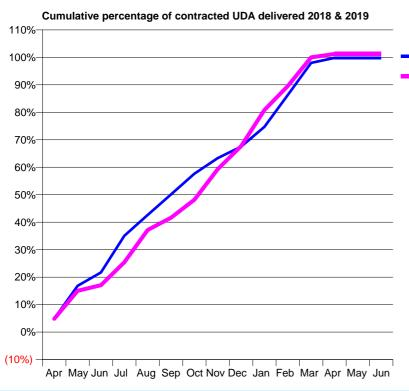




2018

2019

ACTIVITY



	Adjusted Scheduled Activity	ty (UDA)
Month	2018	2019
April	108	106
May	369	329
June	476	374
July	768	557
August	934	814
September	1,097	912
October	1,263	1,055
November	1,387	1,298
December	1,478	1,482
January	1,636	1,770
February	1,890	1,961
March	2,146	2,190
April	2,185	2,216
May	2,185	2,216
June	2,185	2,216

46.1						
	Quantity	Base Number	Contract	AT	Region	England
% of FP17s for the same patient ID Re-attending within 3 months - Children	42	551	7.6%	10.0%	12.3%	11.8%
% of FP17s for the same patient ID Re-attending within 3 months - Adults	167	1,161	14.4%	14.3%	15.9%	15.7%
% of FP17s for the same patient ID Re-attending between 3 & 9 months - Children	350	551	63.5%	57.4%	60.2%	58.9%
% of FP17s for the same patient ID Re-attending between 3 & 9 months - Adults	501	1,161	43.2%	52.4%	53.0%	50.8%
% of FP17s for Band 1 Urgent Courses	183	1,327	13.8%	8.2%	9.1%	9.1%
% of FP17s Relating to Free Repair or Replacements	20	1,327	1.5%	1.1%	1.0%	0.8%
% of FP17s Relating to Continuations	14	1,327	1.1%	1.2%	1.0%	0.9%
% of Patients satisfied with the dentistry they have received	0	0	N/A	94.3%	93.2%	92.5%
% of Patients satisfied with the time they had to wait for an appointment	0	0	N/A	90.9%	88.1%	87.0%

^{*} This is based on patients treated on this contract for their most recent course of treatment.



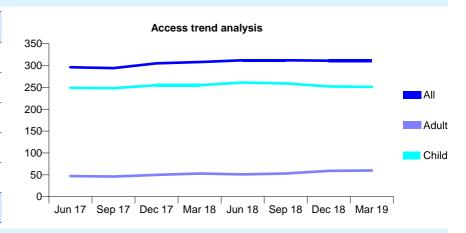
Q49 - Vital Signs At a Glance Contract Report for 565989/0001 - Year end March 2019

Name or company name	Wetheral Dental Practice
Contract type name	GDS Contract
Purpose of contract	General
Contract start date	01/04/2006
Contract end date	

18/19 Contracted general activity (UDA)	608
Carry forward general activity (UDA)	-10
18/19 Contracted orthodontic activity (UOA)	0
Carry forward orthodontic activity (UOA)	0
Baseline contract value	£15,314.23

ACCESS*

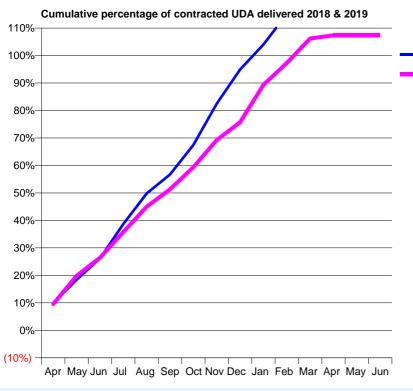
Patients seen in 24 months	Total	Change since previous quarter
Quarter ending March 2018	308	
Quarter ending June 2018	312	\rightarrow
Quarter ending September 2018	312	\rightarrow
Quarter ending December 2018	311	\rightarrow
Quarter ending March 2019	311	\rightarrow
Variance since March 2018	1.0%	\rightarrow



2018

2019

ACTIVITY



Adjusted Scheduled Activity (UDA)			
Month	2018	2019	
April	50	58	
May	93	121	
June	132	160	
July	196	217	
August	252	273	
September	287	312	
October	341	361	
November	417	421	
December	480	460	
January	526	543	
February	582	591	
March	612	646	
April	632	653	
May	632	653	
June	632	653	

	Quantity	Base Number	Contract	AT	Region	England
% of FP17s for the same patient ID Re-attending within 3 months - Children	17	470	3.6%	10.0%	12.3%	11.8%
% of FP17s for the same patient ID Re-attending within 3 months - Adults	2	43	4.7%	14.3%	15.9%	15.7%
% of FP17s for the same patient ID Re-attending between 3 & 9 months - Children	391	470	83.2%	57.4%	60.2%	58.9%
% of FP17s for the same patient ID Re-attending between 3 & 9 months - Adults	36	43	83.7%	52.4%	53.0%	50.8%
% of FP17s for Band 1 Urgent Courses	13	506	2.6%	8.2%	9.1%	9.1%
% of FP17s Relating to Free Repair or Replacements	0	506	0.0%	1.1%	1.0%	0.8%
% of FP17s Relating to Continuations	0	506	0.0%	1.2%	1.0%	0.9%
% of Patients satisfied with the dentistry they have received	0	0	N/A	94.3%	93.2%	92.5%
% of Patients satisfied with the time they had to wait for an appointment	0	0	N/A	90.9%	88.1%	87.0%

^{*} This is based on patients treated on this contract for their most recent course of treatment.

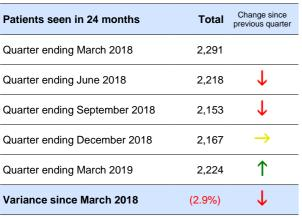


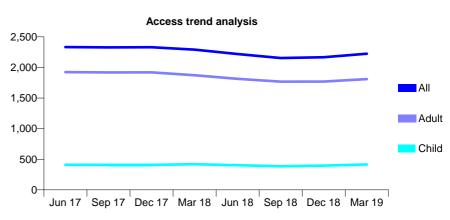
Q49 - Vital Signs At a Glance Contract Report for 567337/0001 - Year end March 2019

Name or company name	Harley House Dental Practice
Contract type name	GDS Contract
Purpose of contract	General and Orthodontic
Contract start date	01/04/2006
Contract end date	

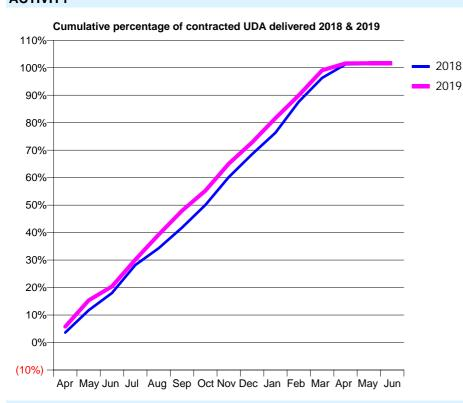
18/19 Contracted general activity (UDA)	7,344
Carry forward general activity (UDA)	-105
18/19 Contracted orthodontic activity (UOA)	0
Carry forward orthodontic activity (UOA)	0
Baseline contract value	£188,438.93

ACCESS*





ACTIVITY



	Adjusted Scheduled Activ	ity (UDA)
Month	2018	2019
April	267	426
May	861	1,125
June	1,323	1,498
July	2,073	2,215
August	2,521	2,884
September	3,070	3,521
October	3,676	4,059
November	4,419	4,778
December	5,032	5,348
January	5,605	5,995
February	6,436	6,607
March	7,071	7,276
April	7,436	7,461
May	7,449	7,464
June	7,449	7,464

	Quantity	Base Number	Contract	AT	Region	England
% of FP17s for the same patient ID Re-attending within 3 months - Children	42	780	5.4%	10.0%	12.3%	11.8%
% of FP17s for the same patient ID Re-attending within 3 months - Adults	367	3,182	11.5%	14.3%	15.9%	15.7%
% of FP17s for the same patient ID Re-attending between 3 & 9 months - Children	582	780	74.6%	57.4%	60.2%	58.9%
% of FP17s for the same patient ID Re-attending between 3 & 9 months - Adults	2,286	3,182	71.8%	52.4%	53.0%	50.8%
% of FP17s for Band 1 Urgent Courses	262	3,894	6.7%	8.2%	9.1%	9.1%
% of FP17s Relating to Free Repair or Replacements	28	3,894	0.7%	1.1%	1.0%	0.8%
% of FP17s Relating to Continuations	38	3,894	1.0%	1.2%	1.0%	0.9%
% of Patients satisfied with the dentistry they have received	1	1	N/A	94.3%	93.2%	92.5%
% of Patients satisfied with the time they had to wait for an appointment	1	1	N/A	90.9%	88.1%	87.0%

^{*} This is based on patients treated on this contract for their most recent course of treatment.



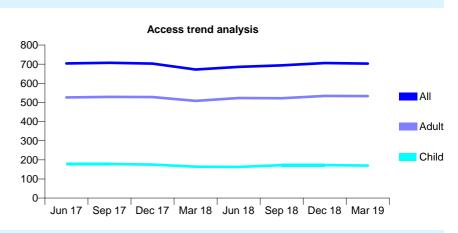
Q49 - Vital Signs At a Glance Contract Report for 570869/0001 - Year end March 2019

Name or company name	MR MI BHOLAH
Contract type name	GDS Contract
Purpose of contract	General and Orthodontic
Contract start date	01/04/2006
Contract end date	

18/19 Contracted general activity (UDA)	3,219
Carry forward general activity (UDA)	17
18/19 Contracted orthodontic activity (UOA)	0
Carry forward orthodontic activity (UOA)	0
Baseline contract value	£87,678.74

ACCESS*

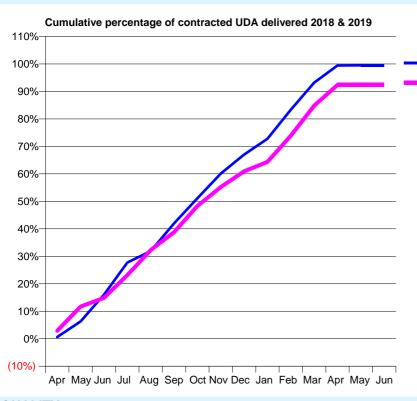
Patients seen in 24 months	Total	Change since previous quarter
Quarter ending March 2018	672	
Quarter ending June 2018	686	1
Quarter ending September 2018	694	\rightarrow
Quarter ending December 2018	706	\rightarrow
Quarter ending March 2019	703	\rightarrow
Variance since March 2018	4.6%	1



2018

2019

ACTIVITY



	Adjusted Scheduled Activi	ty (UDA)
Month	2018	2019
April	20	94
May	203	376
June	515	479
July	893	745
August	1,026	1,038
September	1,350	1,247
October	1,645	1,555
November	1,935	1,776
December	2,156	1,961
January	2,342	2,071
February	2,682	2,377
March	2,999	2,729
April	3,201	2,973
May	3,202	2,973
June	3,202	2,973

QUALITY

	Quantity	Base Number	Contract	AT	Region	England
% of FP17s for the same patient ID Re-attending within 3 months - Children	6	273	2.2%	10.0%	12.3%	11.8%
% of FP17s for the same patient ID Re-attending within 3 months - Adults	70	763	9.2%	14.3%	15.9%	15.7%
% of FP17s for the same patient ID Re-attending between 3 & 9 months - Children	201	273	73.6%	57.4%	60.2%	58.9%
% of FP17s for the same patient ID Re-attending between 3 & 9 months - Adults	453	763	59.4%	52.4%	53.0%	50.8%
% of FP17s for Band 1 Urgent Courses	40	1,047	3.8%	8.2%	9.1%	9.1%
% of FP17s Relating to Free Repair or Replacements	0	1,047	0.0%	1.1%	1.0%	0.8%
% of FP17s Relating to Continuations	13	1,047	1.2%	1.2%	1.0%	0.9%
% of Patients satisfied with the dentistry they have received	2	2	N/A	94.3%	93.2%	92.5%
% of Patients satisfied with the time they had to wait for an appointment	2	2	N/A	90.9%	88.1%	87.0%

^{*} This is based on patients treated on this contract for their most recent course of treatment.



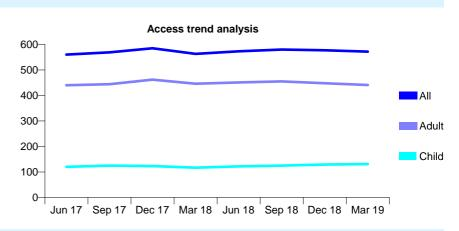
Q49 - Vital Signs At a Glance Contract Report for 570869/0002 - Year end March 2019

Name or company name	MR MI BHOLAH
Contract type name	GDS Contract
Purpose of contract	General and Orthodontic
Contract start date	01/04/2006
Contract end date	

18/19 Contracted general activity (UDA)	2,956
Carry forward general activity (UDA)	-22
18/19 Contracted orthodontic activity (UOA)	0
Carry forward orthodontic activity (UOA)	0
Baseline contract value	£94,369.72

ACCESS*

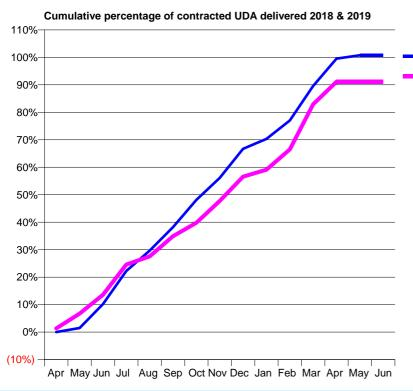
Patients seen in 24 months	Total	Change since previous quarter
Quarter ending March 2018	563	
Quarter ending June 2018	573	\rightarrow
Quarter ending September 2018	580	\rightarrow
Quarter ending December 2018	577	\rightarrow
Quarter ending March 2019	572	\rightarrow
Variance since March 2018	1.6%	\rightarrow



2018

2019

ACTIVITY



Adjusted Scheduled Activ	ity (UDA)
2018	2019
0	41
44	199
301	401
658	727
877	814
1,130	1,032
1,423	1,176
1,659	1,411
1,971	1,673
2,079	1,747
2,276	1,966
2,648	2,451
2,942	2,693
2,978	2,693
2,978	2,693
	2018 0 44 301 658 877 1,130 1,423 1,659 1,971 2,079 2,276 2,648 2,942 2,978

QUALITY

	Quantity	Base Number	Contract	AT	Region	England
% of FP17s for the same patient ID Re-attending within 3 months - Children	6	161	3.7%	10.0%	12.3%	11.8%
% of FP17s for the same patient ID Re-attending within 3 months - Adults	52	557	9.3%	14.3%	15.9%	15.7%
% of FP17s for the same patient ID Re-attending between 3 & 9 months - Children	84	161	52.2%	57.4%	60.2%	58.9%
% of FP17s for the same patient ID Re-attending between 3 & 9 months - Adults	298	557	53.5%	52.4%	53.0%	50.8%
% of FP17s for Band 1 Urgent Courses	25	712	3.5%	8.2%	9.1%	9.1%
% of FP17s Relating to Free Repair or Replacements	0	712	0.0%	1.1%	1.0%	0.8%
% of FP17s Relating to Continuations	0	712	0.0%	1.2%	1.0%	0.9%
% of Patients satisfied with the dentistry they have received	0	0	N/A	94.3%	93.2%	92.5%
% of Patients satisfied with the time they had to wait for an appointment	0	0	N/A	90.9%	88.1%	87.0%

^{*} This is based on patients treated on this contract for their most recent course of treatment.

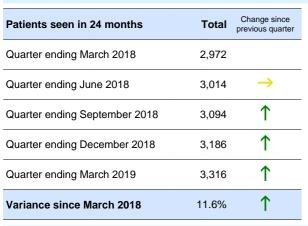


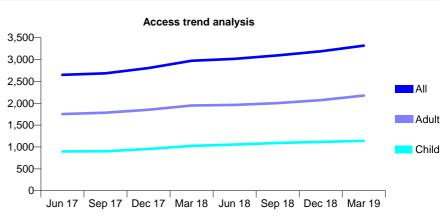
Q49 - Vital Signs At a Glance Contract Report for 572276/0002 - Year end March 2019

Name or company name	Curzon Street Dental Practice
Contract type name	GDS Contract
Purpose of contract	General
Contract start date	01/04/2006
Contract end date	

18/19 Contracted general activity (UDA)	11,191
Carry forward general activity (UDA)	-112
18/19 Contracted orthodontic activity (UOA)	0
Carry forward orthodontic activity (UOA)	0
Baseline contract value	£273,826.93

ACCESS*

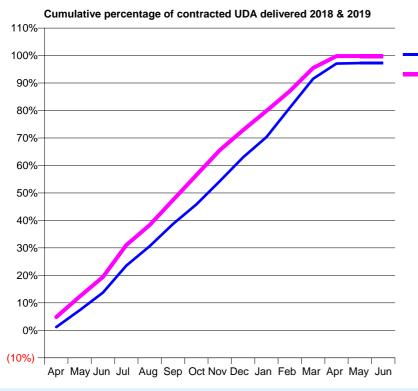




2018

2019

ACTIVITY



2018	2019
121	
121	538
742	1,372
1,398	2,172
2,399	3,472
3,119	4,285
3,943	5,308
4,671	6,321
5,531	7,335
6,416	8,153
7,166	8,936
8,256	9,742
9,330	10,686
9,894	11,167
9,911	11,171
9,911	11,172
	1,398 2,399 3,119 3,943 4,671 5,531 6,416 7,166 8,256 9,330 9,894 9,911

	Quantity	Base Number	Contract	AT	Region	England
% of FP17s for the same patient ID Re-attending within 3 months - Children	146	1,728	8.4%	10.0%	12.3%	11.8%
% of FP17s for the same patient ID Re-attending within 3 months - Adults	795	3,495	22.7%	14.3%	15.9%	15.7%
% of FP17s for the same patient ID Re-attending between 3 & 9 months - Children	1,031	1,728	59.7%	57.4%	60.2%	58.9%
% of FP17s for the same patient ID Re-attending between 3 & 9 months - Adults	1,893	3,495	54.2%	52.4%	53.0%	50.8%
% of FP17s for Band 1 Urgent Courses	398	5,260	7.6%	8.2%	9.1%	9.1%
% of FP17s Relating to Free Repair or Replacements	48	5,260	0.9%	1.1%	1.0%	0.8%
% of FP17s Relating to Continuations	211	5,260	4.0%	1.2%	1.0%	0.9%
% of Patients satisfied with the dentistry they have received	3	4	N/A	94.3%	93.2%	92.5%
% of Patients satisfied with the time they had to wait for an appointment	3	4	N/A	90.9%	88.1%	87.0%

^{*} This is based on patients treated on this contract for their most recent course of treatment.



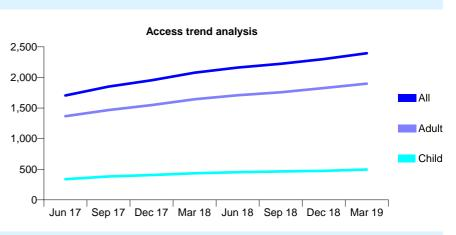
Q49 - Vital Signs At a Glance Contract Report for 573639/0004 - Year end March 2019

Name or company name	MR SB PABARY
Contract type name	GDS Contract
Purpose of contract	General
Contract start date	01/06/2007
Contract and date	

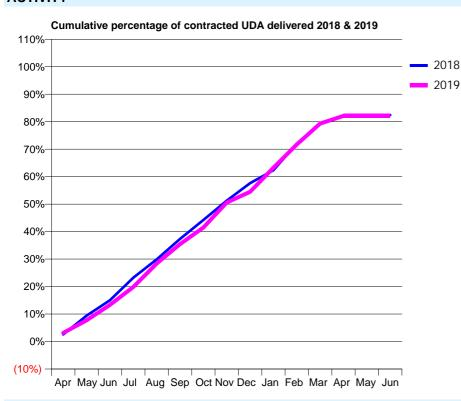
18/19 Contracted general activity (UDA)	7,426
Carry forward general activity (UDA)	0
18/19 Contracted orthodontic activity (UOA)	0
Carry forward orthodontic activity (UOA)	0
Baseline contract value	£207,556.76

ACCESS*





ACTIVITY



	Adjusted Scheduled Activi	ty (UDA)
Month	2018	2019
April	192	233
May	700	575
June	1,115	991
July	1,725	1,475
August	2,222	2,107
September	2,771	2,633
October	3,283	3,081
November	3,807	3,756
December	4,280	4,045
January	4,628	4,695
February	5,347	5,326
March	5,881	5,890
April	6,108	6,097
May	6,114	6,097
June	6,120	6,097

QUALITY						
	Quantity	Base Number	Contract	AT	Region	England
% of FP17s for the same patient ID Re-attending within 3 months - Children	19	717	2.6%	10.0%	12.3%	11.8%
% of FP17s for the same patient ID Re-attending within 3 months - Adults	258	2,768	9.3%	14.3%	15.9%	15.7%
% of FP17s for the same patient ID Re-attending between 3 & 9 months - Children	450	717	62.8%	57.4%	60.2%	58.9%
% of FP17s for the same patient ID Re-attending between 3 $&9$ months - Adults	1,657	2,768	59.9%	52.4%	53.0%	50.8%
% of FP17s for Band 1 Urgent Courses	265	3,171	8.4%	8.2%	9.1%	9.1%
% of FP17s Relating to Free Repair or Replacements	22	3,171	0.7%	1.1%	1.0%	0.8%
% of FP17s Relating to Continuations	9	3,171	0.3%	1.2%	1.0%	0.9%
% of Patients satisfied with the dentistry they have received	0	0	N/A	94.3%	93.2%	92.5%
% of Patients satisfied with the time they had to wait for an appointment	0	0	N/A	90.9%	88.1%	87.0%

^{*} This is based on patients treated on this contract for their most recent course of treatment.



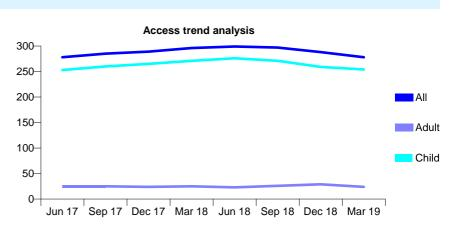
Q49 - Vital Signs At a Glance Contract Report for 573663/0001 - Year end March 2019

Name or company name	Broadway Dental Surgery	
Contract type name	GDS Contract	
Purpose of contract	General	
Contract start date	01/04/2006	
Contract end date		

18/19 Contracted general activity (UDA)	740
Carry forward general activity (UDA)	0
18/19 Contracted orthodontic activity (UOA)	0
Carry forward orthodontic activity (UOA)	0
Baseline contract value	£17,742.57

ACCESS*

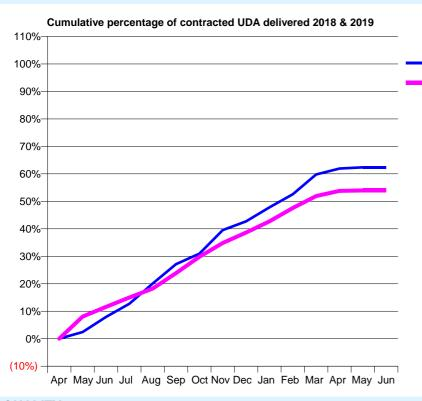




2018

2019

ACTIVITY



Adjusted Scheduled Activity (UDA				
Month	2018	2019		
April	0	0		
May	18	60		
June	59	86		
July	94	111		
August	149	135		
September	201	177		
October	229	221		
November	293	258		
December	316	286		
January	354	316		
February	389	352		
March	442	384		
April	458	398		
May	461	399		
June	461	399		

	Quantity	Base Number	Contract	AT	Region	England
% of FP17s for the same patient ID Re-attending within 3 months - Children	29	328	8.8%	10.0%	12.3%	11.8%
% of FP17s for the same patient ID Re-attending within 3 months - Adults	0	7	0.0%	14.3%	15.9%	15.7%
% of FP17s for the same patient ID Re-attending between 3 & 9 months - Children	161	328	49.1%	57.4%	60.2%	58.9%
% of FP17s for the same patient ID Re-attending between 3 & 9 months - Adults	4	7	57.1%	52.4%	53.0%	50.8%
% of FP17s for Band 1 Urgent Courses	11	333	3.3%	8.2%	9.1%	9.1%
% of FP17s Relating to Free Repair or Replacements	0	333	0.0%	1.1%	1.0%	0.8%
% of FP17s Relating to Continuations	3	333	0.9%	1.2%	1.0%	0.9%
% of Patients satisfied with the dentistry they have received	1	1	N/A	94.3%	93.2%	92.5%
% of Patients satisfied with the time they had to wait for an appointment	1	1	N/A	90.9%	88.1%	87.0%

^{*} This is based on patients treated on this contract for their most recent course of treatment.

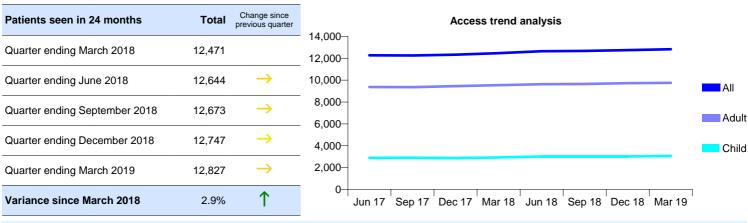


Q49 - Vital Signs At a Glance Contract Report for 574112/0001 - Year end March 2019

Name or company name	Mr D Hall
Contract type name	GDS Contract
Purpose of contract	General and Orthodontic
Contract start date	01/04/2006
Contract end date	

18/19 Contracted general activity (UDA)	40,129
Carry forward general activity (UDA)	1,528
18/19 Contracted orthodontic activity (UOA)	33
Carry forward orthodontic activity (UOA)	0
Baseline contract value	£1,047,109.88

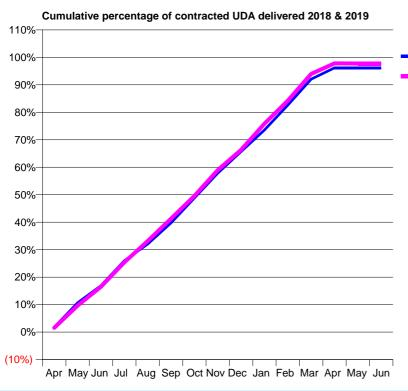
ACCESS*



2018

2019

ACTIVITY



Adjusted Scheduled Activity (
Month	2018	2019		
April	711	626		
May	4,278	3,883		
June	6,787	6,625		
July	10,420	10,180		
August	12,855	13,305		
September	15,947	16,573		
October	19,577	19,883		
November	23,222	23,656		
December	26,359	26,622		
January	29,509	30,433		
February	33,153	33,805		
March	36,935	37,700		
April	38,600	39,254		
May	38,601	39,227		
June	38,601	39,227		

QUALITY

QO/LLITT						
	Quantity	Base Number	Contract	AT	Region	England
% of FP17s for the same patient ID Re-attending within 3 months - Children	260	4,388	5.9%	10.0%	12.3%	11.8%
% of FP17s for the same patient ID Re-attending within 3 months - Adults	1,576	13,706	11.5%	14.3%	15.9%	15.7%
% of FP17s for the same patient ID Re-attending between 3 & 9 months - Children	2,495	4,388	56.9%	57.4%	60.2%	58.9%
% of FP17s for the same patient ID Re-attending between 3 & 9 months - Adults	7,820	13,706	57.1%	52.4%	53.0%	50.8%
% of FP17s for Band 1 Urgent Courses	1,202	17,966	6.7%	8.2%	9.1%	9.1%
% of FP17s Relating to Free Repair or Replacements	312	17,966	1.7%	1.1%	1.0%	0.8%
% of FP17s Relating to Continuations	228	17,966	1.3%	1.2%	1.0%	0.9%
% of Patients satisfied with the dentistry they have received	9	9	N/A	94.3%	93.2%	92.5%
% of Patients satisfied with the time they had to wait for an appointment	9	9	N/A	90.9%	88.1%	87.0%

^{*} This is based on patients treated on this contract for their most recent course of treatment.

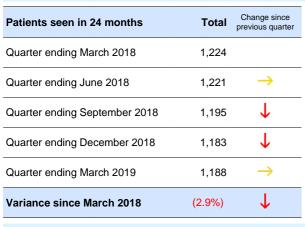


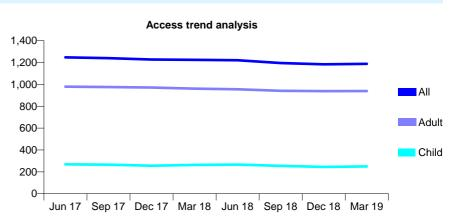
Q49 - Vital Signs At a Glance Contract Report for 575488/0001 - Year end March 2019

Name or company name	MISS S DOWNS
Contract type name	GDS Contract
Purpose of contract	General
Contract start date	01/04/2006
Contract end date	

18/19 Contracted general activity (UDA)	3,941
Carry forward general activity (UDA)	0
18/19 Contracted orthodontic activity (UOA)	0
Carry forward orthodontic activity (UOA)	0
Baseline contract value	£86,939.17

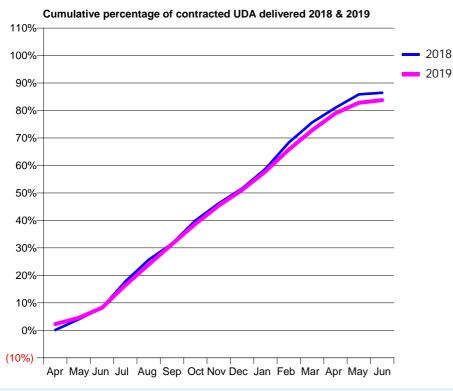
ACCESS*





2019

ACTIVITY



Adjusted Scheduled Activity (UDA				
Month	2018	2019		
April	4	89		
May	159	179		
June	322	324		
July	699	647		
August	1,011	943		
September	1,242	1,235		
October	1,574	1,526		
November	1,821	1,789		
December	2,033	2,013		
January	2,316	2,278		
February	2,692	2,592		
March	2,982	2,869		
April	3,193	3,113		
May	3,384	3,263		
June	3,407	3,300		

	Quantity	Base Number	Contract	AT	Region	England
% of FP17s for the same patient ID Re-attending within 3 months - Children	46	398	11.6%	10.0%	12.3%	11.8%
% of FP17s for the same patient ID Re-attending within 3 months - Adults	225	1,477	15.2%	14.3%	15.9%	15.7%
% of FP17s for the same patient ID Re-attending between 3 & 9 months - Children	258	398	64.8%	57.4%	60.2%	58.9%
% of FP17s for the same patient ID Re-attending between 3 & 9 months - Adults	898	1,477	60.8%	52.4%	53.0%	50.8%
% of FP17s for Band 1 Urgent Courses	20	1,869	1.1%	8.2%	9.1%	9.1%
% of FP17s Relating to Free Repair or Replacements	19	1,869	1.0%	1.1%	1.0%	0.8%
% of FP17s Relating to Continuations	36	1,869	1.9%	1.2%	1.0%	0.9%
% of Patients satisfied with the dentistry they have received	0	0	N/A	94.3%	93.2%	92.5%
% of Patients satisfied with the time they had to wait for an appointment	0	0	N/A	90.9%	88.1%	87.0%

^{*} This is based on patients treated on this contract for their most recent course of treatment.

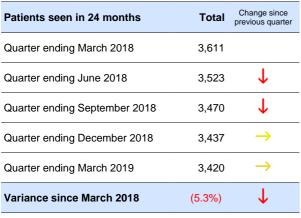


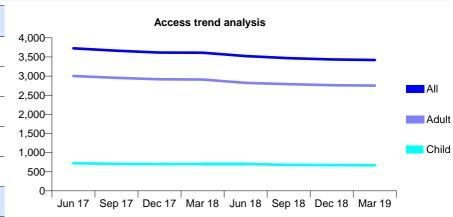
Q49 - Vital Signs At a Glance Contract Report for 578940/0001 - Year end March 2019

Name or company name	MR CJ BELFIELD
Contract type name	GDS Contract
Purpose of contract	General
Contract start date	01/04/2006
Contract and date	

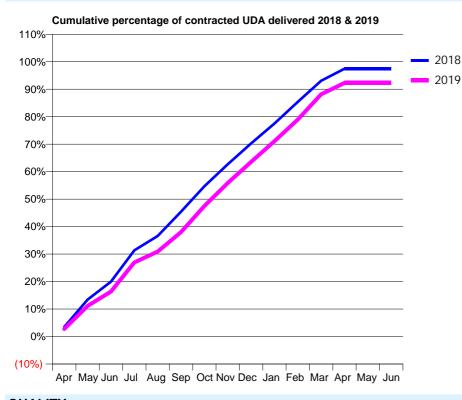
18/19 Contracted general activity (UDA)	9,000
Carry forward general activity (UDA)	228
18/19 Contracted orthodontic activity (UOA)	0
Carry forward orthodontic activity (UOA)	0
Baseline contract value	£237,971.10

ACCESS*





ACTIVITY



	Adjusted Scheduled Activ	ity (UDA)
Month	2018	2019
April	313	247
May	1,210	1,004
June	1,796	1,472
July	2,823	2,425
August	3,292	2,782
September	4,087	3,418
October	4,922	4,274
November	5,643	5,030
December	6,324	5,718
January	6,977	6,396
February	7,686	7,108
March	8,375	7,931
April	8,772	8,306
May	8,772	8,306
June	8,772	8,306

QUALITY						
	Quantity	Base Number	Contract	AT	Region	England
% of FP17s for the same patient ID Re-attending within 3 months - Children	59	1,073	5.5%	10.0%	12.3%	11.8%
% of FP17s for the same patient ID Re-attending within 3 months - Adults	389	4,260	9.1%	14.3%	15.9%	15.7%
% of FP17s for the same patient ID Re-attending between 3 & 9 months - Children	678	1,073	63.2%	57.4%	60.2%	58.9%
% of FP17s for the same patient ID Re-attending between 3 & 9 months - Adults	3,000	4,260	70.4%	52.4%	53.0%	50.8%
% of FP17s for Band 1 Urgent Courses	205	5,295	3.9%	8.2%	9.1%	9.1%
% of FP17s Relating to Free Repair or Replacements	45	5,295	0.8%	1.1%	1.0%	0.8%
% of FP17s Relating to Continuations	21	5,295	0.4%	1.2%	1.0%	0.9%
% of Patients satisfied with the dentistry they have received	2	2	N/A	94.3%	93.2%	92.5%
% of Patients satisfied with the time they had to wait for an appointment	1	2	N/A	90.9%	88.1%	87.0%

^{*} This is based on patients treated on this contract for their most recent course of treatment.



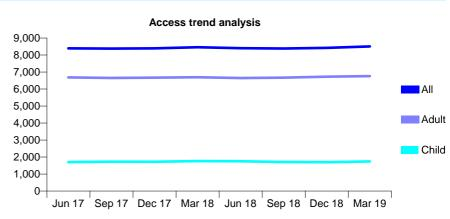
Q49 - Vital Signs At a Glance Contract Report for 601365/0001 - Year end March 2019

Name or company name	MRS JA OWEN
Contract type name	GDS Contract
Purpose of contract	General
Contract start date	01/05/2015
Contract end date	

18/19 Contracted general activity (UDA)	23,296
Carry forward general activity (UDA)	-458
18/19 Contracted orthodontic activity (UOA)	0
Carry forward orthodontic activity (UOA)	0
Baseline contract value	£680,044.87

ACCESS*

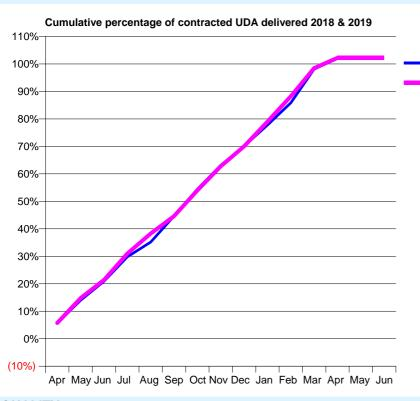




2018

2019

ACTIVITY



	Adjusted Scheduled Activ	vity (UDA)
Month	2018	2019
April	1,310	1,334
May	3,259	3,446
June	4,864	4,979
July	6,941	7,216
August	8,197	8,920
September	10,394	10,391
October	12,675	12,574
November	14,709	14,614
December	16,320	16,309
January	18,111	18,403
February	19,996	20,550
March	22,853	22,940
April	23,761	23,809
May	23,754	23,809
June	23,754	23,806

QUALITY

	Quantity	Base Number	Contract	AT	Region	England
% of FP17s for the same patient ID Re-attending within 3 months - Children	110	2,430	4.5%	10.0%	12.3%	11.8%
% of FP17s for the same patient ID Re-attending within 3 months - Adults	1,048	9,335	11.2%	14.3%	15.9%	15.7%
% of FP17s for the same patient ID Re-attending between 3 & 9 months - Children	1,403	2,430	57.7%	57.4%	60.2%	58.9%
% of FP17s for the same patient ID Re-attending between 3 & 9 months - Adults	5,445	9,335	58.3%	52.4%	53.0%	50.8%
% of FP17s for Band 1 Urgent Courses	196	11,229	1.7%	8.2%	9.1%	9.1%
% of FP17s Relating to Free Repair or Replacements	259	11,229	2.3%	1.1%	1.0%	0.8%
% of FP17s Relating to Continuations	93	11,229	0.8%	1.2%	1.0%	0.9%
% of Patients satisfied with the dentistry they have received	3	3	N/A	94.3%	93.2%	92.5%
% of Patients satisfied with the time they had to wait for an appointment	3	3	N/A	90.9%	88.1%	87.0%

^{*} This is based on patients treated on this contract for their most recent course of treatment.

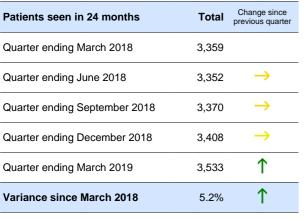


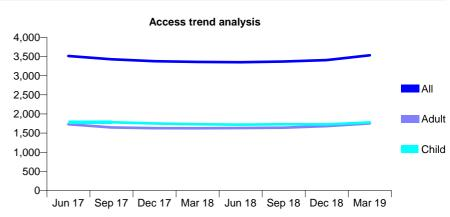
Q49 - Vital Signs At a Glance Contract Report for 622605/0001 - Year end March 2019

Name or company name	MR RA GRANT
Contract type name	GDS Contract
Purpose of contract	General
Contract start date	01/04/2006
Contract end date	

18/19 Contracted general activity (UDA)	11,293
Carry forward general activity (UDA)	0
18/19 Contracted orthodontic activity (UOA)	0
Carry forward orthodontic activity (UOA)	0
Baseline contract value	£299,267.15

ACCESS*

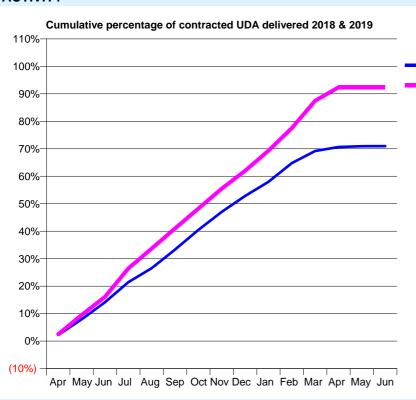




2018

2019

ACTIVITY



	Adjusted Scheduled Activ	ity (UDA)
Month	2018	2019
April	253	287
May	897	1,072
June	1,595	1,819
July	2,422	2,989
August	3,000	3,806
September	3,761	4,630
October	4,569	5,446
November	5,312	6,267
December	5,965	6,998
January	6,546	7,825
February	7,314	8,756
March	7,812	9,877
April	7,976	10,426
May	8,010	10,427
June	8,013	10,427

407.						
	Quantity	Base Number	Contract	AT	Region	England
% of FP17s for the same patient ID Re-attending within 3 months - Children	166	2,546	6.5%	10.0%	12.3%	11.8%
% of FP17s for the same patient ID Re-attending within 3 months - Adults	434	2,266	19.2%	14.3%	15.9%	15.7%
% of FP17s for the same patient ID Re-attending between 3 & 9 months - Children	1,337	2,546	52.5%	57.4%	60.2%	58.9%
% of FP17s for the same patient ID Re-attending between 3 & 9 months - Adults	1,001	2,266	44.2%	52.4%	53.0%	50.8%
% of FP17s for Band 1 Urgent Courses	352	4,872	7.2%	8.2%	9.1%	9.1%
% of FP17s Relating to Free Repair or Replacements	14	4,872	0.3%	1.1%	1.0%	0.8%
% of FP17s Relating to Continuations	0	4,872	0.0%	1.2%	1.0%	0.9%
% of Patients satisfied with the dentistry they have received	2	2	N/A	94.3%	93.2%	92.5%
% of Patients satisfied with the time they had to wait for an appointment	2	2	N/A	90.9%	88.1%	87.0%

^{*} This is based on patients treated on this contract for their most recent course of treatment.



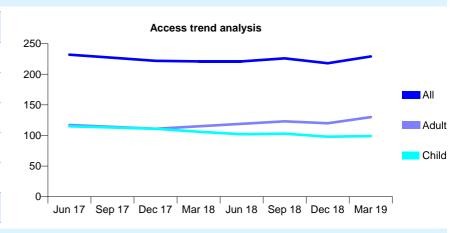
Q49 - Vital Signs At a Glance Contract Report for 622605/0002 - Year end March 2019

Name or company name	MR RA GRANT
Contract type name	GDS Contract
Purpose of contract	General
Contract start date	01/04/2006
Contract end date	

18/19 Contracted general activity (UDA)	813
Carry forward general activity (UDA)	0
18/19 Contracted orthodontic activity (UOA)	0
Carry forward orthodontic activity (UOA)	0
Baseline contract value	£20,466.77

ACCESS*

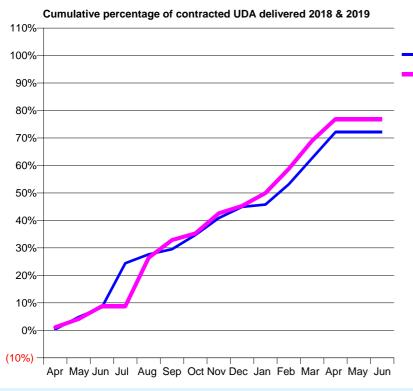
Patients seen in 24 months	Total	Change since previous quarter
Quarter ending March 2018	221	
Quarter ending June 2018	221	\rightarrow
Quarter ending September 2018	226	1
Quarter ending December 2018	218	1
Quarter ending March 2019	229	1
Variance since March 2018	3.6%	1



2018

2019

ACTIVITY



Adjusted Scheduled Activity (UDA)		
Month	2018	2019
April	3	9
May	39	33
June	68	72
July	199	72
August	225	215
September	240	267
October	282	287
November	332	346
December	365	368
January	372	406
February	432	478
March	510	561
April	587	625
May	587	625
June	587	625

	Quantity	Base Number	Contract	AT	Region	England
% of FP17s for the same patient ID Re-attending within 3 months - Children	6	116	5.2%	10.0%	12.3%	11.8%
% of FP17s for the same patient ID Re-attending within 3 months - Adults	21	164	12.8%	14.3%	15.9%	15.7%
% of FP17s for the same patient ID Re-attending between 3 & 9 months - Children	58	116	50.0%	57.4%	60.2%	58.9%
% of FP17s for the same patient ID Re-attending between 3 & 9 months - Adults	80	164	48.8%	52.4%	53.0%	50.8%
% of FP17s for Band 1 Urgent Courses	16	276	5.8%	8.2%	9.1%	9.1%
% of FP17s Relating to Free Repair or Replacements	0	276	0.0%	1.1%	1.0%	0.8%
% of FP17s Relating to Continuations	0	276	0.0%	1.2%	1.0%	0.9%
% of Patients satisfied with the dentistry they have received	0	0	N/A	94.3%	93.2%	92.5%
% of Patients satisfied with the time they had to wait for an appointment	0	0	N/A	90.9%	88.1%	87.0%

^{*} This is based on patients treated on this contract for their most recent course of treatment.

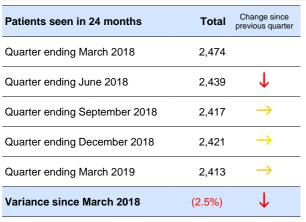


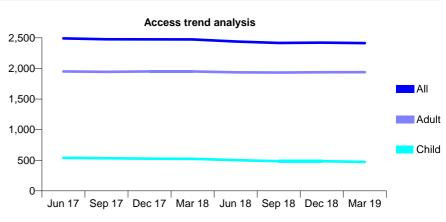
Q49 - Vital Signs At a Glance Contract Report for 631434/0001 - Year end March 2019

Name or company name	MR JM ATKINSON
Contract type name	GDS Contract
Purpose of contract	General
Contract start date	01/04/2006
Contract and date	

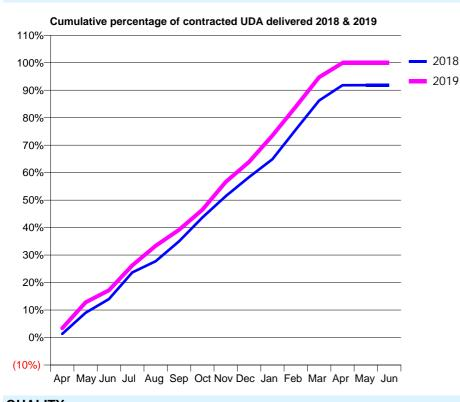
18/19 Contracted general activity (UDA)	8,350
Carry forward general activity (UDA)	0
18/19 Contracted orthodontic activity (UOA)	0
Carry forward orthodontic activity (UOA)	0
Baseline contract value	£196,905.33

ACCESS*





ACTIVITY



	Adjusted Scheduled Activ	ity (UDA)
Month	2018	2019
April	111	282
May	753	1,070
June	1,169	1,435
July	1,979	2,191
August	2,318	2,786
September	2,921	3,272
October	3,646	3,883
November	4,297	4,728
December	4,873	5,336
January	5,419	6,139
February	6,319	7,014
March	7,203	7,909
April	7,667	8,346
May	7,668	8,346
June	7,668	8,346

QUALITY						
	Quantity	Base Number	Contract	AT	Region	England
% of FP17s for the same patient ID Re-attending within 3 months - Children	25	746	3.4%	10.0%	12.3%	11.8%
% of FP17s for the same patient ID Re-attending within 3 months - Adults	608	3,230	18.8%	14.3%	15.9%	15.7%
% of FP17s for the same patient ID Re-attending between 3 & 9 months - Children	505	746	67.7%	57.4%	60.2%	58.9%
% of FP17s for the same patient ID Re-attending between 3 & 9 months - Adults	1,912	3,230	59.2%	52.4%	53.0%	50.8%
% of FP17s for Band 1 Urgent Courses	149	4,015	3.7%	8.2%	9.1%	9.1%
% of FP17s Relating to Free Repair or Replacements	128	4,015	3.2%	1.1%	1.0%	0.8%
% of FP17s Relating to Continuations	41	4,015	1.0%	1.2%	1.0%	0.9%
% of Patients satisfied with the dentistry they have received	2	2	N/A	94.3%	93.2%	92.5%
% of Patients satisfied with the time they had to wait for an appointment	2	2	N/A	90.9%	88.1%	87.0%

^{*} This is based on patients treated on this contract for their most recent course of treatment.



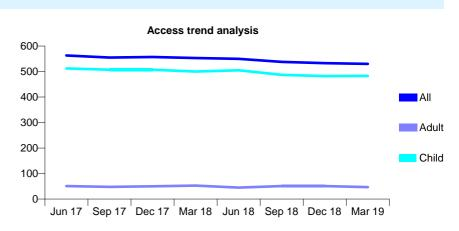
Q49 - Vital Signs At a Glance Contract Report for 635081/0001 - Year end March 2019

Name or company name	MR WA TAYLOR
Contract type name	GDS Contract
Purpose of contract	General and Orthodontic
Contract start date	01/04/2006
Contract end date	

18/19 Contracted general activity (UDA)	1,400
Carry forward general activity (UDA)	0
18/19 Contracted orthodontic activity (UOA)	0
Carry forward orthodontic activity (UOA)	0
Baseline contract value	£34,040.74

ACCESS*

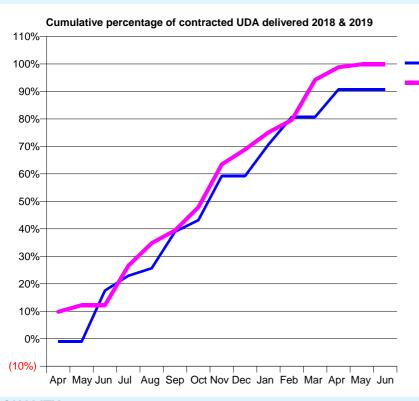
Patients seen in 24 months	Total	Change since previous quarter
Quarter ending March 2018	553	
Quarter ending June 2018	550	\rightarrow
Quarter ending September 2018	538	
Quarter ending December 2018	533	\rightarrow
Quarter ending March 2019	530	\rightarrow
Variance since March 2018	(4.2%)	\



2018

2019

ACTIVITY



	Adjusted Scheduled A	Activity (UDA)
Month	2018	2019
April	-15	137
May	-15	171
June	245	171
July	320	371
August	359	487
September	545	552
October	604	670
November	829	888
December	829	964
January	989	1,051
February	1,130	1,114
March	1,130	1,319
April	1,270	1,383
May	1,270	1,398
June	1,270	1,398

QUALITY

407.						
	Quantity	Base Number	Contract	AT	Region	England
% of FP17s for the same patient ID Re-attending within 3 months - Children	73	976	7.5%	10.0%	12.3%	11.8%
% of FP17s for the same patient ID Re-attending within 3 months - Adults	0	0	N/A	14.3%	15.9%	15.7%
% of FP17s for the same patient ID Re-attending between 3 & 9 months - Children	751	976	76.9%	57.4%	60.2%	58.9%
% of FP17s for the same patient ID Re-attending between 3 & 9 months - Adults	0	0	N/A	52.4%	53.0%	50.8%
% of FP17s for Band 1 Urgent Courses	42	936	4.5%	8.2%	9.1%	9.1%
% of FP17s Relating to Free Repair or Replacements	0	936	0.0%	1.1%	1.0%	0.8%
% of FP17s Relating to Continuations	5	936	0.5%	1.2%	1.0%	0.9%
% of Patients satisfied with the dentistry they have received	0	0	N/A	94.3%	93.2%	92.5%
% of Patients satisfied with the time they had to wait for an appointment	0	0	N/A	90.9%	88.1%	87.0%

^{*} This is based on patients treated on this contract for their most recent course of treatment.



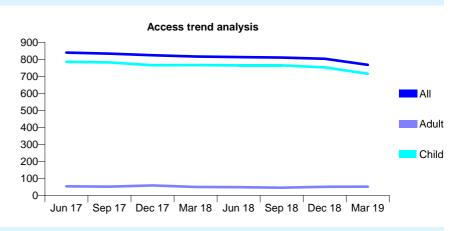
Q49 - Vital Signs At a Glance Contract Report for 636029/0001 - Year end March 2019

Name or company name	MRS JM STEVENSON
Contract type name	GDS Contract
Purpose of contract	General and Orthodontic
Contract start date	01/04/2006
Contract end date	

18/19 Contracted general activity (UDA)	1,515
Carry forward general activity (UDA)	-12
18/19 Contracted orthodontic activity (UOA)	0
Carry forward orthodontic activity (UOA)	0
Baseline contract value	£37,201.92

ACCESS*

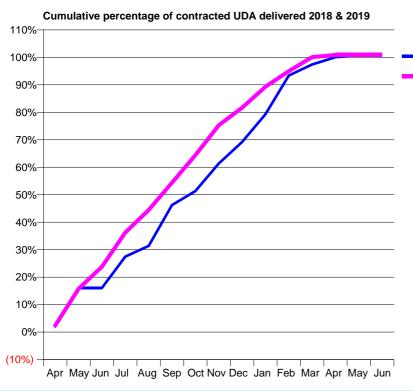
Patients seen in 24 months	Total	Change since previous quarter
Quarter ending March 2018	817	
Quarter ending June 2018	814	\rightarrow
Quarter ending September 2018	811	\rightarrow
Quarter ending December 2018	804	\rightarrow
Quarter ending March 2019	768	$\overline{}$
Variance since March 2018	(6.0%)	\



2018

2019

ACTIVITY



Adjusted Scheduled Activity (UDA)				
Month	2018	2019		
April	31	37		
May	244	239		
June	244	361		
July	416	549		
August	476	673		
September	700	824		
October	778	976		
November	929	1,140		
December	1,048	1,237		
January	1,201	1,353		
February	1,414	1,439		
March	1,476	1,516		
April	1,516	1,528		
May	1,527	1,528		
June	1,527	1,528		

QUALITY

	Quantity	Base Number	Contract	AT	Region	England
% of FP17s for the same patient ID Re-attending within 3 months - Children	102	1,115	9.1%	10.0%	12.3%	11.8%
% of FP17s for the same patient ID Re-attending within 3 months - Adults	0	0	N/A	14.3%	15.9%	15.7%
% of FP17s for the same patient ID Re-attending between 3 & 9 months - Children	646	1,115	57.9%	57.4%	60.2%	58.9%
% of FP17s for the same patient ID Re-attending between 3 & 9 months - Adults	0	0	N/A	52.4%	53.0%	50.8%
% of FP17s for Band 1 Urgent Courses	75	1,059	7.1%	8.2%	9.1%	9.1%
% of FP17s Relating to Free Repair or Replacements	0	1,059	0.0%	1.1%	1.0%	0.8%
% of FP17s Relating to Continuations	6	1,059	0.6%	1.2%	1.0%	0.9%
% of Patients satisfied with the dentistry they have received	1	1	N/A	94.3%	93.2%	92.5%
% of Patients satisfied with the time they had to wait for an appointment	1	1	N/A	90.9%	88.1%	87.0%

^{*} This is based on patients treated on this contract for their most recent course of treatment.

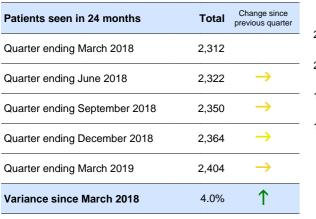


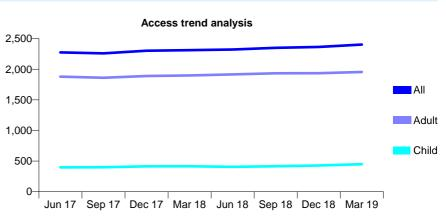
Q49 - Vital Signs At a Glance Contract Report for 636746/0001 - Year end March 2019

Name or company name	Marsden Road Dental Practice Partnership
Contract type name	GDS Contract
Purpose of contract	General and Orthodontic
Contract start date	01/04/2006
Contract end date	

18/19 Contracted general activity (UDA)	8,699
Carry forward general activity (UDA)	-62
18/19 Contracted orthodontic activity (UOA)	0
Carry forward orthodontic activity (UOA)	0
Baseline contract value	£236,334.82

ACCESS*

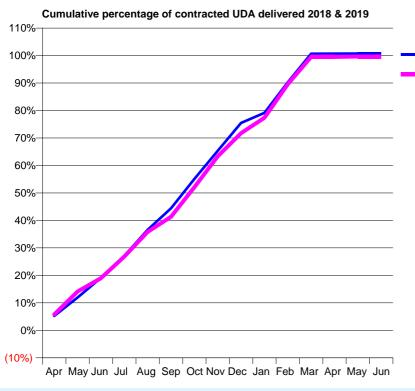




2018

2019

ACTIVITY



Adjusted Scheduled Activity (UDA)					
Month	2018	2019			
April	456	504			
May	1,039	1,230			
June	1,661	1,650			
July	2,357	2,334			
August	3,183	3,117			
September	3,862	3,594			
October	4,793	4,531			
November	5,685	5,510			
December	6,567	6,241			
January	6,884	6,731			
February	7,852	7,791			
March	8,758	8,654			
April	8,759	8,656			
May	8,761	8,669			
June	8,761	8,669			

	Quantity	Base Number	Contract	AT	Region	England
% of FP17s for the same patient ID Re-attending within 3 months - Children	42	658	6.4%	10.0%	12.3%	11.8%
% of FP17s for the same patient ID Re-attending within 3 months - Adults	428	2,957	14.5%	14.3%	15.9%	15.7%
% of FP17s for the same patient ID Re-attending between 3 & 9 months - Children	411	658	62.5%	57.4%	60.2%	58.9%
% of FP17s for the same patient ID Re-attending between 3 & 9 months - Adults	1,741	2,957	58.9%	52.4%	53.0%	50.8%
% of FP17s for Band 1 Urgent Courses	207	3,625	5.7%	8.2%	9.1%	9.1%
% of FP17s Relating to Free Repair or Replacements	42	3,625	1.2%	1.1%	1.0%	0.8%
% of FP17s Relating to Continuations	112	3,625	3.1%	1.2%	1.0%	0.9%
% of Patients satisfied with the dentistry they have received	0	0	N/A	94.3%	93.2%	92.5%
% of Patients satisfied with the time they had to wait for an appointment	0	0	N/A	90.9%	88.1%	87.0%

^{*} This is based on patients treated on this contract for their most recent course of treatment.



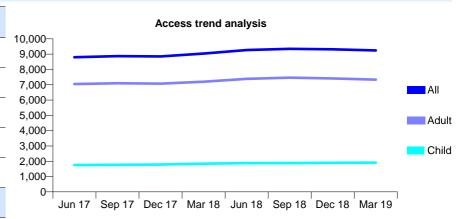
Q49 - Vital Signs At a Glance Contract Report for 636827/0001 - Year end March 2019

Name or company name	Honour Health Partnership
Contract type name	GDS Contract
Purpose of contract	General
Contract start date	01/04/2006
Contract end date	

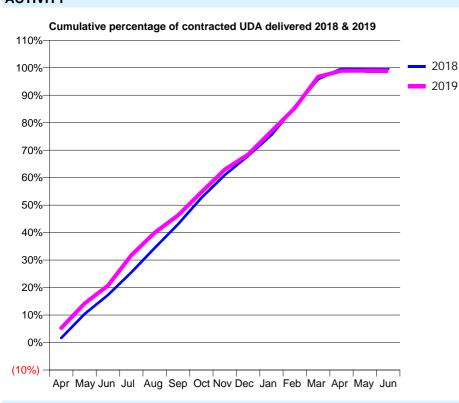
18/19 Contracted general activity (UDA)	17,950
Carry forward general activity (UDA)	69
18/19 Contracted orthodontic activity (UOA)	0
Carry forward orthodontic activity (UOA)	0
Baseline contract value	£478,323.78

ACCESS*





ACTIVITY



	Adjusted Scheduled Activ	vity (UDA)
Month	2018	2019
April	294	949
May	1,872	2,554
June	3,102	3,718
July	4,579	5,701
August	6,176	7,181
September	7,724	8,311
October	9,449	9,822
November	10,946	11,299
December	12,186	12,279
January	13,558	13,802
February	15,398	15,319
March	17,208	17,361
April	17,891	17,746
Мау	17,882	17,755
June	17,880	17,751

QUALITY						
	Quantity	Base Number	Contract	AT	Region	England
% of FP17s for the same patient ID Re-attending within 3 months - Children	159	2,675	5.9%	10.0%	12.3%	11.8%
% of FP17s for the same patient ID Re-attending within 3 months - Adults	1,178	9,109	12.9%	14.3%	15.9%	15.7%
% of FP17s for the same patient ID Re-attending between 3 & 9 months - Children	1,605	2,675	60.0%	57.4%	60.2%	58.9%
% of FP17s for the same patient ID Re-attending between 3 & 9 months - Adults	4,657	9,109	51.1%	52.4%	53.0%	50.8%
% of FP17s for Band 1 Urgent Courses	1,311	11,015	11.9%	8.2%	9.1%	9.1%
% of FP17s Relating to Free Repair or Replacements	56	11,015	0.5%	1.1%	1.0%	0.8%
% of FP17s Relating to Continuations	21	11,015	0.2%	1.2%	1.0%	0.9%
% of Patients satisfied with the dentistry they have received	5	7	N/A	94.3%	93.2%	92.5%
% of Patients satisfied with the time they had to wait for an appointment	5	7	N/A	90.9%	88.1%	87.0%

^{*} This is based on patients treated on this contract for their most recent course of treatment.

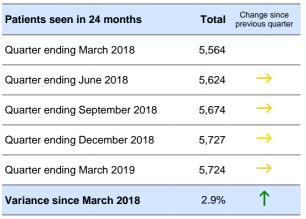


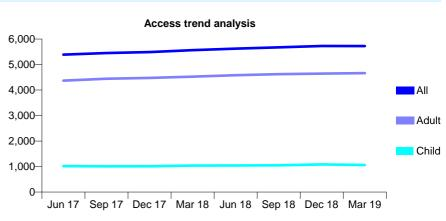
Q49 - Vital Signs At a Glance Contract Report for 642495/0001 - Year end March 2019

Name or company name	Garvey & Hicks	
Contract type name	GDS Contract	
Purpose of contract	General and Orthodontic	
Contract start date	01/04/2006	
Contract end date		

18/19 Contracted general activity (UDA)	19,348
Carry forward general activity (UDA)	-37
18/19 Contracted orthodontic activity (UOA)	0
Carry forward orthodontic activity (UOA)	0
Baseline contract value	£565,082.90

ACCESS*

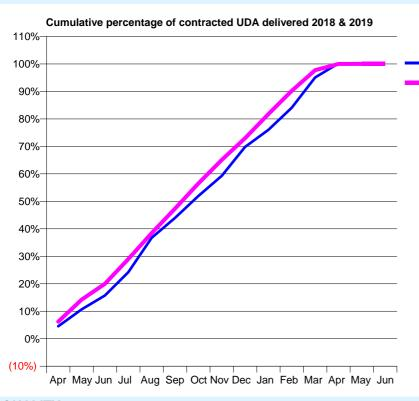




2018

2019

ACTIVITY



	Adjusted Scheduled Activ	vity (UDA)
Month	2018	2019
April	874	1,204
May	2,069	2,755
June	3,046	3,867
July	4,686	5,608
August	7,105	7,438
September	8,506	9,158
October	10,051	10,934
November	11,469	12,592
December	13,501	14,117
January	14,706	15,821
February	16,269	17,457
March	18,394	18,907
April	19,385	19,348
May	19,385	19,350
June	19,385	19,353

QUALITY

	Quantity	Base Number	Contract	AT	Region	England
% of FP17s for the same patient ID Re-attending within 3 months - Children	129	1,587	8.1%	10.0%	12.3%	11.8%
% of FP17s for the same patient ID Re-attending within 3 months - Adults	971	6,657	14.6%	14.3%	15.9%	15.7%
% of FP17s for the same patient ID Re-attending between 3 & 9 months - Children	843	1,587	53.1%	57.4%	60.2%	58.9%
% of FP17s for the same patient ID Re-attending between 3 & 9 months - Adults	3,681	6,657	55.3%	52.4%	53.0%	50.8%
% of FP17s for Band 1 Urgent Courses	596	8,080	7.4%	8.2%	9.1%	9.1%
% of FP17s Relating to Free Repair or Replacements	92	8,080	1.1%	1.1%	1.0%	0.8%
% of FP17s Relating to Continuations	143	8,080	1.8%	1.2%	1.0%	0.9%
% of Patients satisfied with the dentistry they have received	6	6	N/A	94.3%	93.2%	92.5%
% of Patients satisfied with the time they had to wait for an appointment	6	6	N/A	90.9%	88.1%	87.0%

^{*} This is based on patients treated on this contract for their most recent course of treatment.

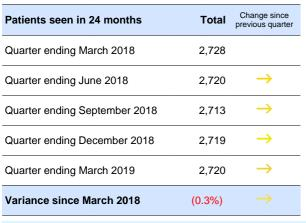


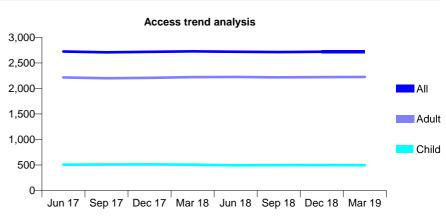
Q49 - Vital Signs At a Glance Contract Report for 643874/0001 - Year end March 2019

Name or company name	MR M STEPHENSON
Contract type name	GDS Contract
Purpose of contract	General
Contract start date	01/04/2006
Contract end date	

18/19 Contracted general activity (UDA)	8,954
Carry forward general activity (UDA)	0
18/19 Contracted orthodontic activity (UOA)	0
Carry forward orthodontic activity (UOA)	0
Baseline contract value	£197,519.44

ACCESS*

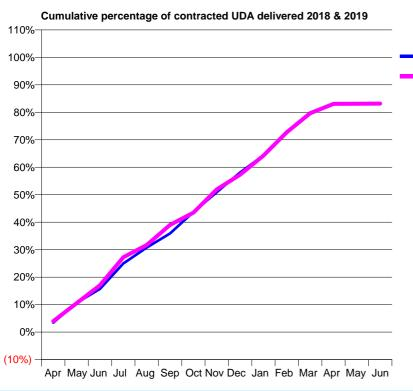




2018

2019

ACTIVITY



Adjusted Scheduled Activity (UDA)					
Month	2018	2019			
April	310	358			
May	953	944			
June	1,407	1,526			
July	2,238	2,438			
August	2,756	2,839			
September	3,215	3,493			
October	3,912	3,892			
November	4,560	4,652			
December	5,201	5,127			
January	5,760	5,751			
February	6,490	6,516			
March	7,155	7,130			
April	7,444	7,440			
May	7,440	7,440			
June	7,442	7,444			

407.						
	Quantity	Base Number	Contract	AT	Region	England
% of FP17s for the same patient ID Re-attending within 3 months - Children	25	699	3.6%	10.0%	12.3%	11.8%
% of FP17s for the same patient ID Re-attending within 3 months - Adults	379	3,238	11.7%	14.3%	15.9%	15.7%
% of FP17s for the same patient ID Re-attending between 3 & 9 months - Children	428	699	61.2%	57.4%	60.2%	58.9%
% of FP17s for the same patient ID Re-attending between 3 & 9 months - Adults	1,928	3,238	59.5%	52.4%	53.0%	50.8%
% of FP17s for Band 1 Urgent Courses	357	3,920	9.1%	8.2%	9.1%	9.1%
% of FP17s Relating to Free Repair or Replacements	89	3,920	2.3%	1.1%	1.0%	0.8%
% of FP17s Relating to Continuations	39	3,920	1.0%	1.2%	1.0%	0.9%
% of Patients satisfied with the dentistry they have received	1	1	N/A	94.3%	93.2%	92.5%
% of Patients satisfied with the time they had to wait for an appointment	1	1	N/A	90.9%	88.1%	87.0%

^{*} This is based on patients treated on this contract for their most recent course of treatment.

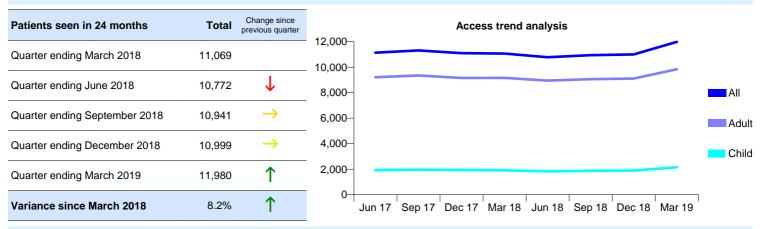


Q49 - Vital Signs At a Glance Contract Report for 644366/0001 - Year end March 2019

Name or company name	S J Smith & Associates
Contract type name	GDS Contract
Purpose of contract	General
Contract start date	01/04/2006
Contract end date	

18/19 Contracted general activity (UDA)	30,452
Carry forward general activity (UDA)	814
18/19 Contracted orthodontic activity (UOA)	0
Carry forward orthodontic activity (UOA)	0
Baseline contract value	£798,073.64

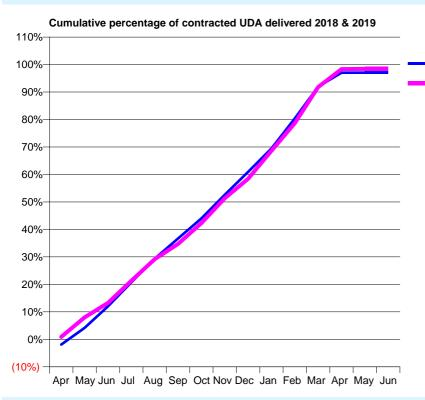
ACCESS*



2018

2019

ACTIVITY



Adjusted Scheduled Activity (UD			
Month	2018	2019	
April	-531	273	
May	1,158	2,438	
June	3,319	4,030	
July	5,738	6,483	
August	8,128	8,876	
September	10,158	10,569	
October	12,178	12,878	
November	14,568	15,636	
December	16,859	17,785	
January	19,224	20,889	
February	22,259	23,962	
March	25,449	27,946	
April	26,864	29,947	
May	26,873	29,973	
June	26,873	29,973	

	Quantity	Base Number	Contract	AT	Region	England
% of FP17s for the same patient ID Re-attending within 3 months - Children	110	2,480	4.4%	10.0%	12.3%	11.8%
% of FP17s for the same patient ID Re-attending within 3 months - Adults	927	10,785	8.6%	14.3%	15.9%	15.7%
% of FP17s for the same patient ID Re-attending between 3 & 9 months - Children	1,032	2,480	41.6%	57.4%	60.2%	58.9%
% of FP17s for the same patient ID Re-attending between 3 & 9 months - Adults	3,698	10,785	34.3%	52.4%	53.0%	50.8%
% of FP17s for Band 1 Urgent Courses	488	13,511	3.6%	8.2%	9.1%	9.1%
% of FP17s Relating to Free Repair or Replacements	48	13,511	0.4%	1.1%	1.0%	0.8%
% of FP17s Relating to Continuations	193	13,511	1.4%	1.2%	1.0%	0.9%
% of Patients satisfied with the dentistry they have received	14	14	100.0%	94.3%	93.2%	92.5%
% of Patients satisfied with the time they had to wait for an appointment	12	14	85.7%	90.9%	88.1%	87.0%

^{*} This is based on patients treated on this contract for their most recent course of treatment.



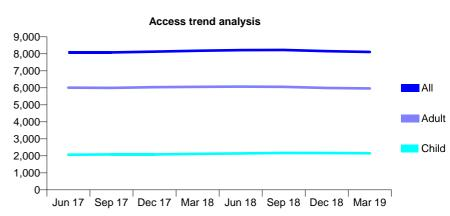
Q49 - Vital Signs At a Glance Contract Report for 644676/0001 - Year end March 2019

Name or company name	MRS JM DORAN
Contract type name	Pilot Contract
Purpose of contract	General
Contract start date	01/04/2006
Contract and date	

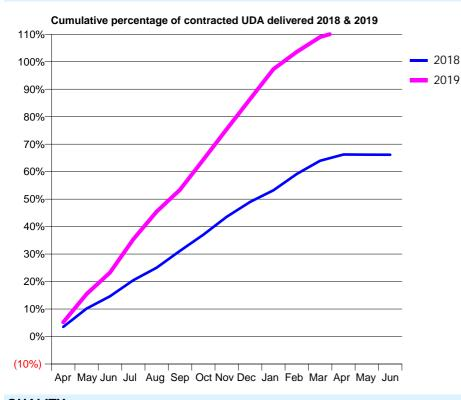
18/19 Contracted general activity (UDA)	15,315
Carry forward general activity (UDA)	0
18/19 Contracted orthodontic activity (UOA)	0
Carry forward orthodontic activity (UOA)	0
Baseline contract value	£719,817.17

ACCESS*

Patients seen in 24 months	Total	Change since previous quarter
Quarter ending March 2018	8,183	
Quarter ending June 2018	8,218	\rightarrow
Quarter ending September 2018	8,230	\rightarrow
Quarter ending December 2018	8,158	\rightarrow
Quarter ending March 2019	8,113	\rightarrow
Variance since March 2018	(0.9%)	\rightarrow



ACTIVITY



	Adjusted Scheduled Activ	ity (UDA)
Month	2018	2019
April	1,038	796
May	3,012	2,364
June	4,331	3,554
July	6,060	5,409
August	7,412	6,949
September	9,225	8,165
October	10,966	9,835
November	12,900	11,538
December	14,485	13,198
January	15,750	14,870
February	17,501	15,831
March	18,929	16,653
April	19,598	17,034
May	19,584	17,062
June	19,575	17,049

QUALITY						
	Quantity	Base Number	Contract	AT	Region	England
% of FP17s for the same patient ID Re-attending within 3 months - Children	116	2,779	4.2%	10.0%	12.3%	11.8%
% of FP17s for the same patient ID Re-attending within 3 months - Adults	647	6,001	10.8%	14.3%	15.9%	15.7%
% of FP17s for the same patient ID Re-attending between 3 $&9$ months - Children	1,662	2,779	59.8%	57.4%	60.2%	58.9%
% of FP17s for the same patient ID Re-attending between 3 & 9 months - Adults	2,470	6,001	41.2%	52.4%	53.0%	50.8%
% of FP17s for Band 1 Urgent Courses	118	8,294	1.4%	8.2%	9.1%	9.1%
% of FP17s Relating to Free Repair or Replacements	37	8,294	0.4%	1.1%	1.0%	0.8%
% of FP17s Relating to Continuations	67	8,294	0.8%	1.2%	1.0%	0.9%
% of Patients satisfied with the dentistry they have received	2	3	N/A	94.3%	93.2%	92.5%
% of Patients satisfied with the time they had to wait for an appointment	3	3	N/A	90.9%	88.1%	87.0%

^{*} This is based on patients treated on this contract for their most recent course of treatment.

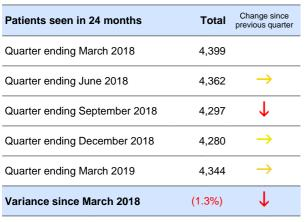


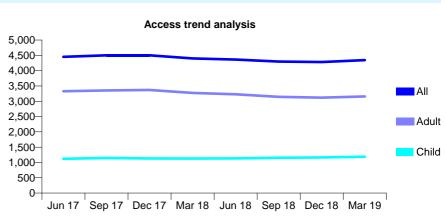
Q49 - Vital Signs At a Glance Contract Report for 644676/0002 - Year end March 2019

Name or company name	MRS JM DORAN
Contract type name	Pilot Contract
Purpose of contract	General
Contract start date	24/05/2008
Contract end date	

18/19 Contracted general activity (UDA)	15,280
Carry forward general activity (UDA)	0
18/19 Contracted orthodontic activity (UOA)	0
Carry forward orthodontic activity (UOA)	0
Baseline contract value	£349,589.89

ACCESS*

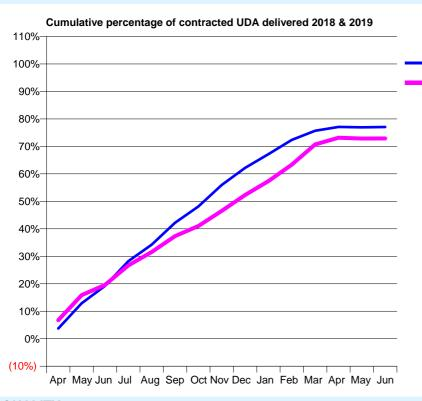




2018

2019

ACTIVITY



	Adjusted Scheduled Activity (UDA)				
Month	2018	2019			
April	571	1,029			
May	1,972	2,422			
June	2,934	2,987			
July	4,311	4,075			
August	5,230	4,822			
September	6,447	5,699			
October	7,356	6,267			
November	8,549	7,110			
December	9,499	7,987			
January	10,260	8,764			
February	11,056	9,681			
March	11,563	10,804			
April	11,773	11,172			
May	11,757	11,133			
June	11,772	11,136			

QUALITY

	Quantity	Base Number	Contract	AT	Region	England
% of FP17s for the same patient ID Re-attending within 3 months - Children	39	1,312	3.0%	10.0%	12.3%	11.8%
% of FP17s for the same patient ID Re-attending within 3 months - Adults	210	2,957	7.1%	14.3%	15.9%	15.7%
% of FP17s for the same patient ID Re-attending between 3 & 9 months - Children	628	1,312	47.9%	57.4%	60.2%	58.9%
% of FP17s for the same patient ID Re-attending between 3 & 9 months - Adults	1,057	2,957	35.7%	52.4%	53.0%	50.8%
% of FP17s for Band 1 Urgent Courses	41	4,247	1.0%	8.2%	9.1%	9.1%
% of FP17s Relating to Free Repair or Replacements	22	4,247	0.5%	1.1%	1.0%	0.8%
% of FP17s Relating to Continuations	52	4,247	1.2%	1.2%	1.0%	0.9%
% of Patients satisfied with the dentistry they have received	2	2	N/A	94.3%	93.2%	92.5%
% of Patients satisfied with the time they had to wait for an appointment	2	2	N/A	90.9%	88.1%	87.0%

^{*} This is based on patients treated on this contract for their most recent course of treatment.



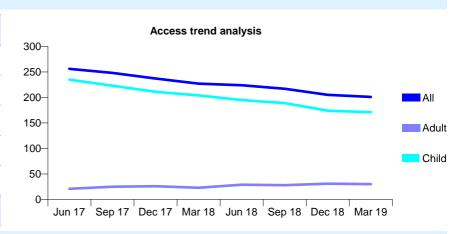
Q49 - Vital Signs At a Glance Contract Report for 649341/0001 - Year end March 2019

Name or company name	MR SR MORRIS
Contract type name	GDS Contract
Purpose of contract	General
Contract start date	01/04/2006
Contract end date	

18/19 Contracted general activity (UDA)	300
Carry forward general activity (UDA)	-6
18/19 Contracted orthodontic activity (UOA)	0
Carry forward orthodontic activity (UOA)	0
Baseline contract value	£6,421.20

ACCESS*

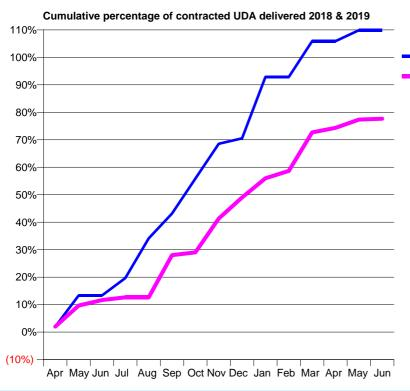
Patients seen in 24 months	Total	Change since previous quarter
Quarter ending March 2018	227	
Quarter ending June 2018	224	\
Quarter ending September 2018	217	1
Quarter ending December 2018	205	1
Quarter ending March 2019	201	1
Variance since March 2018	(11.5%)	1



2018

2019

ACTIVITY



	Adjusted Scheduled Activity (UDA)			
Month	2018	2019		
April	6	6		
May	40	29		
June	40	35		
July	59	38		
August	102	38		
September	129	84		
October	168	87		
November	206	124		
December	212	147		
January	279	168		
February	279	176		
March	318	218		
April	318	223		
May	330	232		
June	330	233		

QO/LETT						
	Quantity	Base Number	Contract	AT	Region	England
% of FP17s for the same patient ID Re-attending within 3 months - Children		180	1.7%	10.0%	12.3%	11.8%
% of FP17s for the same patient ID Re-attending within 3 months - Adults	0	0	N/A	14.3%	15.9%	15.7%
% of FP17s for the same patient ID Re-attending between 3 & 9 months - Children	73	180	40.6%	57.4%	60.2%	58.9%
% of FP17s for the same patient ID Re-attending between 3 & 9 months - Adults	0	0	N/A	52.4%	53.0%	50.8%
% of FP17s for Band 1 Urgent Courses	0	186	0.0%	8.2%	9.1%	9.1%
% of FP17s Relating to Free Repair or Replacements	0	186	0.0%	1.1%	1.0%	0.8%
% of FP17s Relating to Continuations	0	186	0.0%	1.2%	1.0%	0.9%
% of Patients satisfied with the dentistry they have received	0	0	N/A	94.3%	93.2%	92.5%
% of Patients satisfied with the time they had to wait for an appointment	0	0	N/A	90.9%	88.1%	87.0%

^{*} This is based on patients treated on this contract for their most recent course of treatment.



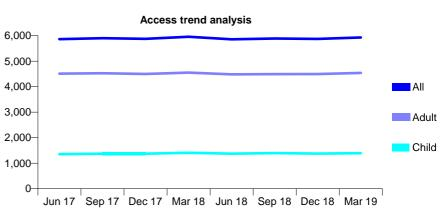
Q49 - Vital Signs At a Glance Contract Report for 650803/0001 - Year end March 2019

Name or company name	Brantingham, Farrell, Owen & Berry
Contract type name	GDS Contract
Purpose of contract	General
Contract start date	01/04/2006
Contract end date	

18/19 Contracted general activity (UDA)	17,629
Carry forward general activity (UDA)	0
18/19 Contracted orthodontic activity (UOA)	0
Carry forward orthodontic activity (UOA)	0
Baseline contract value	£558,330.76

ACCESS*

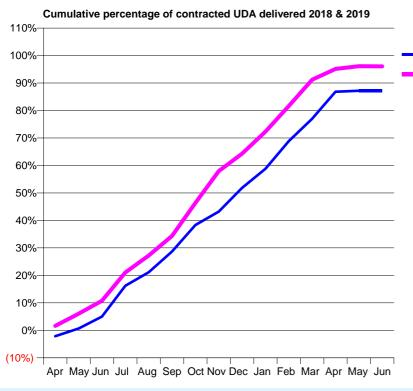




2018

2019

ACTIVITY



	Adjusted Scheduled Activity (UDA)			
Month	2018	2019		
April	-378	284		
May	119	1,068		
June	878	1,898		
July	2,855	3,709		
August	3,722	4,800		
September	5,056	6,057		
October	6,751	8,172		
November	7,618	10,215		
December	9,134	11,334		
January	10,363	12,746		
February	12,138	14,394		
March	13,573	16,079		
April	15,303	16,767		
May	15,368	16,945		
June	15,370	16,933		

	Quantity	Base Number	Contract	AT	Region	England
% of FP17s for the same patient ID Re-attending within 3 months - Children	118	1,940	6.1%	10.0%	12.3%	11.8%
% of FP17s for the same patient ID Re-attending within 3 months - Adults	1,030	6,664	15.5%	14.3%	15.9%	15.7%
% of FP17s for the same patient ID Re-attending between 3 & 9 months - Children	983	1,940	50.7%	57.4%	60.2%	58.9%
% of FP17s for the same patient ID Re-attending between 3 & 9 months - Adults	3,296	6,664	49.5%	52.4%	53.0%	50.8%
% of FP17s for Band 1 Urgent Courses	449	8,208	5.5%	8.2%	9.1%	9.1%
% of FP17s Relating to Free Repair or Replacements	99	8,208	1.2%	1.1%	1.0%	0.8%
% of FP17s Relating to Continuations	129	8,208	1.6%	1.2%	1.0%	0.9%
% of Patients satisfied with the dentistry they have received	1	1	N/A	94.3%	93.2%	92.5%
% of Patients satisfied with the time they had to wait for an appointment	1	1	N/A	90.9%	88.1%	87.0%

^{*} This is based on patients treated on this contract for their most recent course of treatment.

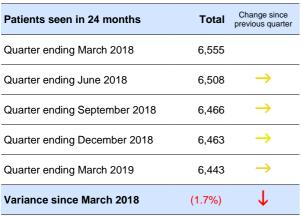


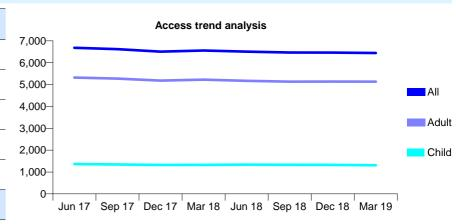
Q49 - Vital Signs At a Glance Contract Report for 653314/0001 - Year end March 2019

Name or company name	MR JN BUTTERWORTH
Contract type name	GDS Contract
Purpose of contract	General and Orthodontic
Contract start date	01/04/2006
Contract and date	

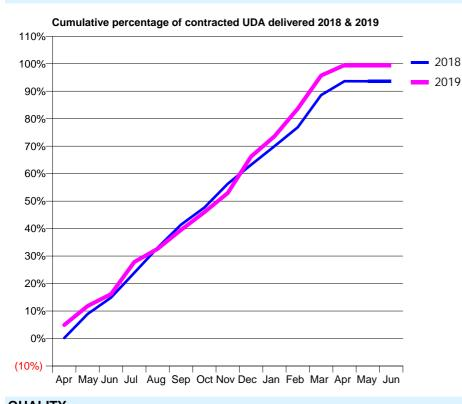
18/19 Contracted general activity (UDA)	19,577
Carry forward general activity (UDA)	0
18/19 Contracted orthodontic activity (UOA)	374
Carry forward orthodontic activity (UOA)	0
Baseline contract value	£480,383.89

ACCESS*





ACTIVITY



	Adjusted Scheduled Activ	vity (UDA)
Month	2018	2019
April	38	968
May	1,757	2,316
June	2,922	3,161
July	4,700	5,450
August	6,503	6,394
September	8,147	7,733
October	9,372	8,998
November	11,071	10,371
December	12,428	12,961
January	13,758	14,401
February	15,120	16,383
March	17,412	18,741
April	18,408	19,474
Мау	18,407	19,477
June	18,407	19,477
,		

QUALITY						
	Quantity	Base Number	Contract	AT	Region	England
% of FP17s for the same patient ID Re-attending within 3 months - Children		2,094	12.2%	10.0%	12.3%	11.8%
% of FP17s for the same patient ID Re-attending within 3 months - Adults	2,104	8,696	24.2%	14.3%	15.9%	15.7%
% of FP17s for the same patient ID Re-attending between 3 & 9 months - Children		2,094	61.1%	57.4%	60.2%	58.9%
% of FP17s for the same patient ID Re-attending between 3 & 9 months - Adults		8,696	56.0%	52.4%	53.0%	50.8%
% of FP17s for Band 1 Urgent Courses		9,872	13.3%	8.2%	9.1%	9.1%
% of FP17s Relating to Free Repair or Replacements		9,872	1.4%	1.1%	1.0%	0.8%
% of FP17s Relating to Continuations		9,872	2.6%	1.2%	1.0%	0.9%
% of Patients satisfied with the dentistry they have received		1	N/A	94.3%	93.2%	92.5%
% of Patients satisfied with the time they had to wait for an appointment	1	1	N/A	90.9%	88.1%	87.0%

^{*} This is based on patients treated on this contract for their most recent course of treatment.

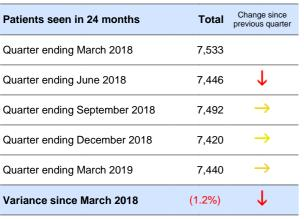


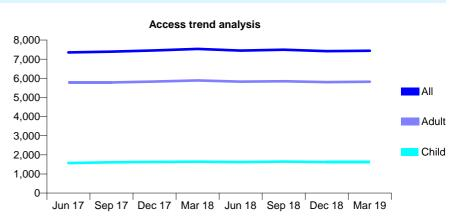
Q49 - Vital Signs At a Glance Contract Report for 654205/0001 - Year end March 2019

Name or company name	MRS KK AMLANI
Contract type name	Pilot Contract
Purpose of contract	General and Orthodontic
Contract start date	01/04/2006
Contract end date	

18/19 Contracted general activity (UDA)	27,729
Carry forward general activity (UDA)	0
18/19 Contracted orthodontic activity (UOA)	5
Carry forward orthodontic activity (UOA)	0
Baseline contract value	£640,091.38

ACCESS*

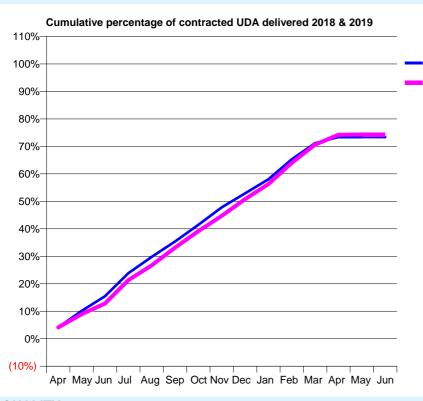




2018

2019

ACTIVITY



	Adjusted Scheduled Activity (UDA)				
Month	2018	2019			
April	1,145	1,143			
May	2,806	2,477			
June	4,280	3,550			
July	6,611	5,910			
August	8,259	7,405			
September	9,809	9,187			
October	11,494	10,855			
November	13,253	12,399			
December	14,675	14,080			
January	16,094	15,605			
February	18,111	17,751			
March	19,733	19,585			
April	20,353	20,579			
May	20,350	20,603			
June	20,346	20,599			
	-				

QUALITY

	Quantity	Base Number	Contract	AT	Region	England
% of FP17s for the same patient ID Re-attending within 3 months - Children	101	2,179	4.6%	10.0%	12.3%	11.8%
% of FP17s for the same patient ID Re-attending within 3 months - Adults	1,159	7,477	15.5%	14.3%	15.9%	15.7%
% of FP17s for the same patient ID Re-attending between 3 & 9 months - Children	1,317	2,179	60.4%	57.4%	60.2%	58.9%
% of FP17s for the same patient ID Re-attending between 3 & 9 months - Adults	3,709	7,477	49.6%	52.4%	53.0%	50.8%
% of FP17s for Band 1 Urgent Courses	204	9,263	2.2%	8.2%	9.1%	9.1%
% of FP17s Relating to Free Repair or Replacements	212	9,263	2.3%	1.1%	1.0%	0.8%
% of FP17s Relating to Continuations	63	9,263	0.7%	1.2%	1.0%	0.9%
% of Patients satisfied with the dentistry they have received	2	2	N/A	94.3%	93.2%	92.5%
% of Patients satisfied with the time they had to wait for an appointment	2	2	N/A	90.9%	88.1%	87.0%

^{*} This is based on patients treated on this contract for their most recent course of treatment.

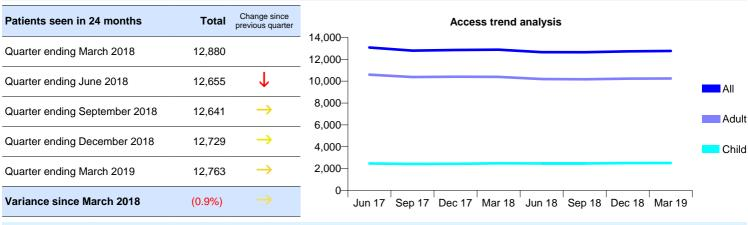


Q49 - Vital Signs At a Glance Contract Report for 654337/0001 - Year end March 2019

Name or company name	MR F ANSARI-ARDABILI
Contract type name	GDS Contract
Purpose of contract	General
Contract start date	01/04/2006
Contract end date	

18/19 Contracted general activity (UDA)	44,500
Carry forward general activity (UDA)	0
18/19 Contracted orthodontic activity (UOA)	0
Carry forward orthodontic activity (UOA)	0
Baseline contract value	£1,173,522.23

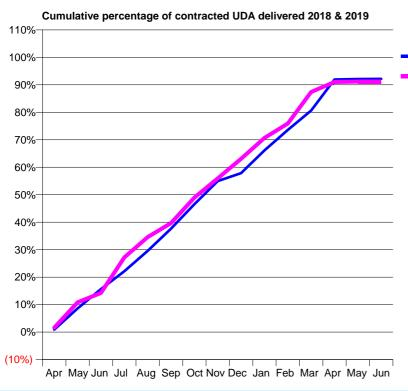
ACCESS*



2018

2019

ACTIVITY



Adjusted Scheduled Activity (UDA)				
Month	2018	2019		
April	408	718		
May	3,848	4,828		
June	6,976	6,349		
July	9,852	12,097		
August	13,159	15,395		
September	16,752	17,666		
October	20,722	21,780		
November	24,469	24,912		
December	25,745	28,059		
January	29,426	31,453		
February	32,744	33,775		
March	35,877	38,886		
April	40,895	40,499		
May	40,992	40,561		
June	41,009	40,561		

QUALITY

QO/LLITT						
	Quantity	Base Number	Contract	AT	Region	England
% of FP17s for the same patient ID Re-attending within 3 months - Children	143	3,140	4.6%	10.0%	12.3%	11.8%
% of FP17s for the same patient ID Re-attending within 3 months - Adults	1,154	12,578	9.2%	14.3%	15.9%	15.7%
% of FP17s for the same patient ID Re-attending between 3 & 9 months - Children	1,452	3,140	46.2%	57.4%	60.2%	58.9%
% of FP17s for the same patient ID Re-attending between 3 & 9 months - Adults	6,075	12,578	48.3%	52.4%	53.0%	50.8%
% of FP17s for Band 1 Urgent Courses	950	14,551	6.5%	8.2%	9.1%	9.1%
% of FP17s Relating to Free Repair or Replacements	336	14,551	2.3%	1.1%	1.0%	0.8%
% of FP17s Relating to Continuations	157	14,551	1.1%	1.2%	1.0%	0.9%
% of Patients satisfied with the dentistry they have received	3	4	N/A	94.3%	93.2%	92.5%
% of Patients satisfied with the time they had to wait for an appointment	4	4	N/A	90.9%	88.1%	87.0%

^{*} This is based on patients treated on this contract for their most recent course of treatment.



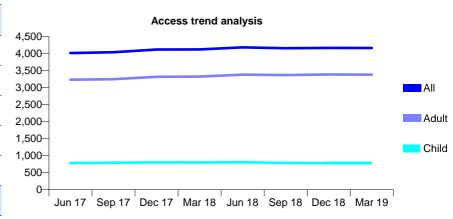
Q49 - Vital Signs At a Glance Contract Report for 658170/0001 - Year end March 2019

Name or company name	MR ME BENN
Contract type name	GDS Contract
Purpose of contract	General
Contract start date	01/04/2006
Contract end date	

18/19 Contracted general activity (UDA)	11,451
Carry forward general activity (UDA)	-116
18/19 Contracted orthodontic activity (UOA)	0
Carry forward orthodontic activity (UOA)	0
Baseline contract value	£341,857.41

ACCESS*

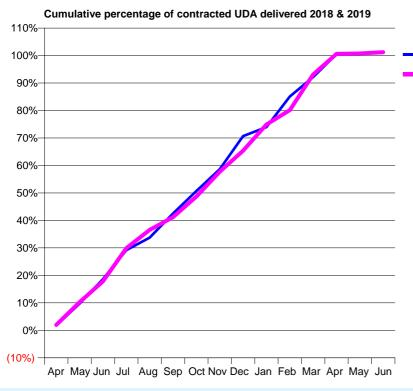
Patients seen in 24 months	Total	Change since previous quarter
Quarter ending March 2018	4,125	
Quarter ending June 2018	4,186	\rightarrow
Quarter ending September 2018	4,159	\rightarrow
Quarter ending December 2018	4,168	\rightarrow
Quarter ending March 2019	4,165	\rightarrow
Variance since March 2018	1.0%	\rightarrow



2018

2019

ACTIVITY



Adjusted Scheduled Acti	vity (UDA)
2018	2019
203	228
1,113	1,177
2,134	2,041
3,340	3,422
3,863	4,186
4,866	4,716
5,804	5,575
6,715	6,611
8,094	7,485
8,468	8,575
9,745	9,174
10,553	10,661
11,511	11,520
11,538	11,536
11,567	11,590
	2018 203 1,113 2,134 3,340 3,863 4,866 5,804 6,715 8,094 8,468 9,745 10,553 11,511 11,538

	Quantity	Base Number	Contract	AT	Region	England
% of FP17s for the same patient ID Re-attending within 3 months - Children	29	907	3.2%	10.0%	12.3%	11.8%
% of FP17s for the same patient ID Re-attending within 3 months - Adults	413	4,405	9.4%	14.3%	15.9%	15.7%
% of FP17s for the same patient ID Re-attending between 3 & 9 months - Children	299	907	33.0%	57.4%	60.2%	58.9%
% of FP17s for the same patient ID Re-attending between 3 & 9 months - Adults	2,018	4,405	45.8%	52.4%	53.0%	50.8%
% of FP17s for Band 1 Urgent Courses	317	5,303	6.0%	8.2%	9.1%	9.1%
% of FP17s Relating to Free Repair or Replacements	77	5,303	1.5%	1.1%	1.0%	0.8%
% of FP17s Relating to Continuations	49	5,303	0.9%	1.2%	1.0%	0.9%
% of Patients satisfied with the dentistry they have received	5	5	N/A	94.3%	93.2%	92.5%
% of Patients satisfied with the time they had to wait for an appointment	5	5	N/A	90.9%	88.1%	87.0%

^{*} This is based on patients treated on this contract for their most recent course of treatment.



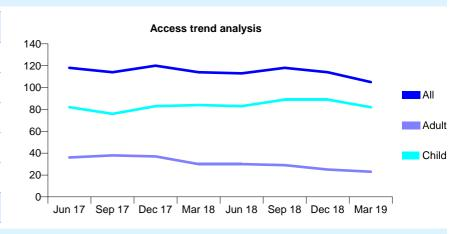
Q49 - Vital Signs At a Glance Contract Report for 660957/0002 - Year end March 2019

Name or company name	MR CJ BARR
Contract type name	GDS Contract
Purpose of contract	General and Orthodontic
Contract start date	17/03/2012
Contract end date	

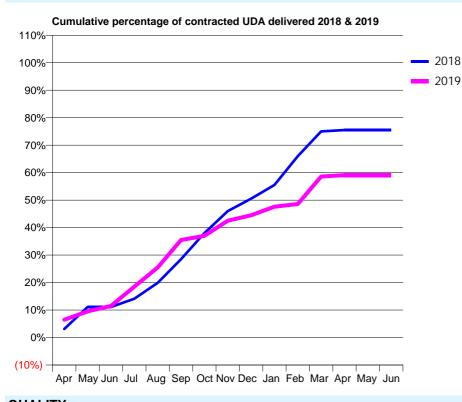
18/19 Contracted general activity (UDA)	200
Carry forward general activity (UDA)	0
18/19 Contracted orthodontic activity (UOA)	2,548
Carry forward orthodontic activity (UOA)	0
Baseline contract value	£176,560.44

ACCESS*

Patients seen in 24 months		Change since previous quarter
Quarter ending March 2018	114	
Quarter ending June 2018	113	\rightarrow
Quarter ending September 2018	118	1
Quarter ending December 2018	114	1
Quarter ending March 2019	105	1
Variance since March 2018	(7.9%)	↓



ACTIVITY



Adjusted Scheduled Activity (UDA)		
2018	2019	
6	13	
22	19	
22	23	
28	37	
40	51	
57	71	
76	74	
92	85	
101	89	
111	95	
132	97	
150	117	
151	118	
151	118	
151	118	
	2018 6 22 22 28 40 57 76 92 101 111 132 150 151	

QUALITY Quantity **Base Number** Contract ΑT Region **England** 10.0% % of FP17s for the same patient ID Re-attending within 3 months - Children 25 322 7.8% 12.3% 11.8% 15.7% % of FP17s for the same patient ID Re-attending within 3 months - Adults 0 7 0.0% 14.3% 15.9% % of FP17s for the same patient ID Re-attending between 3 & 9 months - Children 60.2% 58.9% 69 322 21.4% 57.4% 53.0% % of FP17s for the same patient ID Re-attending between 3 & 9 months - Adults 14.3% 52.4% 50.8% 1 % of FP17s for Band 1 Urgent Courses 1 98 1.0% 8.2% 9.1% 9.1% 98 % of FP17s Relating to Free Repair or Replacements 0.0% 1.0% 0.8% 0 1.1% % of FP17s Relating to Continuations 0 98 0.0% 1.2% 1.0% 0.9% % of Patients satisfied with the dentistry they have received 0 0 N/A 94.3% 93.2% 92.5% % of Patients satisfied with the time they had to wait for an appointment 0 N/A 90.9% 88.1% 87.0%

^{*} This is based on patients treated on this contract for their most recent course of treatment.



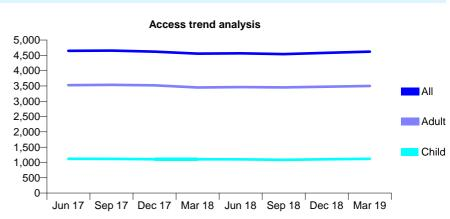
Q49 - Vital Signs At a Glance Contract Report for 661155/0001 - Year end March 2019

Name or company name	MR G REID	
Contract type name	GDS Contract	
Purpose of contract	General	
Contract start date	01/04/2006	
Contract end date		

18/19 Contracted general activity (UDA)	13,848
Carry forward general activity (UDA)	220
18/19 Contracted orthodontic activity (UOA)	0
Carry forward orthodontic activity (UOA)	0
Baseline contract value	£416,891.07

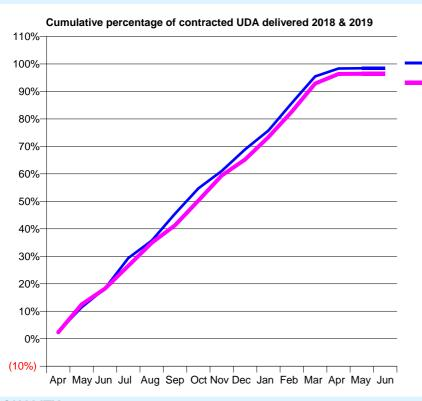
ACCESS*





2018

ACTIVITY



	Adjusted Scheduled Activ	ity (UDA)
Month	2018	2019
April	359	324
May	1,584	1,728
June	2,534	2,522
July	4,063	3,670
August	4,941	4,830
September	6,300	5,717
October	7,575	6,958
November	8,458	8,224
December	9,539	9,032
January	10,491	10,160
February	11,877	11,445
March	13,218	12,859
April	13,619	13,343
May	13,627	13,350
June	13,628	13,350

	Quantity	Base Number	Contract	AT	Region	England
% of FP17s for the same patient ID Re-attending within 3 months - Children	154	1,817	8.5%	10.0%	12.3%	11.8%
% of FP17s for the same patient ID Re-attending within 3 months - Adults	922	5,448	16.9%	14.3%	15.9%	15.7%
% of FP17s for the same patient ID Re-attending between 3 & 9 months - Children	1,135	1,817	62.5%	57.4%	60.2%	58.9%
% of FP17s for the same patient ID Re-attending between 3 & 9 months - Adults	3,242	5,448	59.5%	52.4%	53.0%	50.8%
% of FP17s for Band 1 Urgent Courses	324	7,263	4.5%	8.2%	9.1%	9.1%
% of FP17s Relating to Free Repair or Replacements	140	7,263	1.9%	1.1%	1.0%	0.8%
% of FP17s Relating to Continuations	161	7,263	2.2%	1.2%	1.0%	0.9%
% of Patients satisfied with the dentistry they have received	1	1	N/A	94.3%	93.2%	92.5%
% of Patients satisfied with the time they had to wait for an appointment	1	1	N/A	90.9%	88.1%	87.0%

^{*} This is based on patients treated on this contract for their most recent course of treatment.

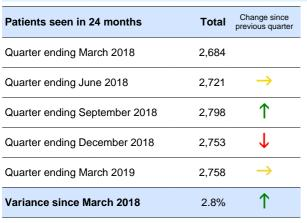


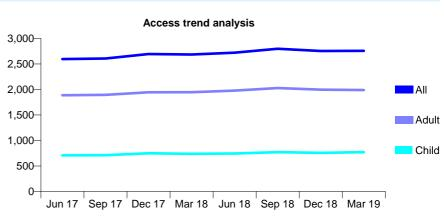
Q49 - Vital Signs At a Glance Contract Report for 674338/0001 - Year end March 2019

Name or company name	MRS LJ HUNTER
Contract type name	GDS Contract
Purpose of contract	General
Contract start date	01/04/2006
Contract end date	

18/19 Contracted general activity (UDA)	8,826
Carry forward general activity (UDA)	-2
18/19 Contracted orthodontic activity (UOA)	0
Carry forward orthodontic activity (UOA)	0
Baseline contract value	£248,404.20

ACCESS*

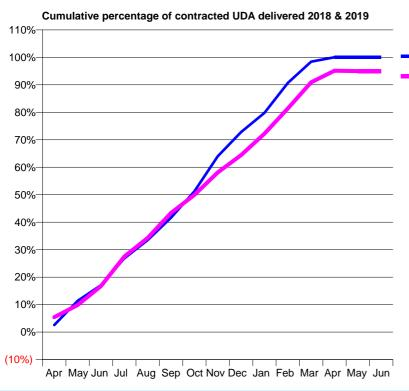




2018

2019

ACTIVITY



	Adjusted Scheduled Activity (UDA)				
Month	2018	2019			
April	228	481			
May	1,003	871			
June	1,510	1,477			
July	2,370	2,427			
August	2,956	3,027			
September	3,673	3,828			
October	4,519	4,408			
November	5,650	5,128			
December	6,423	5,683			
January	7,041	6,373			
February	8,003	7,182			
March	8,687	8,023			
April	8,827	8,395			
May	8,828	8,383			
June	8,828	8,383			

407.						
	Quantity	Base Number	Contract	AT	Region	England
% of FP17s for the same patient ID Re-attending within 3 months - Children	144	1,180	12.2%	10.0%	12.3%	11.8%
% of FP17s for the same patient ID Re-attending within 3 months - Adults	448	2,335	19.2%	14.3%	15.9%	15.7%
% of FP17s for the same patient ID Re-attending between 3 & 9 months - Children	659	1,180	55.8%	57.4%	60.2%	58.9%
% of FP17s for the same patient ID Re-attending between 3 & 9 months - Adults	1,085	2,335	46.5%	52.4%	53.0%	50.8%
% of FP17s for Band 1 Urgent Courses	223	3,599	6.2%	8.2%	9.1%	9.1%
% of FP17s Relating to Free Repair or Replacements	123	3,599	3.4%	1.1%	1.0%	0.8%
% of FP17s Relating to Continuations	58	3,599	1.6%	1.2%	1.0%	0.9%
% of Patients satisfied with the dentistry they have received	1	1	N/A	94.3%	93.2%	92.5%
% of Patients satisfied with the time they had to wait for an appointment	0	1	N/A	90.9%	88.1%	87.0%

^{*} This is based on patients treated on this contract for their most recent course of treatment.



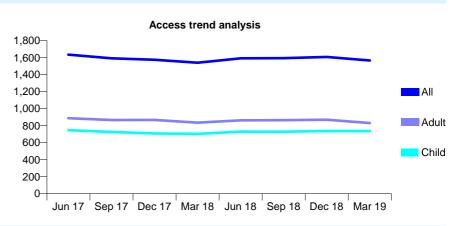
Q49 - Vital Signs At a Glance Contract Report for 676098/0001 - Year end March 2019

Name or company name	MR BS LIVERSIDGE
Contract type name	GDS Contract
Purpose of contract	General and Orthodontic
Contract start date	01/04/2006
Contract end date	

18/19 Contracted general activity (UDA)	6,054
Carry forward general activity (UDA)	0
18/19 Contracted orthodontic activity (UOA)	0
Carry forward orthodontic activity (UOA)	0
Baseline contract value	£157,926.48

ACCESS*

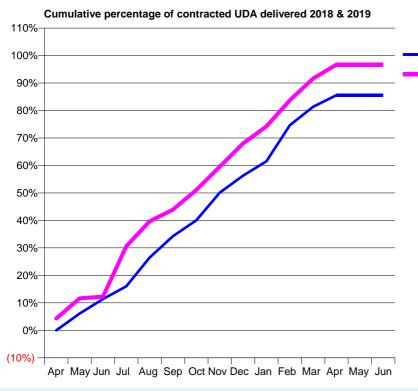
Patients seen in 24 months	Total	Change since previous quarter
Quarter ending March 2018	1,540	
Quarter ending June 2018	1,592	1
Quarter ending September 2018	1,594	\rightarrow
Quarter ending December 2018	1,608	\rightarrow
Quarter ending March 2019	1,567	1
Variance since March 2018	1.8%	\rightarrow



2018

2019

ACTIVITY



Adjusted Scheduled Activity (UDA)				
Month	2018	2019		
April	-2	260		
May	369	705		
June	688	741		
July	971	1,852		
August	1,606	2,403		
September	2,076	2,660		
October	2,424	3,094		
November	3,032	3,604		
December	3,407	4,117		
January	3,725	4,493		
February	4,518	5,068		
March	4,926	5,547		
April	5,181	5,853		
May	5,181	5,853		
June	5,181	5,853		

	Quantity	Base Number	Contract	AT	Region	England
% of FP17s for the same patient ID Re-attending within 3 months - Children	42	911	4.6%	10.0%	12.3%	11.8%
% of FP17s for the same patient ID Re-attending within 3 months - Adults	162	971	16.7%	14.3%	15.9%	15.7%
% of FP17s for the same patient ID Re-attending between 3 & 9 months - Children	430	911	47.2%	57.4%	60.2%	58.9%
% of FP17s for the same patient ID Re-attending between 3 & 9 months - Adults	371	971	38.2%	52.4%	53.0%	50.8%
% of FP17s for Band 1 Urgent Courses	77	1,905	4.0%	8.2%	9.1%	9.1%
% of FP17s Relating to Free Repair or Replacements	0	1,905	0.0%	1.1%	1.0%	0.8%
% of FP17s Relating to Continuations	0	1,905	0.0%	1.2%	1.0%	0.9%
% of Patients satisfied with the dentistry they have received	0	0	N/A	94.3%	93.2%	92.5%
% of Patients satisfied with the time they had to wait for an appointment	0	0	N/A	90.9%	88.1%	87.0%

^{*} This is based on patients treated on this contract for their most recent course of treatment.

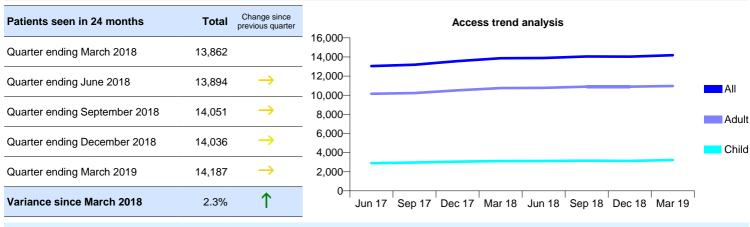


Q49 - Vital Signs At a Glance Contract Report for 678457/0001 - Year end March 2019

Name or company name	MR LA NIGHTINGALE
Contract type name	GDS Contract
Purpose of contract	General
Contract start date	01/04/2006
Contract end date	

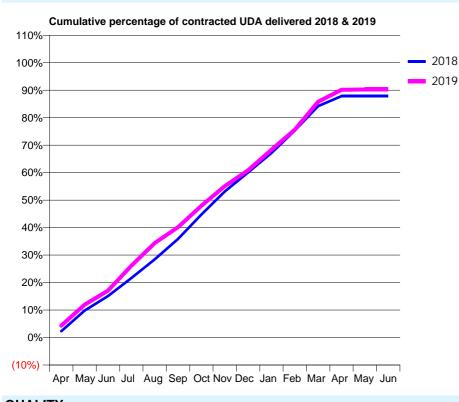
18/19 Contracted general activity (UDA)	47,798
Carry forward general activity (UDA)	0
18/19 Contracted orthodontic activity (UOA)	0
Carry forward orthodontic activity (UOA)	0
Baseline contract value	£1,145,514.45

ACCESS*



2019

ACTIVITY



Adjusted Scheduled Acti	vity (UDA)
2018	2019
1,090	2,069
4,686	5,716
7,206	8,150
10,340	12,488
13,583	16,435
17,155	19,188
21,391	22,922
25,391	26,330
28,712	29,086
32,086	32,654
35,997	36,163
40,246	41,019
41,984	43,082
41,987	43,137
41,988	43,141
	2018 1,090 4,686 7,206 10,340 13,583 17,155 21,391 25,391 28,712 32,086 35,997 40,246 41,984 41,987

QUALITY						
	Quantity	Base Number	Contract	AT	Region	England
% of FP17s for the same patient ID Re-attending within 3 months - Children	244	4,691	5.2%	10.0%	12.3%	11.8%
% of FP17s for the same patient ID Re-attending within 3 months - Adults	2,189	15,816	13.8%	14.3%	15.9%	15.7%
% of FP17s for the same patient ID Re-attending between 3 & 9 months - Children	2,808	4,691	59.9%	57.4%	60.2%	58.9%
% of FP17s for the same patient ID Re-attending between 3 & 9 months - Adults	9,195	15,816	58.1%	52.4%	53.0%	50.8%
% of FP17s for Band 1 Urgent Courses	1,503	20,377	7.4%	8.2%	9.1%	9.1%
% of FP17s Relating to Free Repair or Replacements	229	20,377	1.1%	1.1%	1.0%	0.8%
% of FP17s Relating to Continuations	356	20,377	1.7%	1.2%	1.0%	0.9%
% of Patients satisfied with the dentistry they have received	5	5	N/A	94.3%	93.2%	92.5%
% of Patients satisfied with the time they had to wait for an appointment	5	5	N/A	90.9%	88.1%	87.0%

^{*} This is based on patients treated on this contract for their most recent course of treatment.

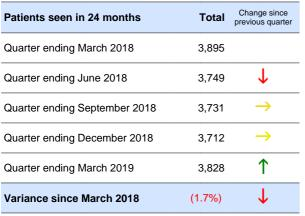


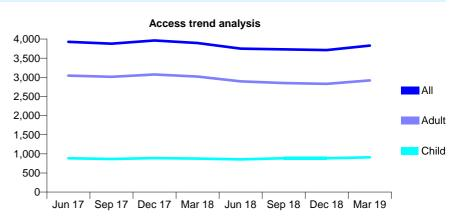
Q49 - Vital Signs At a Glance Contract Report for 688703/0001 - Year end March 2019

Name or company name	MR KA NIGHTINGALE
Contract type name	GDS Contract
Purpose of contract	General
Contract start date	01/04/2006
Contract end date	

18/19 Contracted general activity (UDA)	13,450
Carry forward general activity (UDA)	-200
18/19 Contracted orthodontic activity (UOA)	0
Carry forward orthodontic activity (UOA)	0
Baseline contract value	£320,092.34

ACCESS*

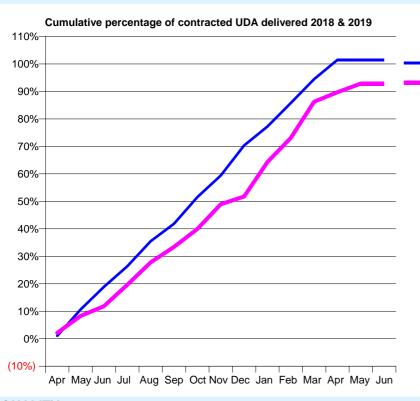




2018

2019

ACTIVITY



Adjusted Scheduled Activity (UDA)					
Month	2018	2019			
April	145	288			
May	1,430	1,116			
June	2,542	1,592			
July	3,545	2,643			
August	4,773	3,738			
September	5,625	4,495			
October	6,930	5,375			
November	7,987	6,581			
December	9,457	6,957			
January	10,387	8,647			
February	11,538	9,830			
March	12,705	11,601			
April	13,650	12,066			
May	13,650	12,490			
June	13,650	12,490			

	Quantity	Base Number	Contract	AT	Region	England
% of FP17s for the same patient ID Re-attending within 3 months - Children	60	1,067	5.6%	10.0%	12.3%	11.8%
% of FP17s for the same patient ID Re-attending within 3 months - Adults	377	3,150	12.0%	14.3%	15.9%	15.7%
% of FP17s for the same patient ID Re-attending between 3 & 9 months - Children	440	1,067	41.2%	57.4%	60.2%	58.9%
% of FP17s for the same patient ID Re-attending between 3 & 9 months - Adults	1,187	3,150	37.7%	52.4%	53.0%	50.8%
% of FP17s for Band 1 Urgent Courses	436	4,160	10.5%	8.2%	9.1%	9.1%
% of FP17s Relating to Free Repair or Replacements	26	4,160	0.6%	1.1%	1.0%	0.8%
% of FP17s Relating to Continuations	79	4,160	1.9%	1.2%	1.0%	0.9%
% of Patients satisfied with the dentistry they have received	6	6	N/A	94.3%	93.2%	92.5%
% of Patients satisfied with the time they had to wait for an appointment	6	6	N/A	90.9%	88.1%	87.0%

^{*} This is based on patients treated on this contract for their most recent course of treatment.

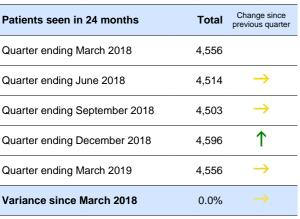


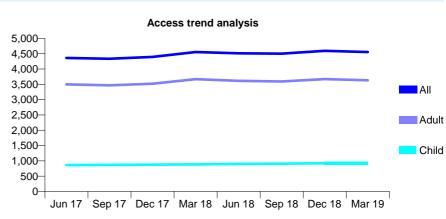
Q49 - Vital Signs At a Glance Contract Report for 688703/0005 - Year end March 2019

Name or company name	MR KA NIGHTINGALE
Contract type name	GDS Contract
Purpose of contract	General
Contract start date	29/11/2010
Contract end date	

18/19 Contracted general activity (UDA)	15,000
Carry forward general activity (UDA)	-147
18/19 Contracted orthodontic activity (UOA)	0
Carry forward orthodontic activity (UOA)	0
Baseline contract value	£389,212.02

ACCESS*

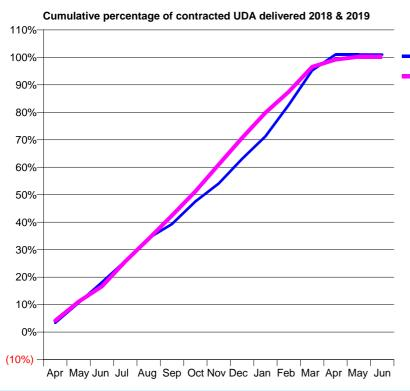




2018

2019

ACTIVITY



	Adjusted Scheduled Activ	ity (UDA)
Month	2018	2019
April	508	629
May	1,603	1,662
June	2,721	2,494
July	3,880	3,859
August	5,135	5,098
September	5,898	6,369
October	7,133	7,684
November	8,114	9,148
December	9,455	10,603
January	10,689	11,976
February	12,407	13,123
March	14,282	14,478
April	15,152	14,875
May	15,153	15,030
June	15,147	15,030

QUALITY

QO/LETT						
	Quantity	Base Number	Contract	AT	Region	England
% of FP17s for the same patient ID Re-attending within 3 months - Children	59	1,129	5.2%	10.0%	12.3%	11.8%
% of FP17s for the same patient ID Re-attending within 3 months - Adults	457	3,978	11.5%	14.3%	15.9%	15.7%
% of FP17s for the same patient ID Re-attending between 3 & 9 months - Children	529	1,129	46.9%	57.4%	60.2%	58.9%
% of FP17s for the same patient ID Re-attending between 3 & 9 months - Adults	1,609	3,978	40.4%	52.4%	53.0%	50.8%
% of FP17s for Band 1 Urgent Courses	536	5,045	10.6%	8.2%	9.1%	9.1%
% of FP17s Relating to Free Repair or Replacements	33	5,045	0.7%	1.1%	1.0%	0.8%
% of FP17s Relating to Continuations	75	5,045	1.5%	1.2%	1.0%	0.9%
% of Patients satisfied with the dentistry they have received	12	12	100.0%	94.3%	93.2%	92.5%
% of Patients satisfied with the time they had to wait for an appointment	12	12	100.0%	90.9%	88.1%	87.0%

^{*} This is based on patients treated on this contract for their most recent course of treatment.



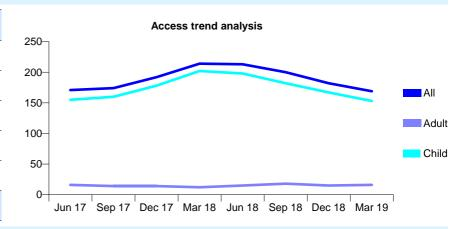
Q49 - Vital Signs At a Glance Contract Report for 701181/0001 - Year end March 2019

Name or company name	Bismillah Smile Studio
Contract type name	GDS Contract
Purpose of contract	General
Contract start date	01/06/2015
Contract end date	

18/19 Contracted general activity (UDA)	400
Carry forward general activity (UDA)	4
18/19 Contracted orthodontic activity (UOA)	0
Carry forward orthodontic activity (UOA)	0
Baseline contract value	£9,724.28

ACCESS*

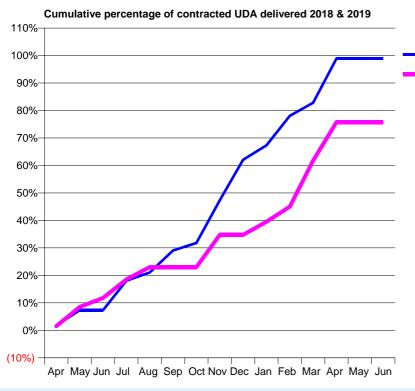
Patients seen in 24 months	Total	Change since previous quarter
Quarter ending March 2018	214	
Quarter ending June 2018	213	\rightarrow
Quarter ending September 2018	200	1
Quarter ending December 2018	182	1
Quarter ending March 2019	169	\
Variance since March 2018	(21.0%)	↓



2018

2019

ACTIVITY



Adjusted Scheduled Activity (UDA)			
Month	2018	2019	
April	7	6	
May	29	34	
June	29	47	
July	72	74	
August	84	92	
September	116	92	
October	127	92	
November	189	139	
December	248	139	
January	269	158	
February	312	180	
March	331	247	
April	396	303	
May	396	303	
June	396	303	

	Quantity	Base Number	Contract	AT	Region	England
% of FP17s for the same patient ID Re-attending within 3 months - Children	5	202	2.5%	10.0%	12.3%	11.8%
% of FP17s for the same patient ID Re-attending within 3 months - Adults	0	1	0.0%	14.3%	15.9%	15.7%
% of FP17s for the same patient ID Re-attending between 3 & 9 months - Children	114	202	56.4%	57.4%	60.2%	58.9%
% of FP17s for the same patient ID Re-attending between 3 & 9 months - Adults	0	1	0.0%	52.4%	53.0%	50.8%
% of FP17s for Band 1 Urgent Courses	0	184	0.0%	8.2%	9.1%	9.1%
% of FP17s Relating to Free Repair or Replacements	0	184	0.0%	1.1%	1.0%	0.8%
% of FP17s Relating to Continuations	0	184	0.0%	1.2%	1.0%	0.9%
% of Patients satisfied with the dentistry they have received	1	1	N/A	94.3%	93.2%	92.5%
% of Patients satisfied with the time they had to wait for an appointment	1	1	N/A	90.9%	88.1%	87.0%

^{*} This is based on patients treated on this contract for their most recent course of treatment.

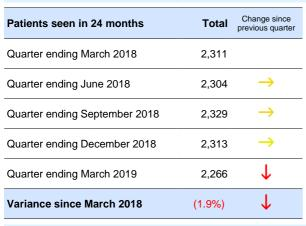


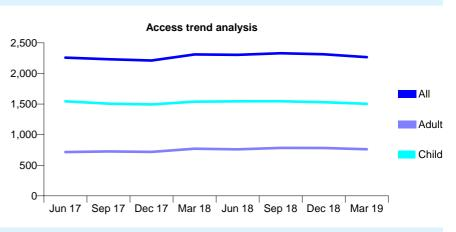
Q49 - Vital Signs At a Glance Contract Report for 729086/0001 - Year end March 2019

Name or company name	Fir Tree Dental Practice
Contract type name	GDS Contract
Purpose of contract	General and Orthodontic
Contract start date	01/04/2006
Contract end date	

18/19 Contracted general activity (UDA)	6,118
Carry forward general activity (UDA)	0
18/19 Contracted orthodontic activity (UOA)	0
Carry forward orthodontic activity (UOA)	0
Baseline contract value	£150,515.77

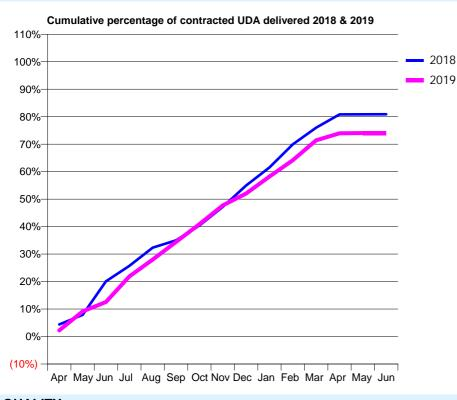
ACCESS*





2019

ACTIVITY



	Adjusted Scheduled Activi	ty (UDA)
Month	2018	2019
April	269	136
May	482	559
June	1,228	769
July	1,572	1,336
August	1,979	1,714
September	2,141	2,105
October	2,469	2,501
November	2,885	2,920
December	3,360	3,184
January	3,764	3,560
February	4,279	3,926
March	4,649	4,369
April	4,945	4,525
May	4,948	4,531
June	4,949	4,531
June	4,949	4,531

QUALITY						
	Quantity	Base Number	Contract	AT	Region	England
% of FP17s for the same patient ID Re-attending within 3 months - Children	201	2,398	8.4%	10.0%	12.3%	11.8%
% of FP17s for the same patient ID Re-attending within 3 months - Adults	118	818	14.4%	14.3%	15.9%	15.7%
% of FP17s for the same patient ID Re-attending between 3 $&9$ months - Children	1,572	2,398	65.6%	57.4%	60.2%	58.9%
% of FP17s for the same patient ID Re-attending between 3 $&9$ months - Adults	441	818	53.9%	52.4%	53.0%	50.8%
% of FP17s for Band 1 Urgent Courses	176	3,056	5.8%	8.2%	9.1%	9.1%
% of FP17s Relating to Free Repair or Replacements	1	3,056	0.0%	1.1%	1.0%	0.8%
% of FP17s Relating to Continuations	2	3,056	0.1%	1.2%	1.0%	0.9%
% of Patients satisfied with the dentistry they have received	0	0	N/A	94.3%	93.2%	92.5%
% of Patients satisfied with the time they had to wait for an appointment	0	0	N/A	90.9%	88.1%	87.0%

^{*} This is based on patients treated on this contract for their most recent course of treatment.

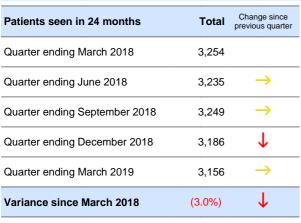


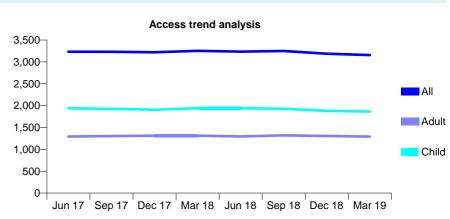
Q49 - Vital Signs At a Glance Contract Report for 729566/0001 - Year end March 2019

Name or company name	Mr A J Dixon
Contract type name	GDS Contract
Purpose of contract	General and Orthodontic
Contract start date	01/04/2006
Contract end date	

18/19 Contracted general activity (UDA)	8,408
Carry forward general activity (UDA)	0
18/19 Contracted orthodontic activity (UOA)	539
Carry forward orthodontic activity (UOA)	0
Baseline contract value	£246,699.59

ACCESS*

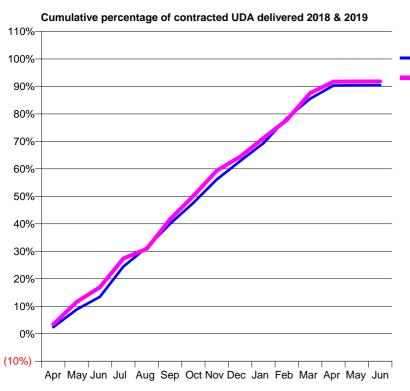




2018

2019

ACTIVITY



	Adjusted Scheduled Activ	ity (UDA)
Month	2018	2019
April	205	286
May	768	973
June	1,170	1,423
July	2,126	2,300
August	2,730	2,596
September	3,481	3,500
October	4,148	4,214
November	4,888	4,990
December	5,470	5,415
January	6,035	5,985
February	6,831	6,543
March	7,449	7,361
April	7,864	7,711
May	7,873	7,719
June	7,874	7,720

QUALITY

	Quantity	Base Number	Contract	AT	Region	England
% of FP17s for the same patient ID Re-attending within 3 months - Children	213	2,801	7.6%	10.0%	12.3%	11.8%
% of FP17s for the same patient ID Re-attending within 3 months - Adults	212	1,545	13.7%	14.3%	15.9%	15.7%
% of FP17s for the same patient ID Re-attending between 3 & 9 months - Children	1,772	2,801	63.3%	57.4%	60.2%	58.9%
% of FP17s for the same patient ID Re-attending between 3 & 9 months - Adults	850	1,545	55.0%	52.4%	53.0%	50.8%
% of FP17s for Band 1 Urgent Courses	206	4,226	4.9%	8.2%	9.1%	9.1%
% of FP17s Relating to Free Repair or Replacements	3	4,226	0.1%	1.1%	1.0%	0.8%
% of FP17s Relating to Continuations	1	4,226	0.0%	1.2%	1.0%	0.9%
% of Patients satisfied with the dentistry they have received	0	0	N/A	94.3%	93.2%	92.5%
% of Patients satisfied with the time they had to wait for an appointment	0	0	N/A	90.9%	88.1%	87.0%

^{*} This is based on patients treated on this contract for their most recent course of treatment.



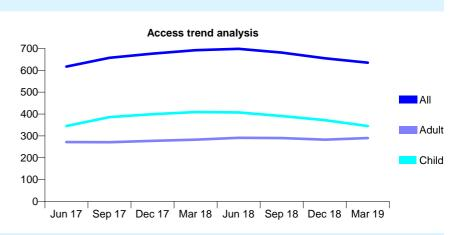
Q49 - Vital Signs At a Glance Contract Report for 730661/0001 - Year end March 2019

Name or company name	MR PH COULTHARD
Contract type name	GDS Contract
Purpose of contract	General
Contract start date	01/04/2006
Contract end date	

18/19 Contracted general activity (UDA)	1,280
Carry forward general activity (UDA)	35
18/19 Contracted orthodontic activity (UOA)	0
Carry forward orthodontic activity (UOA)	0
Baseline contract value	£31,246.59

ACCESS*

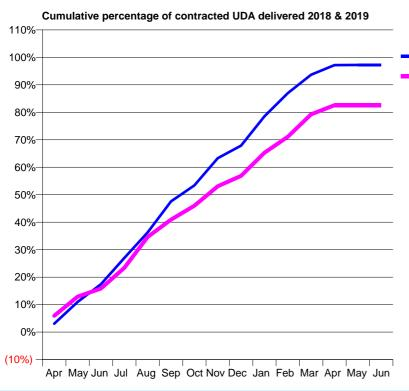
Patients seen in 24 months	Total	Change since previous quarter
Quarter ending March 2018	692	
Quarter ending June 2018	698	\rightarrow
Quarter ending September 2018	681	→
Quarter ending December 2018	655	→
Quarter ending March 2019	635	→
Variance since March 2018	(8.2%)	↓



2018

2019

ACTIVITY



	Adjusted Scheduled Activ	ity (UDA)
Month	2018	2019
April	39	76
May	141	165
June	223	203
July	345	300
August	465	443
September	609	524
October	683	589
November	810	680
December	869	728
January	1,005	836
February	1,113	910
March	1,199	1,015
April	1,243	1,057
May	1,245	1,057
June	1,245	1,057

QO/LETT						
	Quantity	Base Number	Contract	AT	Region	England
% of FP17s for the same patient ID Re-attending within 3 months - Children		566	5.3%	10.0%	12.3%	11.8%
% of FP17s for the same patient ID Re-attending within 3 months - Adults	11	297	3.7%	14.3%	15.9%	15.7%
% of FP17s for the same patient ID Re-attending between 3 & 9 months - Children	405	566	71.6%	57.4%	60.2%	58.9%
% of FP17s for the same patient ID Re-attending between 3 & 9 months - Adults		297	47.5%	52.4%	53.0%	50.8%
% of FP17s for Band 1 Urgent Courses	40	858	4.7%	8.2%	9.1%	9.1%
% of FP17s Relating to Free Repair or Replacements	0	858	0.0%	1.1%	1.0%	0.8%
% of FP17s Relating to Continuations	0	858	0.0%	1.2%	1.0%	0.9%
% of Patients satisfied with the dentistry they have received	0	0	N/A	94.3%	93.2%	92.5%
% of Patients satisfied with the time they had to wait for an appointment	0	0	N/A	90.9%	88.1%	87.0%

^{*} This is based on patients treated on this contract for their most recent course of treatment.



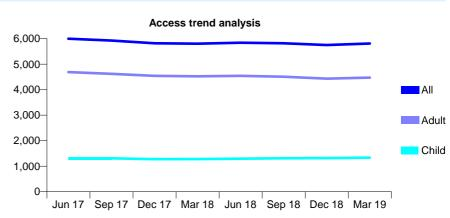
Q49 - Vital Signs At a Glance Contract Report for 730696/0001 - Year end March 2019

Name or company name	Pearsons Dental Practice Partnership
Contract type name	GDS Contract
Purpose of contract	General and Orthodontic
Contract start date	01/04/2006
Contract end date	

18/19 Contracted general activity (UDA)	19,603
Carry forward general activity (UDA)	0
18/19 Contracted orthodontic activity (UOA)	0
Carry forward orthodontic activity (UOA)	0
Baseline contract value	£490,209.34

ACCESS*

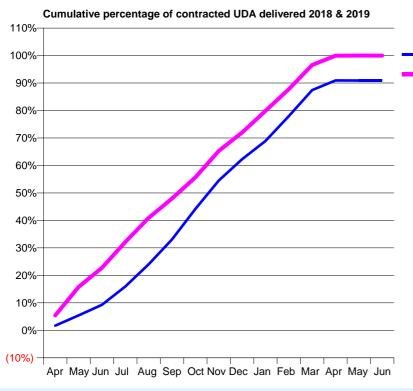




2018

2019

ACTIVITY



	Adjusted Scheduled Acti	vity (UDA)
Month	2018	2019
April	328	1,062
May	1,043	3,098
June	1,774	4,467
July	3,050	6,300
August	4,590	8,023
September	6,315	9,404
October	8,436	10,916
November	10,415	12,795
December	11,894	14,107
January	13,160	15,655
February	14,893	17,203
March	16,699	18,924
April	17,370	19,587
May	17,369	19,602
June	17,363	19,597

	Quantity	Base Number	Contract	AT	Region	England
% of FP17s for the same patient ID Re-attending within 3 months - Children		2,393	5.0%	10.0%	12.3%	11.8%
% of FP17s for the same patient ID Re-attending within 3 months - Adults		8,219	13.6%	14.3%	15.9%	15.7%
% of FP17s for the same patient ID Re-attending between 3 & 9 months - Children	1,811	2,393	75.7%	57.4%	60.2%	58.9%
% of FP17s for the same patient ID Re-attending between 3 & 9 months - Adults		8,219	75.0%	52.4%	53.0%	50.8%
% of FP17s for Band 1 Urgent Courses		10,624	3.1%	8.2%	9.1%	9.1%
% of FP17s Relating to Free Repair or Replacements	283	10,624	2.7%	1.1%	1.0%	0.8%
% of FP17s Relating to Continuations	201	10,624	1.9%	1.2%	1.0%	0.9%
% of Patients satisfied with the dentistry they have received	4	4	N/A	94.3%	93.2%	92.5%
% of Patients satisfied with the time they had to wait for an appointment	4	4	N/A	90.9%	88.1%	87.0%

^{*} This is based on patients treated on this contract for their most recent course of treatment.

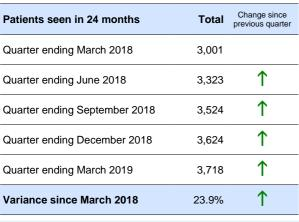


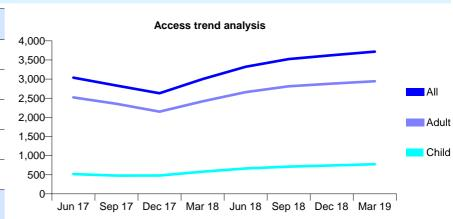
Q49 - Vital Signs At a Glance Contract Report for 736473/0001 - Year end March 2019

Name or company name	Westmount Dental Surgery Jarrow
Contract type name	GDS Contract
Purpose of contract	General and Orthodontic
Contract start date	01/04/2006
Contract and data	

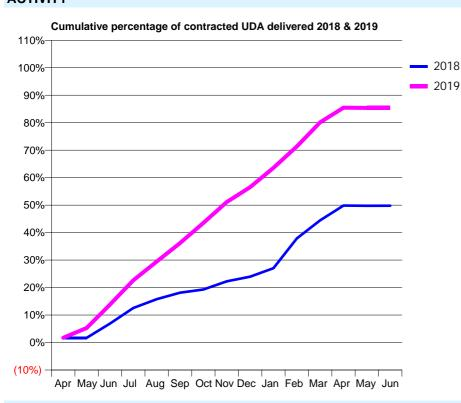
18/19 Contracted general activity (UDA)	18,335
Carry forward general activity (UDA)	0
18/19 Contracted orthodontic activity (UOA)	0
Carry forward orthodontic activity (UOA)	0
Baseline contract value	£553,210.05

ACCESS*





ACTIVITY



	Adjusted Scheduled Activity (UDA)				
Month	2018	2019			
April	219	319			
May	219	970			
June	878	2,528			
July	1,600	4,156			
August	2,009	5,404			
September	2,314	6,637			
October	2,462	7,982			
November	2,839	9,373			
December	3,054	10,359			
January	3,448	11,656			
February	4,827	13,079			
March	5,665	14,692			
April	6,353	15,668			
May	6,344	15,652			
June	6,347	15,653			

QUALITY						
	Quantity	Base Number	Contract	AT	Region	England
% of FP17s for the same patient ID Re-attending within 3 months - Children		1,260	9.0%	10.0%	12.3%	11.8%
% of FP17s for the same patient ID Re-attending within 3 months - Adults	751	4,499	16.7%	14.3%	15.9%	15.7%
% of FP17s for the same patient ID Re-attending between 3 & 9 months - Children		1,260	43.3%	57.4%	60.2%	58.9%
% of FP17s for the same patient ID Re-attending between 3 & 9 months - Adults		4,499	39.4%	52.4%	53.0%	50.8%
% of FP17s for Band 1 Urgent Courses		5,806	10.0%	8.2%	9.1%	9.1%
% of FP17s Relating to Free Repair or Replacements		5,806	1.9%	1.1%	1.0%	0.8%
% of FP17s Relating to Continuations		5,806	1.2%	1.2%	1.0%	0.9%
% of Patients satisfied with the dentistry they have received		0	N/A	94.3%	93.2%	92.5%
% of Patients satisfied with the time they had to wait for an appointment	0	0	N/A	90.9%	88.1%	87.0%

^{*} This is based on patients treated on this contract for their most recent course of treatment.



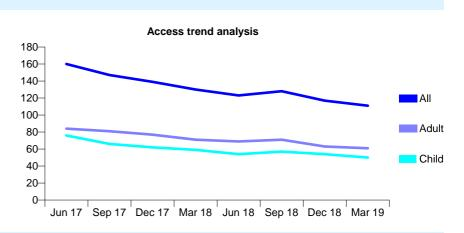
Q49 - Vital Signs At a Glance Contract Report for 737798/0001 - Year end March 2019

Name or company name	MR AR GREENWOOD
Contract type name	GDS Contract
Purpose of contract	General
Contract start date	01/04/2006
Contract end date	

18/19 Contracted general activity (UDA)	400
Carry forward general activity (UDA)	0
18/19 Contracted orthodontic activity (UOA)	0
Carry forward orthodontic activity (UOA)	0
Baseline contract value	£10,177.72

ACCESS*

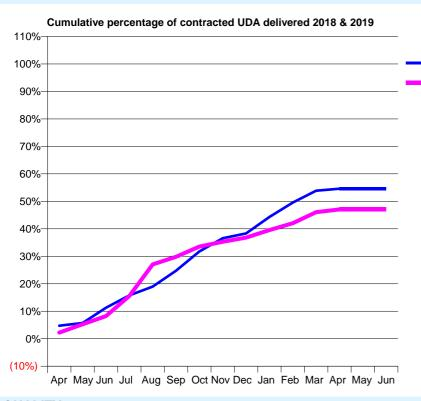
Patients seen in 24 months	Total	Change since previous quarter
Quarter ending March 2018	130	
Quarter ending June 2018	123	1
Quarter ending September 2018	128	1
Quarter ending December 2018	117	1
Quarter ending March 2019	111	1
Variance since March 2018	(14.6%)	↓



2018

2019

ACTIVITY



Adjusted Scheduled Activity (UDA)			
Month	2018	2019	
April	19	9	
May	23	21	
June	45	33	
July	63	62	
August	76	108	
September	99	119	
October	127	134	
November	146	141	
December	153	147	
January	177	158	
February	198	168	
March	215	184	
April	218	188	
May	218	188	
June	218	188	

QUALITY

	Quantity	Base Number	Contract	AT	Region	England
% of FP17s for the same patient ID Re-attending within 3 months - Children	1	69	1.4%	10.0%	12.3%	11.8%
% of FP17s for the same patient ID Re-attending within 3 months - Adults	3	66	4.5%	14.3%	15.9%	15.7%
% of FP17s for the same patient ID Re-attending between 3 & 9 months - Children	29	69	42.0%	57.4%	60.2%	58.9%
% of FP17s for the same patient ID Re-attending between 3 & 9 months - Adults	33	66	50.0%	52.4%	53.0%	50.8%
% of FP17s for Band 1 Urgent Courses	1	136	0.7%	8.2%	9.1%	9.1%
% of FP17s Relating to Free Repair or Replacements	0	136	0.0%	1.1%	1.0%	0.8%
% of FP17s Relating to Continuations	0	136	0.0%	1.2%	1.0%	0.9%
% of Patients satisfied with the dentistry they have received	0	0	N/A	94.3%	93.2%	92.5%
% of Patients satisfied with the time they had to wait for an appointment	0	0	N/A	90.9%	88.1%	87.0%

^{*} This is based on patients treated on this contract for their most recent course of treatment.

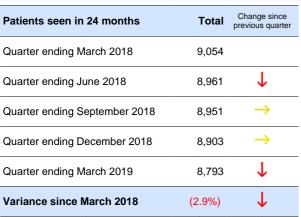


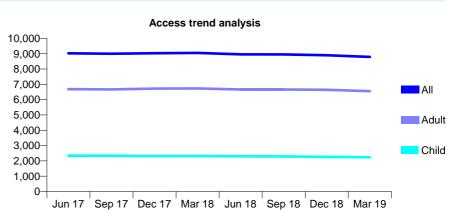
Q49 - Vital Signs At a Glance Contract Report for 737917/0001 - Year end March 2019

Name or company name	MR DS SOMAL
Contract type name	GDS Contract
Purpose of contract	General
Contract start date	01/04/2006
Contract end date	

18/19 Contracted general activity (UDA)	19,383
Carry forward general activity (UDA)	0
18/19 Contracted orthodontic activity (UOA)	0
Carry forward orthodontic activity (UOA)	0
Baseline contract value	£601,124.03

ACCESS*

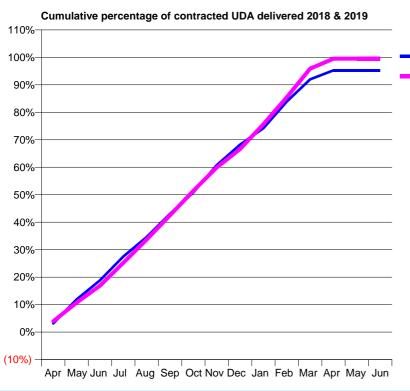




2018

2019

ACTIVITY



Adjusted Scheduled Activity (UDA)			
Month	2018	2019	
April	615	763	
May	2,307	2,082	
June	3,651	3,273	
July	5,332	4,887	
August	6,709	6,526	
September	8,348	8,237	
October	9,856	9,967	
November	11,783	11,615	
December	13,226	12,915	
January	14,385	14,667	
February	16,264	16,567	
March	17,827	18,589	
April	18,462	19,287	
May	18,462	19,291	
June	18,467	19,291	

QUALITY

QO/LETT						
	Quantity	Base Number	Contract	AT	Region	England
% of FP17s for the same patient ID Re-attending within 3 months - Children	233	3,283	7.1%	10.0%	12.3%	11.8%
% of FP17s for the same patient ID Re-attending within 3 months - Adults	1,164	8,255	14.1%	14.3%	15.9%	15.7%
% of FP17s for the same patient ID Re-attending between 3 & 9 months - Children	1,924	3,283	58.6%	57.4%	60.2%	58.9%
% of FP17s for the same patient ID Re-attending between 3 & 9 months - Adults	3,778	8,255	45.8%	52.4%	53.0%	50.8%
% of FP17s for Band 1 Urgent Courses	1,350	10,963	12.3%	8.2%	9.1%	9.1%
% of FP17s Relating to Free Repair or Replacements	102	10,963	0.9%	1.1%	1.0%	0.8%
% of FP17s Relating to Continuations	55	10,963	0.5%	1.2%	1.0%	0.9%
% of Patients satisfied with the dentistry they have received	7	8	N/A	94.3%	93.2%	92.5%
% of Patients satisfied with the time they had to wait for an appointment	8	8	N/A	90.9%	88.1%	87.0%

^{*} This is based on patients treated on this contract for their most recent course of treatment.



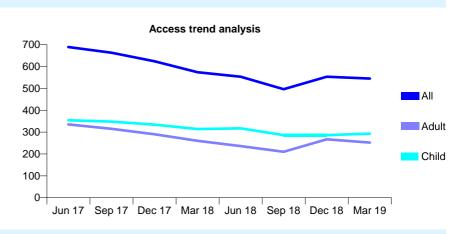
Q49 - Vital Signs At a Glance Contract Report for 740950/0001 - Year end March 2019

Name or company name	MR PN JACKSON
Contract type name	GDS Contract
Purpose of contract	General
Contract start date	01/04/2006
Contract end date	

18/19 Contracted general activity (UDA)	1,932
Carry forward general activity (UDA)	0
18/19 Contracted orthodontic activity (UOA)	0
Carry forward orthodontic activity (UOA)	0
Baseline contract value	£49,277.11

ACCESS*

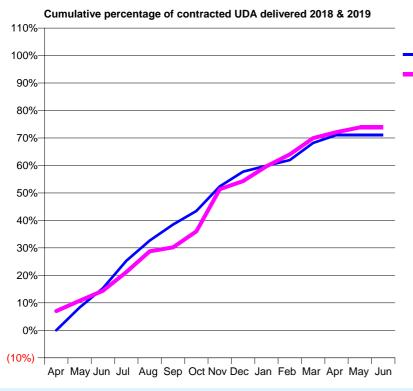
Patients seen in 24 months	Total	Change since previous quarter
Quarter ending March 2018	574	
Quarter ending June 2018	553	1
Quarter ending September 2018	496	1
Quarter ending December 2018	553	1
Quarter ending March 2019	545	1
Variance since March 2018	(5.1%)	\



2018

2019

ACTIVITY



	Adjusted Scheduled Activ	ity (UDA)
Month	2018	2019
April	0	135
May	160	208
June	296	278
July	489	409
August	631	556
September	743	583
October	840	696
November	1,012	992
December	1,116	1,049
January	1,157	1,153
February	1,197	1,237
March	1,317	1,351
April	1,373	1,393
May	1,373	1,426
June	1,373	1,426

	Quantity	Base Number	Contract	AT	Region	England
% of FP17s for the same patient ID Re-attending within 3 months - Children	13	418	3.1%	10.0%	12.3%	11.8%
% of FP17s for the same patient ID Re-attending within 3 months - Adults	29	376	7.7%	14.3%	15.9%	15.7%
% of FP17s for the same patient ID Re-attending between 3 & 9 months - Children	237	418	56.7%	57.4%	60.2%	58.9%
% of FP17s for the same patient ID Re-attending between 3 & 9 months - Adults	121	376	32.2%	52.4%	53.0%	50.8%
% of FP17s for Band 1 Urgent Courses	72	777	9.3%	8.2%	9.1%	9.1%
% of FP17s Relating to Free Repair or Replacements	2	777	0.3%	1.1%	1.0%	0.8%
% of FP17s Relating to Continuations	3	777	0.4%	1.2%	1.0%	0.9%
% of Patients satisfied with the dentistry they have received	1	1	N/A	94.3%	93.2%	92.5%
% of Patients satisfied with the time they had to wait for an appointment	1	1	N/A	90.9%	88.1%	87.0%

^{*} This is based on patients treated on this contract for their most recent course of treatment.

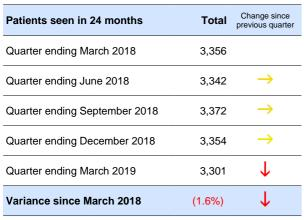


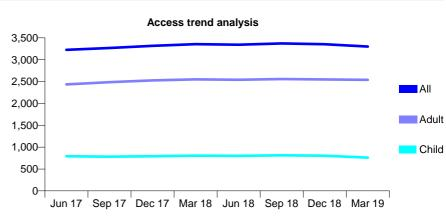
Q49 - Vital Signs At a Glance Contract Report for 740950/0002 - Year end March 2019

Name or company name	MR PN JACKSON
Contract type name	GDS Contract
Purpose of contract	General
Contract start date	01/04/2006
Contract end date	

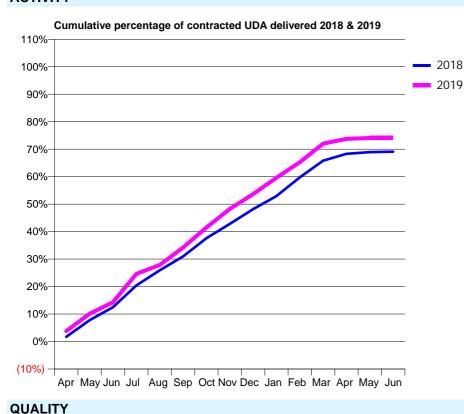
18/19 Contracted general activity (UDA)	13,302
Carry forward general activity (UDA)	0
18/19 Contracted orthodontic activity (UOA)	0
Carry forward orthodontic activity (UOA)	0
Baseline contract value	£320,491.46

ACCESS*





ACTIVITY



	Adjusted Scheduled Activ	ity (UDA)
Month	2018	2019
April	229	505
May	1,034	1,348
June	1,662	1,898
July	2,712	3,271
August	3,445	3,707
September	4,116	4,547
October	4,999	5,520
November	5,694	6,417
December	6,406	7,133
January	7,043	7,928
February	7,945	8,678
March	8,752	9,580
April	9,085	9,810
May	9,165	9,855
June	9,191	9,855

Quantity **Base Number** Contract ΑT Region **England** 10.0% % of FP17s for the same patient ID Re-attending within 3 months - Children 3.7% 12.3% 11.8% 44 1,186 % of FP17s for the same patient ID Re-attending within 3 months - Adults 429 3,821 11.2% 14.3% 15.9% 15.7% % of FP17s for the same patient ID Re-attending between 3 $\&\,9$ months - Children 771 1,186 65.0% 57.4% 60.2% 58.9% 53.0% % of FP17s for the same patient ID Re-attending between 3 & 9 months - Adults 61.7% 52.4% 50.8% 2,356 3,821 % of FP17s for Band 1 Urgent Courses 319 5,000 6.4% 8.2% 9.1% 9.1% % of FP17s Relating to Free Repair or Replacements 53 5,000 1.1% 1.1% 1.0% 0.8% % of FP17s Relating to Continuations 14 5.000 0.3% 1.2% 1.0% 0.9% % of Patients satisfied with the dentistry they have received N/A 94.3% 93.2% 92.5% 1 % of Patients satisfied with the time they had to wait for an appointment 1 N/A 90.9% 88.1% 87.0%

^{*} This is based on patients treated on this contract for their most recent course of treatment.

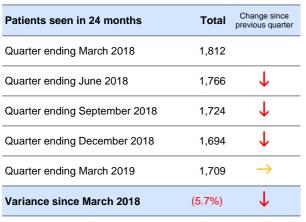


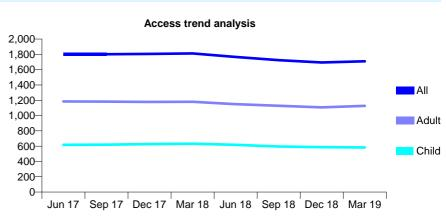
Q49 - Vital Signs At a Glance Contract Report for 749141/0001 - Year end March 2019

Name or company name	MRS LK CAVE
Contract type name	GDS Contract
Purpose of contract	General
Contract start date	01/04/2006
Contract end date	

18/19 Contracted general activity (UDA)	5,333
Carry forward general activity (UDA)	-65
18/19 Contracted orthodontic activity (UOA)	0
Carry forward orthodontic activity (UOA)	0
Baseline contract value	£152,476.78

ACCESS*

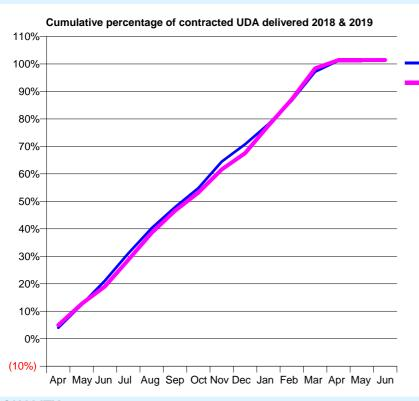




2018

2019

ACTIVITY



	Adjusted Scheduled Activ	ity (UDA)
Month	2018	2019
April	213	264
May	661	676
June	1,127	1,015
July	1,656	1,530
August	2,148	2,054
September	2,552	2,483
October	2,924	2,835
November	3,438	3,286
December	3,774	3,601
January	4,166	4,136
February	4,623	4,648
March	5,182	5,247
April	5,396	5,406
May	5,398	5,406
June	5,398	5,409

	Quantity	Base Number	Contract	AT	Region	England
% of FP17s for the same patient ID Re-attending within 3 months - Children	131	1,000	13.1%	10.0%	12.3%	11.8%
% of FP17s for the same patient ID Re-attending within 3 months - Adults	318	1,640	19.4%	14.3%	15.9%	15.7%
% of FP17s for the same patient ID Re-attending between 3 & 9 months - Children	654	1,000	65.4%	57.4%	60.2%	58.9%
% of FP17s for the same patient ID Re-attending between 3 & 9 months - Adults	869	1,640	53.0%	52.4%	53.0%	50.8%
% of FP17s for Band 1 Urgent Courses	66	2,628	2.5%	8.2%	9.1%	9.1%
% of FP17s Relating to Free Repair or Replacements	5	2,628	0.2%	1.1%	1.0%	0.8%
% of FP17s Relating to Continuations	20	2,628	0.8%	1.2%	1.0%	0.9%
% of Patients satisfied with the dentistry they have received	2	2	N/A	94.3%	93.2%	92.5%
% of Patients satisfied with the time they had to wait for an appointment	2	2	N/A	90.9%	88.1%	87.0%

^{*} This is based on patients treated on this contract for their most recent course of treatment.

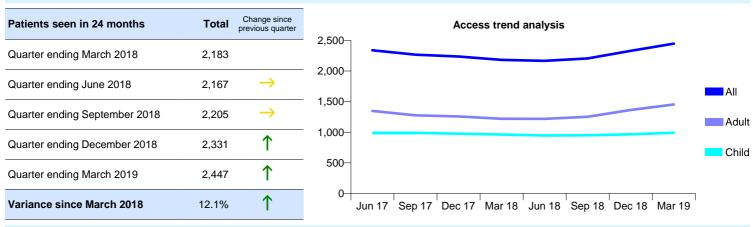


Q49 - Vital Signs At a Glance Contract Report for 751847/0001 - Year end March 2019

Name or company name	MR TB JUKES
Contract type name	GDS Contract
Purpose of contract	General
Contract start date	01/04/2006
Contract end date	

18/19 Contracted general activity (UDA)	10,962
Carry forward general activity (UDA)	0
18/19 Contracted orthodontic activity (UOA)	0
Carry forward orthodontic activity (UOA)	0
Baseline contract value	£287,940.56

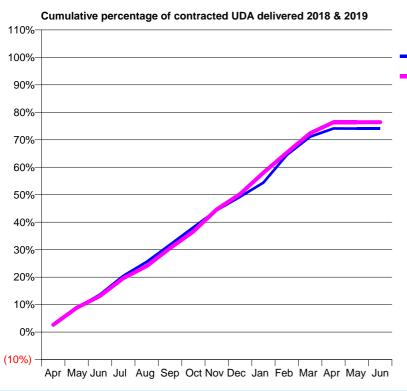
ACCESS*



2018

2019

ACTIVITY



	Adjusted Scheduled Activ	ity (UDA)
Month	2018	2019
April	308	293
May	958	970
June	1,499	1,441
July	2,246	2,149
August	2,806	2,636
September	3,488	3,348
October	4,182	4,015
November	4,864	4,896
December	5,397	5,509
January	5,966	6,362
February	7,067	7,161
March	7,793	7,934
April	8,122	8,372
May	8,121	8,372
June	8,120	8,375

QUALITY

46.1						
	Quantity	Base Number	Contract	AT	Region	England
% of FP17s for the same patient ID Re-attending within 3 months - Children	81	1,317	6.2%	10.0%	12.3%	11.8%
% of FP17s for the same patient ID Re-attending within 3 months - Adults	589	2,183	27.0%	14.3%	15.9%	15.7%
% of FP17s for the same patient ID Re-attending between 3 & 9 months - Children	685	1,317	52.0%	57.4%	60.2%	58.9%
% of FP17s for the same patient ID Re-attending between 3 & 9 months - Adults	874	2,183	40.0%	52.4%	53.0%	50.8%
% of FP17s for Band 1 Urgent Courses	193	3,527	5.5%	8.2%	9.1%	9.1%
% of FP17s Relating to Free Repair or Replacements	26	3,527	0.7%	1.1%	1.0%	0.8%
% of FP17s Relating to Continuations	4	3,527	0.1%	1.2%	1.0%	0.9%
% of Patients satisfied with the dentistry they have received	1	1	N/A	94.3%	93.2%	92.5%
% of Patients satisfied with the time they had to wait for an appointment	1	1	N/A	90.9%	88.1%	87.0%

^{*} This is based on patients treated on this contract for their most recent course of treatment.



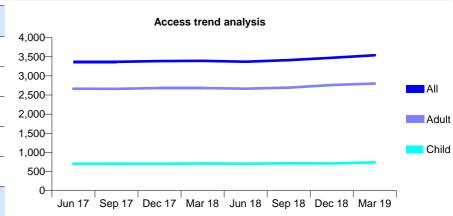
Q49 - Vital Signs At a Glance Contract Report for 754722/0001 - Year end March 2019

Name or company name	MR K ROBSON
Contract type name	GDS Contract
Purpose of contract	General
Contract start date	01/08/2011
Contract end date	

18/19 Contracted general activity (UDA)	11,992
Carry forward general activity (UDA)	187
18/19 Contracted orthodontic activity (UOA)	0
Carry forward orthodontic activity (UOA)	0
Baseline contract value	£319,810.91

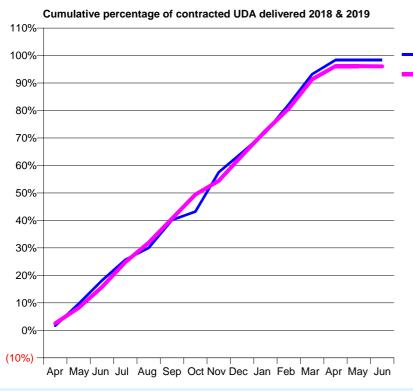
ACCESS*

Patients seen in 24 months	Total	Change since previous quarter
Quarter ending March 2018	3,395	
Quarter ending June 2018	3,370	\rightarrow
Quarter ending September 2018	3,412	\rightarrow
Quarter ending December 2018	3,473	\rightarrow
Quarter ending March 2019	3,540	\rightarrow
Variance since March 2018	4.3%	1



2019

ACTIVITY



Adjusted Scheduled Activity (UDA)				
Month	2018	2019		
April	194	308		
May	1,106	978		
June	2,079	1,887		
July	2,946	2,974		
August	3,439	3,825		
September	4,604	4,874		
October	4,953	5,925		
November	6,593	6,525		
December	7,416	7,630		
January	8,259	8,697		
February	9,428	9,679		
March	10,682	10,953		
April	11,276	11,532		
May	11,276	11,532		
June	11,276	11,520		

	Quantity	Base Number	Contract	AT	Region	England
% of FP17s for the same patient ID Re-attending within 3 months - Children	62	1,084	5.7%	10.0%	12.3%	11.8%
% of FP17s for the same patient ID Re-attending within 3 months - Adults	689	4,304	16.0%	14.3%	15.9%	15.7%
% of FP17s for the same patient ID Re-attending between 3 & 9 months - Children	679	1,084	62.6%	57.4%	60.2%	58.9%
% of FP17s for the same patient ID Re-attending between 3 & 9 months - Adults	2,484	4,304	57.7%	52.4%	53.0%	50.8%
% of FP17s for Band 1 Urgent Courses	319	5,443	5.9%	8.2%	9.1%	9.1%
% of FP17s Relating to Free Repair or Replacements	69	5,443	1.3%	1.1%	1.0%	0.8%
% of FP17s Relating to Continuations	43	5,443	0.8%	1.2%	1.0%	0.9%
% of Patients satisfied with the dentistry they have received	2	2	N/A	94.3%	93.2%	92.5%
% of Patients satisfied with the time they had to wait for an appointment	2	2	N/A	90.9%	88.1%	87.0%

^{*} This is based on patients treated on this contract for their most recent course of treatment.



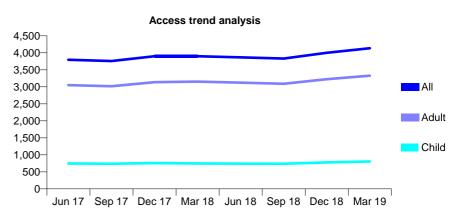
Q49 - Vital Signs At a Glance Contract Report for 761028/0001 - Year end March 2019

Name or company name	Mr Amit Nayyar
Contract type name	GDS Contract
Purpose of contract	General
Contract start date	01/04/2006
Contract end date	

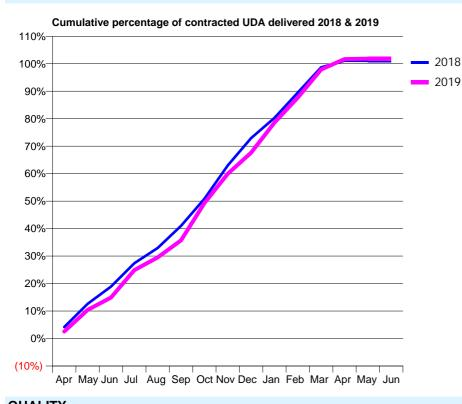
18/19 Contracted general activity (UDA)	10,751
Carry forward general activity (UDA)	-114
18/19 Contracted orthodontic activity (UOA)	0
Carry forward orthodontic activity (UOA)	0
Baseline contract value	£333,735.33

ACCESS*

Patients seen in 24 months	Total	Change since previous quarter
Quarter ending March 2018	3,900	
Quarter ending June 2018	3,867	\rightarrow
Quarter ending September 2018	3,832	\rightarrow
Quarter ending December 2018	4,001	1
Quarter ending March 2019	4,134	1
Variance since March 2018	6.0%	1



ACTIVITY



	Adjusted Scheduled Acti	vity (UDA)
Month	2018	2019
April	450	274
May	1,359	1,121
June	2,031	1,602
July	2,943	2,675
August	3,543	3,174
September	4,408	3,842
October	5,465	5,297
November	6,771	6,446
December	7,840	7,267
January	8,632	8,447
February	9,624	9,424
March	10,608	10,524
April	10,867	10,933
May	10,865	10,945
June	10,865	10,945
		•

QUALITY						
	Quantity	Base Number	Contract	AT	Region	England
% of FP17s for the same patient ID Re-attending within 3 months - Children	83	1,269	6.5%	10.0%	12.3%	11.8%
% of FP17s for the same patient ID Re-attending within 3 months - Adults	677	4,873	13.9%	14.3%	15.9%	15.7%
% of FP17s for the same patient ID Re-attending between 3 & 9 months - Children	807	1,269	63.6%	57.4%	60.2%	58.9%
% of FP17s for the same patient ID Re-attending between 3 & 9 months - Adults	2,486	4,873	51.0%	52.4%	53.0%	50.8%
% of FP17s for Band 1 Urgent Courses	550	6,257	8.8%	8.2%	9.1%	9.1%
% of FP17s Relating to Free Repair or Replacements	25	6,257	0.4%	1.1%	1.0%	0.8%
% of FP17s Relating to Continuations	32	6,257	0.5%	1.2%	1.0%	0.9%
% of Patients satisfied with the dentistry they have received	2	2	N/A	94.3%	93.2%	92.5%
% of Patients satisfied with the time they had to wait for an appointment	2	2	N/A	90.9%	88.1%	87.0%

^{*} This is based on patients treated on this contract for their most recent course of treatment.



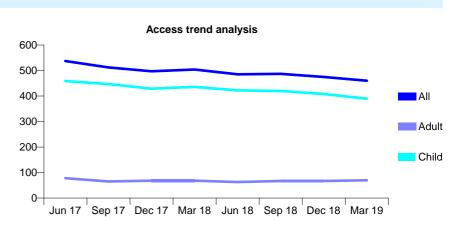
Q49 - Vital Signs At a Glance Contract Report for 761044/0001 - Year end March 2019

Name or company name	MR RA WINTER
Contract type name	GDS Contract
Purpose of contract	General
Contract start date	01/11/2011
Contract end date	

18/19 Contracted general activity (UDA)	400
Carry forward general activity (UDA)	-8
18/19 Contracted orthodontic activity (UOA)	0
Carry forward orthodontic activity (UOA)	0
Baseline contract value	£9,496.30

ACCESS*

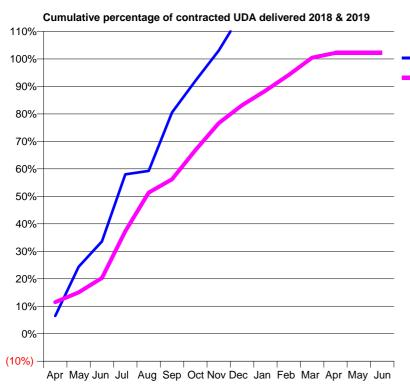
Patients seen in 24 months	Total	Change since previous quarter
Quarter ending March 2018	504	
Quarter ending June 2018	485	1
Quarter ending September 2018	487	\rightarrow
Quarter ending December 2018	475	1
Quarter ending March 2019	460	1
Variance since March 2018	(8.7%)	Ţ



2018

2019

ACTIVITY



	Adjusted Scheduled Activi	ty (UDA)
Month	2018	2019
April	26	46
May	97	60
June	134	81
July	232	149
August	237	205
September	322	225
October	368	267
November	412	307
December	467	333
January	499	354
February	570	377
March	621	402
April	633	409
May	633	409
June	633	409

QUALITY

QUALIT I						
	Quantity	Base Number	Contract	AT	Region	England
% of FP17s for the same patient ID Re-attending within 3 months - Children	6	314	1.9%	10.0%	12.3%	11.8%
% of FP17s for the same patient ID Re-attending within 3 months - Adults	0	15	0.0%	14.3%	15.9%	15.7%
% of FP17s for the same patient ID Re-attending between 3 & 9 months - Children		314	36.6%	57.4%	60.2%	58.9%
% of FP17s for the same patient ID Re-attending between 3 & 9 months - Adults		15	20.0%	52.4%	53.0%	50.8%
% of FP17s for Band 1 Urgent Courses	9	324	2.8%	8.2%	9.1%	9.1%
% of FP17s Relating to Free Repair or Replacements	0	324	0.0%	1.1%	1.0%	0.8%
% of FP17s Relating to Continuations	0	324	0.0%	1.2%	1.0%	0.9%
% of Patients satisfied with the dentistry they have received	0	0	N/A	94.3%	93.2%	92.5%
% of Patients satisfied with the time they had to wait for an appointment	0	0	N/A	90.9%	88.1%	87.0%

^{*} This is based on patients treated on this contract for their most recent course of treatment.

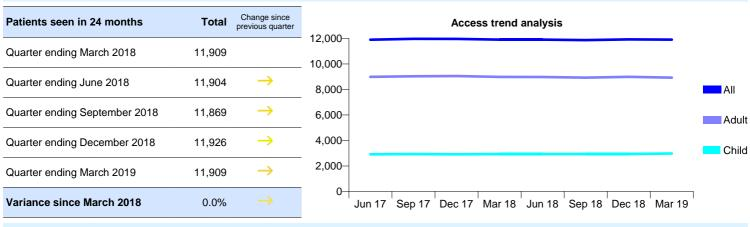


Q49 - Vital Signs At a Glance Contract Report for 762083/0001 - Year end March 2019

Name or company name	Westerhope Limited
Contract type name	GDS Contract
Purpose of contract	General
Contract start date	01/04/2006
Contract end date	

18/19 Contracted general activity (UDA)	37,862
Carry forward general activity (UDA)	0
18/19 Contracted orthodontic activity (UOA)	0
Carry forward orthodontic activity (UOA)	0
Baseline contract value	£1,010,602.75

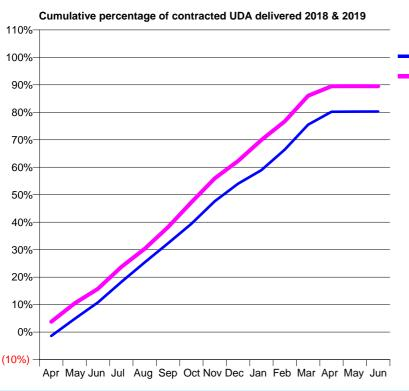
ACCESS*



2018

2019

ACTIVITY



	Adjusted Scheduled Acti	vity (UDA)
Month	2018	2019
April	-528	1,425
May	1,822	3,960
June	4,099	5,970
July	6,906	8,979
August	9,608	11,476
September	12,229	14,468
October	14,924	17,890
November	18,033	21,181
December	20,452	23,583
January	22,323	26,482
February	25,152	29,045
March	28,587	32,568
April	30,363	33,881
May	30,384	33,893
June	30,402	33,880

QUALITY

COALIT						
	Quantity	Base Number	Contract	AT	Region	England
% of FP17s for the same patient ID Re-attending within 3 months - Children	327	4,035	8.1%	10.0%	12.3%	11.8%
% of FP17s for the same patient ID Re-attending within 3 months - Adults	2,114	11,590	18.2%	14.3%	15.9%	15.7%
% of FP17s for the same patient ID Re-attending between 3 & 9 months - Children	2,032	4,035	50.4%	57.4%	60.2%	58.9%
% of FP17s for the same patient ID Re-attending between 3 & 9 months - Adults	5,135	11,590	44.3%	52.4%	53.0%	50.8%
% of FP17s for Band 1 Urgent Courses	2,172	14,987	14.5%	8.2%	9.1%	9.1%
% of FP17s Relating to Free Repair or Replacements	122	14,987	0.8%	1.1%	1.0%	0.8%
% of FP17s Relating to Continuations	121	14,987	0.8%	1.2%	1.0%	0.9%
% of Patients satisfied with the dentistry they have received	0	0	N/A	94.3%	93.2%	92.5%
% of Patients satisfied with the time they had to wait for an appointment	0	0	N/A	90.9%	88.1%	87.0%

^{*} This is based on patients treated on this contract for their most recent course of treatment.

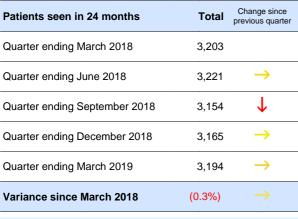


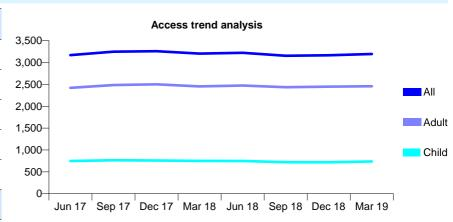
Q49 - Vital Signs At a Glance Contract Report for 762083/0002 - Year end March 2019

Name or company name	MR SU CHOHAN
Contract type name	GDS Contract
Purpose of contract	General and Orthodontic
Contract start date	01/12/2010
Contract end date	

18/19 Contracted general activity (UDA)	13,500
Carry forward general activity (UDA)	-175
18/19 Contracted orthodontic activity (UOA)	0
Carry forward orthodontic activity (UOA)	0
Baseline contract value	£386,029.01

ACCESS*

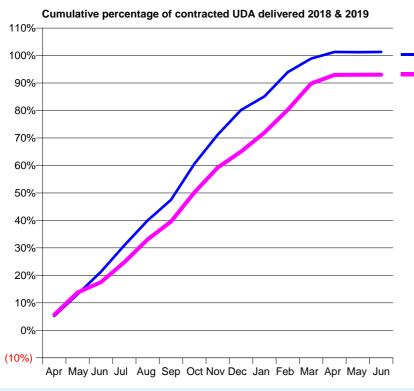




2018

2019

ACTIVITY



Adjusted Scheduled Activity (UDA)					
Month	2018	2019			
April	702	764			
May	1,778	1,864			
June	2,877	2,366			
July	4,172	3,345			
August	5,399	4,470			
September	6,410	5,343			
October	8,178	6,773			
November	9,613	8,000			
December	10,825	8,783			
January	11,491	9,711			
February	12,686	10,835			
March	13,347	12,123			
April	13,674	12,547			
May	13,662	12,554			
June	13,675	12,558			

	Quantity	Base Number	Contract	AT	Region	England
% of FP17s for the same patient ID Re-attending within 3 months - Children	75	918	8.2%	10.0%	12.3%	11.8%
% of FP17s for the same patient ID Re-attending within 3 months - Adults	697	3,468	20.1%	14.3%	15.9%	15.7%
% of FP17s for the same patient ID Re-attending between 3 & 9 months - Children	500	918	54.5%	57.4%	60.2%	58.9%
% of FP17s for the same patient ID Re-attending between 3 & 9 months - Adults	1,691	3,468	48.8%	52.4%	53.0%	50.8%
% of FP17s for Band 1 Urgent Courses	539	4,431	12.2%	8.2%	9.1%	9.1%
% of FP17s Relating to Free Repair or Replacements	77	4,431	1.7%	1.1%	1.0%	0.8%
% of FP17s Relating to Continuations	120	4,431	2.7%	1.2%	1.0%	0.9%
% of Patients satisfied with the dentistry they have received	4	4	N/A	94.3%	93.2%	92.5%
% of Patients satisfied with the time they had to wait for an appointment	4	4	N/A	90.9%	88.1%	87.0%

^{*} This is based on patients treated on this contract for their most recent course of treatment.



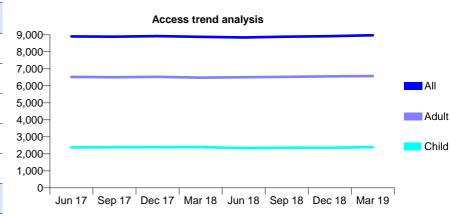
Q49 - Vital Signs At a Glance Contract Report for 766747/0001 - Year end March 2019

Name or company name	MR S BEDI
Contract type name	GDS Contract
Purpose of contract	General and Orthodontic
Contract start date	01/04/2006
Contract end date	

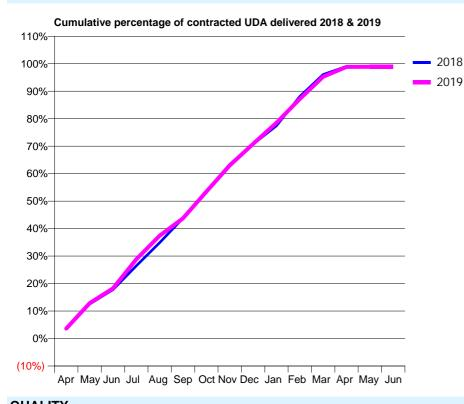
18/19 Contracted general activity (UDA)	25,485
Carry forward general activity (UDA)	247
18/19 Contracted orthodontic activity (UOA)	0
Carry forward orthodontic activity (UOA)	0
Baseline contract value	£673,621.54

ACCESS*





ACTIVITY



	Adjusted Scheduled Activ	vity (UDA)
Month	2018	2019
April	933	924
May	3,197	3,277
June	4,532	4,646
July	6,745	7,347
August	8,895	9,538
September	11,161	11,156
October	13,666	13,624
November	16,156	16,057
December	18,025	18,041
January	19,731	20,003
February	22,448	22,215
March	24,482	24,278
April	25,237	25,194
Мау	25,238	25,195
June	25,238	25,196
,		

QUALITY						
	Quantity	Base Number	Contract	AT	Region	England
% of FP17s for the same patient ID Re-attending within 3 months - Children	211	3,272	6.4%	10.0%	12.3%	11.8%
% of FP17s for the same patient ID Re-attending within 3 months - Adults	1,244	8,904	14.0%	14.3%	15.9%	15.7%
% of FP17s for the same patient ID Re-attending between 3 & 9 months - Children	1,739	3,272	53.1%	57.4%	60.2%	58.9%
% of FP17s for the same patient ID Re-attending between 3 & 9 months - Adults	4,455	8,904	50.0%	52.4%	53.0%	50.8%
% of FP17s for Band 1 Urgent Courses	828	11,819	7.0%	8.2%	9.1%	9.1%
% of FP17s Relating to Free Repair or Replacements	103	11,819	0.9%	1.1%	1.0%	0.8%
% of FP17s Relating to Continuations	202	11,819	1.7%	1.2%	1.0%	0.9%
% of Patients satisfied with the dentistry they have received	5	5	N/A	94.3%	93.2%	92.5%
% of Patients satisfied with the time they had to wait for an appointment	4	5	N/A	90.9%	88.1%	87.0%

^{*} This is based on patients treated on this contract for their most recent course of treatment.

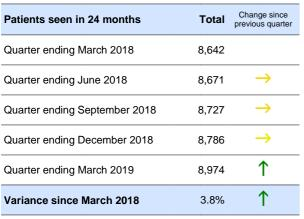


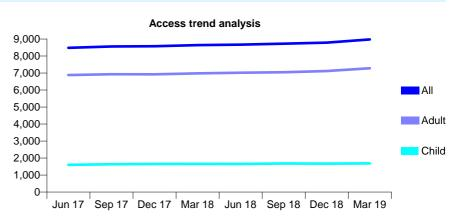
Q49 - Vital Signs At a Glance Contract Report for 767514/0001 - Year end March 2019

Name or company name	MISS KE BOOTH	
Contract type name	GDS Contract	
Purpose of contract	General and Orthodontic	
Contract start date	01/04/2006	
Contract end date		

40/40 Contracted noncorplicativity (LIDA)	05.004
18/19 Contracted general activity (UDA)	25,201
Carry forward general activity (UDA)	0
18/19 Contracted orthodontic activity (UOA)	220
Carry forward orthodontic activity (UOA)	0
Baseline contract value	£574,184.90

ACCESS*

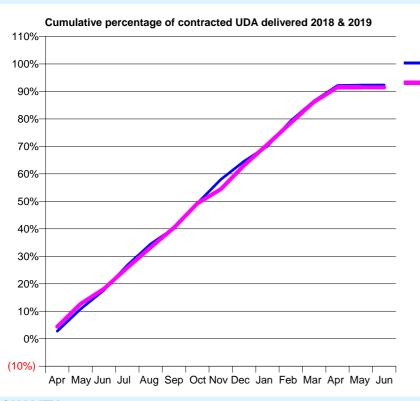




2018

2019

ACTIVITY



	Adjusted Scheduled Acti	vity (UDA)
Month	2018	2019
April	692	1,101
May	2,725	3,210
June	4,449	4,576
July	6,743	6,514
August	8,693	8,381
September	10,141	10,184
October	12,422	12,402
November	14,598	13,715
December	16,275	15,896
January	17,662	17,818
February	19,991	19,799
March	21,814	21,724
April	23,220	23,055
May	23,263	23,056
June	23,264	23,048

QUALITY

	Quantity	Base Number	Contract	AT	Region	England
% of FP17s for the same patient ID Re-attending within 3 months - Children	183	2,666	6.9%	10.0%	12.3%	11.8%
% of FP17s for the same patient ID Re-attending within 3 months - Adults	2,025	10,834	18.7%	14.3%	15.9%	15.7%
% of FP17s for the same patient ID Re-attending between 3 & 9 months - Children	1,774	2,666	66.5%	57.4%	60.2%	58.9%
% of FP17s for the same patient ID Re-attending between 3 & 9 months - Adults	5,990	10,834	55.3%	52.4%	53.0%	50.8%
% of FP17s for Band 1 Urgent Courses	1,261	13,001	9.7%	8.2%	9.1%	9.1%
% of FP17s Relating to Free Repair or Replacements	129	13,001	1.0%	1.1%	1.0%	0.8%
% of FP17s Relating to Continuations	71	13,001	0.5%	1.2%	1.0%	0.9%
% of Patients satisfied with the dentistry they have received	9	10	90.0%	94.3%	93.2%	92.5%
% of Patients satisfied with the time they had to wait for an appointment	9	10	90.0%	90.9%	88.1%	87.0%

^{*} This is based on patients treated on this contract for their most recent course of treatment.



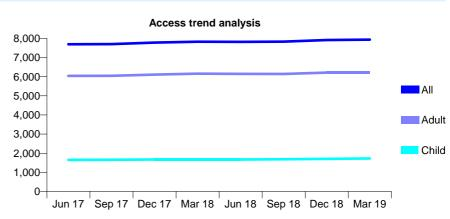
Q49 - Vital Signs At a Glance Contract Report for 768820/0001 - Year end March 2019

Name or company name	MRS S HYDER
Contract type name	GDS Contract
Purpose of contract	General
Contract start date	01/10/2008
Contract end date	

18/19 Contracted general activity (UDA)	21,792
Carry forward general activity (UDA)	394
18/19 Contracted orthodontic activity (UOA)	0
Carry forward orthodontic activity (UOA)	0
Baseline contract value	£530,281.59

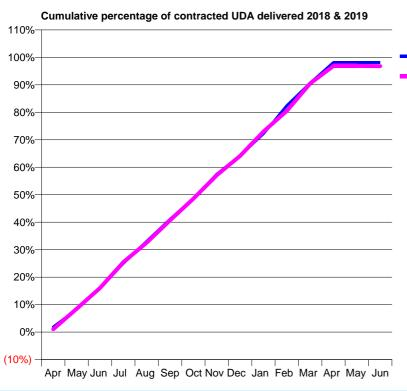
ACCESS*

Patients seen in 24 months	Total	Change since previous quarter
Quarter ending March 2018	7,828	
Quarter ending June 2018	7,821	\rightarrow
Quarter ending September 2018	7,830	\rightarrow
Quarter ending December 2018	7,914	\rightarrow
Quarter ending March 2019	7,939	\rightarrow
Variance since March 2018	1.4%	\rightarrow



2019

ACTIVITY



	Adjusted Scheduled Act	ivity (UDA)
Month	2018	2019
April	415	229
May	1,813	1,852
June	3,481	3,495
July	5,439	5,543
August	7,208	7,099
September	8,956	8,863
October	10,574	10,587
November	12,535	12,438
December	13,982	13,973
January	15,726	15,900
February	17,969	17,542
March	19,760	19,714
April	21,396	21,109
May	21,398	21,109
June	21,398	21,094

QUALITY

	Quantity	Base Number	Contract	AT	Region	England
% of FP17s for the same patient ID Re-attending within 3 months - Children	199	2,749	7.2%	10.0%	12.3%	11.8%
% of FP17s for the same patient ID Re-attending within 3 months - Adults	1,315	9,387	14.0%	14.3%	15.9%	15.7%
% of FP17s for the same patient ID Re-attending between 3 & 9 months - Children	1,736	2,749	63.2%	57.4%	60.2%	58.9%
% of FP17s for the same patient ID Re-attending between 3 & 9 months - Adults	5,682	9,387	60.5%	52.4%	53.0%	50.8%
% of FP17s for Band 1 Urgent Courses	964	11,268	8.6%	8.2%	9.1%	9.1%
% of FP17s Relating to Free Repair or Replacements	241	11,268	2.1%	1.1%	1.0%	0.8%
% of FP17s Relating to Continuations	82	11,268	0.7%	1.2%	1.0%	0.9%
% of Patients satisfied with the dentistry they have received	6	6	N/A	94.3%	93.2%	92.5%
% of Patients satisfied with the time they had to wait for an appointment	6	6	N/A	90.9%	88.1%	87.0%

^{*} This is based on patients treated on this contract for their most recent course of treatment.

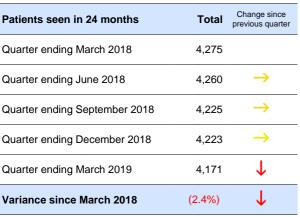


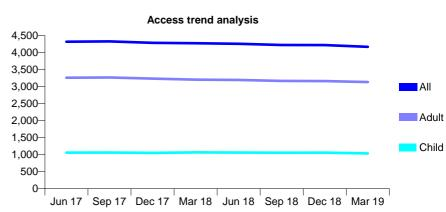
Q49 - Vital Signs At a Glance Contract Report for 784540/0001 - Year end March 2019

Name or company name	JL and VA Gamon
Contract type name	GDS Contract
Purpose of contract	General and Orthodontic
Contract start date	12/04/2009
Contract end date	

18/19 Contracted general activity (UDA)	13,247
Carry forward general activity (UDA)	62
18/19 Contracted orthodontic activity (UOA)	375
Carry forward orthodontic activity (UOA)	0
Baseline contract value	£325,509.27

ACCESS*

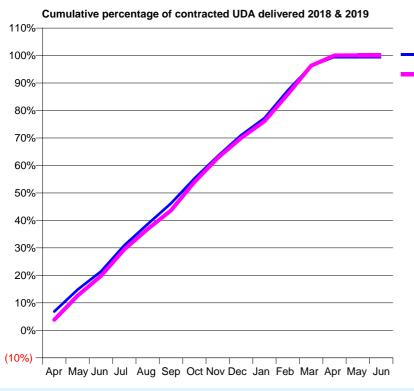




2018

2019

ACTIVITY



Adjusted Scheduled Activity (UDA)				
Month	2018	2019		
April	903	506		
May	1,964	1,672		
June	2,838	2,620		
July	4,100	3,905		
August	5,123	4,881		
September	6,120	5,781		
October	7,319	7,143		
November	8,395	8,313		
December	9,404	9,270		
January	10,231	10,079		
February	11,566	11,383		
March	12,745	12,753		
April	13,185	13,253		
May	13,185	13,258		
June	13,185	13,258		

	Quantity	Base Number	Contract	AT	Region	England
% of FP17s for the same patient ID Re-attending within 3 months - Children	181	1,621	11.2%	10.0%	12.3%	11.8%
% of FP17s for the same patient ID Re-attending within 3 months - Adults	613	4,203	14.6%	14.3%	15.9%	15.7%
% of FP17s for the same patient ID Re-attending between 3 & 9 months - Children	943	1,621	58.2%	57.4%	60.2%	58.9%
% of FP17s for the same patient ID Re-attending between 3 & 9 months - Adults	2,106	4,203	50.1%	52.4%	53.0%	50.8%
% of FP17s for Band 1 Urgent Courses	439	5,779	7.6%	8.2%	9.1%	9.1%
% of FP17s Relating to Free Repair or Replacements	41	5,779	0.7%	1.1%	1.0%	0.8%
% of FP17s Relating to Continuations	105	5,779	1.8%	1.2%	1.0%	0.9%
% of Patients satisfied with the dentistry they have received	1	1	N/A	94.3%	93.2%	92.5%
% of Patients satisfied with the time they had to wait for an appointment	1	1	N/A	90.9%	88.1%	87.0%

^{*} This is based on patients treated on this contract for their most recent course of treatment.

Figures in italics indicate the base number of FP17s or Patient Questionnaire responses are less than 100. N/A is shown where the base number of responses is less than 10 during the period. % is calculated as Quantity/Base number*100



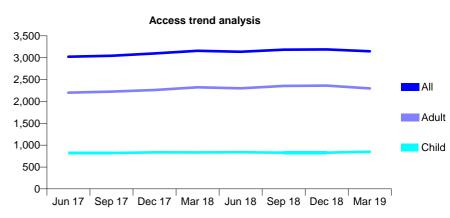
Q49 - Vital Signs At a Glance Contract Report for 789348/0001 - Year end March 2019

Name or company name	MR B MOHRI
Contract type name	GDS Contract
Purpose of contract	General
Contract start date	01/01/2015
Contract and date	

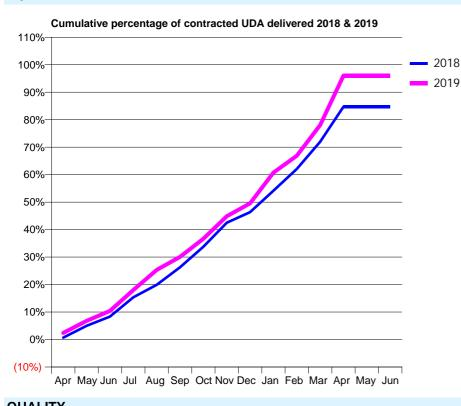
18/19 Contracted general activity (UDA)	11,409
Carry forward general activity (UDA)	0
18/19 Contracted orthodontic activity (UOA)	0
Carry forward orthodontic activity (UOA)	0
Baseline contract value	£251,664.72

ACCESS*





ACTIVITY



Adjusted Scheduled Activity (UDA)				
Month	2018	2019		
April	80	276		
May	570	777		
June	953	1,190		
July	1,755	2,056		
August	2,272	2,890		
September	2,999	3,432		
October	3,854	4,185		
November	4,850	5,117		
December	5,291	5,651		
January	6,179	6,929		
February	7,082	7,630		
March	8,209	8,901		
April	9,665	10,958		
May	9,665	10,958		
June	9,665	10,958		

QUALITY Quantity **Base Number** Contract ΑT Region **England** 10.0% % of FP17s for the same patient ID Re-attending within 3 months - Children 5.4% 12.3% 11.8% 55 1,026 % of FP17s for the same patient ID Re-attending within 3 months - Adults 401 2,729 14.7% 14.3% 15.9% 15.7% % of FP17s for the same patient ID Re-attending between 3 $\&\,9$ months - Children 47.7% 58.9% 489 1,026 57.4% 60.2% 53.0% % of FP17s for the same patient ID Re-attending between 3 & 9 months - Adults 1,113 2,729 40.8% 52.4% 50.8% % of FP17s for Band 1 Urgent Courses 285 3,917 7.3% 8.2% 9.1% 9.1% % of FP17s Relating to Free Repair or Replacements 0.3% 0.8% 11 3,917 1.1% 1.0% % of FP17s Relating to Continuations 19 3.917 0.5% 1.2% 1.0% 0.9% % of Patients satisfied with the dentistry they have received N/A 94.3% 93.2% 92.5% 1 % of Patients satisfied with the time they had to wait for an appointment 1 N/A 90.9% 88.1% 87.0%

^{*} This is based on patients treated on this contract for their most recent course of treatment.

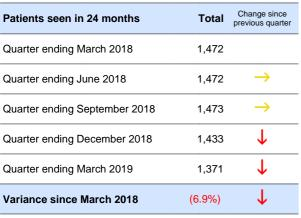


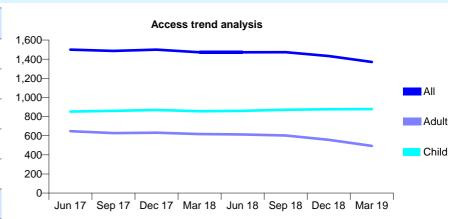
Q49 - Vital Signs At a Glance Contract Report for 804991/0001 - Year end March 2019

Name or company name	Northern Smile	
Contract type name	GDS Contract	
Purpose of contract	General	
Contract start date	01/04/2006	
Contract end date		

18/19 Contracted general activity (UDA)	3,405
Carry forward general activity (UDA)	0
18/19 Contracted orthodontic activity (UOA)	0
Carry forward orthodontic activity (UOA)	0
Baseline contract value	£81,499.71

ACCESS*

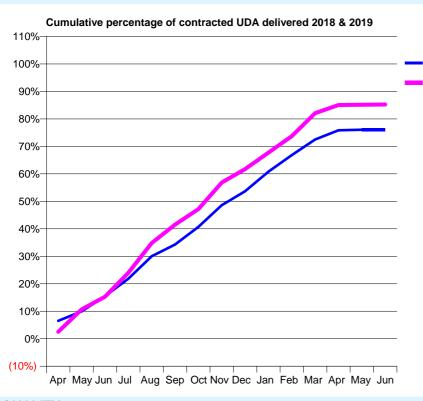




2018

2019

ACTIVITY



	Adjusted Scheduled Activ	vity (UDA)
Month	2018	2019
April	222	85
May	339	364
June	527	520
July	743	816
August	1,022	1,186
September	1,167	1,413
October	1,386	1,606
November	1,655	1,935
December	1,827	2,102
January	2,070	2,306
February	2,276	2,511
March	2,469	2,795
April	2,583	2,896
May	2,590	2,899
June	2,590	2,902

QUALITY

	Quantity	Base Number	Contract	AT	Region	England
% of FP17s for the same patient ID Re-attending within 3 months - Children	49	1,236	4.0%	10.0%	12.3%	11.8%
% of FP17s for the same patient ID Re-attending within 3 months - Adults	88	583	15.1%	14.3%	15.9%	15.7%
% of FP17s for the same patient ID Re-attending between 3 & 9 months - Children	705	1,236	57.0%	57.4%	60.2%	58.9%
% of FP17s for the same patient ID Re-attending between 3 & 9 months - Adults	303	583	52.0%	52.4%	53.0%	50.8%
% of FP17s for Band 1 Urgent Courses	24	1,814	1.3%	8.2%	9.1%	9.1%
% of FP17s Relating to Free Repair or Replacements	3	1,814	0.2%	1.1%	1.0%	0.8%
% of FP17s Relating to Continuations	27	1,814	1.5%	1.2%	1.0%	0.9%
% of Patients satisfied with the dentistry they have received	0	0	N/A	94.3%	93.2%	92.5%
% of Patients satisfied with the time they had to wait for an appointment	0	0	N/A	90.9%	88.1%	87.0%

^{*} This is based on patients treated on this contract for their most recent course of treatment.



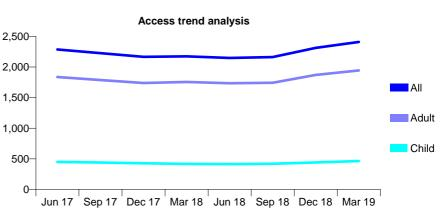
Q49 - Vital Signs At a Glance Contract Report for 808172/0001 - Year end March 2019

Name or company name	Mrs S Kothiwala
Contract type name	GDS Contract
Purpose of contract	General and Orthodontic
Contract start date	01/04/2006
Contract end date	

18/19 Contracted general activity (UDA)	6,797
Carry forward general activity (UDA)	211
18/19 Contracted orthodontic activity (UOA)	0
Carry forward orthodontic activity (UOA)	0
Baseline contract value	£198,402.72

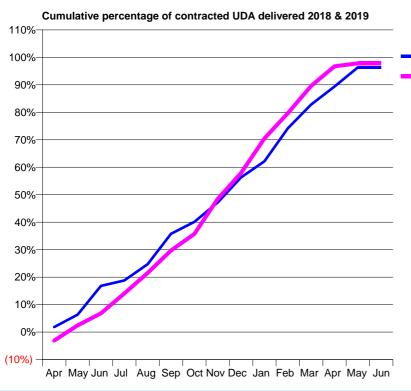
ACCESS*





2019

ACTIVITY



Adjusted Scheduled Activ	ity (UDA)
2018	2019
107	-210
369	167
976	464
1,089	957
1,434	1,463
2,074	2,020
2,325	2,429
2,736	3,296
3,264	3,936
3,604	4,791
4,300	5,414
4,801	6,089
5,181	6,575
5,586	6,648
5,586	6,648
	2018 107 369 976 1,089 1,434 2,074 2,325 2,736 3,264 3,604 4,300 4,801 5,181 5,586

	Quantity	Base Number	Contract	AT	Region	England
% of FP17s for the same patient ID Re-attending within 3 months - Children	149	886	16.8%	10.0%	12.3%	11.8%
% of FP17s for the same patient ID Re-attending within 3 months - Adults	278	2,909	9.6%	14.3%	15.9%	15.7%
% of FP17s for the same patient ID Re-attending between 3 & 9 months - Children	453	886	51.1%	57.4%	60.2%	58.9%
% of FP17s for the same patient ID Re-attending between 3 & 9 months - Adults	1,605	2,909	55.2%	52.4%	53.0%	50.8%
% of FP17s for Band 1 Urgent Courses	59	3,611	1.6%	8.2%	9.1%	9.1%
% of FP17s Relating to Free Repair or Replacements	19	3,611	0.5%	1.1%	1.0%	0.8%
% of FP17s Relating to Continuations	55	3,611	1.5%	1.2%	1.0%	0.9%
% of Patients satisfied with the dentistry they have received	4	4	N/A	94.3%	93.2%	92.5%
% of Patients satisfied with the time they had to wait for an appointment	4	4	N/A	90.9%	88.1%	87.0%

^{*} This is based on patients treated on this contract for their most recent course of treatment.



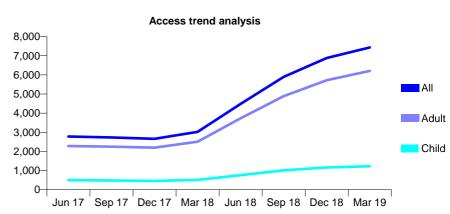
Q49 - Vital Signs At a Glance Contract Report for 813257/0001 - Year end March 2019

Name or company name	The Berwick Dental Practice Partnership
Contract type name	GDS Contract
Purpose of contract	General
Contract start date	01/04/2006
Contract end date	

18/19 Contracted general activity (UDA)	29,744
Carry forward general activity (UDA)	122
18/19 Contracted orthodontic activity (UOA)	0
Carry forward orthodontic activity (UOA)	0
Baseline contract value	£731,092.43

ACCESS*

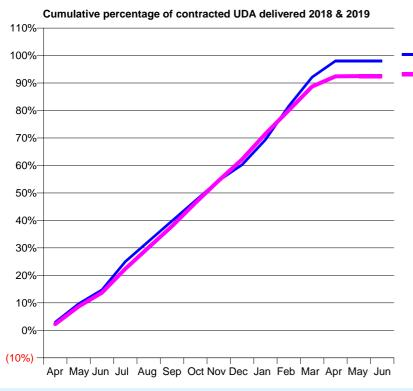
Patients seen in 24 months	Total	Change since previous quarter
Quarter ending March 2018	3,019	
Quarter ending June 2018	4,487	1
Quarter ending September 2018	5,898	1
Quarter ending December 2018	6,882	1
Quarter ending March 2019	7,434	1
Variance since March 2018	146.2%	1



2018

2019

ACTIVITY



Adjusted Scheduled Activity (UDA)				
Month	2018	2019		
April	319	674		
May	1,038	2,579		
June	1,581	4,075		
July	2,684	6,662		
August	3,482	8,977		
September	4,275	11,275		
October	5,065	13,799		
November	5,854	16,213		
December	6,466	18,494		
January	7,448	21,266		
February	8,764	23,814		
March	9,890	26,387		
April	10,523	27,492		
May	10,526	27,517		
June	10,523	27,518		

	Quantity	Base Number	Contract	AT	Region	England
% of FP17s for the same patient ID Re-attending within 3 months - Children	117	1,900	6.2%	10.0%	12.3%	11.8%
% of FP17s for the same patient ID Re-attending within 3 months - Adults	1,315	10,169	12.9%	14.3%	15.9%	15.7%
% of FP17s for the same patient ID Re-attending between 3 & 9 months - Children	776	1,900	40.8%	57.4%	60.2%	58.9%
% of FP17s for the same patient ID Re-attending between 3 & 9 months - Adults	4,207	10,169	41.4%	52.4%	53.0%	50.8%
% of FP17s for Band 1 Urgent Courses	701	12,272	5.7%	8.2%	9.1%	9.1%
% of FP17s Relating to Free Repair or Replacements	136	12,272	1.1%	1.1%	1.0%	0.8%
% of FP17s Relating to Continuations	272	12,272	2.2%	1.2%	1.0%	0.9%
% of Patients satisfied with the dentistry they have received	7	7	N/A	94.3%	93.2%	92.5%
% of Patients satisfied with the time they had to wait for an appointment	6	7	N/A	90.9%	88.1%	87.0%

^{*} This is based on patients treated on this contract for their most recent course of treatment.



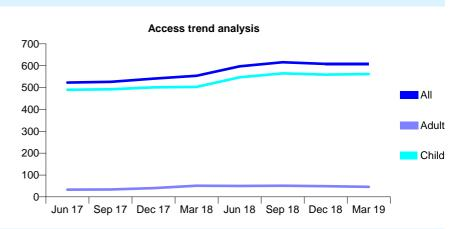
Q49 - Vital Signs At a Glance Contract Report for 814016/0001 - Year end March 2019

Name or company name	Mr James Leigh and Mrs Susan Leigh
Contract type name	GDS Contract
Purpose of contract	General
Contract start date	01/04/2006
Contract and date	

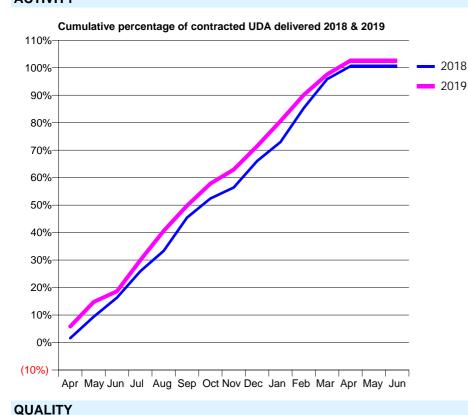
18/19 Contracted general activity (UDA)	1,250
Carry forward general activity (UDA)	-7
18/19 Contracted orthodontic activity (UOA)	0
Carry forward orthodontic activity (UOA)	0
Baseline contract value	£30,866.82

ACCESS*

Patients seen in 24 months	Total	Change since previous quarter
Quarter ending March 2018	554	
Quarter ending June 2018	597	1
Quarter ending September 2018	616	1
Quarter ending December 2018	608	1
Quarter ending March 2019	608	\rightarrow
Variance since March 2018	9.7%	1



ACTIVITY



	Adjusted Scheduled Activity (UDA)			
Month	2018	2019		
April	20	73		
May	117	184		
June	204	233		
July	324	375		
August	417	508		
September	568	622		
October	655	723		
November	705	787		
December	826	893		
January	912	1,007		
February	1,067	1,126		
March	1,198	1,220		
April	1,257	1,283		
May	1,257	1,283		
June	1,257	1,283		

Quantity **Base Number** Contract ΑT Region **England** 10.0% % of FP17s for the same patient ID Re-attending within 3 months - Children 49 924 5.3% 12.3% 11.8% 15.7% % of FP17s for the same patient ID Re-attending within 3 months - Adults 0 0 N/A 14.3% 15.9% % of FP17s for the same patient ID Re-attending between 3 $\&\,9$ months - Children 60.2% 58.9% 610 924 66.0% 57.4% 53.0% % of FP17s for the same patient ID Re-attending between 3 & 9 months - Adults 0 N/A 52.4% 50.8% 0 % of FP17s for Band 1 Urgent Courses 14 926 1.5% 8.2% 9.1% 9.1% % of FP17s Relating to Free Repair or Replacements 926 0.0% 0.8% 0 1.1% 1.0% % of FP17s Relating to Continuations 0 926 0.0% 1.2% 1.0% 0.9% % of Patients satisfied with the dentistry they have received 0 N/A 94.3% 93.2% 92.5% % of Patients satisfied with the time they had to wait for an appointment 1 N/A 90.9% 88.1% 87.0%

^{*} This is based on patients treated on this contract for their most recent course of treatment.



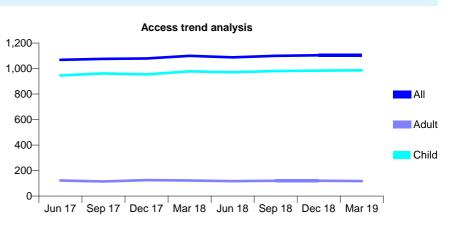
Q49 - Vital Signs At a Glance Contract Report for 817201/0001 - Year end March 2019

Name or company name	MR JB LEWIS
Contract type name	GDS Contract
Purpose of contract	General
Contract start date	01/04/2011
Contract end date	

18/19 Contracted general activity (UDA)	2,408
Carry forward general activity (UDA)	-33
18/19 Contracted orthodontic activity (UOA)	0
Carry forward orthodontic activity (UOA)	0
Baseline contract value	£59,281.24

ACCESS*

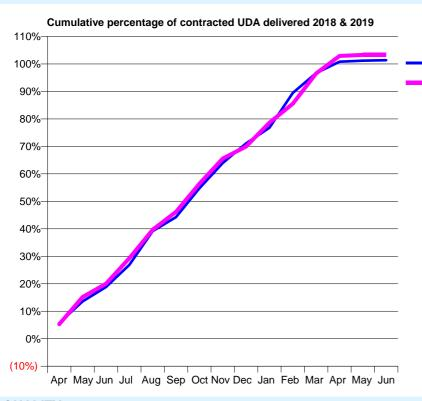




2018

2019

ACTIVITY



	Adjusted Scheduled Activity (UDA)			
Month	2018	2019		
April	138	127		
May	327	366		
June	453	481		
July	647	705		
August	943	956		
September	1,065	1,112		
October	1,318	1,358		
November	1,539	1,579		
December	1,711	1,684		
January	1,849	1,893		
February	2,154	2,059		
March	2,328	2,324		
April	2,428	2,478		
May	2,437	2,487		
June	2,441	2,487		

QUALITY

	Quantity	Base Number	Contract	AT	Region	England
% of FP17s for the same patient ID Re-attending within 3 months - Children	202	1,727	11.7%	10.0%	12.3%	11.8%
% of FP17s for the same patient ID Re-attending within 3 months - Adults	0	0	N/A	14.3%	15.9%	15.7%
% of FP17s for the same patient ID Re-attending between 3 & 9 months - Children	1,183	1,727	68.5%	57.4%	60.2%	58.9%
% of FP17s for the same patient ID Re-attending between 3 & 9 months - Adults	0	0	N/A	52.4%	53.0%	50.8%
% of FP17s for Band 1 Urgent Courses	80	1,761	4.5%	8.2%	9.1%	9.1%
% of FP17s Relating to Free Repair or Replacements	0	1,761	0.0%	1.1%	1.0%	0.8%
% of FP17s Relating to Continuations	0	1,761	0.0%	1.2%	1.0%	0.9%
% of Patients satisfied with the dentistry they have received	0	0	N/A	94.3%	93.2%	92.5%
% of Patients satisfied with the time they had to wait for an appointment	0	0	N/A	90.9%	88.1%	87.0%

^{*} This is based on patients treated on this contract for their most recent course of treatment.



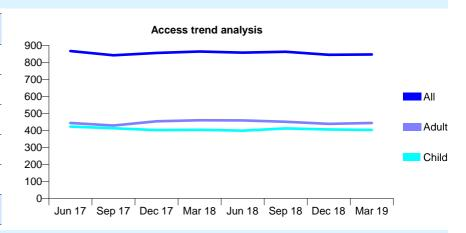
Q49 - Vital Signs At a Glance Contract Report for 819042/0001 - Year end March 2019

Name or company name	Mr D W Thomas
Contract type name	GDS Contract
Purpose of contract	General
Contract start date	01/04/2006
Contract end date	

18/19 Contracted general activity (UDA)	3,200
Carry forward general activity (UDA)	0
18/19 Contracted orthodontic activity (UOA)	0
Carry forward orthodontic activity (UOA)	0
Baseline contract value	£88,969.87

ACCESS*

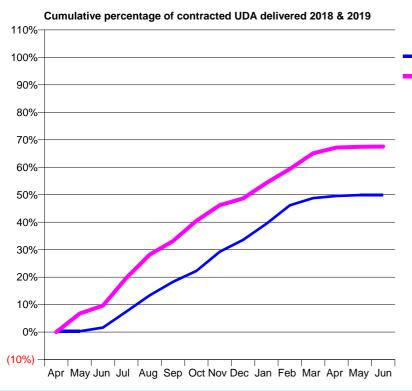
Patients seen in 24 months	Total	Change since previous quarter
Quarter ending March 2018	864	
Quarter ending June 2018	858	\rightarrow
Quarter ending September 2018	863	\rightarrow
Quarter ending December 2018	845	1
Quarter ending March 2019	847	\rightarrow
Variance since March 2018	(2.0%)	Ţ



2018

2019

ACTIVITY



	Adjusted Scheduled Activity (UDA)			
Month	2018	2019		
April	10	0		
May	10	215		
June	53	309		
July	239	631		
August	428	902		
September	586	1,060		
October	712	1,296		
November	936	1,479		
December	1,075	1,557		
January	1,262	1,737		
February	1,477	1,900		
March	1,560	2,082		
April	1,586	2,149		
May	1,596	2,158		
June	1,596	2,161		

QUALITY

46.1						
	Quantity	Base Number	Contract	AT	Region	England
% of FP17s for the same patient ID Re-attending within 3 months - Children	51	730	7.0%	10.0%	12.3%	11.8%
% of FP17s for the same patient ID Re-attending within 3 months - Adults	72	615	11.7%	14.3%	15.9%	15.7%
% of FP17s for the same patient ID Re-attending between 3 & 9 months - Children	493	730	67.5%	57.4%	60.2%	58.9%
% of FP17s for the same patient ID Re-attending between 3 & 9 months - Adults	398	615	64.7%	52.4%	53.0%	50.8%
% of FP17s for Band 1 Urgent Courses	46	1,366	3.4%	8.2%	9.1%	9.1%
% of FP17s Relating to Free Repair or Replacements	1	1,366	0.1%	1.1%	1.0%	0.8%
% of FP17s Relating to Continuations	13	1,366	1.0%	1.2%	1.0%	0.9%
% of Patients satisfied with the dentistry they have received	0	0	N/A	94.3%	93.2%	92.5%
% of Patients satisfied with the time they had to wait for an appointment	0	0	N/A	90.9%	88.1%	87.0%

^{*} This is based on patients treated on this contract for their most recent course of treatment.



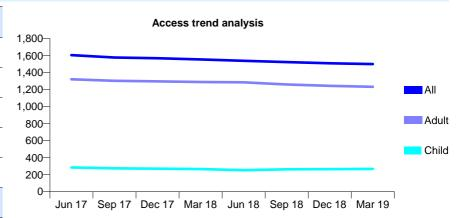
Q49 - Vital Signs At a Glance Contract Report for 826324/0002 - Year end March 2019

Name or company name	MR B SWIFT
Contract type name	GDS Contract
Purpose of contract	General
Contract start date	06/04/2013
Contract end date	

18/19 Contracted general activity (UDA)	6,000
Carry forward general activity (UDA)	0
18/19 Contracted orthodontic activity (UOA)	0
Carry forward orthodontic activity (UOA)	0
Baseline contract value	£142,744.38

ACCESS*

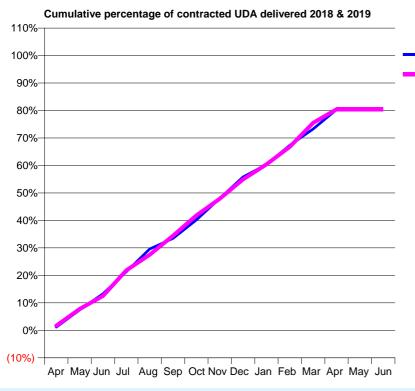




2018

2019

ACTIVITY



Adjusted Scheduled Activity (UDA)				
Month	2018	2019		
April	69	101		
May	444	466		
June	799	750		
July	1,277	1,310		
August	1,776	1,651		
September	2,007	2,064		
October	2,411	2,509		
November	2,881	2,874		
December	3,348	3,296		
January	3,619	3,623		
February	4,041	4,008		
March	4,395	4,531		
April	4,819	4,825		
May	4,819	4,824		
June	4,819	4,824		

	Quantity	Base Number	Contract	AT	Region	England
% of FP17s for the same patient ID Re-attending within 3 months - Children	32	407	7.9%	10.0%	12.3%	11.8%
% of FP17s for the same patient ID Re-attending within 3 months - Adults	383	2,208	17.3%	14.3%	15.9%	15.7%
% of FP17s for the same patient ID Re-attending between 3 & 9 months - Children	232	407	57.0%	57.4%	60.2%	58.9%
% of FP17s for the same patient ID Re-attending between 3 & 9 months - Adults	1,478	2,208	66.9%	52.4%	53.0%	50.8%
% of FP17s for Band 1 Urgent Courses	280	2,581	10.8%	8.2%	9.1%	9.1%
% of FP17s Relating to Free Repair or Replacements	46	2,581	1.8%	1.1%	1.0%	0.8%
% of FP17s Relating to Continuations	21	2,581	0.8%	1.2%	1.0%	0.9%
% of Patients satisfied with the dentistry they have received	1	1	N/A	94.3%	93.2%	92.5%
% of Patients satisfied with the time they had to wait for an appointment	1	1	N/A	90.9%	88.1%	87.0%

^{*} This is based on patients treated on this contract for their most recent course of treatment.

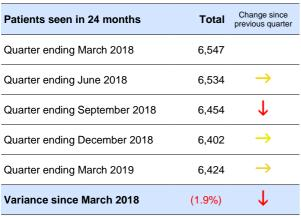


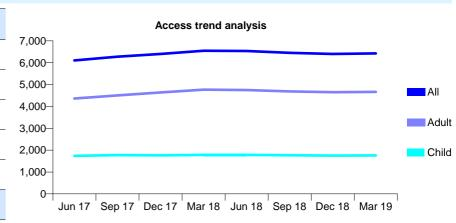
Q49 - Vital Signs At a Glance Contract Report for 829390/0001 - Year end March 2019

Name or company name	MR DA CUNNINGHAM
Contract type name	GDS Contract
Purpose of contract	General
Contract start date	01/04/2006
Contract and date	

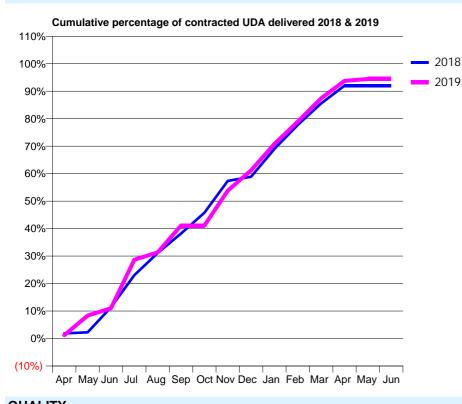
18/19 Contracted general activity (UDA)	17,500
Carry forward general activity (UDA)	0
18/19 Contracted orthodontic activity (UOA)	0
Carry forward orthodontic activity (UOA)	0
Baseline contract value	£397,374.09

ACCESS*





ACTIVITY



Adjusted Scheduled Activity (UDA					
Month	2018	2019			
April	344	214			
May	419	1,459			
June	2,101	1,931			
July	4,266	5,018			
August	5,757	5,489			
September	7,065	7,195			
October	8,463	7,195			
November	10,612	9,419			
December	10,888	10,709			
January	12,766	12,395			
February	14,384	13,818			
March	15,826	15,301			
April	17,020	16,408			
May	17,020	16,532			
June	17,020	16,532			

QUALITY						
	Quantity	Base Number	Contract	AT	Region	England
% of FP17s for the same patient ID Re-attending within 3 months - Children	192	2,843	6.8%	10.0%	12.3%	11.8%
% of FP17s for the same patient ID Re-attending within 3 months - Adults	1,015	7,335	13.8%	14.3%	15.9%	15.7%
% of FP17s for the same patient ID Re-attending between 3 & 9 months - Children	1,890	2,843	66.5%	57.4%	60.2%	58.9%
% of FP17s for the same patient ID Re-attending between 3 & 9 months - Adults	4,927	7,335	67.2%	52.4%	53.0%	50.8%
% of FP17s for Band 1 Urgent Courses	795	10,149	7.8%	8.2%	9.1%	9.1%
% of FP17s Relating to Free Repair or Replacements	57	10,149	0.6%	1.1%	1.0%	0.8%
% of FP17s Relating to Continuations	165	10,149	1.6%	1.2%	1.0%	0.9%
% of Patients satisfied with the dentistry they have received	4	4	N/A	94.3%	93.2%	92.5%
% of Patients satisfied with the time they had to wait for an appointment	3	4	N/A	90.9%	88.1%	87.0%

^{*} This is based on patients treated on this contract for their most recent course of treatment.



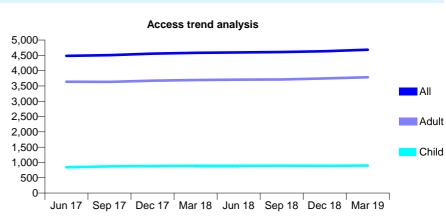
Q49 - Vital Signs At a Glance Contract Report for 830003/0001 - Year end March 2019

Name or company name	MR PJ KNOPS
Contract type name	GDS Contract
Purpose of contract	General
Contract start date	01/04/2006
Contract end date	

18/19 Contracted general activity (UDA)	13,493
Carry forward general activity (UDA)	0
18/19 Contracted orthodontic activity (UOA)	0
Carry forward orthodontic activity (UOA)	0
Baseline contract value	£358,039.55

ACCESS*

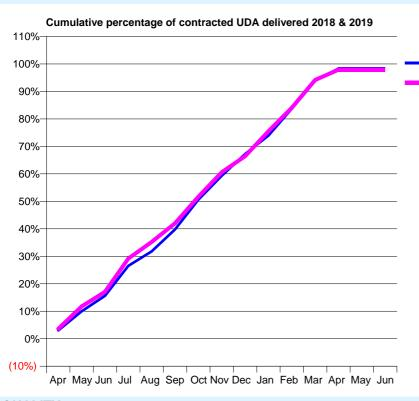




2018

2019

ACTIVITY



Adjusted Scheduled Activity (UDA)					
Month	2018	2019			
April	408	485			
May	1,346	1,585			
June	2,105	2,300			
July	3,577	3,935			
August	4,287	4,751			
September	5,365	5,669			
October	6,828	6,973			
November	8,004	8,176			
December	9,067	8,959			
January	9,975	10,188			
February	11,295	11,344			
March	12,665	12,705			
April	13,270	13,207			
May	13,270	13,208			
June	13,270	13,208			

QUALITY

	Quantity	Base Number	Contract	AT	Region	England
% of FP17s for the same patient ID Re-attending within 3 months - Children	99	1,285	7.7%	10.0%	12.3%	11.8%
% of FP17s for the same patient ID Re-attending within 3 months - Adults	783	5,042	15.5%	14.3%	15.9%	15.7%
% of FP17s for the same patient ID Re-attending between 3 & 9 months - Children	674	1,285	52.5%	57.4%	60.2%	58.9%
% of FP17s for the same patient ID Re-attending between 3 & 9 months - Adults	2,385	5,042	47.3%	52.4%	53.0%	50.8%
% of FP17s for Band 1 Urgent Courses	560	6,042	9.3%	8.2%	9.1%	9.1%
% of FP17s Relating to Free Repair or Replacements	72	6,042	1.2%	1.1%	1.0%	0.8%
% of FP17s Relating to Continuations	117	6,042	1.9%	1.2%	1.0%	0.9%
% of Patients satisfied with the dentistry they have received	2	2	N/A	94.3%	93.2%	92.5%
% of Patients satisfied with the time they had to wait for an appointment	2	2	N/A	90.9%	88.1%	87.0%

^{*} This is based on patients treated on this contract for their most recent course of treatment.

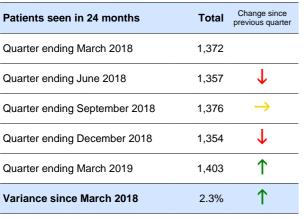


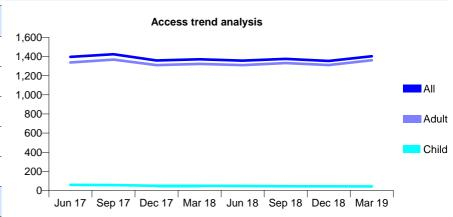
Q49 - Vital Signs At a Glance Contract Report for 830631/0001 - Year end March 2019

Name or company name	MR ME LITTLE
Contract type name	GDS Contract
Purpose of contract	General
Contract start date	01/04/2006
Contract end date	

18/19 Contracted general activity (UDA)	3,674
Carry forward general activity (UDA)	121
18/19 Contracted orthodontic activity (UOA)	0
Carry forward orthodontic activity (UOA)	0
Baseline contract value	£126,355.29

ACCESS*

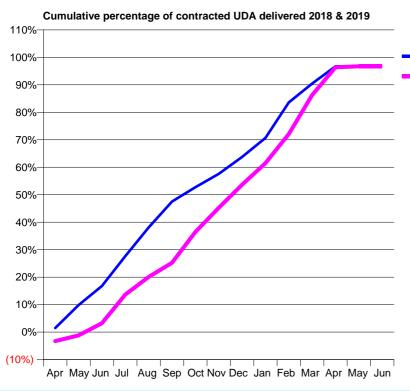




2018

2019

ACTIVITY



Adjusted Scheduled Activity (UDA)			
Month	2018	2019	
April	55	-121	
May	362	-44	
June	617	119	
July	1,016	502	
August	1,400	738	
September	1,746	928	
October	1,937	1,339	
November	2,116	1,662	
December	2,342	1,970	
January	2,596	2,259	
February	3,071	2,648	
March	3,322	3,168	
April	3,553	3,541	
May	3,553	3,553	
June	3,553	3,553	

QUALITY

	Quantity	Base Number	Contract	AT	Region	England
% of FP17s for the same patient ID Re-attending within 3 months - Children	0	50	0.0%	10.0%	12.3%	11.8%
% of FP17s for the same patient ID Re-attending within 3 months - Adults	39	1,116	3.5%	14.3%	15.9%	15.7%
% of FP17s for the same patient ID Re-attending between 3 & 9 months - Children	17	50	34.0%	57.4%	60.2%	58.9%
% of FP17s for the same patient ID Re-attending between 3 & 9 months - Adults	340	1,116	30.5%	52.4%	53.0%	50.8%
% of FP17s for Band 1 Urgent Courses	1	1,203	0.1%	8.2%	9.1%	9.1%
% of FP17s Relating to Free Repair or Replacements	0	1,203	0.0%	1.1%	1.0%	0.8%
% of FP17s Relating to Continuations	1	1,203	0.1%	1.2%	1.0%	0.9%
% of Patients satisfied with the dentistry they have received	0	0	N/A	94.3%	93.2%	92.5%
% of Patients satisfied with the time they had to wait for an appointment	0	0	N/A	90.9%	88.1%	87.0%

^{*} This is based on patients treated on this contract for their most recent course of treatment.



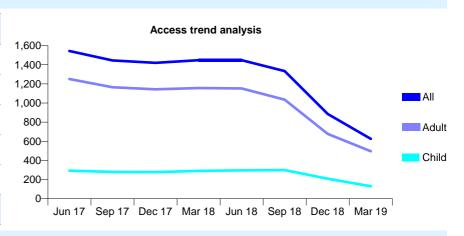
Q49 - Vital Signs At a Glance Contract Report for 833037/0017 - Year end March 2019

Name or company name	MR MA HYDER
Contract type name	PDS Contract
Purpose of contract	General
Contract start date	01/07/2015
Contract end date	31/08/2018

18/19 Contracted general activity (UDA)	1,804
Carry forward general activity (UDA)	140
18/19 Contracted orthodontic activity (UOA)	0
Carry forward orthodontic activity (UOA)	0
Baseline contract value	£45,914.19

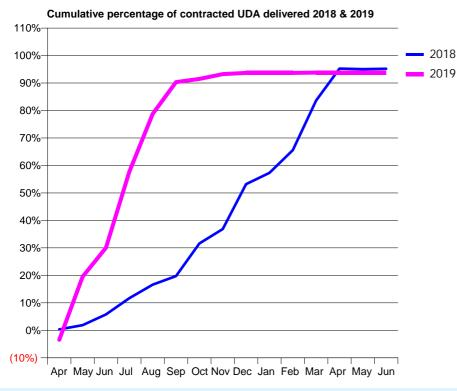
ACCESS*

Patients seen in 24 months	Total	Change since previous quarter
Quarter ending March 2018	1,448	
Quarter ending June 2018	1,448	\rightarrow
Quarter ending September 2018	1,334	1
Quarter ending December 2018	886	1
Quarter ending March 2019	626	1
Variance since March 2018	(56.8%)	↓



2019

ACTIVITY



Adjusted Scheduled Activity (UDA)			
Month	2018	2019	
April	15	-62	
May	82	352	
June	250	542	
July	507	1,041	
August	719	1,421	
September	855	1,630	
October	1,369	1,651	
November	1,596	1,682	
December	2,304	1,690	
January	2,482	1,690	
February	2,839	1,690	
March	3,620	1,692	
April	4,124	1,692	
May	4,115	1,692	
June	4,122	1,692	

	Quantity	Base Number	Contract	AT	Region	England
% of FP17s for the same patient ID Re-attending within 3 months - Children	20	215	9.3%	10.0%	12.3%	11.8%
% of FP17s for the same patient ID Re-attending within 3 months - Adults	153	642	23.8%	14.3%	15.9%	15.7%
% of FP17s for the same patient ID Re-attending between 3 & 9 months - Children	84	215	39.1%	57.4%	60.2%	58.9%
% of FP17s for the same patient ID Re-attending between 3 & 9 months - Adults	242	642	37.7%	52.4%	53.0%	50.8%
% of FP17s for Band 1 Urgent Courses	133	705	18.9%	8.2%	9.1%	9.1%
% of FP17s Relating to Free Repair or Replacements	15	705	2.1%	1.1%	1.0%	0.8%
% of FP17s Relating to Continuations	0	705	0.0%	1.2%	1.0%	0.9%
% of Patients satisfied with the dentistry they have received	0	0	N/A	94.3%	93.2%	92.5%
% of Patients satisfied with the time they had to wait for an appointment	0	0	N/A	90.9%	88.1%	87.0%

^{*} This is based on patients treated on this contract for their most recent course of treatment.



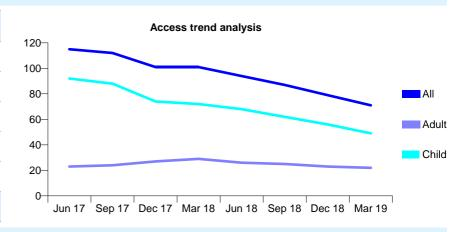
Q49 - Vital Signs At a Glance Contract Report for 833991/0001 - Year end March 2019

Name or company name	MR AG COOPER
Contract type name	GDS Contract
Purpose of contract	General
Contract start date	01/04/2006
Contract end date	31/05/2018

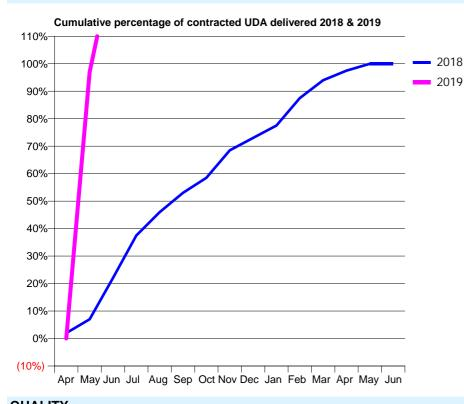
18/19 Contracted general activity (UDA)	33
Carry forward general activity (UDA)	0
18/19 Contracted orthodontic activity (UOA)	0
Carry forward orthodontic activity (UOA)	0
Baseline contract value	£836.77

ACCESS*

Patients seen in 24 months	Total	Change since previous quarter
Quarter ending March 2018	101	
Quarter ending June 2018	94	\
Quarter ending September 2018	87	1
Quarter ending December 2018	79	1
Quarter ending March 2019	71	1
Variance since March 2018	(29.7%)	1



ACTIVITY



Adjusted Scheduled Activity (UDA			
Month	2018	2019	
April	4	0	
May	14	32	
June	44	45	
July	75	45	
August	92	45	
September	106	45	
October	117	45	
November	137	45	
December	146	45	
January	155	45	
February	175	45	
March	188	45	
April	195	45	
May	200	45	
June	200	45	

QUALITY						
	Quantity	Base Number	Contract	AT	Region	England
% of FP17s for the same patient ID Re-attending within 3 months - Children	3	32	9.4%	10.0%	12.3%	11.8%
% of FP17s for the same patient ID Re-attending within 3 months - Adults	0	6	0.0%	14.3%	15.9%	15.7%
% of FP17s for the same patient ID Re-attending between 3 & 9 months - Children	21	32	65.6%	57.4%	60.2%	58.9%
% of FP17s for the same patient ID Re-attending between 3 & 9 months - Adults	5	6	83.3%	52.4%	53.0%	50.8%
% of FP17s for Band 1 Urgent Courses	0	30	0.0%	8.2%	9.1%	9.1%
% of FP17s Relating to Free Repair or Replacements	0	30	0.0%	1.1%	1.0%	0.8%
% of FP17s Relating to Continuations	0	30	0.0%	1.2%	1.0%	0.9%
% of Patients satisfied with the dentistry they have received	0	0	N/A	94.3%	93.2%	92.5%
% of Patients satisfied with the time they had to wait for an appointment	0	0	N/A	90.9%	88.1%	87.0%

^{*} This is based on patients treated on this contract for their most recent course of treatment.



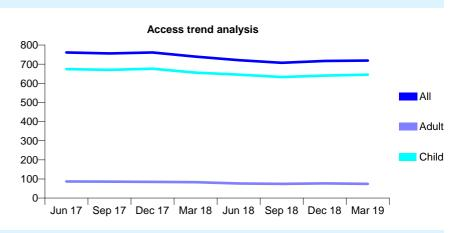
Q49 - Vital Signs At a Glance Contract Report for 836184/0001 - Year end March 2019

Name or company name	MR JS BREEDON
Contract type name	GDS Contract
Purpose of contract	General and Orthodontic
Contract start date	01/04/2006
Contract end date	

18/19 Contracted general activity (UDA)	2,100
Carry forward general activity (UDA)	0
18/19 Contracted orthodontic activity (UOA)	0
Carry forward orthodontic activity (UOA)	0
Baseline contract value	£51,858.81

ACCESS*

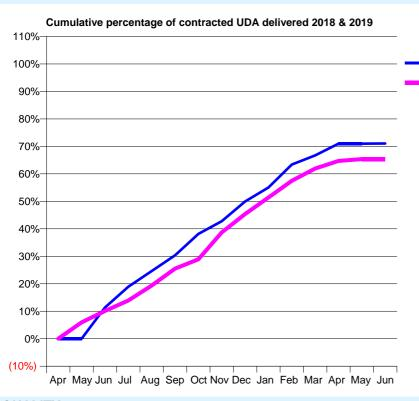
Patients seen in 24 months	Total	Change since previous quarter
Quarter ending March 2018	739	
Quarter ending June 2018	721	1
Quarter ending September 2018	707	1
Quarter ending December 2018	717	\rightarrow
Quarter ending March 2019	719	\rightarrow
Variance since March 2018	(2.7%)	↓



2018

2019

ACTIVITY



Adjusted Scheduled Activity (UDA				
Month	2018	2019		
April	0	0		
May	0	125		
June	238	212		
July	397	292		
August	517	406		
September	637	535		
October	801	607		
November	898	812		
December	1,048	953		
January	1,156	1,079		
February	1,331	1,207		
March	1,401	1,300		
April	1,491	1,358		
May	1,491	1,372		
June	1,492	1,372		

QUALITY

	Quantity	Base Number	Contract	AT	Region	England
% of FP17s for the same patient ID Re-attending within 3 months - Children	51	1,074	4.7%	10.0%	12.3%	11.8%
% of FP17s for the same patient ID Re-attending within 3 months - Adults	0	0	N/A	14.3%	15.9%	15.7%
% of FP17s for the same patient ID Re-attending between 3 & 9 months - Children	774	1,074	72.1%	57.4%	60.2%	58.9%
% of FP17s for the same patient ID Re-attending between 3 & 9 months - Adults	0	0	N/A	52.4%	53.0%	50.8%
% of FP17s for Band 1 Urgent Courses	7	1,029	0.7%	8.2%	9.1%	9.1%
% of FP17s Relating to Free Repair or Replacements	0	1,029	0.0%	1.1%	1.0%	0.8%
% of FP17s Relating to Continuations	6	1,029	0.6%	1.2%	1.0%	0.9%
% of Patients satisfied with the dentistry they have received	0	0	N/A	94.3%	93.2%	92.5%
% of Patients satisfied with the time they had to wait for an appointment	0	0	N/A	90.9%	88.1%	87.0%

^{*} This is based on patients treated on this contract for their most recent course of treatment.



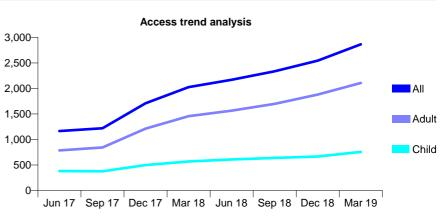
Q49 - Vital Signs At a Glance Contract Report for 840505/0001 - Year end March 2019

Name or company name	MISS E MATHER
Contract type name	GDS Contract
Purpose of contract	General
Contract start date	01/04/2006
Contract end date	

18/19 Contracted general activity (UDA)	6,520
Carry forward general activity (UDA)	0
18/19 Contracted orthodontic activity (UOA)	0
Carry forward orthodontic activity (UOA)	0
Baseline contract value	£163,876.86

ACCESS*

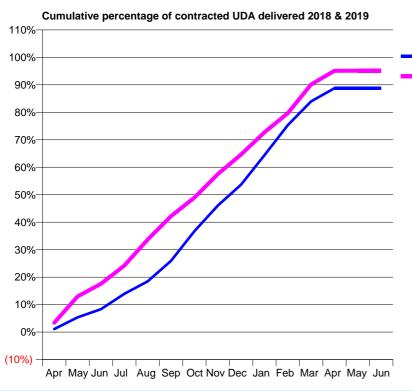




2018

2019

ACTIVITY



Adjusted Scheduled Activity (UDA			
Month	2018	2019	
April	62	224	
May	297	847	
June	461	1,147	
July	770	1,579	
August	1,020	2,195	
September	1,431	2,751	
October	2,025	3,190	
November	2,541	3,748	
December	2,963	4,214	
January	3,553	4,741	
February	4,158	5,195	
March	4,635	5,877	
April	4,900	6,200	
May	4,900	6,204	
June	4,900	6,204	

QO/LETT 1						
	Quantity	Base Number	Contract	AT	Region	England
% of FP17s for the same patient ID Re-attending within 3 months - Children	91	1,257	7.2%	10.0%	12.3%	11.8%
% of FP17s for the same patient ID Re-attending within 3 months - Adults	469	3,387	13.8%	14.3%	15.9%	15.7%
% of FP17s for the same patient ID Re-attending between 3 & 9 months - Children	771	1,257	61.3%	57.4%	60.2%	58.9%
% of FP17s for the same patient ID Re-attending between 3 & 9 months - Adults	1,846	3,387	54.5%	52.4%	53.0%	50.8%
% of FP17s for Band 1 Urgent Courses	369	4,025	9.2%	8.2%	9.1%	9.1%
% of FP17s Relating to Free Repair or Replacements	64	4,025	1.6%	1.1%	1.0%	0.8%
% of FP17s Relating to Continuations	39	4,025	1.0%	1.2%	1.0%	0.9%
% of Patients satisfied with the dentistry they have received	1	1	N/A	94.3%	93.2%	92.5%
% of Patients satisfied with the time they had to wait for an appointment	1	1	N/A	90.9%	88.1%	87.0%

^{*} This is based on patients treated on this contract for their most recent course of treatment.



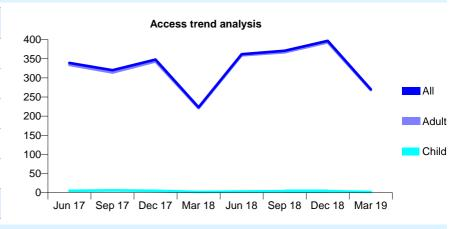
Q49 - Vital Signs At a Glance Contract Report for 840505/0002 - Year end March 2019

Name or company name	MISS E MATHER
Contract type name	PDS Contract
Purpose of contract	General
Contract start date	01/06/2010
Contract end date	31/03/2021

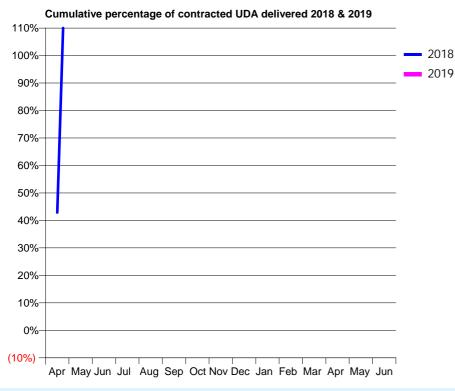
18/19 Contracted general activity (UDA)	50
Carry forward general activity (UDA)	0
18/19 Contracted orthodontic activity (UOA)	0
Carry forward orthodontic activity (UOA)	0
Baseline contract value	£108,763.52

ACCESS*

Patients seen in 24 months	Total	Change since previous quarter
Quarter ending March 2018	223	
Quarter ending June 2018	362	1
Quarter ending September 2018	371	1
Quarter ending December 2018	397	1
Quarter ending March 2019	270	1
Variance since March 2018	21.1%	1



ACTIVITY



Adjusted Scheduled Activity (UDA)		
Month	2018	2019
April	18	57
May	129	134
June	179	231
July	257	322
August	351	401
September	369	564
October	444	644
November	550	763
December	592	862
January	706	1,040
February	836	1,062
March	932	1,113
April	1,001	1,155
May	1,001	1,155
June	1,001	1,155

	Quantity	Base Number	Contract	AT	Region	England
% of FP17s for the same patient ID Re-attending within 3 months - Children	0	6	0.0%	10.0%	12.3%	11.8%
% of FP17s for the same patient ID Re-attending within 3 months - Adults	5	408	1.2%	14.3%	15.9%	15.7%
% of FP17s for the same patient ID Re-attending between 3 & 9 months - Children	0	6	0.0%	57.4%	60.2%	58.9%
% of FP17s for the same patient ID Re-attending between 3 & 9 months - Adults	3	408	0.7%	52.4%	53.0%	50.8%
% of FP17s for Band 1 Urgent Courses	0	405	0.0%	8.2%	9.1%	9.1%
% of FP17s Relating to Free Repair or Replacements	0	405	0.0%	1.1%	1.0%	0.8%
% of FP17s Relating to Continuations	1	405	0.2%	1.2%	1.0%	0.9%
% of Patients satisfied with the dentistry they have received	0	0	N/A	94.3%	93.2%	92.5%
% of Patients satisfied with the time they had to wait for an appointment	0	0	N/A	90.9%	88.1%	87.0%

^{*} This is based on patients treated on this contract for their most recent course of treatment.

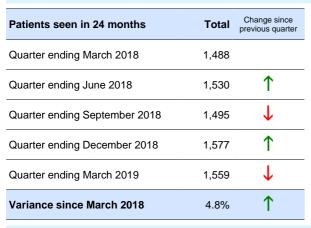


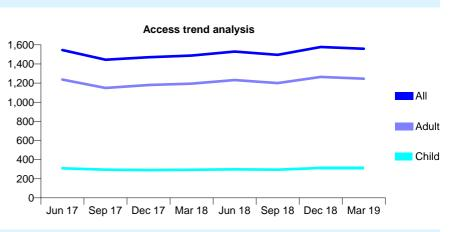
Q49 - Vital Signs At a Glance Contract Report for 840645/0001 - Year end March 2019

Name or company name	MR KS BAMRAH
Contract type name	GDS Contract
Purpose of contract	General
Contract start date	01/04/2006
Contract and date	

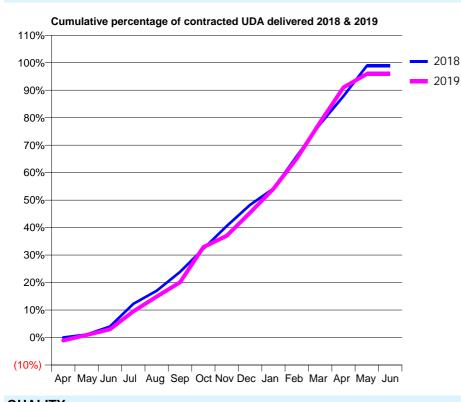
18/19 Contracted general activity (UDA)	10,061
Carry forward general activity (UDA)	111
18/19 Contracted orthodontic activity (UOA)	0
Carry forward orthodontic activity (UOA)	0
Baseline contract value	£266,125.08

ACCESS*





ACTIVITY



	Adjusted Scheduled Activ	vity (UDA)
Month	2018	2019
April	0	-111
May	111	92
June	405	302
July	1,232	958
August	1,713	1,497
September	2,401	2,021
October	3,249	3,309
November	4,084	3,727
December	4,857	4,570
January	5,452	5,443
February	6,643	6,552
March	7,814	7,881
April	8,839	9,157
May	9,950	9,650
June	9,950	9,650

QUALITY						
	Quantity	Base Number	Contract	AT	Region	England
% of FP17s for the same patient ID Re-attending within 3 months - Children	37	348	10.6%	10.0%	12.3%	11.8%
% of FP17s for the same patient ID Re-attending within 3 months - Adults	359	1,515	23.7%	14.3%	15.9%	15.7%
% of FP17s for the same patient ID Re-attending between 3 & 9 months - Children	120	348	34.5%	57.4%	60.2%	58.9%
% of FP17s for the same patient ID Re-attending between 3 & 9 months - Adults	458	1,515	30.2%	52.4%	53.0%	50.8%
% of FP17s for Band 1 Urgent Courses	344	1,814	19.0%	8.2%	9.1%	9.1%
% of FP17s Relating to Free Repair or Replacements	27	1,814	1.5%	1.1%	1.0%	0.8%
% of FP17s Relating to Continuations	2	1,814	0.1%	1.2%	1.0%	0.9%
% of Patients satisfied with the dentistry they have received	2	2	N/A	94.3%	93.2%	92.5%
% of Patients satisfied with the time they had to wait for an appointment	2	2	N/A	90.9%	88.1%	87.0%

^{*} This is based on patients treated on this contract for their most recent course of treatment.



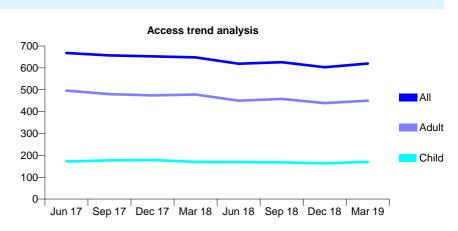
Q49 - Vital Signs At a Glance Contract Report for 840645/0002 - Year end March 2019

Name or company name	MR KS BAMRAH	
Contract type name	GDS Contract	
Purpose of contract	General	
Contract start date	01/04/2006	
Contract end date		

18/19 Contracted general activity (UDA)	3,407
Carry forward general activity (UDA)	32
18/19 Contracted orthodontic activity (UOA)	0
Carry forward orthodontic activity (UOA)	0
Baseline contract value	£73.457.21

ACCESS*

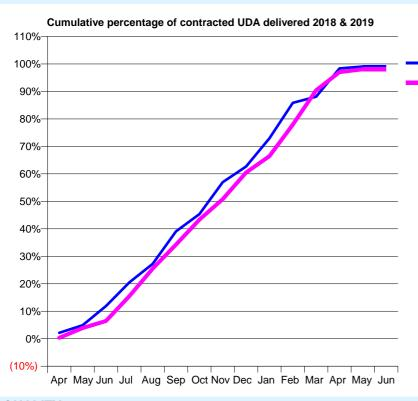
Patients seen in 24 months	Total	Change since previous quarter
Quarter ending March 2018	648	
Quarter ending June 2018	619	1
Quarter ending September 2018	626	\rightarrow
Quarter ending December 2018	603	
Quarter ending March 2019	620	1
Variance since March 2018	(4.3%)	\



2018

2019

ACTIVITY



	Adjusted Scheduled A	ctivity (UDA)
Month	2018	2019
April	73	11
May	168	132
June	405	219
July	698	527
August	928	869
September	1,332	1,168
October	1,544	1,476
November	1,942	1,731
December	2,135	2,061
January	2,485	2,264
February	2,925	2,654
March	3,001	3,080
April	3,351	3,305
May	3,375	3,341
June	3,375	3,341

	Quantity	Base Number	Contract	AT	Region	England
% of FP17s for the same patient ID Re-attending within 3 months - Children	14	185	7.6%	10.0%	12.3%	11.8%
% of FP17s for the same patient ID Re-attending within 3 months - Adults	119	542	22.0%	14.3%	15.9%	15.7%
% of FP17s for the same patient ID Re-attending between 3 & 9 months - Children	67	185	36.2%	57.4%	60.2%	58.9%
% of FP17s for the same patient ID Re-attending between 3 & 9 months - Adults	187	542	34.5%	52.4%	53.0%	50.8%
% of FP17s for Band 1 Urgent Courses	130	707	18.4%	8.2%	9.1%	9.1%
% of FP17s Relating to Free Repair or Replacements	5	707	0.7%	1.1%	1.0%	0.8%
% of FP17s Relating to Continuations	1	707	0.1%	1.2%	1.0%	0.9%
% of Patients satisfied with the dentistry they have received	0	0	N/A	94.3%	93.2%	92.5%
% of Patients satisfied with the time they had to wait for an appointment	0	0	N/A	90.9%	88.1%	87.0%

^{*} This is based on patients treated on this contract for their most recent course of treatment.

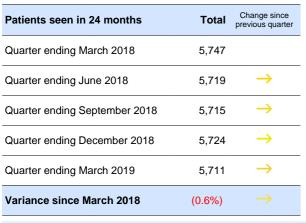


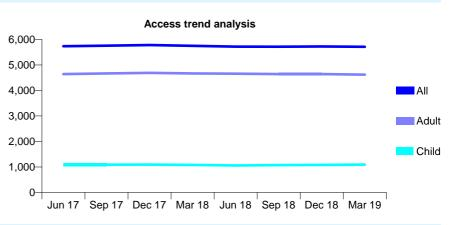
Q49 - Vital Signs At a Glance Contract Report for 858358/0001 - Year end March 2019

Name or company name	MR RG SMITH
Contract type name	GDS Contract
Purpose of contract	General
Contract start date	06/04/2011
Contract end date	

18/19 Contracted general activity (UDA)	16,808
Carry forward general activity (UDA)	547
18/19 Contracted orthodontic activity (UOA)	0
Carry forward orthodontic activity (UOA)	0
Baseline contract value	£370,763.85

ACCESS*

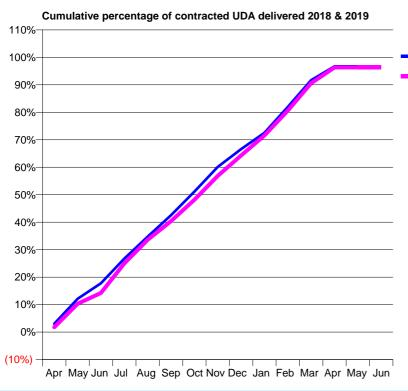




2018

2019

ACTIVITY



Adjusted Scheduled Activity (UDA)				
Month	2018	2019		
April	511	304		
May	2,039	1,737		
June	2,987	2,397		
July	4,499	4,204		
August	5,843	5,649		
September	7,150	6,788		
October	8,593	8,094		
November	10,107	9,559		
December	11,189	10,802		
January	12,189	12,029		
February	13,774	13,546		
March	15,411	15,225		
April	16,261	16,190		
May	16,260	16,194		
June	16,261	16,195		

	Quantity	Base Number	Contract	AT	Region	England
% of FP17s for the same patient ID Re-attending within 3 months - Children	117	1,502	7.8%	10.0%	12.3%	11.8%
% of FP17s for the same patient ID Re-attending within 3 months - Adults	1,007	6,882	14.6%	14.3%	15.9%	15.7%
% of FP17s for the same patient ID Re-attending between 3 & 9 months - Children	791	1,502	52.7%	57.4%	60.2%	58.9%
% of FP17s for the same patient ID Re-attending between 3 & 9 months - Adults	4,122	6,882	59.9%	52.4%	53.0%	50.8%
% of FP17s for Band 1 Urgent Courses	916	7,904	11.6%	8.2%	9.1%	9.1%
% of FP17s Relating to Free Repair or Replacements	132	7,904	1.7%	1.1%	1.0%	0.8%
% of FP17s Relating to Continuations	57	7,904	0.7%	1.2%	1.0%	0.9%
% of Patients satisfied with the dentistry they have received	2	2	N/A	94.3%	93.2%	92.5%
% of Patients satisfied with the time they had to wait for an appointment	2	2	N/A	90.9%	88.1%	87.0%

^{*} This is based on patients treated on this contract for their most recent course of treatment.



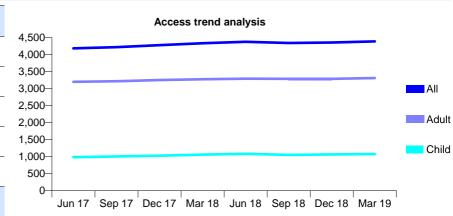
Q49 - Vital Signs At a Glance Contract Report for 866253/0001 - Year end March 2019

Name or company name	MR LB FERGUSON
Contract type name	GDS Contract
Purpose of contract	General
Contract start date	01/04/2010
Contract end date	

18/19 Contracted general activity (UDA)	10,475
Carry forward general activity (UDA)	316
18/19 Contracted orthodontic activity (UOA)	0
Carry forward orthodontic activity (UOA)	0
Baseline contract value	£231,076.86

ACCESS*

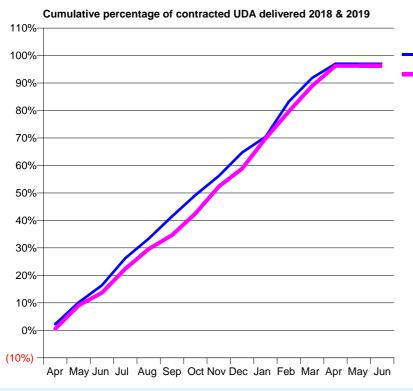
Patients seen in 24 months	Total	Change since previous quarter
Quarter ending March 2018	4,337	
Quarter ending June 2018	4,377	\rightarrow
Quarter ending September 2018	4,342	\rightarrow
Quarter ending December 2018	4,355	\rightarrow
Quarter ending March 2019	4,389	\rightarrow
Variance since March 2018	1.2%	\rightarrow



2018

2019

ACTIVITY



Adjusted Scheduled Activity (UDA)				
Month	2018	2019		
April	237	58		
May	1,064	952		
June	1,717	1,432		
July	2,752	2,345		
August	3,494	3,104		
September	4,343	3,626		
October	5,153	4,453		
November	5,884	5,477		
December	6,778	6,163		
January	7,369	7,306		
February	8,718	8,340		
March	9,620	9,314		
April	10,161	10,084		
May	10,159	10,081		
June	10,159	10,081		

	Quantity	Base Number	Contract	AT	Region	England
% of FP17s for the same patient ID Re-attending within 3 months - Children	95	1,492	6.4%	10.0%	12.3%	11.8%
% of FP17s for the same patient ID Re-attending within 3 months - Adults	543	4,626	11.7%	14.3%	15.9%	15.7%
% of FP17s for the same patient ID Re-attending between 3 & 9 months - Children	880	1,492	59.0%	57.4%	60.2%	58.9%
% of FP17s for the same patient ID Re-attending between 3 & 9 months - Adults	2,816	4,626	60.9%	52.4%	53.0%	50.8%
% of FP17s for Band 1 Urgent Courses	398	5,181	7.7%	8.2%	9.1%	9.1%
% of FP17s Relating to Free Repair or Replacements	69	5,181	1.3%	1.1%	1.0%	0.8%
% of FP17s Relating to Continuations	22	5,181	0.4%	1.2%	1.0%	0.9%
% of Patients satisfied with the dentistry they have received	3	3	N/A	94.3%	93.2%	92.5%
% of Patients satisfied with the time they had to wait for an appointment	3	3	N/A	90.9%	88.1%	87.0%

^{*} This is based on patients treated on this contract for their most recent course of treatment.

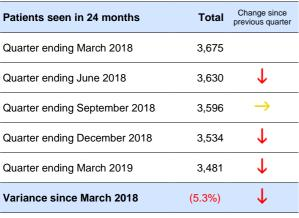


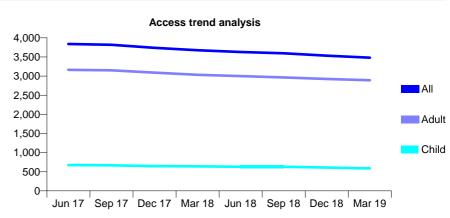
Q49 - Vital Signs At a Glance Contract Report for 907979/0001 - Year end March 2019

Name or company name	MR GA CONLON
Contract type name	GDS Contract
Purpose of contract	General
Contract start date	01/04/2006
Contract end date	

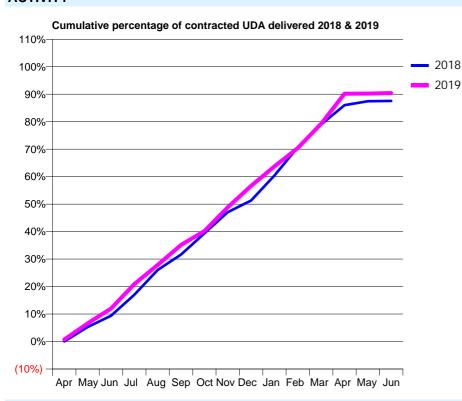
18/19 Contracted general activity (UDA)	11,000
Carry forward general activity (UDA)	0
18/19 Contracted orthodontic activity (UOA)	0
Carry forward orthodontic activity (UOA)	0
Baseline contract value	£242,886.27

ACCESS*





ACTIVITY



Adjusted Scheduled Activity (UDA)					
Month	2018	2019			
April	0	79			
May	636	728			
June	1,122	1,320			
July	2,043	2,300			
August	3,125	3,069			
September	3,800	3,866			
October	4,725	4,422			
November	5,647	5,375			
December	6,156	6,230			
January	7,249	7,011			
February	8,488	7,748			
March	9,476	8,718			
April	10,323	9,922			
May	10,494	9,927			
June	10,506	9,945			

QUALITY						
	Quantity	Base Number	Contract	AT	Region	England
% of FP17s for the same patient ID Re-attending within 3 months - Children	31	759	4.1%	10.0%	12.3%	11.8%
% of FP17s for the same patient ID Re-attending within 3 months - Adults	592	3,989	14.8%	14.3%	15.9%	15.7%
% of FP17s for the same patient ID Re-attending between 3 & 9 months - Children	427	759	56.3%	57.4%	60.2%	58.9%
% of FP17s for the same patient ID Re-attending between 3 & 9 months - Adults	2,173	3,989	54.5%	52.4%	53.0%	50.8%
% of FP17s for Band 1 Urgent Courses	28	4,838	0.6%	8.2%	9.1%	9.1%
% of FP17s Relating to Free Repair or Replacements	26	4,838	0.5%	1.1%	1.0%	0.8%
% of FP17s Relating to Continuations	145	4,838	3.0%	1.2%	1.0%	0.9%
% of Patients satisfied with the dentistry they have received	1	1	N/A	94.3%	93.2%	92.5%
% of Patients satisfied with the time they had to wait for an appointment	1	1	N/A	90.9%	88.1%	87.0%

^{*} This is based on patients treated on this contract for their most recent course of treatment.



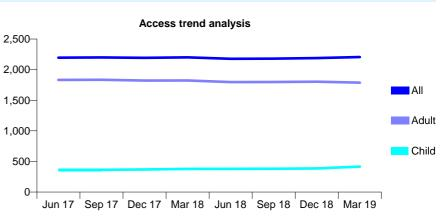
Q49 - Vital Signs At a Glance Contract Report for 912948/0001 - Year end March 2019

Name or company name	MR MF LEE	
Contract type name	GDS Contract	
Purpose of contract	General	
Contract start date	01/04/2006	
Contract end date		

18/19 Contracted general activity (UDA)	6,547
Carry forward general activity (UDA)	0
18/19 Contracted orthodontic activity (UOA)	0
Carry forward orthodontic activity (UOA)	0
Baseline contract value	£175,632.92

ACCESS*

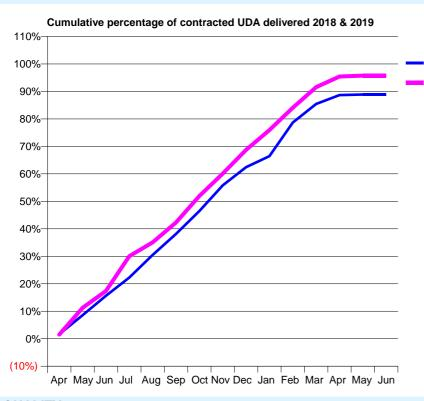




2018

2019

ACTIVITY



	Adjusted Scheduled Activ	ity (UDA)
Month	2018	2019
April	106	98
May	561	738
June	1,024	1,136
July	1,458	1,966
August	1,998	2,296
September	2,496	2,771
October	3,042	3,401
November	3,655	3,934
December	4,087	4,498
January	4,350	4,972
February	5,150	5,504
March	5,593	5,994
April	5,804	6,246
May	5,817	6,269
June	5,817	6,269

QUALITY

	Quantity	Base Number	Contract	AT	Region	England
% of FP17s for the same patient ID Re-attending within 3 months - Children	34	538	6.3%	10.0%	12.3%	11.8%
% of FP17s for the same patient ID Re-attending within 3 months - Adults	223	2,023	11.0%	14.3%	15.9%	15.7%
% of FP17s for the same patient ID Re-attending between 3 & 9 months - Children	242	538	45.0%	57.4%	60.2%	58.9%
% of FP17s for the same patient ID Re-attending between 3 & 9 months - Adults	907	2,023	44.8%	52.4%	53.0%	50.8%
% of FP17s for Band 1 Urgent Courses	200	2,589	7.7%	8.2%	9.1%	9.1%
% of FP17s Relating to Free Repair or Replacements	2	2,589	0.1%	1.1%	1.0%	0.8%
% of FP17s Relating to Continuations	4	2,589	0.2%	1.2%	1.0%	0.9%
% of Patients satisfied with the dentistry they have received	0	0	N/A	94.3%	93.2%	92.5%
% of Patients satisfied with the time they had to wait for an appointment	0	0	N/A	90.9%	88.1%	87.0%

^{*} This is based on patients treated on this contract for their most recent course of treatment.

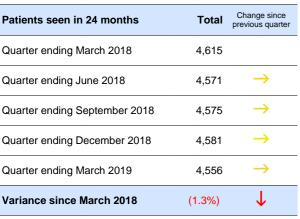


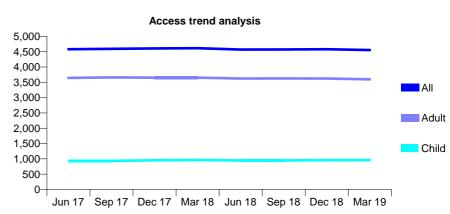
Q49 - Vital Signs At a Glance Contract Report for 914223/0001 - Year end March 2019

Name or company name	MR S TAYLOR
Contract type name	GDS Contract
Purpose of contract	General
Contract start date	01/04/2006
Contract end date	

18/19 Contracted general activity (UDA)	12,600
Carry forward general activity (UDA)	343
18/19 Contracted orthodontic activity (UOA)	0
Carry forward orthodontic activity (UOA)	0
Baseline contract value	£381,078.78

ACCESS*

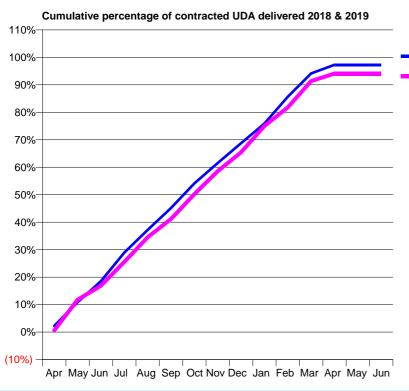




2018

2019

ACTIVITY



	Adjusted Scheduled Activ	ity (UDA)
Month	2018	2019
April	285	79
May	1,374	1,486
June	2,334	2,128
July	3,646	3,221
August	4,689	4,349
September	5,688	5,188
October	6,820	6,328
November	7,754	7,379
December	8,661	8,245
January	9,567	9,448
February	10,793	10,305
March	11,863	11,510
April	12,257	11,856
May	12,257	11,856
June	12,257	11,856

QUALITY

	Quantity	Base Number	Contract	AT	Region	England
% of FP17s for the same patient ID Re-attending within 3 months - Children	72	1,400	5.1%	10.0%	12.3%	11.8%
% of FP17s for the same patient ID Re-attending within 3 months - Adults	679	5,445	12.5%	14.3%	15.9%	15.7%
% of FP17s for the same patient ID Re-attending between 3 & 9 months - Children	920	1,400	65.7%	57.4%	60.2%	58.9%
% of FP17s for the same patient ID Re-attending between 3 & 9 months - Adults	3,456	5,445	63.5%	52.4%	53.0%	50.8%
% of FP17s for Band 1 Urgent Courses	279	6,835	4.1%	8.2%	9.1%	9.1%
% of FP17s Relating to Free Repair or Replacements	101	6,835	1.5%	1.1%	1.0%	0.8%
% of FP17s Relating to Continuations	126	6,835	1.8%	1.2%	1.0%	0.9%
% of Patients satisfied with the dentistry they have received	1	1	N/A	94.3%	93.2%	92.5%
% of Patients satisfied with the time they had to wait for an appointment	1	1	N/A	90.9%	88.1%	87.0%

^{*} This is based on patients treated on this contract for their most recent course of treatment.



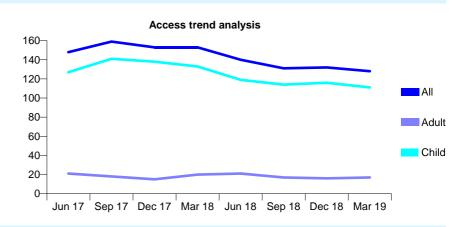
Q49 - Vital Signs At a Glance Contract Report for 914797/0001 - Year end March 2019

Name or company name	MR RJ PARKER
Contract type name	GDS Contract
Purpose of contract	General and Orthodontic
Contract start date	01/04/2006
Contract end date	

18/19 Contracted general activity (UDA)	300
Carry forward general activity (UDA)	-2
18/19 Contracted orthodontic activity (UOA)	810
Carry forward orthodontic activity (UOA)	0
Baseline contract value	£60,888.69

ACCESS*

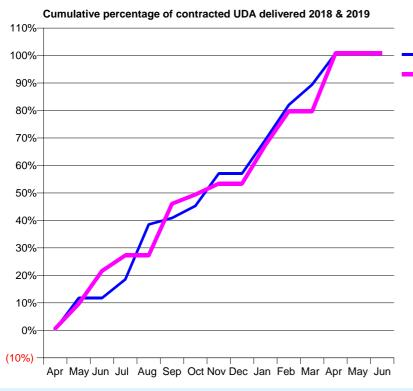
Patients seen in 24 months	Total	Change since previous quarter
Quarter ending March 2018	153	
Quarter ending June 2018	140	1
Quarter ending September 2018	131	1
Quarter ending December 2018	132	\rightarrow
Quarter ending March 2019	128	1
Variance since March 2018	(16.3%)	1



2018

2019

ACTIVITY



	Adjusted Scheduled Activity (UDA)		
Month	2018	2019	
April	1	2	
May	35	29	
June	35	65	
July	56	82	
August	116	82	
September	123	138	
October	136	148	
November	171	160	
December	171	160	
January	208	202	
February	246	239	
March	268	239	
April	302	302	
May	302	302	
June	302	302	

44.						
	Quantity	Base Number	Contract	AT	Region	England
% of FP17s for the same patient ID Re-attending within 3 months - Children	28	309	9.1%	10.0%	12.3%	11.8%
% of FP17s for the same patient ID Re-attending within 3 months - Adults	0	4	0.0%	14.3%	15.9%	15.7%
% of FP17s for the same patient ID Re-attending between 3 & 9 months - Children	138	309	44.7%	57.4%	60.2%	58.9%
% of FP17s for the same patient ID Re-attending between 3 & 9 months - Adults	0	4	0.0%	52.4%	53.0%	50.8%
% of FP17s for Band 1 Urgent Courses	12	185	6.5%	8.2%	9.1%	9.1%
% of FP17s Relating to Free Repair or Replacements	0	185	0.0%	1.1%	1.0%	0.8%
% of FP17s Relating to Continuations	0	185	0.0%	1.2%	1.0%	0.9%
% of Patients satisfied with the dentistry they have received	0	0	N/A	94.3%	93.2%	92.5%
% of Patients satisfied with the time they had to wait for an appointment	0	0	N/A	90.9%	88.1%	87.0%

^{*} This is based on patients treated on this contract for their most recent course of treatment.



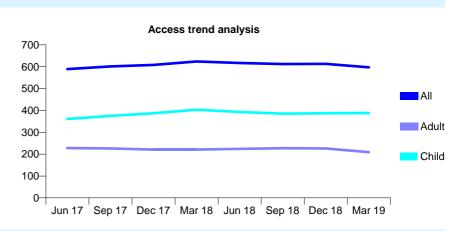
Q49 - Vital Signs At a Glance Contract Report for 916870/0001 - Year end March 2019

Name or company name	MR WD DOBLE
Contract type name	GDS Contract
Purpose of contract	General and Orthodontic
Contract start date	01/10/2013
Contract and date	

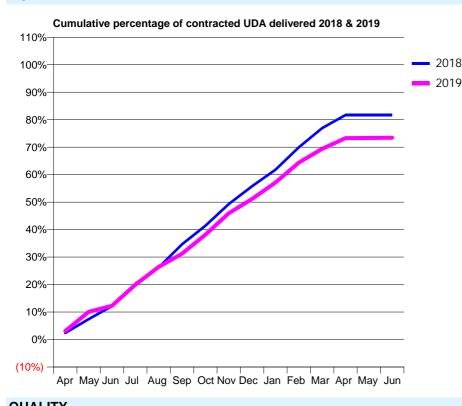
18/19 Contracted general activity (UDA)	1,921
Carry forward general activity (UDA)	0
18/19 Contracted orthodontic activity (UOA)	0
Carry forward orthodontic activity (UOA)	0
Baseline contract value	£48,356.66

ACCESS*

Patients seen in 24 months	Total	Change since previous quarter
Quarter ending March 2018	624	
Quarter ending June 2018	617	\
Quarter ending September 2018	612	\rightarrow
Quarter ending December 2018	613	\rightarrow
Quarter ending March 2019	597	1
Variance since March 2018	(4.3%)	1



ACTIVITY



	Adjusted Scheduled Activi	ty (UDA)
Month	2018	2019
April	46	59
May	143	193
June	234	236
July	389	383
August	504	508
September	665	600
October	795	732
November	947	883
December	1,071	983
January	1,187	1,097
February	1,344	1,236
March	1,478	1,333
April	1,569	1,408
May	1,569	1,409
June	1,569	1,410

QUALITY Quantity **Base Number** Contract ΑT Region **England** 10.0% % of FP17s for the same patient ID Re-attending within 3 months - Children 64 697 9.2% 12.3% 11.8% 15.7% % of FP17s for the same patient ID Re-attending within 3 months - Adults 29 267 10.9% 14.3% 15.9% % of FP17s for the same patient ID Re-attending between 3 & 9 months - Children 57.4% 60.2% 58.9% 526 697 75.5% 53.0% % of FP17s for the same patient ID Re-attending between 3 & 9 months - Adults 199 74.5% 52.4% 50.8% 267 % of FP17s for Band 1 Urgent Courses 26 955 2.7% 8.2% 9.1% 9.1% % of FP17s Relating to Free Repair or Replacements 955 0.0% 1.0% 0.8% 0 1.1% % of FP17s Relating to Continuations 0 955 0.0% 1.2% 1.0% 0.9% % of Patients satisfied with the dentistry they have received 0 N/A 94.3% 93.2% 92.5% % of Patients satisfied with the time they had to wait for an appointment 0 N/A 90.9% 88.1% 87.0%

^{*} This is based on patients treated on this contract for their most recent course of treatment.

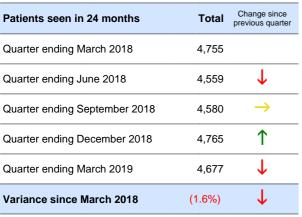


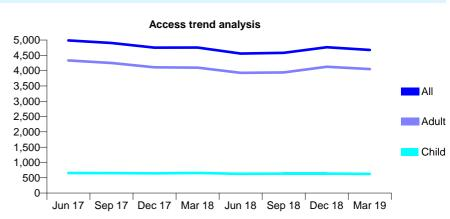
Q49 - Vital Signs At a Glance Contract Report for 917427/0003 - Year end March 2019

Name or company name	MR P BRANTINGHAM	
Contract type name	GDS Contract	
Purpose of contract	General	
Contract start date	01/04/2006	
Contract end date		

18/19 Contracted general activity (UDA)	14,639
Carry forward general activity (UDA)	250
18/19 Contracted orthodontic activity (UOA)	0
Carry forward orthodontic activity (UOA)	0
Baseline contract value	£484,857.67

ACCESS*

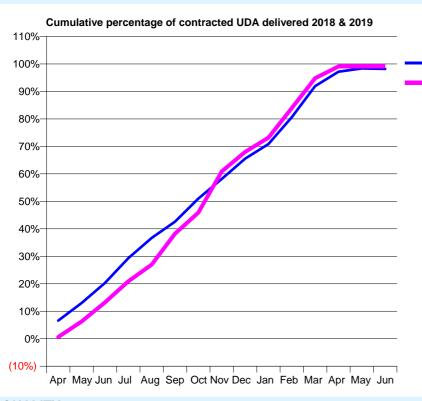




2018

2019

ACTIVITY



·	Adjusted Scheduled Activi	ty (UDA)
Month	2018	2019
April	914	95
May	1,806	920
June	2,816	1,933
July	4,073	3,062
August	5,091	3,949
September	5,916	5,597
October	7,079	6,722
November	8,071	8,910
December	9,096	9,948
January	9,837	10,711
February	11,193	12,291
March	12,766	13,877
April	13,491	14,505
May	13,658	14,505
June	13,634	14,505

QUALITY

	Quantity	Base Number	Contract	AT	Region	England
% of FP17s for the same patient ID Re-attending within 3 months - Children	79	947	8.3%	10.0%	12.3%	11.8%
% of FP17s for the same patient ID Re-attending within 3 months - Adults	949	5,472	17.3%	14.3%	15.9%	15.7%
% of FP17s for the same patient ID Re-attending between 3 & 9 months - Children	541	947	57.1%	57.4%	60.2%	58.9%
% of FP17s for the same patient ID Re-attending between 3 & 9 months - Adults	2,331	5,472	42.6%	52.4%	53.0%	50.8%
% of FP17s for Band 1 Urgent Courses	609	6,363	9.6%	8.2%	9.1%	9.1%
% of FP17s Relating to Free Repair or Replacements	73	6,363	1.1%	1.1%	1.0%	0.8%
% of FP17s Relating to Continuations	188	6,363	3.0%	1.2%	1.0%	0.9%
% of Patients satisfied with the dentistry they have received	1	1	N/A	94.3%	93.2%	92.5%
% of Patients satisfied with the time they had to wait for an appointment	1	1	N/A	90.9%	88.1%	87.0%

^{*} This is based on patients treated on this contract for their most recent course of treatment.



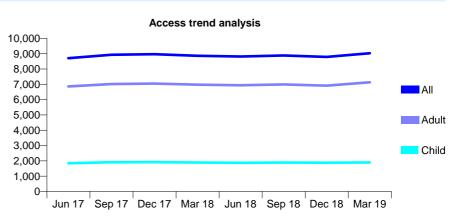
Q49 - Vital Signs At a Glance Contract Report for 917427/0004 - Year end March 2019

Name or company name	MR P BRANTINGHAM
Contract type name	GDS Contract
Purpose of contract	General
Contract start date	01/04/2006
Contract end date	

18/19 Contracted general activity (UDA)	30,477
Carry forward general activity (UDA)	0
18/19 Contracted orthodontic activity (UOA)	0
Carry forward orthodontic activity (UOA)	0
Baseline contract value	£980,612.64

ACCESS*

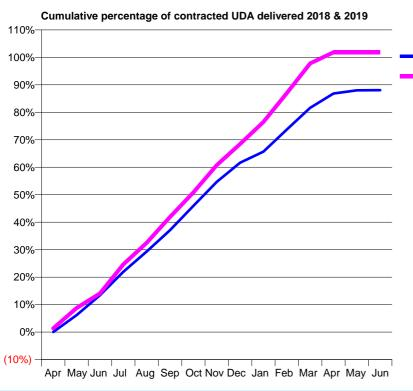




2018

2019

ACTIVITY



	Adjusted Scheduled Activ	vity (UDA)
Month	2018	2019
April	19	425
May	1,989	2,673
June	4,306	4,291
July	7,041	7,509
August	9,421	9,914
September	11,904	12,769
October	14,741	15,493
November	17,549	18,521
December	19,774	20,860
January	21,076	23,316
February	23,653	26,510
March	26,186	29,804
April	27,856	31,031
May	28,241	31,032
June	28,254	31,032

QUALITY

QO/LLITT						
	Quantity	Base Number	Contract	AT	Region	England
% of FP17s for the same patient ID Re-attending within 3 months - Children	357	2,824	12.6%	10.0%	12.3%	11.8%
% of FP17s for the same patient ID Re-attending within 3 months - Adults	2,058	10,131	20.3%	14.3%	15.9%	15.7%
% of FP17s for the same patient ID Re-attending between 3 & 9 months - Children	1,389	2,824	49.2%	57.4%	60.2%	58.9%
% of FP17s for the same patient ID Re-attending between 3 & 9 months - Adults	4,503	10,131	44.4%	52.4%	53.0%	50.8%
% of FP17s for Band 1 Urgent Courses	1,603	12,849	12.5%	8.2%	9.1%	9.1%
% of FP17s Relating to Free Repair or Replacements	259	12,849	2.0%	1.1%	1.0%	0.8%
% of FP17s Relating to Continuations	300	12,849	2.3%	1.2%	1.0%	0.9%
% of Patients satisfied with the dentistry they have received	2	2	N/A	94.3%	93.2%	92.5%
% of Patients satisfied with the time they had to wait for an appointment	2	2	N/A	90.9%	88.1%	87.0%

^{*} This is based on patients treated on this contract for their most recent course of treatment.

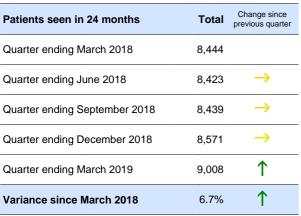


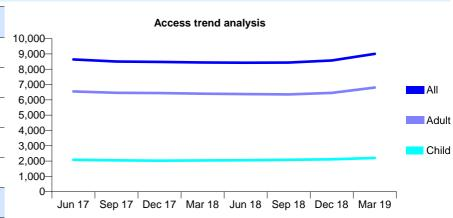
Q49 - Vital Signs At a Glance Contract Report for 920045/0002 - Year end March 2019

Name or company name	MRS PA DODD
Contract type name	GDS Contract
Purpose of contract	General and Orthodontic
Contract start date	01/04/2006
Contract end date	

18/19 Contracted general activity (UDA)	24,881
Carry forward general activity (UDA)	0
18/19 Contracted orthodontic activity (UOA)	0
Carry forward orthodontic activity (UOA)	0
Baseline contract value	£616,536.65

ACCESS*

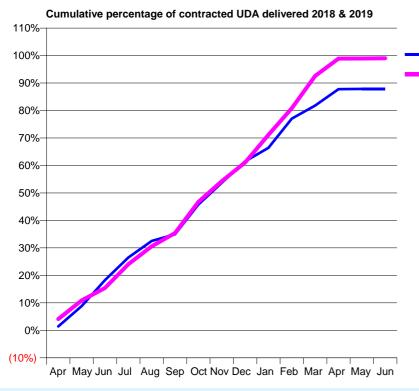




2018

2019

ACTIVITY



	Adjusted Scheduled Acti	vity (UDA)
Month	2018	2019
April	337	1,015
May	2,096	2,708
June	4,335	3,831
July	6,283	5,979
August	7,714	7,603
September	8,288	8,804
October	10,862	11,628
November	12,739	13,506
December	14,582	15,186
January	15,756	17,698
February	18,284	20,109
March	19,410	23,034
April	20,827	24,598
May	20,848	24,614
June	20,848	24,632

	Quantity	Base Number	Contract	AT	Region	England
% of FP17s for the same patient ID Re-attending within 3 months - Children	197	3,786	5.2%	10.0%	12.3%	11.8%
% of FP17s for the same patient ID Re-attending within 3 months - Adults	743	10,298	7.2%	14.3%	15.9%	15.7%
% of FP17s for the same patient ID Re-attending between 3 & 9 months - Children	2,547	3,786	67.3%	57.4%	60.2%	58.9%
% of FP17s for the same patient ID Re-attending between 3 & 9 months - Adults	6,598	10,298	64.1%	52.4%	53.0%	50.8%
% of FP17s for Band 1 Urgent Courses	582	12,881	4.5%	8.2%	9.1%	9.1%
% of FP17s Relating to Free Repair or Replacements	59	12,881	0.5%	1.1%	1.0%	0.8%
% of FP17s Relating to Continuations	34	12,881	0.3%	1.2%	1.0%	0.9%
% of Patients satisfied with the dentistry they have received	6	6	N/A	94.3%	93.2%	92.5%
% of Patients satisfied with the time they had to wait for an appointment	6	6	N/A	90.9%	88.1%	87.0%

^{*} This is based on patients treated on this contract for their most recent course of treatment.

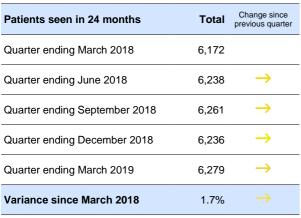


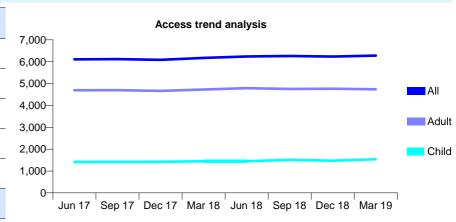
Q49 - Vital Signs At a Glance Contract Report for 925705/0001 - Year end March 2019

Name or company name	MR SA EABORN
Contract type name	GDS Contract
Purpose of contract	General
Contract start date	01/04/2006
Contract and data	

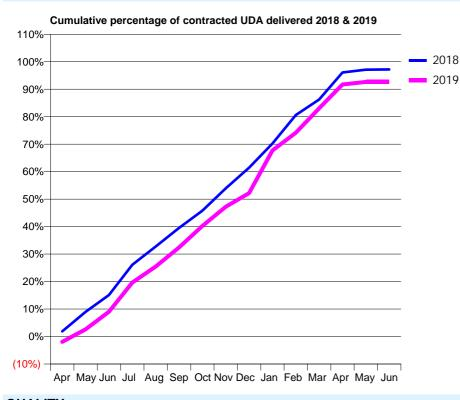
18/19 Contracted general activity (UDA)	16,181
Carry forward general activity (UDA)	458
18/19 Contracted orthodontic activity (UOA)	0
Carry forward orthodontic activity (UOA)	0
Baseline contract value	£447,627.64

ACCESS*





ACTIVITY



	Adjusted Scheduled Activ	vity (UDA)
Month	2018	2019
April	309	-316
May	1,479	427
June	2,484	1,457
July	4,296	3,179
August	5,382	4,121
September	6,492	5,246
October	7,532	6,512
November	8,861	7,644
December	10,100	8,441
January	11,544	10,952
February	13,250	12,001
March	14,182	13,441
April	15,798	14,840
May	15,964	14,993
June	15,982	14,993

QUALITY						
	Quantity	Base Number	Contract	AT	Region	England
% of FP17s for the same patient ID Re-attending within 3 months - Children	102	1,904	5.4%	10.0%	12.3%	11.8%
% of FP17s for the same patient ID Re-attending within 3 months - Adults	769	5,629	13.7%	14.3%	15.9%	15.7%
% of FP17s for the same patient ID Re-attending between 3 $&9$ months - Children	827	1,904	43.4%	57.4%	60.2%	58.9%
% of FP17s for the same patient ID Re-attending between 3 $&9$ months - Adults	2,445	5,629	43.4%	52.4%	53.0%	50.8%
% of FP17s for Band 1 Urgent Courses	636	7,433	8.6%	8.2%	9.1%	9.1%
% of FP17s Relating to Free Repair or Replacements	119	7,433	1.6%	1.1%	1.0%	0.8%
% of FP17s Relating to Continuations	89	7,433	1.2%	1.2%	1.0%	0.9%
% of Patients satisfied with the dentistry they have received	2	2	N/A	94.3%	93.2%	92.5%
% of Patients satisfied with the time they had to wait for an appointment	2	2	N/A	90.9%	88.1%	87.0%

^{*} This is based on patients treated on this contract for their most recent course of treatment.

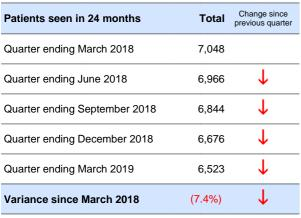


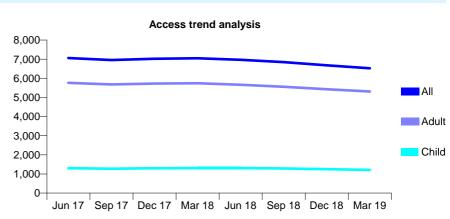
Q49 - Vital Signs At a Glance Contract Report for 933406/0001 - Year end March 2019

Name or company name	MR JI SYKES
Contract type name	GDS Contract
Purpose of contract	General
Contract start date	11/08/2007
Contract end date	

18/19 Contracted general activity (UDA)	19,332
Carry forward general activity (UDA)	134
18/19 Contracted orthodontic activity (UOA)	0
Carry forward orthodontic activity (UOA)	0
Baseline contract value	£441,683.67

ACCESS*

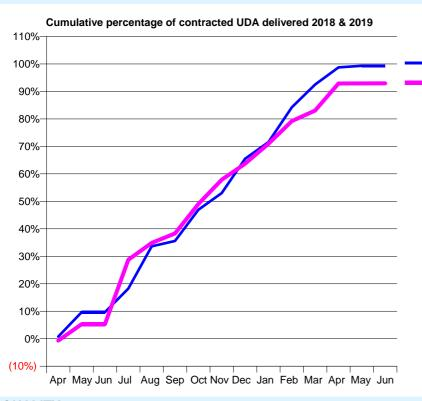




2018

2019

ACTIVITY



	Adjusted Scheduled Acti	vity (UDA)
Month	2018	2019
April	153	-134
May	1,871	1,020
June	1,871	1,020
July	3,530	5,556
August	6,500	6,744
September	6,881	7,405
October	9,074	9,476
November	10,250	11,190
December	12,660	12,310
January	13,830	13,710
February	16,276	15,309
March	17,883	16,053
April	19,087	17,955
May	19,198	17,961
June	19,198	17,964

QUALITY

	Quantity	Base Number	Contract	AT	Region	England
% of FP17s for the same patient ID Re-attending within 3 months - Children	137	1,714	8.0%	10.0%	12.3%	11.8%
% of FP17s for the same patient ID Re-attending within 3 months - Adults	872	6,352	13.7%	14.3%	15.9%	15.7%
% of FP17s for the same patient ID Re-attending between 3 & 9 months - Children	1,118	1,714	65.2%	57.4%	60.2%	58.9%
% of FP17s for the same patient ID Re-attending between 3 & 9 months - Adults	3,015	6,352	47.5%	52.4%	53.0%	50.8%
% of FP17s for Band 1 Urgent Courses	706	8,379	8.4%	8.2%	9.1%	9.1%
% of FP17s Relating to Free Repair or Replacements	155	8,379	1.8%	1.1%	1.0%	0.8%
% of FP17s Relating to Continuations	120	8,379	1.4%	1.2%	1.0%	0.9%
% of Patients satisfied with the dentistry they have received	5	5	N/A	94.3%	93.2%	92.5%
% of Patients satisfied with the time they had to wait for an appointment	4	5	N/A	90.9%	88.1%	87.0%

^{*} This is based on patients treated on this contract for their most recent course of treatment.



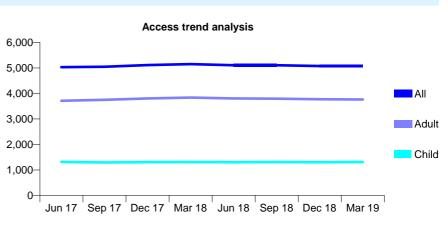
Q49 - Vital Signs At a Glance Contract Report for 934518/0001 - Year end March 2019

Name or company name	Mrs J D Black and Mr G Cowie
Contract type name	GDS Contract
Purpose of contract	General
Contract start date	01/04/2006
Contract end date	

18/19 Contracted general activity (UDA)	16,216
Carry forward general activity (UDA)	599
18/19 Contracted orthodontic activity (UOA)	0
Carry forward orthodontic activity (UOA)	0
Baseline contract value	£443,375.33

ACCESS*

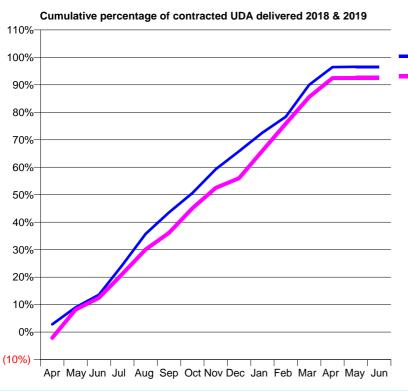




2018

2019

ACTIVITY



	Adjusted Scheduled Activity (UDA)				
Month	2018	2019			
April	464	-340			
May	1,462	1,329			
June	2,210	2,024			
July	3,955	3,433			
August	5,803	4,881			
September	7,060	5,858			
October	8,206	7,311			
November	9,612	8,512			
December	10,674	9,083			
January	11,771	10,701			
February	12,710	12,303			
March	14,589	13,871			
April	15,639	14,990			
May	15,657	14,995			
June	15,657	14,995			

QUALITY

QO/LETT						
	Quantity	Base Number	Contract	AT	Region	England
% of FP17s for the same patient ID Re-attending within 3 months - Children	114	1,724	6.6%	10.0%	12.3%	11.8%
% of FP17s for the same patient ID Re-attending within 3 months - Adults	528	4,520	11.7%	14.3%	15.9%	15.7%
% of FP17s for the same patient ID Re-attending between 3 & 9 months - Children	877	1,724	50.9%	57.4%	60.2%	58.9%
% of FP17s for the same patient ID Re-attending between 3 & 9 months - Adults	2,135	4,520	47.2%	52.4%	53.0%	50.8%
% of FP17s for Band 1 Urgent Courses	370	6,200	6.0%	8.2%	9.1%	9.1%
% of FP17s Relating to Free Repair or Replacements	57	6,200	0.9%	1.1%	1.0%	0.8%
% of FP17s Relating to Continuations	17	6,200	0.3%	1.2%	1.0%	0.9%
% of Patients satisfied with the dentistry they have received	5	5	N/A	94.3%	93.2%	92.5%
% of Patients satisfied with the time they had to wait for an appointment	4	5	N/A	90.9%	88.1%	87.0%

^{*} This is based on patients treated on this contract for their most recent course of treatment.



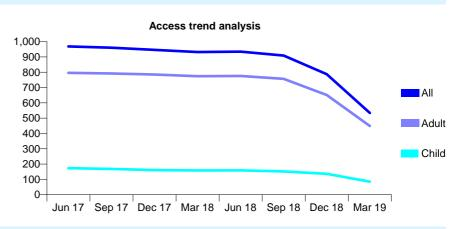
Q49 - Vital Signs At a Glance Contract Report for 937932/0003 - Year end March 2019

Name or company name	MR I STEELE
Contract type name	GDS Contract
Purpose of contract	General
Contract start date	02/01/2014
Contract end date	31/10/2018

18/19 Contracted general activity (UDA)	1,750
Carry forward general activity (UDA)	0
18/19 Contracted orthodontic activity (UOA)	0
Carry forward orthodontic activity (UOA)	0
Baseline contract value	£43,055.94

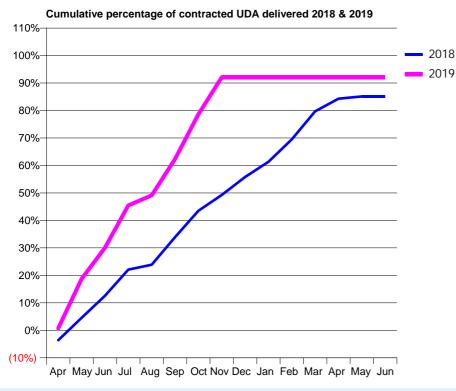
ACCESS*

Patients seen in 24 months	Total	Change since previous quarter
Quarter ending March 2018	932	
Quarter ending June 2018	935	\rightarrow
Quarter ending September 2018	909	1
Quarter ending December 2018	787	1
Quarter ending March 2019	534	1
Variance since March 2018	(42.7%)	Ţ



2019

ACTIVITY



	Adjusted Scheduled Activ	vity (UDA)
Month	2018	2019
April	-109	13
May	137	328
June	377	526
July	663	795
August	716	859
September	1,017	1,090
October	1,305	1,376
November	1,478	1,612
December	1,673	1,612
January	1,840	1,612
February	2,085	1,612
March	2,390	1,612
April	2,529	1,612
May	2,554	1,612
June	2,554	1,612

	Quantity	Base Number	Contract	AT	Region	England
% of FP17s for the same patient ID Re-attending within 3 months - Children	9	137	6.6%	10.0%	12.3%	11.8%
% of FP17s for the same patient ID Re-attending within 3 months - Adults	106	797	13.3%	14.3%	15.9%	15.7%
% of FP17s for the same patient ID Re-attending between 3 & 9 months - Children	88	137	64.2%	57.4%	60.2%	58.9%
% of FP17s for the same patient ID Re-attending between 3 & 9 months - Adults	531	797	66.6%	52.4%	53.0%	50.8%
% of FP17s for Band 1 Urgent Courses	3	841	0.4%	8.2%	9.1%	9.1%
% of FP17s Relating to Free Repair or Replacements	24	841	2.9%	1.1%	1.0%	0.8%
% of FP17s Relating to Continuations	21	841	2.5%	1.2%	1.0%	0.9%
% of Patients satisfied with the dentistry they have received	0	0	N/A	94.3%	93.2%	92.5%
% of Patients satisfied with the time they had to wait for an appointment	0	0	N/A	90.9%	88.1%	87.0%

^{*} This is based on patients treated on this contract for their most recent course of treatment.



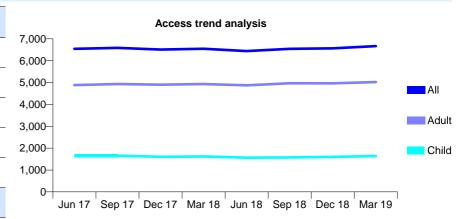
Q49 - Vital Signs At a Glance Contract Report for 941212/0001 - Year end March 2019

Name or company name	MR I DAVIES
Contract type name	GDS Contract
Purpose of contract	General and Orthodontic
Contract start date	01/05/2011
Contract end date	

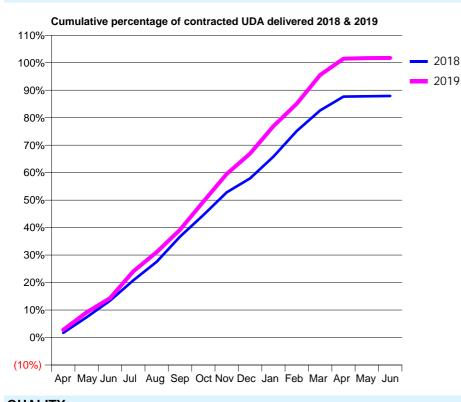
18/19 Contracted general activity (UDA)	21,674
Carry forward general activity (UDA)	0
18/19 Contracted orthodontic activity (UOA)	0
Carry forward orthodontic activity (UOA)	0
Baseline contract value	£573,218.84

ACCESS*





ACTIVITY



	Adjusted Scheduled Acti	vity (UDA)
Month	2018	2019
April	372	612
May	1,602	1,987
June	2,902	3,103
July	4,510	5,218
August	5,971	6,741
September	7,957	8,501
October	9,660	10,719
November	11,455	12,903
December	12,554	14,506
January	14,265	16,674
February	16,293	18,450
March	17,912	20,705
April	19,000	21,995
May	19,025	22,040
June	19,054	22,051

QUALITY						
	Quantity	Base Number	Contract	AT	Region	England
% of FP17s for the same patient ID Re-attending within 3 months - Children	228	2,387	9.6%	10.0%	12.3%	11.8%
% of FP17s for the same patient ID Re-attending within 3 months - Adults	1,567	7,555	20.7%	14.3%	15.9%	15.7%
% of FP17s for the same patient ID Re-attending between 3 & 9 months - Children	1,261	2,387	52.8%	57.4%	60.2%	58.9%
% of FP17s for the same patient ID Re-attending between 3 & 9 months - Adults	3,736	7,555	49.5%	52.4%	53.0%	50.8%
% of FP17s for Band 1 Urgent Courses	1,047	8,923	11.7%	8.2%	9.1%	9.1%
% of FP17s Relating to Free Repair or Replacements	189	8,923	2.1%	1.1%	1.0%	0.8%
% of FP17s Relating to Continuations	169	8,923	1.9%	1.2%	1.0%	0.9%
% of Patients satisfied with the dentistry they have received	4	4	N/A	94.3%	93.2%	92.5%
% of Patients satisfied with the time they had to wait for an appointment	3	4	N/A	90.9%	88.1%	87.0%

^{*} This is based on patients treated on this contract for their most recent course of treatment.



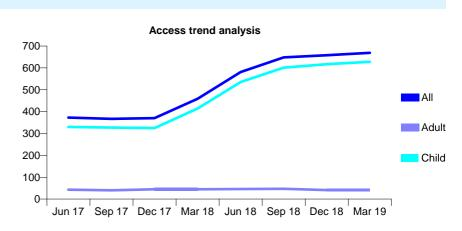
Q49 - Vital Signs At a Glance Contract Report for 943754/0003 - Year end March 2019

Name or company name	MR S ISMAIL
Contract type name	GDS Contract
Purpose of contract	General and Orthodontic
Contract start date	01/07/2012
Contract end date	

18/19 Contracted general activity (UDA)	866
Carry forward general activity (UDA)	1,069
18/19 Contracted orthodontic activity (UOA)	0
Carry forward orthodontic activity (UOA)	0
Baseline contract value	£22,148.06

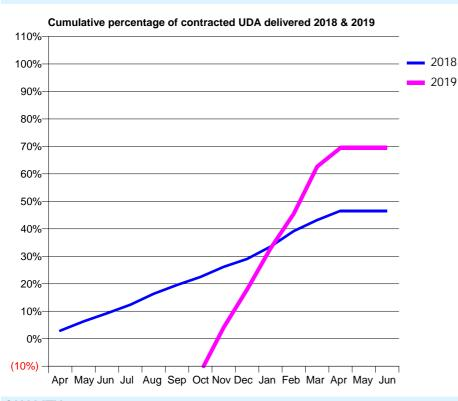
ACCESS*

Patients seen in 24 months	Total	Change since previous quarter
Quarter ending March 2018	459	
Quarter ending June 2018	581	1
Quarter ending September 2018	648	1
Quarter ending December 2018	658	\rightarrow
Quarter ending March 2019	669	\rightarrow
Variance since March 2018	45.8%	1



2018

ACTIVITY



Adjusted Scheduled Activity (UDA)			
Month	2018	2019	
April	58	-953	
May	126	-855	
June	185	-739	
July	247	-575	
August	327	-403	
September	391	-237	
October	449	-106	
November	523	36	
December	581	155	
January	670	284	
February	783	394	
March	864	542	
April	931	601	
May	931	601	
June	931	601	

QUALITY

	Quantity	Base Number	Contract	AT	Region	England
% of FP17s for the same patient ID Re-attending within 3 months - Children	100	1,185	8.4%	10.0%	12.3%	11.8%
% of FP17s for the same patient ID Re-attending within 3 months - Adults	0	0	N/A	14.3%	15.9%	15.7%
% of FP17s for the same patient ID Re-attending between 3 & 9 months - Children	661	1,185	55.8%	57.4%	60.2%	58.9%
% of FP17s for the same patient ID Re-attending between 3 & 9 months - Adults	0	0	N/A	52.4%	53.0%	50.8%
% of FP17s for Band 1 Urgent Courses	33	1,185	2.8%	8.2%	9.1%	9.1%
% of FP17s Relating to Free Repair or Replacements	0	1,185	0.0%	1.1%	1.0%	0.8%
% of FP17s Relating to Continuations	0	1,185	0.0%	1.2%	1.0%	0.9%
% of Patients satisfied with the dentistry they have received	0	0	N/A	94.3%	93.2%	92.5%
% of Patients satisfied with the time they had to wait for an appointment	0	0	N/A	90.9%	88.1%	87.0%

^{*} This is based on patients treated on this contract for their most recent course of treatment.

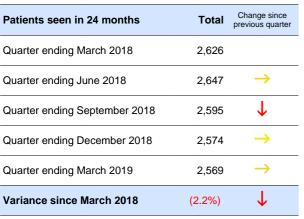


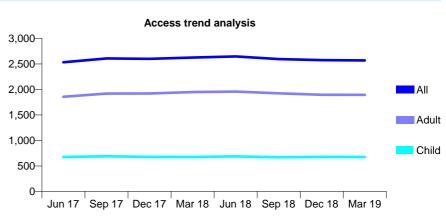
Q49 - Vital Signs At a Glance Contract Report for 960322/0001 - Year end March 2019

Name or company name	MR AJ CHURM
Contract type name	GDS Contract
Purpose of contract	General
Contract start date	01/08/2009
Contract end date	

18/19 Contracted general activity (UDA)	5,962
Carry forward general activity (UDA)	73
18/19 Contracted orthodontic activity (UOA)	0
Carry forward orthodontic activity (UOA)	0
Baseline contract value	£176,538.18

ACCESS*

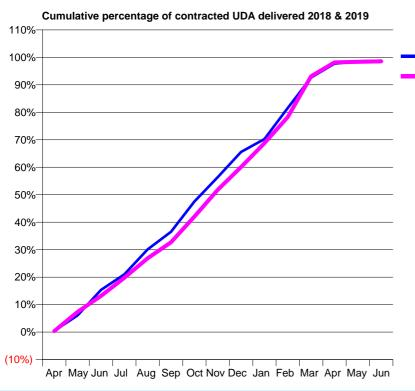




2018

2019

ACTIVITY



Adjusted Scheduled Activity (UDA)		
Month	2018	2019
April	27	23
May	364	441
June	916	783
July	1,253	1,178
August	1,796	1,603
September	2,177	1,949
October	2,832	2,507
November	3,362	3,089
December	3,909	3,582
January	4,189	4,100
February	4,863	4,669
March	5,525	5,552
April	5,824	5,852
May	5,875	5,864
June	5,889	5,874

QUALITY

401						
	Quantity	Base Number	Contract	AT	Region	England
% of FP17s for the same patient ID Re-attending within 3 months - Children	51	797	6.4%	10.0%	12.3%	11.8%
% of FP17s for the same patient ID Re-attending within 3 months - Adults	356	2,260	15.8%	14.3%	15.9%	15.7%
% of FP17s for the same patient ID Re-attending between 3 & 9 months - Children	393	797	49.3%	57.4%	60.2%	58.9%
% of FP17s for the same patient ID Re-attending between 3 & 9 months - Adults	1,086	2,260	48.1%	52.4%	53.0%	50.8%
% of FP17s for Band 1 Urgent Courses	179	2,473	7.2%	8.2%	9.1%	9.1%
% of FP17s Relating to Free Repair or Replacements	24	2,473	1.0%	1.1%	1.0%	0.8%
% of FP17s Relating to Continuations	34	2,473	1.4%	1.2%	1.0%	0.9%
% of Patients satisfied with the dentistry they have received	4	4	N/A	94.3%	93.2%	92.5%
% of Patients satisfied with the time they had to wait for an appointment	4	4	N/A	90.9%	88.1%	87.0%

^{*} This is based on patients treated on this contract for their most recent course of treatment.



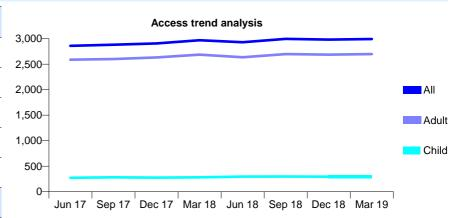
Q49 - Vital Signs At a Glance Contract Report for 962295/0001 - Year end March 2019

Name or company name	MR S SOLAIMAN
Contract type name	GDS Contract
Purpose of contract	General
Contract start date	01/06/2007
Contract end date	

18/19 Contracted general activity (UDA)	9,211
Carry forward general activity (UDA)	-182
18/19 Contracted orthodontic activity (UOA)	0
Carry forward orthodontic activity (UOA)	0
Baseline contract value	£260,513.25

ACCESS*

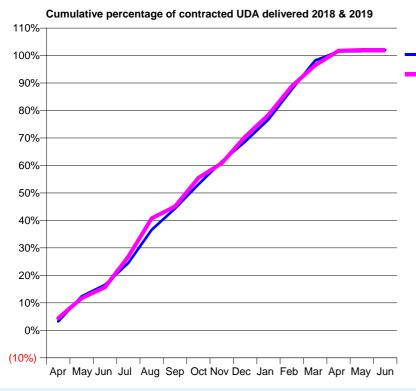




2018

2019

ACTIVITY



	Adjusted Scheduled Activi	ity (UDA)
Month	2018	2019
April	302	409
May	1,139	1,075
June	1,525	1,444
July	2,259	2,471
August	3,371	3,754
September	4,082	4,151
October	4,892	5,108
November	5,657	5,603
December	6,325	6,488
January	7,067	7,223
February	8,079	8,183
March	9,046	8,882
April	9,347	9,370
May	9,357	9,396
June	9,393	9,396

	Quantity	Base Number	Contract	AT	Region	England
% of FP17s for the same patient ID Re-attending within 3 months - Children	28	335	8.4%	10.0%	12.3%	11.8%
% of FP17s for the same patient ID Re-attending within 3 months - Adults	380	2,754	13.8%	14.3%	15.9%	15.7%
% of FP17s for the same patient ID Re-attending between 3 & 9 months - Children	139	335	41.5%	57.4%	60.2%	58.9%
% of FP17s for the same patient ID Re-attending between 3 & 9 months - Adults	888	2,754	32.2%	52.4%	53.0%	50.8%
% of FP17s for Band 1 Urgent Courses	471	3,115	15.1%	8.2%	9.1%	9.1%
% of FP17s Relating to Free Repair or Replacements	8	3,115	0.3%	1.1%	1.0%	0.8%
% of FP17s Relating to Continuations	35	3,115	1.1%	1.2%	1.0%	0.9%
% of Patients satisfied with the dentistry they have received	1	2	N/A	94.3%	93.2%	92.5%
% of Patients satisfied with the time they had to wait for an appointment	2	2	N/A	90.9%	88.1%	87.0%

^{*} This is based on patients treated on this contract for their most recent course of treatment.



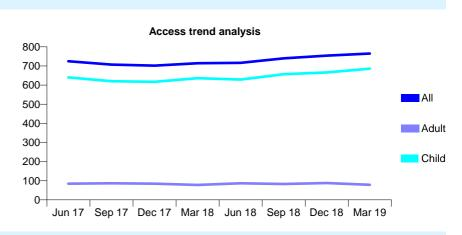
Q49 - Vital Signs At a Glance Contract Report for 962740/0001 - Year end March 2019

Name or company name	Stricklandgate Dental Practice
Contract type name	GDS Contract
Purpose of contract	General
Contract start date	01/02/2013
Contract end date	

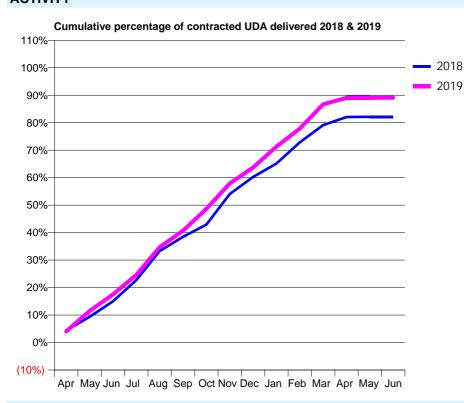
18/19 Contracted general activity (UDA)	2,278
Carry forward general activity (UDA)	0
18/19 Contracted orthodontic activity (UOA)	0
Carry forward orthodontic activity (UOA)	0
Baseline contract value	£56,713.32

ACCESS*

Patients seen in 24 months	Total	Change since previous quarter
Quarter ending March 2018	714	
Quarter ending June 2018	716	\rightarrow
Quarter ending September 2018	740	1
Quarter ending December 2018	754	\rightarrow
Quarter ending March 2019	765	\rightarrow
Variance since March 2018	7.1%	1



ACTIVITY



Adjusted Scheduled Activity (UDA)			
Month	2018	2019	
April	101	93	
May	214	262	
June	341	398	
July	518	561	
August	759	792	
September	876	927	
October	978	1,108	
November	1,231	1,319	
December	1,373	1,451	
January	1,484	1,624	
February	1,660	1,774	
March	1,802	1,975	
April	1,869	2,028	
May	1,871	2,028	
June	1,871	2,029	

QUALITY Quantity **Base Number** Contract ΑT Region **England** 11.7% 10.0% % of FP17s for the same patient ID Re-attending within 3 months - Children 1,457 12.3% 11.8% 171 15.7% % of FP17s for the same patient ID Re-attending within 3 months - Adults 0 1 0.0% 14.3% 15.9% % of FP17s for the same patient ID Re-attending between 3 & 9 months - Children 60.2% 58.9% 961 1,457 66.0% 57.4% 100.0% 53.0% % of FP17s for the same patient ID Re-attending between 3 & 9 months - Adults 52.4% 50.8% 1 % of FP17s for Band 1 Urgent Courses 43 1,439 3.0% 8.2% 9.1% 9.1% % of FP17s Relating to Free Repair or Replacements 0 0.0% 1.0% 0.8% 1,439 1.1% % of FP17s Relating to Continuations 0 1,439 0.0% 1.2% 1.0% 0.9% % of Patients satisfied with the dentistry they have received 0 N/A 94.3% 93.2% 92.5% % of Patients satisfied with the time they had to wait for an appointment 0 N/A 90.9% 88.1% 87.0%

^{*} This is based on patients treated on this contract for their most recent course of treatment.



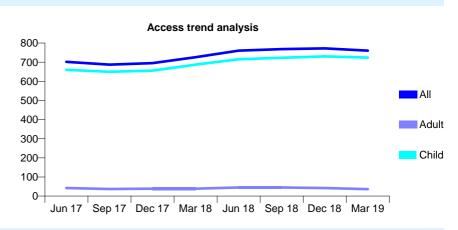
Q49 - Vital Signs At a Glance Contract Report for 967912/0001 - Year end March 2019

Name or company name	MR M CAREW
Contract type name	GDS Contract
Purpose of contract	General
Contract start date	01/06/2011
Contract end date	

18/19 Contracted general activity (UDA)	1,558
Carry forward general activity (UDA)	0
18/19 Contracted orthodontic activity (UOA)	0
Carry forward orthodontic activity (UOA)	0
Baseline contract value	£34,368.63

ACCESS*

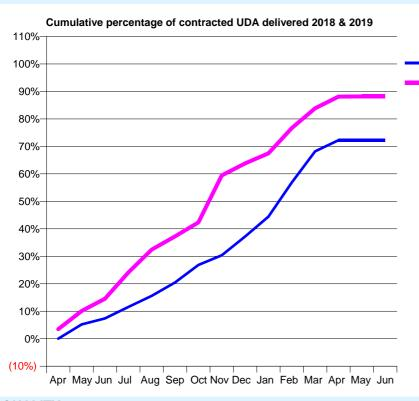
Patients seen in 24 months	Total	Change since previous quarter
Quarter ending March 2018	726	
Quarter ending June 2018	760	1
Quarter ending September 2018	768	\rightarrow
Quarter ending December 2018	772	\rightarrow
Quarter ending March 2019	760	1
Variance since March 2018	4.7%	1



2018

2019

ACTIVITY



Adjusted Scheduled Activ	ity (UDA)
2018	2019
0	54
81	157
115	227
180	376
243	505
319	580
418	660
473	926
579	994
692	1,051
886	1,195
1,062	1,307
1,125	1,373
1,125	1,374
1,125	1,374
	2018 0 81 115 180 243 319 418 473 579 692 886 1,062 1,125 1,125

	Quantity	Base Number	Contract	AT	Region	England
% of FP17s for the same patient ID Re-attending within 3 months - Children	48	935	5.1%	10.0%	12.3%	11.8%
% of FP17s for the same patient ID Re-attending within 3 months - Adults	0	0	N/A	14.3%	15.9%	15.7%
% of FP17s for the same patient ID Re-attending between 3 & 9 months - Children	465	935	49.7%	57.4%	60.2%	58.9%
% of FP17s for the same patient ID Re-attending between 3 & 9 months - Adults	0	0	N/A	52.4%	53.0%	50.8%
% of FP17s for Band 1 Urgent Courses	23	958	2.4%	8.2%	9.1%	9.1%
% of FP17s Relating to Free Repair or Replacements	0	958	0.0%	1.1%	1.0%	0.8%
% of FP17s Relating to Continuations	5	958	0.5%	1.2%	1.0%	0.9%
% of Patients satisfied with the dentistry they have received	0	0	N/A	94.3%	93.2%	92.5%
% of Patients satisfied with the time they had to wait for an appointment	0	0	N/A	90.9%	88.1%	87.0%

^{*} This is based on patients treated on this contract for their most recent course of treatment.



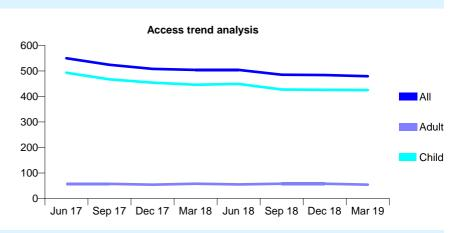
Q49 - Vital Signs At a Glance Contract Report for 998478/0001 - Year end March 2019

Name or company name	Burnett Group Dental Practice Partnership
Contract type name	GDS Contract
Purpose of contract	General
Contract start date	01/04/2006
Contract end date	

18/19 Contracted general activity (UDA)	1,961
Carry forward general activity (UDA)	0
18/19 Contracted orthodontic activity (UOA)	0
Carry forward orthodontic activity (UOA)	0
Baseline contract value	£43,251.23

ACCESS*

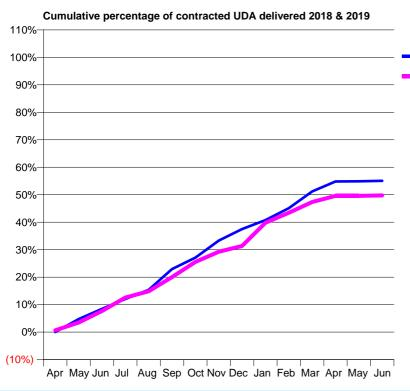
Patients seen in 24 months	Total	Change since previous quarter
Quarter ending March 2018	504	
Quarter ending June 2018	504	\rightarrow
Quarter ending September 2018	485	1
Quarter ending December 2018	484	\rightarrow
Quarter ending March 2019	479	1
Variance since March 2018	(5.0%)	Ţ



2018

2019

ACTIVITY



Adjusted Scheduled Activity (UD)			
Month	2018	2019	
April	0	13	
May	93	68	
June	166	151	
July	236	247	
August	302	292	
September	450	393	
October	531	501	
November	653	574	
December	736	615	
January	799	780	
February	884	851	
March	1,004	928	
April	1,075	973	
May	1,076	973	
June	1,079	976	

	Quantity	Base Number	Contract	AT	Region	England
% of FP17s for the same patient ID Re-attending within 3 months - Children	74	755	9.8%	10.0%	12.3%	11.8%
% of FP17s for the same patient ID Re-attending within 3 months - Adults	1	13	7.7%	14.3%	15.9%	15.7%
% of FP17s for the same patient ID Re-attending between 3 & 9 months - Children	522	755	69.1%	57.4%	60.2%	58.9%
% of FP17s for the same patient ID Re-attending between 3 & 9 months - Adults	8	13	61.5%	52.4%	53.0%	50.8%
% of FP17s for Band 1 Urgent Courses	33	750	4.4%	8.2%	9.1%	9.1%
% of FP17s Relating to Free Repair or Replacements	0	750	0.0%	1.1%	1.0%	0.8%
% of FP17s Relating to Continuations	0	750	0.0%	1.2%	1.0%	0.9%
% of Patients satisfied with the dentistry they have received	0	0	N/A	94.3%	93.2%	92.5%
% of Patients satisfied with the time they had to wait for an appointment	0	0	N/A	90.9%	88.1%	87.0%

^{*} This is based on patients treated on this contract for their most recent course of treatment.

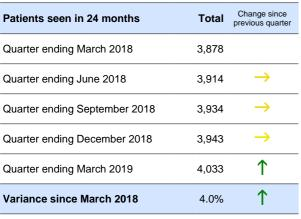


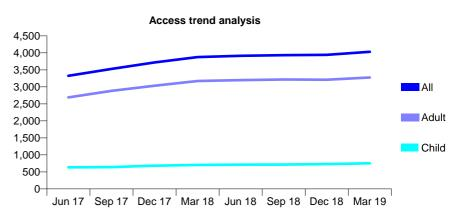
Q50 - Vital Signs At a Glance Contract Report for 100105/0000 - Year end March 2019

Name or company name	Dental Logic Limited
Contract type name	GDS Contract
Purpose of contract	General
Contract start date	01/04/2016
Contract end date	

18/19 Contracted general activity (UDA)	8,624
Carry forward general activity (UDA)	-23
18/19 Contracted orthodontic activity (UOA)	0
Carry forward orthodontic activity (UOA)	0
Baseline contract value	£212,269.50

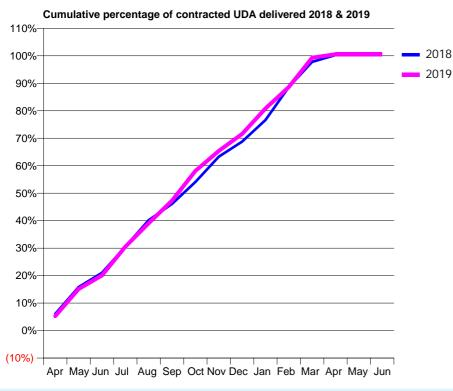
ACCESS*





2019

ACTIVITY



Adjusted Scheduled Activity (UDA				
Month	2018	2019		
April	525	455		
May	1,365	1,307		
June	1,814	1,730		
July	2,635	2,632		
August	3,467	3,371		
September	3,976	4,079		
October	4,663	5,010		
November	5,457	5,636		
December	5,929	6,171		
January	6,607	6,969		
February	7,643	7,644		
March	8,432	8,565		
April	8,647	8,671		
May	8,647	8,671		
June	8,647	8,671		

	Quantity	Base Number	Contract	AT	Region	England
% of FP17s for the same patient ID Re-attending within 3 months - Children	70	1,160	6.0%	9.5%	12.3%	11.8%
% of FP17s for the same patient ID Re-attending within 3 months - Adults	477	4,416	10.8%	12.9%	15.9%	15.7%
% of FP17s for the same patient ID Re-attending between 3 & 9 months - Children	722	1,160	62.2%	63.1%	60.2%	58.9%
% of FP17s for the same patient ID Re-attending between 3 & 9 months - Adults	2,607	4,416	59.0%	54.4%	53.0%	50.8%
% of FP17s for Band 1 Urgent Courses	314	5,475	5.7%	7.4%	9.1%	9.1%
% of FP17s Relating to Free Repair or Replacements	0	5,475	0.0%	0.9%	1.0%	0.8%
% of FP17s Relating to Continuations	48	5,475	0.9%	0.9%	1.0%	0.9%
% of Patients satisfied with the dentistry they have received	3	3	N/A	93.3%	93.2%	92.5%
% of Patients satisfied with the time they had to wait for an appointment	3	3	N/A	89.9%	88.1%	87.0%

^{*} This is based on patients treated on this contract for their most recent course of treatment.



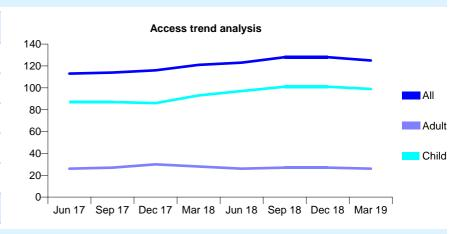
Q50 - Vital Signs At a Glance Contract Report for 100111/0000 - Year end March 2019

Name or company name	Bodental Practice
Contract type name	GDS Contract
Purpose of contract	General
Contract start date	01/04/2016
Contract end date	

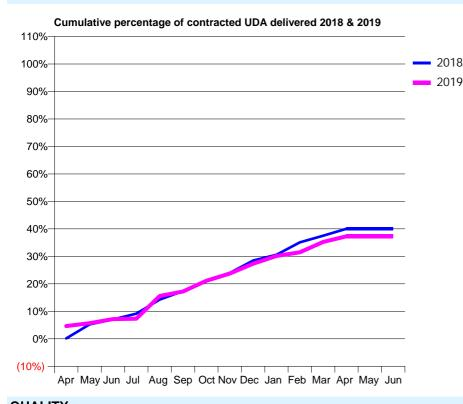
18/19 Contracted general activity (UDA)	670
Carry forward general activity (UDA)	0
18/19 Contracted orthodontic activity (UOA)	0
Carry forward orthodontic activity (UOA)	0
Baseline contract value	£16,886.55

ACCESS*

Patients seen in 24 months	Total	Change since previous quarter
Quarter ending March 2018	121	
Quarter ending June 2018	123	\rightarrow
Quarter ending September 2018	128	1
Quarter ending December 2018	128	\rightarrow
Quarter ending March 2019	125	1
Variance since March 2018	3.3%	1



ACTIVITY



	Adjusted	Scheduled Ad	ctivity (UDA)
Month		2018	2019
April		1	31
May		35	38
June		47	48
July		61	49
August		96	104
September		116	115
October		142	142
November		161	159
December		191	183
January		205	202
February		235	211
March		251	236
April		268	250
May		268	250
June		268	250

QUALITY Quantity **Base Number** Contract ΑT Region **England** 9.5% 11.8% % of FP17s for the same patient ID Re-attending within 3 months - Children 161 4.3% 12.3% 10 15.7% % of FP17s for the same patient ID Re-attending within 3 months - Adults 33 30.3% 12.9% 15.9% % of FP17s for the same patient ID Re-attending between 3 & 9 months - Children 60.2% 58.9% 110 161 68.3% 63.1% 53.0% % of FP17s for the same patient ID Re-attending between 3 & 9 months - Adults 20 33 60.6% 54.4% 50.8% % of FP17s for Band 1 Urgent Courses 5 189 2.6% 7.4% 9.1% 9.1% % of FP17s Relating to Free Repair or Replacements 0 189 0.0% 0.9% 1.0% 0.8% % of FP17s Relating to Continuations 0 189 0.0% 0.9% 1.0% 0.9% % of Patients satisfied with the dentistry they have received 0 0 N/A 93.3% 93.2% 92.5% % of Patients satisfied with the time they had to wait for an appointment 0 N/A 89.9% 88.1% 87.0%

^{*} This is based on patients treated on this contract for their most recent course of treatment.

Figures in italics indicate the base number of FP17s or Patient Questionnaire responses are le



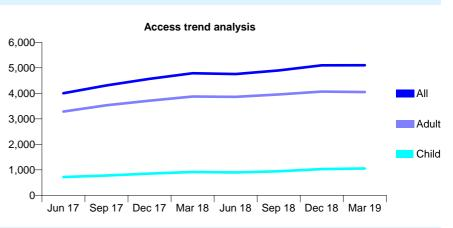
Q50 - Vital Signs At a Glance Contract Report for 100135/0000 - Year end March 2019

Name or company name	MR N TIBREWAL
Contract type name	GDS Contract
Purpose of contract	General
Contract start date	01/05/2016
Contract end date	

18/19 Contracted general activity (UDA)	16,464
Carry forward general activity (UDA)	120
18/19 Contracted orthodontic activity (UOA)	0
Carry forward orthodontic activity (UOA)	0
Baseline contract value	£471,330.22

ACCESS*

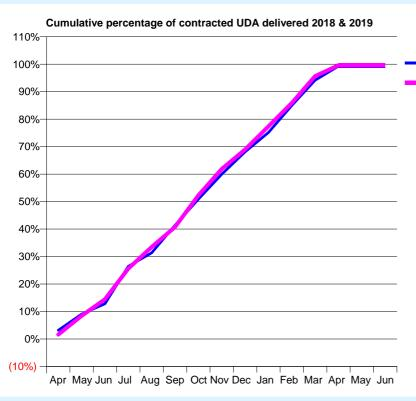




2018

2019

ACTIVITY



	Adjusted Scheduled Activity (UDA)			
Month	2018	2019		
April	522	261		
Мау	1,491	1,393		
June	2,108	2,385		
July	4,353	4,221		
August	5,164	5,510		
September	6,815	6,705		
October	8,374	8,606		
November	9,871	10,186		
December	11,210	11,354		
January	12,367	12,738		
February	13,990	14,146		
March	15,502	15,753		
April	16,342	16,394		
May	16,344	16,396		
June	16,344	16,396		

	Quantity	Base Number	Contract	AT	Region	England
% of FP17s for the same patient ID Re-attending within 3 months - Children	106	1,630	6.5%	9.5%	12.3%	11.8%
% of FP17s for the same patient ID Re-attending within 3 months - Adults	1,052	6,793	15.5%	12.9%	15.9%	15.7%
% of FP17s for the same patient ID Re-attending between 3 & 9 months - Children	908	1,630	55.7%	63.1%	60.2%	58.9%
% of FP17s for the same patient ID Re-attending between 3 & 9 months - Adults	3,957	6,793	58.3%	54.4%	53.0%	50.8%
% of FP17s for Band 1 Urgent Courses	598	8,365	7.1%	7.4%	9.1%	9.1%
% of FP17s Relating to Free Repair or Replacements	147	8,365	1.8%	0.9%	1.0%	0.8%
% of FP17s Relating to Continuations	106	8,365	1.3%	0.9%	1.0%	0.9%
% of Patients satisfied with the dentistry they have received	1	1	N/A	93.3%	93.2%	92.5%
% of Patients satisfied with the time they had to wait for an appointment	1	1	N/A	89.9%	88.1%	87.0%

^{*} This is based on patients treated on this contract for their most recent course of treatment.



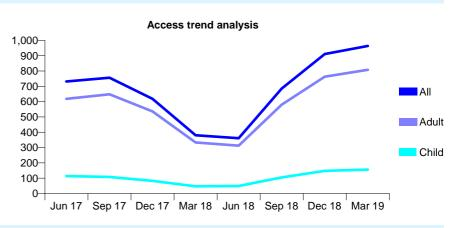
Q50 - Vital Signs At a Glance Contract Report for 100140/0000 - Year end March 2019

Name or company name	Ishak & Bee
Contract type name	GDS Contract
Purpose of contract	General
Contract start date	01/05/2016
Contract end date	

18/19 Contracted general activity (UDA)	4,102
Carry forward general activity (UDA)	0
18/19 Contracted orthodontic activity (UOA)	0
Carry forward orthodontic activity (UOA)	0
Baseline contract value	£107,716.47

ACCESS*

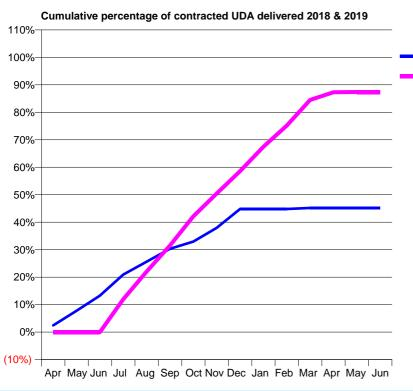
Patients seen in 24 months	Total	Change since previous quarter
Quarter ending March 2018	380	
Quarter ending June 2018	361	1
Quarter ending September 2018	685	1
Quarter ending December 2018	911	1
Quarter ending March 2019	964	1
Variance since March 2018	153.7%	1



2018

2019

ACTIVITY



	Adjusted Scheduled Activi	ty (UDA)
Month	2018	2019
April	101	0
May	320	0
June	545	0
July	860	491
August	1,052	905
September	1,245	1,293
October	1,352	1,730
November	1,557	2,070
December	1,838	2,402
January	1,838	2,768
February	1,838	3,085
March	1,854	3,467
April	1,854	3,581
May	1,854	3,584
June	1,854	3,584

QUALITY

46.1						
	Quantity	Base Number	Contract	AT	Region	England
% of FP17s for the same patient ID Re-attending within 3 months - Children	20	219	9.1%	9.5%	12.3%	11.8%
% of FP17s for the same patient ID Re-attending within 3 months - Adults	170	1,240	13.7%	12.9%	15.9%	15.7%
% of FP17s for the same patient ID Re-attending between 3 & 9 months - Children	14	219	6.4%	63.1%	60.2%	58.9%
% of FP17s for the same patient ID Re-attending between 3 & 9 months - Adults	120	1,240	9.7%	54.4%	53.0%	50.8%
% of FP17s for Band 1 Urgent Courses	270	1,497	18.0%	7.4%	9.1%	9.1%
% of FP17s Relating to Free Repair or Replacements	3	1,497	0.2%	0.9%	1.0%	0.8%
% of FP17s Relating to Continuations	12	1,497	0.8%	0.9%	1.0%	0.9%
% of Patients satisfied with the dentistry they have received	0	0	N/A	93.3%	93.2%	92.5%
% of Patients satisfied with the time they had to wait for an appointment	0	0	N/A	89.9%	88.1%	87.0%

^{*} This is based on patients treated on this contract for their most recent course of treatment.



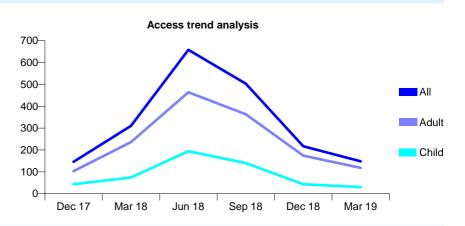
Q50 - Vital Signs At a Glance Contract Report for 100525/0000 - Year end March 2019

Name or company name	MR N TIBREWAL
Contract type name	GDS Contract
Purpose of contract	General
Contract start date	01/10/2017
Contract end date	31/03/2019

18/19 Contracted general activity (UDA)	1,000
Carry forward general activity (UDA)	0
18/19 Contracted orthodontic activity (UOA)	0
Carry forward orthodontic activity (UOA)	0
Baseline contract value	£28,776.29

ACCESS*

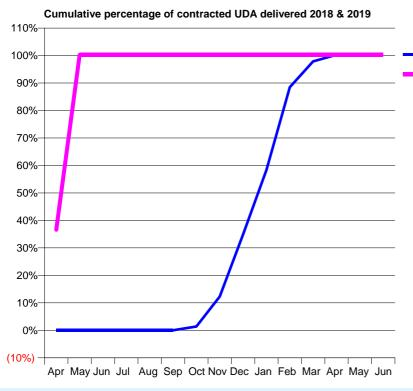
Patients seen in 24 months	Total	Change since previous quarter
Quarter ending March 2018	310	
Quarter ending June 2018	658	1
Quarter ending September 2018	503	1
Quarter ending December 2018	217	1
Quarter ending March 2019	148	↓
Variance since March 2018	(52.3%)	\



2018

2019

ACTIVITY



	Adjusted Schedul	ed Activity (UDA)
Month	2018	2019
April	0	366
May	0	1,002
June	0	1,002
July	0	1,002
August	0	1,002
September	0	1,002
October	14	1,002
November	123	1,002
December	349	1,002
January	584	1,002
February	885	1,002
March	979	1,002
April	1,003	1,002
May	1,003	1,002
June	1,003	1,002

	Quantity	Base Number	Contract	AT	Region	England
% of FP17s for the same patient ID Re-attending within 3 months - Children	1	149	0.7%	9.5%	12.3%	11.8%
% of FP17s for the same patient ID Re-attending within 3 months - Adults	8	329	2.4%	12.9%	15.9%	15.7%
% of FP17s for the same patient ID Re-attending between 3 $&9$ months - Children	5	149	3.4%	63.1%	60.2%	58.9%
% of FP17s for the same patient ID Re-attending between 3 & 9 months - Adults	16	329	4.9%	54.4%	53.0%	50.8%
% of FP17s for Band 1 Urgent Courses	20	466	4.3%	7.4%	9.1%	9.1%
% of FP17s Relating to Free Repair or Replacements	1	466	0.2%	0.9%	1.0%	0.8%
% of FP17s Relating to Continuations	2	466	0.4%	0.9%	1.0%	0.9%
% of Patients satisfied with the dentistry they have received	0	0	N/A	93.3%	93.2%	92.5%
% of Patients satisfied with the time they had to wait for an appointment	0	0	N/A	89.9%	88.1%	87.0%

^{*} This is based on patients treated on this contract for their most recent course of treatment.



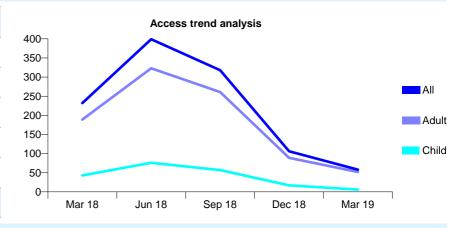
Q50 - Vital Signs At a Glance Contract Report for 100526/0000 - Year end March 2019

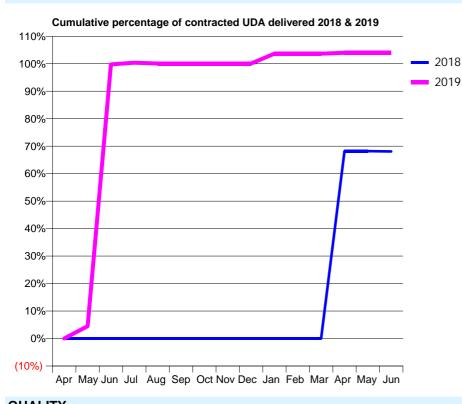
Name or company name	North Park Dental Practice
Contract type name	GDS Contract
Purpose of contract	General
Contract start date	01/10/2017
Contract end date	31/03/2019

18/19 Contracted general activity (UDA)	333
Carry forward general activity (UDA)	0
18/19 Contracted orthodontic activity (UOA)	0
Carry forward orthodontic activity (UOA)	0
Baseline contract value	£9,583.07

ACCESS*

Patients seen in 24 months	Total	Change since previous quarter
Quarter ending March 2018	232	
Quarter ending June 2018	399	1
Quarter ending September 2018	318	1
Quarter ending December 2018	106	1
Quarter ending March 2019	58	1
Variance since March 2018	(75.0%)	1





	Adjusted Schedule	ed Activity (UDA)
Month	2018	2019
April	0	0
May	0	15
June	0	332
July	0	334
August	0	333
September	0	333
October	0	333
November	0	333
December	0	333
January	0	345
February	0	345
March	0	345
April	682	346
May	682	346
June	681	346

QUALITY						
	Quantity	Base Number	Contract	AT	Region	England
% of FP17s for the same patient ID Re-attending within 3 months - Children	0	85	0.0%	9.5%	12.3%	11.8%
% of FP17s for the same patient ID Re-attending within 3 months - Adults	6	394	1.5%	12.9%	15.9%	15.7%
% of FP17s for the same patient ID Re-attending between 3 & 9 months - Children	0	85	0.0%	63.1%	60.2%	58.9%
% of FP17s for the same patient ID Re-attending between 3 & 9 months - Adults	1	394	0.3%	54.4%	53.0%	50.8%
% of FP17s for Band 1 Urgent Courses	21	194	10.8%	7.4%	9.1%	9.1%
% of FP17s Relating to Free Repair or Replacements	1	194	0.5%	0.9%	1.0%	0.8%
% of FP17s Relating to Continuations	1	194	0.5%	0.9%	1.0%	0.9%
% of Patients satisfied with the dentistry they have received	0	0	N/A	93.3%	93.2%	92.5%
% of Patients satisfied with the time they had to wait for an appointment	0	0	N/A	89.9%	88.1%	87.0%

^{*} This is based on patients treated on this contract for their most recent course of treatment.



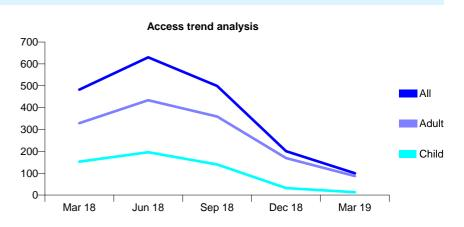
Q50 - Vital Signs At a Glance Contract Report for 100527/0000 - Year end March 2019

Name or company name	MR RJ BROMILEY
Contract type name	GDS Contract
Purpose of contract	General
Contract start date	01/10/2017
Contract end date	31/03/2019

18/19 Contracted general activity (UDA)	333
Carry forward general activity (UDA)	0
18/19 Contracted orthodontic activity (UOA)	0
Carry forward orthodontic activity (UOA)	0
Baseline contract value	£9,583.07

ACCESS*

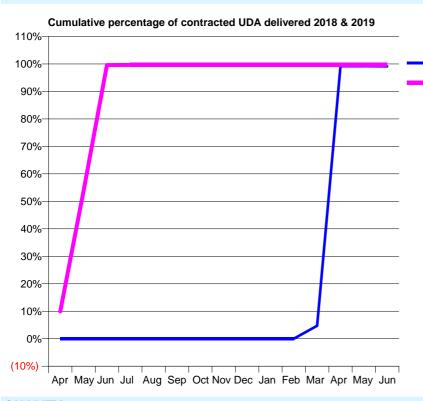
Patients seen in 24 months	Total	Change since previous quarter
Quarter ending March 2018	482	
Quarter ending June 2018	630	1
Quarter ending September 2018	499	1
Quarter ending December 2018	201	1
Quarter ending March 2019	100	1
Variance since March 2018	(79.3%)	\



2018

2019

ACTIVITY



	Adjusted Scheduled Activity (UDA)			
Month		2018	2019	
April		0	33	
May		0	179	
June		0	332	
July		0	332	
August		0	332	
September		0	332	
October		0	332	
November		0	332	
December		0	332	
January		0	332	
February		0	332	
March		47	332	
April		992	332	
May		992	332	
June		991	332	

QUALITY

	Quantity	Base Number	Contract	AT	Region	England
% of FP17s for the same patient ID Re-attending within 3 months - Children	0	204	0.0%	9.5%	12.3%	11.8%
% of FP17s for the same patient ID Re-attending within 3 months - Adults	4	500	0.8%	12.9%	15.9%	15.7%
% of FP17s for the same patient ID Re-attending between 3 & 9 months - Children	0	204	0.0%	63.1%	60.2%	58.9%
% of FP17s for the same patient ID Re-attending between 3 & 9 months - Adults	0	500	0.0%	54.4%	53.0%	50.8%
% of FP17s for Band 1 Urgent Courses	24	201	11.9%	7.4%	9.1%	9.1%
% of FP17s Relating to Free Repair or Replacements	3	201	1.5%	0.9%	1.0%	0.8%
% of FP17s Relating to Continuations	0	201	0.0%	0.9%	1.0%	0.9%
% of Patients satisfied with the dentistry they have received	1	1	N/A	93.3%	93.2%	92.5%
% of Patients satisfied with the time they had to wait for an appointment	1	1	N/A	89.9%	88.1%	87.0%

^{*} This is based on patients treated on this contract for their most recent course of treatment.



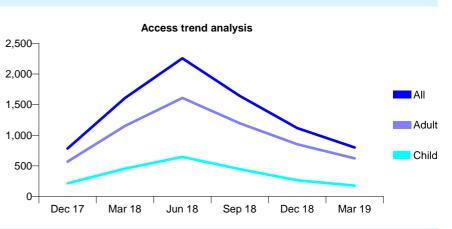
Q50 - Vital Signs At a Glance Contract Report for 100528/0000 - Year end March 2019

Name or company name	Glen Lea Dental Suite
Contract type name	GDS Contract
Purpose of contract	General
Contract start date	01/10/2017
Contract end date	31/03/2019

18/19 Contracted general activity (UDA)	2,400
Carry forward general activity (UDA)	0
18/19 Contracted orthodontic activity (UOA)	0
Carry forward orthodontic activity (UOA)	0
Baseline contract value	£69,061.91

ACCESS*

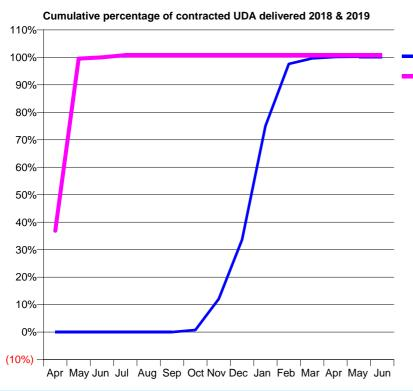




2018

2019

ACTIVITY



	Adjusted	Scheduled Ad	ctivity (UDA)
Month		2018	2019
April		0	885
May		0	2,389
June		0	2,400
July		0	2,419
August		0	2,419
September		0	2,419
October		31	2,419
November		483	2,419
December		1,344	2,419
January		2,999	2,419
February		3,905	2,419
March		3,984	2,419
April		4,006	2,419
May		4,009	2,419
June		4,009	2,419

QO/LETT 1						
	Quantity	Base Number	Contract	AT	Region	England
% of FP17s for the same patient ID Re-attending within 3 months - Children	7	302	2.3%	9.5%	12.3%	11.8%
% of FP17s for the same patient ID Re-attending within 3 months - Adults	38	840	4.5%	12.9%	15.9%	15.7%
% of FP17s for the same patient ID Re-attending between 3 & 9 months - Children	22	302	7.3%	63.1%	60.2%	58.9%
% of FP17s for the same patient ID Re-attending between 3 & 9 months - Adults	89	840	10.6%	54.4%	53.0%	50.8%
% of FP17s for Band 1 Urgent Courses	105	1,122	9.4%	7.4%	9.1%	9.1%
% of FP17s Relating to Free Repair or Replacements	4	1,122	0.4%	0.9%	1.0%	0.8%
% of FP17s Relating to Continuations	10	1,122	0.9%	0.9%	1.0%	0.9%
% of Patients satisfied with the dentistry they have received	0	0	N/A	93.3%	93.2%	92.5%
% of Patients satisfied with the time they had to wait for an appointment	0	0	N/A	89.9%	88.1%	87.0%

^{*} This is based on patients treated on this contract for their most recent course of treatment.



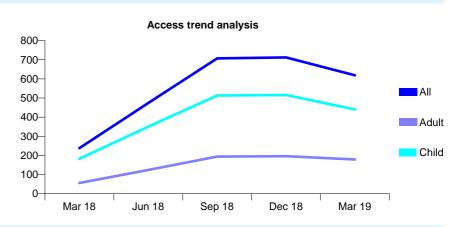
Q50 - Vital Signs At a Glance Contract Report for 100553/0000 - Year end March 2019

Name or company name	Mrs Julie Finn
Contract type name	GDS Contract
Purpose of contract	General and Orthodontic
Contract start date	22/10/2017
Contract end date	21/10/2018

18/19 Contracted general activity (UDA)	1,973
Carry forward general activity (UDA)	0
18/19 Contracted orthodontic activity (UOA)	690
Carry forward orthodontic activity (UOA)	0
Baseline contract value	£110,129.36

ACCESS*

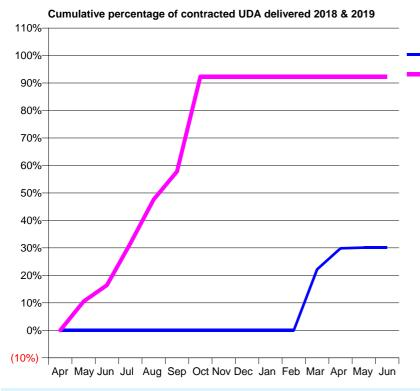
Patients seen in 24 months	Total	Change since previous quarter
Quarter ending March 2018	238	
Quarter ending June 2018	474	1
Quarter ending September 2018	707	1
Quarter ending December 2018	712	\rightarrow
Quarter ending March 2019	619	$\overline{\downarrow}$
Variance since March 2018	160.1%	1



2018

2019

ACTIVITY



	Adjusted Scheduled Activity (UDA)			
Month	2018	2019		
April	0	0		
May	0	208		
June	0	324		
July	0	624		
August	0	940		
September	0	1,140		
October	0	1,822		
November	0	1,822		
December	0	1,822		
January	0	1,822		
February	0	1,822		
March	348	1,822		
April	469	1,822		
May	473	1,822		
June	473	1,822		

	Quantity	Base Number	Contract	AT	Region	England
% of FP17s for the same patient ID Re-attending within 3 months - Children	88	793	11.1%	9.5%	12.3%	11.8%
% of FP17s for the same patient ID Re-attending within 3 months - Adults	78	316	24.7%	12.9%	15.9%	15.7%
% of FP17s for the same patient ID Re-attending between 3 & 9 months - Children	181	793	22.8%	63.1%	60.2%	58.9%
% of FP17s for the same patient ID Re-attending between 3 & 9 months - Adults	62	316	19.6%	54.4%	53.0%	50.8%
% of FP17s for Band 1 Urgent Courses	71	915	7.8%	7.4%	9.1%	9.1%
% of FP17s Relating to Free Repair or Replacements	2	915	0.2%	0.9%	1.0%	0.8%
% of FP17s Relating to Continuations	19	915	2.1%	0.9%	1.0%	0.9%
% of Patients satisfied with the dentistry they have received	0	0	N/A	93.3%	93.2%	92.5%
% of Patients satisfied with the time they had to wait for an appointment	0	0	N/A	89.9%	88.1%	87.0%

^{*} This is based on patients treated on this contract for their most recent course of treatment.

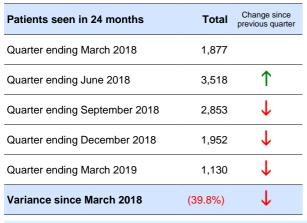


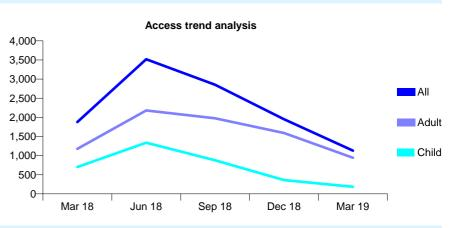
Q50 - Vital Signs At a Glance Contract Report for 100594/0000 - Year end March 2019

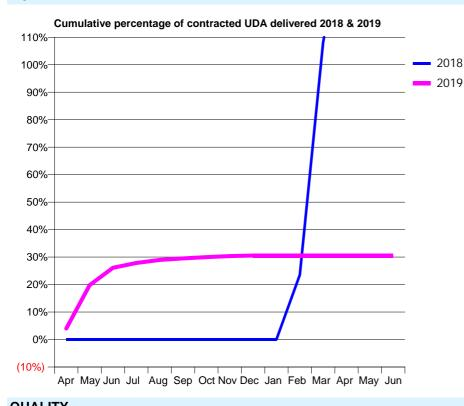
Name or company name	The Dental Design Studio
Contract type name	GDS Contract
Purpose of contract	General
Contract start date	01/02/2018
Contract and date	

18/19 Contracted general activity (UDA)	13,000
Carry forward general activity (UDA)	-43
18/19 Contracted orthodontic activity (UOA)	0
Carry forward orthodontic activity (UOA)	0
Baseline contract value	£334,093.55

ACCESS*







Adjusted Scheduled Activity (UDA)				
2018	2019			
0	522			
0	2,573			
0	3,393			
0	3,620			
0	3,766			
0	3,838			
0	3,897			
0	3,947			
0	3,973			
0	3,973			
510	3,973			
2,343	3,972			
3,320	3,972			
3,324	3,972			
3,324	3,972			
	2018 0 0 0 0 0 0 0 0 0 0 0 0 0 0 0 0 0 2,343 3,320 3,324			

QUALITY						
	Quantity	Base Number	Contract	AT	Region	England
% of FP17s for the same patient ID Re-attending within 3 months - Children	60	1,020	5.9%	9.5%	12.3%	11.8%
% of FP17s for the same patient ID Re-attending within 3 months - Adults	132	1,658	8.0%	12.9%	15.9%	15.7%
% of FP17s for the same patient ID Re-attending between 3 & 9 months - Children	55	1,020	5.4%	63.1%	60.2%	58.9%
% of FP17s for the same patient ID Re-attending between 3 & 9 months - Adults	38	1,658	2.3%	54.4%	53.0%	50.8%
% of FP17s for Band 1 Urgent Courses	139	2,182	6.4%	7.4%	9.1%	9.1%
% of FP17s Relating to Free Repair or Replacements	14	2,182	0.6%	0.9%	1.0%	0.8%
% of FP17s Relating to Continuations	15	2,182	0.7%	0.9%	1.0%	0.9%
% of Patients satisfied with the dentistry they have received	3	3	N/A	93.3%	93.2%	92.5%
% of Patients satisfied with the time they had to wait for an appointment	3	3	N/A	89.9%	88.1%	87.0%

^{*} This is based on patients treated on this contract for their most recent course of treatment.



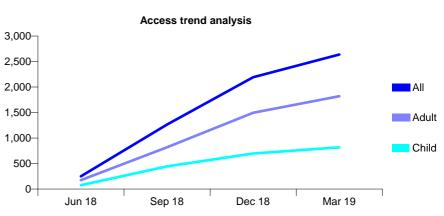
Q50 - Vital Signs At a Glance Contract Report for 100672/0000 - Year end March 2019

Name or company name	City Health Dental
Contract type name	GDS Contract
Purpose of contract	General
Contract start date	01/04/2018
Contract end date	

18/19 Contracted general activity (UDA)	8,333
Carry forward general activity (UDA)	0
18/19 Contracted orthodontic activity (UOA)	0
Carry forward orthodontic activity (UOA)	0
Baseline contract value	£302,861.30

ACCESS*

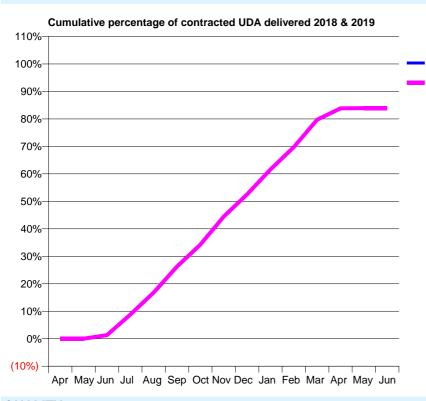




2018

2019

ACTIVITY



	Adjusted Scheduled Ac	tivity (UDA)
Month	2018	2019
April	0	0
May	0	0
June	0	108
July	0	734
August	0	1,402
September	0	2,188
October	0	2,854
November	0	3,704
December	0	4,377
January	0	5,131
February	0	5,811
March	0	6,640
April	0	6,986
May	0	6,991
June	0	6,991
	· · · · · · · · · · · · · · · · · · ·	· · · · · · · · · · · · · · · · · · ·

QUALITY

	Quantity	Base Number	Contract	AT	Region	England
% of FP17s for the same patient ID Re-attending within 3 months - Children	77	1,188	6.5%	9.5%	12.3%	11.8%
% of FP17s for the same patient ID Re-attending within 3 months - Adults	367	2,739	13.4%	12.9%	15.9%	15.7%
% of FP17s for the same patient ID Re-attending between 3 & 9 months - Children	248	1,188	20.9%	63.1%	60.2%	58.9%
% of FP17s for the same patient ID Re-attending between 3 & 9 months - Adults	489	2,739	17.9%	54.4%	53.0%	50.8%
% of FP17s for Band 1 Urgent Courses	455	4,111	11.1%	7.4%	9.1%	9.1%
% of FP17s Relating to Free Repair or Replacements	59	4,111	1.4%	0.9%	1.0%	0.8%
% of FP17s Relating to Continuations	62	4,111	1.5%	0.9%	1.0%	0.9%
% of Patients satisfied with the dentistry they have received	0	0	N/A	93.3%	93.2%	92.5%
% of Patients satisfied with the time they had to wait for an appointment	0	0	N/A	89.9%	88.1%	87.0%

^{*} This is based on patients treated on this contract for their most recent course of treatment.



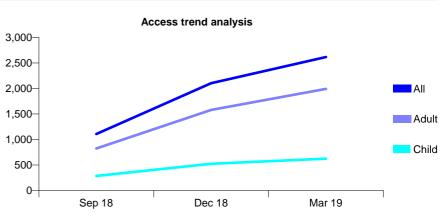
Q50 - Vital Signs At a Glance Contract Report for 100673/0000 - Year end March 2019

Name or company name	City Health Dental
Contract type name	GDS Contract
Purpose of contract	General
Contract start date	01/04/2018
Contract end date	

18/19 Contracted general activity (UDA)	9,167
Carry forward general activity (UDA)	0
18/19 Contracted orthodontic activity (UOA)	0
Carry forward orthodontic activity (UOA)	0
Baseline contract value	£333,149.13

ACCESS*

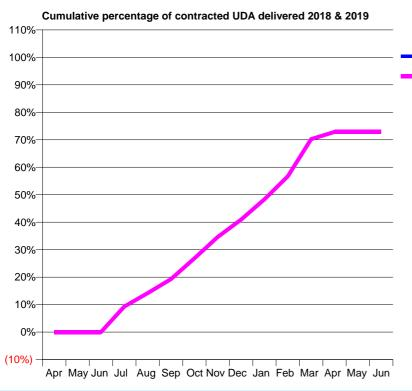




2018

2019

ACTIVITY



	Adjusted Scheduled Activ	rity (UDA)
Month	2018	2019
April	0	0
May	0	0
June	0	0
July	0	852
August	0	1,303
September	0	1,770
October	0	2,461
November	0	3,175
December	0	3,751
January	0	4,431
February	0	5,201
March	0	6,438
April	0	6,678
May	0	6,679
June	0	6,679

	Quantity	Base Number	Contract	AT	Region	England
% of FP17s for the same patient ID Re-attending within 3 months - Children	55	911	6.0%	9.5%	12.3%	11.8%
% of FP17s for the same patient ID Re-attending within 3 months - Adults	470	3,150	14.9%	12.9%	15.9%	15.7%
% of FP17s for the same patient ID Re-attending between 3 & 9 months - Children	190	911	20.9%	63.1%	60.2%	58.9%
% of FP17s for the same patient ID Re-attending between 3 & 9 months - Adults	591	3,150	18.8%	54.4%	53.0%	50.8%
% of FP17s for Band 1 Urgent Courses	673	4,157	16.2%	7.4%	9.1%	9.1%
% of FP17s Relating to Free Repair or Replacements	67	4,157	1.6%	0.9%	1.0%	0.8%
% of FP17s Relating to Continuations	67	4,157	1.6%	0.9%	1.0%	0.9%
% of Patients satisfied with the dentistry they have received	2	2	N/A	93.3%	93.2%	92.5%
% of Patients satisfied with the time they had to wait for an appointment	0	2	N/A	89.9%	88.1%	87.0%

^{*} This is based on patients treated on this contract for their most recent course of treatment.



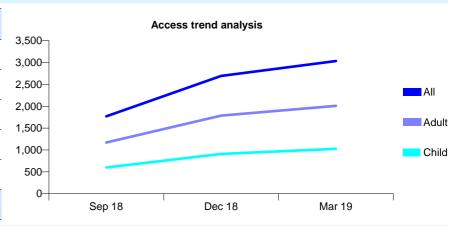
Q50 - Vital Signs At a Glance Contract Report for 100674/0000 - Year end March 2019

Name or company name	City Health Dental
Contract type name	GDS Contract
Purpose of contract	General
Contract start date	01/04/2018
Contract end date	

18/19 Contracted general activity (UDA)	8,333
Carry forward general activity (UDA)	0
18/19 Contracted orthodontic activity (UOA)	0
Carry forward orthodontic activity (UOA)	0
Baseline contract value	£302,861.30

ACCESS*

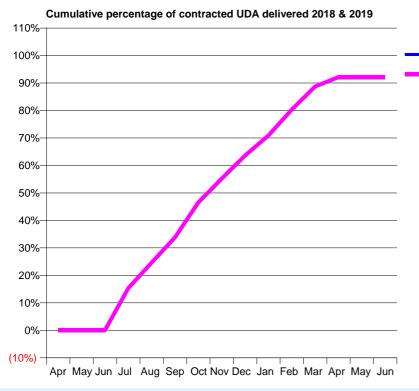
Patients seen in 24 months	Total	Change since previous quarter
Quarter ending March 2018	0	
Quarter ending June 2018	0	·
Quarter ending September 2018	1,769	1
Quarter ending December 2018	2,693	1
Quarter ending March 2019	3,033	1
Variance since March 2018	N/A	



2018

2019

ACTIVITY



Adjusted Scheduled Activity (UDA)			
Month	2018	2019	
April	0	0	
May	0	0	
June	0	0	
July	0	1,278	
August	0	2,055	
September	0	2,820	
October	0	3,880	
November	0	4,599	
December	0	5,299	
January	0	5,907	
February	0	6,694	
March	0	7,394	
April	0	7,679	
May	0	7,679	
June	0	7,679	

	Quantity	Base Number	Contract	AT	Region	England
% of FP17s for the same patient ID Re-attending within 3 months - Children	85	1,560	5.4%	9.5%	12.3%	11.8%
% of FP17s for the same patient ID Re-attending within 3 months - Adults	283	3,049	9.3%	12.9%	15.9%	15.7%
% of FP17s for the same patient ID Re-attending between 3 & 9 months - Children	406	1,560	26.0%	63.1%	60.2%	58.9%
% of FP17s for the same patient ID Re-attending between 3 & 9 months - Adults	685	3,049	22.5%	54.4%	53.0%	50.8%
% of FP17s for Band 1 Urgent Courses	473	4,786	9.9%	7.4%	9.1%	9.1%
% of FP17s Relating to Free Repair or Replacements	31	4,786	0.6%	0.9%	1.0%	0.8%
% of FP17s Relating to Continuations	27	4,786	0.6%	0.9%	1.0%	0.9%
% of Patients satisfied with the dentistry they have received	1	1	N/A	93.3%	93.2%	92.5%
% of Patients satisfied with the time they had to wait for an appointment	1	1	N/A	89.9%	88.1%	87.0%

^{*} This is based on patients treated on this contract for their most recent course of treatment.

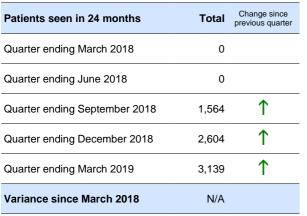


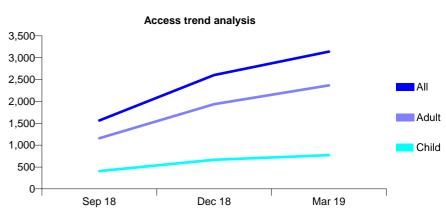
Q50 - Vital Signs At a Glance Contract Report for 100675/0000 - Year end March 2019

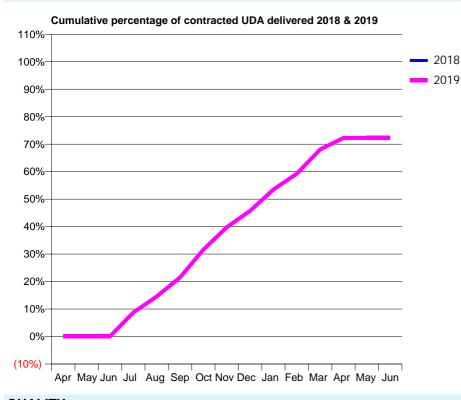
Name or company name	City Health Dental
Contract type name	GDS Contract
Purpose of contract	General
Contract start date	01/04/2018
Contract and date	

18/19 Contracted general activity (UDA)	10,833
Carry forward general activity (UDA)	0
18/19 Contracted orthodontic activity (UOA)	0
Carry forward orthodontic activity (UOA)	0
Baseline contract value	£393,719.68

ACCESS*







Adjusted Scheduled Activity (UDA)			
Month	2018	2019	
April	0	0	
May	0	0	
June	0	0	
July	0	946	
August	0	1,579	
September	0	2,327	
October	0	3,421	
November	0	4,308	
December	0	4,952	
January	0	5,792	
February	0	6,417	
March	0	7,373	
April	0	7,830	
May	0	7,833	
June	0	7,833	

QUALITY						
	Quantity	Base Number	Contract	AT	Region	England
% of FP17s for the same patient ID Re-attending within 3 months - Children	51	1,037	4.9%	9.5%	12.3%	11.8%
% of FP17s for the same patient ID Re-attending within 3 months - Adults	365	3,384	10.8%	12.9%	15.9%	15.7%
% of FP17s for the same patient ID Re-attending between 3 & 9 months - Children	164	1,037	15.8%	63.1%	60.2%	58.9%
% of FP17s for the same patient ID Re-attending between 3 & 9 months - Adults	572	3,384	16.9%	54.4%	53.0%	50.8%
% of FP17s for Band 1 Urgent Courses	457	4,636	9.9%	7.4%	9.1%	9.1%
% of FP17s Relating to Free Repair or Replacements	132	4,636	2.8%	0.9%	1.0%	0.8%
% of FP17s Relating to Continuations	49	4,636	1.1%	0.9%	1.0%	0.9%
% of Patients satisfied with the dentistry they have received	0	0	N/A	93.3%	93.2%	92.5%
% of Patients satisfied with the time they had to wait for an appointment	0	0	N/A	89.9%	88.1%	87.0%

^{*} This is based on patients treated on this contract for their most recent course of treatment.



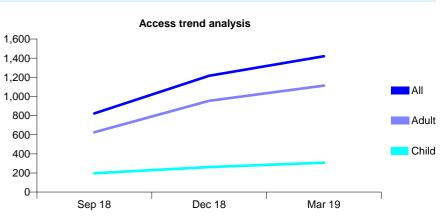
Q50 - Vital Signs At a Glance Contract Report for 100676/0000 - Year end March 2019

Name or company name	City Health Dental	
Contract type name	GDS Contract	
Purpose of contract	General	
Contract start date	01/04/2018	
Contract end date		

18/19 Contracted general activity (UDA)	6,250
Carry forward general activity (UDA)	0
18/19 Contracted orthodontic activity (UOA)	0
Carry forward orthodontic activity (UOA)	0
Baseline contract value	£227,145.98

ACCESS*

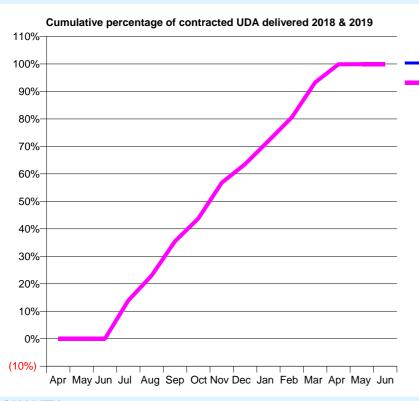




2018

2019

ACTIVITY



	Adjusted	Scheduled Act	tivity (UDA)
Month		2018	2019
April		0	0
May		0	0
June		0	0
July		0	869
August		0	1,438
September		0	2,216
October		0	2,737
November		0	3,549
December		0	3,971
January		0	4,499
February		0	5,035
March		0	5,830
April		0	6,242
May		0	6,243
June		0	6,243

QUALITY

	Quantity	Base Number	Contract	AT	Region	England
% of FP17s for the same patient ID Re-attending within 3 months - Children	12	466	2.6%	9.5%	12.3%	11.8%
% of FP17s for the same patient ID Re-attending within 3 months - Adults	195	1,813	10.8%	12.9%	15.9%	15.7%
% of FP17s for the same patient ID Re-attending between 3 & 9 months - Children	127	466	27.3%	63.1%	60.2%	58.9%
% of FP17s for the same patient ID Re-attending between 3 & 9 months - Adults	465	1,813	25.6%	54.4%	53.0%	50.8%
% of FP17s for Band 1 Urgent Courses	139	2,441	5.7%	7.4%	9.1%	9.1%
% of FP17s Relating to Free Repair or Replacements	63	2,441	2.6%	0.9%	1.0%	0.8%
% of FP17s Relating to Continuations	34	2,441	1.4%	0.9%	1.0%	0.9%
% of Patients satisfied with the dentistry they have received	3	3	N/A	93.3%	93.2%	92.5%
% of Patients satisfied with the time they had to wait for an appointment	3	3	N/A	89.9%	88.1%	87.0%

^{*} This is based on patients treated on this contract for their most recent course of treatment.

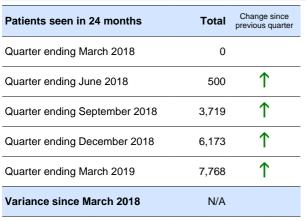


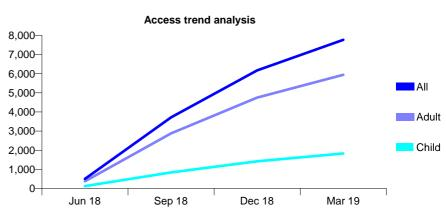
Q50 - Vital Signs At a Glance Contract Report for 100677/0000 - Year end March 2019

Name or company name	City Health Dental
Contract type name	GDS Contract
Purpose of contract	General
Contract start date	01/04/2018
Contract end date	

18/19 Contracted general activity (UDA)	30,167
Carry forward general activity (UDA)	0
18/19 Contracted orthodontic activity (UOA)	0
Carry forward orthodontic activity (UOA)	0
Baseline contract value	£1,096,357.91

ACCESS*

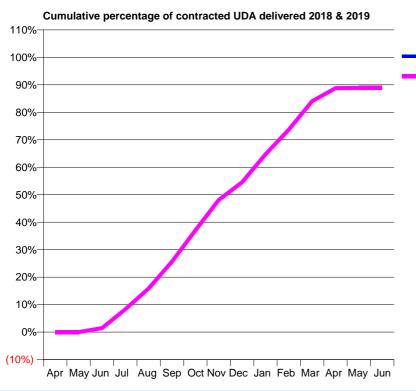




2018

2019

ACTIVITY



Adjusted Scheduled Activity (UDA)				
Month	2018	2019		
April	0	0		
May	0	0		
June	0	434		
July	0	2,506		
August	0	4,807		
September	0	7,748		
October	0	11,168		
November	0	14,516		
December	0	16,453		
January	0	19,524		
February	0	22,229		
March	0	25,348		
April	0	26,786		
May	0	26,805		
June	0	26,809		

46.1						
	Quantity	Base Number	Contract	AT	Region	England
% of FP17s for the same patient ID Re-attending within 3 months - Children	244	2,546	9.6%	9.5%	12.3%	11.8%
% of FP17s for the same patient ID Re-attending within 3 months - Adults	1,386	8,967	15.5%	12.9%	15.9%	15.7%
% of FP17s for the same patient ID Re-attending between 3 & 9 months - Children	345	2,546	13.6%	63.1%	60.2%	58.9%
% of FP17s for the same patient ID Re-attending between 3 & 9 months - Adults	1,028	8,967	11.5%	54.4%	53.0%	50.8%
% of FP17s for Band 1 Urgent Courses	3,249	12,074	26.9%	7.4%	9.1%	9.1%
% of FP17s Relating to Free Repair or Replacements	55	12,074	0.5%	0.9%	1.0%	0.8%
% of FP17s Relating to Continuations	154	12,074	1.3%	0.9%	1.0%	0.9%
% of Patients satisfied with the dentistry they have received	4	5	N/A	93.3%	93.2%	92.5%
% of Patients satisfied with the time they had to wait for an appointment	4	5	N/A	89.9%	88.1%	87.0%

^{*} This is based on patients treated on this contract for their most recent course of treatment.



Adult

Child

Q50 - Vital Signs At a Glance Contract Report for 100678/0000 - Year end March 2019

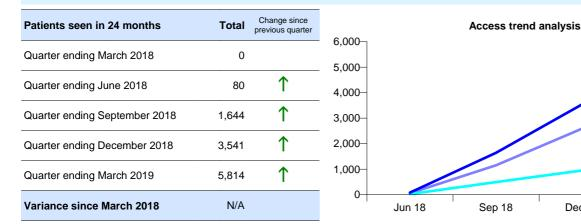
Name or company name	32 Dental Care Limited
Contract type name	PDS Contract
Purpose of contract	General
Contract start date	01/06/2018
Contract end date	31/05/2021

18/19 Contracted general activity (UDA)	22,784
Carry forward general activity (UDA)	0
18/19 Contracted orthodontic activity (UOA)	0
Carry forward orthodontic activity (UOA)	0
Baseline contract value	£655,624.17

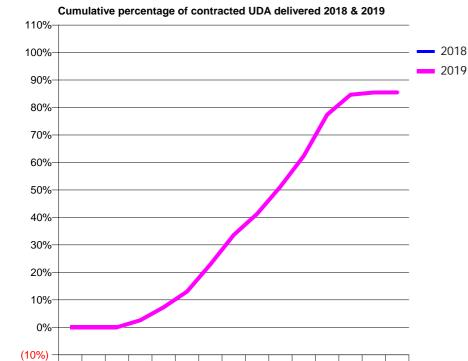
Dec 18

Mar 19

ACCESS*



ACTIVITY



Adjusted Scheduled Activity (UDA)				
2018	2019			
0	0			
0	0			
0	0			
0	588			
0	1,674			
0	2,959			
0	5,219			
0	7,661			
0	9,410			
0	11,667			
0	14,218			
0	17,627			
0	19,284			
0	19,471			
0	19,473			
	2018 0 0 0 0 0 0 0 0 0 0 0 0 0 0 0 0 0 0			

QUALITY

	Overstitus	Daga Number	Contract	A.T.	Danian	En alon d
	Quantity	Base Number	Contract	AT	Region	England
% of FP17s for the same patient ID Re-attending within 3 months - Children	89	1,967	4.5%	9.5%	12.3%	11.8%
% of FP17s for the same patient ID Re-attending within 3 months - Adults	600	5,295	11.3%	12.9%	15.9%	15.7%
% of FP17s for the same patient ID Re-attending between 3 & 9 months - Children	282	1,967	14.3%	63.1%	60.2%	58.9%
% of FP17s for the same patient ID Re-attending between 3 & 9 months - Adults	639	5,295	12.1%	54.4%	53.0%	50.8%
% of FP17s for Band 1 Urgent Courses	766	7,937	9.7%	7.4%	9.1%	9.1%
% of FP17s Relating to Free Repair or Replacements	41	7,937	0.5%	0.9%	1.0%	0.8%
% of FP17s Relating to Continuations	52	7,937	0.7%	0.9%	1.0%	0.9%
% of Patients satisfied with the dentistry they have received	7	8	N/A	93.3%	93.2%	92.5%
% of Patients satisfied with the time they had to wait for an appointment	8	8	N/A	89.9%	88.1%	87.0%

^{*} This is based on patients treated on this contract for their most recent course of treatment.

Apr May Jun Jul Aug Sep Oct Nov Dec Jan Feb Mar Apr May Jun



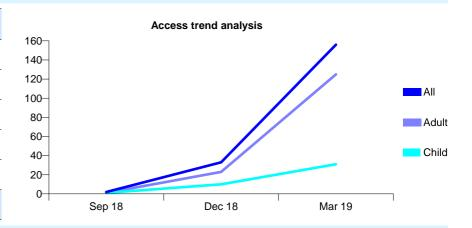
Q50 - Vital Signs At a Glance Contract Report for 100770/0000 - Year end March 2019

Name or company name	Aishwaryam Limited
Contract type name	GDS Contract
Purpose of contract	General
Contract start date	01/07/2018
Contract end date	31/03/2021

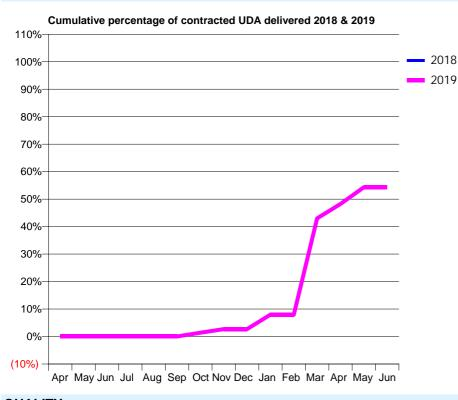
18/19 Contracted general activity (UDA)	1,223
Carry forward general activity (UDA)	0
18/19 Contracted orthodontic activity (UOA)	0
Carry forward orthodontic activity (UOA)	0
Baseline contract value	£34,610.90

ACCESS*

Patients seen in 24 months	Total	Change since previous quarter
Quarter ending March 2018	0	
Quarter ending June 2018	0	
Quarter ending September 2018	2	1
Quarter ending December 2018	33	1
Quarter ending March 2019	156	1
Variance since March 2018	N/A	



2019



	Adjusted Scheduled Activi	ty (UDA)
Month	2018	2019
April	0	0
May	0	0
June	0	0
July	0	0
August	0	0
September	0	0
October	0	17
November	0	33
December	0	33
January	0	97
February	0	97
March	0	526
April	0	590
May	0	664
June	0	664

QUALITY						
	Quantity	Base Number	Contract	AT	Region	England
% of FP17s for the same patient ID Re-attending within 3 months - Children	1	31	3.2%	9.5%	12.3%	11.8%
% of FP17s for the same patient ID Re-attending within 3 months - Adults	2	128	1.6%	12.9%	15.9%	15.7%
% of FP17s for the same patient ID Re-attending between 3 & 9 months - Children	1	31	3.2%	63.1%	60.2%	58.9%
% of FP17s for the same patient ID Re-attending between 3 & 9 months - Adults	1	128	0.8%	54.4%	53.0%	50.8%
% of FP17s for Band 1 Urgent Courses	12	190	6.3%	7.4%	9.1%	9.1%
% of FP17s Relating to Free Repair or Replacements	0	190	0.0%	0.9%	1.0%	0.8%
% of FP17s Relating to Continuations	3	190	1.6%	0.9%	1.0%	0.9%
% of Patients satisfied with the dentistry they have received	0	0	N/A	93.3%	93.2%	92.5%
% of Patients satisfied with the time they had to wait for an appointment	0	0	N/A	89.9%	88.1%	87.0%

^{*} This is based on patients treated on this contract for their most recent course of treatment.



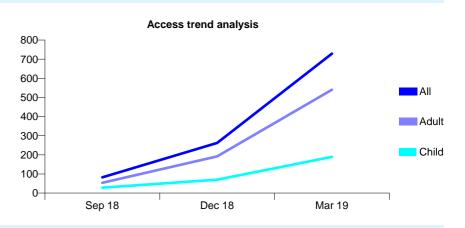
Q50 - Vital Signs At a Glance Contract Report for 100772/0000 - Year end March 2019

Name or company name	The Corner Dental Practice
Contract type name	GDS Contract
Purpose of contract	General
Contract start date	01/07/2018
Contract end date	31/03/2021

18/19 Contracted general activity (UDA)	4,814
Carry forward general activity (UDA)	0
18/19 Contracted orthodontic activity (UOA)	0
Carry forward orthodontic activity (UOA)	0
Baseline contract value	£136,236.20

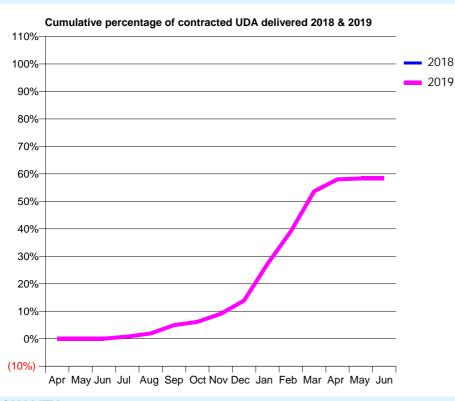
ACCESS*

Patients seen in 24 months	Total	Change since previous quarter
Quarter ending March 2018	0	
Quarter ending June 2018	0	
Quarter ending September 2018	82	1
Quarter ending December 2018	262	1
Quarter ending March 2019	729	1
Variance since March 2018	N/A	



2018

ACTIVITY



	Adjusted Scheduled Activ	ity (UDA)
Month	2018	2019
April	0	0
May	0	0
June	0	0
July	0	38
August	0	92
September	0	237
October	0	295
November	0	437
December	0	668
January	0	1,309
February	0	1,881
March	0	2,582
April	0	2,792
May	0	2,808
June	0	2,808

QUALITY

	Quantity	Base Number	Contract	AT	Region	England
% of FP17s for the same patient ID Re-attending within 3 months - Children	2	219	0.9%	9.5%	12.3%	11.8%
% of FP17s for the same patient ID Re-attending within 3 months - Adults	18	587	3.1%	12.9%	15.9%	15.7%
% of FP17s for the same patient ID Re-attending between 3 & 9 months - Children	22	219	10.0%	63.1%	60.2%	58.9%
% of FP17s for the same patient ID Re-attending between 3 & 9 months - Adults	19	587	3.2%	54.4%	53.0%	50.8%
% of FP17s for Band 1 Urgent Courses	6	889	0.7%	7.4%	9.1%	9.1%
% of FP17s Relating to Free Repair or Replacements	0	889	0.0%	0.9%	1.0%	0.8%
% of FP17s Relating to Continuations	1	889	0.1%	0.9%	1.0%	0.9%
% of Patients satisfied with the dentistry they have received	1	1	N/A	93.3%	93.2%	92.5%
% of Patients satisfied with the time they had to wait for an appointment	1	1	N/A	89.9%	88.1%	87.0%

^{*} This is based on patients treated on this contract for their most recent course of treatment.



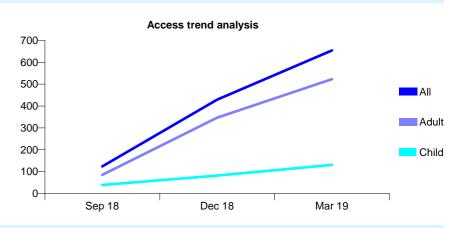
Q50 - Vital Signs At a Glance Contract Report for 100781/0000 - Year end March 2019

Name or company name	MR RP BERRY
Contract type name	GDS Contract
Purpose of contract	General
Contract start date	01/07/2018
Contract end date	31/03/2021

18/19 Contracted general activity (UDA)	3,849
Carry forward general activity (UDA)	0
18/19 Contracted orthodontic activity (UOA)	0
Carry forward orthodontic activity (UOA)	0
Baseline contract value	£108,926.70

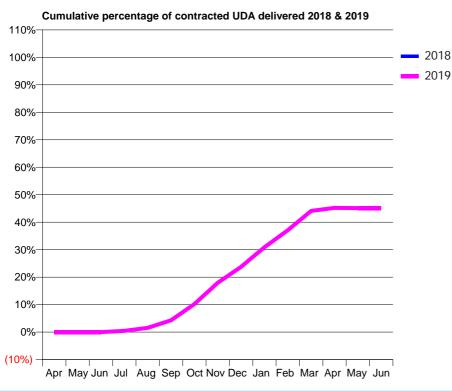
ACCESS*

Patients seen in 24 months	Total	Change since previous quarter
Quarter ending March 2018	0	
Quarter ending June 2018	0	
Quarter ending September 2018	124	1
Quarter ending December 2018	429	1
Quarter ending March 2019	654	1
Variance since March 2018	N/A	



2018

ACTIVITY



	Adjusted Scheduled Activ	ity (UDA)
Month	2018	2019
April	0	0
May	0	0
June	0	0
July	0	17
August	0	60
September	0	165
October	0	393
November	0	691
December	0	914
January	0	1,189
February	0	1,428
March	0	1,698
April	0	1,741
May	0	1,737
June	0	1,737

QUALITY

	Quantity	Base Number	Contract	AT	Region	England
% of FP17s for the same patient ID Re-attending within 3 months - Children	5	164	3.0%	9.5%	12.3%	11.8%
% of FP17s for the same patient ID Re-attending within 3 months - Adults	46	630	7.3%	12.9%	15.9%	15.7%
% of FP17s for the same patient ID Re-attending between 3 & 9 months - Children	9	164	5.5%	63.1%	60.2%	58.9%
% of FP17s for the same patient ID Re-attending between 3 & 9 months - Adults	21	630	3.3%	54.4%	53.0%	50.8%
% of FP17s for Band 1 Urgent Courses	97	821	11.8%	7.4%	9.1%	9.1%
% of FP17s Relating to Free Repair or Replacements	5	821	0.6%	0.9%	1.0%	0.8%
% of FP17s Relating to Continuations	2	821	0.2%	0.9%	1.0%	0.9%
% of Patients satisfied with the dentistry they have received	0	0	N/A	93.3%	93.2%	92.5%
% of Patients satisfied with the time they had to wait for an appointment	0	0	N/A	89.9%	88.1%	87.0%

^{*} This is based on patients treated on this contract for their most recent course of treatment.




Q50 - Vital Signs At a Glance Contract Report for 100782/0000 - Year end March 2019

Name or company name	Dental Design Studio
Contract type name	GDS Contract
Purpose of contract	General
Contract start date	01/07/2018
Contract end date	31/03/2021

18/19 Contracted general activity (UDA)	1,174
Carry forward general activity (UDA)	0
18/19 Contracted orthodontic activity (UOA)	0
Carry forward orthodontic activity (UOA)	0
Baseline contract value	£33,224.20

ACCESS*

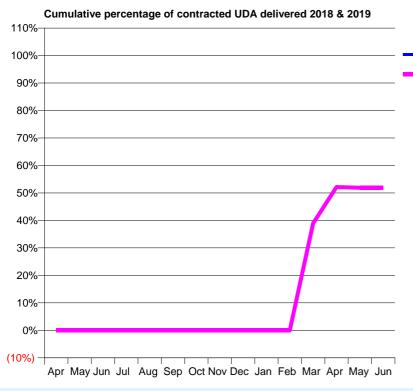
Patients seen in 24 months	Total	Change since previous quarter
Quarter ending March 2018	0	
Quarter ending June 2018	0	
Quarter ending September 2018	0	
Quarter ending December 2018	0	
Quarter ending March 2019	361	
Variance since March 2018	N/A	



2018

2019

ACTIVITY



	Adjusted Scheduled Activity	ty (UDA)
Month	2018	2019
April	0	0
May	0	0
June	0	0
July	0	0
August	0	0
September	0	0
October	0	0
November	0	0
December	0	0
January	0	0
February	0	0
March	0	457
April	0	612
May	0	609
June	0	609

	Quantity	Base Number	Contract	AT	Region	England
% of FP17s for the same patient ID Re-attending within 3 months - Children	0	66	0.0%	9.5%	12.3%	11.8%
% of FP17s for the same patient ID Re-attending within 3 months - Adults	1	212	0.5%	12.9%	15.9%	15.7%
% of FP17s for the same patient ID Re-attending between 3 & 9 months - Children	0	66	0.0%	63.1%	60.2%	58.9%
% of FP17s for the same patient ID Re-attending between 3 & 9 months - Adults	0	212	0.0%	54.4%	53.0%	50.8%
% of FP17s for Band 1 Urgent Courses	16	377	4.2%	7.4%	9.1%	9.1%
% of FP17s Relating to Free Repair or Replacements	1	377	0.3%	0.9%	1.0%	0.8%
% of FP17s Relating to Continuations	0	377	0.0%	0.9%	1.0%	0.9%
% of Patients satisfied with the dentistry they have received	0	0	N/A	93.3%	93.2%	92.5%
% of Patients satisfied with the time they had to wait for an appointment	0	0	N/A	89.9%	88.1%	87.0%

^{*} This is based on patients treated on this contract for their most recent course of treatment.



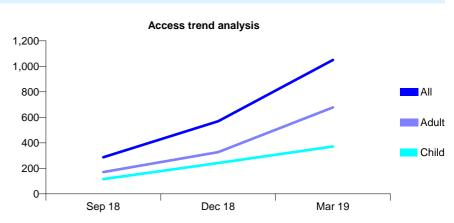
Q50 - Vital Signs At a Glance Contract Report for 100786/0000 - Year end March 2019

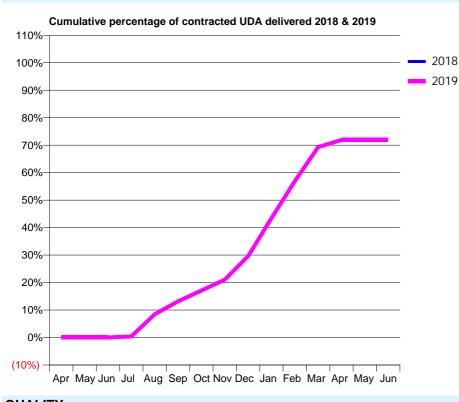
Name or company name	OASIS DENTAL CARE LTD
Contract type name	GDS Contract
Purpose of contract	General
Contract start date	01/07/2018
Contract end date	31/03/2021

18/19 Contracted general activity (UDA)	2,933
Carry forward general activity (UDA)	0
18/19 Contracted orthodontic activity (UOA)	0
Carry forward orthodontic activity (UOA)	0
Baseline contract value	£83,003.90

ACCESS*

Patients seen in 24 months	Total	Change since previous quarter
Quarter ending March 2018	0	
Quarter ending June 2018	0	
Quarter ending September 2018	287	1
Quarter ending December 2018	569	1
Quarter ending March 2019	1,050	1
Variance since March 2018	N/A	





	Adjusted Scheduled Activi	ty (UDA)
Month	2018	2019
April	0	0
May	0	0
June	0	0
July	0	12
August	0	248
September	0	385
October	0	502
November	0	617
December	0	868
January	0	1,273
February	0	1,669
March	0	2,033
April	0	2,108
May	0	2,108
June	0	2,108

QUALITY						
	Quantity	Base Number	Contract	AT	Region	England
% of FP17s for the same patient ID Re-attending within 3 months - Children	8	486	1.6%	9.5%	12.3%	11.8%
% of FP17s for the same patient ID Re-attending within 3 months - Adults	11	835	1.3%	12.9%	15.9%	15.7%
% of FP17s for the same patient ID Re-attending between 3 & 9 months - Children		486	4.1%	63.1%	60.2%	58.9%
% of FP17s for the same patient ID Re-attending between 3 & 9 months - Adults		835	0.7%	54.4%	53.0%	50.8%
% of FP17s for Band 1 Urgent Courses		1,358	10.8%	7.4%	9.1%	9.1%
% of FP17s Relating to Free Repair or Replacements		1,358	1.2%	0.9%	1.0%	0.8%
% of FP17s Relating to Continuations		1,358	0.1%	0.9%	1.0%	0.9%
% of Patients satisfied with the dentistry they have received		1	N/A	93.3%	93.2%	92.5%
% of Patients satisfied with the time they had to wait for an appointment	1	1	N/A	89.9%	88.1%	87.0%

^{*} This is based on patients treated on this contract for their most recent course of treatment.



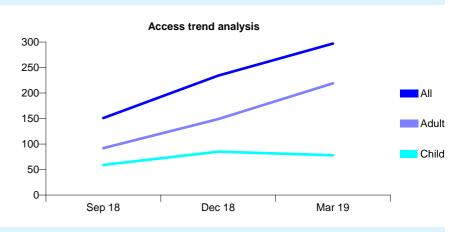
Q50 - Vital Signs At a Glance Contract Report for 100787/0000 - Year end March 2019

Name or company name	B & R Dental Care
Contract type name	GDS Contract
Purpose of contract	General
Contract start date	01/07/2018
Contract end date	31/03/2021

18/19 Contracted general activity (UDA)	935
Carry forward general activity (UDA)	0
18/19 Contracted orthodontic activity (UOA)	0
Carry forward orthodontic activity (UOA)	0
Baseline contract value	£26,460.50

ACCESS*

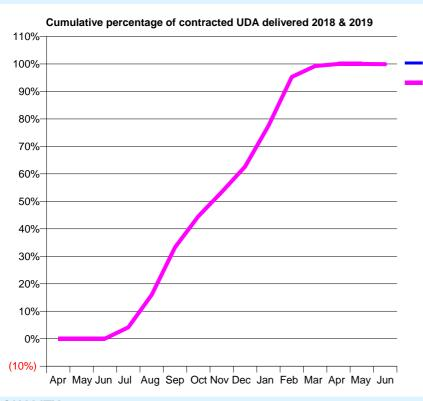
Patients seen in 24 months	Total	Change since previous quarter
Quarter ending March 2018	0	
Quarter ending June 2018	0	
Quarter ending September 2018	151	1
Quarter ending December 2018	234	1
Quarter ending March 2019	297	1
Variance since March 2018	N/A	



2018

2019

ACTIVITY



Adjusted Scheduled Activity (UDA)			
Month		2018	2019
April		0	0
May		0	0
June		0	0
July		0	39
August		0	149
September		0	311
October		0	417
November		0	499
December		0	586
January		0	724
February		0	891
March		0	928
April		0	935
May		0	935
June		0	934

QUALITY

	Quantity	Base Number	Contract	AT	Region	England
% of FP17s for the same patient ID Re-attending within 3 months - Children	0	130	0.0%	9.5%	12.3%	11.8%
% of FP17s for the same patient ID Re-attending within 3 months - Adults	4	266	1.5%	12.9%	15.9%	15.7%
% of FP17s for the same patient ID Re-attending between 3 & 9 months - Children	0	130	0.0%	63.1%	60.2%	58.9%
% of FP17s for the same patient ID Re-attending between 3 & 9 months - Adults	1	266	0.4%	54.4%	53.0%	50.8%
% of FP17s for Band 1 Urgent Courses	30	400	7.5%	7.4%	9.1%	9.1%
% of FP17s Relating to Free Repair or Replacements	1	400	0.3%	0.9%	1.0%	0.8%
% of FP17s Relating to Continuations	0	400	0.0%	0.9%	1.0%	0.9%
% of Patients satisfied with the dentistry they have received	0	0	N/A	93.3%	93.2%	92.5%
% of Patients satisfied with the time they had to wait for an appointment	0	0	N/A	89.9%	88.1%	87.0%

^{*} This is based on patients treated on this contract for their most recent course of treatment.



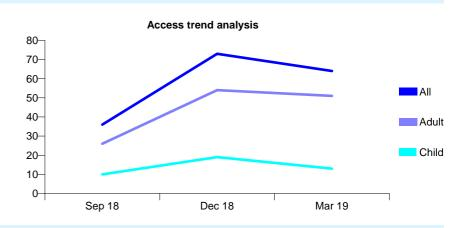
Q50 - Vital Signs At a Glance Contract Report for 100788/0000 - Year end March 2019

Name or company name	MR AN GATECLIFF
Contract type name	GDS Contract
Purpose of contract	General
Contract start date	01/07/2018
Contract end date	31/03/2021

18/19 Contracted general activity (UDA)	261
Carry forward general activity (UDA)	0
18/19 Contracted orthodontic activity (UOA)	0
Carry forward orthodontic activity (UOA)	0
Baseline contract value	£7,386.30

ACCESS*

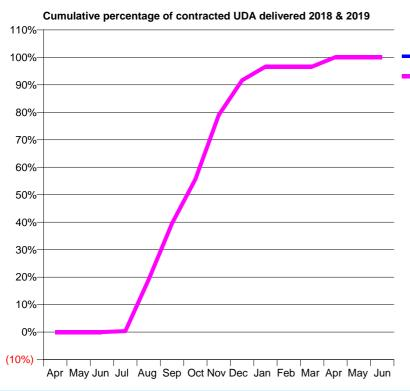
Patients seen in 24 months	Total	Change since previous quarter
Quarter ending March 2018	0	
Quarter ending June 2018	0	
Quarter ending September 2018	36	1
Quarter ending December 2018	73	1
Quarter ending March 2019	64	1
Variance since March 2018	N/A	



2018

2019

ACTIVITY



Adjusted Scheduled Activity (UDA)			
Month	2018	2019	
April	0	0	
May	0	0	
June	0	0	
July	0	1	
August	0	50	
September	0	103	
October	0	145	
November	0	206	
December	0	239	
January	0	252	
February	0	252	
March	0	252	
April	0	261	
May	0	261	
June	0	261	

QUALITY

COLLIT						
	Quantity	Base Number	Contract	AT	Region	England
% of FP17s for the same patient ID Re-attending within 3 months - Children	0	20	0.0%	9.5%	12.3%	11.8%
% of FP17s for the same patient ID Re-attending within 3 months - Adults	0	59	0.0%	12.9%	15.9%	15.7%
% of FP17s for the same patient ID Re-attending between 3 & 9 months - Children	0	20	0.0%	63.1%	60.2%	58.9%
% of FP17s for the same patient ID Re-attending between 3 & 9 months - Adults	0	59	0.0%	54.4%	53.0%	50.8%
% of FP17s for Band 1 Urgent Courses	0	82	0.0%	7.4%	9.1%	9.1%
% of FP17s Relating to Free Repair or Replacements	0	82	0.0%	0.9%	1.0%	0.8%
% of FP17s Relating to Continuations	0	82	0.0%	0.9%	1.0%	0.9%
% of Patients satisfied with the dentistry they have received	0	0	N/A	93.3%	93.2%	92.5%
% of Patients satisfied with the time they had to wait for an appointment	0	0	N/A	89.9%	88.1%	87.0%

^{*} This is based on patients treated on this contract for their most recent course of treatment.



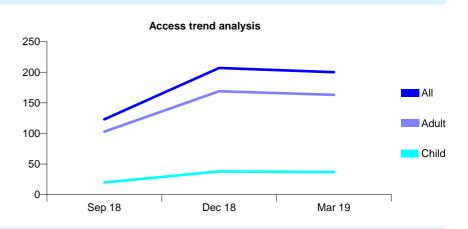
Q50 - Vital Signs At a Glance Contract Report for 100789/0000 - Year end March 2019

Name or company name	MS MM ODUKOYA
Contract type name	GDS Contract
Purpose of contract	General
Contract start date	01/07/2018
Contract end date	31/03/2021

18/19 Contracted general activity (UDA)	606
Carry forward general activity (UDA)	0
18/19 Contracted orthodontic activity (UOA)	0
Carry forward orthodontic activity (UOA)	0
Baseline contract value	£17,149.80

ACCESS*

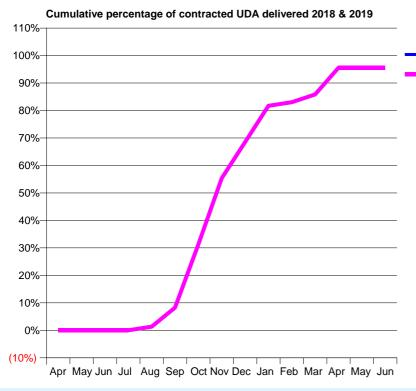
Patients seen in 24 months	Total	Change since previous quarter
Quarter ending March 2018	0	
Quarter ending June 2018	0	
Quarter ending September 2018	123	1
Quarter ending December 2018	207	1
Quarter ending March 2019	200	1
Variance since March 2018	N/A	



2018

2019

ACTIVITY



Adjusted Scheduled Activity (UDA)			
Month	2018	2019	
April	0	0	
May	0	0	
June	0	0	
July	0	0	
August	0	8	
September	0	50	
October	0	190	
November	0	336	
December	0	415	
January	0	495	
February	0	503	
March	0	520	
April	0	579	
May	0	579	
June	0	579	

	Quantity	Base Number	Contract	AT	Region	England
% of FP17s for the same patient ID Re-attending within 3 months - Children	0	49	0.0%	9.5%	12.3%	11.8%
% of FP17s for the same patient ID Re-attending within 3 months - Adults	10	212	4.7%	12.9%	15.9%	15.7%
% of FP17s for the same patient ID Re-attending between 3 & 9 months - Children	0	49	0.0%	63.1%	60.2%	58.9%
% of FP17s for the same patient ID Re-attending between 3 & 9 months - Adults	8	212	3.8%	54.4%	53.0%	50.8%
% of FP17s for Band 1 Urgent Courses	6	297	2.0%	7.4%	9.1%	9.1%
% of FP17s Relating to Free Repair or Replacements	1	297	0.3%	0.9%	1.0%	0.8%
% of FP17s Relating to Continuations	0	297	0.0%	0.9%	1.0%	0.9%
% of Patients satisfied with the dentistry they have received	0	0	N/A	93.3%	93.2%	92.5%
% of Patients satisfied with the time they had to wait for an appointment	0	0	N/A	89.9%	88.1%	87.0%

^{*} This is based on patients treated on this contract for their most recent course of treatment.



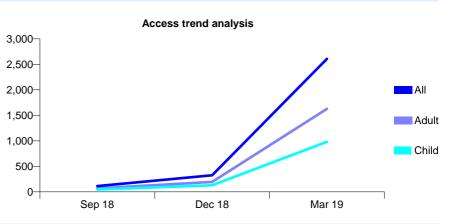
Q50 - Vital Signs At a Glance Contract Report for 100802/0000 - Year end March 2019

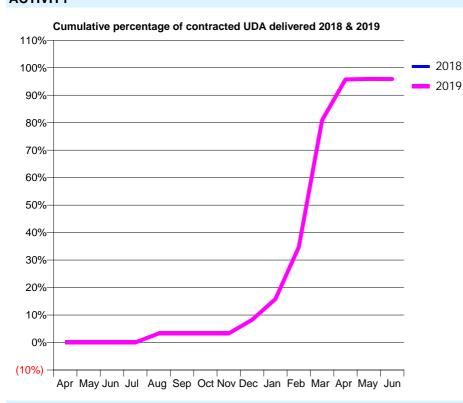
Name or company name	The Dental Design Studio
Contract type name	GDS Contract
Purpose of contract	General
Contract start date	01/07/2018
Contract end date	31/03/2021

18/19 Contracted general activity (UDA)	4,910
Carry forward general activity (UDA)	0
18/19 Contracted orthodontic activity (UOA)	0
Carry forward orthodontic activity (UOA)	0
Baseline contract value	£138,953.00

ACCESS*







Adjusted Scheduled Activity (UDA)				
Month	2018	2019		
April	0	0		
May	0	0		
June	0	0		
July	0	0		
August	0	163		
September	0	163		
October	0	163		
November	0	163		
December	0	405		
January	0	777		
February	0	1,706		
March	0	3,972		
April	0	4,702		
May	0	4,710		
June	0	4,709		

QUALITY						
	Quantity	Base Number	Contract	AT	Region	England
% of FP17s for the same patient ID Re-attending within 3 months - Children	23	979	2.3%	9.5%	12.3%	11.8%
% of FP17s for the same patient ID Re-attending within 3 months - Adults	57	1,565	3.6%	12.9%	15.9%	15.7%
% of FP17s for the same patient ID Re-attending between 3 & 9 months - Children		979	3.6%	63.1%	60.2%	58.9%
% of FP17s for the same patient ID Re-attending between 3 & 9 months - Adults		1,565	1.5%	54.4%	53.0%	50.8%
% of FP17s for Band 1 Urgent Courses		2,930	4.5%	7.4%	9.1%	9.1%
% of FP17s Relating to Free Repair or Replacements		2,930	1.1%	0.9%	1.0%	0.8%
% of FP17s Relating to Continuations		2,930	1.2%	0.9%	1.0%	0.9%
% of Patients satisfied with the dentistry they have received		0	N/A	93.3%	93.2%	92.5%
% of Patients satisfied with the time they had to wait for an appointment	0	0	N/A	89.9%	88.1%	87.0%

^{*} This is based on patients treated on this contract for their most recent course of treatment.



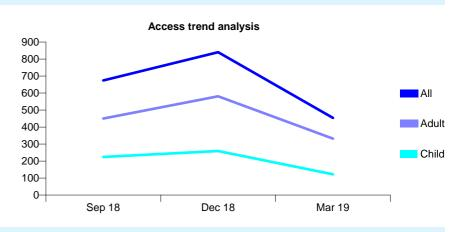
Q50 - Vital Signs At a Glance Contract Report for 100803/0000 - Year end March 2019

Name or company name	The Dental Design Studio	
Contract type name	GDS Contract	
Purpose of contract	General	
Contract start date	01/07/2018	
Contract end date	31/03/2021	

18/19 Contracted general activity (UDA)	1,629
Carry forward general activity (UDA)	0
18/19 Contracted orthodontic activity (UOA)	0
Carry forward orthodontic activity (UOA)	0
Baseline contract value	£46,100.70

ACCESS*

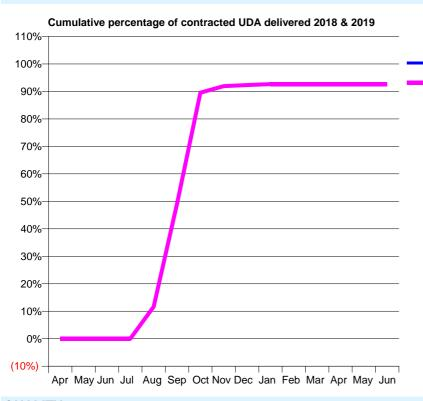
Patients seen in 24 months	Total	Change since previous quarter
Quarter ending March 2018	0	
Quarter ending June 2018	0	
Quarter ending September 2018	674	1
Quarter ending December 2018	840	1
Quarter ending March 2019	454	1
Variance since March 2018	N/A	



2018

2019

ACTIVITY



Adjusted Scheduled Activity (UDA)			
Month	2018	2019	
April	0	0	
May	0	0	
June	0	0	
July	0	0	
August	0	190	
September	0	799	
October	0	1,458	
November	0	1,497	
December	0	1,503	
January	0	1,509	
February	0	1,509	
March	0	1,509	
April	0	1,509	
May	0	1,509	
June	0	1,509	

	Quantity	Base Number	Contract	AT	Region	England
% of FP17s for the same patient ID Re-attending within 3 months - Children	3	291	1.0%	9.5%	12.3%	11.8%
% of FP17s for the same patient ID Re-attending within 3 months - Adults	26	685	3.8%	12.9%	15.9%	15.7%
% of FP17s for the same patient ID Re-attending between 3 & 9 months - Children	0	291	0.0%	63.1%	60.2%	58.9%
% of FP17s for the same patient ID Re-attending between 3 & 9 months - Adults	0	685	0.0%	54.4%	53.0%	50.8%
% of FP17s for Band 1 Urgent Courses	72	976	7.4%	7.4%	9.1%	9.1%
% of FP17s Relating to Free Repair or Replacements	6	976	0.6%	0.9%	1.0%	0.8%
% of FP17s Relating to Continuations		976	1.3%	0.9%	1.0%	0.9%
% of Patients satisfied with the dentistry they have received	0	0	N/A	93.3%	93.2%	92.5%
% of Patients satisfied with the time they had to wait for an appointment	0	0	N/A	89.9%	88.1%	87.0%

^{*} This is based on patients treated on this contract for their most recent course of treatment.



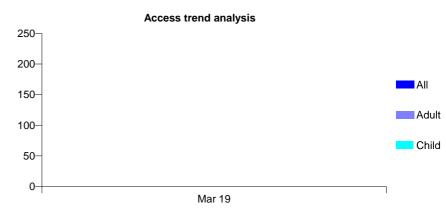
Q50 - Vital Signs At a Glance Contract Report for 100804/0000 - Year end March 2019

Name or company name	Perfect 32 Dentistry
Contract type name	GDS Contract
Purpose of contract	General
Contract start date	01/11/2018
Contract end date	31/03/2021

18/19 Contracted general activity (UDA)	6,000
Carry forward general activity (UDA)	0
18/19 Contracted orthodontic activity (UOA)	0
Carry forward orthodontic activity (UOA)	0
Baseline contract value	£169,800.00

ACCESS*

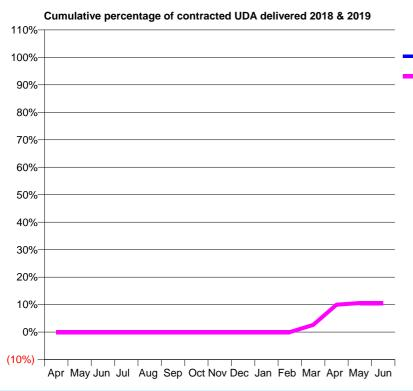
Patients seen in 24 months	Total	Change since previous quarter
Quarter ending March 2018	0	
Quarter ending June 2018	0	
Quarter ending September 2018	0	
Quarter ending December 2018	0	
Quarter ending March 2019	221	
Variance since March 2018	N/A	



2018

2019

ACTIVITY



Adjusted Scheduled Activi	ty (UDA)
2018	2019
0	0
0	0
0	0
0	0
0	0
0	0
0	0
0	0
0	0
0	0
0	0
0	157
0	599
0	635
0	635
	2018 0 0 0 0 0 0 0 0 0 0 0 0 0 0 0 0 0 0

QUALITY

Quantity	Base Number	Contract	AT	Region	England
0	14	0.0%	9.5%	12.3%	11.8%
0	53	0.0%	12.9%	15.9%	15.7%
0	14	0.0%	63.1%	60.2%	58.9%
0	53	0.0%	54.4%	53.0%	50.8%
10	293	3.4%	7.4%	9.1%	9.1%
0	293	0.0%	0.9%	1.0%	0.8%
0	293	0.0%	0.9%	1.0%	0.9%
0	0	N/A	93.3%	93.2%	92.5%
0	0	N/A	89.9%	88.1%	87.0%
	0 0 0 0 10 0 0	0 14 0 53 0 14 0 53 10 293 0 293 0 293 0 0	0 14 0.0% 0 53 0.0% 0 14 0.0% 0 14 0.0% 0 53 0.0% 10 293 3.4% 0 293 0.0% 0 293 0.0% 0 0 N/A	0 14 0.0% 9.5% 0 53 0.0% 12.9% 0 14 0.0% 63.1% 0 53 0.0% 54.4% 10 293 3.4% 7.4% 0 293 0.0% 0.9% 0 293 0.0% 0.9% 0 0 N/A 93.3%	0 14 0.0% 9.5% 12.3% 0 53 0.0% 12.9% 15.9% 0 14 0.0% 63.1% 60.2% 0 53 0.0% 54.4% 53.0% 10 293 3.4% 7.4% 9.1% 0 293 0.0% 0.9% 1.0% 0 293 0.0% 0.9% 1.0% 0 0 N/A 93.3% 93.2%

^{*} This is based on patients treated on this contract for their most recent course of treatment.



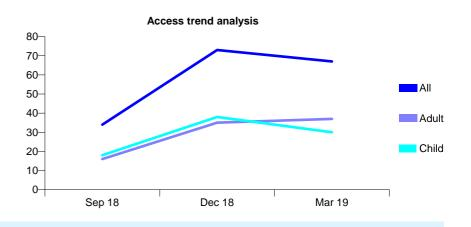
Q50 - Vital Signs At a Glance Contract Report for 100805/0000 - Year end March 2019

Name or company name	Yorkshire Dental Practice
Contract type name	GDS Contract
Purpose of contract	General
Contract start date	01/07/2018
Contract end date	31/03/2021

18/19 Contracted general activity (UDA)	242
Carry forward general activity (UDA)	0
18/19 Contracted orthodontic activity (UOA)	0
Carry forward orthodontic activity (UOA)	0
Baseline contract value	£6,848.60

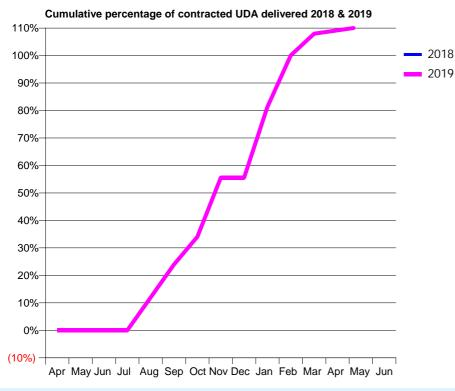
ACCESS*

Patients seen in 24 months	Total	Change since previous quarter
Quarter ending March 2018	0	
Quarter ending June 2018	0	
Quarter ending September 2018	34	1
Quarter ending December 2018	73	1
Quarter ending March 2019	67	1
Variance since March 2018	N/A	



2019

ACTIVITY



	Adjusted Scheduled Activ	ity (UDA)
Month	2018	2019
April	0	0
May	0	0
June	0	0
July	0	0
August	0	29
September	0	58
October	0	82
November	0	134
December	0	134
January	0	197
February	0	242
March	0	261
April	0	264
May	0	267
June	0	267

	Quantity	Base Number	Contract	AT	Region	England
% of FP17s for the same patient ID Re-attending within 3 months - Children	0	46	0.0%	9.5%	12.3%	11.8%
% of FP17s for the same patient ID Re-attending within 3 months - Adults	0	52	0.0%	12.9%	15.9%	15.7%
% of FP17s for the same patient ID Re-attending between 3 & 9 months - Children	0	46	0.0%	63.1%	60.2%	58.9%
% of FP17s for the same patient ID Re-attending between 3 & 9 months - Adults	0	52	0.0%	54.4%	53.0%	50.8%
% of FP17s for Band 1 Urgent Courses	11	100	11.0%	7.4%	9.1%	9.1%
% of FP17s Relating to Free Repair or Replacements	0	100	0.0%	0.9%	1.0%	0.8%
% of FP17s Relating to Continuations	0	100	0.0%	0.9%	1.0%	0.9%
% of Patients satisfied with the dentistry they have received	1	1	N/A	93.3%	93.2%	92.5%
% of Patients satisfied with the time they had to wait for an appointment	1	1	N/A	89.9%	88.1%	87.0%

^{*} This is based on patients treated on this contract for their most recent course of treatment.



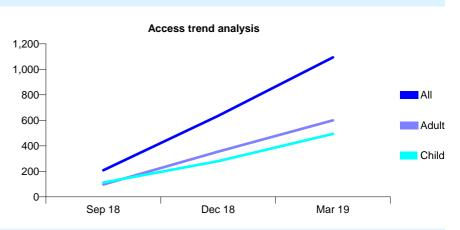
Q50 - Vital Signs At a Glance Contract Report for 100806/0000 - Year end March 2019

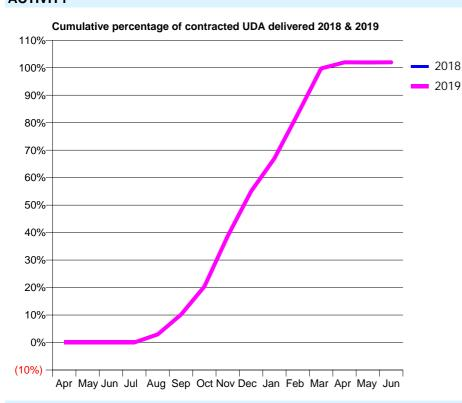
Name or company name	Scunthorpe Health Club Limited
Contract type name	GDS Contract
Purpose of contract	General
Contract start date	01/07/2018
Contract end date	31/03/2021

18/19 Contracted general activity (UDA)	3,000
Carry forward general activity (UDA)	0
18/19 Contracted orthodontic activity (UOA)	0
Carry forward orthodontic activity (UOA)	0
Baseline contract value	£84,900.00

ACCESS*

Patients seen in 24 months	Total	Change since previous quarter
Quarter ending March 2018	0	
Quarter ending June 2018	0	
Quarter ending September 2018	209	1
Quarter ending December 2018	635	1
Quarter ending March 2019	1,094	1
Variance since March 2018	N/A	





	Adjusted Scheduled Activ	ity (UDA)
Month	2018	2019
April	0	0
May	0	0
June	0	0
July	0	0
August	0	88
September	0	305
October	0	611
November	0	1,164
December	0	1,650
January	0	2,010
February	0	2,496
March	0	2,991
April	0	3,059
May	0	3,057
June	0	3,059

QUALITY						
	Quantity	Base Number	Contract	AT	Region	England
% of FP17s for the same patient ID Re-attending within 3 months - Children	11	567	1.9%	9.5%	12.3%	11.8%
% of FP17s for the same patient ID Re-attending within 3 months - Adults	32	718	4.5%	12.9%	15.9%	15.7%
% of FP17s for the same patient ID Re-attending between 3 & 9 months - Children	12	567	2.1%	63.1%	60.2%	58.9%
% of FP17s for the same patient ID Re-attending between 3 & 9 months - Adults		718	3.1%	54.4%	53.0%	50.8%
% of FP17s for Band 1 Urgent Courses		1,322	11.1%	7.4%	9.1%	9.1%
% of FP17s Relating to Free Repair or Replacements		1,322	0.0%	0.9%	1.0%	0.8%
% of FP17s Relating to Continuations		1,322	0.5%	0.9%	1.0%	0.9%
% of Patients satisfied with the dentistry they have received	0	0	N/A	93.3%	93.2%	92.5%
% of Patients satisfied with the time they had to wait for an appointment	0	0	N/A	89.9%	88.1%	87.0%

^{*} This is based on patients treated on this contract for their most recent course of treatment.



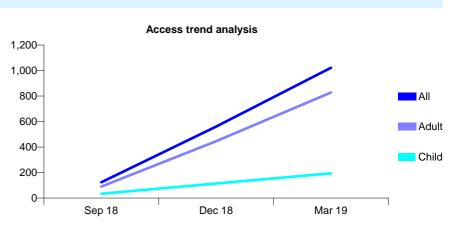
Q50 - Vital Signs At a Glance Contract Report for 100807/0000 - Year end March 2019

Name or company name	MR A BAGGA
Contract type name	GDS Contract
Purpose of contract	General
Contract start date	01/09/2018
Contract end date	31/03/2021

18/19 Contracted general activity (UDA)	3,220
Carry forward general activity (UDA)	0
18/19 Contracted orthodontic activity (UOA)	0
Carry forward orthodontic activity (UOA)	0
Baseline contract value	£91,126.00

ACCESS*

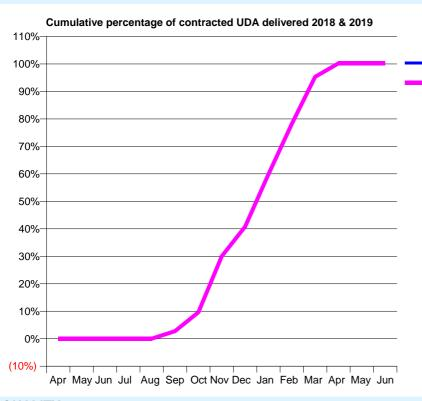
Patients seen in 24 months	Total	Change since previous quarter
Quarter ending March 2018	0	
Quarter ending June 2018	0	·
Quarter ending September 2018	124	1
Quarter ending December 2018	561	1
Quarter ending March 2019	1,022	1
Variance since March 2018	N/A	



2018

2019

ACTIVITY



	Adjusted Scheduled Activity (UDA)		
Month	2018	2019	
April	0	0	
May	0	0	
June	0	0	
July	0	0	
August	0	0	
September	0	89	
October	0	310	
November	0	966	
December	0	1,312	
January	0	1,926	
February	0	2,517	
March	0	3,069	
April	0	3,227	
May	0	3,228	
June	0	3,227	

QUALITY

	Quantity	Base Number	Contract	AT	Region	England
% of FP17s for the same patient ID Re-attending within 3 months - Children	3	219	1.4%	9.5%	12.3%	11.8%
% of FP17s for the same patient ID Re-attending within 3 months - Adults	54	951	5.7%	12.9%	15.9%	15.7%
% of FP17s for the same patient ID Re-attending between 3 & 9 months - Children	15	219	6.8%	63.1%	60.2%	58.9%
% of FP17s for the same patient ID Re-attending between 3 & 9 months - Adults	59	951	6.2%	54.4%	53.0%	50.8%
% of FP17s for Band 1 Urgent Courses	54	1,243	4.3%	7.4%	9.1%	9.1%
% of FP17s Relating to Free Repair or Replacements		1,243	0.4%	0.9%	1.0%	0.8%
% of FP17s Relating to Continuations	11	1,243	0.9%	0.9%	1.0%	0.9%
% of Patients satisfied with the dentistry they have received	0	0	N/A	93.3%	93.2%	92.5%
% of Patients satisfied with the time they had to wait for an appointment	0	0	N/A	89.9%	88.1%	87.0%

^{*} This is based on patients treated on this contract for their most recent course of treatment.



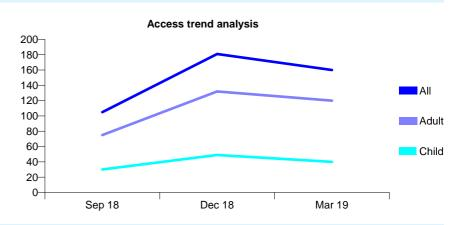
Q50 - Vital Signs At a Glance Contract Report for 100808/0000 - Year end March 2019

Name or company name	Exchange Street Practice Ltd
Contract type name	GDS Contract
Purpose of contract	General
Contract start date	01/07/2018
Contract end date	31/03/2021

18/19 Contracted general activity (UDA)	1,200
Carry forward general activity (UDA)	0
18/19 Contracted orthodontic activity (UOA)	0
Carry forward orthodontic activity (UOA)	0
Baseline contract value	£33,960.00

ACCESS*

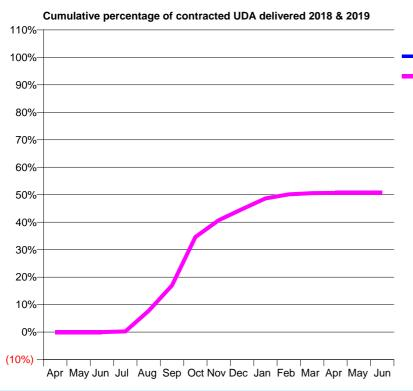
Patients seen in 24 months	Total	Change since previous quarter
Quarter ending March 2018	0	
Quarter ending June 2018	0	
Quarter ending September 2018	105	1
Quarter ending December 2018	181	1
Quarter ending March 2019	160	1
Variance since March 2018	N/A	



2018

2019

ACTIVITY



	Adjusted Scheduled Activity (UDA)			
Month	2018	2019		
April	0	0		
May	0	0		
June	0	0		
July	0	3		
August	0	93		
September	0	204		
October	0	415		
November	0	489		
December	0	537		
January	0	584		
February	0	602		
March	0	607		
April	0	608		
May	0	608		
June	0	608		

QUALITY

	Quantity	Base Number	Contract	AT	Region	England
% of FP17s for the same patient ID Re-attending within 3 months - Children	0	55	0.0%	9.5%	12.3%	11.8%
% of FP17s for the same patient ID Re-attending within 3 months - Adults		169	0.6%	12.9%	15.9%	15.7%
% of FP17s for the same patient ID Re-attending between 3 & 9 months - Children	0	55	0.0%	63.1%	60.2%	58.9%
% of FP17s for the same patient ID Re-attending between 3 & 9 months - Adults	2	169	1.2%	54.4%	53.0%	50.8%
% of FP17s for Band 1 Urgent Courses	20	225	8.9%	7.4%	9.1%	9.1%
% of FP17s Relating to Free Repair or Replacements		225	0.0%	0.9%	1.0%	0.8%
% of FP17s Relating to Continuations	0	225	0.0%	0.9%	1.0%	0.9%
% of Patients satisfied with the dentistry they have received		1	N/A	93.3%	93.2%	92.5%
% of Patients satisfied with the time they had to wait for an appointment	1	1	N/A	89.9%	88.1%	87.0%

^{*} This is based on patients treated on this contract for their most recent course of treatment.



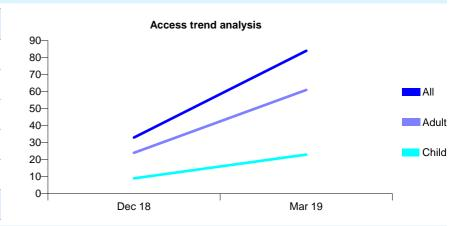
Q50 - Vital Signs At a Glance Contract Report for 100809/0000 - Year end March 2019

Name or company name	Barton Dental Care Limited	
Contract type name	GDS Contract	
Purpose of contract	General	
Contract start date	01/10/2018	
Contract end date	31/03/2021	

18/19 Contracted general activity (UDA)	688
Carry forward general activity (UDA)	0
18/19 Contracted orthodontic activity (UOA)	0
Carry forward orthodontic activity (UOA)	0
Baseline contract value	£19,470.40

ACCESS*

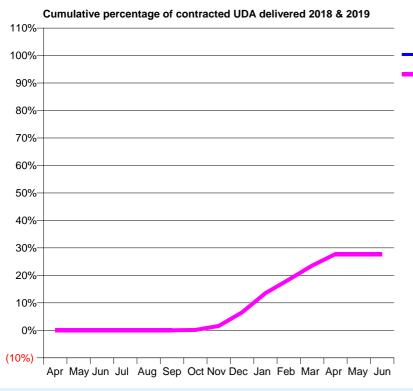
Patients seen in 24 months	Total	Change since previous quarter
Quarter ending March 2018	0	
Quarter ending June 2018	0	
Quarter ending September 2018	0	
Quarter ending December 2018	33	1
Quarter ending March 2019	84	1
Variance since March 2018	N/A	



2018

2019

ACTIVITY



Adjusted Scheduled Activity (UDA)			
Month	2018	2019	
April	0	0	
May	0	0	
June	0	0	
July	0	0	
August	0	0	
September	0	0	
October	0	1	
November	0	11	
December	0	45	
January	0	93	
February	0	127	
March	0	162	
April	0	191	
May	0	191	
June	0	191	

	Quantity	Base Number	Contract	AT	Region	England
% of FP17s for the same patient ID Re-attending within 3 months - Children	0	23	0.0%	9.5%	12.3%	11.8%
% of FP17s for the same patient ID Re-attending within 3 months - Adults	0	59	0.0%	12.9%	15.9%	15.7%
% of FP17s for the same patient ID Re-attending between 3 & 9 months - Children	0	23	0.0%	63.1%	60.2%	58.9%
% of FP17s for the same patient ID Re-attending between 3 & 9 months - Adults	0	59	0.0%	54.4%	53.0%	50.8%
% of FP17s for Band 1 Urgent Courses	0	92	0.0%	7.4%	9.1%	9.1%
% of FP17s Relating to Free Repair or Replacements	0	92	0.0%	0.9%	1.0%	0.8%
% of FP17s Relating to Continuations	0	92	0.0%	0.9%	1.0%	0.9%
% of Patients satisfied with the dentistry they have received	0	0	N/A	93.3%	93.2%	92.5%
% of Patients satisfied with the time they had to wait for an appointment	0	0	N/A	89.9%	88.1%	87.0%

^{*} This is based on patients treated on this contract for their most recent course of treatment.



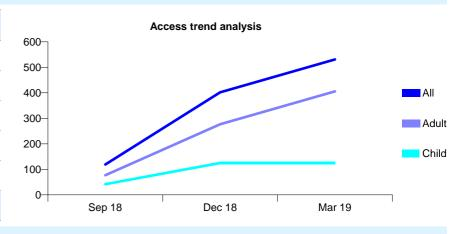
Q50 - Vital Signs At a Glance Contract Report for 100848/0000 - Year end March 2019

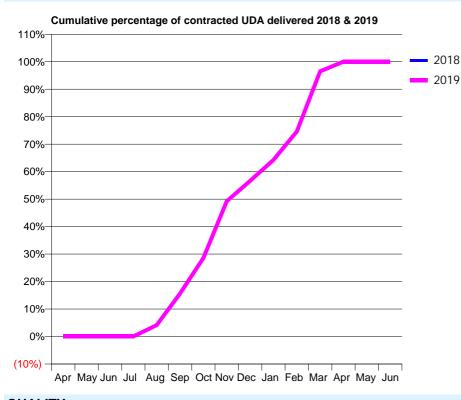
Name or company name	Falsgrave Dental Surgery
Contract type name	GDS Contract
Purpose of contract	General
Contract start date	01/08/2018
Contract end date	31/03/2019

18/19 Contracted general activity (UDA)	1,250
Carry forward general activity (UDA)	0
18/19 Contracted orthodontic activity (UOA)	0
Carry forward orthodontic activity (UOA)	0
Baseline contract value	£35,375.00

ACCESS*

Patients seen in 24 months	Total	Change since previous quarter
Quarter ending March 2018	0	
Quarter ending June 2018	0	
Quarter ending September 2018	119	1
Quarter ending December 2018	402	1
Quarter ending March 2019	531	1
Variance since March 2018	N/A	





Adjusted Scheduled Activity (UDA)			
Month	2018	2019	
April	0	0	
May	0	0	
June	0	0	
July	0	0	
August	0	52	
September	0	195	
October	0	357	
November	0	615	
December	0	708	
January	0	803	
February	0	932	
March	0	1,206	
April	0	1,250	
May	0	1,250	
June	0	1,250	

QUALITY						
	Quantity	Base Number	Contract	AT	Region	England
% of FP17s for the same patient ID Re-attending within 3 months - Children	2	180	1.1%	9.5%	12.3%	11.8%
% of FP17s for the same patient ID Re-attending within 3 months - Adults	11	524	2.1%	12.9%	15.9%	15.7%
% of FP17s for the same patient ID Re-attending between 3 & 9 months - Children	4	180	2.2%	63.1%	60.2%	58.9%
% of FP17s for the same patient ID Re-attending between 3 & 9 months - Adults	8	524	1.5%	54.4%	53.0%	50.8%
% of FP17s for Band 1 Urgent Courses	97	716	13.5%	7.4%	9.1%	9.1%
% of FP17s Relating to Free Repair or Replacements	2	716	0.3%	0.9%	1.0%	0.8%
% of FP17s Relating to Continuations	2	716	0.3%	0.9%	1.0%	0.9%
% of Patients satisfied with the dentistry they have received	1	1	N/A	93.3%	93.2%	92.5%
% of Patients satisfied with the time they had to wait for an appointment	1	1	N/A	89.9%	88.1%	87.0%

^{*} This is based on patients treated on this contract for their most recent course of treatment.



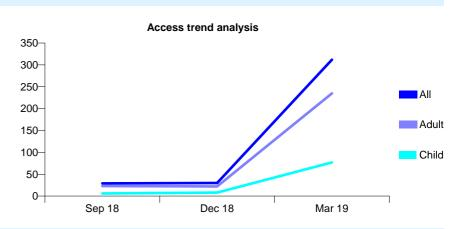
Q50 - Vital Signs At a Glance Contract Report for 100849/0000 - Year end March 2019

Name or company name	MISS C DURNING
Contract type name	GDS Contract
Purpose of contract	General
Contract start date	01/08/2018
Contract end date	31/03/2019

18/19 Contracted general activity (UDA)	1,250
Carry forward general activity (UDA)	0
18/19 Contracted orthodontic activity (UOA)	0
Carry forward orthodontic activity (UOA)	0
Baseline contract value	£35,375.00

ACCESS*

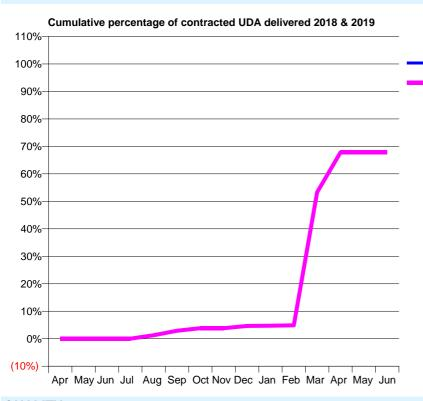
Patients seen in 24 months	Total	Change since previous quarter
Quarter ending March 2018	0	
Quarter ending June 2018	0	
Quarter ending September 2018	29	1
Quarter ending December 2018	30	1
Quarter ending March 2019	312	1
Variance since March 2018	N/A	



2018

2019

ACTIVITY



	Adjusted Scheduled Acti	ivity (UDA)
Month	2018	2019
April	0	0
May	0	0
June	0	0
July	0	0
August	0	16
September	0	36
October	0	48
November	0	48
December	0	58
January	0	59
February	0	61
March	0	666
April	0	848
May	0	848
June	0	848
	-	

QUALITY

	Quantity	Base Number	Contract	AT	Region	England
% of FP17s for the same patient ID Re-attending within 3 months - Children	3	79	3.8%	9.5%	12.3%	11.8%
% of FP17s for the same patient ID Re-attending within 3 months - Adults	6	277	2.2%	12.9%	15.9%	15.7%
% of FP17s for the same patient ID Re-attending between 3 & 9 months - Children	2	79	2.5%	63.1%	60.2%	58.9%
% of FP17s for the same patient ID Re-attending between 3 & 9 months - Adults	5	277	1.8%	54.4%	53.0%	50.8%
% of FP17s for Band 1 Urgent Courses	38	410	9.3%	7.4%	9.1%	9.1%
% of FP17s Relating to Free Repair or Replacements	4	410	1.0%	0.9%	1.0%	0.8%
% of FP17s Relating to Continuations	3	410	0.7%	0.9%	1.0%	0.9%
% of Patients satisfied with the dentistry they have received	0	0	N/A	93.3%	93.2%	92.5%
% of Patients satisfied with the time they had to wait for an appointment	0	0	N/A	89.9%	88.1%	87.0%

^{*} This is based on patients treated on this contract for their most recent course of treatment.



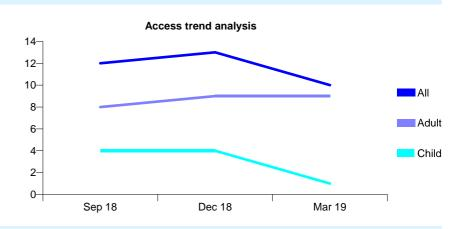
Q50 - Vital Signs At a Glance Contract Report for 100850/0000 - Year end March 2019

Name or company name	Dental Design Studio
Contract type name	GDS Contract
Purpose of contract	General
Contract start date	01/08/2018
Contract end date	31/03/2019

18/19 Contracted general activity (UDA)	1,250
Carry forward general activity (UDA)	0
18/19 Contracted orthodontic activity (UOA)	0
Carry forward orthodontic activity (UOA)	0
Baseline contract value	£35,375.00

ACCESS*

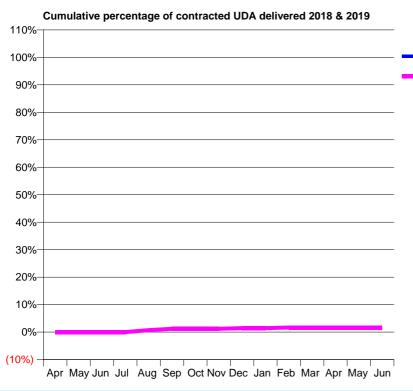
Patients seen in 24 months	Total	Change since previous quarter
Quarter ending March 2018	0	
Quarter ending June 2018	0	
Quarter ending September 2018	12	1
Quarter ending December 2018	13	1
Quarter ending March 2019	10	1
Variance since March 2018	N/A	



2018

2019

ACTIVITY



Adjusted Scheduled Activity (UDA)				
Month	2018	2019		
April	0	0		
May	0	0		
June	0	0		
July	0	0		
August	0	9		
September	0	15		
October	0	15		
November	0	15		
December	0	18		
January	0	18		
February	0	21		
March	0	21		
April	0	21		
May	0	21		
June	0	21		

QUALITY

	Quantity	Base Number	Contract	AT	Region	England
% of FP17s for the same patient ID Re-attending within 3 months - Children	0	4	0.0%	9.5%	12.3%	11.8%
% of FP17s for the same patient ID Re-attending within 3 months - Adults	0	11	0.0%	12.9%	15.9%	15.7%
% of FP17s for the same patient ID Re-attending between 3 & 9 months - Children	0	4	0.0%	63.1%	60.2%	58.9%
% of FP17s for the same patient ID Re-attending between 3 & 9 months - Adults	0	11	0.0%	54.4%	53.0%	50.8%
% of FP17s for Band 1 Urgent Courses	1	15	6.7%	7.4%	9.1%	9.1%
% of FP17s Relating to Free Repair or Replacements	0	15	0.0%	0.9%	1.0%	0.8%
% of FP17s Relating to Continuations	0	15	0.0%	0.9%	1.0%	0.9%
% of Patients satisfied with the dentistry they have received	0	0	N/A	93.3%	93.2%	92.5%
% of Patients satisfied with the time they had to wait for an appointment	0	0	N/A	89.9%	88.1%	87.0%

^{*} This is based on patients treated on this contract for their most recent course of treatment.



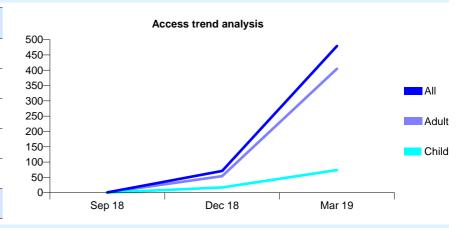
Q50 - Vital Signs At a Glance Contract Report for 100874/0000 - Year end March 2019

Name or company name	Aishwaryam Limited
Contract type name	GDS Contract
Purpose of contract	General
Contract start date	01/09/2018
Contract end date	31/03/2022

18/19 Contracted general activity (UDA)	4,133
Carry forward general activity (UDA)	0
18/19 Contracted orthodontic activity (UOA)	0
Carry forward orthodontic activity (UOA)	0
Baseline contract value	£116,963.90

ACCESS*

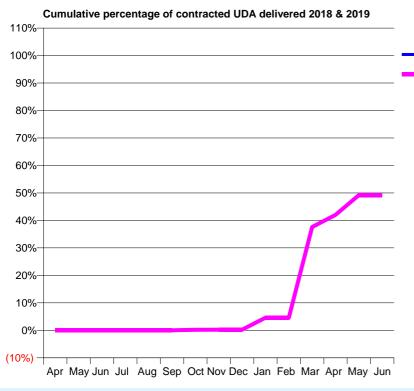
Patients seen in 24 months	Total	Change since previous quarter
Quarter ending March 2018	0	
Quarter ending June 2018	0	
Quarter ending September 2018	1	1
Quarter ending December 2018	71	1
Quarter ending March 2019	479	1
Variance since March 2018	N/A	



2018

2019

ACTIVITY



Adjusted Scheduled Activity (UDA)				
Month		2018	2019	
April		0	0	
May		0	0	
June		0	0	
July		0	0	
August		0	0	
September		0	0	
October		0	8	
November		0	10	
December		0	10	
January		0	190	
February		0	190	
March		0	1,553	
April		0	1,737	
May		0	2,033	
June		0	2,033	

	Quantity	Base Number	Contract	AT	Region	England
% of FP17s for the same patient ID Re-attending within 3 months - Children	1	71	1.4%	9.5%	12.3%	11.8%
% of FP17s for the same patient ID Re-attending within 3 months - Adults	14	400	3.5%	12.9%	15.9%	15.7%
% of FP17s for the same patient ID Re-attending between 3 & 9 months - Children	0	71	0.0%	63.1%	60.2%	58.9%
% of FP17s for the same patient ID Re-attending between 3 & 9 months - Adults	5	400	1.3%	54.4%	53.0%	50.8%
% of FP17s for Band 1 Urgent Courses	26	599	4.3%	7.4%	9.1%	9.1%
% of FP17s Relating to Free Repair or Replacements	0	599	0.0%	0.9%	1.0%	0.8%
% of FP17s Relating to Continuations	1	599	0.2%	0.9%	1.0%	0.9%
% of Patients satisfied with the dentistry they have received	0	0	N/A	93.3%	93.2%	92.5%
% of Patients satisfied with the time they had to wait for an appointment	0	0	N/A	89.9%	88.1%	87.0%

^{*} This is based on patients treated on this contract for their most recent course of treatment.



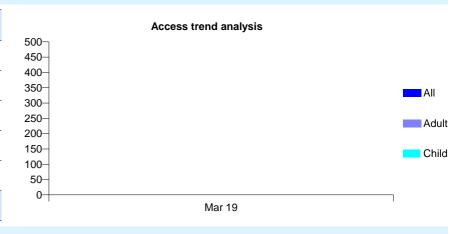
Q50 - Vital Signs At a Glance Contract Report for 100892/0000 - Year end March 2019

Name or company name	MR A FORDY
Contract type name	GDS Contract
Purpose of contract	General
Contract start date	01/10/2018
Contract end date	31/03/2019

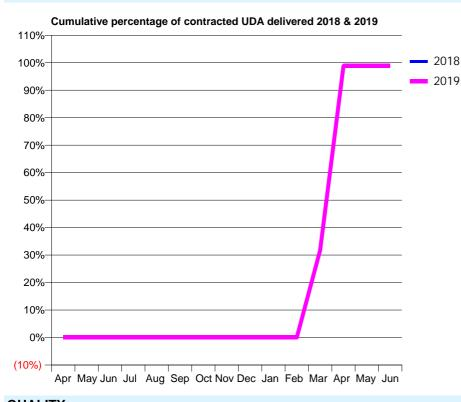
18/19 Contracted general activity (UDA)	1,000
Carry forward general activity (UDA)	0
18/19 Contracted orthodontic activity (UOA)	0
Carry forward orthodontic activity (UOA)	0
Baseline contract value	£28,300.00

ACCESS*

Patients seen in 24 months	Total	Change since previous quarter
Quarter ending March 2018	0	
Quarter ending June 2018	0	
Quarter ending September 2018	0	
Quarter ending December 2018	0	
Quarter ending March 2019	469	
Variance since March 2018	N/A	



ACTIVITY



Adjusted Scheduled Activity (UDA)		
Month	2018	2019
April	0	0
May	0	0
June	0	0
July	0	0
August	0	0
September	0	0
October	0	0
November	0	0
December	0	0
January	0	0
February	0	0
March	0	317
April	0	988
May	0	988
June	0	988

QUALITY Quantity **Base Number** Contract ΑT Region **England** 9.5% % of FP17s for the same patient ID Re-attending within 3 months - Children 0.0% 12.3% 11.8% 0 30 15.7% % of FP17s for the same patient ID Re-attending within 3 months - Adults 3 131 2.3% 12.9% 15.9% % of FP17s for the same patient ID Re-attending between 3 $\&\,9$ months - Children 58.9% 0 30 0.0% 63.1% 60.2% 53.0% % of FP17s for the same patient ID Re-attending between 3 & 9 months - Adults 0 131 0.0% 54.4% 50.8% % of FP17s for Band 1 Urgent Courses 47 521 9.0% 7.4% 9.1% 9.1% % of FP17s Relating to Free Repair or Replacements 0.2% 0.9% 0.8% 1 521 1.0% % of FP17s Relating to Continuations 4 521 0.8% 0.9% 1.0% 0.9% % of Patients satisfied with the dentistry they have received N/A 93.3% 93.2% 92.5% 0 % of Patients satisfied with the time they had to wait for an appointment 0 N/A 89.9% 88.1% 87.0%

^{*} This is based on patients treated on this contract for their most recent course of treatment.




Q50 - Vital Signs At a Glance Contract Report for 100893/0000 - Year end March 2019

Name or company name	MISS IT GREENSTREET
Contract type name	GDS Contract
Purpose of contract	General
Contract start date	01/10/2018
Contract end date	31/03/2019

18/19 Contracted general activity (UDA)	400
Carry forward general activity (UDA)	0
18/19 Contracted orthodontic activity (UOA)	0
Carry forward orthodontic activity (UOA)	0
Baseline contract value	£11,320.00

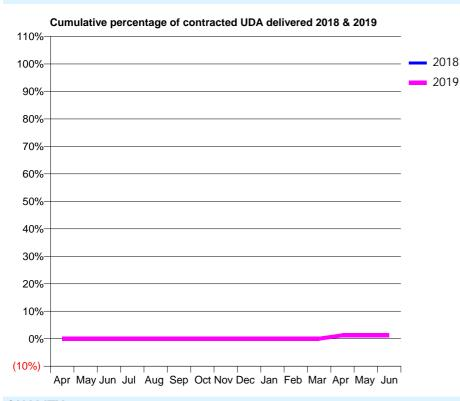
ACCESS*

Patients seen in 24 months	Total	Change since previous quarter
Quarter ending March 2018	0	
Quarter ending June 2018	0	
Quarter ending September 2018	0	
Quarter ending December 2018	0	
Quarter ending March 2019	3	
Variance since March 2018	N/A	



2018

ACTIVITY



	Adjusted	Scheduled Act	tivity (UDA)
Month		2018	2019
April		0	0
May		0	0
June		0	0
July		0	0
August		0	0
September		0	0
October		0	0
November		0	0
December		0	0
January		0	0
February		0	0
March		0	0
April		0	5
May		0	5
June		0	5

QUALITY

~~·						
	Quantity	Base Number	Contract	AT	Region	England
% of FP17s for the same patient ID Re-attending within 3 months - Children	0	0	N/A	9.5%	12.3%	11.8%
% of FP17s for the same patient ID Re-attending within 3 months - Adults	0	0	N/A	12.9%	15.9%	15.7%
% of FP17s for the same patient ID Re-attending between 3 & 9 months - Children	0	0	N/A	63.1%	60.2%	58.9%
% of FP17s for the same patient ID Re-attending between 3 & 9 months - Adults	0	0	N/A	54.4%	53.0%	50.8%
% of FP17s for Band 1 Urgent Courses	0	3	0.0%	7.4%	9.1%	9.1%
% of FP17s Relating to Free Repair or Replacements	0	3	0.0%	0.9%	1.0%	0.8%
% of FP17s Relating to Continuations	0	3	0.0%	0.9%	1.0%	0.9%
% of Patients satisfied with the dentistry they have received	0	0	N/A	93.3%	93.2%	92.5%
% of Patients satisfied with the time they had to wait for an appointment	0	0	N/A	89.9%	88.1%	87.0%

^{*} This is based on patients treated on this contract for their most recent course of treatment.



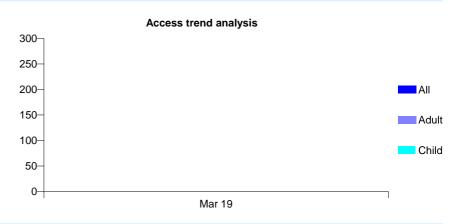
Q50 - Vital Signs At a Glance Contract Report for 100894/0000 - Year end March 2019

Name or company name	MISS IT GREENSTREET
Contract type name	GDS Contract
Purpose of contract	General
Contract start date	01/10/2018
Contract end date	31/03/2019

18/19 Contracted general activity (UDA)	2,500
Carry forward general activity (UDA)	0
18/19 Contracted orthodontic activity (UOA)	0
Carry forward orthodontic activity (UOA)	0
Baseline contract value	£70,750.00

ACCESS*

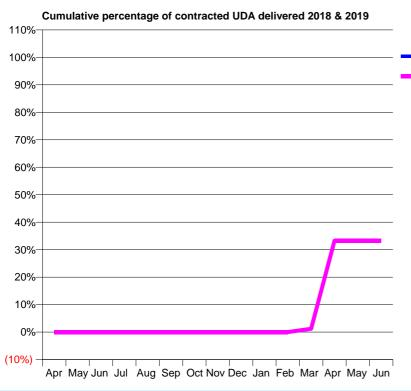
Patients seen in 24 months	Total	Change since previous quarter
Quarter ending March 2018	0	
Quarter ending June 2018	0	
Quarter ending September 2018	0	
Quarter ending December 2018	0	
Quarter ending March 2019	286	
Variance since March 2018	N/A	



2018

2019

ACTIVITY



	Adjusted Scheduled Activity (UDA)				
Month	2018	2019			
April	0	0			
May	0	0			
June	0	0			
July	0	0			
August	0	0			
September	0	0			
October	0	0			
November	0	0			
December	0	0			
January	0	0			
February	0	0			
March	0	30			
April	0	831			
May	0	831			
June	0	831			

QO/LETT						
	Quantity	Base Number	Contract	AT	Region	England
% of FP17s for the same patient ID Re-attending within 3 months - Children		5	0.0%	9.5%	12.3%	11.8%
% of FP17s for the same patient ID Re-attending within 3 months - Adults	0	17	0.0%	12.9%	15.9%	15.7%
% of FP17s for the same patient ID Re-attending between 3 & 9 months - Children	0	5	0.0%	63.1%	60.2%	58.9%
% of FP17s for the same patient ID Re-attending between 3 & 9 months - Adults	0	17	0.0%	54.4%	53.0%	50.8%
% of FP17s for Band 1 Urgent Courses	42	546	7.7%	7.4%	9.1%	9.1%
% of FP17s Relating to Free Repair or Replacements		546	1.8%	0.9%	1.0%	0.8%
% of FP17s Relating to Continuations		546	0.4%	0.9%	1.0%	0.9%
% of Patients satisfied with the dentistry they have received		0	N/A	93.3%	93.2%	92.5%
% of Patients satisfied with the time they had to wait for an appointment		0	N/A	89.9%	88.1%	87.0%

^{*} This is based on patients treated on this contract for their most recent course of treatment.



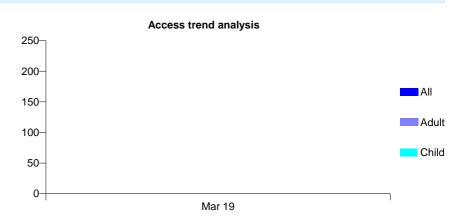
Q50 - Vital Signs At a Glance Contract Report for 100913/0000 - Year end March 2019

Name or company name	North Park Dental Practice	
Contract type name	GDS Contract	
Purpose of contract	General	
Contract start date	01/11/2018	
Contract end date	31/03/2019	

18/19 Contracted general activity (UDA)	500
Carry forward general activity (UDA)	0
18/19 Contracted orthodontic activity (UOA)	0
Carry forward orthodontic activity (UOA)	0
Baseline contract value	£14,150.00

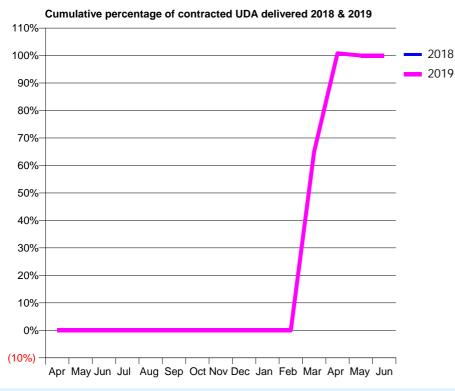
ACCESS*

Patients seen in 24 months	Total	Change since previous quarter
Quarter ending March 2018	0	
Quarter ending June 2018	0	
Quarter ending September 2018	0	
Quarter ending December 2018	0	
Quarter ending March 2019	230	
Variance since March 2018	N/A	



2019

ACTIVITY



	Adjusted Scheduled Activity	ty (UDA)
Month	2018	2019
April	0	0
May	0	0
June	0	0
July	0	0
August	0	0
September	0	0
October	0	0
November	0	0
December	0	0
January	0	0
February	0	0
March	0	325
April	0	504
May	0	500
June	0	500

	Quantity	Base Number	Contract	AT	Region	England
% of FP17s for the same patient ID Re-attending within 3 months - Children		50	0.0%	9.5%	12.3%	11.8%
% of FP17s for the same patient ID Re-attending within 3 months - Adults	0	105	0.0%	12.9%	15.9%	15.7%
% of FP17s for the same patient ID Re-attending between 3 & 9 months - Children	0	50	0.0%	63.1%	60.2%	58.9%
% of FP17s for the same patient ID Re-attending between 3 & 9 months - Adults		105	0.0%	54.4%	53.0%	50.8%
% of FP17s for Band 1 Urgent Courses	15	244	6.1%	7.4%	9.1%	9.1%
% of FP17s Relating to Free Repair or Replacements	6	244	2.5%	0.9%	1.0%	0.8%
% of FP17s Relating to Continuations	0	244	0.0%	0.9%	1.0%	0.9%
% of Patients satisfied with the dentistry they have received	0	0	N/A	93.3%	93.2%	92.5%
% of Patients satisfied with the time they had to wait for an appointment	0	0	N/A	89.9%	88.1%	87.0%

^{*} This is based on patients treated on this contract for their most recent course of treatment.



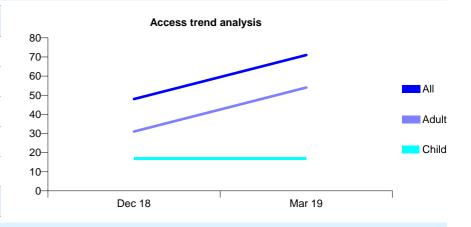
Q50 - Vital Signs At a Glance Contract Report for 100914/0000 - Year end March 2019

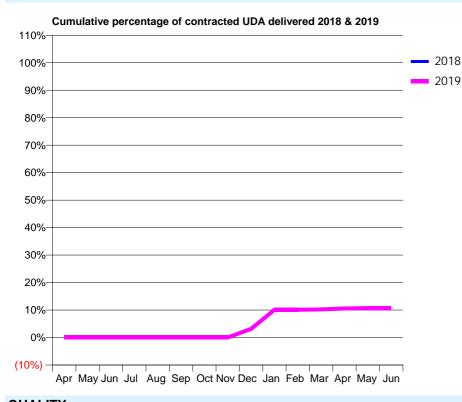
Name or company name	Mr Muhammad Farooq
Contract type name	GDS Contract
Purpose of contract	General
Contract start date	01/11/2018
Contract end date	31/03/2019

18/19 Contracted general activity (UDA)	1,182
Carry forward general activity (UDA)	0
18/19 Contracted orthodontic activity (UOA)	0
Carry forward orthodontic activity (UOA)	0
Baseline contract value	£33,450.60

ACCESS*

Patients seen in 24 months	Total	Change since previous quarter
Quarter ending March 2018	0	
Quarter ending June 2018	0	
Quarter ending September 2018	0	
Quarter ending December 2018	48	1
Quarter ending March 2019	71	1
Variance since March 2018	N/A	





Adjusted Scheduled Activity (UDA)				
Month	2018	2019		
April	0	0		
May	0	0		
June	0	0		
July	0	0		
August	0	0		
September	0	0		
October	0	0		
November	0	0		
December	0	37		
January	0	120		
February	0	120		
March	0	121		
April	0	125		
May	0	127		
June	0	127		

QUALITY						
	Quantity	Base Number	Contract	AT	Region	England
% of FP17s for the same patient ID Re-attending within 3 months - Children		19	0.0%	9.5%	12.3%	11.8%
% of FP17s for the same patient ID Re-attending within 3 months - Adults	0	62	0.0%	12.9%	15.9%	15.7%
% of FP17s for the same patient ID Re-attending between 3 & 9 months - Children		19	0.0%	63.1%	60.2%	58.9%
% of FP17s for the same patient ID Re-attending between 3 & 9 months - Adults		62	0.0%	54.4%	53.0%	50.8%
% of FP17s for Band 1 Urgent Courses		85	11.8%	7.4%	9.1%	9.1%
% of FP17s Relating to Free Repair or Replacements		85	0.0%	0.9%	1.0%	0.8%
% of FP17s Relating to Continuations		85	0.0%	0.9%	1.0%	0.9%
% of Patients satisfied with the dentistry they have received		0	N/A	93.3%	93.2%	92.5%
% of Patients satisfied with the time they had to wait for an appointment		0	N/A	89.9%	88.1%	87.0%

^{*} This is based on patients treated on this contract for their most recent course of treatment.

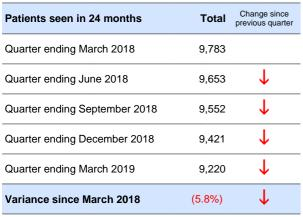


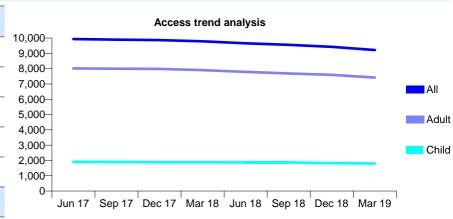
Q50 - Vital Signs At a Glance Contract Report for 101281/0039 - Year end March 2019

Name or company name	OASIS DENTAL CARE LTD	
Contract type name	GDS Contract	
Purpose of contract	General	
Contract start date	01/04/2006	
Contract end date		

18/19 Contracted general activity (UDA)	28,313
Carry forward general activity (UDA)	0
18/19 Contracted orthodontic activity (UOA)	0
Carry forward orthodontic activity (UOA)	0
Baseline contract value	£850,487.09

ACCESS*

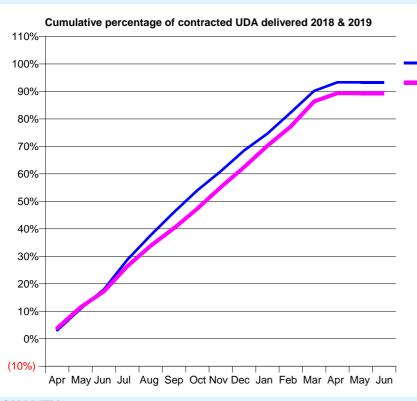




2018

2019

ACTIVITY



Adjusted Scheduled Activity (UDA)					
Month	2018	2019			
April	866	1,102			
May	3,090	3,248			
June	5,087	4,877			
July	8,129	7,463			
August	10,666	9,575			
September	13,047	11,394			
October	15,291	13,404			
November	17,253	15,613			
December	19,387	17,674			
January	21,136	19,883			
February	23,314	21,876			
March	25,535	24,450			
April	26,419	25,302			
May	26,415	25,297			
June	26,415	25,297			

	Quantity	Base Number	Contract	AT	Region	England
% of FP17s for the same patient ID Re-attending within 3 months - Children	164	2,814	5.8%	9.5%	12.3%	11.8%
% of FP17s for the same patient ID Re-attending within 3 months - Adults	1,684	12,085	13.9%	12.9%	15.9%	15.7%
% of FP17s for the same patient ID Re-attending between 3 & 9 months - Children	1,847	2,814	65.6%	63.1%	60.2%	58.9%
% of FP17s for the same patient ID Re-attending between 3 & 9 months - Adults	7,775	12,085	64.3%	54.4%	53.0%	50.8%
% of FP17s for Band 1 Urgent Courses	1,167	14,887	7.8%	7.4%	9.1%	9.1%
% of FP17s Relating to Free Repair or Replacements	91	14,887	0.6%	0.9%	1.0%	0.8%
% of FP17s Relating to Continuations	160	14,887	1.1%	0.9%	1.0%	0.9%
% of Patients satisfied with the dentistry they have received	7	7	N/A	93.3%	93.2%	92.5%
% of Patients satisfied with the time they had to wait for an appointment	7	7	N/A	89.9%	88.1%	87.0%

^{*} This is based on patients treated on this contract for their most recent course of treatment.

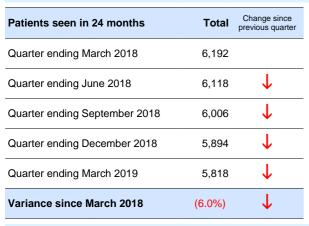


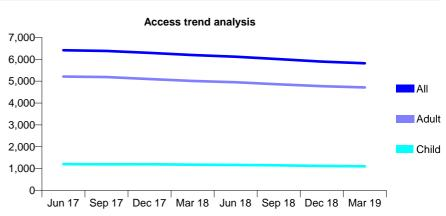
Q50 - Vital Signs At a Glance Contract Report for 101281/0089 - Year end March 2019

Name or company name	OASIS DENTAL CARE LTD
Contract type name	GDS Contract
Purpose of contract	General
Contract start date	01/04/2006
Contract end date	

18/19 Contracted general activity (UDA)	19,294
Carry forward general activity (UDA)	0
18/19 Contracted orthodontic activity (UOA)	0
Carry forward orthodontic activity (UOA)	0
Baseline contract value	£602,411.12

ACCESS*

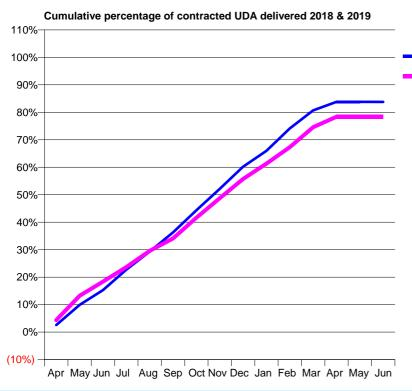




2018

2019

ACTIVITY



Adjusted Scheduled Activity (UDA)					
Month	2018	2019			
April	555	843			
May	2,125	2,555			
June	3,276	3,540			
July	4,872	4,569			
August	6,280	5,706			
September	7,776	6,576			
October	9,508	8,034			
November	11,177	9,402			
December	12,897	10,750			
January	14,140	11,828			
February	15,888	12,986			
March	17,295	14,386			
April	17,967	15,121			
May	17,966	15,121			
June	17,954	15,121			

407.						
	Quantity	Base Number	Contract	AT	Region	England
% of FP17s for the same patient ID Re-attending within 3 months - Children		1,531	6.1%	9.5%	12.3%	11.8%
% of FP17s for the same patient ID Re-attending within 3 months - Adults	858	6,329	13.6%	12.9%	15.9%	15.7%
% of FP17s for the same patient ID Re-attending between 3 & 9 months - Children	930	1,531	60.7%	63.1%	60.2%	58.9%
% of FP17s for the same patient ID Re-attending between 3 & 9 months - Adults	3,437	6,329	54.3%	54.4%	53.0%	50.8%
% of FP17s for Band 1 Urgent Courses	437	7,887	5.5%	7.4%	9.1%	9.1%
% of FP17s Relating to Free Repair or Replacements	186	7,887	2.4%	0.9%	1.0%	0.8%
% of FP17s Relating to Continuations	213	7,887	2.7%	0.9%	1.0%	0.9%
% of Patients satisfied with the dentistry they have received	3	3	N/A	93.3%	93.2%	92.5%
% of Patients satisfied with the time they had to wait for an appointment	3	3	N/A	89.9%	88.1%	87.0%

^{*} This is based on patients treated on this contract for their most recent course of treatment.

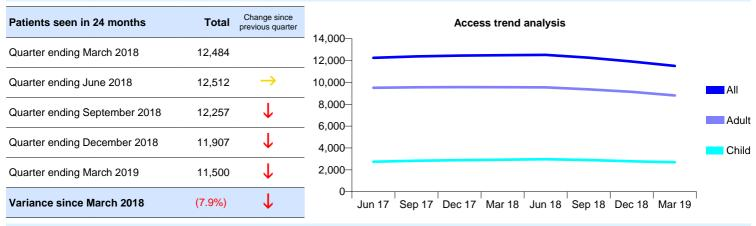


Q50 - Vital Signs At a Glance Contract Report for 101281/0096 - Year end March 2019

Name or company name	OASIS DENTAL CARE LTD
Contract type name	GDS Contract
Purpose of contract	General
Contract start date	01/04/2006
Contract end date	

18/19 Contracted general activity (UDA)	30,555
Carry forward general activity (UDA)	-224
18/19 Contracted orthodontic activity (UOA)	0
Carry forward orthodontic activity (UOA)	0
Baseline contract value	£965,697.61

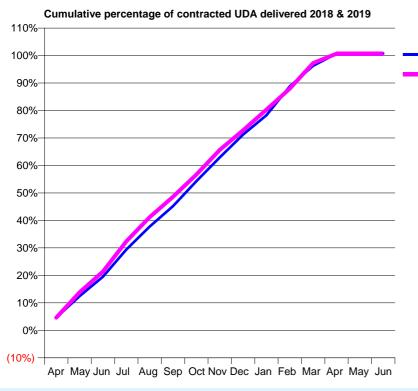
ACCESS*



2018

2019

ACTIVITY



Adjusted Scheduled Activity (UDA)					
2018	2019				
1,411	1,413				
3,809	4,233				
5,956	6,536				
8,984	9,895				
11,534	12,584				
13,813	14,848				
16,586	17,326				
19,223	20,057				
21,760	22,239				
23,914	24,543				
27,128	26,877				
29,411	29,717				
30,766	30,754				
30,777	30,757				
30,779	30,758				
	2018 1,411 3,809 5,956 8,984 11,534 13,813 16,586 19,223 21,760 23,914 27,128 29,411 30,766 30,777				

	Quantity	Base Number	Contract	AT	Region	England
% of FP17s for the same patient ID Re-attending within 3 months - Children		5,184	6.0%	9.5%	12.3%	11.8%
% of FP17s for the same patient ID Re-attending within 3 months - Adults	1,495	13,088	11.4%	12.9%	15.9%	15.7%
% of FP17s for the same patient ID Re-attending between 3 & 9 months - Children	3,832	5,184	73.9%	63.1%	60.2%	58.9%
% of FP17s for the same patient ID Re-attending between 3 & 9 months - Adults	5,587	13,088	42.7%	54.4%	53.0%	50.8%
% of FP17s for Band 1 Urgent Courses	1,327	18,043	7.4%	7.4%	9.1%	9.1%
% of FP17s Relating to Free Repair or Replacements	350	18,043	1.9%	0.9%	1.0%	0.8%
% of FP17s Relating to Continuations	200	18,043	1.1%	0.9%	1.0%	0.9%
% of Patients satisfied with the dentistry they have received	3	3	N/A	93.3%	93.2%	92.5%
% of Patients satisfied with the time they had to wait for an appointment	3	3	N/A	89.9%	88.1%	87.0%

^{*} This is based on patients treated on this contract for their most recent course of treatment.



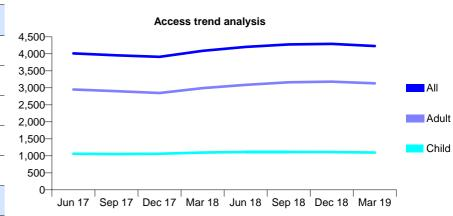
Q50 - Vital Signs At a Glance Contract Report for 101281/0104 - Year end March 2019

Name or company name	OASIS DENTAL CARE LTD
Contract type name	GDS Contract
Purpose of contract	General
Contract start date	01/04/2006
Contract and data	

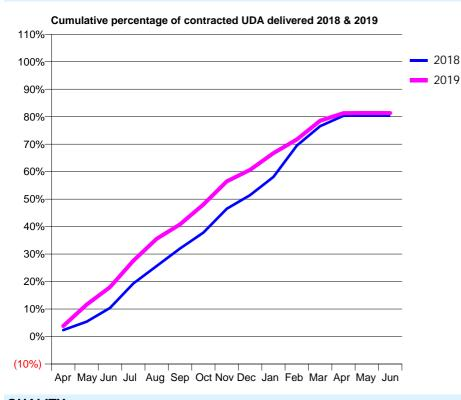
18/19 Contracted general activity (UDA)	13,717
Carry forward general activity (UDA)	0
18/19 Contracted orthodontic activity (UOA)	0
Carry forward orthodontic activity (UOA)	0
Baseline contract value	£415,548.09

ACCESS*

Patients seen in 24 months	Total	Change since previous quarter
Quarter ending March 2018	4,089	
Quarter ending June 2018	4,202	1
Quarter ending September 2018	4,277	\rightarrow
Quarter ending December 2018	4,294	\rightarrow
Quarter ending March 2019	4,229	1
Variance since March 2018	3.4%	1



ACTIVITY



Adjusted Scheduled Activity (UDA)				
2018	2019			
323	526			
742	1,594			
1,426	2,466			
2,648	3,781			
3,521	4,879			
4,391	5,600			
5,187	6,589			
6,378	7,743			
7,057	8,319			
7,969	9,157			
9,529	9,839			
10,501	10,772			
11,020	11,154			
11,031	11,159			
11,031	11,156			
	2018 323 742 1,426 2,648 3,521 4,391 5,187 6,378 7,057 7,969 9,529 10,501 11,020 11,031			

QUALITY Quantity **Base Number** Contract ΑT Region **England** 9.5% % of FP17s for the same patient ID Re-attending within 3 months - Children 8.3% 12.3% 11.8% 149 1,799 15.7% % of FP17s for the same patient ID Re-attending within 3 months - Adults 626 4,817 13.0% 12.9% 15.9% % of FP17s for the same patient ID Re-attending between 3 $\&\,9$ months - Children 60.2% 58.9% 1,235 1,799 68.6% 63.1% 53.0% % of FP17s for the same patient ID Re-attending between 3 & 9 months - Adults 3,060 63.5% 54.4% 50.8% 4,817 % of FP17s for Band 1 Urgent Courses 597 6,486 9.2% 7.4% 9.1% 9.1% % of FP17s Relating to Free Repair or Replacements 96 6,486 0.9% 1.0% 0.8% 1.5% 0.3% % of FP17s Relating to Continuations 21 6.486 0.9% 1.0% 0.9% % of Patients satisfied with the dentistry they have received 5 5 N/A 93.3% 93.2% 92.5% % of Patients satisfied with the time they had to wait for an appointment 5 N/A 89.9% 88.1% 87.0%

^{*} This is based on patients treated on this contract for their most recent course of treatment.

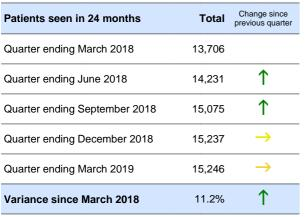


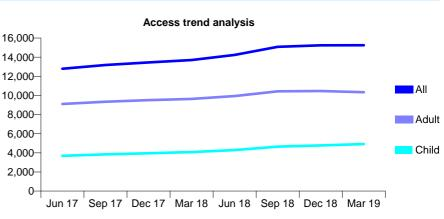
Q50 - Vital Signs At a Glance Contract Report for 101281/0106 - Year end March 2019

Name or company name	OASIS DENTAL CARE LTD
Contract type name	GDS Contract
Purpose of contract	General
Contract start date	01/04/2006
Contract end date	

18/19 Contracted general activity (UDA)	40,965
Carry forward general activity (UDA)	0
18/19 Contracted orthodontic activity (UOA)	0
Carry forward orthodontic activity (UOA)	0
Baseline contract value	£1,158,941.77

ACCESS*

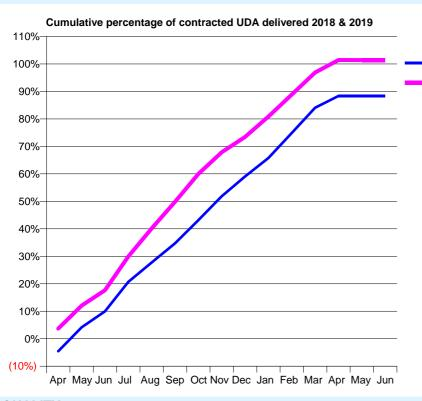




2018

2019

ACTIVITY



	Adjusted Scheduled Acti	vity (UDA)
Month	2018	2019
April	-1,874	1,507
May	1,703	4,934
June	4,082	7,224
July	8,473	12,258
August	11,366	16,449
September	14,220	20,400
October	17,669	24,571
November	21,237	27,801
December	24,188	30,075
January	26,941	33,127
February	30,674	36,400
March	34,432	39,685
April	36,191	41,548
May	36,191	41,530
June	36,191	41,532

QUALITY

	Quantity	Base Number	Contract	AT	Region	England
% of FP17s for the same patient ID Re-attending within 3 months - Children	530	7,164	7.4%	9.5%	12.3%	11.8%
% of FP17s for the same patient ID Re-attending within 3 months - Adults	1,997	14,627	13.7%	12.9%	15.9%	15.7%
% of FP17s for the same patient ID Re-attending between 3 & 9 months - Children	4,046	7,164	56.5%	63.1%	60.2%	58.9%
% of FP17s for the same patient ID Re-attending between 3 & 9 months - Adults	7,779	14,627	53.2%	54.4%	53.0%	50.8%
% of FP17s for Band 1 Urgent Courses	2,841	21,876	13.0%	7.4%	9.1%	9.1%
% of FP17s Relating to Free Repair or Replacements	129	21,876	0.6%	0.9%	1.0%	0.8%
% of FP17s Relating to Continuations	161	21,876	0.7%	0.9%	1.0%	0.9%
% of Patients satisfied with the dentistry they have received	7	7	N/A	93.3%	93.2%	92.5%
% of Patients satisfied with the time they had to wait for an appointment	6	7	N/A	89.9%	88.1%	87.0%

^{*} This is based on patients treated on this contract for their most recent course of treatment.

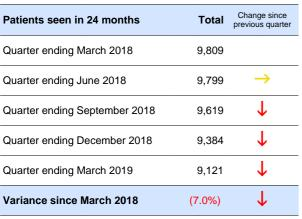


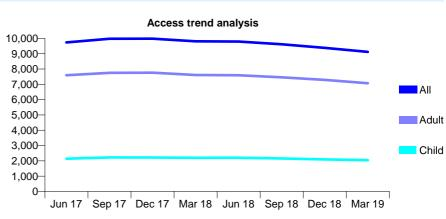
Q50 - Vital Signs At a Glance Contract Report for 101281/0121 - Year end March 2019

Name or company name	OASIS DENTAL CARE LTD
Contract type name	GDS Contract
Purpose of contract	General
Contract start date	01/04/2006
Contract end date	

18/19 Contracted general activity (UDA)	31,745
Carry forward general activity (UDA)	0
18/19 Contracted orthodontic activity (UOA)	0
Carry forward orthodontic activity (UOA)	0
Baseline contract value	£861,143.06

ACCESS*

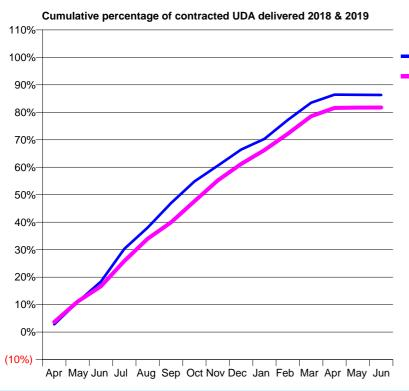




2018

2019

ACTIVITY



	Adjusted Scheduled Act	ivity (UDA)
Month	2018	2019
April	906	1,170
May	3,483	3,528
June	5,846	5,296
July	9,619	8,218
August	12,074	10,793
September	14,892	12,677
October	17,408	15,113
November	19,223	17,518
December	21,080	19,418
January	22,321	21,024
February	24,512	22,912
March	26,504	24,938
April	27,433	25,902
May	27,412	25,934
June	27,400	25,940

QUALITY

QO/LETT 1						
	Quantity	Base Number	Contract	AT	Region	England
% of FP17s for the same patient ID Re-attending within 3 months - Children	231	2,908	7.9%	9.5%	12.3%	11.8%
% of FP17s for the same patient ID Re-attending within 3 months - Adults	1,337	9,319	14.3%	12.9%	15.9%	15.7%
% of FP17s for the same patient ID Re-attending between 3 & 9 months - Children	1,607	2,908	55.3%	63.1%	60.2%	58.9%
% of FP17s for the same patient ID Re-attending between 3 & 9 months - Adults	4,747	9,319	50.9%	54.4%	53.0%	50.8%
% of FP17s for Band 1 Urgent Courses	1,310	12,315	10.6%	7.4%	9.1%	9.1%
% of FP17s Relating to Free Repair or Replacements	162	12,315	1.3%	0.9%	1.0%	0.8%
% of FP17s Relating to Continuations	54	12,315	0.4%	0.9%	1.0%	0.9%
% of Patients satisfied with the dentistry they have received	2	2	N/A	93.3%	93.2%	92.5%
% of Patients satisfied with the time they had to wait for an appointment	2	2	N/A	89.9%	88.1%	87.0%

^{*} This is based on patients treated on this contract for their most recent course of treatment.

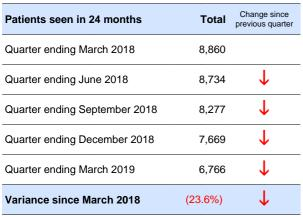


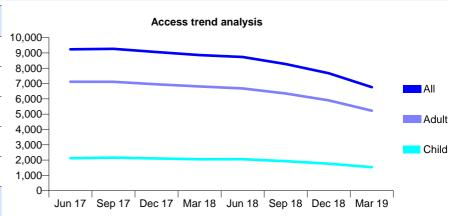
Q50 - Vital Signs At a Glance Contract Report for 101281/0147 - Year end March 2019

Name or company name	OASIS DENTAL CARE LTD
Contract type name	GDS Contract
Purpose of contract	General
Contract start date	01/04/2006
Contract end date	

18/19 Contracted general activity (UDA)	37,658
Carry forward general activity (UDA)	0
18/19 Contracted orthodontic activity (UOA)	0
Carry forward orthodontic activity (UOA)	0
Baseline contract value	£1,082,218.30

ACCESS*

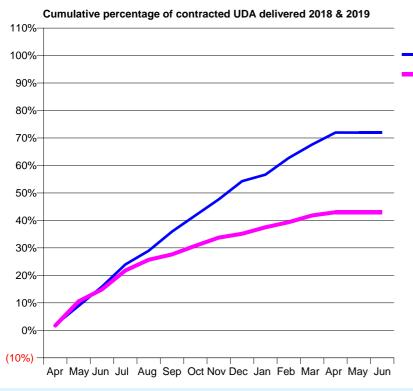




2018

2019

ACTIVITY



	Adjusted Scheduled Activ	vity (UDA)
Month	2018	2019
April	735	647
May	3,353	3,977
June	5,978	5,599
July	9,025	8,206
August	10,906	9,668
September	13,526	10,404
October	15,740	11,581
November	17,947	12,703
December	20,436	13,239
January	21,333	14,125
February	23,623	14,821
March	25,467	15,745
April	27,096	16,180
May	27,088	16,180
June	27,088	16,180

	Quantity	Base Number	Contract	AT	Region	England
% of FP17s for the same patient ID Re-attending within 3 months - Children	162	1,884	8.6%	9.5%	12.3%	11.8%
% of FP17s for the same patient ID Re-attending within 3 months - Adults	842	6,008	14.0%	12.9%	15.9%	15.7%
% of FP17s for the same patient ID Re-attending between 3 & 9 months - Children	1,212	1,884	64.3%	63.1%	60.2%	58.9%
% of FP17s for the same patient ID Re-attending between 3 & 9 months - Adults	3,823	6,008	63.6%	54.4%	53.0%	50.8%
% of FP17s for Band 1 Urgent Courses	695	7,462	9.3%	7.4%	9.1%	9.1%
% of FP17s Relating to Free Repair or Replacements	92	7,462	1.2%	0.9%	1.0%	0.8%
% of FP17s Relating to Continuations	23	7,462	0.3%	0.9%	1.0%	0.9%
% of Patients satisfied with the dentistry they have received	2	2	N/A	93.3%	93.2%	92.5%
% of Patients satisfied with the time they had to wait for an appointment	2	2	N/A	89.9%	88.1%	87.0%

^{*} This is based on patients treated on this contract for their most recent course of treatment.

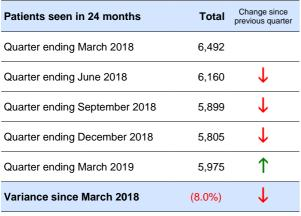


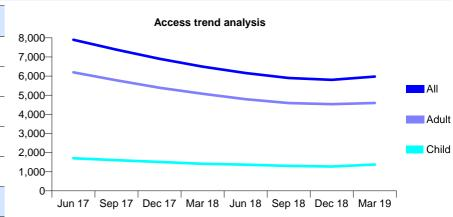
Q50 - Vital Signs At a Glance Contract Report for 101338/0049 - Year end March 2019

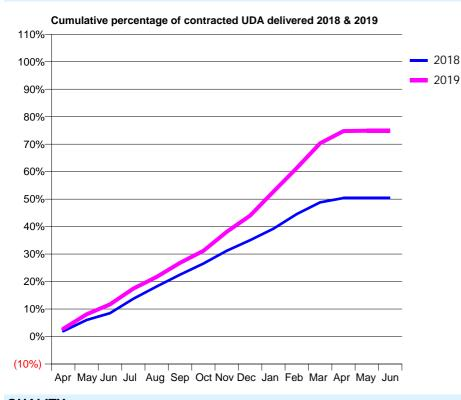
Name or company name	Skipton Acorn Business Park Dental Practic
Contract type name	GDS Contract
Purpose of contract	General
Contract start date	01/04/2007
Contract end date	

18/19 Contracted general activity (UDA)	30,272
Carry forward general activity (UDA)	0
18/19 Contracted orthodontic activity (UOA)	0
Carry forward orthodontic activity (UOA)	0
Baseline contract value	£750,358.72

ACCESS*







	Adjusted Scheduled Activ	vity (UDA)
Month	2018	2019
April	595	853
May	1,824	2,452
June	2,575	3,546
July	4,164	5,275
August	5,512	6,574
September	6,811	8,114
October	8,034	9,433
November	9,454	11,537
December	10,611	13,312
January	11,881	15,957
February	13,489	18,564
March	14,781	21,289
April	15,256	22,637
May	15,257	22,677
June	15,257	22,670

QUALITY						
	Quantity	Base Number	Contract	AT	Region	England
% of FP17s for the same patient ID Re-attending within 3 months - Children	107	2,081	5.1%	9.5%	12.3%	11.8%
% of FP17s for the same patient ID Re-attending within 3 months - Adults	879	6,812	12.9%	12.9%	15.9%	15.7%
% of FP17s for the same patient ID Re-attending between 3 & 9 months - Children	965	2,081	46.4%	63.1%	60.2%	58.9%
% of FP17s for the same patient ID Re-attending between 3 & 9 months - Adults	3,374	6,812	49.5%	54.4%	53.0%	50.8%
% of FP17s for Band 1 Urgent Courses	726	9,108	8.0%	7.4%	9.1%	9.1%
% of FP17s Relating to Free Repair or Replacements	52	9,108	0.6%	0.9%	1.0%	0.8%
% of FP17s Relating to Continuations	189	9,108	2.1%	0.9%	1.0%	0.9%
% of Patients satisfied with the dentistry they have received	8	9	N/A	93.3%	93.2%	92.5%
% of Patients satisfied with the time they had to wait for an appointment	7	9	N/A	89.9%	88.1%	87.0%

^{*} This is based on patients treated on this contract for their most recent course of treatment.

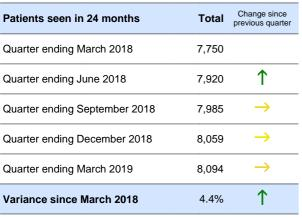


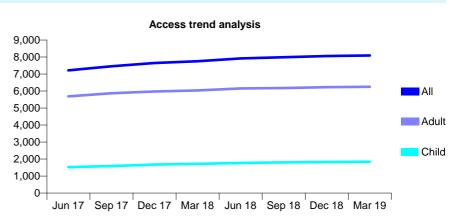
Q50 - Vital Signs At a Glance Contract Report for 101338/0124 - Year end March 2019

Name or company name	Whitecross Dental Care Limited	
Contract type name	GDS Contract	
Purpose of contract	General	
Contract start date	24/08/2010	
Contract end date		

18/19 Contracted general activity (UDA)	24,000
Carry forward general activity (UDA)	850
18/19 Contracted orthodontic activity (UOA)	0
Carry forward orthodontic activity (UOA)	0
Baseline contract value	£663,206.91

ACCESS*

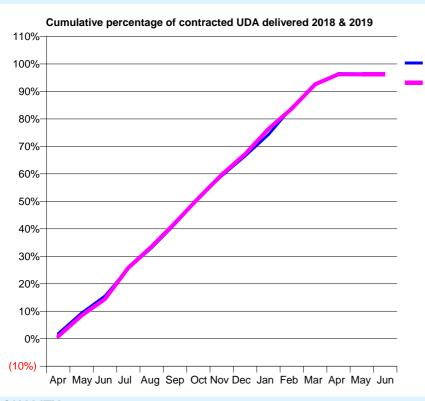




2018

2019

ACTIVITY



	Adjusted Scheduled Activ	vity (UDA)
Month	2018	2019
April	459	209
May	2,255	2,029
June	3,735	3,464
July	6,146	6,196
August	7,934	8,060
September	10,007	10,108
October	12,319	12,267
November	14,211	14,331
December	15,941	16,123
January	17,816	18,318
February	20,197	20,098
March	22,186	22,220
April	23,166	23,093
May	23,149	23,090
June	23,150	23,091

QUALITY

	Quantity	Base Number	Contract	AT	Region	England
% of FP17s for the same patient ID Re-attending within 3 months - Children	116	2,965	3.9%	9.5%	12.3%	11.8%
% of FP17s for the same patient ID Re-attending within 3 months - Adults	1,010	9,248	10.9%	12.9%	15.9%	15.7%
% of FP17s for the same patient ID Re-attending between 3 & 9 months - Children	2,064	2,965	69.6%	63.1%	60.2%	58.9%
% of FP17s for the same patient ID Re-attending between 3 & 9 months - Adults	5,281	9,248	57.1%	54.4%	53.0%	50.8%
% of FP17s for Band 1 Urgent Courses	546	12,205	4.5%	7.4%	9.1%	9.1%
% of FP17s Relating to Free Repair or Replacements	66	12,205	0.5%	0.9%	1.0%	0.8%
% of FP17s Relating to Continuations	228	12,205	1.9%	0.9%	1.0%	0.9%
% of Patients satisfied with the dentistry they have received	8	8	N/A	93.3%	93.2%	92.5%
% of Patients satisfied with the time they had to wait for an appointment	6	8	N/A	89.9%	88.1%	87.0%

^{*} This is based on patients treated on this contract for their most recent course of treatment.

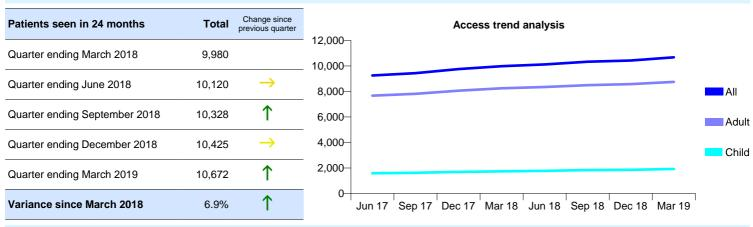


Q50 - Vital Signs At a Glance Contract Report for 101338/0135 - Year end March 2019

Name or company name	Whitecross Dental Care Limited
Contract type name	GDS Contract
Purpose of contract	General
Contract start date	01/02/2012
Contract end date	

18/19 Contracted general activity (UDA)	33,200
Carry forward general activity (UDA)	0
18/19 Contracted orthodontic activity (UOA)	0
Carry forward orthodontic activity (UOA)	0
Baseline contract value	£895,083.72

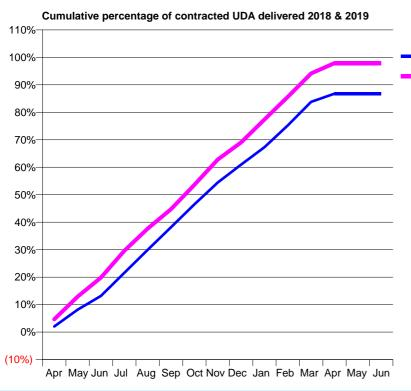
ACCESS*



2018

2019

ACTIVITY



Adjusted Scheduled Act	tivity (UDA)
2018	2019
683	1,554
2,714	4,291
4,379	6,586
7,156	9,831
9,946	12,508
12,665	14,860
15,431	17,791
18,078	20,847
20,237	22,914
22,334	25,679
24,976	28,431
27,822	31,253
28,805	32,499
28,806	32,498
28,803	32,495
	2018 683 2,714 4,379 7,156 9,946 12,665 15,431 18,078 20,237 22,334 24,976 27,822 28,805 28,806

QO/LETT 1						
	Quantity	Base Number	Contract	AT	Region	England
% of FP17s for the same patient ID Re-attending within 3 months - Children		3,135	4.2%	9.5%	12.3%	11.8%
% of FP17s for the same patient ID Re-attending within 3 months - Adults	1,157	13,307	8.7%	12.9%	15.9%	15.7%
% of FP17s for the same patient ID Re-attending between 3 & 9 months - Children	2,092	3,135	66.7%	63.1%	60.2%	58.9%
% of FP17s for the same patient ID Re-attending between 3 & 9 months - Adults	7,972	13,307	59.9%	54.4%	53.0%	50.8%
% of FP17s for Band 1 Urgent Courses	280	16,505	1.7%	7.4%	9.1%	9.1%
% of FP17s Relating to Free Repair or Replacements	138	16,505	0.8%	0.9%	1.0%	0.8%
% of FP17s Relating to Continuations	398	16,505	2.4%	0.9%	1.0%	0.9%
% of Patients satisfied with the dentistry they have received	13	14	92.9%	93.3%	93.2%	92.5%
% of Patients satisfied with the time they had to wait for an appointment	14	14	100.0%	89.9%	88.1%	87.0%

^{*} This is based on patients treated on this contract for their most recent course of treatment.

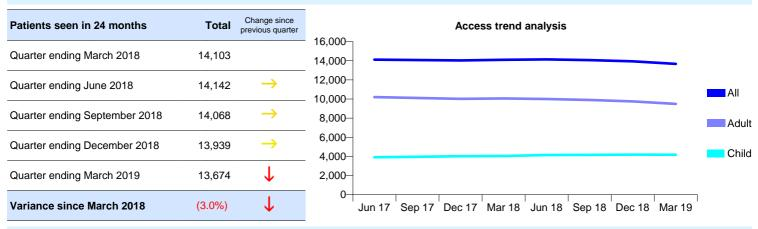


Q50 - Vital Signs At a Glance Contract Report for 101338/0136 - Year end March 2019

Name or company name	Whitecross Dental Care Limited	
Contract type name	GDS Contract	
Purpose of contract	General	
Contract start date	01/06/2012	
Contract end date		

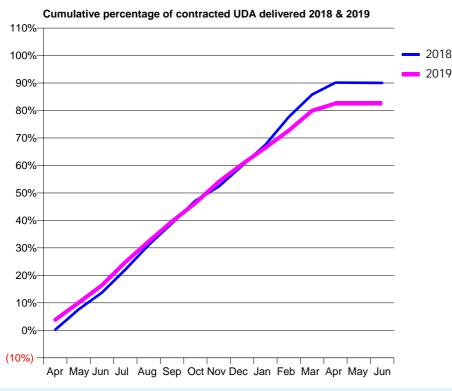
18/19 Contracted general activity (UDA)	34,166
Carry forward general activity (UDA)	0
18/19 Contracted orthodontic activity (UOA)	0
Carry forward orthodontic activity (UOA)	0
Baseline contract value	£958,953.29

ACCESS*



2019

ACTIVITY



Adjusted Scheduled Activ	vity (UDA)
2018	2019
83	1,304
2,610	3,433
4,692	5,611
7,546	8,467
10,609	11,055
13,317	13,534
16,116	15,822
17,868	18,465
20,462	20,650
23,066	22,714
26,524	24,854
29,323	27,308
30,795	28,208
30,777	28,207
30,761	28,207
	2018 83 2,610 4,692 7,546 10,609 13,317 16,116 17,868 20,462 23,066 26,524 29,323 30,795 30,777

	Quantity	Base Number	Contract	AT	Region	England
% of FP17s for the same patient ID Re-attending within 3 months - Children	268	5,327	5.0%	9.5%	12.3%	11.8%
% of FP17s for the same patient ID Re-attending within 3 months - Adults	1,024	10,538	9.7%	12.9%	15.9%	15.7%
% of FP17s for the same patient ID Re-attending between 3 & 9 months - Children	3,083	5,327	57.9%	63.1%	60.2%	58.9%
% of FP17s for the same patient ID Re-attending between 3 & 9 months - Adults	5,139	10,538	48.8%	54.4%	53.0%	50.8%
% of FP17s for Band 1 Urgent Courses	1,339	15,684	8.5%	7.4%	9.1%	9.1%
% of FP17s Relating to Free Repair or Replacements	102	15,684	0.7%	0.9%	1.0%	0.8%
% of FP17s Relating to Continuations	130	15,684	0.8%	0.9%	1.0%	0.9%
% of Patients satisfied with the dentistry they have received	2	2	N/A	93.3%	93.2%	92.5%
% of Patients satisfied with the time they had to wait for an appointment	2	2	N/A	89.9%	88.1%	87.0%

^{*} This is based on patients treated on this contract for their most recent course of treatment.



Adult

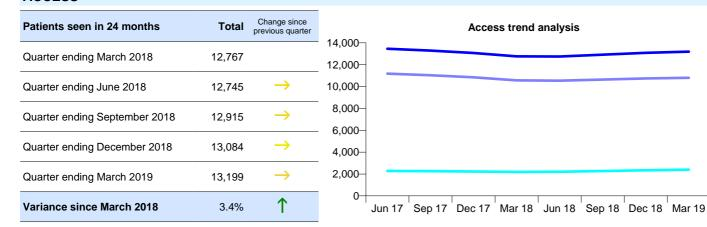
Child

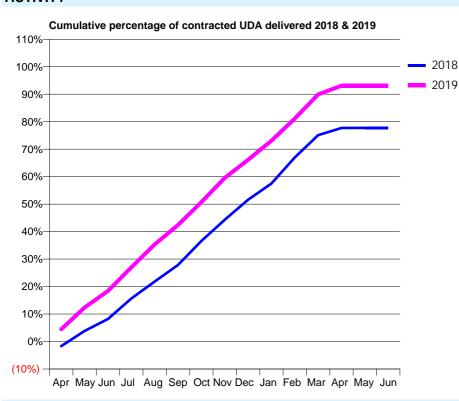
Q50 - Vital Signs At a Glance Contract Report for 101370/0090 - Year end March 2019

Name or company name	Petrie Tucker & Partners Ltd
Contract type name	GDS Contract
Purpose of contract	General
Contract start date	01/04/2007
Contract and date	

18/19 Contracted general activity (UDA)	41,727
Carry forward general activity (UDA)	0
18/19 Contracted orthodontic activity (UOA)	0
Carry forward orthodontic activity (UOA)	0
Baseline contract value	£1,226,791.74

ACCESS*





	Adjusted Scheduled Acti	ivity (UDA)
Month	2018	2019
April	-704	1,869
May	1,615	5,166
June	3,430	7,677
July	6,533	11,262
August	9,109	14,747
September	11,619	17,703
October	15,272	21,171
November	18,482	24,848
December	21,525	27,585
January	23,997	30,490
February	27,952	33,862
March	31,333	37,517
April	32,433	38,847
May	32,437	38,848
June	32,437	38,849

QUALITY						
	Quantity	Base Number	Contract	AT	Region	England
% of FP17s for the same patient ID Re-attending within 3 months - Children	128	3,792	3.4%	9.5%	12.3%	11.8%
% of FP17s for the same patient ID Re-attending within 3 months - Adults	1,353	16,190	8.4%	12.9%	15.9%	15.7%
% of FP17s for the same patient ID Re-attending between 3 & 9 months - Children		3,792	62.7%	63.1%	60.2%	58.9%
% of FP17s for the same patient ID Re-attending between 3 & 9 months - Adults		16,190	57.4%	54.4%	53.0%	50.8%
% of FP17s for Band 1 Urgent Courses		20,165	4.3%	7.4%	9.1%	9.1%
% of FP17s Relating to Free Repair or Replacements		20,165	0.6%	0.9%	1.0%	0.8%
% of FP17s Relating to Continuations		20,165	1.0%	0.9%	1.0%	0.9%
% of Patients satisfied with the dentistry they have received	11	11	100.0%	93.3%	93.2%	92.5%
% of Patients satisfied with the time they had to wait for an appointment	10	11	90.9%	89.9%	88.1%	87.0%

^{*} This is based on patients treated on this contract for their most recent course of treatment.

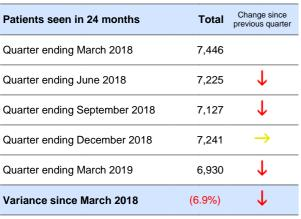


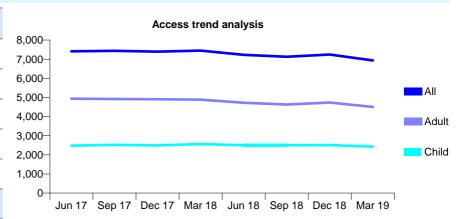
Q50 - Vital Signs At a Glance Contract Report for 101435/0063 - Year end March 2019

Name or company name	IDH Limited
Contract type name	GDS Contract
Purpose of contract	General
Contract start date	01/06/2007
Contract end date	

18/19 Contracted general activity (UDA)	23,500
Carry forward general activity (UDA)	0
18/19 Contracted orthodontic activity (UOA)	0
Carry forward orthodontic activity (UOA)	0
Baseline contract value	£618,146.29

ACCESS*

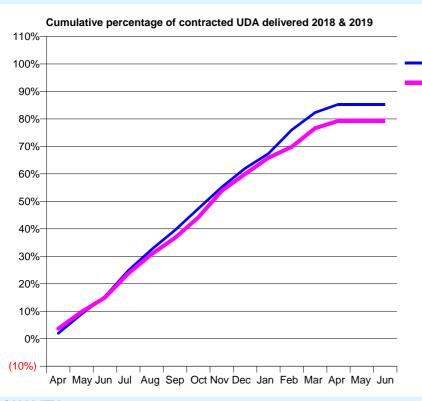




2018

2019

ACTIVITY



	Adjusted Scheduled Activ	vity (UDA)
Month	2018	2019
April	468	861
May	2,117	2,308
June	3,614	3,523
July	5,833	5,583
August	7,639	7,240
September	9,287	8,624
October	11,128	10,381
November	12,965	12,651
December	14,567	14,089
January	15,831	15,475
February	17,864	16,415
March	19,344	18,000
April	20,050	18,635
May	20,048	18,635
June	20,048	18,635

QUALITY

	Quantity	Base Number	Contract	AT	Region	England
% of FP17s for the same patient ID Re-attending within 3 months - Children		3,044	5.3%	9.5%	12.3%	11.8%
% of FP17s for the same patient ID Re-attending within 3 months - Adults	461	4,820	9.6%	12.9%	15.9%	15.7%
% of FP17s for the same patient ID Re-attending between 3 & 9 months - Children	1,728	3,044	56.8%	63.1%	60.2%	58.9%
% of FP17s for the same patient ID Re-attending between 3 & 9 months - Adults	2,206	4,820	45.8%	54.4%	53.0%	50.8%
% of FP17s for Band 1 Urgent Courses	613	7,910	7.7%	7.4%	9.1%	9.1%
% of FP17s Relating to Free Repair or Replacements	1	7,910	0.0%	0.9%	1.0%	0.8%
% of FP17s Relating to Continuations	86	7,910	1.1%	0.9%	1.0%	0.9%
% of Patients satisfied with the dentistry they have received	0	1	N/A	93.3%	93.2%	92.5%
% of Patients satisfied with the time they had to wait for an appointment	1	1	N/A	89.9%	88.1%	87.0%

^{*} This is based on patients treated on this contract for their most recent course of treatment.



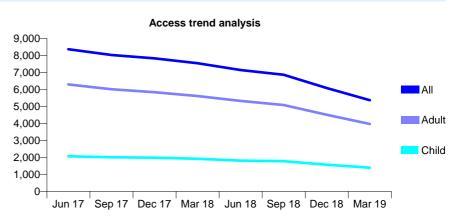
Q50 - Vital Signs At a Glance Contract Report for 101435/0072 - Year end March 2019

Name or company name	IDH Limited
Contract type name	GDS Contract
Purpose of contract	General
Contract start date	01/12/2007
Contract end date	

18/19 Contracted general activity (UDA)	30,373
Carry forward general activity (UDA)	0
18/19 Contracted orthodontic activity (UOA)	0
Carry forward orthodontic activity (UOA)	0
Baseline contract value	£823,069.40

ACCESS*

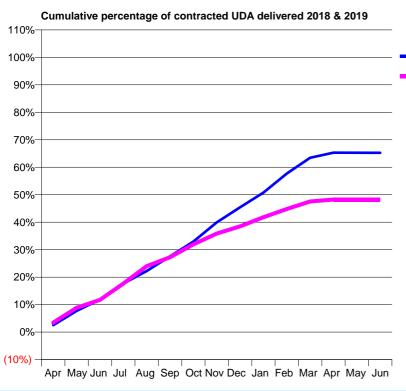




2018

2019

ACTIVITY



	Adjusted Scheduled Act	ivity (UDA)
Month	2018	2019
April	768	1,049
May	2,350	2,695
June	3,600	3,565
July	5,369	5,369
August	6,754	7,294
September	8,379	8,273
October	10,005	9,697
November	12,129	10,887
December	13,797	11,685
January	15,425	12,695
February	17,521	13,606
March	19,272	14,446
April	19,836	14,658
May	19,827	14,658
June	19,814	14,659

QUALITY

QO/LLITT						
	Quantity	Base Number	Contract	AT	Region	England
% of FP17s for the same patient ID Re-attending within 3 months - Children		1,656	6.1%	9.5%	12.3%	11.8%
% of FP17s for the same patient ID Re-attending within 3 months - Adults	483	4,854	10.0%	12.9%	15.9%	15.7%
% of FP17s for the same patient ID Re-attending between 3 & 9 months - Children	916	1,656	55.3%	63.1%	60.2%	58.9%
% of FP17s for the same patient ID Re-attending between 3 & 9 months - Adults	2,958	4,854	60.9%	54.4%	53.0%	50.8%
% of FP17s for Band 1 Urgent Courses	342	6,433	5.3%	7.4%	9.1%	9.1%
% of FP17s Relating to Free Repair or Replacements	73	6,433	1.1%	0.9%	1.0%	0.8%
% of FP17s Relating to Continuations	68	6,433	1.1%	0.9%	1.0%	0.9%
% of Patients satisfied with the dentistry they have received	2	2	N/A	93.3%	93.2%	92.5%
% of Patients satisfied with the time they had to wait for an appointment	1	2	N/A	89.9%	88.1%	87.0%

^{*} This is based on patients treated on this contract for their most recent course of treatment.

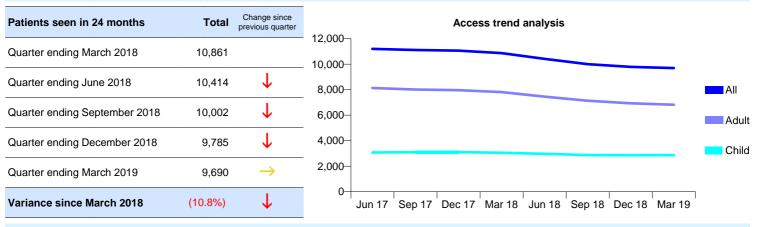


Q50 - Vital Signs At a Glance Contract Report for 101435/0073 - Year end March 2019

Name or company name	York Pioneer Business Park Partnership
Contract type name	GDS Contract
Purpose of contract	General
Contract start date	01/12/2007
Contract end date	

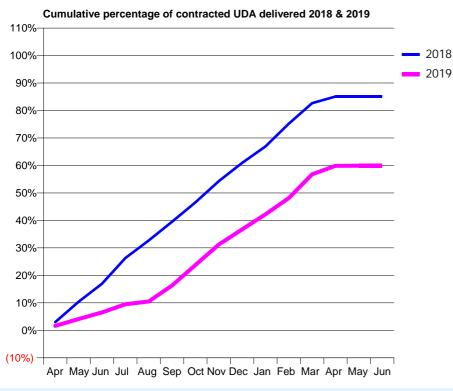
18/19 Contracted general activity (UDA)	36,000
Carry forward general activity (UDA)	0
18/19 Contracted orthodontic activity (UOA)	0
Carry forward orthodontic activity (UOA)	0
Baseline contract value	£704,128.10

ACCESS*



2019

ACTIVITY



Adjusted Scheduled Activity (UDA)						
2018	2019					
1,083	580					
3,755	1,491					
6,102	2,347					
9,464	3,412					
11,772	3,779					
14,224	5,870					
16,759	8,549					
19,534	11,235					
21,935	13,210					
24,087	15,192					
27,079	17,325					
29,756	20,437					
30,623	21,544					
30,623	21,561					
30,623	21,561					
	2018 1,083 3,755 6,102 9,464 11,772 14,224 16,759 19,534 21,935 24,087 27,079 29,756 30,623 30,623					

	Quantity	Base Number	Contract	AT	Region	England
% of FP17s for the same patient ID Re-attending within 3 months - Children		3,983	4.6%	9.5%	12.3%	11.8%
% of FP17s for the same patient ID Re-attending within 3 months - Adults	711	7,741	9.2%	12.9%	15.9%	15.7%
% of FP17s for the same patient ID Re-attending between 3 & 9 months - Children	2,147	3,983	53.9%	63.1%	60.2%	58.9%
% of FP17s for the same patient ID Re-attending between 3 & 9 months - Adults	2,885	7,741	37.3%	54.4%	53.0%	50.8%
% of FP17s for Band 1 Urgent Courses	683	11,882	5.7%	7.4%	9.1%	9.1%
% of FP17s Relating to Free Repair or Replacements	44	11,882	0.4%	0.9%	1.0%	0.8%
% of FP17s Relating to Continuations	69	11,882	0.6%	0.9%	1.0%	0.9%
% of Patients satisfied with the dentistry they have received	5	5	N/A	93.3%	93.2%	92.5%
% of Patients satisfied with the time they had to wait for an appointment	5	5	N/A	89.9%	88.1%	87.0%

^{*} This is based on patients treated on this contract for their most recent course of treatment.

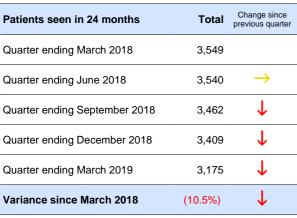


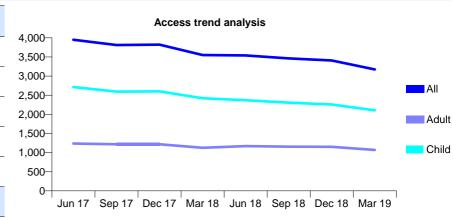
Q50 - Vital Signs At a Glance Contract Report for 102490/0003 - Year end March 2019

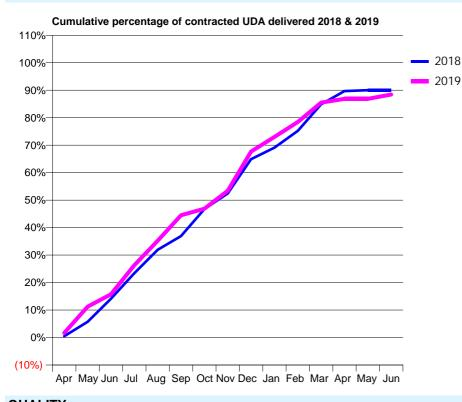
Name or company name	Ashby Dental Clinic (CDS Unit)
Contract type name	PDS Contract
Purpose of contract	General
Contract start date	26/09/2011
Contract end date	30/09/2023

18/19 Contracted general activity (UDA)	6,924
Carry forward general activity (UDA)	0
18/19 Contracted orthodontic activity (UOA)	0
Carry forward orthodontic activity (UOA)	0
Baseline contract value	£566,324.97

ACCESS*







	Adjusted Scheduled Activ	ity (UDA)
Month	2018	2019
April	33	116
May	389	777
June	958	1,090
July	1,588	1,823
August	2,167	2,439
September	2,505	3,080
October	3,171	3,246
November	3,557	3,699
December	4,405	4,685
January	4,690	5,054
February	5,105	5,431
March	5,760	5,918
April	6,085	6,015
May	6,107	6,015
June	6,107	6,121

QUALITY						
	Quantity	Base Number	Contract	AT	Region	England
% of FP17s for the same patient ID Re-attending within 3 months - Children		2,544	6.7%	9.5%	12.3%	11.8%
% of FP17s for the same patient ID Re-attending within 3 months - Adults	56	928	6.0%	12.9%	15.9%	15.7%
% of FP17s for the same patient ID Re-attending between 3 & 9 months - Children	712	2,544	28.0%	63.1%	60.2%	58.9%
% of FP17s for the same patient ID Re-attending between 3 & 9 months - Adults		928	29.8%	54.4%	53.0%	50.8%
% of FP17s for Band 1 Urgent Courses	90	3,354	2.7%	7.4%	9.1%	9.1%
% of FP17s Relating to Free Repair or Replacements	1	3,354	0.0%	0.9%	1.0%	0.8%
% of FP17s Relating to Continuations	0	3,354	0.0%	0.9%	1.0%	0.9%
% of Patients satisfied with the dentistry they have received	0	0	N/A	93.3%	93.2%	92.5%
% of Patients satisfied with the time they had to wait for an appointment	0	0	N/A	89.9%	88.1%	87.0%

^{*} This is based on patients treated on this contract for their most recent course of treatment.

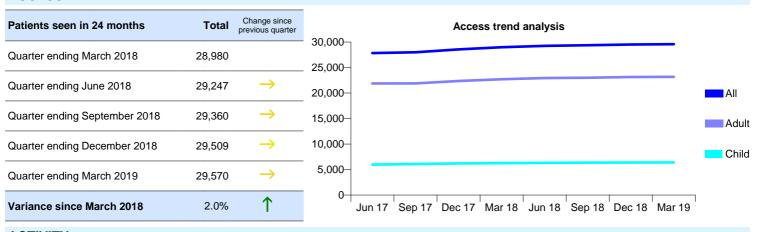


Q50 - Vital Signs At a Glance Contract Report for 104094/0001 - Year end March 2019

Name or company name	543 Dental Centre Limited	
Contract type name	GDS Contract	
Purpose of contract	General	
Contract start date	08/09/2008	
Contract end date		

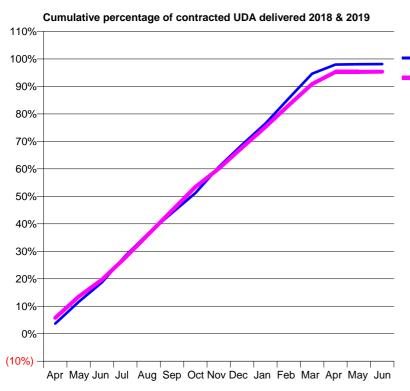
18/19 Contracted general activity (UDA)	79,925
Carry forward general activity (UDA)	-1,579
18/19 Contracted orthodontic activity (UOA)	0
Carry forward orthodontic activity (UOA)	0
Baseline contract value	£2,498,656.29

ACCESS*



2018

ACTIVITY



2.949	2019
2.949	
=,0.0	4,624
9,254	10,801
14,924	15,714
22,652	22,149
29,291	29,007
35,136	35,834
40,912	42,706
48,498	48,006
54,948	54,128
61,123	60,139
68,448	66,477
75,624	72,619
78,283	76,134
78,389	76,164
78,422	76,215
	14,924 22,652 29,291 35,136 40,912 48,498 54,948 61,123 68,448 75,624 78,283 78,389

QUALITY

	Quantity	Base Number	Contract	AT	Region	England
% of FP17s for the same patient ID Re-attending within 3 months - Children	503	8,811	5.7%	9.5%	12.3%	11.8%
% of FP17s for the same patient ID Re-attending within 3 months - Adults	3,073	29,941	10.3%	12.9%	15.9%	15.7%
% of FP17s for the same patient ID Re-attending between 3 & 9 months - Children	5,531	8,811	62.8%	63.1%	60.2%	58.9%
% of FP17s for the same patient ID Re-attending between 3 & 9 months - Adults	17,926	29,941	59.9%	54.4%	53.0%	50.8%
% of FP17s for Band 1 Urgent Courses	2,801	37,994	7.4%	7.4%	9.1%	9.1%
% of FP17s Relating to Free Repair or Replacements	285	37,994	0.8%	0.9%	1.0%	0.8%
% of FP17s Relating to Continuations	7	37,994	0.0%	0.9%	1.0%	0.9%
% of Patients satisfied with the dentistry they have received	11	11	100.0%	93.3%	93.2%	92.5%
% of Patients satisfied with the time they had to wait for an appointment	10	11	90.9%	89.9%	88.1%	87.0%

^{*} This is based on patients treated on this contract for their most recent course of treatment.

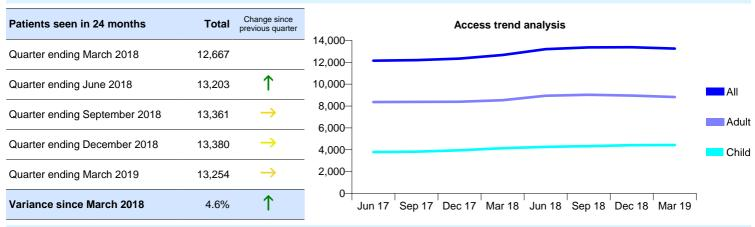


Q50 - Vital Signs At a Glance Contract Report for 104663/0001 - Year end March 2019

Name or company name	Osborne Street Surgery Limited
Contract type name	GDS Contract
Purpose of contract	General
Contract start date	01/07/2007
Contract end date	

18/19 Contracted general activity (UDA)	32,000
Carry forward general activity (UDA)	-640
18/19 Contracted orthodontic activity (UOA)	0
Carry forward orthodontic activity (UOA)	0
Baseline contract value	£966.110.32

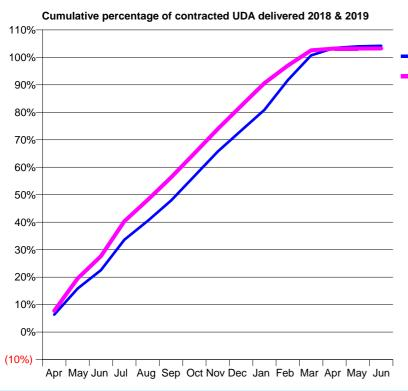
ACCESS*



2018

2019

ACTIVITY



Adjusted Scheduled Act	ivity (UDA)
2018	2019
2,035	2,487
5,072	6,249
7,221	8,848
10,753	12,903
12,947	15,401
15,321	18,015
18,169	20,813
21,030	23,654
23,465	26,332
25,883	28,993
29,338	31,034
32,231	32,818
33,096	33,022
33,272	33,023
33,343	33,027
	2018 2,035 5,072 7,221 10,753 12,947 15,321 18,169 21,030 23,465 25,883 29,338 32,231 33,096 33,272

	Quantity	Base Number	Contract	AT	Region	England
% of FP17s for the same patient ID Re-attending within 3 months - Children		5,711	7.0%	9.5%	12.3%	11.8%
% of FP17s for the same patient ID Re-attending within 3 months - Adults	1,715	12,322	13.9%	12.9%	15.9%	15.7%
% of FP17s for the same patient ID Re-attending between 3 & 9 months - Children	3,223	5,711	56.4%	63.1%	60.2%	58.9%
% of FP17s for the same patient ID Re-attending between 3 & 9 months - Adults	7,248	12,322	58.8%	54.4%	53.0%	50.8%
% of FP17s for Band 1 Urgent Courses	1,663	17,609	9.4%	7.4%	9.1%	9.1%
% of FP17s Relating to Free Repair or Replacements	87	17,609	0.5%	0.9%	1.0%	0.8%
% of FP17s Relating to Continuations	11	17,609	0.1%	0.9%	1.0%	0.9%
% of Patients satisfied with the dentistry they have received	1	1	N/A	93.3%	93.2%	92.5%
% of Patients satisfied with the time they had to wait for an appointment	1	1	N/A	89.9%	88.1%	87.0%

^{*} This is based on patients treated on this contract for their most recent course of treatment.



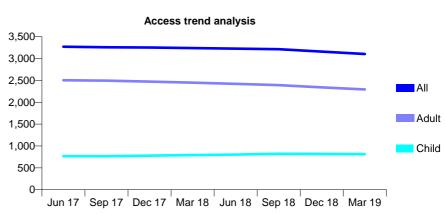
Q50 - Vital Signs At a Glance Contract Report for 108731/0001 - Year end March 2019

Name or company name	Elmet Dental Care
Contract type name	GDS Contract
Purpose of contract	General
Contract start date	01/04/2006
Contract end date	

18/19 Contracted general activity (UDA)	7,506
Carry forward general activity (UDA)	-26
18/19 Contracted orthodontic activity (UOA)	0
Carry forward orthodontic activity (UOA)	0
Baseline contract value	£233,014.40

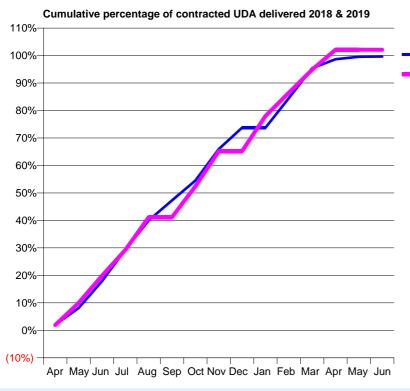
ACCESS*





2019

ACTIVITY



Adjusted Scheduled Activity (UDA			
Month	2018	2019	
April	151	145	
May	610	752	
June	1,342	1,491	
July	2,204	2,195	
August	3,003	3,090	
September	3,550	3,090	
October	4,091	3,934	
November	4,949	4,894	
December	5,535	4,894	
January	5,535	5,854	
February	6,344	6,491	
March	7,160	7,122	
April	7,405	7,664	
May	7,472	7,666	
June	7,480	7,662	

	Quantity	Base Number	Contract	AT	Region	England
% of FP17s for the same patient ID Re-attending within 3 months - Children	69	1,292	5.3%	9.5%	12.3%	11.8%
% of FP17s for the same patient ID Re-attending within 3 months - Adults	279	3,278	8.5%	12.9%	15.9%	15.7%
% of FP17s for the same patient ID Re-attending between 3 & 9 months - Children	891	1,292	69.0%	63.1%	60.2%	58.9%
% of FP17s for the same patient ID Re-attending between 3 & 9 months - Adults	2,143	3,278	65.4%	54.4%	53.0%	50.8%
% of FP17s for Band 1 Urgent Courses	150	4,652	3.2%	7.4%	9.1%	9.1%
% of FP17s Relating to Free Repair or Replacements	32	4,652	0.7%	0.9%	1.0%	0.8%
% of FP17s Relating to Continuations	17	4,652	0.4%	0.9%	1.0%	0.9%
% of Patients satisfied with the dentistry they have received	2	2	N/A	93.3%	93.2%	92.5%
% of Patients satisfied with the time they had to wait for an appointment	2	2	N/A	89.9%	88.1%	87.0%

^{*} This is based on patients treated on this contract for their most recent course of treatment.



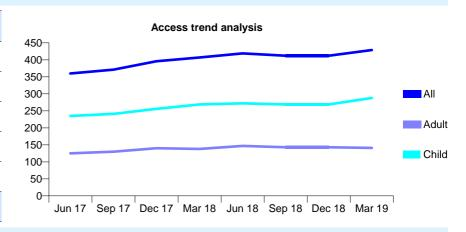
Q50 - Vital Signs At a Glance Contract Report for 110310/0001 - Year end March 2019

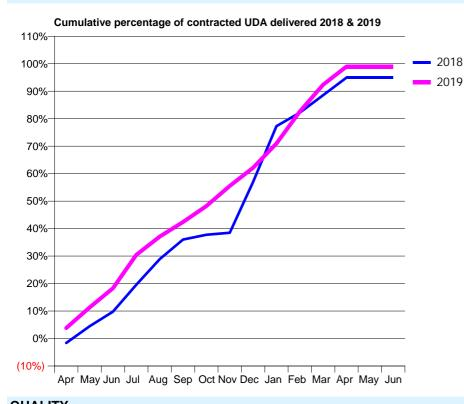
Name or company name	Brown-Craven Limited
Contract type name	GDS Contract
Purpose of contract	General
Contract start date	01/01/2013
Contract and date	

18/19 Contracted general activity (UDA)	861
Carry forward general activity (UDA)	0
18/19 Contracted orthodontic activity (UOA)	0
Carry forward orthodontic activity (UOA)	0
Baseline contract value	£23,118.00

ACCESS*

Patients seen in 24 months	Total	Change since previous quarter
Quarter ending March 2018	407	
Quarter ending June 2018	419	1
Quarter ending September 2018	412	1
Quarter ending December 2018	412	\rightarrow
Quarter ending March 2019	429	1
Variance since March 2018	5.4%	1





Adjusted Scheduled Activity (UDA			
Month	2018	2019	
April	-14	33	
May	39	97	
June	84	158	
July	169	262	
August	249	319	
September	310	365	
October	325	415	
November	331	478	
December	490	535	
January	665	611	
February	708	711	
March	762	795	
April	817	852	
May	817	852	
June	817	852	

QUALITY						
	Quantity	Base Number	Contract	AT	Region	England
% of FP17s for the same patient ID Re-attending within 3 months - Children	22	503	4.4%	9.5%	12.3%	11.8%
% of FP17s for the same patient ID Re-attending within 3 months - Adults	14	150	9.3%	12.9%	15.9%	15.7%
% of FP17s for the same patient ID Re-attending between 3 & 9 months - Children	376	503	74.8%	63.1%	60.2%	58.9%
% of FP17s for the same patient ID Re-attending between 3 & 9 months - Adults	92	150	61.3%	54.4%	53.0%	50.8%
% of FP17s for Band 1 Urgent Courses	22	650	3.4%	7.4%	9.1%	9.1%
% of FP17s Relating to Free Repair or Replacements	1	650	0.2%	0.9%	1.0%	0.8%
% of FP17s Relating to Continuations	0	650	0.0%	0.9%	1.0%	0.9%
% of Patients satisfied with the dentistry they have received	0	0	N/A	93.3%	93.2%	92.5%
% of Patients satisfied with the time they had to wait for an appointment	0	0	N/A	89.9%	88.1%	87.0%

^{*} This is based on patients treated on this contract for their most recent course of treatment.

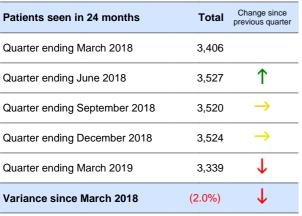


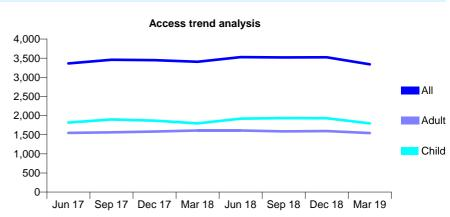
Q50 - Vital Signs At a Glance Contract Report for 114650/0002 - Year end March 2019

Name or company name	Community Dental Clinic
Contract type name	PDS Contract
Purpose of contract	General and Orthodontic
Contract start date	01/05/2007
Contract end date	30/09/2023

18/19 Contracted general activity (UDA)	9,000
Carry forward general activity (UDA)	0
18/19 Contracted orthodontic activity (UOA)	158
Carry forward orthodontic activity (UOA)	0
Baseline contract value	£896,746.70

ACCESS*

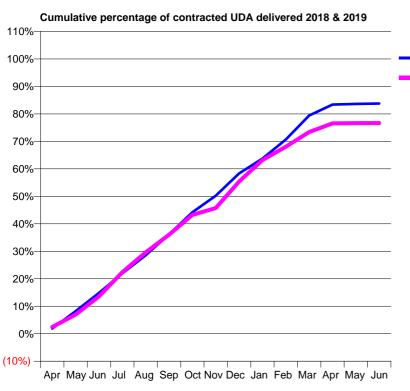




2018

2019

ACTIVITY



	Adjusted Scheduled Activity (UDA)			
Month	2018	2019		
April	169	221		
May	737	626		
June	1,336	1,220		
July	1,975	2,016		
August	2,570	2,665		
September	3,251	3,241		
October	3,979	3,890		
November	4,519	4,116		
December	5,249	4,980		
January	5,736	5,685		
February	6,361	6,123		
March	7,147	6,604		
April	7,506	6,890		
May	7,527	6,898		
June	7,537	6,900		

QUALITY

	Quantity	Base Number	Contract	AT	Region	England
% of FP17s for the same patient ID Re-attending within 3 months - Children	104	2,065	5.0%	9.5%	12.3%	11.8%
% of FP17s for the same patient ID Re-attending within 3 months - Adults	201	1,458	13.8%	12.9%	15.9%	15.7%
% of FP17s for the same patient ID Re-attending between 3 & 9 months - Children	589	2,065	28.5%	63.1%	60.2%	58.9%
% of FP17s for the same patient ID Re-attending between 3 & 9 months - Adults	459	1,458	31.5%	54.4%	53.0%	50.8%
% of FP17s for Band 1 Urgent Courses	99	3,350	3.0%	7.4%	9.1%	9.1%
% of FP17s Relating to Free Repair or Replacements	10	3,350	0.3%	0.9%	1.0%	0.8%
% of FP17s Relating to Continuations	13	3,350	0.4%	0.9%	1.0%	0.9%
% of Patients satisfied with the dentistry they have received	0	0	N/A	93.3%	93.2%	92.5%
% of Patients satisfied with the time they had to wait for an appointment	0	0	N/A	89.9%	88.1%	87.0%

^{*} This is based on patients treated on this contract for their most recent course of treatment.



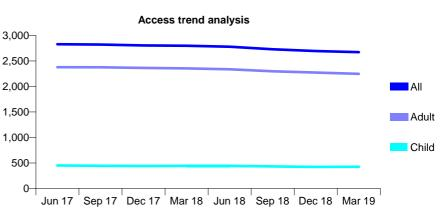
Q50 - Vital Signs At a Glance Contract Report for 115339/0001 - Year end March 2019

Name or company name	Bondgate Dental Practice
Contract type name	GDS Contract
Purpose of contract	General and Orthodontic
Contract start date	01/03/2015
Contract end date	

18/19 Contracted general activity (UDA)	9,998
Carry forward general activity (UDA)	0
18/19 Contracted orthodontic activity (UOA)	228
Carry forward orthodontic activity (UOA)	0
Baseline contract value	£267,346.19

ACCESS*

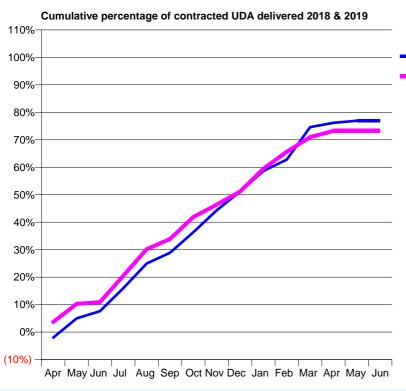




2018

2019

ACTIVITY



Adjusted Scheduled Activ	ity (UDA)
2018	2019
-201	371
502	1,029
760	1,090
1,600	2,052
2,499	3,019
2,888	3,389
3,635	4,190
4,434	4,639
5,113	5,113
5,863	5,948
6,278	6,565
7,460	7,093
7,616	7,322
7,690	7,322
7,690	7,322
	-201 502 760 1,600 2,499 2,888 3,635 4,434 5,113 5,863 6,278 7,460 7,616 7,690

	Quantity	Base Number	Contract	AT	Region	England
% of FP17s for the same patient ID Re-attending within 3 months - Children	50	701	7.1%	9.5%	12.3%	11.8%
% of FP17s for the same patient ID Re-attending within 3 months - Adults	591	3,486	17.0%	12.9%	15.9%	15.7%
% of FP17s for the same patient ID Re-attending between 3 & 9 months - Children	451	701	64.3%	63.1%	60.2%	58.9%
% of FP17s for the same patient ID Re-attending between 3 & 9 months - Adults	1,766	3,486	50.7%	54.4%	53.0%	50.8%
% of FP17s for Band 1 Urgent Courses	319	4,168	7.7%	7.4%	9.1%	9.1%
% of FP17s Relating to Free Repair or Replacements	40	4,168	1.0%	0.9%	1.0%	0.8%
% of FP17s Relating to Continuations	135	4,168	3.2%	0.9%	1.0%	0.9%
% of Patients satisfied with the dentistry they have received	0	0	N/A	93.3%	93.2%	92.5%
% of Patients satisfied with the time they had to wait for an appointment	0	0	N/A	89.9%	88.1%	87.0%

^{*} This is based on patients treated on this contract for their most recent course of treatment.

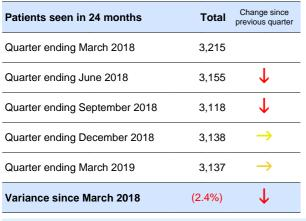


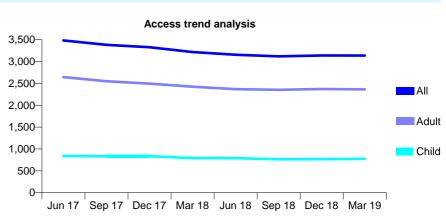
Q50 - Vital Signs At a Glance Contract Report for 118060/0010 - Year end March 2019

Name or company name	Genix Healthcare Ltd
Contract type name	GDS Contract
Purpose of contract	General
Contract start date	01/01/2007
Contract end date	

18/19 Contracted general activity (UDA)	13,715
Carry forward general activity (UDA)	0
18/19 Contracted orthodontic activity (UOA)	0
Carry forward orthodontic activity (UOA)	0
Baseline contract value	£387,463.22

ACCESS*

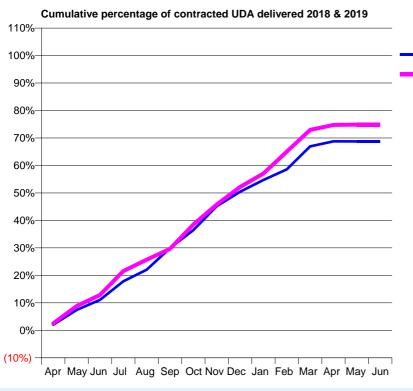




2018

2019

ACTIVITY



	Adjusted Scheduled Acti	vity (UDA)
Month	2018	2019
April	282	348
May	1,016	1,214
June	1,519	1,766
July	2,449	2,958
August	3,027	3,525
September	4,106	4,069
October	5,004	5,283
November	6,197	6,282
December	6,919	7,154
January	7,505	7,826
February	8,037	8,923
March	9,179	10,002
April	9,434	10,252
May	9,426	10,267
June	9,426	10,267

	Quantity	Base Number	Contract	AT	Region	England
% of FP17s for the same patient ID Re-attending within 3 months - Children	127	1,143	11.1%	9.5%	12.3%	11.8%
% of FP17s for the same patient ID Re-attending within 3 months - Adults	491	3,313	14.8%	12.9%	15.9%	15.7%
% of FP17s for the same patient ID Re-attending between 3 & 9 months - Children	637	1,143	55.7%	63.1%	60.2%	58.9%
% of FP17s for the same patient ID Re-attending between 3 & 9 months - Adults	1,838	3,313	55.5%	54.4%	53.0%	50.8%
% of FP17s for Band 1 Urgent Courses	421	4,427	9.5%	7.4%	9.1%	9.1%
% of FP17s Relating to Free Repair or Replacements	37	4,427	0.8%	0.9%	1.0%	0.8%
% of FP17s Relating to Continuations	20	4,427	0.5%	0.9%	1.0%	0.9%
% of Patients satisfied with the dentistry they have received	0	0	N/A	93.3%	93.2%	92.5%
% of Patients satisfied with the time they had to wait for an appointment	0	0	N/A	89.9%	88.1%	87.0%

^{*} This is based on patients treated on this contract for their most recent course of treatment.



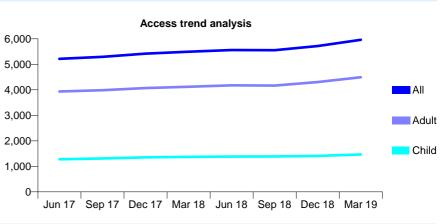
Q50 - Vital Signs At a Glance Contract Report for 118060/0017 - Year end March 2019

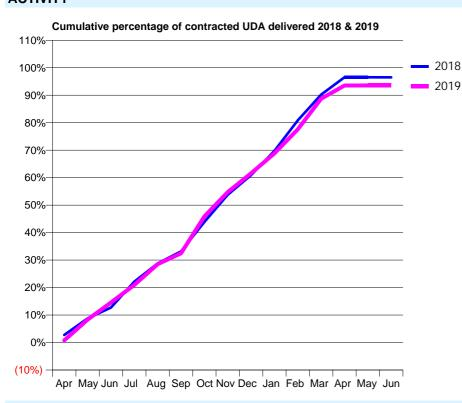
Name or company name	Genix Healthcare Ltd
Contract type name	GDS Contract
Purpose of contract	General
Contract start date	01/10/2009
Contract and date	

18/19 Contracted general activity (UDA)	15,000
Carry forward general activity (UDA)	524
18/19 Contracted orthodontic activity (UOA)	0
Carry forward orthodontic activity (UOA)	0
Baseline contract value	£397,516.70

ACCESS*







Adjusted Scheduled Activity (UDA				
Month	2018	2019		
April	412	116		
May	1,320	1,253		
June	1,904	2,184		
July	3,321	3,145		
August	4,319	4,279		
September	4,975	4,869		
October	6,581	6,882		
November	8,065	8,209		
December	9,134	9,236		
January	10,459	10,323		
February	12,125	11,639		
March	13,533	13,307		
April	14,477	14,032		
May	14,478	14,035		
June	14,476	14,036		

QUALITY						
	Quantity	Base Number	Contract	AT	Region	England
% of FP17s for the same patient ID Re-attending within 3 months - Children	140	2,212	6.3%	9.5%	12.3%	11.8%
% of FP17s for the same patient ID Re-attending within 3 months - Adults	697	6,216	11.2%	12.9%	15.9%	15.7%
% of FP17s for the same patient ID Re-attending between 3 & 9 months - Children	1,456	2,212	65.8%	63.1%	60.2%	58.9%
% of FP17s for the same patient ID Re-attending between 3 & 9 months - Adults	3,685	6,216	59.3%	54.4%	53.0%	50.8%
% of FP17s for Band 1 Urgent Courses	540	8,382	6.4%	7.4%	9.1%	9.1%
% of FP17s Relating to Free Repair or Replacements	70	8,382	0.8%	0.9%	1.0%	0.8%
% of FP17s Relating to Continuations	36	8,382	0.4%	0.9%	1.0%	0.9%
% of Patients satisfied with the dentistry they have received	5	5	N/A	93.3%	93.2%	92.5%
% of Patients satisfied with the time they had to wait for an appointment	5	5	N/A	89.9%	88.1%	87.0%

^{*} This is based on patients treated on this contract for their most recent course of treatment.



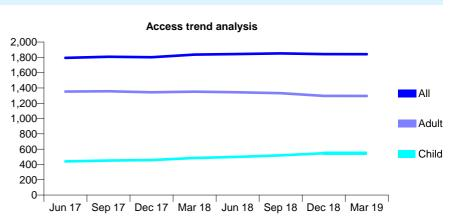
Q50 - Vital Signs At a Glance Contract Report for 120642/0001 - Year end March 2019

Name or company name	Grimsby Dental Care
Contract type name	GDS Contract
Purpose of contract	General
Contract start date	01/02/2014
Contract end date	

18/19 Contracted general activity (UDA)	5,005
Carry forward general activity (UDA)	-14
18/19 Contracted orthodontic activity (UOA)	0
Carry forward orthodontic activity (UOA)	0
Baseline contract value	£160,690.73

ACCESS*

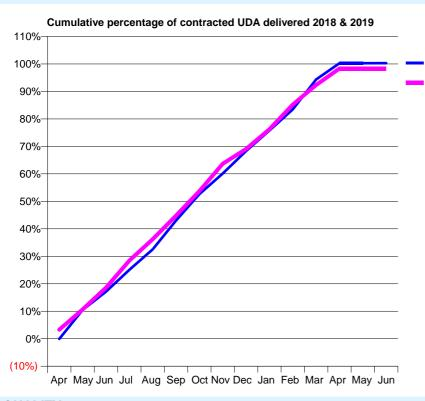
Patients seen in 24 months	Total	Change since previous quarter
Quarter ending March 2018	1,836	
Quarter ending June 2018	1,843	\rightarrow
Quarter ending September 2018	1,851	\rightarrow
Quarter ending December 2018	1,842	\rightarrow
Quarter ending March 2019	1,841	\rightarrow
Variance since March 2018	0.3%	\rightarrow



2018

2019

ACTIVITY



	Adjusted Scheduled Activity (UDA)				
Month	2018	2019			
April	-4	164			
May	524	535			
June	857	930			
July	1,254	1,422			
August	1,627	1,813			
September	2,151	2,242			
October	2,634	2,688			
November	3,009	3,186			
December	3,419	3,455			
January	3,792	3,815			
February	4,177	4,265			
March	4,722	4,621			
April	5,018	4,920			
May	5,018	4,921			
June	5,019	4,921			

QUALITY

	Quantity	Base Number	Contract	AT	Region	England
% of FP17s for the same patient ID Re-attending within 3 months - Children	35	861	4.1%	9.5%	12.3%	11.8%
% of FP17s for the same patient ID Re-attending within 3 months - Adults	221	2,115	10.4%	12.9%	15.9%	15.7%
% of FP17s for the same patient ID Re-attending between 3 & 9 months - Children	596	861	69.2%	63.1%	60.2%	58.9%
% of FP17s for the same patient ID Re-attending between 3 & 9 months - Adults	1,472	2,115	69.6%	54.4%	53.0%	50.8%
% of FP17s for Band 1 Urgent Courses	127	2,952	4.3%	7.4%	9.1%	9.1%
% of FP17s Relating to Free Repair or Replacements	25	2,952	0.8%	0.9%	1.0%	0.8%
% of FP17s Relating to Continuations	48	2,952	1.6%	0.9%	1.0%	0.9%
% of Patients satisfied with the dentistry they have received	0	0	N/A	93.3%	93.2%	92.5%
% of Patients satisfied with the time they had to wait for an appointment	0	0	N/A	89.9%	88.1%	87.0%

^{*} This is based on patients treated on this contract for their most recent course of treatment.

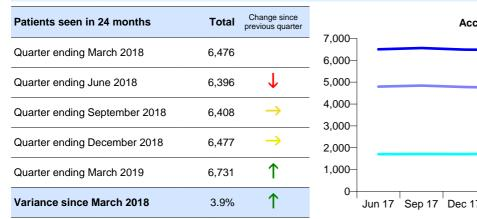


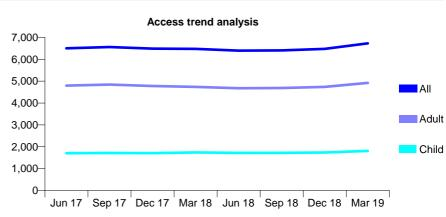
Q50 - Vital Signs At a Glance Contract Report for 121010/0001 - Year end March 2019

Name or company name	Clifton Moor Dental Centre
Contract type name	GDS Contract
Purpose of contract	General
Contract start date	01/02/2014
Contract end date	

18/19 Contracted general activity (UDA)	19,203
Carry forward general activity (UDA)	465
18/19 Contracted orthodontic activity (UOA)	0
Carry forward orthodontic activity (UOA)	0
Baseline contract value	£570,579.87

ACCESS*

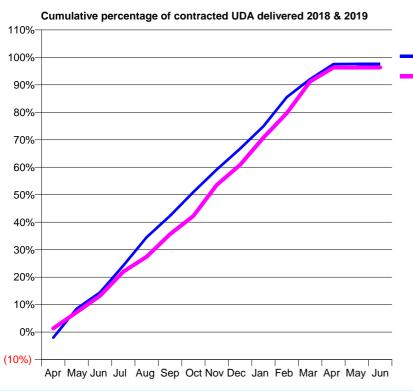




2018

2019

ACTIVITY



	Adjusted Scheduled Activ	ity (UDA)
Month	2018	2019
April	-393	263
May	1,639	1,391
June	2,771	2,538
July	4,650	4,223
August	6,639	5,271
September	8,123	6,844
October	9,789	8,114
November	11,360	10,286
December	12,813	11,687
January	14,390	13,591
February	16,426	15,301
March	17,684	17,514
April	18,733	18,494
May	18,739	18,483
June	18,738	18,491

QO/LLITT						
	Quantity	Base Number	Contract	AT	Region	England
% of FP17s for the same patient ID Re-attending within 3 months - Children	232	3,178	7.3%	9.5%	12.3%	11.8%
% of FP17s for the same patient ID Re-attending within 3 months - Adults	1,060	7,649	13.9%	12.9%	15.9%	15.7%
% of FP17s for the same patient ID Re-attending between 3 & 9 months - Children	2,329	3,178	73.3%	63.1%	60.2%	58.9%
% of FP17s for the same patient ID Re-attending between 3 & 9 months - Adults	4,435	7,649	58.0%	54.4%	53.0%	50.8%
% of FP17s for Band 1 Urgent Courses	810	10,730	7.5%	7.4%	9.1%	9.1%
% of FP17s Relating to Free Repair or Replacements	93	10,730	0.9%	0.9%	1.0%	0.8%
% of FP17s Relating to Continuations	15	10,730	0.1%	0.9%	1.0%	0.9%
% of Patients satisfied with the dentistry they have received	1	2	N/A	93.3%	93.2%	92.5%
% of Patients satisfied with the time they had to wait for an appointment	1	2	N/A	89.9%	88.1%	87.0%

^{*} This is based on patients treated on this contract for their most recent course of treatment.



Adult

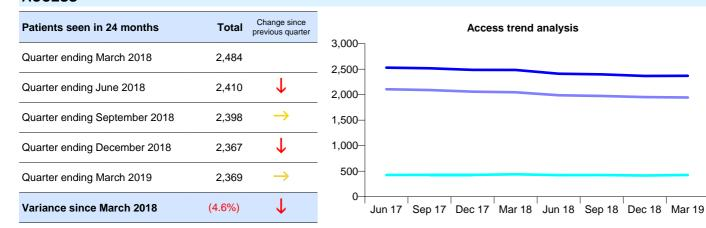
Child

Q50 - Vital Signs At a Glance Contract Report for 121126/0001 - Year end March 2019

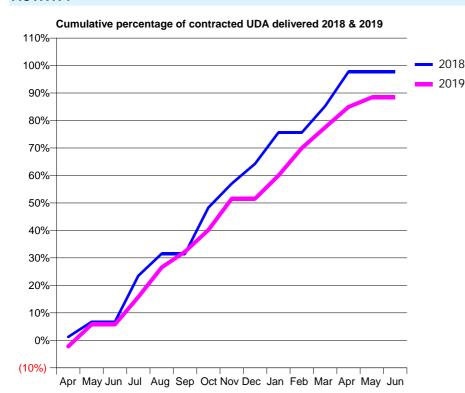
Name or company name	Yorkshire Dental Practice
Contract type name	GDS Contract
Purpose of contract	General
Contract start date	01/10/2012
Contract end date	

18/19 Contracted general activity (UDA)	7,600
Carry forward general activity (UDA)	170
18/19 Contracted orthodontic activity (UOA)	0
Carry forward orthodontic activity (UOA)	0
Baseline contract value	£180,952.63

ACCESS*



ACTIVITY



	Adjusted Scheduled Activi	ity (UDA)
Month	2018	2019
April	95	-170
May	512	441
June	512	441
July	1,784	1,199
August	2,396	2,018
September	2,396	2,452
October	3,671	3,052
November	4,334	3,918
December	4,884	3,918
January	5,747	4,557
February	5,747	5,318
March	6,476	5,887
April	7,430	6,456
May	7,430	6,718
June	7,430	6,718

	Quantity	Base Number	Contract	AT	Region	England
% of FP17s for the same patient ID Re-attending within 3 months - Children	48	682	7.0%	9.5%	12.3%	11.8%
% of FP17s for the same patient ID Re-attending within 3 months - Adults	244	3,156	7.7%	12.9%	15.9%	15.7%
% of FP17s for the same patient ID Re-attending between 3 & 9 months - Children	472	682	69.2%	63.1%	60.2%	58.9%
% of FP17s for the same patient ID Re-attending between 3 & 9 months - Adults	2,324	3,156	73.6%	54.4%	53.0%	50.8%
% of FP17s for Band 1 Urgent Courses	221	3,777	5.9%	7.4%	9.1%	9.1%
% of FP17s Relating to Free Repair or Replacements	1	3,777	0.0%	0.9%	1.0%	0.8%
% of FP17s Relating to Continuations	2	3,777	0.1%	0.9%	1.0%	0.9%
% of Patients satisfied with the dentistry they have received	6	6	N/A	93.3%	93.2%	92.5%
% of Patients satisfied with the time they had to wait for an appointment	5	6	N/A	89.9%	88.1%	87.0%

^{*} This is based on patients treated on this contract for their most recent course of treatment.

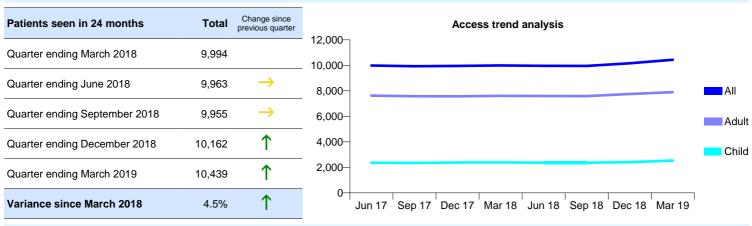


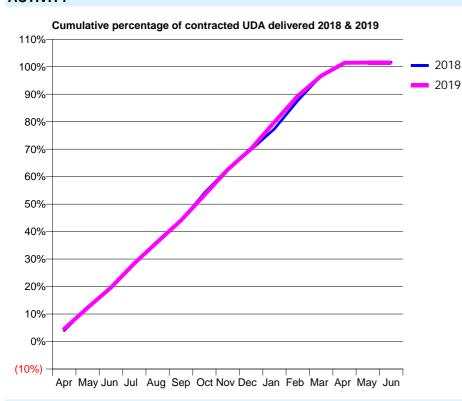
Q50 - Vital Signs At a Glance Contract Report for 121517/0001 - Year end March 2019

Name or company name	K L DOBBS
Contract type name	GDS Contract
Purpose of contract	General and Orthodontic
Contract start date	01/11/2014
Contract and date	

18/19 Contracted general activity (UDA)	27,495
Carry forward general activity (UDA)	-442
18/19 Contracted orthodontic activity (UOA)	87
Carry forward orthodontic activity (UOA)	0
Baseline contract value	£1,031,254.04

ACCESS*





	Adjusted Scheduled Activ	ity (UDA)
Month	2018	2019
April	1,094	1,281
May	3,457	3,386
June	5,338	5,399
July	7,841	7,825
August	9,918	9,998
September	12,093	12,122
October	14,862	14,647
November	17,275	17,205
December	19,196	19,285
January	21,283	21,960
February	24,104	24,568
March	26,595	26,577
April	27,899	27,883
May	27,933	27,906
June	27,937	27,906

QUALITY						
	Quantity	Base Number	Contract	AT	Region	England
% of FP17s for the same patient ID Re-attending within 3 months - Children	214	3,021	7.1%	9.5%	12.3%	11.8%
% of FP17s for the same patient ID Re-attending within 3 months - Adults	979	8,435	11.6%	12.9%	15.9%	15.7%
% of FP17s for the same patient ID Re-attending between 3 & 9 months - Children	1,023	3,021	33.9%	63.1%	60.2%	58.9%
% of FP17s for the same patient ID Re-attending between 3 & 9 months - Adults		8,435	33.3%	54.4%	53.0%	50.8%
% of FP17s for Band 1 Urgent Courses		11,547	9.5%	7.4%	9.1%	9.1%
% of FP17s Relating to Free Repair or Replacements		11,547	0.7%	0.9%	1.0%	0.8%
% of FP17s Relating to Continuations		11,547	1.9%	0.9%	1.0%	0.9%
% of Patients satisfied with the dentistry they have received	7	7	N/A	93.3%	93.2%	92.5%
% of Patients satisfied with the time they had to wait for an appointment	7	7	N/A	89.9%	88.1%	87.0%

^{*} This is based on patients treated on this contract for their most recent course of treatment.

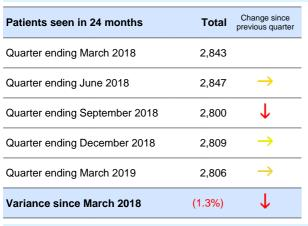


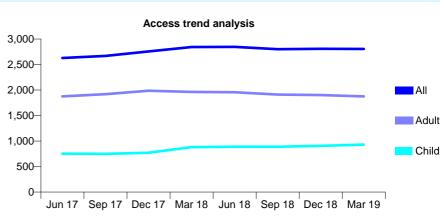
Q50 - Vital Signs At a Glance Contract Report for 121800/0001 - Year end March 2019

Name or company name	Corner House Surgery
Contract type name	GDS Contract
Purpose of contract	General
Contract start date	01/04/2015
Contract end date	

18/19 Contracted general activity (UDA)	8,038
Carry forward general activity (UDA)	-60
18/19 Contracted orthodontic activity (UOA)	0
Carry forward orthodontic activity (UOA)	0
Baseline contract value	£349,771.24

ACCESS*

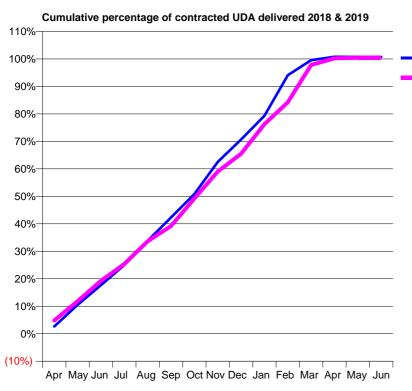




2018

2019

ACTIVITY



	Adjusted Scheduled Activ	vity (UDA)
Month	2018	2019
April	213	388
May	848	950
June	1,422	1,548
July	2,010	2,041
August	2,720	2,704
September	3,400	3,149
October	4,086	3,955
November	5,023	4,744
December	5,680	5,263
January	6,375	6,129
February	7,561	6,772
March	8,002	7,862
April	8,100	8,054
May	8,097	8,072
June	8,098	8,073

QUALITY

	Quantity	Base Number	Contract	AT	Region	England
% of FP17s for the same patient ID Re-attending within 3 months - Children	144	1,609	8.9%	9.5%	12.3%	11.8%
% of FP17s for the same patient ID Re-attending within 3 months - Adults	361	2,937	12.3%	12.9%	15.9%	15.7%
% of FP17s for the same patient ID Re-attending between 3 & 9 months - Children	1,118	1,609	69.5%	63.1%	60.2%	58.9%
% of FP17s for the same patient ID Re-attending between 3 & 9 months - Adults	1,974	2,937	67.2%	54.4%	53.0%	50.8%
% of FP17s for Band 1 Urgent Courses	255	4,598	5.5%	7.4%	9.1%	9.1%
% of FP17s Relating to Free Repair or Replacements	34	4,598	0.7%	0.9%	1.0%	0.8%
% of FP17s Relating to Continuations	17	4,598	0.4%	0.9%	1.0%	0.9%
% of Patients satisfied with the dentistry they have received	1	2	N/A	93.3%	93.2%	92.5%
% of Patients satisfied with the time they had to wait for an appointment	1	2	N/A	89.9%	88.1%	87.0%

^{*} This is based on patients treated on this contract for their most recent course of treatment.

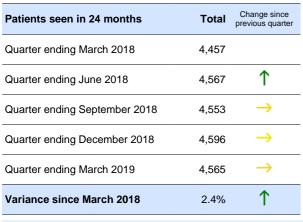


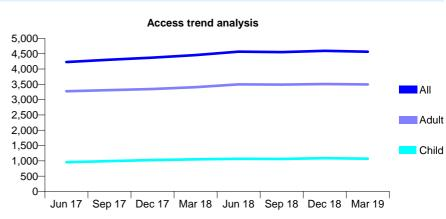
Q50 - Vital Signs At a Glance Contract Report for 122467/0001 - Year end March 2019

Name or company name	Clifton Gardens Dental Practice
Contract type name	GDS Contract
Purpose of contract	General
Contract start date	01/07/2008
Contract end date	

18/19 Contracted general activity (UDA)	16,902
Carry forward general activity (UDA)	0
18/19 Contracted orthodontic activity (UOA)	0
Carry forward orthodontic activity (UOA)	0
Baseline contract value	£425,144.53

ACCESS*

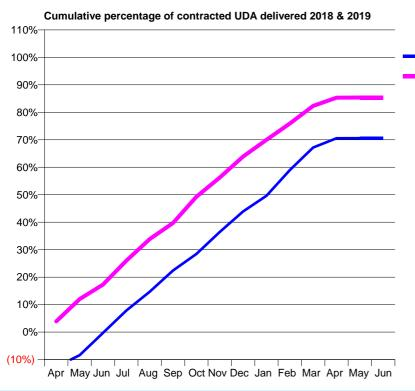




2018

2019

ACTIVITY



	Adjusted Scheduled Acti	vity (UDA)
Month	2018	2019
April	-2,132	664
May	-1,421	2,034
June	-55	2,924
July	1,326	4,394
August	2,483	5,726
September	3,786	6,712
October	4,805	8,322
November	6,163	9,504
December	7,420	10,796
January	8,385	11,826
February	9,963	12,827
March	11,355	13,913
April	11,925	14,420
May	11,928	14,426
June	11,928	14,426

QO/LETT						
	Quantity	Base Number	Contract	AT	Region	England
% of FP17s for the same patient ID Re-attending within 3 months - Children	88	1,510	5.8%	9.5%	12.3%	11.8%
% of FP17s for the same patient ID Re-attending within 3 months - Adults	465	4,760	9.8%	12.9%	15.9%	15.7%
% of FP17s for the same patient ID Re-attending between 3 & 9 months - Children	955	1,510	63.2%	63.1%	60.2%	58.9%
% of FP17s for the same patient ID Re-attending between 3 & 9 months - Adults	2,959	4,760	62.2%	54.4%	53.0%	50.8%
% of FP17s for Band 1 Urgent Courses	450	6,287	7.2%	7.4%	9.1%	9.1%
% of FP17s Relating to Free Repair or Replacements	11	6,287	0.2%	0.9%	1.0%	0.8%
% of FP17s Relating to Continuations	40	6,287	0.6%	0.9%	1.0%	0.9%
% of Patients satisfied with the dentistry they have received	1	2	N/A	93.3%	93.2%	92.5%
% of Patients satisfied with the time they had to wait for an appointment	1	2	N/A	89.9%	88.1%	87.0%

^{*} This is based on patients treated on this contract for their most recent course of treatment.

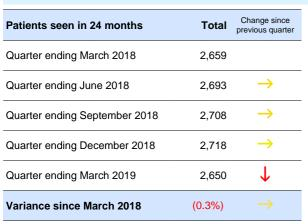


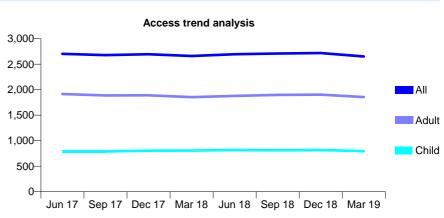
Q50 - Vital Signs At a Glance Contract Report for 122777/0001 - Year end March 2019

Name or company name	Xeon Smiles UK Ltd
Contract type name	GDS Contract
Purpose of contract	General
Contract start date	01/11/2008
Contract end date	

18/19 Contracted general activity (UDA)	7.261
Carry forward general activity (UDA)	0
18/19 Contracted orthodontic activity (UOA)	0
Carry forward orthodontic activity (UOA)	0
Baseline contract value	£191,509.94

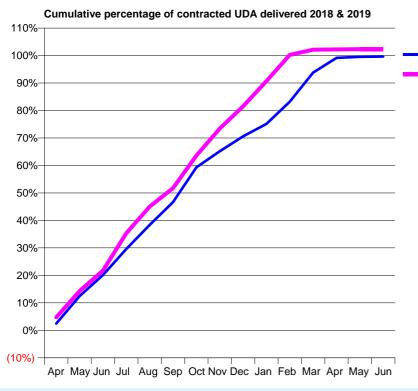
ACCESS*





2019

ACTIVITY



Adjusted Scheduled Activity (UDA)			
Month	2018	2019	
April	179	345	
May	906	1,040	
June	1,460	1,580	
July	2,151	2,566	
August	2,786	3,269	
September	3,387	3,757	
October	4,305	4,617	
November	4,732	5,332	
December	5,124	5,919	
January	5,455	6,586	
February	6,042	7,279	
March	6,809	7,416	
April	7,199	7,423	
May	7,227	7,429	
June	7,234	7,429	

	Quantity	Base Number	Contract	AT	Region	England
% of FP17s for the same patient ID Re-attending within 3 months - Children	190	1,382	13.7%	9.5%	12.3%	11.8%
% of FP17s for the same patient ID Re-attending within 3 months - Adults	368	2,698	13.6%	12.9%	15.9%	15.7%
% of FP17s for the same patient ID Re-attending between 3 & 9 months - Children	881	1,382	63.7%	63.1%	60.2%	58.9%
% of FP17s for the same patient ID Re-attending between 3 & 9 months - Adults	1,687	2,698	62.5%	54.4%	53.0%	50.8%
% of FP17s for Band 1 Urgent Courses	249	3,887	6.4%	7.4%	9.1%	9.1%
% of FP17s Relating to Free Repair or Replacements	79	3,887	2.0%	0.9%	1.0%	0.8%
% of FP17s Relating to Continuations	30	3,887	0.8%	0.9%	1.0%	0.9%
% of Patients satisfied with the dentistry they have received	3	3	N/A	93.3%	93.2%	92.5%
% of Patients satisfied with the time they had to wait for an appointment	3	3	N/A	89.9%	88.1%	87.0%

^{*} This is based on patients treated on this contract for their most recent course of treatment.



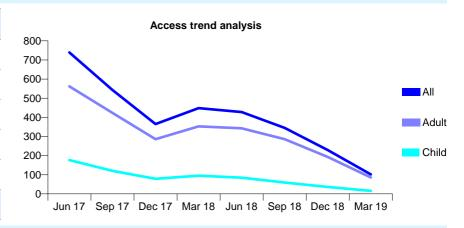
Q50 - Vital Signs At a Glance Contract Report for 124451/0001 - Year end March 2019

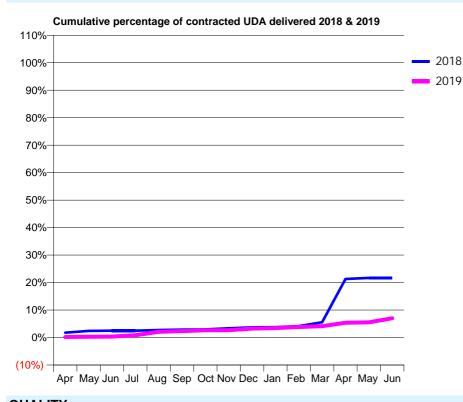
Name or company name	MARKET LANE DENTAL CARE
Contract type name	GDS Contract
Purpose of contract	General
Contract start date	01/10/2013
Contract and data	

18/19 Contracted general activity (UDA)	4,700
Carry forward general activity (UDA)	0
18/19 Contracted orthodontic activity (UOA)	0
Carry forward orthodontic activity (UOA)	0
Baseline contract value	£109,908.42

ACCESS*

Patients seen in 24 months	Total	Change since previous quarter
Quarter ending March 2018	448	
Quarter ending June 2018	428	\
Quarter ending September 2018	345	1
Quarter ending December 2018	229	1
Quarter ending March 2019	102	1
Variance since March 2018	(77.2%)	1





	Adjusted Scheduled Activ	ity (UDA)
Month	2018	2019
April	82	10
May	114	13
June	117	17
July	117	39
August	129	97
September	135	110
October	140	124
November	158	126
December	173	152
January	177	163
February	196	181
March	261	194
April	1,000	252
May	1,019	259
June	1,019	329

QUALITY						
	Quantity	Base Number	Contract	AT	Region	England
% of FP17s for the same patient ID Re-attending within 3 months - Children	1	69	1.4%	9.5%	12.3%	11.8%
% of FP17s for the same patient ID Re-attending within 3 months - Adults	6	298	2.0%	12.9%	15.9%	15.7%
% of FP17s for the same patient ID Re-attending between 3 & 9 months - Children	5	69	7.2%	63.1%	60.2%	58.9%
% of FP17s for the same patient ID Re-attending between 3 & 9 months - Adults	13	298	4.4%	54.4%	53.0%	50.8%
% of FP17s for Band 1 Urgent Courses	17	154	11.0%	7.4%	9.1%	9.1%
% of FP17s Relating to Free Repair or Replacements	2	154	1.3%	0.9%	1.0%	0.8%
% of FP17s Relating to Continuations	2	154	1.3%	0.9%	1.0%	0.9%
% of Patients satisfied with the dentistry they have received	0	0	N/A	93.3%	93.2%	92.5%
% of Patients satisfied with the time they had to wait for an appointment	0	0	N/A	89.9%	88.1%	87.0%

^{*} This is based on patients treated on this contract for their most recent course of treatment.

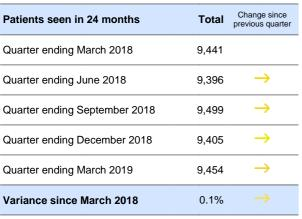


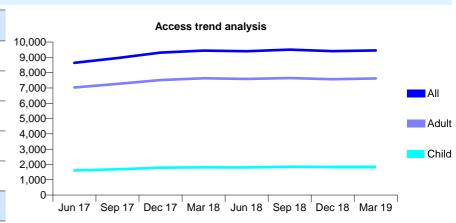
Q50 - Vital Signs At a Glance Contract Report for 125695/0001 - Year end March 2019

Name or company name	Denbond Ltd
Contract type name	GDS Contract
Purpose of contract	General
Contract start date	22/03/2012
Contract end date	

18/19 Contracted general activity (UDA)	26,352
Carry forward general activity (UDA)	220
18/19 Contracted orthodontic activity (UOA)	0
Carry forward orthodontic activity (UOA)	0
Baseline contract value	£812,136.51

ACCESS*

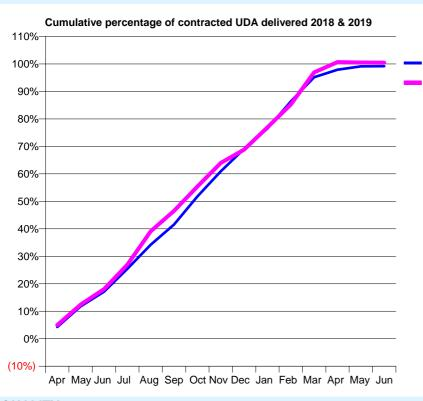




2018

2019

ACTIVITY



	Adjusted Scheduled Activ	ity (UDA)
Month	2018	2019
April	1,122	1,309
May	3,102	3,272
June	4,505	4,750
July	6,701	7,093
August	9,013	10,308
September	10,949	12,262
October	13,643	14,596
November	16,048	16,855
December	18,196	18,130
January	20,152	20,269
February	22,752	22,460
March	25,077	25,543
April	25,791	26,525
May	26,117	26,486
June	26,132	26,474

QUALITY

	Quantity	Base Number	Contract	AT	Region	England
% of FP17s for the same patient ID Re-attending within 3 months - Children	181	2,972	6.1%	9.5%	12.3%	11.8%
% of FP17s for the same patient ID Re-attending within 3 months - Adults	1,201	10,198	11.8%	12.9%	15.9%	15.7%
% of FP17s for the same patient ID Re-attending between 3 & 9 months - Children	2,003	2,972	67.4%	63.1%	60.2%	58.9%
% of FP17s for the same patient ID Re-attending between 3 & 9 months - Adults	6,054	10,198	59.4%	54.4%	53.0%	50.8%
% of FP17s for Band 1 Urgent Courses	832	13,291	6.3%	7.4%	9.1%	9.1%
% of FP17s Relating to Free Repair or Replacements	57	13,291	0.4%	0.9%	1.0%	0.8%
% of FP17s Relating to Continuations	169	13,291	1.3%	0.9%	1.0%	0.9%
% of Patients satisfied with the dentistry they have received	3	3	N/A	93.3%	93.2%	92.5%
% of Patients satisfied with the time they had to wait for an appointment	3	3	N/A	89.9%	88.1%	87.0%

^{*} This is based on patients treated on this contract for their most recent course of treatment.

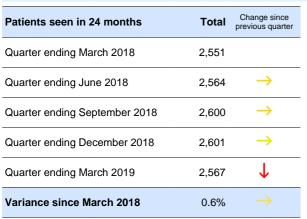


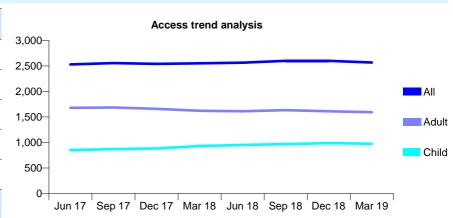
Q50 - Vital Signs At a Glance Contract Report for 125717/0001 - Year end March 2019

Name or company name	Andrew Jones Dental Practice Ltd
Contract type name	GDS Contract
Purpose of contract	General and Orthodontic
Contract start date	01/04/2008
Contract end date	

18/19 Contracted general activity (UDA)	5,433
Carry forward general activity (UDA)	107
18/19 Contracted orthodontic activity (UOA)	42
Carry forward orthodontic activity (UOA)	0
Baseline contract value	£153,297.61

ACCESS*

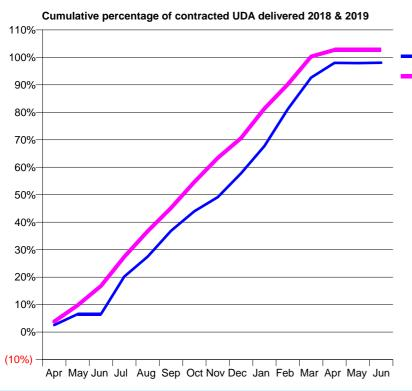




2018

2019

ACTIVITY



Adjusted Scheduled Activity (UDA)				
2018	2019			
141	211			
355	531			
355	911			
1,098	1,491			
1,493	1,995			
2,002	2,454			
2,389	2,968			
2,669	3,444			
3,139	3,836			
3,679	4,420			
4,410	4,899			
5,031	5,448			
5,323	5,579			
5,318	5,579			
5,326	5,579			
	2018 141 355 355 1,098 1,493 2,002 2,389 2,669 3,139 3,679 4,410 5,031 5,323 5,318			

407.						
	Quantity	Base Number	Contract	AT	Region	England
% of FP17s for the same patient ID Re-attending within 3 months - Children	106	1,621	6.5%	9.5%	12.3%	11.8%
% of FP17s for the same patient ID Re-attending within 3 months - Adults	340	2,411	14.1%	12.9%	15.9%	15.7%
% of FP17s for the same patient ID Re-attending between 3 & 9 months - Children	1,167	1,621	72.0%	63.1%	60.2%	58.9%
% of FP17s for the same patient ID Re-attending between 3 & 9 months - Adults	1,557	2,411	64.6%	54.4%	53.0%	50.8%
% of FP17s for Band 1 Urgent Courses	218	3,396	6.4%	7.4%	9.1%	9.1%
% of FP17s Relating to Free Repair or Replacements	25	3,396	0.7%	0.9%	1.0%	0.8%
% of FP17s Relating to Continuations	7	3,396	0.2%	0.9%	1.0%	0.9%
% of Patients satisfied with the dentistry they have received	0	0	N/A	93.3%	93.2%	92.5%
% of Patients satisfied with the time they had to wait for an appointment	0	0	N/A	89.9%	88.1%	87.0%

^{*} This is based on patients treated on this contract for their most recent course of treatment.



Adult

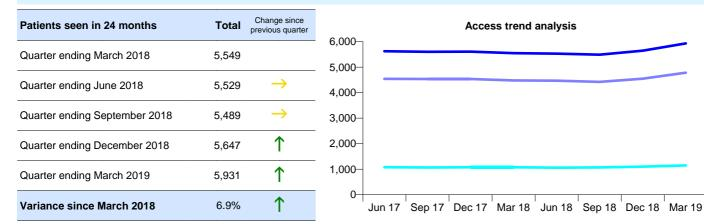
Child

Q50 - Vital Signs At a Glance Contract Report for 126012/0001 - Year end March 2019

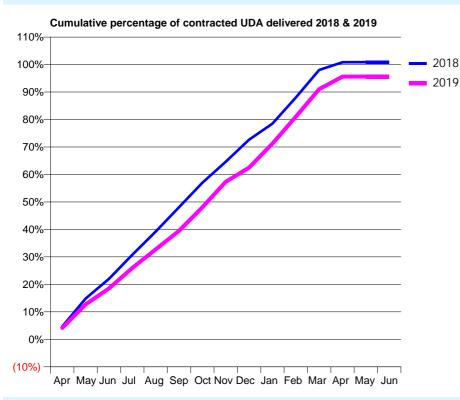
Name or company name	Alpha Dental Dales
Contract type name	GDS Contract
Purpose of contract	General
Contract start date	21/10/2009
Contract end date	

18/19 Contracted general activity (UDA)	17,500
Carry forward general activity (UDA)	0
18/19 Contracted orthodontic activity (UOA)	0
Carry forward orthodontic activity (UOA)	0
Baseline contract value	£607,868.46

ACCESS*



ACTIVITY



	Adjusted Scheduled Activ	ity (UDA)
Month	2018	2019
April	749	727
May	2,373	2,228
June	3,521	3,239
July	4,924	4,541
August	6,271	5,726
September	7,689	6,909
October	9,117	8,409
November	10,340	10,034
December	11,623	10,935
January	12,559	12,463
February	14,081	14,175
March	15,682	15,928
April	16,136	16,729
May	16,139	16,736
June	16,139	16,736

QUALITY

	Quantity	Base Number	Contract	AT	Region	England
% of FP17s for the same patient ID Re-attending within 3 months - Children	113	1,919	5.9%	9.5%	12.3%	11.8%
% of FP17s for the same patient ID Re-attending within 3 months - Adults	855	7,243	11.8%	12.9%	15.9%	15.7%
% of FP17s for the same patient ID Re-attending between 3 & 9 months - Children	1,277	1,919	66.5%	63.1%	60.2%	58.9%
% of FP17s for the same patient ID Re-attending between 3 & 9 months - Adults	4,246	7,243	58.6%	54.4%	53.0%	50.8%
% of FP17s for Band 1 Urgent Courses	430	8,665	5.0%	7.4%	9.1%	9.1%
% of FP17s Relating to Free Repair or Replacements	81	8,665	0.9%	0.9%	1.0%	0.8%
% of FP17s Relating to Continuations	124	8,665	1.4%	0.9%	1.0%	0.9%
% of Patients satisfied with the dentistry they have received	7	7	N/A	93.3%	93.2%	92.5%
% of Patients satisfied with the time they had to wait for an appointment	6	7	N/A	89.9%	88.1%	87.0%

2019

^{*} This is based on patients treated on this contract for their most recent course of treatment.



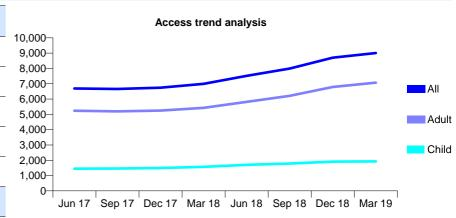
Q50 - Vital Signs At a Glance Contract Report for 126772/0002 - Year end March 2019

Name or company name	Alpha Dental Studio Northallerton
Contract type name	GDS Contract
Purpose of contract	General
Contract start date	01/05/2009
Contract end date	

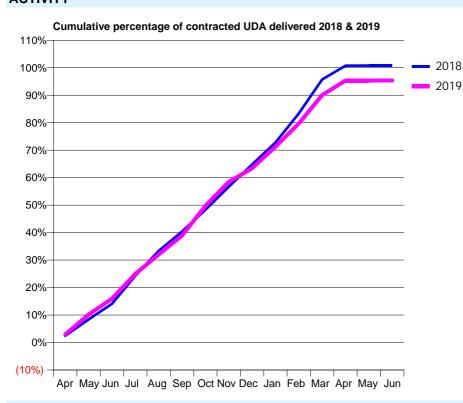
18/19 Contracted general activity (UDA)	28,000
Carry forward general activity (UDA)	0
18/19 Contracted orthodontic activity (UOA)	0
Carry forward orthodontic activity (UOA)	0
Baseline contract value	£811,886.17

ACCESS*





ACTIVITY



	Adjusted Scheduled Acti	vity (UDA)
Month	2018	2019
April	512	816
May	1,766	2,860
June	2,958	4,469
July	5,104	6,998
August	7,005	8,968
September	8,483	10,887
October	10,144	13,924
November	11,907	16,373
December	13,604	17,750
January	15,282	19,954
February	17,508	22,313
March	20,099	25,214
April	21,159	26,690
May	21,160	26,696
June	21,160	26,701

QUALITY						
	Quantity	Base Number	Contract	AT	Region	England
% of FP17s for the same patient ID Re-attending within 3 months - Children	170	3,015	5.6%	9.5%	12.3%	11.8%
% of FP17s for the same patient ID Re-attending within 3 months - Adults	984	9,687	10.2%	12.9%	15.9%	15.7%
% of FP17s for the same patient ID Re-attending between 3 & 9 months - Children	1,649	3,015	54.7%	63.1%	60.2%	58.9%
% of FP17s for the same patient ID Re-attending between 3 & 9 months - Adults	4,854	9,687	50.1%	54.4%	53.0%	50.8%
% of FP17s for Band 1 Urgent Courses	590	12,247	4.8%	7.4%	9.1%	9.1%
% of FP17s Relating to Free Repair or Replacements	127	12,247	1.0%	0.9%	1.0%	0.8%
% of FP17s Relating to Continuations	158	12,247	1.3%	0.9%	1.0%	0.9%
% of Patients satisfied with the dentistry they have received	13	14	92.9%	93.3%	93.2%	92.5%
% of Patients satisfied with the time they had to wait for an appointment	13	14	92.9%	89.9%	88.1%	87.0%

^{*} This is based on patients treated on this contract for their most recent course of treatment.



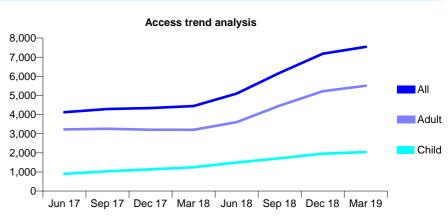
Q50 - Vital Signs At a Glance Contract Report for 130060/0001 - Year end March 2019

Name or company name	Lion House Dental Practice Ltd
Contract type name	GDS Contract
Purpose of contract	General
Contract start date	01/02/2013
Contract end date	

18/19 Contracted general activity (UDA)	21,420
Carry forward general activity (UDA)	0
18/19 Contracted orthodontic activity (UOA)	0
Carry forward orthodontic activity (UOA)	0
Baseline contract value	£609,159.63

ACCESS*

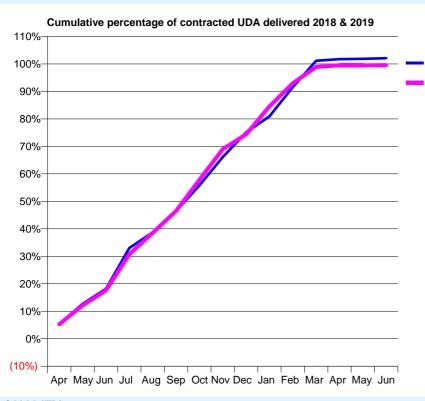
Patients seen in 24 months	Total	Change since previous quarter
Quarter ending March 2018	4,445	
Quarter ending June 2018	5,099	1
Quarter ending September 2018	6,179	1
Quarter ending December 2018	7,178	1
Quarter ending March 2019	7,543	1
Variance since March 2018	69.7%	1



2018

2019

ACTIVITY



·	Adjusted Scheduled Acti	vity (UDA)
Month	2018	2019
April	617	1,127
May	1,448	2,602
June	2,074	3,767
July	3,771	6,580
August	4,420	8,250
September	5,303	9,949
October	6,370	12,381
November	7,547	14,777
December	8,573	15,928
January	9,241	18,108
February	10,458	19,910
March	11,551	21,190
April	11,618	21,311
May	11,631	21,316
June	11,658	21,325

QUALITY

	Quantity	Base Number	Contract	AT	Region	England
% of FP17s for the same patient ID Re-attending within 3 months - Children	286	3,294	8.7%	9.5%	12.3%	11.8%
% of FP17s for the same patient ID Re-attending within 3 months - Adults	1,593	8,605	18.5%	12.9%	15.9%	15.7%
% of FP17s for the same patient ID Re-attending between 3 & 9 months - Children	1,607	3,294	48.8%	63.1%	60.2%	58.9%
% of FP17s for the same patient ID Re-attending between 3 & 9 months - Adults	3,547	8,605	41.2%	54.4%	53.0%	50.8%
% of FP17s for Band 1 Urgent Courses	1,624	11,501	14.1%	7.4%	9.1%	9.1%
% of FP17s Relating to Free Repair or Replacements	91	11,501	0.8%	0.9%	1.0%	0.8%
% of FP17s Relating to Continuations	48	11,501	0.4%	0.9%	1.0%	0.9%
% of Patients satisfied with the dentistry they have received	16	17	94.1%	93.3%	93.2%	92.5%
% of Patients satisfied with the time they had to wait for an appointment	14	17	82.4%	89.9%	88.1%	87.0%

^{*} This is based on patients treated on this contract for their most recent course of treatment.

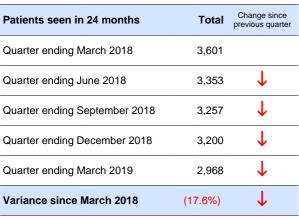


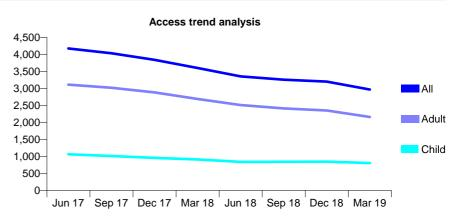
Q50 - Vital Signs At a Glance Contract Report for 131520/0001 - Year end March 2019

Name or company name	Dentaris Limited
Contract type name	GDS Contract
Purpose of contract	General
Contract start date	01/04/2008
Contract end date	

18/19 Contracted general activity (UDA)	13,500
Carry forward general activity (UDA)	0
18/19 Contracted orthodontic activity (UOA)	0
Carry forward orthodontic activity (UOA)	0
Baseline contract value	£363,488.38

ACCESS*

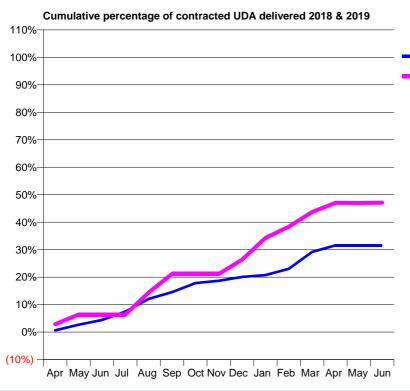




2018

2019

ACTIVITY



Adjusted Scheduled Activity (UDA)				
2018	2019			
91	390			
365	862			
594	862			
1,009	862			
1,632	1,948			
1,963	2,854			
2,409	2,854			
2,526	2,854			
2,712	3,559			
2,803	4,627			
3,112	5,180			
3,944	5,901			
4,263	6,351			
4,264	6,344			
4,264	6,359			
	2018 91 365 594 1,009 1,632 1,963 2,409 2,526 2,712 2,803 3,112 3,944 4,263 4,264			

QUALITY

QO/LLITT						
	Quantity	Base Number	Contract	AT	Region	England
% of FP17s for the same patient ID Re-attending within 3 months - Children	38	1,018	3.7%	9.5%	12.3%	11.8%
% of FP17s for the same patient ID Re-attending within 3 months - Adults	217	2,552	8.5%	12.9%	15.9%	15.7%
% of FP17s for the same patient ID Re-attending between 3 & 9 months - Children	345	1,018	33.9%	63.1%	60.2%	58.9%
% of FP17s for the same patient ID Re-attending between 3 & 9 months - Adults	774	2,552	30.3%	54.4%	53.0%	50.8%
% of FP17s for Band 1 Urgent Courses	188	3,663	5.1%	7.4%	9.1%	9.1%
% of FP17s Relating to Free Repair or Replacements	14	3,663	0.4%	0.9%	1.0%	0.8%
% of FP17s Relating to Continuations	15	3,663	0.4%	0.9%	1.0%	0.9%
% of Patients satisfied with the dentistry they have received	2	2	N/A	93.3%	93.2%	92.5%
% of Patients satisfied with the time they had to wait for an appointment	2	2	N/A	89.9%	88.1%	87.0%

^{*} This is based on patients treated on this contract for their most recent course of treatment.



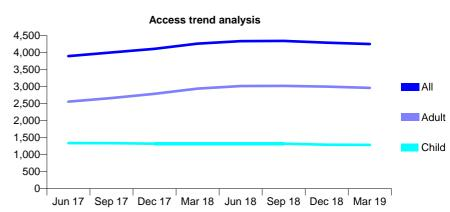
Q50 - Vital Signs At a Glance Contract Report for 132667/0001 - Year end March 2019

Name or company name	Barton Dental Care Limited
Contract type name	GDS Contract
Purpose of contract	General and Orthodontic
Contract start date	01/04/2011
Contract end date	

18/19 Contracted general activity (UDA)	9,295
Carry forward general activity (UDA)	52
18/19 Contracted orthodontic activity (UOA)	548
Carry forward orthodontic activity (UOA)	-8
Baseline contract value	£334,607.66

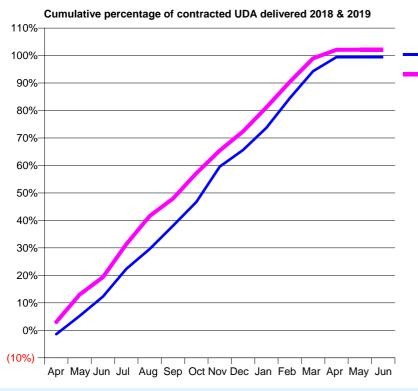
ACCESS*

Patients seen in 24 months	Total	Change since previous quarter
Quarter ending March 2018	4,266	
Quarter ending June 2018	4,339	\rightarrow
Quarter ending September 2018	4,344	\rightarrow
Quarter ending December 2018	4,294	1
Quarter ending March 2019	4,251	1
Variance since March 2018	(0.4%)	\rightarrow



2019

ACTIVITY



Adjusted Scheduled Activity (UDA)				
Month	2018	2019		
April	-131	280		
May	485	1,210		
June	1,140	1,798		
July	2,079	2,916		
August	2,750	3,868		
September	3,536	4,458		
October	4,344	5,316		
November	5,537	6,082		
December	6,100	6,728		
January	6,854	7,541		
February	7,855	8,404		
March	8,767	9,199		
April	9,243	9,489		
May	9,243	9,490		
June	9,243	9,490		

	Quantity	Base Number	Contract	AT	Region	England
% of FP17s for the same patient ID Re-attending within 3 months - Children	161	2,121	7.6%	9.5%	12.3%	11.8%
% of FP17s for the same patient ID Re-attending within 3 months - Adults	713	3,856	18.5%	12.9%	15.9%	15.7%
% of FP17s for the same patient ID Re-attending between 3 & 9 months - Children	1,372	2,121	64.7%	63.1%	60.2%	58.9%
% of FP17s for the same patient ID Re-attending between 3 & 9 months - Adults	1,472	3,856	38.2%	54.4%	53.0%	50.8%
% of FP17s for Band 1 Urgent Courses	319	5,615	5.7%	7.4%	9.1%	9.1%
% of FP17s Relating to Free Repair or Replacements	1	5,615	0.0%	0.9%	1.0%	0.8%
% of FP17s Relating to Continuations	91	5,615	1.6%	0.9%	1.0%	0.9%
% of Patients satisfied with the dentistry they have received	3	3	N/A	93.3%	93.2%	92.5%
% of Patients satisfied with the time they had to wait for an appointment	3	3	N/A	89.9%	88.1%	87.0%

^{*} This is based on patients treated on this contract for their most recent course of treatment.



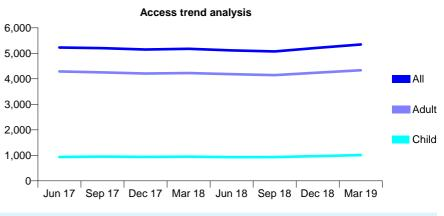
Q50 - Vital Signs At a Glance Contract Report for 132756/0001 - Year end March 2019

Name or company name	North Marine Road Dental practice Partners
Contract type name	GDS Contract
Purpose of contract	General
Contract start date	30/11/2011
Contract end date	

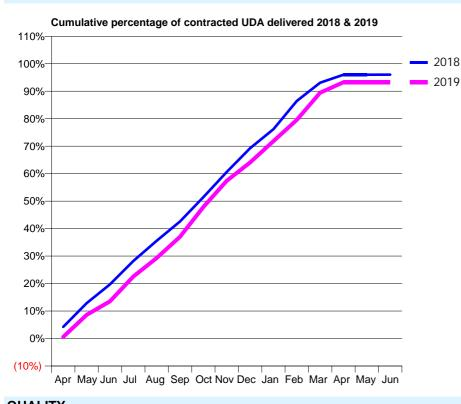
18/19 Contracted general activity (UDA)	14,442
Carry forward general activity (UDA)	572
18/19 Contracted orthodontic activity (UOA)	0
Carry forward orthodontic activity (UOA)	0
Baseline contract value	£514,000.74

ACCESS*





ACTIVITY



	Adjusted Scheduled Acti	vity (UDA)
Month	2018	2019
April	612	86
May	1,855	1,243
June	2,847	1,954
July	4,074	3,258
August	5,141	4,235
September	6,152	5,349
October	7,428	6,914
November	8,755	8,294
December	10,000	9,249
January	10,998	10,374
February	12,484	11,495
March	13,443	12,917
April	13,864	13,472
Мау	13,867	13,472
June	13,870	13,472
,		

QUALITY						
	Quantity	Base Number	Contract	AT	Region	England
% of FP17s for the same patient ID Re-attending within 3 months - Children		1,458	4.6%	9.5%	12.3%	11.8%
% of FP17s for the same patient ID Re-attending within 3 months - Adults	495	5,724	8.6%	12.9%	15.9%	15.7%
% of FP17s for the same patient ID Re-attending between 3 & 9 months - Children	813	1,458	55.8%	63.1%	60.2%	58.9%
% of FP17s for the same patient ID Re-attending between 3 & 9 months - Adults		5,724	40.2%	54.4%	53.0%	50.8%
% of FP17s for Band 1 Urgent Courses	300	7,292	4.1%	7.4%	9.1%	9.1%
% of FP17s Relating to Free Repair or Replacements	13	7,292	0.2%	0.9%	1.0%	0.8%
% of FP17s Relating to Continuations	103	7,292	1.4%	0.9%	1.0%	0.9%
% of Patients satisfied with the dentistry they have received	3	3	N/A	93.3%	93.2%	92.5%
% of Patients satisfied with the time they had to wait for an appointment	2	3	N/A	89.9%	88.1%	87.0%

^{*} This is based on patients treated on this contract for their most recent course of treatment.

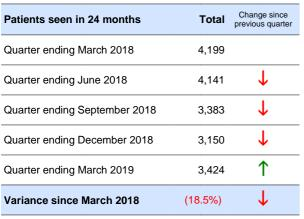


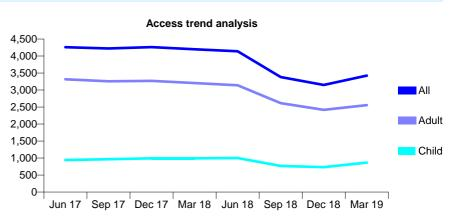
Q50 - Vital Signs At a Glance Contract Report for 137545/0001 - Year end March 2019

Name or company name	The Dental Design Studio
Contract type name	GDS Contract
Purpose of contract	General
Contract start date	01/05/2015
Contract end date	

18/19 Contracted general activity (UDA)	11,000
Carry forward general activity (UDA)	263
18/19 Contracted orthodontic activity (UOA)	0
Carry forward orthodontic activity (UOA)	0
Baseline contract value	£360,839.90

ACCESS*

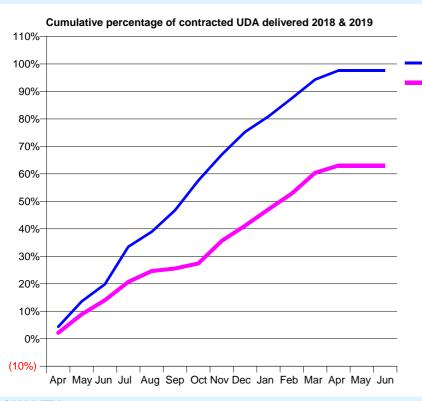




2018

2019

ACTIVITY



	Adjusted Scheduled Activ	ity (UDA)
Month	2018	2019
April	479	237
May	1,491	974
June	2,185	1,541
July	3,682	2,275
August	4,281	2,707
September	5,140	2,813
October	6,336	3,013
November	7,368	3,918
December	8,279	4,527
January	8,899	5,178
February	9,625	5,814
March	10,374	6,643
April	10,736	6,930
May	10,736	6,932
June	10,737	6,932

QUALITY

	Quantity	Base Number	Contract	AT	Region	England
% of FP17s for the same patient ID Re-attending within 3 months - Children	58	1,318	4.4%	9.5%	12.3%	11.8%
% of FP17s for the same patient ID Re-attending within 3 months - Adults	364	3,266	11.1%	12.9%	15.9%	15.7%
% of FP17s for the same patient ID Re-attending between 3 & 9 months - Children	825	1,318	62.6%	63.1%	60.2%	58.9%
% of FP17s for the same patient ID Re-attending between 3 & 9 months - Adults	1,875	3,266	57.4%	54.4%	53.0%	50.8%
% of FP17s for Band 1 Urgent Courses	368	4,588	8.0%	7.4%	9.1%	9.1%
% of FP17s Relating to Free Repair or Replacements	23	4,588	0.5%	0.9%	1.0%	0.8%
% of FP17s Relating to Continuations	71	4,588	1.5%	0.9%	1.0%	0.9%
% of Patients satisfied with the dentistry they have received	0	0	N/A	93.3%	93.2%	92.5%
% of Patients satisfied with the time they had to wait for an appointment	0	0	N/A	89.9%	88.1%	87.0%

^{*} This is based on patients treated on this contract for their most recent course of treatment.

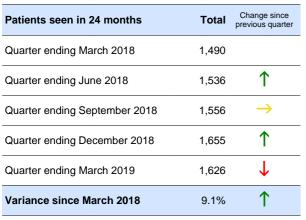


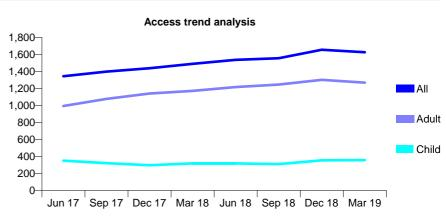
Q50 - Vital Signs At a Glance Contract Report for 137561/0001 - Year end March 2019

Name or company name	The Limes Dental Practice
Contract type name	GDS Contract
Purpose of contract	General
Contract start date	01/09/2011
Contract end date	

18/19 Contracted general activity (UDA)	3,877
Carry forward general activity (UDA)	73
18/19 Contracted orthodontic activity (UOA)	0
Carry forward orthodontic activity (UOA)	0
Baseline contract value	£124,774.10

ACCESS*

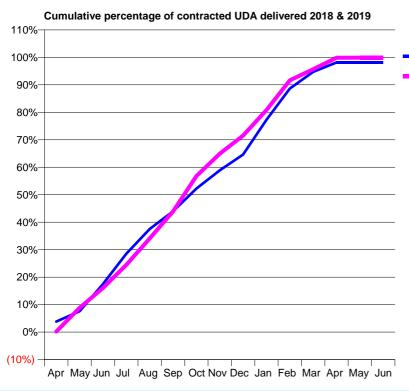




2018

2019

ACTIVITY



Adjusted Scheduled Activity (UDA)					
2018	2019				
148	8				
295	343				
678	623				
1,106	949				
1,455	1,322				
1,704	1,703				
2,025	2,201				
2,283	2,517				
2,505	2,772				
2,995	3,133				
3,436	3,552				
3,672	3,708				
3,804	3,871				
3,804	3,872				
3,804	3,872				
	2018 148 295 678 1,106 1,455 1,704 2,025 2,283 2,505 2,995 3,436 3,672 3,804 3,804				

	Quantity	Base Number	Contract	AT	Region	England
% of FP17s for the same patient ID Re-attending within 3 months - Children		598	3.3%	9.5%	12.3%	11.8%
% of FP17s for the same patient ID Re-attending within 3 months - Adults	149	1,779	8.4%	12.9%	15.9%	15.7%
% of FP17s for the same patient ID Re-attending between 3 & 9 months - Children	276	598	46.2%	63.1%	60.2%	58.9%
% of FP17s for the same patient ID Re-attending between 3 & 9 months - Adults	506	1,779	28.4%	54.4%	53.0%	50.8%
% of FP17s for Band 1 Urgent Courses	138	2,410	5.7%	7.4%	9.1%	9.1%
% of FP17s Relating to Free Repair or Replacements	41	2,410	1.7%	0.9%	1.0%	0.8%
% of FP17s Relating to Continuations	37	2,410	1.5%	0.9%	1.0%	0.9%
% of Patients satisfied with the dentistry they have received	0	0	N/A	93.3%	93.2%	92.5%
% of Patients satisfied with the time they had to wait for an appointment	0	0	N/A	89.9%	88.1%	87.0%

^{*} This is based on patients treated on this contract for their most recent course of treatment.

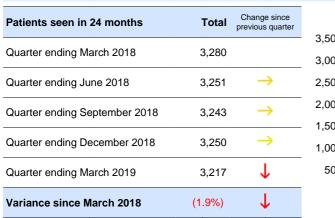


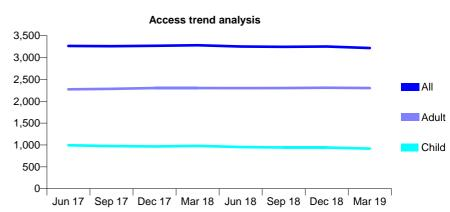
Q50 - Vital Signs At a Glance Contract Report for 139017/0001 - Year end March 2019

Name or company name	Bottesford Dental Practice
Contract type name	GDS Contract
Purpose of contract	General
Contract start date	01/06/2011
Contract end date	

18/19 Contracted general activity (UDA)	7,204
Carry forward general activity (UDA)	-144
18/19 Contracted orthodontic activity (UOA)	0
Carry forward orthodontic activity (UOA)	0
Baseline contract value	£228,646.07

ACCESS*

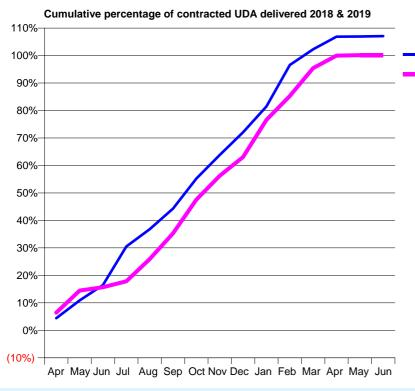




2018

2019

ACTIVITY



Adjusted Scheduled Activity (UDA)					
Month	2018	2019			
April	320	462			
May	784	1,042			
June	1,186	1,130			
July	2,198	1,286			
August	2,652	1,868			
September	3,189	2,541			
October	3,981	3,427			
November	4,599	4,052			
December	5,191	4,542			
January	5,870	5,516			
February	6,956	6,144			
March	7,367	6,872			
April	7,698	7,202			
May	7,702	7,214			
June	7,714	7,214			

	Quantity	Base Number	Contract	AT	Region	England
% of FP17s for the same patient ID Re-attending within 3 months - Children	53	1,168	4.5%	9.5%	12.3%	11.8%
% of FP17s for the same patient ID Re-attending within 3 months - Adults	205	2,354	8.7%	12.9%	15.9%	15.7%
% of FP17s for the same patient ID Re-attending between 3 & 9 months - Children	561	1,168	48.0%	63.1%	60.2%	58.9%
% of FP17s for the same patient ID Re-attending between 3 & 9 months - Adults	613	2,354	26.0%	54.4%	53.0%	50.8%
% of FP17s for Band 1 Urgent Courses	171	3,495	4.9%	7.4%	9.1%	9.1%
% of FP17s Relating to Free Repair or Replacements	41	3,495	1.2%	0.9%	1.0%	0.8%
% of FP17s Relating to Continuations	35	3,495	1.0%	0.9%	1.0%	0.9%
% of Patients satisfied with the dentistry they have received	1	1	N/A	93.3%	93.2%	92.5%
% of Patients satisfied with the time they had to wait for an appointment	1	1	N/A	89.9%	88.1%	87.0%

^{*} This is based on patients treated on this contract for their most recent course of treatment.

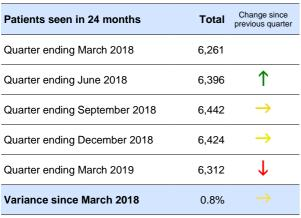


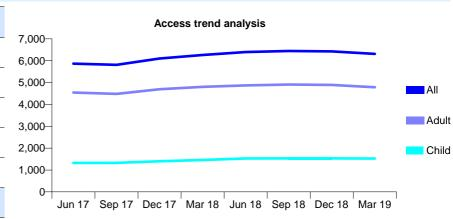
Q50 - Vital Signs At a Glance Contract Report for 139300/0001 - Year end March 2019

Name or company name	Grassington Dental Care Ltd
Contract type name	GDS Contract
Purpose of contract	General
Contract start date	01/07/2014
Contract end date	

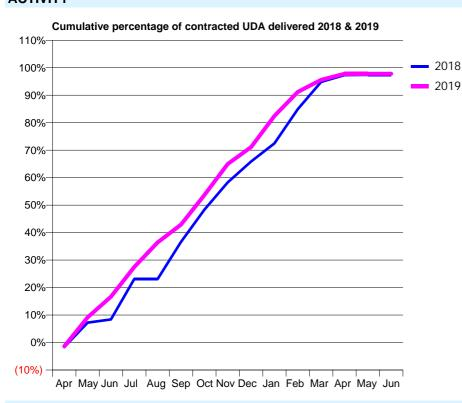
18/19 Contracted general activity (UDA)	16,308
Carry forward general activity (UDA)	424
18/19 Contracted orthodontic activity (UOA)	0
Carry forward orthodontic activity (UOA)	0
Baseline contract value	£447,896.21

ACCESS*





ACTIVITY



	Adjusted Scheduled Acti	vity (UDA)
Month	2018	2019
April	-274	-226
May	1,182	1,494
June	1,371	2,721
July	3,772	4,486
August	3,772	5,944
September	5,975	7,000
October	7,882	8,754
November	9,507	10,596
December	10,743	11,592
January	11,819	13,447
February	13,850	14,873
March	15,464	15,589
April	15,871	15,948
May	15,884	15,948
June	15,884	15,951

QUALITY						
	Quantity	Base Number	Contract	AT	Region	England
% of FP17s for the same patient ID Re-attending within 3 months - Children	158	2,508	6.3%	9.5%	12.3%	11.8%
% of FP17s for the same patient ID Re-attending within 3 months - Adults	1,028	6,942	14.8%	12.9%	15.9%	15.7%
% of FP17s for the same patient ID Re-attending between 3 & 9 months - Children	1,729	2,508	68.9%	63.1%	60.2%	58.9%
% of FP17s for the same patient ID Re-attending between 3 & 9 months - Adults	3,971	6,942	57.2%	54.4%	53.0%	50.8%
% of FP17s for Band 1 Urgent Courses	846	9,434	9.0%	7.4%	9.1%	9.1%
% of FP17s Relating to Free Repair or Replacements	72	9,434	0.8%	0.9%	1.0%	0.8%
% of FP17s Relating to Continuations	168	9,434	1.8%	0.9%	1.0%	0.9%
% of Patients satisfied with the dentistry they have received	2	2	N/A	93.3%	93.2%	92.5%
% of Patients satisfied with the time they had to wait for an appointment	2	2	N/A	89.9%	88.1%	87.0%

^{*} This is based on patients treated on this contract for their most recent course of treatment.



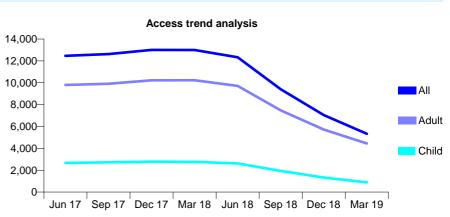
Q50 - Vital Signs At a Glance Contract Report for 142921/0001 - Year end March 2019

Name or company name	Andrew Burnell
Contract type name	PDS Contract
Purpose of contract	General
Contract start date	01/06/2010
Contract end date	31/05/2018

18/19 Contracted general activity (UDA)	6,033
Carry forward general activity (UDA)	0
18/19 Contracted orthodontic activity (UOA)	0
Carry forward orthodontic activity (UOA)	0
Baseline contract value	£219,271.58

ACCESS*

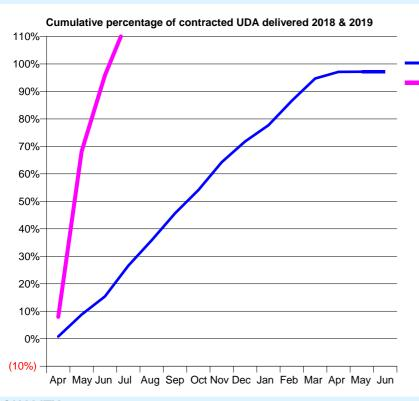




2018

2019

ACTIVITY



	Adjusted Scheduled Acti	vity (UDA)
Month	2018	2019
April	296	481
May	3,183	4,113
June	5,570	5,782
July	9,622	7,031
August	12,967	7,450
September	16,509	7,649
October	19,583	7,756
November	23,261	7,819
December	25,979	7,819
January	28,128	7,822
February	31,346	7,837
March	34,276	7,837
April	35,154	7,838
May	35,178	7,838
June	35,181	7,838
·	·	

QUALITY

COLLIT						
	Quantity	Base Number	Contract	AT	Region	England
% of FP17s for the same patient ID Re-attending within 3 months - Children	65	680	9.6%	9.5%	12.3%	11.8%
% of FP17s for the same patient ID Re-attending within 3 months - Adults	579	2,622	22.1%	12.9%	15.9%	15.7%
% of FP17s for the same patient ID Re-attending between 3 & 9 months - Children	291	680	42.8%	63.1%	60.2%	58.9%
% of FP17s for the same patient ID Re-attending between 3 & 9 months - Adults	840	2,622	32.0%	54.4%	53.0%	50.8%
% of FP17s for Band 1 Urgent Courses	671	2,943	22.8%	7.4%	9.1%	9.1%
% of FP17s Relating to Free Repair or Replacements	16	2,943	0.5%	0.9%	1.0%	0.8%
% of FP17s Relating to Continuations	42	2,943	1.4%	0.9%	1.0%	0.9%
% of Patients satisfied with the dentistry they have received	0	1	N/A	93.3%	93.2%	92.5%
% of Patients satisfied with the time they had to wait for an appointment	0	1	N/A	89.9%	88.1%	87.0%

^{*} This is based on patients treated on this contract for their most recent course of treatment.

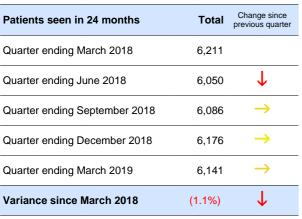


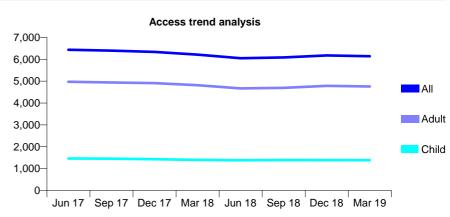
Q50 - Vital Signs At a Glance Contract Report for 143332/0001 - Year end March 2019

Name or company name	Cleethorpes Dental Practice Limited
Contract type name	GDS Contract
Purpose of contract	General
Contract start date	01/07/2012
Contract end date	

18/19 Contracted general activity (UDA)	21,404
Carry forward general activity (UDA)	0
18/19 Contracted orthodontic activity (UOA)	0
Carry forward orthodontic activity (UOA)	0
Baseline contract value	£721,328.88

ACCESS*

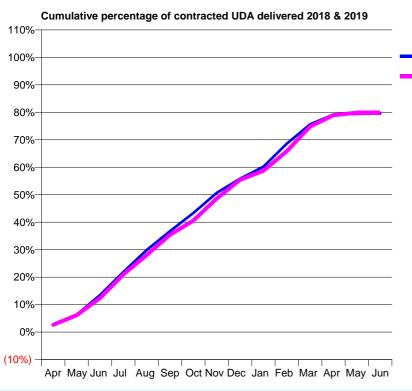




2018

2019

ACTIVITY



	Adjusted Scheduled Activity (UDA)		
Month	2018	2019	
April	559	568	
May	1,347	1,318	
June	2,887	2,648	
July	4,679	4,491	
August	6,401	6,009	
September	7,863	7,582	
October	9,281	8,693	
November	10,850	10,414	
December	11,952	11,864	
January	12,890	12,569	
February	14,683	14,096	
March	16,181	16,015	
April	16,953	16,902	
May	16,998	17,093	
June	17,022	17,093	

46.1						
	Quantity	Base Number	Contract	AT	Region	England
% of FP17s for the same patient ID Re-attending within 3 months - Children	110	1,909	5.8%	9.5%	12.3%	11.8%
% of FP17s for the same patient ID Re-attending within 3 months - Adults	789	6,106	12.9%	12.9%	15.9%	15.7%
% of FP17s for the same patient ID Re-attending between 3 & 9 months - Children	1,077	1,909	56.4%	63.1%	60.2%	58.9%
% of FP17s for the same patient ID Re-attending between 3 & 9 months - Adults	3,130	6,106	51.3%	54.4%	53.0%	50.8%
% of FP17s for Band 1 Urgent Courses	268	8,081	3.3%	7.4%	9.1%	9.1%
% of FP17s Relating to Free Repair or Replacements	117	8,081	1.4%	0.9%	1.0%	0.8%
% of FP17s Relating to Continuations	79	8,081	1.0%	0.9%	1.0%	0.9%
% of Patients satisfied with the dentistry they have received	1	1	N/A	93.3%	93.2%	92.5%
% of Patients satisfied with the time they had to wait for an appointment	1	1	N/A	89.9%	88.1%	87.0%

^{*} This is based on patients treated on this contract for their most recent course of treatment.



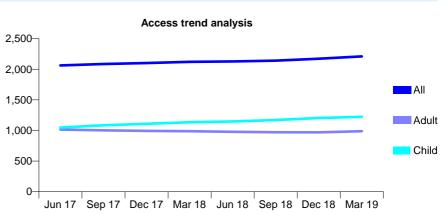
Q50 - Vital Signs At a Glance Contract Report for 143464/0001 - Year end March 2019

Name or company name	The Dental Health Practice Ltd.
Contract type name	GDS Contract
Purpose of contract	General and Orthodontic
Contract start date	01/01/2009
Contract end date	

18/19 Contracted general activity (UDA)	5,931
Carry forward general activity (UDA)	0
18/19 Contracted orthodontic activity (UOA)	585
Carry forward orthodontic activity (UOA)	0
Baseline contract value	£229,241.79

ACCESS*

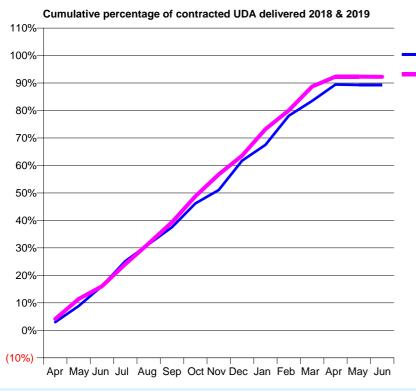




2018

2019

ACTIVITY



Adjusted Scheduled Activity (UDA)			
Month	2018	2019	
April	177	244	
May	524	677	
June	955	950	
July	1,493	1,430	
August	1,859	1,875	
September	2,226	2,336	
October	2,738	2,893	
November	3,029	3,366	
December	3,661	3,770	
January	4,004	4,341	
February	4,631	4,747	
March	4,951	5,261	
April	5,304	5,474	
May	5,295	5,474	
June	5,295	5,471	

	Quantity	Base Number	Contract	AT	Region	England
% of FP17s for the same patient ID Re-attending within 3 months - Children	144	2,083	6.9%	9.5%	12.3%	11.8%
% of FP17s for the same patient ID Re-attending within 3 months - Adults	154	1,404	11.0%	12.9%	15.9%	15.7%
% of FP17s for the same patient ID Re-attending between 3 & 9 months - Children	1,385	2,083	66.5%	63.1%	60.2%	58.9%
% of FP17s for the same patient ID Re-attending between 3 & 9 months - Adults	837	1,404	59.6%	54.4%	53.0%	50.8%
% of FP17s for Band 1 Urgent Courses	106	3,307	3.2%	7.4%	9.1%	9.1%
% of FP17s Relating to Free Repair or Replacements	17	3,307	0.5%	0.9%	1.0%	0.8%
% of FP17s Relating to Continuations	8	3,307	0.2%	0.9%	1.0%	0.9%
% of Patients satisfied with the dentistry they have received	0	0	N/A	93.3%	93.2%	92.5%
% of Patients satisfied with the time they had to wait for an appointment	0	0	N/A	89.9%	88.1%	87.0%

^{*} This is based on patients treated on this contract for their most recent course of treatment.

Figures in italics indicate the base number of FP17s or Patient Questionnaire responses are less than 100. N/A is shown where the base number of responses is less than 10 during the period. % is calculated as Quantity/Base number*100

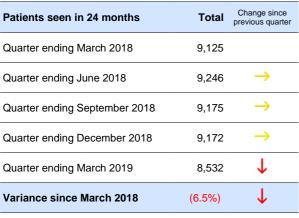


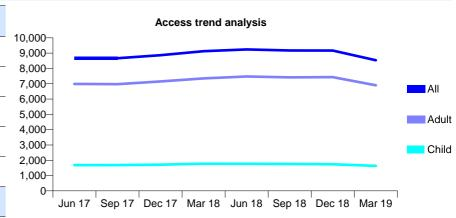
Q50 - Vital Signs At a Glance Contract Report for 143782/0001 - Year end March 2019

Name or company name	Mr R Sharma
Contract type name	GDS Contract
Purpose of contract	General
Contract start date	01/04/2013
Contract end date	

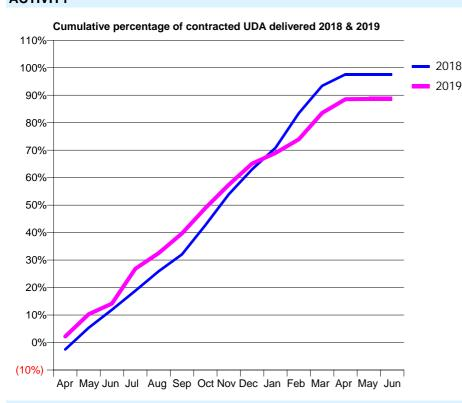
18/19 Contracted general activity (UDA)	23,860
Carry forward general activity (UDA)	345
18/19 Contracted orthodontic activity (UOA)	0
Carry forward orthodontic activity (UOA)	0
Baseline contract value	£764,351.18

ACCESS*





ACTIVITY



	Adjusted Scheduled Activ	vity (UDA)
Month	2018	2019
April	-604	525
May	1,275	2,455
June	2,845	3,386
July	4,496	6,400
August	6,187	7,768
September	7,650	9,473
October	10,194	11,676
November	12,862	13,696
December	15,035	15,530
January	16,891	16,450
February	19,911	17,645
March	22,289	19,931
April	23,282	21,127
May	23,286	21,147
June	23,286	21,147

QUALITY Quantity **Base Number** Contract ΑT Region **England** 4.4% 9.5% 12.3% % of FP17s for the same patient ID Re-attending within 3 months - Children 11.8% 80 1,817 % of FP17s for the same patient ID Re-attending within 3 months - Adults 862 7,379 11.7% 12.9% 15.9% 15.7% % of FP17s for the same patient ID Re-attending between 3 $\&\,9$ months - Children 808 1,817 44.5% 63.1% 60.2% 58.9% 53.0% % of FP17s for the same patient ID Re-attending between 3 & 9 months - Adults 34.2% 54.4% 50.8% 2,520 7,379 % of FP17s for Band 1 Urgent Courses 889 9,325 9.5% 7.4% 9.1% 9.1% % of FP17s Relating to Free Repair or Replacements 71 0.9% 0.8% 9,325 0.8% 1.0% % of FP17s Relating to Continuations 133 9.325 1.4% 0.9% 1.0% 0.9% % of Patients satisfied with the dentistry they have received N/A 93.3% 93.2% 92.5% 6 6 % of Patients satisfied with the time they had to wait for an appointment 6 N/A 89.9% 88.1% 87.0%

^{*} This is based on patients treated on this contract for their most recent course of treatment.



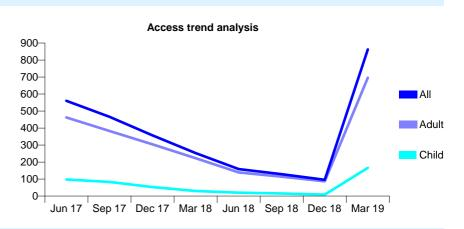
Q50 - Vital Signs At a Glance Contract Report for 143782/0002 - Year end March 2019

Name or company name	Mr R Sharma
Contract type name	GDS Contract
Purpose of contract	General
Contract start date	01/04/2013
Contract end date	

18/19 Contracted general activity (UDA)	2,446
Carry forward general activity (UDA)	0
18/19 Contracted orthodontic activity (UOA)	0
Carry forward orthodontic activity (UOA)	0
Baseline contract value	£67,088.98

ACCESS*

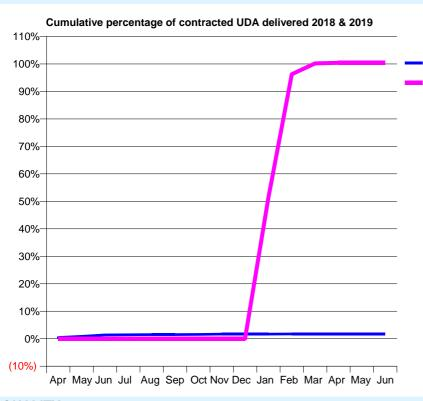
Patients seen in 24 months	Total	Change since previous quarter
Quarter ending March 2018	253	
Quarter ending June 2018	159	\
Quarter ending September 2018	129	\downarrow
Quarter ending December 2018	96	→
Quarter ending March 2019	862	1
Variance since March 2018	240.7%	1



2018

2019

ACTIVITY



Adjusted Scheduled Activity (UDA)					
Month		2018	2019		
April		11	0		
May		21	0		
June		34	0		
July		35	0		
August		37	0		
September		37	0		
October	,	38	0		
November		41	0		
December		41	0		
January		41	1,257		
February		42	2,355		
March	,	42	2,451		
April		42	2,456		
May		42	2,456		
June		42	2,456		

QUALITY

	Quantity	Base Number	Contract	AT	Region	England
% of FP17s for the same patient ID Re-attending within 3 months - Children	2	179	1.1%	9.5%	12.3%	11.8%
% of FP17s for the same patient ID Re-attending within 3 months - Adults	14	811	1.7%	12.9%	15.9%	15.7%
% of FP17s for the same patient ID Re-attending between 3 & 9 months - Children	0	179	0.0%	63.1%	60.2%	58.9%
% of FP17s for the same patient ID Re-attending between 3 & 9 months - Adults	0	811	0.0%	54.4%	53.0%	50.8%
% of FP17s for Band 1 Urgent Courses	83	994	8.4%	7.4%	9.1%	9.1%
% of FP17s Relating to Free Repair or Replacements	3	994	0.3%	0.9%	1.0%	0.8%
% of FP17s Relating to Continuations	9	994	0.9%	0.9%	1.0%	0.9%
% of Patients satisfied with the dentistry they have received	1	1	N/A	93.3%	93.2%	92.5%
% of Patients satisfied with the time they had to wait for an appointment	1	1	N/A	89.9%	88.1%	87.0%

^{*} This is based on patients treated on this contract for their most recent course of treatment.

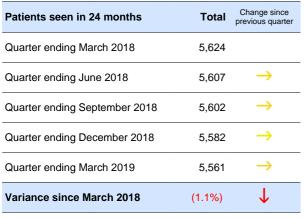


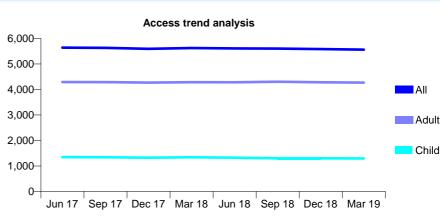
Q50 - Vital Signs At a Glance Contract Report for 145777/0001 - Year end March 2019

Name or company name	Burnby Lane Dental Practice
Contract type name	GDS Contract
Purpose of contract	General
Contract start date	28/03/2014
Contract end date	

18/19 Contracted general activity (UDA)	14,520
Carry forward general activity (UDA)	-2
18/19 Contracted orthodontic activity (UOA)	0
Carry forward orthodontic activity (UOA)	0
Baseline contract value	£424,341.05

ACCESS*

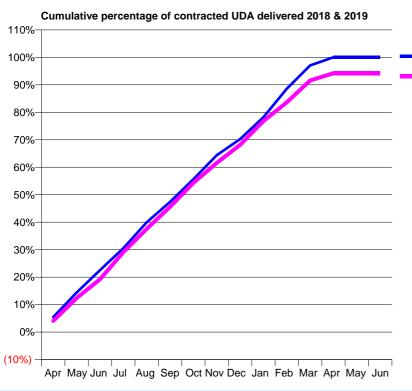




2018

2019

ACTIVITY



Adjusted Scheduled Activity (UDA)					
Month	2018	2019			
April	794	594			
May	2,090	1,800			
June	3,273	2,787			
July	4,435	4,224			
August	5,800	5,456			
September	6,877	6,617			
October	8,077	7,884			
November	9,345	8,940			
December	10,200	9,894			
January	11,354	11,155			
February	12,858	12,146			
March	14,092	13,298			
April	14,522	13,680			
May	14,521	13,680			
June	14,522	13,680			

	Quantity	Base Number	Contract	AT	Region	England
% of FP17s for the same patient ID Re-attending within 3 months - Children	78	2,096	3.7%	9.5%	12.3%	11.8%
% of FP17s for the same patient ID Re-attending within 3 months - Adults	688	5,718	12.0%	12.9%	15.9%	15.7%
% of FP17s for the same patient ID Re-attending between 3 & 9 months - Children	1,544	2,096	73.7%	63.1%	60.2%	58.9%
% of FP17s for the same patient ID Re-attending between 3 & 9 months - Adults	2,619	5,718	45.8%	54.4%	53.0%	50.8%
% of FP17s for Band 1 Urgent Courses	660	7,813	8.4%	7.4%	9.1%	9.1%
% of FP17s Relating to Free Repair or Replacements	127	7,813	1.6%	0.9%	1.0%	0.8%
% of FP17s Relating to Continuations	99	7,813	1.3%	0.9%	1.0%	0.9%
% of Patients satisfied with the dentistry they have received	6	6	N/A	93.3%	93.2%	92.5%
% of Patients satisfied with the time they had to wait for an appointment	6	6	N/A	89.9%	88.1%	87.0%

^{*} This is based on patients treated on this contract for their most recent course of treatment.



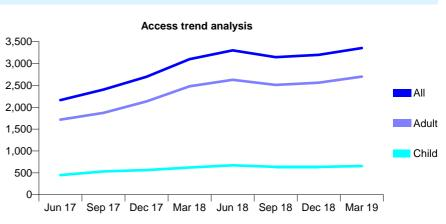
Q50 - Vital Signs At a Glance Contract Report for 146269/0001 - Year end March 2019

Name or company name	Ishak Practices Ltd
Contract type name	GDS Contract
Purpose of contract	General
<u> </u>	
	01/04/2011
Contract start date Contract end date	01/04/2011

18/19 Contracted general activity (UDA)	16,000
Carry forward general activity (UDA)	0
18/19 Contracted orthodontic activity (UOA)	0
Carry forward orthodontic activity (UOA)	0
Baseline contract value	£441,176.01

ACCESS*

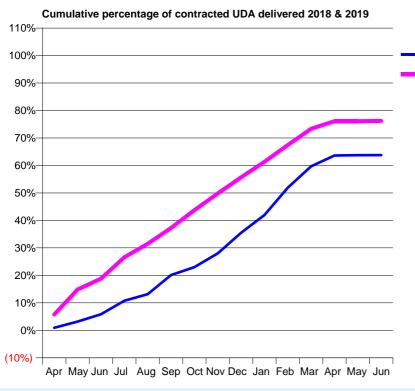




2018

2019

ACTIVITY



	Adjusted Scheduled Acti	vity (UDA)
Month	2018	2019
April	148	922
May	512	2,379
June	934	3,008
July	1,724	4,254
August	2,101	5,040
September	3,215	5,957
October	3,679	6,996
November	4,484	7,971
December	5,678	8,904
January	6,712	9,810
February	8,306	10,789
March	9,548	11,735
April	10,179	12,177
May	10,200	12,178
June	10,202	12,190

	Quantity	Base Number	Contract	AT	Region	England
% of FP17s for the same patient ID Re-attending within 3 months - Children	87	911	9.5%	9.5%	12.3%	11.8%
% of FP17s for the same patient ID Re-attending within 3 months - Adults	715	3,876	18.4%	12.9%	15.9%	15.7%
% of FP17s for the same patient ID Re-attending between 3 & 9 months - Children	403	911	44.2%	63.1%	60.2%	58.9%
% of FP17s for the same patient ID Re-attending between 3 & 9 months - Adults	1,609	3,876	41.5%	54.4%	53.0%	50.8%
% of FP17s for Band 1 Urgent Courses	626	4,711	13.3%	7.4%	9.1%	9.1%
% of FP17s Relating to Free Repair or Replacements	79	4,711	1.7%	0.9%	1.0%	0.8%
% of FP17s Relating to Continuations	141	4,711	3.0%	0.9%	1.0%	0.9%
% of Patients satisfied with the dentistry they have received	2	2	N/A	93.3%	93.2%	92.5%
% of Patients satisfied with the time they had to wait for an appointment	2	2	N/A	89.9%	88.1%	87.0%

^{*} This is based on patients treated on this contract for their most recent course of treatment.



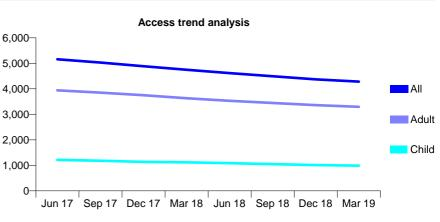
Q50 - Vital Signs At a Glance Contract Report for 146293/0001 - Year end March 2019

Name or company name	Willerby Dental Care
Contract type name	GDS Contract
Purpose of contract	General
Contract start date	01/04/2009
Contract end date	

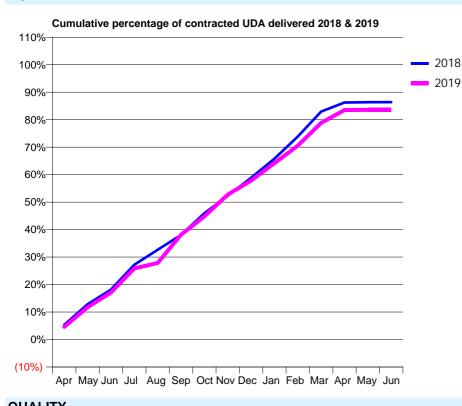
18/19 Contracted general activity (UDA)	12,500
Carry forward general activity (UDA)	0
18/19 Contracted orthodontic activity (UOA)	0
Carry forward orthodontic activity (UOA)	0
Baseline contract value	£410,164.99

ACCESS*





ACTIVITY



	Adjusted Scheduled Activ	vity (UDA)
Month	2018	2019
April	669	578
May	1,607	1,469
June	2,271	2,139
July	3,401	3,234
August	4,082	3,484
September	4,753	4,766
October	5,745	5,601
November	6,538	6,590
December	7,353	7,227
January	8,224	8,020
February	9,233	8,819
March	10,370	9,855
April	10,779	10,440
May	10,795	10,446
June	10,797	10,446

QUALITY Quantity **Base Number** Contract ΑT Region **England** 9.5% 12.3% % of FP17s for the same patient ID Re-attending within 3 months - Children 7.9% 11.8% 141 1,785 % of FP17s for the same patient ID Re-attending within 3 months - Adults 499 4,297 11.6% 12.9% 15.9% 15.7% % of FP17s for the same patient ID Re-attending between 3 $\&\,9$ months - Children 1,294 1,785 72.5% 63.1% 60.2% 58.9% 53.0% % of FP17s for the same patient ID Re-attending between 3 & 9 months - Adults 37.6% 54.4% 50.8% 1,616 4.297 % of FP17s for Band 1 Urgent Courses 508 6,132 8.3% 7.4% 9.1% 9.1% % of FP17s Relating to Free Repair or Replacements 21 0.9% 0.8% 6,132 0.3% 1.0% % of FP17s Relating to Continuations 70 6.132 1.1% 0.9% 1.0% 0.9% % of Patients satisfied with the dentistry they have received 4 4 N/A 93.3% 93.2% 92.5% % of Patients satisfied with the time they had to wait for an appointment 4 N/A 89.9% 88.1% 87.0%

^{*} This is based on patients treated on this contract for their most recent course of treatment.

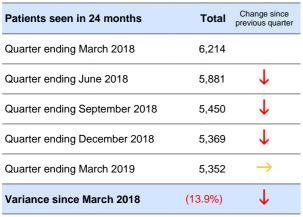


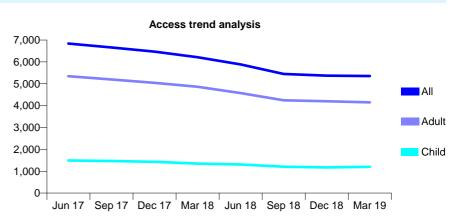
Q50 - Vital Signs At a Glance Contract Report for 148016/0001 - Year end March 2019

Name or company name	CROMWELL DENTAL PRACTICE LIMITED
Contract type name	GDS Contract
Purpose of contract	General
Contract start date	01/01/2008
Contract end date	

18/19 Contracted general activity (UDA)	18,271
Carry forward general activity (UDA)	0
18/19 Contracted orthodontic activity (UOA)	0
Carry forward orthodontic activity (UOA)	0
Baseline contract value	£553,481.99

ACCESS*

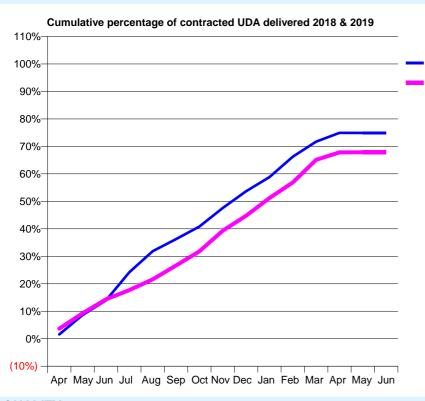




2018

2019

ACTIVITY



	Adjusted Scheduled Acti	vity (UDA)
Month	2018	2019
April	285	668
May	1,578	1,694
June	2,548	2,618
July	4,418	3,236
August	5,819	3,942
September	6,623	4,864
October	7,461	5,811
November	8,691	7,179
December	9,806	8,172
January	10,747	9,353
February	12,103	10,391
March	13,105	11,894
April	13,691	12,390
May	13,685	12,396
June	13,685	12,396

QUALITY

	Quantity	Base Number	Contract	AT	Region	England
% of FP17s for the same patient ID Re-attending within 3 months - Children	64	1,516	4.2%	9.5%	12.3%	11.8%
% of FP17s for the same patient ID Re-attending within 3 months - Adults	357	4,338	8.2%	12.9%	15.9%	15.7%
% of FP17s for the same patient ID Re-attending between 3 & 9 months - Children	615	1,516	40.6%	63.1%	60.2%	58.9%
% of FP17s for the same patient ID Re-attending between 3 & 9 months - Adults	1,218	4,338	28.1%	54.4%	53.0%	50.8%
% of FP17s for Band 1 Urgent Courses	370	5,834	6.3%	7.4%	9.1%	9.1%
% of FP17s Relating to Free Repair or Replacements	75	5,834	1.3%	0.9%	1.0%	0.8%
% of FP17s Relating to Continuations	76	5,834	1.3%	0.9%	1.0%	0.9%
% of Patients satisfied with the dentistry they have received	4	4	N/A	93.3%	93.2%	92.5%
% of Patients satisfied with the time they had to wait for an appointment	4	4	N/A	89.9%	88.1%	87.0%

^{*} This is based on patients treated on this contract for their most recent course of treatment.



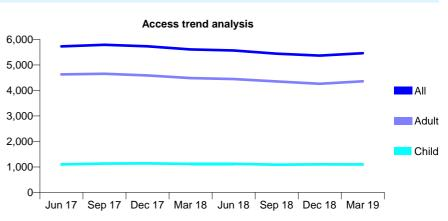
Q50 - Vital Signs At a Glance Contract Report for 149624/0001 - Year end March 2019

Name or company name	Alpha Dental Kirkbymoorside
Contract type name	GDS Contract
Purpose of contract	General
Contract start date	01/11/2011
Contract end date	

18/19 Contracted general activity (UDA)	13,809
Carry forward general activity (UDA)	165
18/19 Contracted orthodontic activity (UOA)	0
Carry forward orthodontic activity (UOA)	0
Baseline contract value	£345,521.87

ACCESS*

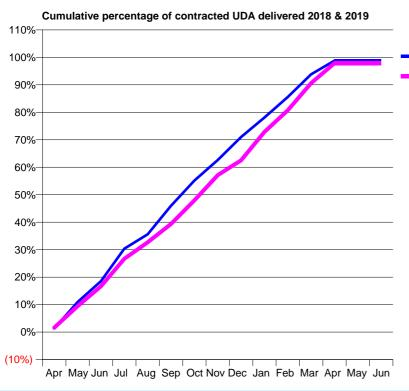




2018

2019

ACTIVITY



	Adjusted Scheduled Activ	ity (UDA)
Month	2018	2019
April	181	223
May	1,512	1,304
June	2,557	2,303
July	4,195	3,683
August	4,916	4,515
September	6,348	5,437
October	7,616	6,624
November	8,647	7,887
December	9,803	8,631
January	10,781	10,062
February	11,816	11,151
March	12,952	12,510
April	13,644	13,514
May	13,644	13,514
June	13,644	13,514

QUALITY

QO/LETT 1						
	Quantity	Base Number	Contract	AT	Region	England
% of FP17s for the same patient ID Re-attending within 3 months - Children	114	1,610	7.1%	9.5%	12.3%	11.8%
% of FP17s for the same patient ID Re-attending within 3 months - Adults	738	5,883	12.5%	12.9%	15.9%	15.7%
% of FP17s for the same patient ID Re-attending between 3 & 9 months - Children	903	1,610	56.1%	63.1%	60.2%	58.9%
% of FP17s for the same patient ID Re-attending between 3 & 9 months - Adults	2,982	5,883	50.7%	54.4%	53.0%	50.8%
% of FP17s for Band 1 Urgent Courses	316	6,599	4.8%	7.4%	9.1%	9.1%
% of FP17s Relating to Free Repair or Replacements	41	6,599	0.6%	0.9%	1.0%	0.8%
% of FP17s Relating to Continuations	94	6,599	1.4%	0.9%	1.0%	0.9%
% of Patients satisfied with the dentistry they have received	4	5	N/A	93.3%	93.2%	92.5%
% of Patients satisfied with the time they had to wait for an appointment	5	5	N/A	89.9%	88.1%	87.0%

^{*} This is based on patients treated on this contract for their most recent course of treatment.

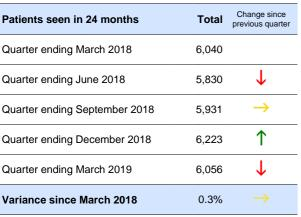


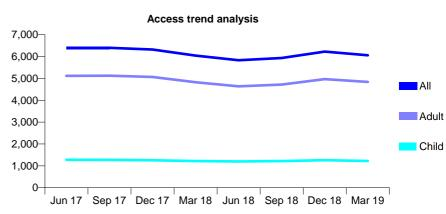
Q50 - Vital Signs At a Glance Contract Report for 149918/0001 - Year end March 2019

Name or company name	North Park Dental Practice	
Contract type name	GDS Contract	
Purpose of contract	General	
Contract start date	01/11/2008	
Contract end date		

18/19 Contracted general activity (UDA)	16,902
Carry forward general activity (UDA)	517
18/19 Contracted orthodontic activity (UOA)	0
Carry forward orthodontic activity (UOA)	0
Baseline contract value	£438,630.70

ACCESS*

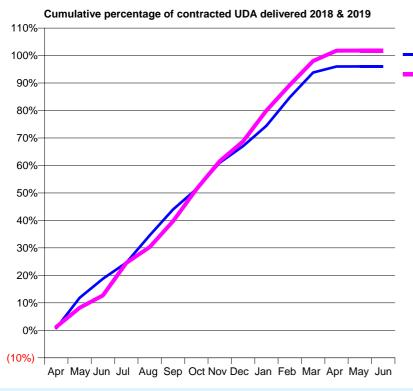




2018

2019

ACTIVITY



	Adjusted Scheduled Activi	ty (UDA)
Month	2018	2019
April	137	210
May	2,002	1,388
June	3,171	2,152
July	4,159	4,148
August	5,843	5,122
September	7,430	6,707
October	8,686	8,676
November	10,307	10,409
December	11,329	11,622
January	12,584	13,516
February	14,331	15,091
March	15,856	16,563
April	16,226	17,202
May	16,230	17,204
June	16,230	17,203

1						
	Quantity	Base Number	Contract	AT	Region	England
% of FP17s for the same patient ID Re-attending within 3 months - Children	214	2,138	10.0%	9.5%	12.3%	11.8%
% of FP17s for the same patient ID Re-attending within 3 months - Adults	1,217	7,903	15.4%	12.9%	15.9%	15.7%
% of FP17s for the same patient ID Re-attending between 3 & 9 months - Children	1,393	2,138	65.2%	63.1%	60.2%	58.9%
% of FP17s for the same patient ID Re-attending between 3 & 9 months - Adults	4,788	7,903	60.6%	54.4%	53.0%	50.8%
% of FP17s for Band 1 Urgent Courses	755	9,242	8.2%	7.4%	9.1%	9.1%
% of FP17s Relating to Free Repair or Replacements	199	9,242	2.2%	0.9%	1.0%	0.8%
% of FP17s Relating to Continuations	50	9,242	0.5%	0.9%	1.0%	0.9%
% of Patients satisfied with the dentistry they have received	20	21	95.2%	93.3%	93.2%	92.5%
% of Patients satisfied with the time they had to wait for an appointment	21	21	100.0%	89.9%	88.1%	87.0%

^{*} This is based on patients treated on this contract for their most recent course of treatment.

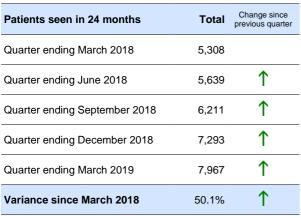


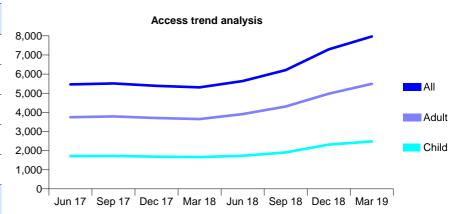
Q50 - Vital Signs At a Glance Contract Report for 150118/0001 - Year end March 2019

Name or company name	Alpha Dental Studio
Contract type name	GDS Contract
Purpose of contract	General
Contract start date	01/10/2008
Contract and date	

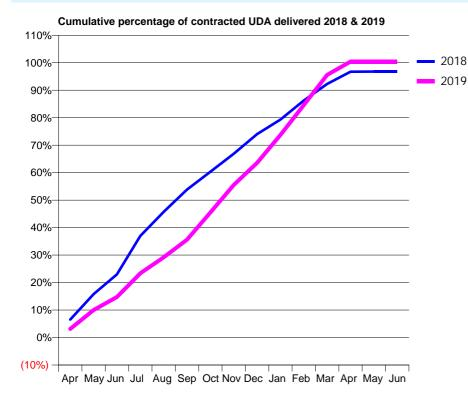
18/19 Contracted general activity (UDA)	21,500
Carry forward general activity (UDA)	0
18/19 Contracted orthodontic activity (UOA)	0
Carry forward orthodontic activity (UOA)	0
Baseline contract value	£582,531.72

ACCESS*





ACTIVITY



Adjusted Scheduled Activity (UDA)					
Month	2018	2019			
April	900	674			
May	2,172	2,154			
June	3,161	3,171			
July	5,085	5,026			
August	6,289	6,277			
September	7,403	7,659			
October	8,298	9,787			
November	9,195	11,941			
December	10,178	13,667			
January	10,906	15,849			
February	11,857	18,192			
March	12,687	20,548			
April	13,300	21,586			
May	13,307	21,586			
June	13,307	21,585			

QUALITY						
	Quantity	Base Number	Contract	AT	Region	England
% of FP17s for the same patient ID Re-attending within 3 months - Children	242	3,545	6.8%	9.5%	12.3%	11.8%
% of FP17s for the same patient ID Re-attending within 3 months - Adults	780	7,626	10.2%	12.9%	15.9%	15.7%
% of FP17s for the same patient ID Re-attending between 3 & 9 months - Children	1,411	3,545	39.8%	63.1%	60.2%	58.9%
% of FP17s for the same patient ID Re-attending between 3 & 9 months - Adults	3,056	7,626	40.1%	54.4%	53.0%	50.8%
% of FP17s for Band 1 Urgent Courses	442	10,415	4.2%	7.4%	9.1%	9.1%
% of FP17s Relating to Free Repair or Replacements	44	10,415	0.4%	0.9%	1.0%	0.8%
% of FP17s Relating to Continuations	174	10,415	1.7%	0.9%	1.0%	0.9%
% of Patients satisfied with the dentistry they have received	7	7	N/A	93.3%	93.2%	92.5%
% of Patients satisfied with the time they had to wait for an appointment	7	7	N/A	89.9%	88.1%	87.0%

^{*} This is based on patients treated on this contract for their most recent course of treatment.



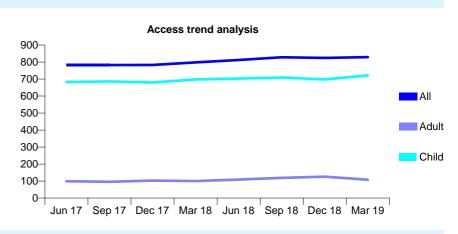
Q50 - Vital Signs At a Glance Contract Report for 150681/0001 - Year end March 2019

Name or company name	Leyburn Dental Practice Ltd
Contract type name	GDS Contract
Purpose of contract	General
Contract start date	01/06/2013
Contract end date	

18/19 Contracted general activity (UDA)	2,004
Carry forward general activity (UDA)	0
18/19 Contracted orthodontic activity (UOA)	0
Carry forward orthodontic activity (UOA)	0
Baseline contract value	£53,620.68

ACCESS*

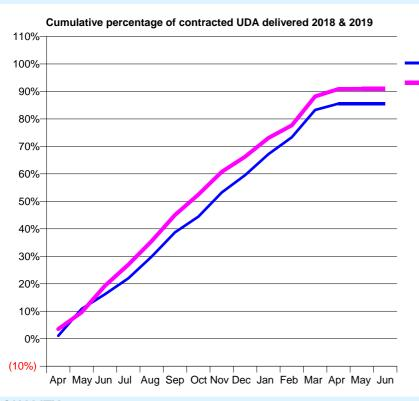
Patients seen in 24 months	Total	Change since previous quarter
Quarter ending March 2018	798	
Quarter ending June 2018	812	\rightarrow
Quarter ending September 2018	828	\rightarrow
Quarter ending December 2018	824	\rightarrow
Quarter ending March 2019	829	\rightarrow
Variance since March 2018	3.9%	1



2018

2019

ACTIVITY



	Adjusted Scheduled Activity (UDA)				
Month	2018	2019			
April	22	70			
May	228	193			
June	340	386			
July	462	540			
August	628	712			
September	814	902			
October	934	1,051			
November	1,119	1,217			
December	1,252	1,327			
January	1,413	1,464			
February	1,542	1,556			
March	1,751	1,767			
April	1,799	1,821			
May	1,799	1,822			
June	1,799	1,822			

QUALITY

	Quantity	Base Number	Contract	AT	Region	England
% of FP17s for the same patient ID Re-attending within 3 months - Children	173	1,401	12.3%	9.5%	12.3%	11.8%
% of FP17s for the same patient ID Re-attending within 3 months - Adults	0	1	0.0%	12.9%	15.9%	15.7%
% of FP17s for the same patient ID Re-attending between 3 & 9 months - Children	982	1,401	70.1%	63.1%	60.2%	58.9%
% of FP17s for the same patient ID Re-attending between 3 & 9 months - Adults	1	1	100.0%	54.4%	53.0%	50.8%
% of FP17s for Band 1 Urgent Courses	37	1,404	2.6%	7.4%	9.1%	9.1%
% of FP17s Relating to Free Repair or Replacements	0	1,404	0.0%	0.9%	1.0%	0.8%
% of FP17s Relating to Continuations	0	1,404	0.0%	0.9%	1.0%	0.9%
% of Patients satisfied with the dentistry they have received	0	0	N/A	93.3%	93.2%	92.5%
% of Patients satisfied with the time they had to wait for an appointment	0	0	N/A	89.9%	88.1%	87.0%

^{*} This is based on patients treated on this contract for their most recent course of treatment.

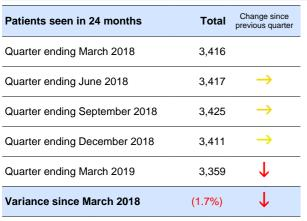


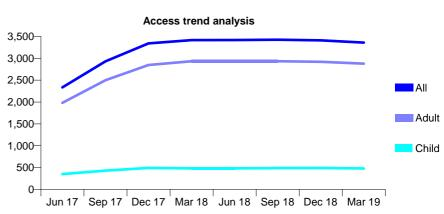
Q50 - Vital Signs At a Glance Contract Report for 151874/0001 - Year end March 2019

Name or company name	Miss Z Ishak
Contract type name	GDS Contract
Purpose of contract	General
Contract start date	01/10/2015
Contract end date	

18/19 Contracted general activity (UDA)	10,178
Carry forward general activity (UDA)	-71
18/19 Contracted orthodontic activity (UOA)	0
Carry forward orthodontic activity (UOA)	0
Baseline contract value	£322,298.29

ACCESS*

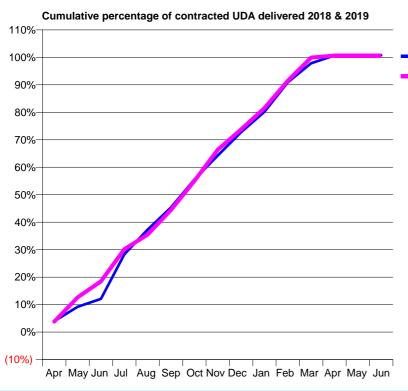




2018

2019

ACTIVITY



Adjusted Scheduled Activity (UDA)				
Month	2018	2019		
April	379	392		
May	874	1,287		
June	1,144	1,880		
July	2,678	3,069		
August	3,533	3,614		
September	4,292	4,527		
October	5,255	5,598		
November	6,080	6,756		
December	6,881	7,507		
January	7,586	8,296		
February	8,598	9,311		
March	9,256	10,168		
April	9,522	10,241		
May	9,529	10,242		
June	9,532	10,242		

407.						
	Quantity	Base Number	Contract	AT	Region	England
% of FP17s for the same patient ID Re-attending within 3 months - Children	63	913	6.9%	9.5%	12.3%	11.8%
% of FP17s for the same patient ID Re-attending within 3 months - Adults	481	5,028	9.6%	12.9%	15.9%	15.7%
% of FP17s for the same patient ID Re-attending between 3 & 9 months - Children	630	913	69.0%	63.1%	60.2%	58.9%
% of FP17s for the same patient ID Re-attending between 3 & 9 months - Adults	3,409	5,028	67.8%	54.4%	53.0%	50.8%
% of FP17s for Band 1 Urgent Courses	281	5,806	4.8%	7.4%	9.1%	9.1%
% of FP17s Relating to Free Repair or Replacements	15	5,806	0.3%	0.9%	1.0%	0.8%
% of FP17s Relating to Continuations	25	5,806	0.4%	0.9%	1.0%	0.9%
% of Patients satisfied with the dentistry they have received	3	3	N/A	93.3%	93.2%	92.5%
% of Patients satisfied with the time they had to wait for an appointment	3	3	N/A	89.9%	88.1%	87.0%

^{*} This is based on patients treated on this contract for their most recent course of treatment.



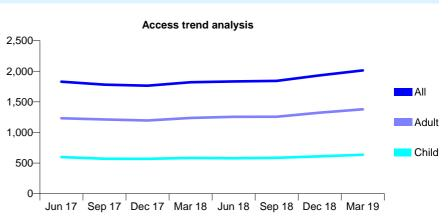
Q50 - Vital Signs At a Glance Contract Report for 152293/0001 - Year end March 2019

Name or company name	Winterton Dental Practice Limited
Contract type name	GDS Contract
Purpose of contract	General
Contract start date	01/06/2012
Contract end date	

18/19 Contracted general activity (UDA)	4,467
Carry forward general activity (UDA)	0
18/19 Contracted orthodontic activity (UOA)	0
Carry forward orthodontic activity (UOA)	0
Baseline contract value	£142,287.66

ACCESS*

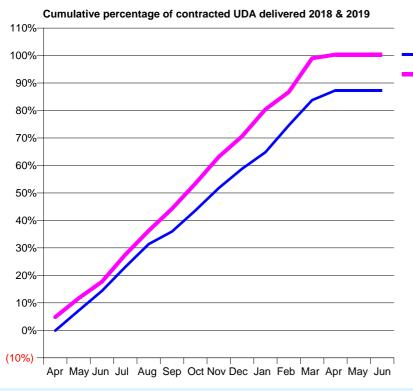




2018

2019

ACTIVITY



Adjusted Scheduled Activity (UDA)				
Month	2018	2019		
April	-6	216		
May	321	521		
June	642	791		
July	1,029	1,230		
August	1,402	1,619		
September	1,606	1,977		
October	1,948	2,386		
November	2,313	2,820		
December	2,626	3,154		
January	2,895	3,593		
February	3,331	3,875		
March	3,742	4,422		
April	3,901	4,482		
May	3,901	4,482		
June	3,901	4,482		

	Quantity	Base Number	Contract	AT	Region	England
% of FP17s for the same patient ID Re-attending within 3 months - Children	51	1,076	4.7%	9.5%	12.3%	11.8%
% of FP17s for the same patient ID Re-attending within 3 months - Adults	140	1,881	7.4%	12.9%	15.9%	15.7%
% of FP17s for the same patient ID Re-attending between 3 & 9 months - Children	754	1,076	70.1%	63.1%	60.2%	58.9%
% of FP17s for the same patient ID Re-attending between 3 & 9 months - Adults	961	1,881	51.1%	54.4%	53.0%	50.8%
% of FP17s for Band 1 Urgent Courses	168	2,893	5.8%	7.4%	9.1%	9.1%
% of FP17s Relating to Free Repair or Replacements	23	2,893	0.8%	0.9%	1.0%	0.8%
% of FP17s Relating to Continuations	14	2,893	0.5%	0.9%	1.0%	0.9%
% of Patients satisfied with the dentistry they have received	0	0	N/A	93.3%	93.2%	92.5%
% of Patients satisfied with the time they had to wait for an appointment	0	0	N/A	89.9%	88.1%	87.0%

^{*} This is based on patients treated on this contract for their most recent course of treatment.

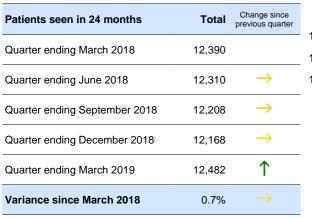


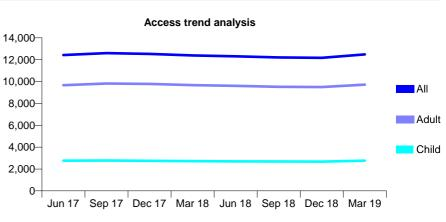
Q50 - Vital Signs At a Glance Contract Report for 152404/0001 - Year end March 2019

Name or company name	Wortley House Dental Practice
Contract type name	GDS Contract
Purpose of contract	General
Contract start date	01/11/2015
Contract and date	

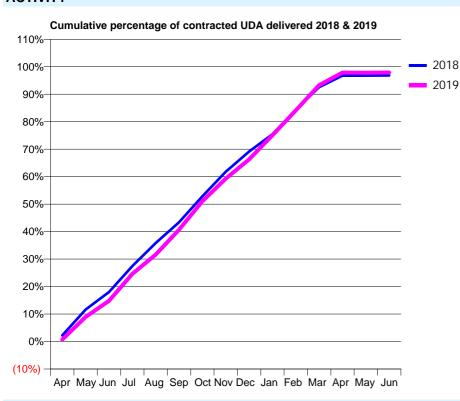
18/19 Contracted general activity (UDA)	30,321
Carry forward general activity (UDA)	969
18/19 Contracted orthodontic activity (UOA)	0
Carry forward orthodontic activity (UOA)	0
Baseline contract value	£897,930.74

ACCESS*





ACTIVITY



Adjusted Scheduled Activity (UDA)				
Month	2018	2019		
April	673	217		
May	3,530	2,717		
June	5,453	4,482		
July	8,324	7,459		
August	10,863	9,594		
September	13,151	12,333		
October	16,020	15,475		
November	18,732	17,971		
December	20,960	20,091		
January	22,874	22,763		
February	25,555	25,509		
March	28,070	28,290		
April	29,343	29,673		
May	29,337	29,659		
June	29,352	29,681		

QUALITY						
	Quantity	Base Number	Contract	AT	Region	England
% of FP17s for the same patient ID Re-attending within 3 months - Children	292	4,716	6.2%	9.5%	12.3%	11.8%
% of FP17s for the same patient ID Re-attending within 3 months - Adults	1,904	14,658	13.0%	12.9%	15.9%	15.7%
% of FP17s for the same patient ID Re-attending between 3 & 9 months - Children	3,276	4,716	69.5%	63.1%	60.2%	58.9%
% of FP17s for the same patient ID Re-attending between 3 & 9 months - Adults	8,836	14,658	60.3%	54.4%	53.0%	50.8%
% of FP17s for Band 1 Urgent Courses	1,398	18,204	7.7%	7.4%	9.1%	9.1%
% of FP17s Relating to Free Repair or Replacements	310	18,204	1.7%	0.9%	1.0%	0.8%
% of FP17s Relating to Continuations	120	18,204	0.7%	0.9%	1.0%	0.9%
% of Patients satisfied with the dentistry they have received	8	8	N/A	93.3%	93.2%	92.5%
% of Patients satisfied with the time they had to wait for an appointment	8	8	N/A	89.9%	88.1%	87.0%

^{*} This is based on patients treated on this contract for their most recent course of treatment.

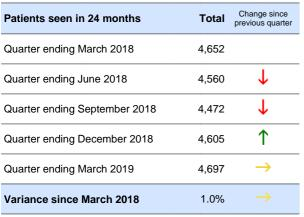


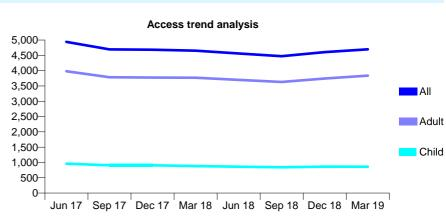
Q50 - Vital Signs At a Glance Contract Report for 155365/0002 - Year end March 2019

Name or company name	Ishak Practices Ltd	
Contract type name	GDS Contract	
Purpose of contract	General and Orthodontic	
Contract start date	01/06/2015	
Contract end date		

18/19 Contracted general activity (UDA)	17.246
Carry forward general activity (UDA)	
18/19 Contracted orthodontic activity (UOA)	756
Carry forward orthodontic activity (UOA)	8
Baseline contract value	£568,461.04

ACCESS*

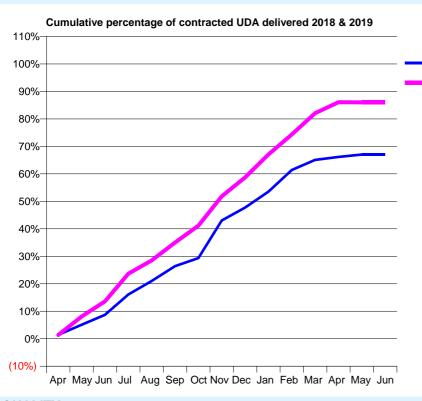




2018

2019

ACTIVITY



	Adjusted Scheduled Acti	vity (UDA)
Month	2018	2019
April	243	232
May	878	1,396
June	1,498	2,342
July	2,777	4,084
August	3,625	4,915
September	4,551	6,032
October	5,063	7,095
November	7,421	8,939
December	8,229	10,120
January	9,229	11,566
February	10,590	12,819
March	11,221	14,154
April	11,411	14,841
May	11,556	14,833
June	11,560	14,833

	Quantity	Base Number	Contract	AT	Region	England
% of FP17s for the same patient ID Re-attending within 3 months - Children	104	1,384	7.5%	9.5%	12.3%	11.8%
% of FP17s for the same patient ID Re-attending within 3 months - Adults	698	6,062	11.5%	12.9%	15.9%	15.7%
% of FP17s for the same patient ID Re-attending between 3 & 9 months - Children	898	1,384	64.9%	63.1%	60.2%	58.9%
% of FP17s for the same patient ID Re-attending between 3 & 9 months - Adults	3,825	6,062	63.1%	54.4%	53.0%	50.8%
% of FP17s for Band 1 Urgent Courses	402	7,462	5.4%	7.4%	9.1%	9.1%
% of FP17s Relating to Free Repair or Replacements	22	7,462	0.3%	0.9%	1.0%	0.8%
% of FP17s Relating to Continuations	58	7,462	0.8%	0.9%	1.0%	0.9%
% of Patients satisfied with the dentistry they have received	3	4	N/A	93.3%	93.2%	92.5%
% of Patients satisfied with the time they had to wait for an appointment	3	4	N/A	89.9%	88.1%	87.0%

^{*} This is based on patients treated on this contract for their most recent course of treatment.

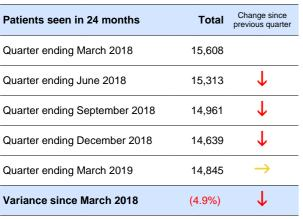


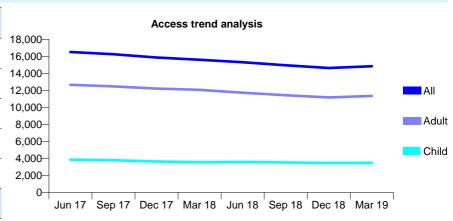
Q50 - Vital Signs At a Glance Contract Report for 156655/0001 - Year end March 2019

Name or company name	Burrell & Ubhi
Contract type name	GDS Contract
Purpose of contract	General
Contract start date	01/01/2013
Contract end date	

18/19 Contracted general activity (UDA)	45,300
Carry forward general activity (UDA)	0
18/19 Contracted orthodontic activity (UOA)	0
Carry forward orthodontic activity (UOA)	0
Baseline contract value	£1,207,982.15

ACCESS*

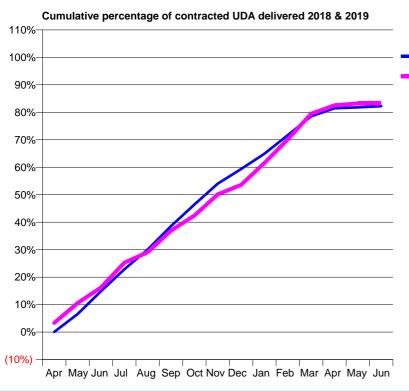




2018

2019

ACTIVITY



	Adjusted Scheduled Activ	vity (UDA)
Month	2018	2019
April	43	1,518
May	2,993	4,799
June	6,728	7,361
July	10,352	11,454
August	13,620	13,179
September	17,477	16,741
October	21,039	19,218
November	24,471	22,705
December	26,888	24,267
January	29,411	27,882
February	32,462	31,774
March	35,579	35,993
April	36,911	37,398
May	37,057	37,704
June	37,249	37,706

QUALITY

	Quantity	Base Number	Contract	AT	Region	England
% of FP17s for the same patient ID Re-attending within 3 months - Children	144	4,479	3.2%	9.5%	12.3%	11.8%
% of FP17s for the same patient ID Re-attending within 3 months - Adults	1,006	12,628	8.0%	12.9%	15.9%	15.7%
% of FP17s for the same patient ID Re-attending between 3 & 9 months - Children	2,432	4,479	54.3%	63.1%	60.2%	58.9%
% of FP17s for the same patient ID Re-attending between 3 & 9 months - Adults	4,283	12,628	33.9%	54.4%	53.0%	50.8%
% of FP17s for Band 1 Urgent Courses	123	16,969	0.7%	7.4%	9.1%	9.1%
% of FP17s Relating to Free Repair or Replacements	78	16,969	0.5%	0.9%	1.0%	0.8%
% of FP17s Relating to Continuations	245	16,969	1.4%	0.9%	1.0%	0.9%
% of Patients satisfied with the dentistry they have received	6	6	N/A	93.3%	93.2%	92.5%
% of Patients satisfied with the time they had to wait for an appointment	6	6	N/A	89.9%	88.1%	87.0%

^{*} This is based on patients treated on this contract for their most recent course of treatment.

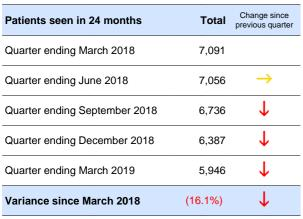


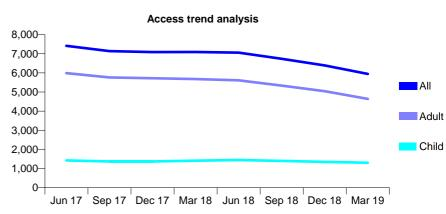
Q50 - Vital Signs At a Glance Contract Report for 157341/0001 - Year end March 2019

Name or company name	Freetown Way Surgery Limited	
Contract type name	GDS Contract	
Purpose of contract	General	
Contract start date	01/04/2013	
Contract end date		

18/19 Contracted general activity (UDA)	12,000
Carry forward general activity (UDA)	0
18/19 Contracted orthodontic activity (UOA)	0
Carry forward orthodontic activity (UOA)	0
Baseline contract value	£338,557.05

ACCESS*

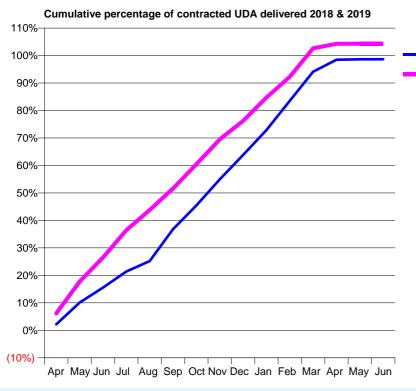




2018

2019

ACTIVITY



	Adjusted Scheduled Act	tivity (UDA)
Month	2018	2019
April	354	739
May	1,654	2,127
June	2,546	3,179
July	3,503	4,374
August	4,124	5,254
September	6,024	6,194
October	7,438	7,253
November	8,990	8,342
December	10,442	9,144
January	11,933	10,168
February	13,677	11,074
March	15,406	12,315
April	16,123	12,513
May	16,144	12,517
June	16,153	12,518

	Quantity	Base Number	Contract	AT	Region	England
% of FP17s for the same patient ID Re-attending within 3 months - Children	205	1,765	11.6%	9.5%	12.3%	11.8%
% of FP17s for the same patient ID Re-attending within 3 months - Adults	926	5,794	16.0%	12.9%	15.9%	15.7%
% of FP17s for the same patient ID Re-attending between 3 & 9 months - Children	947	1,765	53.7%	63.1%	60.2%	58.9%
% of FP17s for the same patient ID Re-attending between 3 & 9 months - Adults	3,319	5,794	57.3%	54.4%	53.0%	50.8%
% of FP17s for Band 1 Urgent Courses	1,430	7,311	19.6%	7.4%	9.1%	9.1%
% of FP17s Relating to Free Repair or Replacements	62	7,311	0.8%	0.9%	1.0%	0.8%
% of FP17s Relating to Continuations	0	7,311	0.0%	0.9%	1.0%	0.9%
% of Patients satisfied with the dentistry they have received	1	1	N/A	93.3%	93.2%	92.5%
% of Patients satisfied with the time they had to wait for an appointment	1	1	N/A	89.9%	88.1%	87.0%

^{*} This is based on patients treated on this contract for their most recent course of treatment.



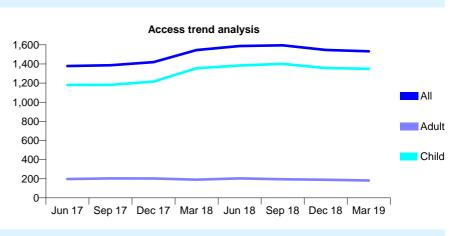
Q50 - Vital Signs At a Glance Contract Report for 158488/0001 - Year end March 2019

Name or company name	Bedale Dental Practice Ltd
Contract type name	GDS Contract
Purpose of contract	General and Orthodontic
Contract start date	01/02/2012
Contract end date	

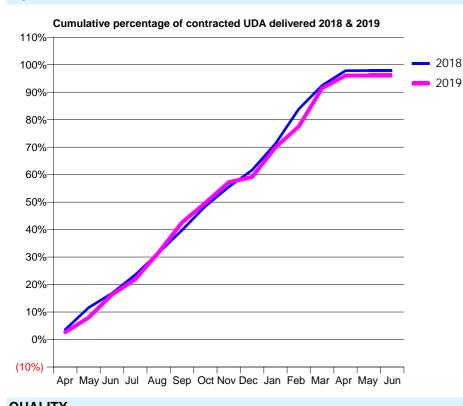
18/19 Contracted general activity (UDA)	3,500
Carry forward general activity (UDA)	75
18/19 Contracted orthodontic activity (UOA)	463
Carry forward orthodontic activity (UOA)	0
Baseline contract value	£121,365.04

ACCESS*

Patients seen in 24 months	Total	Change since previous quarter
Quarter ending March 2018	1,545	
Quarter ending June 2018	1,588	1
Quarter ending September 2018	1,595	\rightarrow
Quarter ending December 2018	1,547	1
Quarter ending March 2019	1,532	\rightarrow
Variance since March 2018	(0.8%)	\rightarrow



ACTIVITY



	Adjusted Scheduled Acti	vity (UDA)
Month	2018	2019
April	127	94
May	407	280
June	588	571
July	825	768
August	1,105	1,110
September	1,393	1,491
October	1,697	1,741
November	1,943	2,003
December	2,158	2,069
January	2,494	2,446
February	2,938	2,714
March	3,236	3,201
April	3,424	3,362
May	3,425	3,363
June	3,425	3,363

QUALITY						
	Quantity	Base Number	Contract	AT	Region	England
% of FP17s for the same patient ID Re-attending within 3 months - Children	360	2,663	13.5%	9.5%	12.3%	11.8%
% of FP17s for the same patient ID Re-attending within 3 months - Adults	10	94	10.6%	12.9%	15.9%	15.7%
% of FP17s for the same patient ID Re-attending between 3 & 9 months - Children	1,717	2,663	64.5%	63.1%	60.2%	58.9%
% of FP17s for the same patient ID Re-attending between 3 & 9 months - Adults	73	94	77.7%	54.4%	53.0%	50.8%
% of FP17s for Band 1 Urgent Courses	121	2,720	4.4%	7.4%	9.1%	9.1%
% of FP17s Relating to Free Repair or Replacements	1	2,720	0.0%	0.9%	1.0%	0.8%
% of FP17s Relating to Continuations	0	2,720	0.0%	0.9%	1.0%	0.9%
% of Patients satisfied with the dentistry they have received	1	1	N/A	93.3%	93.2%	92.5%
% of Patients satisfied with the time they had to wait for an appointment	0	1	N/A	89.9%	88.1%	87.0%

^{*} This is based on patients treated on this contract for their most recent course of treatment.

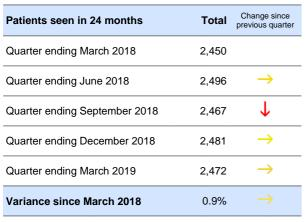


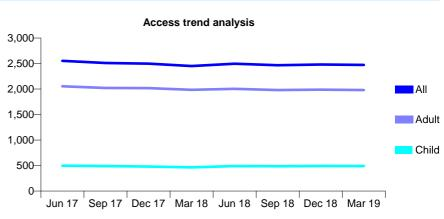
Q50 - Vital Signs At a Glance Contract Report for 159786/0001 - Year end March 2019

	A D D
Name or company name	A R Brosgill Ltd
Contract type name	GDS Contract
D	0
Purpose of contract	General
Contract start date	01/05/2008
Contract end date	

18/19 Contracted general activity (UDA)	6,650
Carry forward general activity (UDA)	0
18/19 Contracted orthodontic activity (UOA)	0
Carry forward orthodontic activity (UOA)	0
Baseline contract value	£231,933.23

ACCESS*

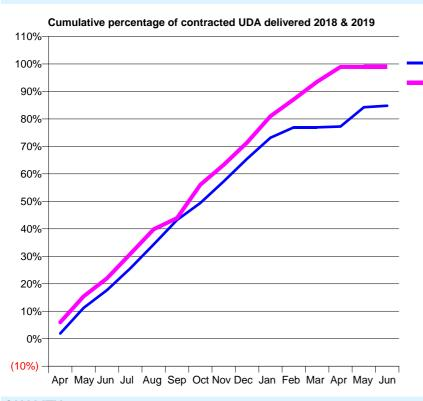




2018

2019

ACTIVITY



	Adjusted Scheduled Activity (UDA)				
Month	2018	2019			
April	127	397			
May	746	1,026			
June	1,173	1,462			
July	1,703	2,051			
August	2,282	2,650			
September	2,874	2,920			
October	3,285	3,727			
November	3,808	4,210			
December	4,354	4,747			
January	4,863	5,385			
February	5,116	5,793			
March	5,116	6,219			
April	5,135	6,578			
May	5,602	6,576			
June	5,640	6,575			

QUALITY

	Quantity	Base Number	Contract	AT	Region	England
% of FP17s for the same patient ID Re-attending within 3 months - Children	38	990	3.8%	9.5%	12.3%	11.8%
% of FP17s for the same patient ID Re-attending within 3 months - Adults	398	3,850	10.3%	12.9%	15.9%	15.7%
% of FP17s for the same patient ID Re-attending between 3 & 9 months - Children	733	990	74.0%	63.1%	60.2%	58.9%
% of FP17s for the same patient ID Re-attending between 3 & 9 months - Adults	2,790	3,850	72.5%	54.4%	53.0%	50.8%
% of FP17s for Band 1 Urgent Courses	194	4,326	4.5%	7.4%	9.1%	9.1%
% of FP17s Relating to Free Repair or Replacements	42	4,326	1.0%	0.9%	1.0%	0.8%
% of FP17s Relating to Continuations	11	4,326	0.3%	0.9%	1.0%	0.9%
% of Patients satisfied with the dentistry they have received	2	2	N/A	93.3%	93.2%	92.5%
% of Patients satisfied with the time they had to wait for an appointment	1	2	N/A	89.9%	88.1%	87.0%

^{*} This is based on patients treated on this contract for their most recent course of treatment.



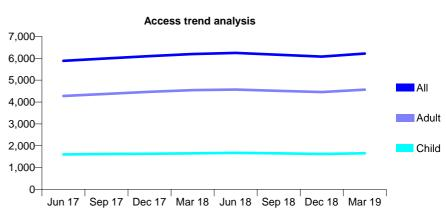
Q50 - Vital Signs At a Glance Contract Report for 161586/0001 - Year end March 2019

Name or company name	B & R Dental Care
Contract type name	GDS Contract
Purpose of contract	General
Contract start date	01/12/2015
Contract end date	

18/19 Contracted general activity (UDA)	16,800
Carry forward general activity (UDA)	-170
18/19 Contracted orthodontic activity (UOA)	0
Carry forward orthodontic activity (UOA)	0
Baseline contract value	£511,692.72

ACCESS*

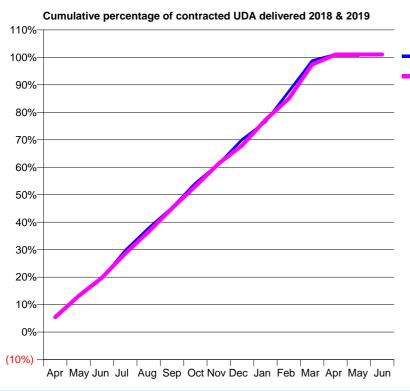




2018

2019

ACTIVITY



	Adjusted Scheduled Activity (UDA)				
Month	2018	2019			
April	971	913			
May	2,157	2,212			
June	3,278	3,329			
July	5,000	4,810			
August	6,371	6,151			
September	7,609	7,564			
October	9,101	8,920			
November	10,293	10,304			
December	11,768	11,411			
January	12,858	12,970			
February	14,717	14,274			
March	16,596	16,358			
April	16,980	16,969			
May	16,970	16,971			
June	16,970	16,973			

QO/LLITT						
	Quantity	Base Number	Contract	AT	Region	England
% of FP17s for the same patient ID Re-attending within 3 months - Children	211	3,047	6.9%	9.5%	12.3%	11.8%
% of FP17s for the same patient ID Re-attending within 3 months - Adults	401	5,232	7.7%	12.9%	15.9%	15.7%
% of FP17s for the same patient ID Re-attending between 3 & 9 months - Children	2,225	3,047	73.0%	63.1%	60.2%	58.9%
% of FP17s for the same patient ID Re-attending between 3 & 9 months - Adults	1,189	5,232	22.7%	54.4%	53.0%	50.8%
% of FP17s for Band 1 Urgent Courses	481	8,378	5.7%	7.4%	9.1%	9.1%
% of FP17s Relating to Free Repair or Replacements	46	8,378	0.5%	0.9%	1.0%	0.8%
% of FP17s Relating to Continuations	33	8,378	0.4%	0.9%	1.0%	0.9%
% of Patients satisfied with the dentistry they have received	3	4	N/A	93.3%	93.2%	92.5%
% of Patients satisfied with the time they had to wait for an appointment	4	4	N/A	89.9%	88.1%	87.0%

^{*} This is based on patients treated on this contract for their most recent course of treatment.

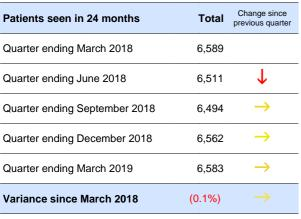


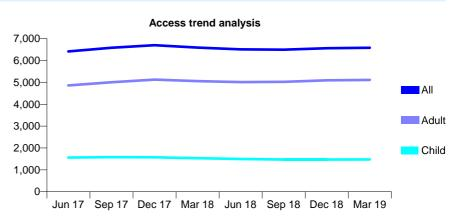
Q50 - Vital Signs At a Glance Contract Report for 161586/0002 - Year end March 2019

Name and a second	D 0 D D(-) 0
Name or company name	B & R Dental Care
Contract type name	GDS Contract
Purpose of contract	General
Contract start date	01/12/2015
Contract end date	

18/19 Contracted general activity (UDA)	16,800
Carry forward general activity (UDA)	-288
18/19 Contracted orthodontic activity (UOA)	0
Carry forward orthodontic activity (UOA)	0
Baseline contract value	£510,675.89

ACCESS*

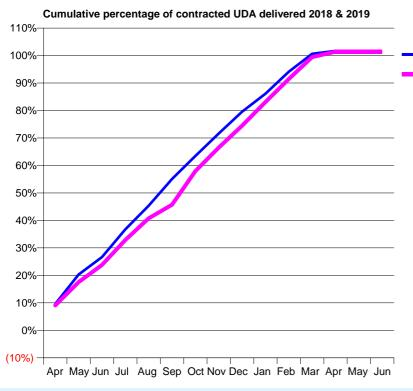




2018

2019

ACTIVITY



Adjusted Scheduled Activity (UDA				
Month	2018	2019		
April	1,613	1,528		
May	3,414	2,952		
June	4,475	3,992		
July	6,173	5,522		
August	7,621	6,847		
September	9,247	7,681		
October	10,659	9,732		
November	12,034	11,171		
December	13,366	12,509		
January	14,468	13,956		
February	15,813	15,363		
March	16,904	16,706		
April	17,086	17,031		
May	17,088	17,031		
June	17,088	17,031		

	Quantity	Base Number	Contract	AT	Region	England
% of FP17s for the same patient ID Re-attending within 3 months - Children	131	2,644	5.0%	9.5%	12.3%	11.8%
% of FP17s for the same patient ID Re-attending within 3 months - Adults	443	6,062	7.3%	12.9%	15.9%	15.7%
% of FP17s for the same patient ID Re-attending between 3 & 9 months - Children	1,870	2,644	70.7%	63.1%	60.2%	58.9%
% of FP17s for the same patient ID Re-attending between 3 & 9 months - Adults	1,284	6,062	21.2%	54.4%	53.0%	50.8%
% of FP17s for Band 1 Urgent Courses	531	8,820	6.0%	7.4%	9.1%	9.1%
% of FP17s Relating to Free Repair or Replacements	25	8,820	0.3%	0.9%	1.0%	0.8%
% of FP17s Relating to Continuations	58	8,820	0.7%	0.9%	1.0%	0.9%
% of Patients satisfied with the dentistry they have received	5	5	N/A	93.3%	93.2%	92.5%
% of Patients satisfied with the time they had to wait for an appointment	5	5	N/A	89.9%	88.1%	87.0%

^{*} This is based on patients treated on this contract for their most recent course of treatment.



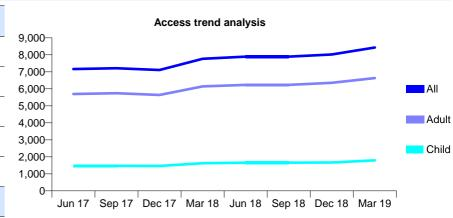
Q50 - Vital Signs At a Glance Contract Report for 161829/0001 - Year end March 2019

Name or company name	Exchange Street Practice Ltd
Contract type name	GDS Contract
Purpose of contract	General
Contract start date	01/04/2011
Contract and date	

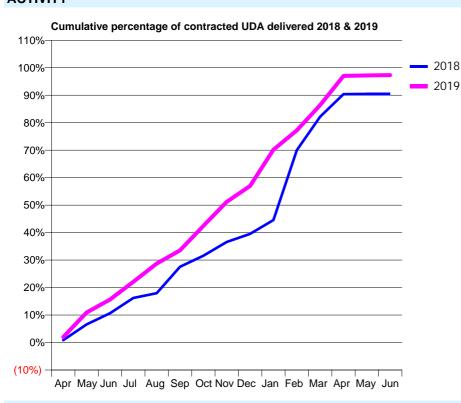
18/19 Contracted general activity (UDA)	21,484
Carry forward general activity (UDA)	0
18/19 Contracted orthodontic activity (UOA)	0
Carry forward orthodontic activity (UOA)	0
Baseline contract value	£674,944.15

ACCESS*





ACTIVITY



Adjusted Scheduled Activity (UD				
Month	2018	2019		
April	183	428		
May	1,421	2,351		
June	2,284	3,361		
July	3,479	4,749		
August	3,855	6,171		
September	5,921	7,204		
October	6,783	9,119		
November	7,862	11,006		
December	8,498	12,241		
January	9,575	15,077		
February	15,039	16,592		
March	17,654	18,556		
April	19,419	20,844		
May	19,432	20,882		
June	19,440	20,905		

QUALITY						
	Quantity	Base Number	Contract	AT	Region	England
% of FP17s for the same patient ID Re-attending within 3 months - Children	123	2,355	5.2%	9.5%	12.3%	11.8%
% of FP17s for the same patient ID Re-attending within 3 months - Adults	840	7,954	10.6%	12.9%	15.9%	15.7%
% of FP17s for the same patient ID Re-attending between 3 & 9 months - Children	1,324	2,355	56.2%	63.1%	60.2%	58.9%
% of FP17s for the same patient ID Re-attending between 3 & 9 months - Adults	3,861	7,954	48.5%	54.4%	53.0%	50.8%
% of FP17s for Band 1 Urgent Courses	702	9,828	7.1%	7.4%	9.1%	9.1%
% of FP17s Relating to Free Repair or Replacements	54	9,828	0.5%	0.9%	1.0%	0.8%
% of FP17s Relating to Continuations	94	9,828	1.0%	0.9%	1.0%	0.9%
% of Patients satisfied with the dentistry they have received	6	6	N/A	93.3%	93.2%	92.5%
% of Patients satisfied with the time they had to wait for an appointment	5	6	N/A	89.9%	88.1%	87.0%

^{*} This is based on patients treated on this contract for their most recent course of treatment.

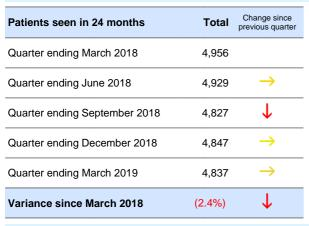


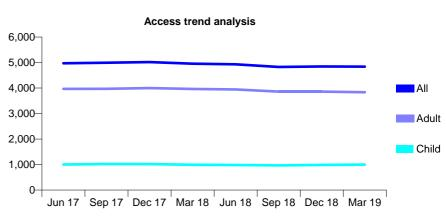
Q50 - Vital Signs At a Glance Contract Report for 163252/0001 - Year end March 2019

Name or company name	Alpha Dental Great Ayton
Contract type name	GDS Contract
Purpose of contract	General
Contract start date	01/04/2009
Contract end date	

18/19 Contracted general activity (UDA)	14,000
Carry forward general activity (UDA)	-273
18/19 Contracted orthodontic activity (UOA)	0
Carry forward orthodontic activity (UOA)	0
Baseline contract value	£372,327.64

ACCESS*

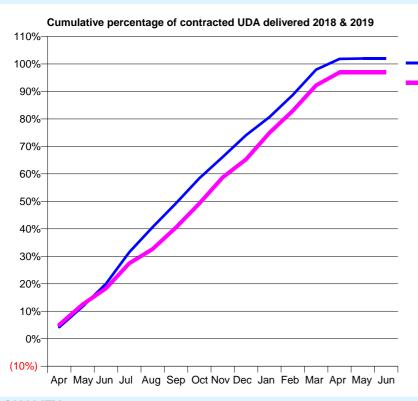




2018

2019

ACTIVITY



Adjusted Scheduled Activity (UDA				
Month	2018	2019		
April	590	711		
May	1,638	1,748		
June	2,799	2,564		
July	4,406	3,845		
August	5,689	4,576		
September	6,901	5,667		
October	8,176	6,893		
November	9,258	8,224		
December	10,369	9,136		
January	11,292	10,490		
February	12,417	11,613		
March	13,711	12,912		
April	14,254	13,567		
May	14,273	13,567		
June	14,273	13,567		

QUALITY

	Quantity	Base Number	Contract	AT	Region	England
% of FP17s for the same patient ID Re-attending within 3 months - Children	79	1,517	5.2%	9.5%	12.3%	11.8%
% of FP17s for the same patient ID Re-attending within 3 months - Adults	733	5,442	13.5%	12.9%	15.9%	15.7%
% of FP17s for the same patient ID Re-attending between 3 & 9 months - Children	914	1,517	60.3%	63.1%	60.2%	58.9%
% of FP17s for the same patient ID Re-attending between 3 & 9 months - Adults	2,784	5,442	51.2%	54.4%	53.0%	50.8%
% of FP17s for Band 1 Urgent Courses	376	6,325	5.9%	7.4%	9.1%	9.1%
% of FP17s Relating to Free Repair or Replacements	154	6,325	2.4%	0.9%	1.0%	0.8%
% of FP17s Relating to Continuations	84	6,325	1.3%	0.9%	1.0%	0.9%
% of Patients satisfied with the dentistry they have received	6	6	N/A	93.3%	93.2%	92.5%
% of Patients satisfied with the time they had to wait for an appointment	6	6	N/A	89.9%	88.1%	87.0%

^{*} This is based on patients treated on this contract for their most recent course of treatment.

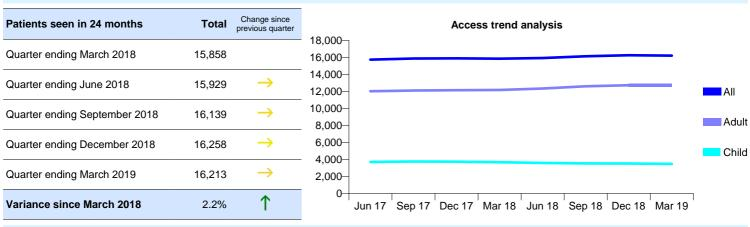


Q50 - Vital Signs At a Glance Contract Report for 163880/0001 - Year end March 2019

Name or company name	Lawrence Street Dental Practice Ltd
Contract type name	GDS Contract
Purpose of contract	General
Contract start date	01/03/2008
Contract end date	

18/19 Contracted general activity (UDA)	44,087
Carry forward general activity (UDA)	0
18/19 Contracted orthodontic activity (UOA)	0
Carry forward orthodontic activity (UOA)	0
Baseline contract value	£1,442,029.46

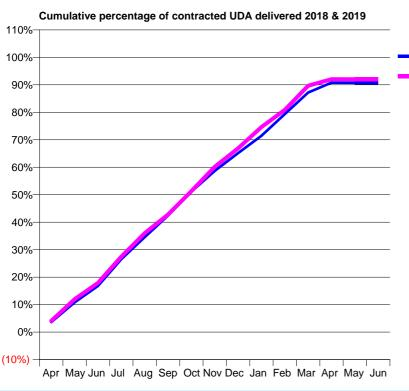
ACCESS*



2018

2019

ACTIVITY



Adjusted Scheduled Activity (UDA)					
2018	2019				
1,601	1,798				
4,777	5,291				
7,404	7,894				
11,702	12,121				
15,231	15,884				
18,690	18,868				
22,523	22,622				
25,862	26,535				
28,723	29,485				
31,501	32,904				
34,982	35,667				
38,439	39,529				
40,032	40,572				
40,015	40,567				
40,015	40,562				
	2018 1,601 4,777 7,404 11,702 15,231 18,690 22,523 25,862 28,723 31,501 34,982 38,439 40,032 40,015				

QUALITY

COALIT						
	Quantity	Base Number	Contract	AT	Region	England
% of FP17s for the same patient ID Re-attending within 3 months - Children	289	5,343	5.4%	9.5%	12.3%	11.8%
% of FP17s for the same patient ID Re-attending within 3 months - Adults	2,030	18,574	10.9%	12.9%	15.9%	15.7%
% of FP17s for the same patient ID Re-attending between 3 & 9 months - Children	3,455	5,343	64.7%	63.1%	60.2%	58.9%
% of FP17s for the same patient ID Re-attending between 3 & 9 months - Adults	11,449	18,574	61.6%	54.4%	53.0%	50.8%
% of FP17s for Band 1 Urgent Courses	1,730	23,592	7.3%	7.4%	9.1%	9.1%
% of FP17s Relating to Free Repair or Replacements	104	23,592	0.4%	0.9%	1.0%	0.8%
% of FP17s Relating to Continuations	169	23,592	0.7%	0.9%	1.0%	0.9%
% of Patients satisfied with the dentistry they have received	8	10	80.0%	93.3%	93.2%	92.5%
% of Patients satisfied with the time they had to wait for an appointment	9	10	90.0%	89.9%	88.1%	87.0%

^{*} This is based on patients treated on this contract for their most recent course of treatment.



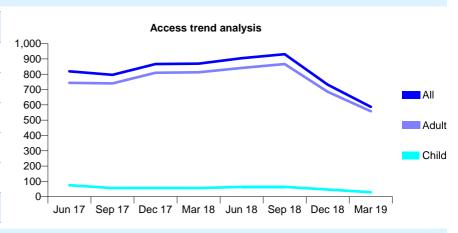
Q50 - Vital Signs At a Glance Contract Report for 163880/0002 - Year end March 2019

Name or company name	Lawrence Street Dental Practice Ltd
Contract type name	PDS Contract
Purpose of contract	General
Contract start date	01/06/2011
Contract end date	30/09/2018

19/10 Contracted general activity (LIDA)	2
18/19 Contracted general activity (UDA)	
Carry forward general activity (UDA)	0
18/19 Contracted orthodontic activity (UOA)	0
Carry forward orthodontic activity (UOA)	0
Baseline contract value	£36,771.53

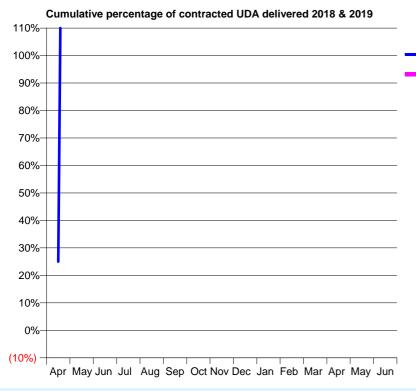
ACCESS*

Patients seen in 24 months	Total	Change since previous quarter
Quarter ending March 2018	869	
Quarter ending June 2018	905	1
Quarter ending September 2018	931	1
Quarter ending December 2018	732	1
Quarter ending March 2019	587	1
Variance since March 2018	(32.5%)	↓



2019

ACTIVITY



Adjusted Scheduled Activity (UDA)			
Month	2018	2019	
April	1	104	
May	38	264	
June	72	365	
July	168	510	
August	247	713	
September	458	861	
October	582	925	
November	738	925	
December	827	937	
January	1,014	937	
February	1,141	937	
March	1,266	937	
April	1,333	937	
May	1,333	937	
June	1,333	937	

	Quantity	Base Number	Contract	AT	Region	England
% of FP17s for the same patient ID Re-attending within 3 months - Children	1	108	0.9%	9.5%	12.3%	11.8%
% of FP17s for the same patient ID Re-attending within 3 months - Adults	16	668	2.4%	12.9%	15.9%	15.7%
% of FP17s for the same patient ID Re-attending between 3 & 9 months - Children	0	108	0.0%	63.1%	60.2%	58.9%
% of FP17s for the same patient ID Re-attending between 3 & 9 months - Adults	6	668	0.9%	54.4%	53.0%	50.8%
% of FP17s for Band 1 Urgent Courses	655	726	90.2%	7.4%	9.1%	9.1%
% of FP17s Relating to Free Repair or Replacements	0	726	0.0%	0.9%	1.0%	0.8%
% of FP17s Relating to Continuations	0	726	0.0%	0.9%	1.0%	0.9%
% of Patients satisfied with the dentistry they have received	0	0	N/A	93.3%	93.2%	92.5%
% of Patients satisfied with the time they had to wait for an appointment	0	0	N/A	89.9%	88.1%	87.0%

^{*} This is based on patients treated on this contract for their most recent course of treatment.

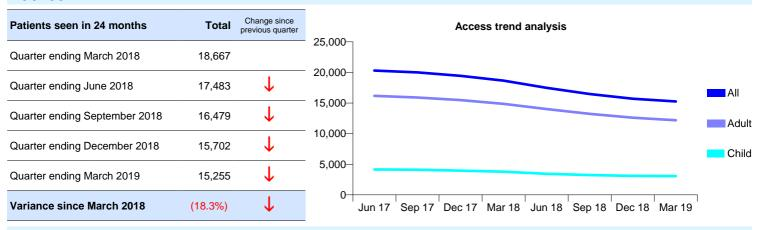


Q50 - Vital Signs At a Glance Contract Report for 163961/0001 - Year end March 2019

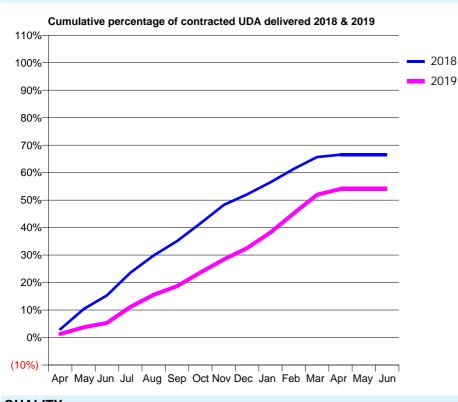
Name or company name	Pierce & Geddes Limited
Contract type name	GDS Contract
Purpose of contract	General
Contract start date	01/12/2008
Contract and date	

18/19 Contracted general activity (UDA)	65,063
Carry forward general activity (UDA)	0
18/19 Contracted orthodontic activity (UOA)	0
Carry forward orthodontic activity (UOA)	0
Baseline contract value	£2,040,355.24

ACCESS*



2019



	Adjusted Scheduled Act	ivity (UDA)
Month	2018	2019
April	1,950	839
May	6,732	2,428
June	9,993	3,468
July	15,333	7,228
August	19,433	10,121
September	22,815	12,149
October	27,020	15,400
November	31,383	18,480
December	33,884	21,184
January	36,741	24,878
February	39,940	29,422
March	42,734	33,817
April	43,288	35,192
May	43,286	35,182
June	43,283	35,174

QUALITY						
	Quantity	Base Number	Contract	AT	Region	England
% of FP17s for the same patient ID Re-attending within 3 months - Children	155	3,779	4.1%	9.5%	12.3%	11.8%
% of FP17s for the same patient ID Re-attending within 3 months - Adults	1,203	14,520	8.3%	12.9%	15.9%	15.7%
% of FP17s for the same patient ID Re-attending between 3 & 9 months - Children	1,808	3,779	47.8%	63.1%	60.2%	58.9%
% of FP17s for the same patient ID Re-attending between 3 & 9 months - Adults	7,330	14,520	50.5%	54.4%	53.0%	50.8%
% of FP17s for Band 1 Urgent Courses	1,269	18,671	6.8%	7.4%	9.1%	9.1%
% of FP17s Relating to Free Repair or Replacements	114	18,671	0.6%	0.9%	1.0%	0.8%
% of FP17s Relating to Continuations	149	18,671	0.8%	0.9%	1.0%	0.9%
% of Patients satisfied with the dentistry they have received	9	9	N/A	93.3%	93.2%	92.5%
% of Patients satisfied with the time they had to wait for an appointment	8	9	N/A	89.9%	88.1%	87.0%

^{*} This is based on patients treated on this contract for their most recent course of treatment.

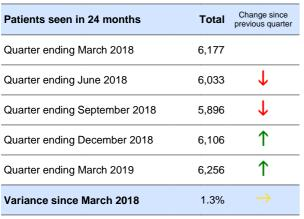


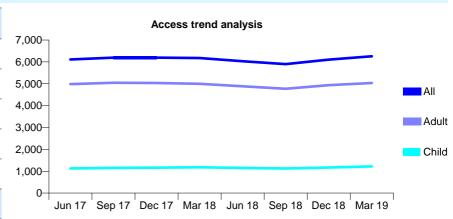
Q50 - Vital Signs At a Glance Contract Report for 164119/0001 - Year end March 2019

Name or company name	Filey Dental Care Centre Partnership
Contract type name	GDS Contract
Purpose of contract	General
Contract start date	24/08/2012
Contract end date	

18/19 Contracted general activity (UDA)	20,700
Carry forward general activity (UDA)	0
18/19 Contracted orthodontic activity (UOA)	0
Carry forward orthodontic activity (UOA)	0
Baseline contract value	£564,147.14

ACCESS*

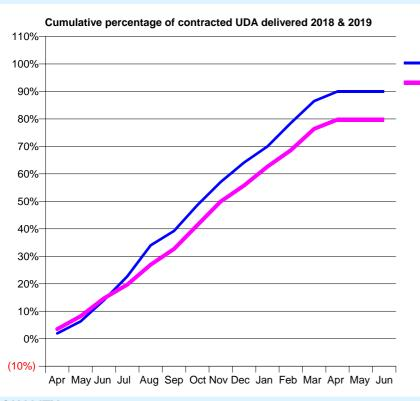




2018

2019

ACTIVITY



	Adjusted Scheduled Act	tivity (UDA)
Month	2018	2019
April	404	727
May	1,310	1,693
June	2,902	3,043
July	4,698	4,081
August	7,041	5,579
September	8,117	6,758
October	10,065	8,558
November	11,812	10,340
December	13,267	11,540
January	14,486	12,961
February	16,249	14,199
March	17,899	15,809
April	18,625	16,511
May	18,625	16,511
June	18,626	16,511

QUALITY

	Quantity	Base Number	Contract	AT	Region	England
% of FP17s for the same patient ID Re-attending within 3 months - Children	85	1,655	5.1%	9.5%	12.3%	11.8%
% of FP17s for the same patient ID Re-attending within 3 months - Adults	797	6,388	12.5%	12.9%	15.9%	15.7%
% of FP17s for the same patient ID Re-attending between 3 & 9 months - Children	1,030	1,655	62.2%	63.1%	60.2%	58.9%
% of FP17s for the same patient ID Re-attending between 3 & 9 months - Adults	2,444	6,388	38.3%	54.4%	53.0%	50.8%
% of FP17s for Band 1 Urgent Courses	663	8,045	8.2%	7.4%	9.1%	9.1%
% of FP17s Relating to Free Repair or Replacements	63	8,045	0.8%	0.9%	1.0%	0.8%
% of FP17s Relating to Continuations	109	8,045	1.4%	0.9%	1.0%	0.9%
% of Patients satisfied with the dentistry they have received	1	1	N/A	93.3%	93.2%	92.5%
% of Patients satisfied with the time they had to wait for an appointment	0	1	N/A	89.9%	88.1%	87.0%

^{*} This is based on patients treated on this contract for their most recent course of treatment.

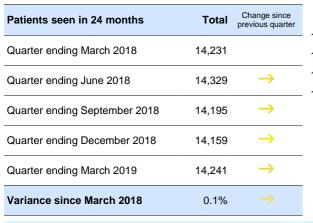


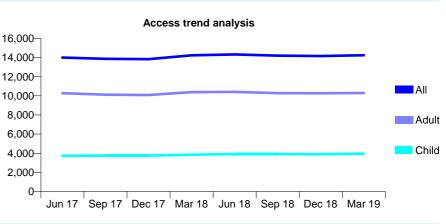
Q50 - Vital Signs At a Glance Contract Report for 164623/0001 - Year end March 2019

Name or company name	Clock House Dental Practice
Contract type name	GDS Contract
Purpose of contract	General
Contract start date	01/07/2014
Contract end date	

18/19 Contracted general activity (UDA)	38,182
Carry forward general activity (UDA)	-164
18/19 Contracted orthodontic activity (UOA)	0
Carry forward orthodontic activity (UOA)	0
Baseline contract value	£1,121,794.41

ACCESS*

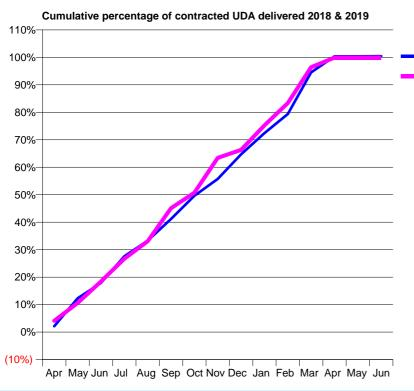




2018

2019

ACTIVITY



	Adjusted Scheduled Activity (UDA)				
Month	2018	2019			
April	818	1,569			
May	4,707	4,043			
June	6,836	7,036			
July	10,544	10,184			
August	12,706	12,623			
September	15,722	17,216			
October	18,944	19,378			
November	21,283	24,218			
December	24,710	25,332			
January	27,657	28,731			
February	30,304	31,835			
March	36,084	36,809			
April	38,332	38,140			
May	38,329	38,142			
June	38,346	38,142			

QO/LETT 1						
	Quantity	Base Number	Contract	AT	Region	England
% of FP17s for the same patient ID Re-attending within 3 months - Children	374	6,094	6.1%	9.5%	12.3%	11.8%
% of FP17s for the same patient ID Re-attending within 3 months - Adults	1,742	14,970	11.6%	12.9%	15.9%	15.7%
% of FP17s for the same patient ID Re-attending between 3 & 9 months - Children	3,616	6,094	59.3%	63.1%	60.2%	58.9%
% of FP17s for the same patient ID Re-attending between 3 & 9 months - Adults	8,336	14,970	55.7%	54.4%	53.0%	50.8%
% of FP17s for Band 1 Urgent Courses	1,444	19,971	7.2%	7.4%	9.1%	9.1%
% of FP17s Relating to Free Repair or Replacements	140	19,971	0.7%	0.9%	1.0%	0.8%
% of FP17s Relating to Continuations	136	19,971	0.7%	0.9%	1.0%	0.9%
% of Patients satisfied with the dentistry they have received	7	7	N/A	93.3%	93.2%	92.5%
% of Patients satisfied with the time they had to wait for an appointment	6	7	N/A	89.9%	88.1%	87.0%

^{*} This is based on patients treated on this contract for their most recent course of treatment.

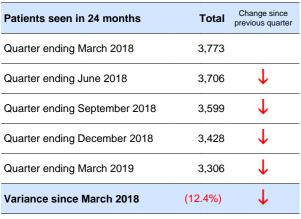


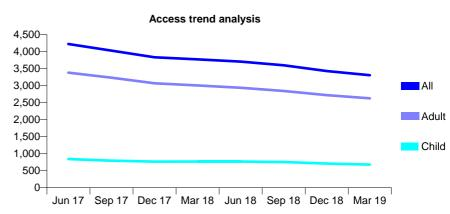
Q50 - Vital Signs At a Glance Contract Report for 164690/0001 - Year end March 2019

Name or company name	IDH 477 Limited
Contract type name	GDS Contract
Purpose of contract	General
Contract start date	01/04/2008
Contract end date	

18/19 Contracted general activity (UDA)	11,845
Carry forward general activity (UDA)	0
18/19 Contracted orthodontic activity (UOA)	0
Carry forward orthodontic activity (UOA)	0
Baseline contract value	£378,142.95

ACCESS*

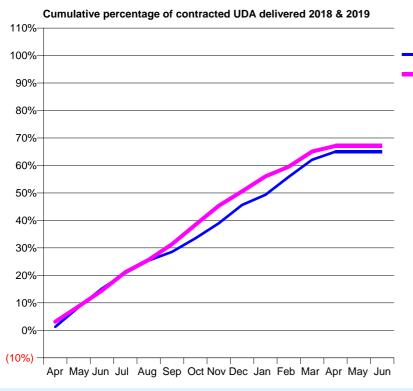




2018

2019

ACTIVITY



Adjusted Scheduled Activity (UDA)				
Month	2018	2019		
April	150	373		
May	998	1,035		
June	1,801	1,715		
July	2,468	2,507		
August	3,010	3,044		
September	3,382	3,715		
October	3,965	4,548		
November	4,616	5,372		
December	5,404	5,990		
January	5,842	6,636		
February	6,618	7,056		
March	7,351	7,707		
April	7,701	7,950		
May	7,701	7,950		
June	7,701	7,950		

	Quantity	Base Number	Contract	AT	Region	England
% of FP17s for the same patient ID Re-attending within 3 months - Children	46	768	6.0%	9.5%	12.3%	11.8%
% of FP17s for the same patient ID Re-attending within 3 months - Adults	232	2,470	9.4%	12.9%	15.9%	15.7%
% of FP17s for the same patient ID Re-attending between 3 & 9 months - Children	297	768	38.7%	63.1%	60.2%	58.9%
% of FP17s for the same patient ID Re-attending between 3 & 9 months - Adults	788	2,470	31.9%	54.4%	53.0%	50.8%
% of FP17s for Band 1 Urgent Courses	245	3,154	7.8%	7.4%	9.1%	9.1%
% of FP17s Relating to Free Repair or Replacements	39	3,154	1.2%	0.9%	1.0%	0.8%
% of FP17s Relating to Continuations	21	3,154	0.7%	0.9%	1.0%	0.9%
% of Patients satisfied with the dentistry they have received	2	2	N/A	93.3%	93.2%	92.5%
% of Patients satisfied with the time they had to wait for an appointment	2	2	N/A	89.9%	88.1%	87.0%

^{*} This is based on patients treated on this contract for their most recent course of treatment.



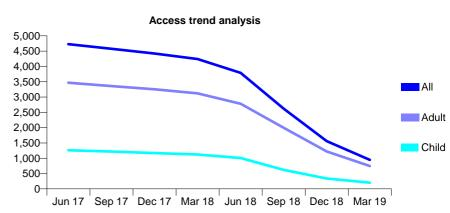
Q50 - Vital Signs At a Glance Contract Report for 164925/0001 - Year end March 2019

Name or company name	City Health Dental
Contract type name	PDS Contract
Purpose of contract	General
Contract start date	01/06/2010
Contract end date	31/05/2018

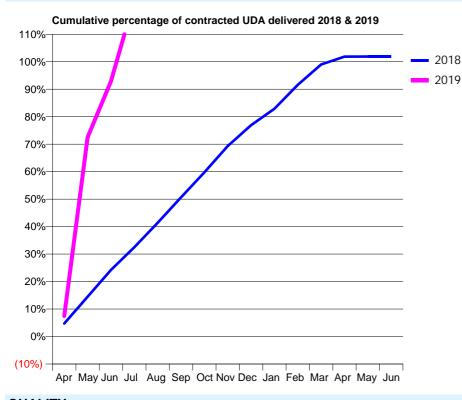
18/19 Contracted general activity (UDA)	1,633
Carry forward general activity (UDA)	0
18/19 Contracted orthodontic activity (UOA)	0
Carry forward orthodontic activity (UOA)	0
Baseline contract value	£60,572.26

ACCESS*

Patients seen in 24 months	Total	Change since previous quarter
Quarter ending March 2018	4,243	
Quarter ending June 2018	3,790	1
Quarter ending September 2018	2,620	→
Quarter ending December 2018	1,559	<u> </u>
Quarter ending March 2019	948	<u> </u>
Variance since March 2018	(77.7%)	\



2019



	Adjusted Scheduled Activ	ity (UDA)
Month	2018	2019
April	465	122
May	1,420	1,184
June	2,375	1,516
July	3,184	2,001
August	4,056	2,104
September	4,963	2,149
October	5,854	2,150
November	6,793	2,150
December	7,535	2,158
January	8,122	2,173
February	8,977	2,188
March	9,702	2,200
April	9,983	2,201
May	9,984	2,201
June	9,984	2,201
- Julic	3,904	2,201

QUALITY						
	Quantity	Base Number	Contract	AT	Region	England
% of FP17s for the same patient ID Re-attending within 3 months - Children	17	334	5.1%	9.5%	12.3%	11.8%
% of FP17s for the same patient ID Re-attending within 3 months - Adults	135	929	14.5%	12.9%	15.9%	15.7%
% of FP17s for the same patient ID Re-attending between 3 & 9 months - Children	194	334	58.1%	63.1%	60.2%	58.9%
% of FP17s for the same patient ID Re-attending between 3 & 9 months - Adults	556	929	59.8%	54.4%	53.0%	50.8%
% of FP17s for Band 1 Urgent Courses	87	1,092	8.0%	7.4%	9.1%	9.1%
% of FP17s Relating to Free Repair or Replacements	8	1,092	0.7%	0.9%	1.0%	0.8%
% of FP17s Relating to Continuations	15	1,092	1.4%	0.9%	1.0%	0.9%
% of Patients satisfied with the dentistry they have received	1	1	N/A	93.3%	93.2%	92.5%
% of Patients satisfied with the time they had to wait for an appointment	1	1	N/A	89.9%	88.1%	87.0%

^{*} This is based on patients treated on this contract for their most recent course of treatment.



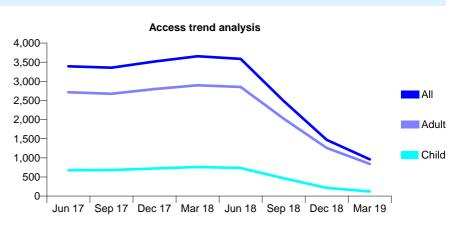
Q50 - Vital Signs At a Glance Contract Report for 164925/0003 - Year end March 2019

Name or company name	City Health Dental
Contract type name	PDS Contract
Purpose of contract	General
Contract start date	01/06/2010
Contract end date	31/05/2018

18/19 Contracted general activity (UDA)	1,833
Carry forward general activity (UDA)	0
18/19 Contracted orthodontic activity (UOA)	0
Carry forward orthodontic activity (UOA)	0
Baseline contract value	£66,629.49

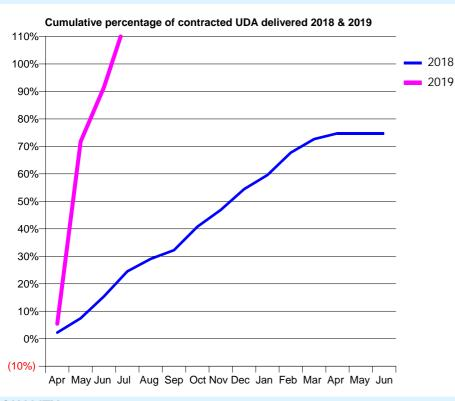
ACCESS*

Patients seen in 24 months	Total	Change since previous quarter
Quarter ending March 2018	3,656	
Quarter ending June 2018	3,586	1
Quarter ending September 2018	2,486	1
Quarter ending December 2018	1,470	1
Quarter ending March 2019	960	1
Variance since March 2018	(73.7%)	Ţ



2018

ACTIVITY



2018	2019
244	
244	100
818	1,315
1,695	1,677
2,694	2,151
3,196	2,283
3,547	2,305
4,482	2,368
5,155	2,389
5,985	2,402
6,551	2,434
7,449	2,435
7,991	2,441
8,224	2,441
8,224	2,441
8,224	2,441
	1,695 2,694 3,196 3,547 4,482 5,155 5,985 6,551 7,449 7,991 8,224 8,224

QUALITY

	Quantity	Base Number	Contract	AT	Region	England
% of FP17s for the same patient ID Re-attending within 3 months - Children	16	239	6.7%	9.5%	12.3%	11.8%
% of FP17s for the same patient ID Re-attending within 3 months - Adults	164	1,049	15.6%	12.9%	15.9%	15.7%
% of FP17s for the same patient ID Re-attending between 3 & 9 months - Children	152	239	63.6%	63.1%	60.2%	58.9%
% of FP17s for the same patient ID Re-attending between 3 & 9 months - Adults	529	1,049	50.4%	54.4%	53.0%	50.8%
% of FP17s for Band 1 Urgent Courses	134	1,172	11.4%	7.4%	9.1%	9.1%
% of FP17s Relating to Free Repair or Replacements	14	1,172	1.2%	0.9%	1.0%	0.8%
% of FP17s Relating to Continuations	15	1,172	1.3%	0.9%	1.0%	0.9%
% of Patients satisfied with the dentistry they have received	1	1	N/A	93.3%	93.2%	92.5%
% of Patients satisfied with the time they had to wait for an appointment	0	1	N/A	89.9%	88.1%	87.0%

^{*} This is based on patients treated on this contract for their most recent course of treatment.



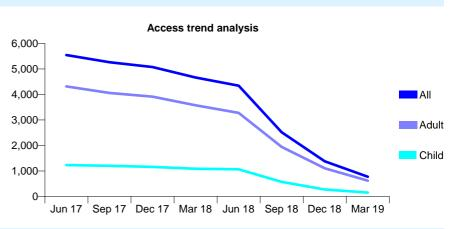
Q50 - Vital Signs At a Glance Contract Report for 164925/0004 - Year end March 2019

Name or company name	City Health Dental
Contract type name	PDS Contract
Purpose of contract	General
Contract start date	01/06/2010
Contract end date	31/05/2018

18/19 Contracted general activity (UDA)	1,633
Carry forward general activity (UDA)	0
18/19 Contracted orthodontic activity (UOA)	0
Carry forward orthodontic activity (UOA)	0
Baseline contract value	£60,572.26

ACCESS*

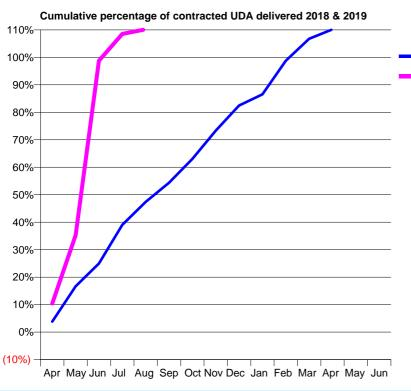
Patients seen in 24 months	Total	Change since previous quarter
Quarter ending March 2018	4,662	
Quarter ending June 2018	4,344	1
Quarter ending September 2018	2,516	1
Quarter ending December 2018	1,378	1
Quarter ending March 2019	772	1
Variance since March 2018	(83.4%)	1



2018

2019

ACTIVITY



	Adjusted Scheduled Activ	ity (UDA)
Month	2018	2019
April	374	170
May	1,636	575
June	2,448	1,613
July	3,824	1,772
August	4,646	1,799
September	5,325	1,806
October	6,177	1,818
November	7,185	1,818
December	8,083	1,818
January	8,481	1,818
February	9,677	1,818
March	10,461	1,818
April	10,798	1,818
May	10,798	1,818
June	10,798	1,818

QO/LETT 1						
	Quantity	Base Number	Contract	AT	Region	England
% of FP17s for the same patient ID Re-attending within 3 months - Children	17	300	5.7%	9.5%	12.3%	11.8%
% of FP17s for the same patient ID Re-attending within 3 months - Adults	70	680	10.3%	12.9%	15.9%	15.7%
% of FP17s for the same patient ID Re-attending between 3 & 9 months - Children	156	300	52.0%	63.1%	60.2%	58.9%
% of FP17s for the same patient ID Re-attending between 3 & 9 months - Adults	400	680	58.8%	54.4%	53.0%	50.8%
% of FP17s for Band 1 Urgent Courses	86	804	10.7%	7.4%	9.1%	9.1%
% of FP17s Relating to Free Repair or Replacements	8	804	1.0%	0.9%	1.0%	0.8%
% of FP17s Relating to Continuations	8	804	1.0%	0.9%	1.0%	0.9%
% of Patients satisfied with the dentistry they have received	1	1	N/A	93.3%	93.2%	92.5%
% of Patients satisfied with the time they had to wait for an appointment	1	1	N/A	89.9%	88.1%	87.0%

^{*} This is based on patients treated on this contract for their most recent course of treatment.



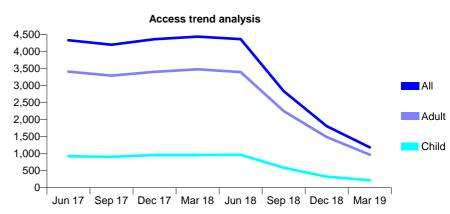
Q50 - Vital Signs At a Glance Contract Report for 164925/0006 - Year end March 2019

Name or company name	City Health Dental
Contract type name	PDS Contract
Purpose of contract	General
Contract start date	01/06/2010
Contract end date	31/05/2018

18/19 Contracted general activity (UDA)	2,167
Carry forward general activity (UDA)	0
18/19 Contracted orthodontic activity (UOA)	0
Carry forward orthodontic activity (UOA)	0
Baseline contract value	£78,743.94

ACCESS*

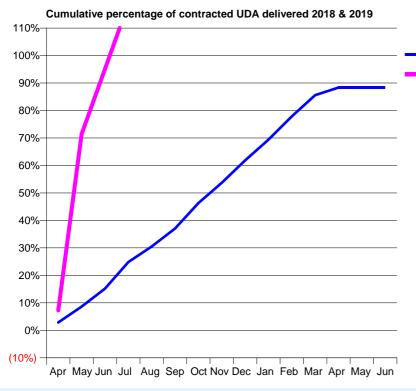
Patients seen in 24 months	Total	Change since previous quarter
Quarter ending March 2018	4,443	
Quarter ending June 2018	4,367	1
Quarter ending September 2018	2,839	1
Quarter ending December 2018	1,809	1
Quarter ending March 2019	1,185	1
Variance since March 2018	(73.3%)	Ţ



2018

2019

ACTIVITY



Adjusted Scheduled Activity (UDA)			
Month	2018	2019	
April	375	157	
May	1,121	1,548	
June	1,970	2,059	
July	3,227	2,576	
August	3,968	2,716	
September	4,813	2,872	
October	6,018	2,976	
November	6,979	2,986	
December	8,036	2,999	
January	9,022	3,016	
February	10,123	3,022	
March	11,125	3,034	
April	11,485	3,039	
May	11,485	3,039	
June	11,485	3,039	

	Quantity	Base Number	Contract	AT	Region	England
% of FP17s for the same patient ID Re-attending within 3 months - Children	24	322	7.5%	9.5%	12.3%	11.8%
% of FP17s for the same patient ID Re-attending within 3 months - Adults	178	1,251	14.2%	12.9%	15.9%	15.7%
% of FP17s for the same patient ID Re-attending between 3 & 9 months - Children	180	322	55.9%	63.1%	60.2%	58.9%
% of FP17s for the same patient ID Re-attending between 3 & 9 months - Adults	764	1,251	61.1%	54.4%	53.0%	50.8%
% of FP17s for Band 1 Urgent Courses	90	1,396	6.4%	7.4%	9.1%	9.1%
% of FP17s Relating to Free Repair or Replacements	36	1,396	2.6%	0.9%	1.0%	0.8%
% of FP17s Relating to Continuations	19	1,396	1.4%	0.9%	1.0%	0.9%
% of Patients satisfied with the dentistry they have received	0	0	N/A	93.3%	93.2%	92.5%
% of Patients satisfied with the time they had to wait for an appointment	0	0	N/A	89.9%	88.1%	87.0%

^{*} This is based on patients treated on this contract for their most recent course of treatment.



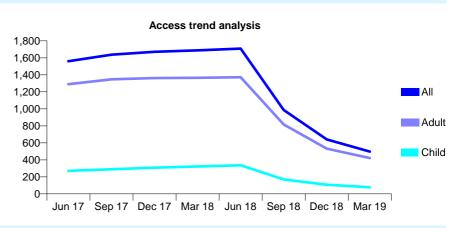
Q50 - Vital Signs At a Glance Contract Report for 164925/0007 - Year end March 2019

Name or company name	City Health Dental
Contract type name	PDS Contract
Purpose of contract	General
Contract start date	01/06/2010
Contract end date	31/05/2018

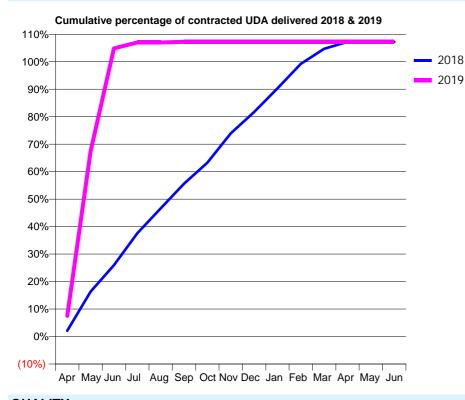
18/19 Contracted general activity (UDA)	1,250
Carry forward general activity (UDA)	0
18/19 Contracted orthodontic activity (UOA)	0
Carry forward orthodontic activity (UOA)	0
Baseline contract value	£45,429.20

ACCESS*

Patients seen in 24 months	Total	Change since previous quarter
Quarter ending March 2018	1,688	
Quarter ending June 2018	1,709	\rightarrow
Quarter ending September 2018	987	1
Quarter ending December 2018	640	1
Quarter ending March 2019	498	1
Variance since March 2018	(70.5%)	1



2019



Adjusted Scheduled Activity (UDA)				
2018	2019			
159	94			
1,228	843			
1,946	1,311			
2,819	1,338			
3,498	1,338			
4,171	1,341			
4,745	1,341			
5,545	1,341			
6,125	1,341			
6,771	1,341			
7,444	1,341			
7,852	1,341			
8,042	1,341			
8,042	1,341			
8,043	1,341			
	2018 159 1,228 1,946 2,819 3,498 4,171 4,745 5,545 6,125 6,771 7,444 7,852 8,042 8,042			

QUALITY						
	Quantity	Base Number	Contract	AT	Region	England
% of FP17s for the same patient ID Re-attending within 3 months - Children	3	107	2.8%	9.5%	12.3%	11.8%
% of FP17s for the same patient ID Re-attending within 3 months - Adults	50	465	10.8%	12.9%	15.9%	15.7%
% of FP17s for the same patient ID Re-attending between 3 & 9 months - Children	57	107	53.3%	63.1%	60.2%	58.9%
% of FP17s for the same patient ID Re-attending between 3 & 9 months - Adults	288	465	61.9%	54.4%	53.0%	50.8%
% of FP17s for Band 1 Urgent Courses	8	516	1.6%	7.4%	9.1%	9.1%
% of FP17s Relating to Free Repair or Replacements	12	516	2.3%	0.9%	1.0%	0.8%
% of FP17s Relating to Continuations	15	516	2.9%	0.9%	1.0%	0.9%
% of Patients satisfied with the dentistry they have received	0	0	N/A	93.3%	93.2%	92.5%
% of Patients satisfied with the time they had to wait for an appointment	0	0	N/A	89.9%	88.1%	87.0%

^{*} This is based on patients treated on this contract for their most recent course of treatment.



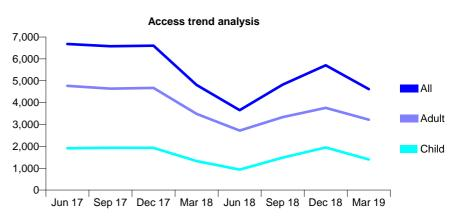
Q50 - Vital Signs At a Glance Contract Report for 166103/0001 - Year end March 2019

Name or company name	The Dental Design Studio
Contract type name	GDS Contract
Purpose of contract	General
Contract start date	01/09/2013
Contract end date	

18/19 Contracted general activity (UDA)	11,620
Carry forward general activity (UDA)	349
18/19 Contracted orthodontic activity (UOA)	0
Carry forward orthodontic activity (UOA)	0
Baseline contract value	£374,104.85

ACCESS*

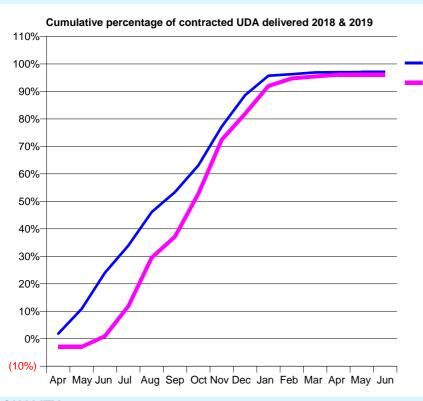
Patients seen in 24 months	Total	Change since previous quarter
Quarter ending March 2018	4,810	
Quarter ending June 2018	3,656	1
Quarter ending September 2018	4,820	1
Quarter ending December 2018	5,707	1
Quarter ending March 2019	4,617	1
Variance since March 2018	(4.0%)	Ţ



2018

2019

ACTIVITY



Adjusted Scheduled Activity (UDA					
Month	2018	2019			
April	217	-348			
May	1,261	-347			
June	2,789	110			
July	3,939	1,375			
August	5,357	3,427			
September	6,203	4,319			
October	7,334	6,131			
November	8,974	8,413			
December	10,296	9,510			
January	11,123	10,689			
February	11,186	11,008			
March	11,262	11,091			
April	11,270	11,163			
May	11,271	11,163			
June	11,271	11,163			

QUALITY

	Quantity	Base Number	Contract	AT	Region	England
% of FP17s for the same patient ID Re-attending within 3 months - Children	182	2,450	7.4%	9.5%	12.3%	11.8%
% of FP17s for the same patient ID Re-attending within 3 months - Adults	314	4,136	7.6%	12.9%	15.9%	15.7%
% of FP17s for the same patient ID Re-attending between 3 & 9 months - Children	539	2,450	22.0%	63.1%	60.2%	58.9%
% of FP17s for the same patient ID Re-attending between 3 & 9 months - Adults	488	4,136	11.8%	54.4%	53.0%	50.8%
% of FP17s for Band 1 Urgent Courses	443	6,614	6.7%	7.4%	9.1%	9.1%
% of FP17s Relating to Free Repair or Replacements	34	6,614	0.5%	0.9%	1.0%	0.8%
% of FP17s Relating to Continuations	47	6,614	0.7%	0.9%	1.0%	0.9%
% of Patients satisfied with the dentistry they have received	3	6	N/A	93.3%	93.2%	92.5%
% of Patients satisfied with the time they had to wait for an appointment	6	6	N/A	89.9%	88.1%	87.0%

^{*} This is based on patients treated on this contract for their most recent course of treatment.



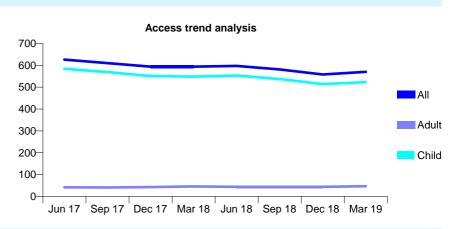
Q50 - Vital Signs At a Glance Contract Report for 167037/0001 - Year end March 2019

Name or company name	Scartho Dental Practice Limited
Contract type name	GDS Contract
Purpose of contract	General
Contract start date	21/03/2013
Contract end date	

18/19 Contracted general activity (UDA)	1,100
Carry forward general activity (UDA)	36
18/19 Contracted orthodontic activity (UOA)	0
Carry forward orthodontic activity (UOA)	0
Baseline contract value	£28,449.28

ACCESS*

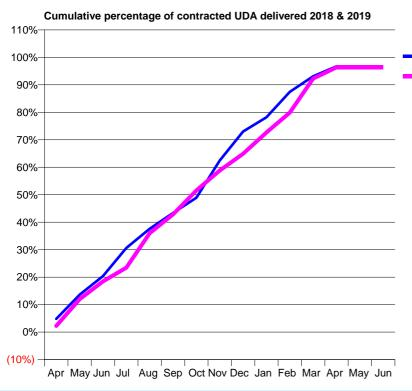
Patients seen in 24 months	Total	Change since previous quarter
Quarter ending March 2018	594	
Quarter ending June 2018	597	\rightarrow
Quarter ending September 2018	581	$\overline{}$
Quarter ending December 2018	558	$\overline{}$
Quarter ending March 2019	570	1
Variance since March 2018	(4.0%)	1



2018

2019

ACTIVITY



Adjusted Scheduled Activity (UDA)				
2018	2019			
53	25			
150	132			
224	203			
337	258			
414	396			
477	471			
538	567			
687	647			
803	714			
860	799			
962	879			
1,024	1,015			
1,064	1,060			
1,064	1,060			
1,064	1,060			
	2018 53 150 224 337 414 477 538 687 803 860 962 1,024 1,064 1,064			

46.1						
	Quantity	Base Number	Contract	AT	Region	England
% of FP17s for the same patient ID Re-attending within 3 months - Children	33	778	4.2%	9.5%	12.3%	11.8%
% of FP17s for the same patient ID Re-attending within 3 months - Adults	0	0	N/A	12.9%	15.9%	15.7%
% of FP17s for the same patient ID Re-attending between 3 & 9 months - Children	507	778	65.2%	63.1%	60.2%	58.9%
% of FP17s for the same patient ID Re-attending between 3 & 9 months - Adults	0	0	N/A	54.4%	53.0%	50.8%
% of FP17s for Band 1 Urgent Courses	0	785	0.0%	7.4%	9.1%	9.1%
% of FP17s Relating to Free Repair or Replacements	0	785	0.0%	0.9%	1.0%	0.8%
% of FP17s Relating to Continuations	2	785	0.3%	0.9%	1.0%	0.9%
% of Patients satisfied with the dentistry they have received	0	0	N/A	93.3%	93.2%	92.5%
% of Patients satisfied with the time they had to wait for an appointment	0	0	N/A	89.9%	88.1%	87.0%

^{*} This is based on patients treated on this contract for their most recent course of treatment.



Adult

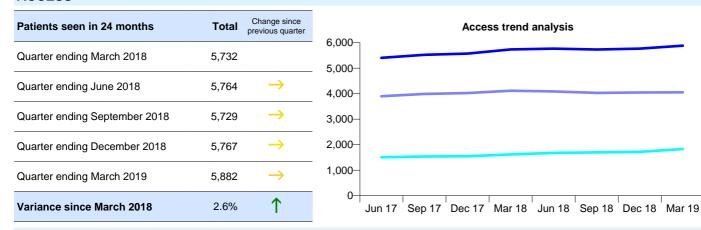
Child

Q50 - Vital Signs At a Glance Contract Report for 167150/0001 - Year end March 2019

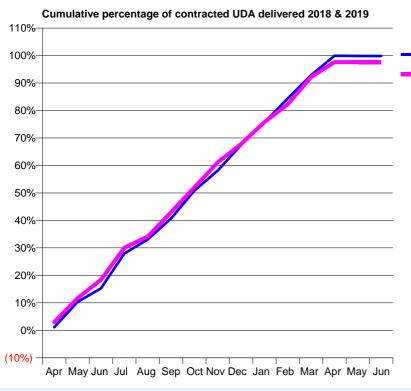
Name or company name	Harris Family Dental Practice
Contract type name	GDS Contract
Purpose of contract	General
Contract start date	09/08/2012
Contract end date	

18/19 Contracted general activity (UDA)	17,600
Carry forward general activity (UDA)	29
18/19 Contracted orthodontic activity (UOA)	0
Carry forward orthodontic activity (UOA)	0
Baseline contract value	£521,235.32

ACCESS*



ACTIVITY



		tivity (UDA)
Month	2018	2019
April	198	526
May	1,822	2,063
June	2,690	3,240
July	4,920	5,284
August	5,819	6,013
September	7,155	7,559
October	8,947	9,152
November	10,234	10,757
December	11,868	11,935
January	13,324	13,331
February	14,856	14,476
March	16,343	16,223
April	17,580	17,181
May	17,574	17,183
June	17,571	17,183

QUALITY

	Quantity	Base Number	Contract	AT	Region	England
% of FP17s for the same patient ID Re-attending within 3 months - Children	118	2,817	4.2%	9.5%	12.3%	11.8%
% of FP17s for the same patient ID Re-attending within 3 months - Adults	683	6,287	10.9%	12.9%	15.9%	15.7%
% of FP17s for the same patient ID Re-attending between 3 & 9 months - Children	1,868	2,817	66.3%	63.1%	60.2%	58.9%
% of FP17s for the same patient ID Re-attending between 3 & 9 months - Adults	4,097	6,287	65.2%	54.4%	53.0%	50.8%
% of FP17s for Band 1 Urgent Courses	370	8,961	4.1%	7.4%	9.1%	9.1%
% of FP17s Relating to Free Repair or Replacements	75	8,961	0.8%	0.9%	1.0%	0.8%
% of FP17s Relating to Continuations	77	8,961	0.9%	0.9%	1.0%	0.9%
% of Patients satisfied with the dentistry they have received	2	2	N/A	93.3%	93.2%	92.5%
% of Patients satisfied with the time they had to wait for an appointment	2	2	N/A	89.9%	88.1%	87.0%

2018

2019

^{*} This is based on patients treated on this contract for their most recent course of treatment.



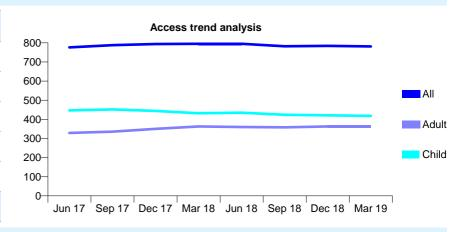
Q50 - Vital Signs At a Glance Contract Report for 167347/0001 - Year end March 2019

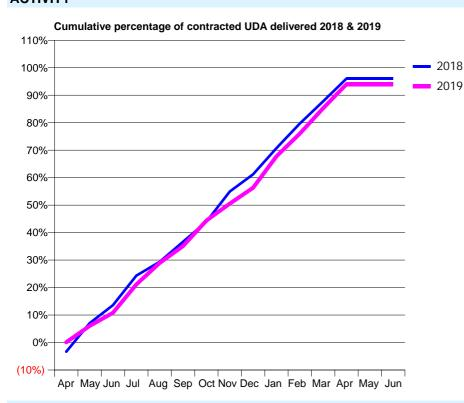
Name or company name	Clifton Dental Practice Limited
Contract type name	GDS Contract
Purpose of contract	General
Contract start date	01/04/2008
Contract end date	

18/19 Contracted general activity (UDA)	2,700
Carry forward general activity (UDA)	106
18/19 Contracted orthodontic activity (UOA)	0
Carry forward orthodontic activity (UOA)	0
Baseline contract value	£81,540.81

ACCESS*

Patients seen in 24 months	Total	Change since previous quarter
Quarter ending March 2018	795	
Quarter ending June 2018	795	\rightarrow
Quarter ending September 2018	782	\
Quarter ending December 2018	784	\rightarrow
Quarter ending March 2019	781	\rightarrow
Variance since March 2018	(1.8%)	↓





Adjusted Scheduled Activity (UDA)			
Month	2018	2019	
April	-91	3	
May	190	163	
June	367	293	
July	657	571	
August	793	782	
September	990	947	
October	1,187	1,198	
November	1,484	1,365	
December	1,652	1,521	
January	1,910	1,829	
February	2,152	2,052	
March	2,369	2,302	
April	2,594	2,538	
May	2,594	2,538	
June	2,594	2,538	

QUALITY						
	Quantity	Base Number	Contract	AT	Region	England
% of FP17s for the same patient ID Re-attending within 3 months - Children	51	738	6.9%	9.5%	12.3%	11.8%
% of FP17s for the same patient ID Re-attending within 3 months - Adults	40	425	9.4%	12.9%	15.9%	15.7%
% of FP17s for the same patient ID Re-attending between 3 & 9 months - Children	571	738	77.4%	63.1%	60.2%	58.9%
% of FP17s for the same patient ID Re-attending between 3 & 9 months - Adults		425	69.2%	54.4%	53.0%	50.8%
% of FP17s for Band 1 Urgent Courses	29	1,179	2.5%	7.4%	9.1%	9.1%
% of FP17s Relating to Free Repair or Replacements		1,179	0.2%	0.9%	1.0%	0.8%
% of FP17s Relating to Continuations		1,179	0.0%	0.9%	1.0%	0.9%
% of Patients satisfied with the dentistry they have received	0	0	N/A	93.3%	93.2%	92.5%
% of Patients satisfied with the time they had to wait for an appointment	0	0	N/A	89.9%	88.1%	87.0%

^{*} This is based on patients treated on this contract for their most recent course of treatment.

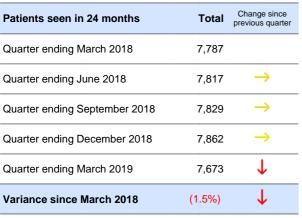


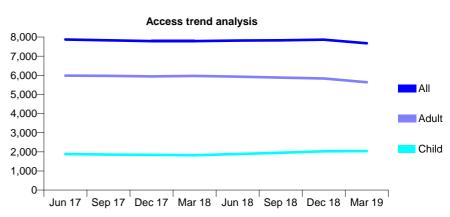
Q50 - Vital Signs At a Glance Contract Report for 169781/0001 - Year end March 2019

		_
Name or company name	Scunthorpe Health Club Limited	
Contract type name	GDS Contract	
Purpose of contract	General	
Contract start date	01/09/2007	
Contract end date		

18/19 Contracted general activity (UDA)	18,030
Carry forward general activity (UDA)	-361
18/19 Contracted orthodontic activity (UOA)	0
Carry forward orthodontic activity (UOA)	0
Baseline contract value	£572,379.67

ACCESS*

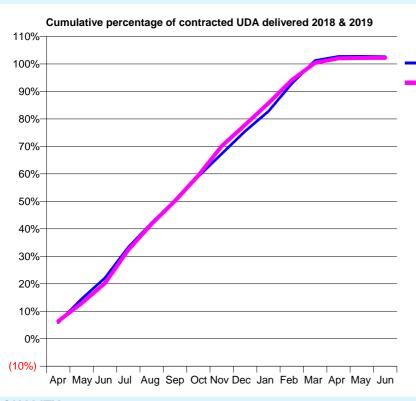




2018

2019

ACTIVITY



	Adjusted Scheduled Activ	vity (UDA)
Month	2018	2019
April	1,061	1,151
May	2,616	2,331
June	3,986	3,641
July	6,006	5,832
August	7,611	7,537
September	9,073	9,047
October	10,648	10,714
November	12,139	12,642
December	13,615	14,033
January	14,918	15,453
February	16,744	16,967
March	18,252	18,104
April	18,524	18,402
May	18,528	18,424
June	18,505	18,427

QUALITY

	Quantity	Base Number	Contract	AT	Region	England
% of FP17s for the same patient ID Re-attending within 3 months - Children	151	2,777	5.4%	9.5%	12.3%	11.8%
% of FP17s for the same patient ID Re-attending within 3 months - Adults	812	6,568	12.4%	12.9%	15.9%	15.7%
% of FP17s for the same patient ID Re-attending between 3 & 9 months - Children	1,320	2,777	47.5%	63.1%	60.2%	58.9%
% of FP17s for the same patient ID Re-attending between 3 & 9 months - Adults	2,322	6,568	35.4%	54.4%	53.0%	50.8%
% of FP17s for Band 1 Urgent Courses	1,281	9,309	13.8%	7.4%	9.1%	9.1%
% of FP17s Relating to Free Repair or Replacements	7	9,309	0.1%	0.9%	1.0%	0.8%
% of FP17s Relating to Continuations	9	9,309	0.1%	0.9%	1.0%	0.9%
% of Patients satisfied with the dentistry they have received	5	5	N/A	93.3%	93.2%	92.5%
% of Patients satisfied with the time they had to wait for an appointment	4	5	N/A	89.9%	88.1%	87.0%

^{*} This is based on patients treated on this contract for their most recent course of treatment.

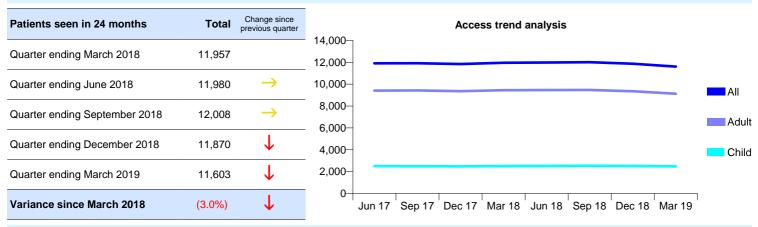


Q50 - Vital Signs At a Glance Contract Report for 170550/0001 - Year end March 2019

Name or company name	V I Dental Centre
Contract type name	GDS Contract
Purpose of contract	General
Contract start date	01/04/2009
Contract end date	

18/19 Contracted general activity (UDA)	37,374
Carry forward general activity (UDA)	0
18/19 Contracted orthodontic activity (UOA)	0
Carry forward orthodontic activity (UOA)	0
Baseline contract value	£1,142,304.92

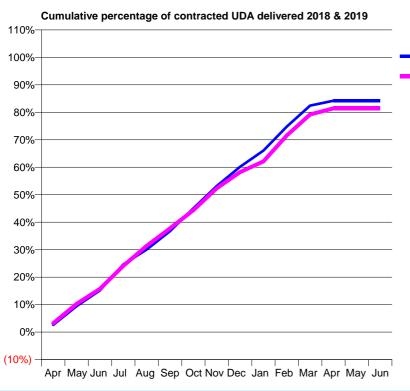
ACCESS*



2018

2019

ACTIVITY



	Adjusted Scheduled Activity (UDA)			
Month	2018	2019		
April	982	1,222		
May	3,536	3,848		
June	5,670	5,880		
July	9,202	9,013		
August	11,244	11,736		
September	13,725	14,121		
October	16,839	16,581		
November	19,867	19,566		
December	22,480	21,763		
January	24,689	23,222		
February	27,953	26,753		
March	30,808	29,602		
April	31,475	30,443		
May	31,474	30,430		
June	31,474	30,430		

QUALITY

40.1E.1						
	Quantity	Base Number	Contract	AT	Region	England
% of FP17s for the same patient ID Re-attending within 3 months - Children	168	3,751	4.5%	9.5%	12.3%	11.8%
% of FP17s for the same patient ID Re-attending within 3 months - Adults	1,018	12,724	8.0%	12.9%	15.9%	15.7%
% of FP17s for the same patient ID Re-attending between 3 & 9 months - Children	2,367	3,751	63.1%	63.1%	60.2%	58.9%
% of FP17s for the same patient ID Re-attending between 3 & 9 months - Adults	7,159	12,724	56.3%	54.4%	53.0%	50.8%
% of FP17s for Band 1 Urgent Courses	737	16,528	4.5%	7.4%	9.1%	9.1%
% of FP17s Relating to Free Repair or Replacements	70	16,528	0.4%	0.9%	1.0%	0.8%
% of FP17s Relating to Continuations	135	16,528	0.8%	0.9%	1.0%	0.9%
% of Patients satisfied with the dentistry they have received	5	5	N/A	93.3%	93.2%	92.5%
% of Patients satisfied with the time they had to wait for an appointment	3	5	N/A	89.9%	88.1%	87.0%

^{*} This is based on patients treated on this contract for their most recent course of treatment.



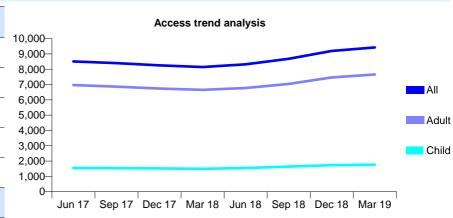
Q50 - Vital Signs At a Glance Contract Report for 170690/0001 - Year end March 2019

Name or company name	Church House Dental Practice
Contract type name	GDS Contract
Purpose of contract	General and Orthodontic
Contract start date	18/03/2014
Contract end date	

18/19 Contracted general activity (UDA)	26,382
Carry forward general activity (UDA)	0
18/19 Contracted orthodontic activity (UOA)	900
Carry forward orthodontic activity (UOA)	-18
Baseline contract value	£909,557.33

ACCESS*

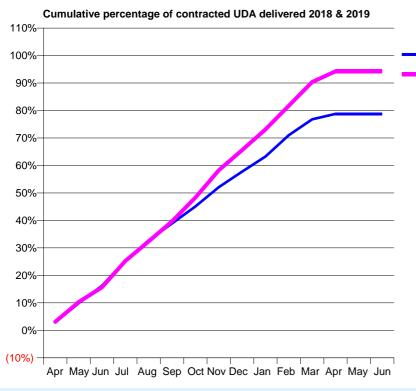




2018

2019

ACTIVITY



	Adjusted Scheduled Activity (UDA)				
Month	2018	2019			
April	771	825			
May	2,600	2,714			
June	4,280	4,132			
July	6,654	6,660			
August	8,637	8,539			
September	10,262	10,456			
October	11,892	12,744			
November	13,745	15,360			
December	15,237	17,297			
January	16,678	19,286			
February	18,734	21,560			
March	20,255	23,838			
April	20,779	24,860			
May	20,776	24,862			
June	20,776	24,862			

	Quantity	Base Number	Contract	AT	Region	England
% of FP17s for the same patient ID Re-attending within 3 months - Children	166	2,825	5.9%	9.5%	12.3%	11.8%
% of FP17s for the same patient ID Re-attending within 3 months - Adults	951	9,903	9.6%	12.9%	15.9%	15.7%
% of FP17s for the same patient ID Re-attending between 3 & 9 months - Children	1,639	2,825	58.0%	63.1%	60.2%	58.9%
% of FP17s for the same patient ID Re-attending between 3 & 9 months - Adults	3,526	9,903	35.6%	54.4%	53.0%	50.8%
% of FP17s for Band 1 Urgent Courses	889	12,815	6.9%	7.4%	9.1%	9.1%
% of FP17s Relating to Free Repair or Replacements	82	12,815	0.6%	0.9%	1.0%	0.8%
% of FP17s Relating to Continuations	132	12,815	1.0%	0.9%	1.0%	0.9%
% of Patients satisfied with the dentistry they have received	2	2	N/A	93.3%	93.2%	92.5%
% of Patients satisfied with the time they had to wait for an appointment	1	2	N/A	89.9%	88.1%	87.0%

^{*} This is based on patients treated on this contract for their most recent course of treatment.



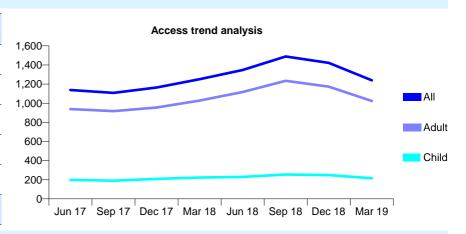
Q50 - Vital Signs At a Glance Contract Report for 171344/0002 - Year end March 2019

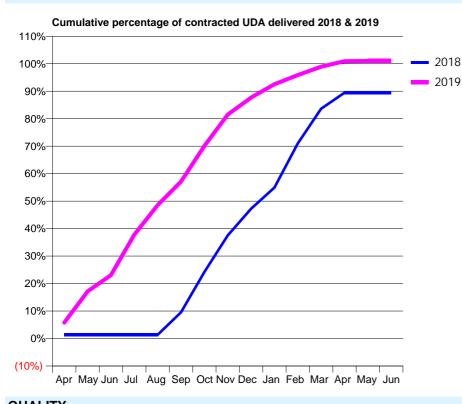
Name or company name	Ishak Practices Ltd
Contract type name	GDS Contract
Purpose of contract	General
Contract start date	06/05/2015
Contract and date	

18/19 Contracted general activity (UDA)	4,500
Carry forward general activity (UDA)	0
18/19 Contracted orthodontic activity (UOA)	0
Carry forward orthodontic activity (UOA)	0
Baseline contract value	£188,049.04

ACCESS*

Patients seen in 24 months	Total	Change since previous quarter
Quarter ending March 2018	1,251	
Quarter ending June 2018	1,347	1
Quarter ending September 2018	1,489	1
Quarter ending December 2018	1,422	1
Quarter ending March 2019	1,239	1
Variance since March 2018	(1.0%)	\rightarrow





Adjusted Scheduled Activity (UDA)			
Month	2018	2019	
April	63	260	
May	63	772	
June	63	1,039	
July	63	1,702	
August	63	2,186	
September	430	2,571	
October	1,091	3,153	
November	1,689	3,668	
December	2,126	3,944	
January	2,472	4,165	
February	3,196	4,316	
March	3,762	4,450	
April	4,026	4,541	
May	4,026	4,545	
June	4,026	4,545	

QUALITY						
	Quantity	Base Number	Contract	AT	Region	England
% of FP17s for the same patient ID Re-attending within 3 months - Children	21	286	7.3%	9.5%	12.3%	11.8%
% of FP17s for the same patient ID Re-attending within 3 months - Adults	227	1,451	15.6%	12.9%	15.9%	15.7%
% of FP17s for the same patient ID Re-attending between 3 & 9 months - Children	141	286	49.3%	63.1%	60.2%	58.9%
% of FP17s for the same patient ID Re-attending between 3 & 9 months - Adults	761	1,451	52.4%	54.4%	53.0%	50.8%
% of FP17s for Band 1 Urgent Courses	205	1,718	11.9%	7.4%	9.1%	9.1%
% of FP17s Relating to Free Repair or Replacements	14	1,718	0.8%	0.9%	1.0%	0.8%
% of FP17s Relating to Continuations	14	1,718	0.8%	0.9%	1.0%	0.9%
% of Patients satisfied with the dentistry they have received	0	1	N/A	93.3%	93.2%	92.5%
% of Patients satisfied with the time they had to wait for an appointment	1	1	N/A	89.9%	88.1%	87.0%

^{*} This is based on patients treated on this contract for their most recent course of treatment.



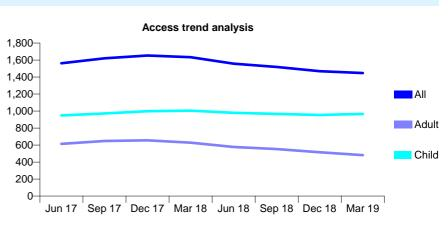
Q50 - Vital Signs At a Glance Contract Report for 173320/0001 - Year end March 2019

Name or company name	Malpas House Family Dental Practice
Contract type name	GDS Contract
Purpose of contract	General
Contract start date	01/12/2015
Contract end date	

18/19 Contracted general activity (UDA)	4,000
Carry forward general activity (UDA)	-80
18/19 Contracted orthodontic activity (UOA)	0
Carry forward orthodontic activity (UOA)	0
Baseline contract value	£101,646.99

ACCESS*

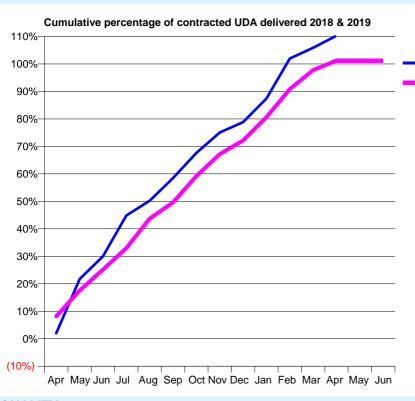




2018

2019

ACTIVITY



	Adjusted Scheduled Acti	vity (UDA)
Month	2018	2019
April	80	327
May	869	700
June	1,199	1,006
July	1,793	1,317
August	2,009	1,748
September	2,338	1,984
October	2,704	2,368
November	3,001	2,687
December	3,152	2,884
January	3,497	3,225
February	4,078	3,633
March	4,235	3,910
April	4,410	4,048
May	4,410	4,048
June	4,410	4,048
	, -	,

QUALITY

	Quantity	Base Number	Contract	AT	Region	England
% of FP17s for the same patient ID Re-attending within 3 months - Children	130	1,689	7.7%	9.5%	12.3%	11.8%
% of FP17s for the same patient ID Re-attending within 3 months - Adults	130	655	19.8%	12.9%	15.9%	15.7%
% of FP17s for the same patient ID Re-attending between 3 & 9 months - Children	1,148	1,689	68.0%	63.1%	60.2%	58.9%
% of FP17s for the same patient ID Re-attending between 3 & 9 months - Adults	399	655	60.9%	54.4%	53.0%	50.8%
% of FP17s for Band 1 Urgent Courses	146	2,326	6.3%	7.4%	9.1%	9.1%
% of FP17s Relating to Free Repair or Replacements	1	2,326	0.0%	0.9%	1.0%	0.8%
% of FP17s Relating to Continuations	27	2,326	1.2%	0.9%	1.0%	0.9%
% of Patients satisfied with the dentistry they have received	3	3	N/A	93.3%	93.2%	92.5%
% of Patients satisfied with the time they had to wait for an appointment	2	3	N/A	89.9%	88.1%	87.0%

^{*} This is based on patients treated on this contract for their most recent course of treatment.

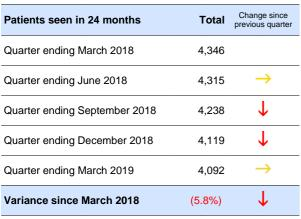


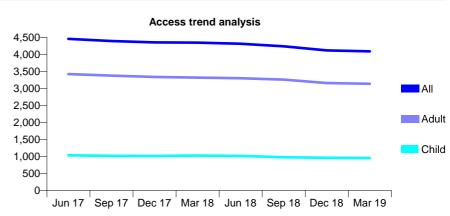
Q50 - Vital Signs At a Glance Contract Report for 173592/0002 - Year end March 2019

Name or company name	Pearl Smile Limited
Contract type name	GDS Contract
Purpose of contract	General
Contract start date	30/04/2010
Contract end date	

18/19 Contracted general activity (UDA)	12,576
Carry forward general activity (UDA)	-64
18/19 Contracted orthodontic activity (UOA)	0
Carry forward orthodontic activity (UOA)	0
Baseline contract value	£404,902.15

ACCESS*

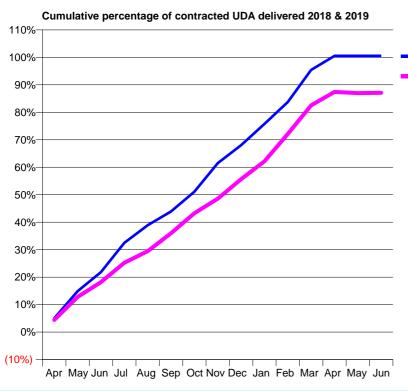




2018

2019

ACTIVITY



	Adjusted Scheduled Activ	ity (UDA)
Month	2018	2019
April	635	560
May	1,873	1,610
June	2,744	2,287
July	4,083	3,176
August	4,892	3,703
September	5,521	4,526
October	6,425	5,441
November	7,731	6,108
December	8,553	6,997
January	9,526	7,818
February	10,531	9,067
March	12,000	10,377
April	12,640	10,993
May	12,640	10,936
June	12,640	10,952

407.						
	Quantity	Base Number	Contract	AT	Region	England
% of FP17s for the same patient ID Re-attending within 3 months - Children	91	1,380	6.6%	9.5%	12.3%	11.8%
% of FP17s for the same patient ID Re-attending within 3 months - Adults	403	4,376	9.2%	12.9%	15.9%	15.7%
% of FP17s for the same patient ID Re-attending between 3 & 9 months - Children	842	1,380	61.0%	63.1%	60.2%	58.9%
% of FP17s for the same patient ID Re-attending between 3 & 9 months - Adults	2,735	4,376	62.5%	54.4%	53.0%	50.8%
% of FP17s for Band 1 Urgent Courses	323	5,790	5.6%	7.4%	9.1%	9.1%
% of FP17s Relating to Free Repair or Replacements	98	5,790	1.7%	0.9%	1.0%	0.8%
% of FP17s Relating to Continuations	29	5,790	0.5%	0.9%	1.0%	0.9%
% of Patients satisfied with the dentistry they have received	0	0	N/A	93.3%	93.2%	92.5%
% of Patients satisfied with the time they had to wait for an appointment	0	0	N/A	89.9%	88.1%	87.0%

^{*} This is based on patients treated on this contract for their most recent course of treatment.

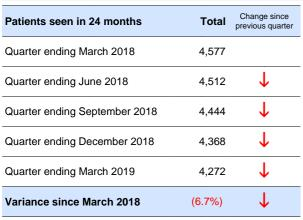


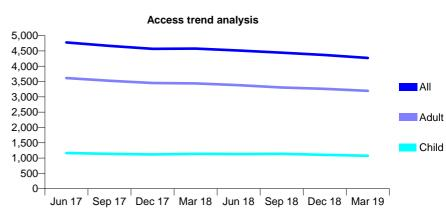
Q50 - Vital Signs At a Glance Contract Report for 174777/0001 - Year end March 2019

Name or company name	Perfect 32 Dentistry
Contract type name	GDS Contract
Purpose of contract	General
Contract start date	10/04/2015
Contract end date	

18/19 Contracted general activity (UDA)	12,300
Carry forward general activity (UDA)	310
18/19 Contracted orthodontic activity (UOA)	0
Carry forward orthodontic activity (UOA)	0
Baseline contract value	£363,432.56

ACCESS*

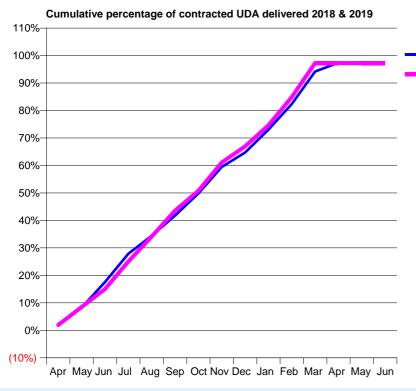




2018

2019

ACTIVITY



	Adjusted Scheduled Act	ivity (UDA)
Month	2018	2019
April	276	241
May	1,016	1,044
June	2,160	1,843
July	3,424	3,078
August	4,231	4,198
September	5,134	5,357
October	6,125	6,247
November	7,313	7,515
December	7,956	8,234
January	8,983	9,178
February	10,131	10,442
March	11,584	11,963
April	11,977	11,961
May	11,990	11,955
June	11,990	11,955

	Quantity	Base Number	Contract	AT	Region	England
% of FP17s for the same patient ID Re-attending within 3 months - Children	108	1,811	6.0%	9.5%	12.3%	11.8%
% of FP17s for the same patient ID Re-attending within 3 months - Adults	441	4,788	9.2%	12.9%	15.9%	15.7%
% of FP17s for the same patient ID Re-attending between 3 & 9 months - Children	1,171	1,811	64.7%	63.1%	60.2%	58.9%
% of FP17s for the same patient ID Re-attending between 3 & 9 months - Adults	3,145	4,788	65.7%	54.4%	53.0%	50.8%
% of FP17s for Band 1 Urgent Courses	400	6,111	6.5%	7.4%	9.1%	9.1%
% of FP17s Relating to Free Repair or Replacements	82	6,111	1.3%	0.9%	1.0%	0.8%
% of FP17s Relating to Continuations	28	6,111	0.5%	0.9%	1.0%	0.9%
% of Patients satisfied with the dentistry they have received	6	6	N/A	93.3%	93.2%	92.5%
% of Patients satisfied with the time they had to wait for an appointment	5	6	N/A	89.9%	88.1%	87.0%

^{*} This is based on patients treated on this contract for their most recent course of treatment.

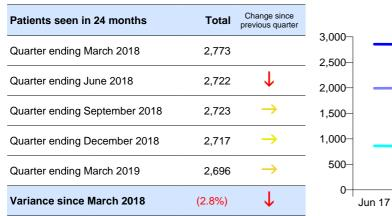


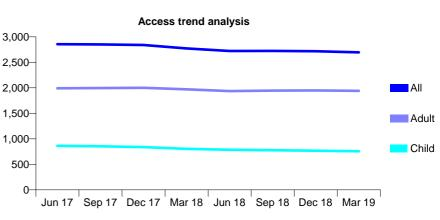
Q50 - Vital Signs At a Glance Contract Report for 175838/0001 - Year end March 2019

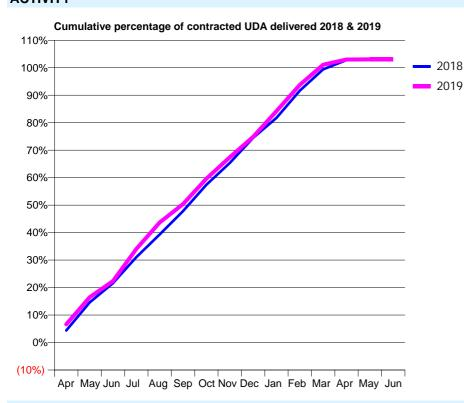
Name or company name	Mr R A FROST & Mr N J RANNS
Contract type name	GDS Contract
Purpose of contract	General
Contract start date	01/05/2012
Contract end date	

18/19 Contracted general activity (UDA)	7,505
Carry forward general activity (UDA)	-150
18/19 Contracted orthodontic activity (UOA)	0
Carry forward orthodontic activity (UOA)	0
Baseline contract value	£216,032.08

ACCESS*







Adjusted Scheduled Activity (UD				
Month	2018	2019		
April	329	498		
May	1,094	1,235		
June	1,619	1,679		
July	2,331	2,555		
August	2,952	3,279		
September	3,587	3,780		
October	4,309	4,476		
November	4,903	5,058		
December	5,589	5,615		
January	6,136	6,319		
February	6,881	7,036		
March	7,460	7,588		
April	7,713	7,730		
May	7,724	7,733		
June	7,724	7,733		

QUALITY						
	Quantity	Base Number	Contract	AT	Region	England
% of FP17s for the same patient ID Re-attending within 3 months - Children	71	1,367	5.2%	9.5%	12.3%	11.8%
% of FP17s for the same patient ID Re-attending within 3 months - Adults	340	3,126	10.9%	12.9%	15.9%	15.7%
% of FP17s for the same patient ID Re-attending between 3 & 9 months - Children	1,044	1,367	76.4%	63.1%	60.2%	58.9%
% of FP17s for the same patient ID Re-attending between 3 & 9 months - Adults	2,122	3,126	67.9%	54.4%	53.0%	50.8%
% of FP17s for Band 1 Urgent Courses	232	4,412	5.3%	7.4%	9.1%	9.1%
% of FP17s Relating to Free Repair or Replacements	18	4,412	0.4%	0.9%	1.0%	0.8%
% of FP17s Relating to Continuations	22	4,412	0.5%	0.9%	1.0%	0.9%
% of Patients satisfied with the dentistry they have received	1	1	N/A	93.3%	93.2%	92.5%
% of Patients satisfied with the time they had to wait for an appointment	1	1	N/A	89.9%	88.1%	87.0%

^{*} This is based on patients treated on this contract for their most recent course of treatment.



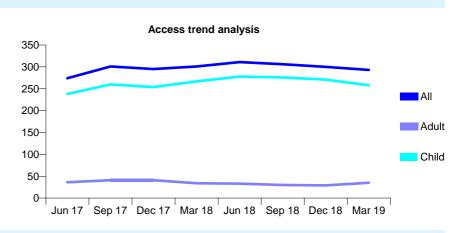
Q50 - Vital Signs At a Glance Contract Report for 177032/0001 - Year end March 2019

Name or company name	Orchard House Dental Care
Contract type name	GDS Contract
Purpose of contract	General and Orthodontic
Contract start date	01/04/2015
Contract end date	

18/19 Contracted general activity (UDA)	390
Carry forward general activity (UDA)	-8
18/19 Contracted orthodontic activity (UOA)	134
Carry forward orthodontic activity (UOA)	0
Baseline contract value	£28.256.14

ACCESS*

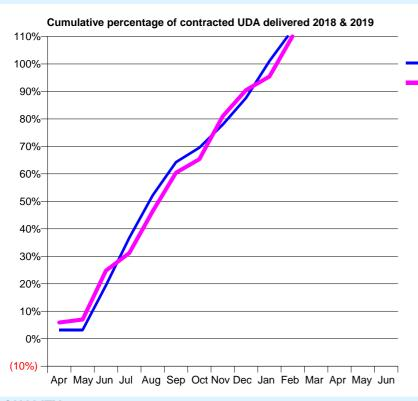
Patients seen in 24 months	Total	Change since previous quarter
Quarter ending March 2018	301	
Quarter ending June 2018	311	1
Quarter ending September 2018	306	1
Quarter ending December 2018	300	1
Quarter ending March 2019	293	1
Variance since March 2018	(2.7%)	1



2018

2019

ACTIVITY



	Adjusted Scheduled Activi	ty (UDA)
Month	2018	2019
April	12	23
May	12	27
June	76	97
July	143	122
August	203	181
September	251	236
October	271	255
November	304	316
December	342	353
January	394	372
February	439	430
March	500	471
April	532	489
May	532	489
June	532	489

QUALITY

	Quantity	Base Number	Contract	AT	Region	England
% of FP17s for the same patient ID Re-attending within 3 months - Children	27	426	6.3%	9.5%	12.3%	11.8%
% of FP17s for the same patient ID Re-attending within 3 months - Adults	2	31	6.5%	12.9%	15.9%	15.7%
% of FP17s for the same patient ID Re-attending between 3 & 9 months - Children	242	426	56.8%	63.1%	60.2%	58.9%
% of FP17s for the same patient ID Re-attending between 3 & 9 months - Adults	20	31	64.5%	54.4%	53.0%	50.8%
% of FP17s for Band 1 Urgent Courses	19	370	5.1%	7.4%	9.1%	9.1%
% of FP17s Relating to Free Repair or Replacements	0	370	0.0%	0.9%	1.0%	0.8%
% of FP17s Relating to Continuations	0	370	0.0%	0.9%	1.0%	0.9%
% of Patients satisfied with the dentistry they have received	0	0	N/A	93.3%	93.2%	92.5%
% of Patients satisfied with the time they had to wait for an appointment	0	0	N/A	89.9%	88.1%	87.0%

^{*} This is based on patients treated on this contract for their most recent course of treatment.

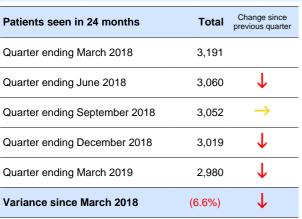


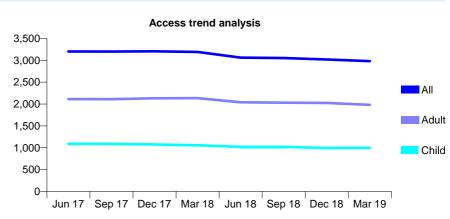
Q50 - Vital Signs At a Glance Contract Report for 177717/0001 - Year end March 2019

Name or company name	Smile Lincs Ltd
Contract type name	GDS Contract
Purpose of contract	General
Contract start date	01/07/2007
Contract end date	

18/19 Contracted general activity (UDA)	9,473
Carry forward general activity (UDA)	-111
18/19 Contracted orthodontic activity (UOA)	0
Carry forward orthodontic activity (UOA)	
Baseline contract value	£238,462.12

ACCESS*

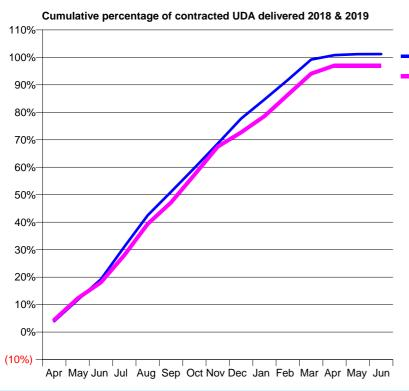




2018

2019

ACTIVITY



Adjusted Scheduled Activ	ity (UDA)
2018	2019
377	425
1,109	1,163
1,821	1,716
2,943	2,654
4,025	3,730
4,835	4,468
5,656	5,421
6,501	6,394
7,360	6,884
8,017	7,446
8,695	8,181
9,394	8,910
9,551	9,189
9,583	9,190
9,584	9,190
	2018 377 1,109 1,821 2,943 4,025 4,835 5,656 6,501 7,360 8,017 8,695 9,394 9,551 9,583

407.						
	Quantity	Base Number	Contract	AT	Region	England
% of FP17s for the same patient ID Re-attending within 3 months - Children	139	1,497	9.3%	9.5%	12.3%	11.8%
% of FP17s for the same patient ID Re-attending within 3 months - Adults	440	2,639	16.7%	12.9%	15.9%	15.7%
% of FP17s for the same patient ID Re-attending between 3 & 9 months - Children	877	1,497	58.6%	63.1%	60.2%	58.9%
% of FP17s for the same patient ID Re-attending between 3 & 9 months - Adults	1,388	2,639	52.6%	54.4%	53.0%	50.8%
% of FP17s for Band 1 Urgent Courses	443	4,143	10.7%	7.4%	9.1%	9.1%
% of FP17s Relating to Free Repair or Replacements	6	4,143	0.1%	0.9%	1.0%	0.8%
% of FP17s Relating to Continuations	61	4,143	1.5%	0.9%	1.0%	0.9%
% of Patients satisfied with the dentistry they have received	1	1	N/A	93.3%	93.2%	92.5%
% of Patients satisfied with the time they had to wait for an appointment	1	1	N/A	89.9%	88.1%	87.0%

^{*} This is based on patients treated on this contract for their most recent course of treatment.



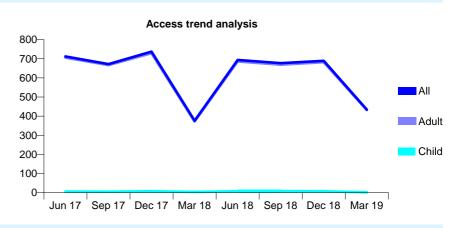
Q50 - Vital Signs At a Glance Contract Report for 177717/0002 - Year end March 2019

Name or company name	Smile Lincs Ltd
Contract type name	PDS Contract
Purpose of contract	General
Contract start date	01/01/2011
Contract end date	31/12/2020

18/19 Contracted general activity (UDA)	1,632
Carry forward general activity (UDA)	-15
18/19 Contracted orthodontic activity (UOA)	0
Carry forward orthodontic activity (UOA)	0
Baseline contract value	£169,430.97

ACCESS*

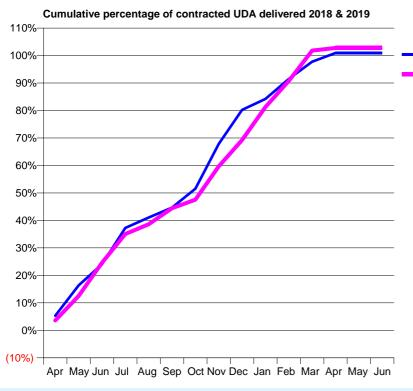
Patients seen in 24 months	Total	Change since previous quarter
Quarter ending March 2018	376	
Quarter ending June 2018	694	1
Quarter ending September 2018	677	\
Quarter ending December 2018	689	\rightarrow
Quarter ending March 2019	434	1
Variance since March 2018	15.4%	1



2018

2019

ACTIVITY



Adjusted Scheduled Activity (UDA)		
Month	2018	2019
April	87	59
May	267	204
June	392	401
July	608	572
August	670	630
September	729	725
October	841	776
November	1,107	974
December	1,309	1,130
January	1,374	1,326
February	1,493	1,481
March	1,595	1,661
April	1,647	1,677
May	1,647	1,677
June	1,647	1,677

	Quantity	Base Number	Contract	AT	Region	England
% of FP17s for the same patient ID Re-attending within 3 months - Children	0	12	0.0%	9.5%	12.3%	11.8%
% of FP17s for the same patient ID Re-attending within 3 months - Adults	13	667	1.9%	12.9%	15.9%	15.7%
% of FP17s for the same patient ID Re-attending between 3 & 9 months - Children	0	12	0.0%	63.1%	60.2%	58.9%
% of FP17s for the same patient ID Re-attending between 3 & 9 months - Adults	16	667	2.4%	54.4%	53.0%	50.8%
% of FP17s for Band 1 Urgent Courses	0	664	0.0%	7.4%	9.1%	9.1%
% of FP17s Relating to Free Repair or Replacements	0	664	0.0%	0.9%	1.0%	0.8%
% of FP17s Relating to Continuations	0	664	0.0%	0.9%	1.0%	0.9%
% of Patients satisfied with the dentistry they have received	0	0	N/A	93.3%	93.2%	92.5%
% of Patients satisfied with the time they had to wait for an appointment	0	0	N/A	89.9%	88.1%	87.0%

^{*} This is based on patients treated on this contract for their most recent course of treatment.



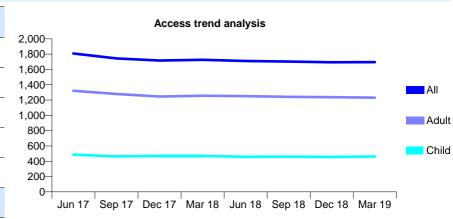
Q50 - Vital Signs At a Glance Contract Report for 178691/0001 - Year end March 2019

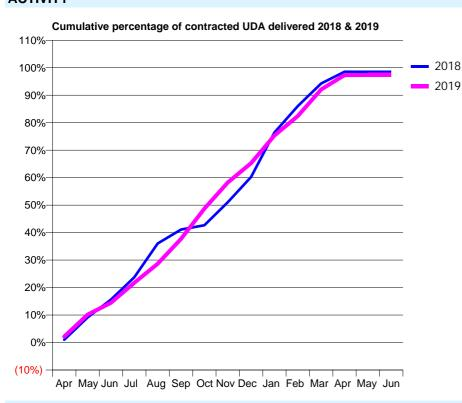
Name or company name	The Regent Street Dental Practice
Contract type name	GDS Contract
Purpose of contract	General and Orthodontic
Contract start date	01/10/2014
Contract end date	

18/19 Contracted general activity (UDA)	5,508
Carry forward general activity (UDA)	81
18/19 Contracted orthodontic activity (UOA)	221
Carry forward orthodontic activity (UOA)	0
Baseline contract value	£165,516.31

ACCESS*

Patients seen in 24 months	Total	Change since previous quarter
Quarter ending March 2018	1,726	
Quarter ending June 2018	1,710	\rightarrow
Quarter ending September 2018	1,703	\rightarrow
Quarter ending December 2018	1,694	\rightarrow
Quarter ending March 2019	1,695	\rightarrow
Variance since March 2018	(1.8%)	↓





	Adjusted Scheduled Activ	ity (UDA)
Month	2018	2019
April	55	120
May	503	560
June	860	796
July	1,308	1,198
August	1,986	1,580
September	2,263	2,076
October	2,350	2,684
November	2,812	3,207
December	3,318	3,596
January	4,209	4,149
February	4,739	4,539
March	5,191	5,071
April	5,428	5,360
May	5,426	5,363
June	5,427	5,364

QUALITY						
	Quantity	Base Number	Contract	AT	Region	England
% of FP17s for the same patient ID Re-attending within 3 months - Children	130	873	14.9%	9.5%	12.3%	11.8%
% of FP17s for the same patient ID Re-attending within 3 months - Adults	391	2,140	18.3%	12.9%	15.9%	15.7%
% of FP17s for the same patient ID Re-attending between 3 & 9 months - Children	610	873	69.9%	63.1%	60.2%	58.9%
% of FP17s for the same patient ID Re-attending between 3 & 9 months - Adults	1,469	2,140	68.6%	54.4%	53.0%	50.8%
% of FP17s for Band 1 Urgent Courses	129	2,977	4.3%	7.4%	9.1%	9.1%
% of FP17s Relating to Free Repair or Replacements	37	2,977	1.2%	0.9%	1.0%	0.8%
% of FP17s Relating to Continuations	18	2,977	0.6%	0.9%	1.0%	0.9%
% of Patients satisfied with the dentistry they have received	2	2	N/A	93.3%	93.2%	92.5%
% of Patients satisfied with the time they had to wait for an appointment	2	2	N/A	89.9%	88.1%	87.0%

^{*} This is based on patients treated on this contract for their most recent course of treatment.

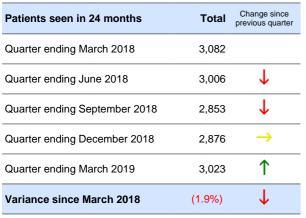


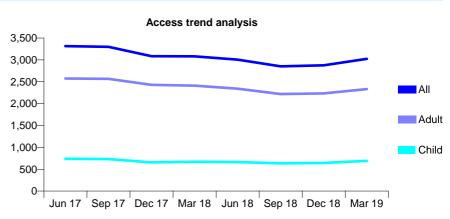
Q50 - Vital Signs At a Glance Contract Report for 178780/0001 - Year end March 2019

Name or company name	Scarborough Dental Care Limited
Contract type name	GDS Contract
Purpose of contract	General
Contract start date	01/09/2008
Contract end date	

18/19 Contracted general activity (UDA)	8,780
Carry forward general activity (UDA)	-176
18/19 Contracted orthodontic activity (UOA)	0
Carry forward orthodontic activity (UOA)	0
Baseline contract value	£262,684.27

ACCESS*

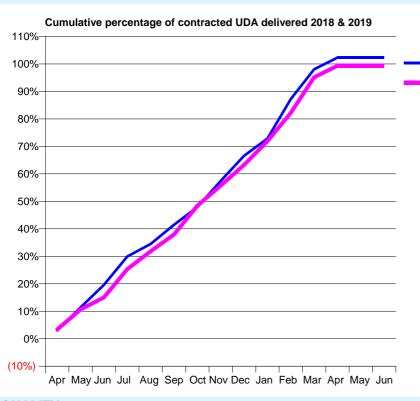




2018

2019

ACTIVITY



	Adjusted Scheduled Activi	ty (UDA)
Month	2018	2019
April	263	297
May	1,000	934
June	1,722	1,323
July	2,628	2,224
August	3,030	2,794
September	3,639	3,330
October	4,206	4,249
November	5,044	4,892
December	5,843	5,553
January	6,396	6,312
February	7,658	7,218
March	8,609	8,351
April	8,984	8,721
May	8,984	8,721
June	8,984	8,721

QUALITY

	Quantity	Base Number	Contract	AT	Region	England
% of FP17s for the same patient ID Re-attending within 3 months - Children	92	1,155	8.0%	9.5%	12.3%	11.8%
% of FP17s for the same patient ID Re-attending within 3 months - Adults	548	3,722	14.7%	12.9%	15.9%	15.7%
% of FP17s for the same patient ID Re-attending between 3 & 9 months - Children	706	1,155	61.1%	63.1%	60.2%	58.9%
% of FP17s for the same patient ID Re-attending between 3 & 9 months - Adults	2,169	3,722	58.3%	54.4%	53.0%	50.8%
% of FP17s for Band 1 Urgent Courses	286	4,702	6.1%	7.4%	9.1%	9.1%
% of FP17s Relating to Free Repair or Replacements	76	4,702	1.6%	0.9%	1.0%	0.8%
% of FP17s Relating to Continuations	116	4,702	2.5%	0.9%	1.0%	0.9%
% of Patients satisfied with the dentistry they have received	2	2	N/A	93.3%	93.2%	92.5%
% of Patients satisfied with the time they had to wait for an appointment	2	2	N/A	89.9%	88.1%	87.0%

^{*} This is based on patients treated on this contract for their most recent course of treatment.

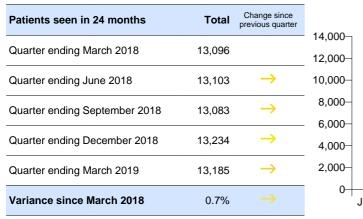


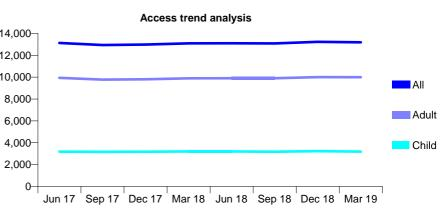
Q50 - Vital Signs At a Glance Contract Report for 179582/0001 - Year end March 2019

Name or company name	Abbey Dental Care
Contract type name	GDS Contract
Purpose of contract	General
Contract start date	01/02/2012
Contract end date	

18/19 Contracted general activity (UDA)	40,900
Carry forward general activity (UDA)	1,419
18/19 Contracted orthodontic activity (UOA)	0
Carry forward orthodontic activity (UOA)	0
Baseline contract value	£1,223,187.08

ACCESS*

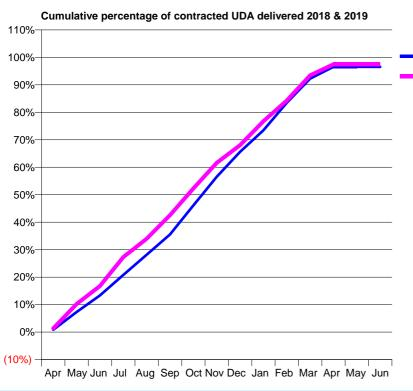




2018

2019

ACTIVITY



Adjusted Scheduled Activity (UDA)				
Month	2018	2019		
April	357	561		
May	3,003	4,185		
June	5,466	6,866		
July	8,511	11,174		
August	11,533	13,906		
September	14,535	17,402		
October	18,867	21,387		
November	23,129	25,194		
December	26,836	27,835		
January	30,045	31,392		
February	34,144	34,471		
March	37,730	38,213		
April	39,484	39,867		
May	39,484	39,857		
June	39,481	39,859		

QO/LLITT						
	Quantity	Base Number	Contract	AT	Region	England
% of FP17s for the same patient ID Re-attending within 3 months - Children	541	5,918	9.1%	9.5%	12.3%	11.8%
% of FP17s for the same patient ID Re-attending within 3 months - Adults	2,926	17,577	16.6%	12.9%	15.9%	15.7%
% of FP17s for the same patient ID Re-attending between 3 & 9 months - Children	4,418	5,918	74.7%	63.1%	60.2%	58.9%
% of FP17s for the same patient ID Re-attending between 3 & 9 months - Adults	11,344	17,577	64.5%	54.4%	53.0%	50.8%
% of FP17s for Band 1 Urgent Courses	1,315	23,436	5.6%	7.4%	9.1%	9.1%
% of FP17s Relating to Free Repair or Replacements	268	23,436	1.1%	0.9%	1.0%	0.8%
% of FP17s Relating to Continuations	222	23,436	0.9%	0.9%	1.0%	0.9%
% of Patients satisfied with the dentistry they have received	7	8	N/A	93.3%	93.2%	92.5%
% of Patients satisfied with the time they had to wait for an appointment	7	8	N/A	89.9%	88.1%	87.0%

^{*} This is based on patients treated on this contract for their most recent course of treatment.

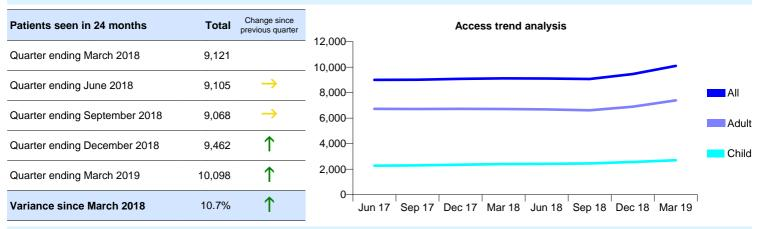


Q50 - Vital Signs At a Glance Contract Report for 180904/0003 - Year end March 2019

Name or company name	Perfect Smile Clinic (UK) Itd
Contract type name	GDS Contract
Purpose of contract	General
Contract start date	25/06/2012
Contract end date	

18/19 Contracted general activity (UDA)	32,500
Carry forward general activity (UDA)	0
18/19 Contracted orthodontic activity (UOA)	0
Carry forward orthodontic activity (UOA)	0
Baseline contract value	£848,377.76

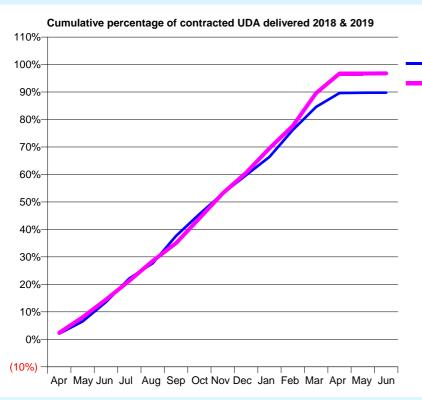
ACCESS*



2018

2019

ACTIVITY



	Adjusted Scheduled Acti	vity (UDA)
Month	2018	2019
April	680	767
May	2,120	2,618
June	4,405	4,700
July	7,200	6,931
August	8,991	9,274
September	12,220	11,369
October	14,809	14,312
November	17,239	17,267
December	19,422	19,709
January	21,575	22,582
February	24,759	25,246
March	27,489	29,119
April	29,133	31,431
May	29,166	31,439
June	29,180	31,453

	Quantity	Base Number	Contract	AT	Region	England
% of FP17s for the same patient ID Re-attending within 3 months - Children	404	4,714	8.6%	9.5%	12.3%	11.8%
% of FP17s for the same patient ID Re-attending within 3 months - Adults	1,382	10,926	12.6%	12.9%	15.9%	15.7%
% of FP17s for the same patient ID Re-attending between 3 & 9 months - Children	3,040	4,714	64.5%	63.1%	60.2%	58.9%
% of FP17s for the same patient ID Re-attending between 3 & 9 months - Adults	6,559	10,926	60.0%	54.4%	53.0%	50.8%
% of FP17s for Band 1 Urgent Courses	920	15,286	6.0%	7.4%	9.1%	9.1%
% of FP17s Relating to Free Repair or Replacements	146	15,286	1.0%	0.9%	1.0%	0.8%
% of FP17s Relating to Continuations	114	15,286	0.7%	0.9%	1.0%	0.9%
% of Patients satisfied with the dentistry they have received	4	5	N/A	93.3%	93.2%	92.5%
% of Patients satisfied with the time they had to wait for an appointment	4	5	N/A	89.9%	88.1%	87.0%

^{*} This is based on patients treated on this contract for their most recent course of treatment.



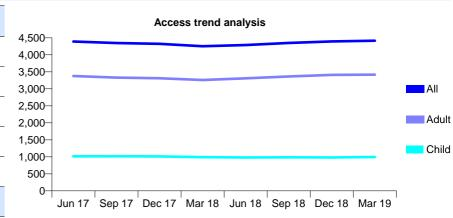
Q50 - Vital Signs At a Glance Contract Report for 182176/0001 - Year end March 2019

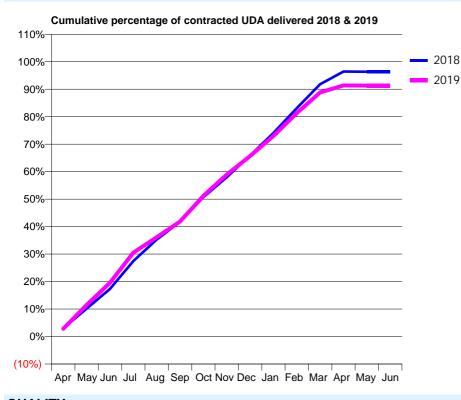
Name or company name	Snaith Dental Care
Contract type name	GDS Contract
Purpose of contract	General
Contract start date	11/01/2010
Contract and date	

18/19 Contracted general activity (UDA)	15,000
Carry forward general activity (UDA)	548
18/19 Contracted orthodontic activity (UOA)	0
Carry forward orthodontic activity (UOA)	0
Baseline contract value	£397,678.02

ACCESS*

Patients seen in 24 months	Total	Change since previous quarter
Quarter ending March 2018	4,251	
Quarter ending June 2018	4,290	\rightarrow
Quarter ending September 2018	4,350	\rightarrow
Quarter ending December 2018	4,393	\rightarrow
Quarter ending March 2019	4,414	\rightarrow
Variance since March 2018	3.8%	1





Adjusted Scheduled Activity (UDA)					
2018	2019				
447	421				
1,524	1,722				
2,597	2,934				
4,118	4,578				
5,293	5,420				
6,261	6,275				
7,603	7,678				
8,693	8,841				
9,880	9,848				
11,112	10,949				
12,470	12,191				
13,771	13,324				
14,463	13,706				
14,452	13,696				
14,452	13,696				
	2018 447 1,524 2,597 4,118 5,293 6,261 7,603 8,693 9,880 11,112 12,470 13,771 14,463 14,452				

QUALITY						
	Quantity	Base Number	Contract	AT	Region	England
% of FP17s for the same patient ID Re-attending within 3 months - Children	324	2,116	15.3%	9.5%	12.3%	11.8%
% of FP17s for the same patient ID Re-attending within 3 months - Adults	901	6,020	15.0%	12.9%	15.9%	15.7%
% of FP17s for the same patient ID Re-attending between 3 $&9$ months - Children	1,487	2,116	70.3%	63.1%	60.2%	58.9%
% of FP17s for the same patient ID Re-attending between 3 $&9$ months - Adults	4,020	6,020	66.8%	54.4%	53.0%	50.8%
% of FP17s for Band 1 Urgent Courses	493	7,995	6.2%	7.4%	9.1%	9.1%
% of FP17s Relating to Free Repair or Replacements	66	7,995	0.8%	0.9%	1.0%	0.8%
% of FP17s Relating to Continuations	41	7,995	0.5%	0.9%	1.0%	0.9%
% of Patients satisfied with the dentistry they have received	12	12	100.0%	93.3%	93.2%	92.5%
% of Patients satisfied with the time they had to wait for an appointment	11	12	91.7%	89.9%	88.1%	87.0%

^{*} This is based on patients treated on this contract for their most recent course of treatment.

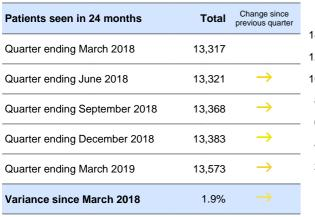


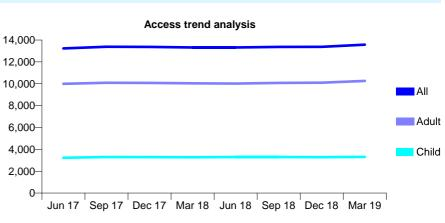
Q50 - Vital Signs At a Glance Contract Report for 183679/0001 - Year end March 2019

Name or company name	Hessle Grange Dental Care Ltd.
Contract type name	GDS Contract
Purpose of contract	General
Contract start date	01/07/2008
Contract end date	

18/19 Contracted general activity (UDA)	33,167
Carry forward general activity (UDA)	0
18/19 Contracted orthodontic activity (UOA)	0
Carry forward orthodontic activity (UOA)	0
Baseline contract value	£1,006,580.03

ACCESS*

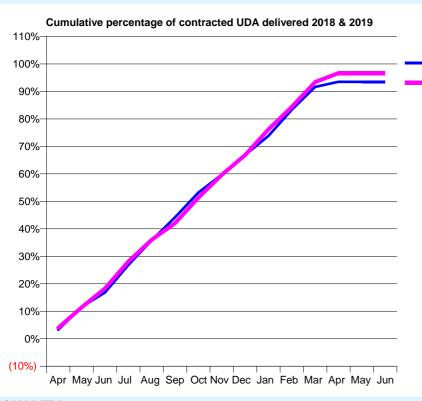




2018

2019

ACTIVITY



Adjusted Scheduled Activity (UDA)					
Month	2018	2019			
April	1,081	1,312			
May	3,855	3,783			
June	5,569	6,073			
July	8,886	9,304			
August	11,879	11,940			
September	14,642	13,945			
October	17,638	17,013			
November	19,807	19,777			
December	22,161	22,160			
January	24,476	25,258			
February	27,636	27,986			
March	30,399	30,984			
April	31,005	32,050			
May	31,002	32,054			
June	31,001	32,055			

	Quantity	Base Number	Contract	AT	Region	England
% of FP17s for the same patient ID Re-attending within 3 months - Children	312	5,066	6.2%	9.5%	12.3%	11.8%
% of FP17s for the same patient ID Re-attending within 3 months - Adults	1,610	13,528	11.9%	12.9%	15.9%	15.7%
% of FP17s for the same patient ID Re-attending between 3 & 9 months - Children	3,381	5,066	66.7%	63.1%	60.2%	58.9%
% of FP17s for the same patient ID Re-attending between 3 & 9 months - Adults	5,161	13,528	38.2%	54.4%	53.0%	50.8%
% of FP17s for Band 1 Urgent Courses	1,566	17,951	8.7%	7.4%	9.1%	9.1%
% of FP17s Relating to Free Repair or Replacements	257	17,951	1.4%	0.9%	1.0%	0.8%
% of FP17s Relating to Continuations	274	17,951	1.5%	0.9%	1.0%	0.9%
% of Patients satisfied with the dentistry they have received	2	2	N/A	93.3%	93.2%	92.5%
% of Patients satisfied with the time they had to wait for an appointment	2	2	N/A	89.9%	88.1%	87.0%

^{*} This is based on patients treated on this contract for their most recent course of treatment.



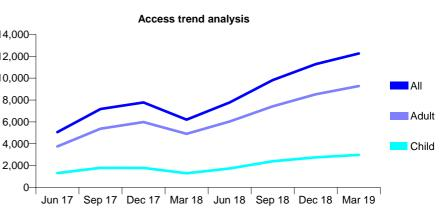
Q50 - Vital Signs At a Glance Contract Report for 189995/0001 - Year end March 2019

Name or company name	Priory House Dental Care Ltd.
Contract type name	GDS Contract
Purpose of contract	General
Contract start date	01/04/2009
Contract end date	

18/19 Contracted general activity (UDA)	36,750
Carry forward general activity (UDA)	0
18/19 Contracted orthodontic activity (UOA)	0
Carry forward orthodontic activity (UOA)	0
Baseline contract value	£1,030,912.27

ACCESS*

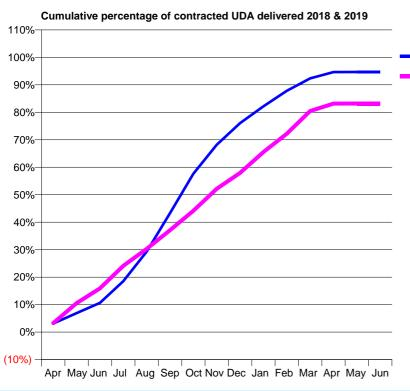




2018

2019

ACTIVITY



Adjusted Scheduled Activity (UDA)					
Month	2018	2019			
April	589	1,212			
May	1,297	3,881			
June	1,997	5,847			
July	3,477	8,865			
August	5,501	11,131			
September	8,118	13,635			
October	10,808	16,228			
November	12,782	19,172			
December	14,256	21,294			
January	15,405	24,087			
February	16,466	26,535			
March	17,312	29,571			
April	17,744	30,557			
May	17,748	30,576			
June	17,748	30,564			

QUALITY

	Quantity	Base Number	Contract	AT	Region	England
% of FP17s for the same patient ID Re-attending within 3 months - Children	219	4,540	4.8%	9.5%	12.3%	11.8%
% of FP17s for the same patient ID Re-attending within 3 months - Adults	1,353	13,498	10.0%	12.9%	15.9%	15.7%
% of FP17s for the same patient ID Re-attending between 3 & 9 months - Children	1,865	4,540	41.1%	63.1%	60.2%	58.9%
% of FP17s for the same patient ID Re-attending between 3 & 9 months - Adults	5,438	13,498	40.3%	54.4%	53.0%	50.8%
% of FP17s for Band 1 Urgent Courses	1,272	17,092	7.4%	7.4%	9.1%	9.1%
% of FP17s Relating to Free Repair or Replacements	183	17,092	1.1%	0.9%	1.0%	0.8%
% of FP17s Relating to Continuations	123	17,092	0.7%	0.9%	1.0%	0.9%
% of Patients satisfied with the dentistry they have received	8	9	N/A	93.3%	93.2%	92.5%
% of Patients satisfied with the time they had to wait for an appointment	6	9	N/A	89.9%	88.1%	87.0%

^{*} This is based on patients treated on this contract for their most recent course of treatment.

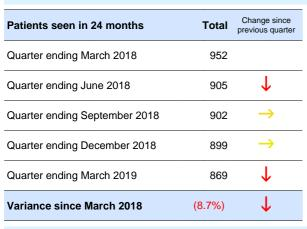


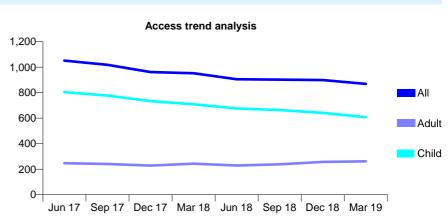
Q50 - Vital Signs At a Glance Contract Report for 190195/0005 - Year end March 2019

Name or company name	Xeon Smiles UK Ltd
Contract type name	GDS Contract
Purpose of contract	General
Contract start date	01/05/2008
Contract end date	

18/19 Contracted general activity (UDA)	2,200
Carry forward general activity (UDA)	0
18/19 Contracted orthodontic activity (UOA)	0
Carry forward orthodontic activity (UOA)	0
Baseline contract value	£53,673.57

ACCESS*

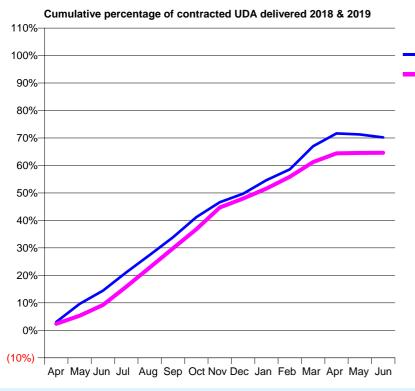




2018

2019

ACTIVITY



Adjusted Scheduled Activity (UDA)					
Month	2018	2019			
April	67	52			
May	212	117			
June	317	203			
July	464	349			
August	604	502			
September	745	656			
October	906	809			
November	1,025	983			
December	1,093	1,055			
January	1,202	1,135			
February	1,289	1,229			
March	1,474	1,347			
April	1,576	1,417			
May	1,568	1,420			
June	1,544	1,421			

	Quantity	Base Number	Contract	AT	Region	England
% of FP17s for the same patient ID Re-attending within 3 months - Children	31	733	4.2%	9.5%	12.3%	11.8%
% of FP17s for the same patient ID Re-attending within 3 months - Adults	14	209	6.7%	12.9%	15.9%	15.7%
% of FP17s for the same patient ID Re-attending between 3 & 9 months - Children	424	733	57.8%	63.1%	60.2%	58.9%
% of FP17s for the same patient ID Re-attending between 3 & 9 months - Adults	95	209	45.5%	54.4%	53.0%	50.8%
% of FP17s for Band 1 Urgent Courses	37	940	3.9%	7.4%	9.1%	9.1%
% of FP17s Relating to Free Repair or Replacements	1	940	0.1%	0.9%	1.0%	0.8%
% of FP17s Relating to Continuations	0	940	0.0%	0.9%	1.0%	0.9%
% of Patients satisfied with the dentistry they have received	1	1	N/A	93.3%	93.2%	92.5%
% of Patients satisfied with the time they had to wait for an appointment	1	1	N/A	89.9%	88.1%	87.0%

^{*} This is based on patients treated on this contract for their most recent course of treatment.

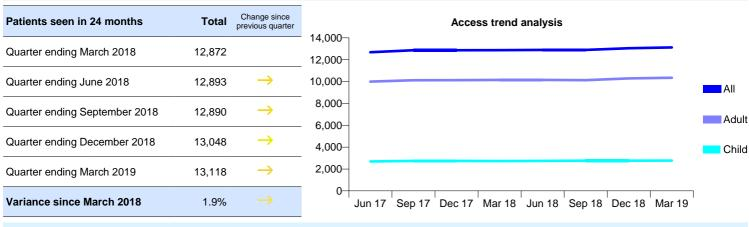


Q50 - Vital Signs At a Glance Contract Report for 190586/0001 - Year end March 2019

Name or company name	SELBY DENTAL CARE LTD
Contract type name	GDS Contract
Purpose of contract	General
Contract start date	01/04/2011
Contract and date	

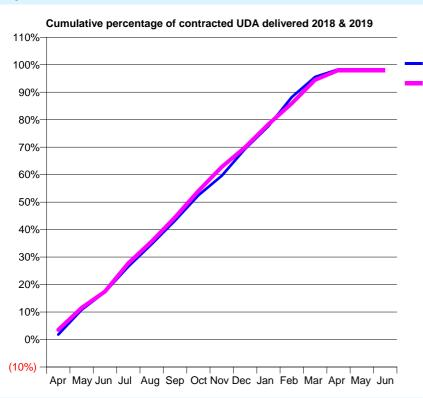
18/19 Contracted general activity (UDA)	34,448
Carry forward general activity (UDA)	581
18/19 Contracted orthodontic activity (UOA)	0
Carry forward orthodontic activity (UOA)	0
Baseline contract value	£1,022,826.81

ACCESS*



2018

2019



	Adjusted Scheduled Act	ivity (UDA)
Month	2018	2019
April	614	1,220
May	3,735	3,986
June	5,960	6,015
July	9,143	9,568
August	11,964	12,309
September	14,905	15,314
October	18,068	18,617
November	20,537	21,636
December	23,896	24,085
January	26,743	26,991
February	30,394	29,603
March	32,917	32,547
April	33,867	33,764
May	33,867	33,764
June	33,867	33,764

QUALITY						
	Quantity	Base Number	Contract	AT	Region	England
% of FP17s for the same patient ID Re-attending within 3 months - Children	301	4,855	6.2%	9.5%	12.3%	11.8%
% of FP17s for the same patient ID Re-attending within 3 months - Adults	1,725	16,287	10.6%	12.9%	15.9%	15.7%
% of FP17s for the same patient ID Re-attending between 3 & 9 months - Children		4,855	74.4%	63.1%	60.2%	58.9%
% of FP17s for the same patient ID Re-attending between 3 & 9 months - Adults		16,287	62.6%	54.4%	53.0%	50.8%
% of FP17s for Band 1 Urgent Courses		19,514	5.0%	7.4%	9.1%	9.1%
% of FP17s Relating to Free Repair or Replacements		19,514	0.6%	0.9%	1.0%	0.8%
% of FP17s Relating to Continuations		19,514	0.9%	0.9%	1.0%	0.9%
% of Patients satisfied with the dentistry they have received		16	93.8%	93.3%	93.2%	92.5%
% of Patients satisfied with the time they had to wait for an appointment	16	16	100.0%	89.9%	88.1%	87.0%

^{*} This is based on patients treated on this contract for their most recent course of treatment.

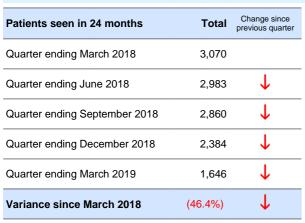


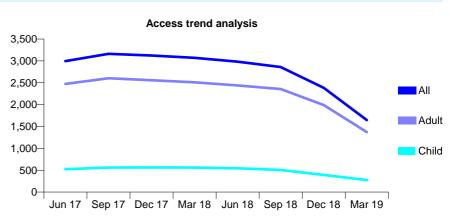
Q50 - Vital Signs At a Glance Contract Report for 191116/0002 - Year end March 2019

Name or company name	THE COSMETIC DENTAL PRACTICE LIMI
Contract type name	GDS Contract
Purpose of contract	General
Contract start date	20/04/2015
Contract end date	14/08/2018

18/19 Contracted general activity (UDA)	4,452
Carry forward general activity (UDA)	0
18/19 Contracted orthodontic activity (UOA)	0
Carry forward orthodontic activity (UOA)	0
Baseline contract value	£143,240.39

ACCESS*

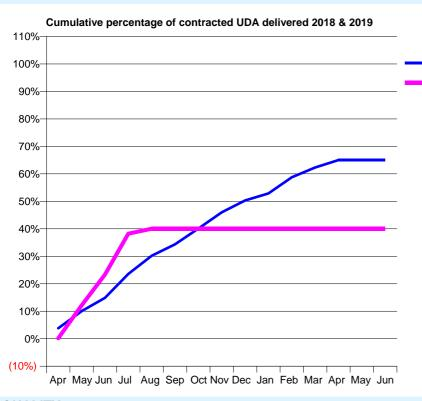




2018

2019

ACTIVITY



	Adjusted Scheduled Activit	ty (UDA)
Month	2018	2019
April	456	7
May	1,204	539
June	1,783	1,039
July	2,830	1,703
August	3,623	1,783
September	4,123	1,783
October	4,809	1,783
November	5,521	1,783
December	6,038	1,783
January	6,345	1,783
February	7,051	1,783
March	7,478	1,783
April	7,802	1,783
May	7,803	1,783
June	7,803	1,783

QUALITY

	Quantity	Base Number	Contract	AT	Region	England
% of FP17s for the same patient ID Re-attending within 3 months - Children	14	190	7.4%	9.5%	12.3%	11.8%
% of FP17s for the same patient ID Re-attending within 3 months - Adults	104	955	10.9%	12.9%	15.9%	15.7%
% of FP17s for the same patient ID Re-attending between 3 & 9 months - Children	124	190	65.3%	63.1%	60.2%	58.9%
% of FP17s for the same patient ID Re-attending between 3 & 9 months - Adults	615	955	64.4%	54.4%	53.0%	50.8%
% of FP17s for Band 1 Urgent Courses	78	969	8.0%	7.4%	9.1%	9.1%
% of FP17s Relating to Free Repair or Replacements	2	969	0.2%	0.9%	1.0%	0.8%
% of FP17s Relating to Continuations	7	969	0.7%	0.9%	1.0%	0.9%
% of Patients satisfied with the dentistry they have received	1	1	N/A	93.3%	93.2%	92.5%
% of Patients satisfied with the time they had to wait for an appointment	1	1	N/A	89.9%	88.1%	87.0%

^{*} This is based on patients treated on this contract for their most recent course of treatment.



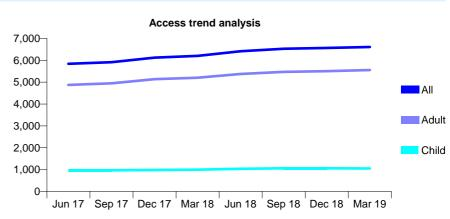
Q50 - Vital Signs At a Glance Contract Report for 191361/0001 - Year end March 2019

Name or company name	Hopkins & Poyner Dental Surgery
Contract type name	GDS Contract
Purpose of contract	General
Contract start date	01/12/2014
Contract end date	

18/19 Contracted general activity (UDA)	16,835
Carry forward general activity (UDA)	0
18/19 Contracted orthodontic activity (UOA)	0
Carry forward orthodontic activity (UOA)	0
Baseline contract value	£503,715.30

ACCESS*

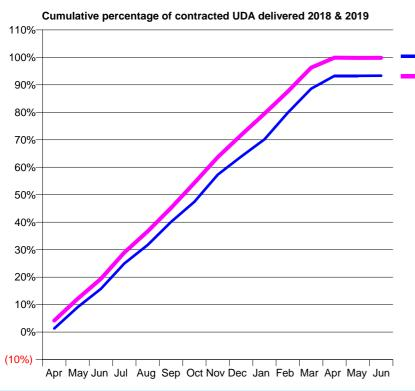




2018

2019

ACTIVITY



	Adjusted Scheduled Activity (UDA)					
Month	2018	2019				
April	225	707				
May	1,532	2,039				
June	2,656	3,271				
July	4,208	4,878				
August	5,342	6,175				
September	6,749	7,610				
October	7,985	9,140				
November	9,647	10,723				
December	10,750	12,066				
January	11,809	13,383				
February	13,443	14,741				
March	14,908	16,202				
April	15,704	16,813				
May	15,704	16,802				
June	15,709	16,807				

QUALITY

QOALIT I									
	Quantity	Base Number	Contract	AT	Region	England			
% of FP17s for the same patient ID Re-attending within 3 months - Children		1,638	6.3%	9.5%	12.3%	11.8%			
% of FP17s for the same patient ID Re-attending within 3 months - Adults		8,206	13.4%	12.9%	15.9%	15.7%			
% of FP17s for the same patient ID Re-attending between 3 & 9 months - Children		1,638	60.1%	63.1%	60.2%	58.9%			
% of FP17s for the same patient ID Re-attending between 3 & 9 months - Adults	4,881	8,206	59.5%	54.4%	53.0%	50.8%			
% of FP17s for Band 1 Urgent Courses	588	8,914	6.6%	7.4%	9.1%	9.1%			
% of FP17s Relating to Free Repair or Replacements		8,914	1.6%	0.9%	1.0%	0.8%			
% of FP17s Relating to Continuations		8,914	1.4%	0.9%	1.0%	0.9%			
% of Patients satisfied with the dentistry they have received		9	N/A	93.3%	93.2%	92.5%			
% of Patients satisfied with the time they had to wait for an appointment		9	N/A	89.9%	88.1%	87.0%			

^{*} This is based on patients treated on this contract for their most recent course of treatment.

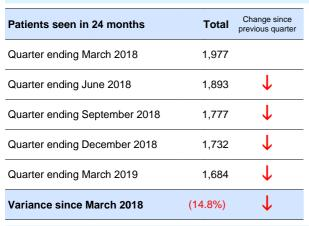


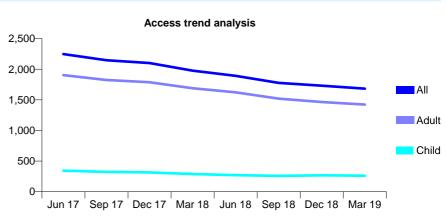
Q50 - Vital Signs At a Glance Contract Report for 191833/0001 - Year end March 2019

Name or company name	Aishwaryam Limited
Contract type name	GDS Contract
Purpose of contract	General
Contract start date	01/04/2012
Contract end date	

18/19 Contracted general activity (UDA)	8,265
Carry forward general activity (UDA)	-29
18/19 Contracted orthodontic activity (UOA)	0
Carry forward orthodontic activity (UOA)	0
Baseline contract value	£250,732.06

ACCESS*

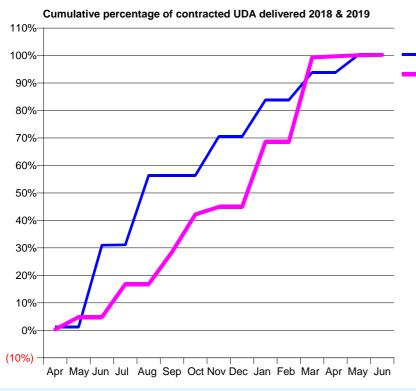




2018

2019

ACTIVITY



Adjusted Scheduled Activity (UDA)					
Month	2018	2019			
April	106	29			
May	106	399			
June	2,561	399			
July	2,573	1,390			
August	4,660	1,390			
September	4,660	2,353			
October	4,660	3,487			
November	5,825	3,712			
December	5,825	3,712			
January	6,926	5,667			
February	6,926	5,667			
March	7,758	8,206			
April	7,758	8,243			
May	8,294	8,275			
June	8,294	8,285			

	Quantity	Base Number	Contract	AT	Region	England
% of FP17s for the same patient ID Re-attending within 3 months - Children		426	5.4%	9.5%	12.3%	11.8%
% of FP17s for the same patient ID Re-attending within 3 months - Adults	275	2,156	12.8%	12.9%	15.9%	15.7%
% of FP17s for the same patient ID Re-attending between 3 & 9 months - Children	223	426	52.3%	63.1%	60.2%	58.9%
% of FP17s for the same patient ID Re-attending between 3 & 9 months - Adults	1,152	2,156	53.4%	54.4%	53.0%	50.8%
% of FP17s for Band 1 Urgent Courses	216	2,467	8.8%	7.4%	9.1%	9.1%
% of FP17s Relating to Free Repair or Replacements	4	2,467	0.2%	0.9%	1.0%	0.8%
% of FP17s Relating to Continuations	27	2,467	1.1%	0.9%	1.0%	0.9%
% of Patients satisfied with the dentistry they have received	4	4	N/A	93.3%	93.2%	92.5%
% of Patients satisfied with the time they had to wait for an appointment	3	4	N/A	89.9%	88.1%	87.0%

^{*} This is based on patients treated on this contract for their most recent course of treatment.

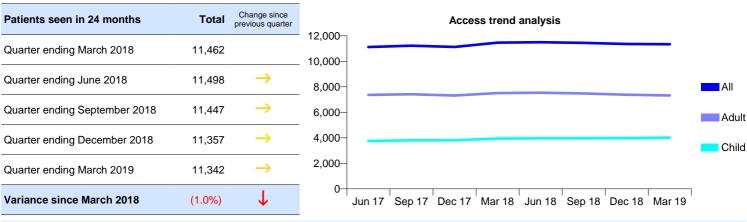


Q50 - Vital Signs At a Glance Contract Report for 193445/0001 - Year end March 2019

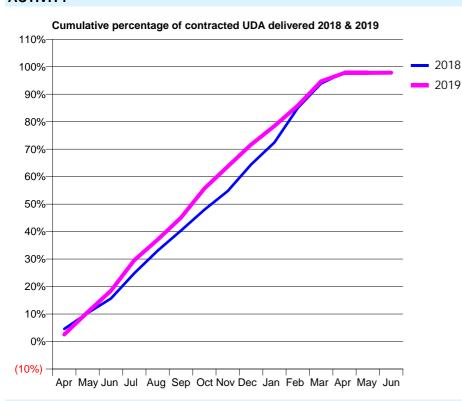
Name or company name	Genesis Dental Care
Contract type name	GDS Contract
Purpose of contract	General
Contract start date	17/08/2009
Contract end date	

18/19 Contracted general activity (UDA)	29,200
Carry forward general activity (UDA)	616
18/19 Contracted orthodontic activity (UOA)	0
Carry forward orthodontic activity (UOA)	0
Baseline contract value	£789,043.30

ACCESS*



ACTIVITY



	Adjusted Scheduled Activ	vity (UDA)
Month	2018	2019
April	1,346	745
May	3,020	3,125
June	4,571	5,395
July	7,258	8,647
August	9,654	10,834
September	11,786	13,172
October	14,002	16,261
November	15,989	18,604
December	18,813	20,922
January	21,153	22,907
February	24,828	25,074
March	27,429	27,651
April	28,582	28,544
May	28,581	28,549
June	28,584	28,564

QUALITY						
	Quantity	Base Number	Contract	AT	Region	England
% of FP17s for the same patient ID Re-attending within 3 months - Children	268	5,785	4.6%	9.5%	12.3%	11.8%
% of FP17s for the same patient ID Re-attending within 3 months - Adults	772	9,292	8.3%	12.9%	15.9%	15.7%
% of FP17s for the same patient ID Re-attending between 3 $&9$ months - Children	3,709	5,785	64.1%	63.1%	60.2%	58.9%
% of FP17s for the same patient ID Re-attending between 3 $&9$ months - Adults	5,502	9,292	59.2%	54.4%	53.0%	50.8%
% of FP17s for Band 1 Urgent Courses	986	15,007	6.6%	7.4%	9.1%	9.1%
% of FP17s Relating to Free Repair or Replacements	50	15,007	0.3%	0.9%	1.0%	0.8%
% of FP17s Relating to Continuations	20	15,007	0.1%	0.9%	1.0%	0.9%
% of Patients satisfied with the dentistry they have received	3	3	N/A	93.3%	93.2%	92.5%
% of Patients satisfied with the time they had to wait for an appointment	3	3	N/A	89.9%	88.1%	87.0%

^{*} This is based on patients treated on this contract for their most recent course of treatment.

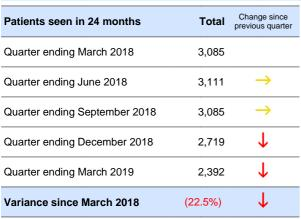


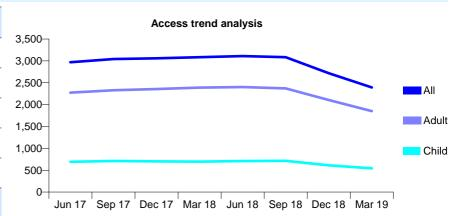
Q50 - Vital Signs At a Glance Contract Report for 194581/0001 - Year end March 2019

Name or company name	East Ayton Dental Practice Limited
Contract type name	GDS Contract
Purpose of contract	General
Contract start date	01/10/2007
Contract end date	31/03/2019

18/19 Contracted general activity (UDA)	10,658
Carry forward general activity (UDA)	-213
18/19 Contracted orthodontic activity (UOA)	0
Carry forward orthodontic activity (UOA)	0
Baseline contract value	£335,980.97

ACCESS*

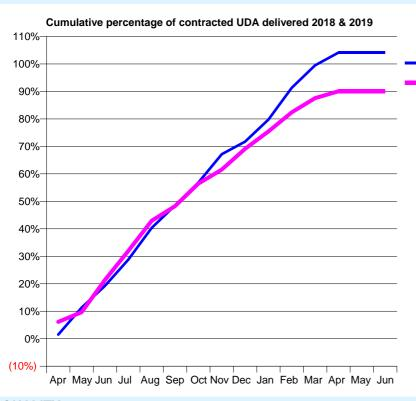




2018

2019

ACTIVITY



	Adjusted Scheduled Activ	ity (UDA)
Month	2018	2019
April	159	653
May	1,206	1,028
June	2,049	2,280
July	3,069	3,406
August	4,300	4,576
September	5,167	5,142
October	6,056	6,018
November	7,155	6,561
December	7,644	7,364
January	8,501	8,040
February	9,734	8,782
March	10,605	9,331
April	11,096	9,599
May	11,096	9,599
June	11,096	9,599

QUALITY

	Quantity	Base Number	Contract	AT	Region	England
% of FP17s for the same patient ID Re-attending within 3 months - Children	74	1,105	6.7%	9.5%	12.3%	11.8%
% of FP17s for the same patient ID Re-attending within 3 months - Adults	556	3,816	14.6%	12.9%	15.9%	15.7%
% of FP17s for the same patient ID Re-attending between 3 & 9 months - Children	823	1,105	74.5%	63.1%	60.2%	58.9%
% of FP17s for the same patient ID Re-attending between 3 & 9 months - Adults	2,786	3,816	73.0%	54.4%	53.0%	50.8%
% of FP17s for Band 1 Urgent Courses	260	4,805	5.4%	7.4%	9.1%	9.1%
% of FP17s Relating to Free Repair or Replacements	125	4,805	2.6%	0.9%	1.0%	0.8%
% of FP17s Relating to Continuations	122	4,805	2.5%	0.9%	1.0%	0.9%
% of Patients satisfied with the dentistry they have received	2	2	N/A	93.3%	93.2%	92.5%
% of Patients satisfied with the time they had to wait for an appointment	2	2	N/A	89.9%	88.1%	87.0%

^{*} This is based on patients treated on this contract for their most recent course of treatment.

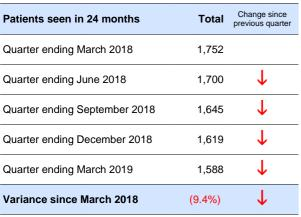


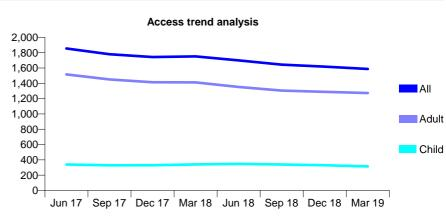
Q50 - Vital Signs At a Glance Contract Report for 194794/0001 - Year end March 2019

Name or company name	The Corner Dental Practice
Contract type name	GDS Contract
Purpose of contract	General
Contract start date	01/07/2012
Contract end date	

18/19 Contracted general activity (UDA)	5,500
Carry forward general activity (UDA)	-110
18/19 Contracted orthodontic activity (UOA)	0
Carry forward orthodontic activity (UOA)	0
Baseline contract value	£160,468.53

ACCESS*

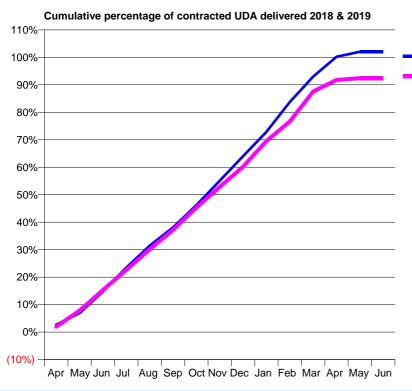




2018

2019

ACTIVITY



	Adjusted Scheduled Activ	ity (UDA)
Month	2018	2019
April	148	110
May	382	431
June	813	842
July	1,292	1,246
August	1,730	1,657
September	2,095	2,043
October	2,541	2,492
November	3,029	2,906
December	3,522	3,310
January	4,009	3,824
February	4,605	4,214
March	5,113	4,814
April	5,510	5,046
May	5,611	5,082
June	5,611	5,082

QUALITY

	Quantity	Base Number	Contract	AT	Region	England
% of FP17s for the same patient ID Re-attending within 3 months - Children	6	513	1.2%	9.5%	12.3%	11.8%
% of FP17s for the same patient ID Re-attending within 3 months - Adults	54	1,548	3.5%	12.9%	15.9%	15.7%
% of FP17s for the same patient ID Re-attending between 3 & 9 months - Children	374	513	72.9%	63.1%	60.2%	58.9%
% of FP17s for the same patient ID Re-attending between 3 & 9 months - Adults	917	1,548	59.2%	54.4%	53.0%	50.8%
% of FP17s for Band 1 Urgent Courses	50	2,009	2.5%	7.4%	9.1%	9.1%
% of FP17s Relating to Free Repair or Replacements	0	2,009	0.0%	0.9%	1.0%	0.8%
% of FP17s Relating to Continuations	2	2,009	0.1%	0.9%	1.0%	0.9%
% of Patients satisfied with the dentistry they have received	6	6	N/A	93.3%	93.2%	92.5%
% of Patients satisfied with the time they had to wait for an appointment	6	6	N/A	89.9%	88.1%	87.0%

^{*} This is based on patients treated on this contract for their most recent course of treatment.



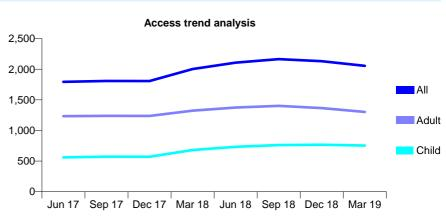
Q50 - Vital Signs At a Glance Contract Report for 197432/0001 - Year end March 2019

Name or company name	FINKLE HILL DENTAL CARE LTD
Contract type name	GDS Contract
Purpose of contract	General
Contract start date	01/05/2012
Contract end date	

18/19 Contracted general activity (UDA)	4,000
Carry forward general activity (UDA)	38
18/19 Contracted orthodontic activity (UOA)	0
Carry forward orthodontic activity (UOA)	0
Baseline contract value	£123,127.27

ACCESS*

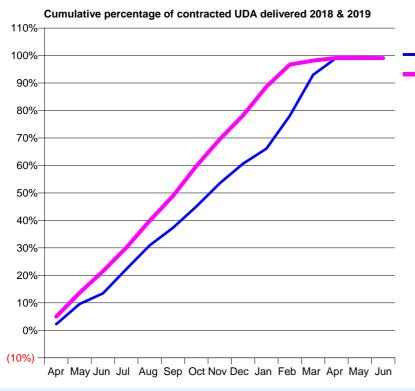




2018

2019

ACTIVITY



Adjusted Scheduled Activity (UDA)			
Month	2018	2019	
April	89	200	
May	384	547	
June	537	860	
July	890	1,204	
August	1,237	1,595	
September	1,493	1,956	
October	1,803	2,392	
November	2,141	2,781	
December	2,426	3,128	
January	2,645	3,547	
February	3,123	3,868	
March	3,719	3,926	
April	3,966	3,965	
May	3,963	3,965	
June	3,962	3,962	

	Quantity	Base Number	Contract	AT	Region	England
% of FP17s for the same patient ID Re-attending within 3 months - Children	82	1,138	7.2%	9.5%	12.3%	11.8%
% of FP17s for the same patient ID Re-attending within 3 months - Adults	226	1,843	12.3%	12.9%	15.9%	15.7%
% of FP17s for the same patient ID Re-attending between 3 & 9 months - Children	718	1,138	63.1%	63.1%	60.2%	58.9%
% of FP17s for the same patient ID Re-attending between 3 & 9 months - Adults	1,209	1,843	65.6%	54.4%	53.0%	50.8%
% of FP17s for Band 1 Urgent Courses	64	2,467	2.6%	7.4%	9.1%	9.1%
% of FP17s Relating to Free Repair or Replacements	25	2,467	1.0%	0.9%	1.0%	0.8%
% of FP17s Relating to Continuations	6	2,467	0.2%	0.9%	1.0%	0.9%
% of Patients satisfied with the dentistry they have received	1	1	N/A	93.3%	93.2%	92.5%
% of Patients satisfied with the time they had to wait for an appointment	1	1	N/A	89.9%	88.1%	87.0%

^{*} This is based on patients treated on this contract for their most recent course of treatment.



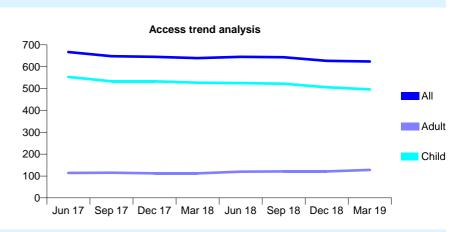
Q50 - Vital Signs At a Glance Contract Report for 197580/0001 - Year end March 2019

Name or company name	CLOCK TOWER DENTAL CARE LTD.
Contract type name	GDS Contract
Purpose of contract	General and Orthodontic
Contract start date	01/12/2012
Contract end date	

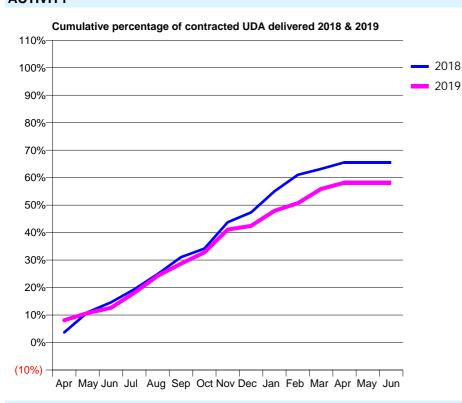
18/19 Contracted general activity (UDA)	2,000
Carry forward general activity (UDA)	0
18/19 Contracted orthodontic activity (UOA)	398
Carry forward orthodontic activity (UOA)	4
Baseline contract value	£92,703.24

ACCESS*

Patients seen in 24 months	Total	Change since previous quarter
Quarter ending March 2018	639	
Quarter ending June 2018	645	\rightarrow
Quarter ending September 2018	643	\rightarrow
Quarter ending December 2018	627	1
Quarter ending March 2019	624	\rightarrow
Variance since March 2018	(2.3%)	↓



ACTIVITY



Adjusted Scheduled Activity (UDA)		
Month	2018	2019
April	74	162
May	221	215
June	293	253
July	388	361
August	498	486
September	622	574
October	684	656
November	876	822
December	947	849
January	1,101	958
February	1,220	1,015
March	1,264	1,118
April	1,312	1,163
May	1,312	1,163
June	1,312	1,163

QUALITY						
	Quantity	Base Number	Contract	AT	Region	England
% of FP17s for the same patient ID Re-attending within 3 months - Children		877	8.8%	9.5%	12.3%	11.8%
% of FP17s for the same patient ID Re-attending within 3 months - Adults	3	46	6.5%	12.9%	15.9%	15.7%
% of FP17s for the same patient ID Re-attending between 3 & 9 months - Children	636	877	72.5%	63.1%	60.2%	58.9%
% of FP17s for the same patient ID Re-attending between 3 & 9 months - Adults	39	46	84.8%	54.4%	53.0%	50.8%
% of FP17s for Band 1 Urgent Courses	27	881	3.1%	7.4%	9.1%	9.1%
% of FP17s Relating to Free Repair or Replacements	1	881	0.1%	0.9%	1.0%	0.8%
% of FP17s Relating to Continuations	1	881	0.1%	0.9%	1.0%	0.9%
% of Patients satisfied with the dentistry they have received	0	0	N/A	93.3%	93.2%	92.5%
% of Patients satisfied with the time they had to wait for an appointment	0	0	N/A	89.9%	88.1%	87.0%

^{*} This is based on patients treated on this contract for their most recent course of treatment.

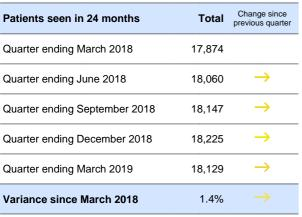


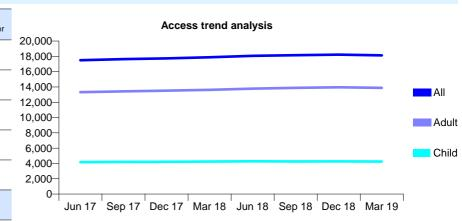
Q50 - Vital Signs At a Glance Contract Report for 213683/0001 - Year end March 2019

Name or company name	MRS C BOLLAND	
Contract type name	GDS Contract	
Purpose of contract	General	
Contract start date	01/04/2006	
Contract end date		

18/19 Contracted general activity (UDA)	43,039
Carry forward general activity (UDA)	-735
18/19 Contracted orthodontic activity (UOA)	0
Carry forward orthodontic activity (UOA)	0
Baseline contract value	£1,093,696.31

ACCESS*

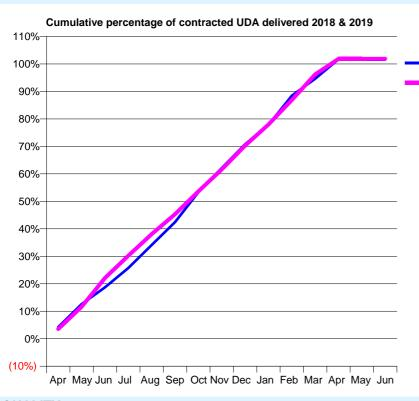




2018

2019

ACTIVITY



	Adjusted Scheduled Activ	vity (UDA)
Month	2018	2019
April	1,825	1,519
May	5,430	5,008
June	8,049	9,507
July	11,080	13,008
August	14,684	16,389
September	18,266	19,489
October	22,939	23,083
November	26,728	26,509
December	30,451	30,243
January	33,504	33,556
February	38,068	37,381
March	40,719	41,392
April	43,765	43,816
May	43,775	43,824
June	43,774	43,836

QUALITY

	Quantity	Base Number	Contract	AT	Region	England
% of FP17s for the same patient ID Re-attending within 3 months - Children	393	6,766	5.8%	9.5%	12.3%	11.8%
% of FP17s for the same patient ID Re-attending within 3 months - Adults	2,281	20,963	10.9%	12.9%	15.9%	15.7%
% of FP17s for the same patient ID Re-attending between 3 & 9 months - Children	4,841	6,766	71.5%	63.1%	60.2%	58.9%
% of FP17s for the same patient ID Re-attending between 3 & 9 months - Adults	13,343	20,963	63.7%	54.4%	53.0%	50.8%
% of FP17s for Band 1 Urgent Courses	2,189	27,402	8.0%	7.4%	9.1%	9.1%
% of FP17s Relating to Free Repair or Replacements	208	27,402	0.8%	0.9%	1.0%	0.8%
% of FP17s Relating to Continuations	244	27,402	0.9%	0.9%	1.0%	0.9%
% of Patients satisfied with the dentistry they have received	11	12	91.7%	93.3%	93.2%	92.5%
% of Patients satisfied with the time they had to wait for an appointment	11	12	91.7%	89.9%	88.1%	87.0%

^{*} This is based on patients treated on this contract for their most recent course of treatment.

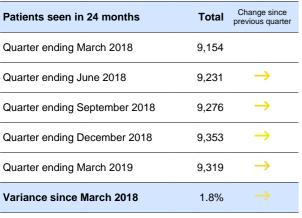


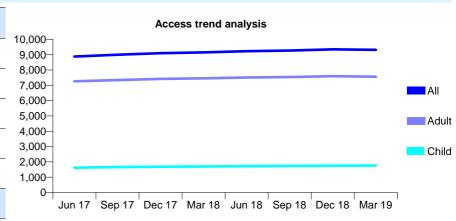
Q50 - Vital Signs At a Glance Contract Report for 219789/0001 - Year end March 2019

Name or company name	MR JD WHITE
Contract type name	GDS Contract
Purpose of contract	General
Contract start date	01/04/2006
Contract end date	

18/19 Contracted general activity (UDA)	25,582
Carry forward general activity (UDA)	-271
18/19 Contracted orthodontic activity (UOA)	0
Carry forward orthodontic activity (UOA)	0
Baseline contract value	£760,349.84

ACCESS*

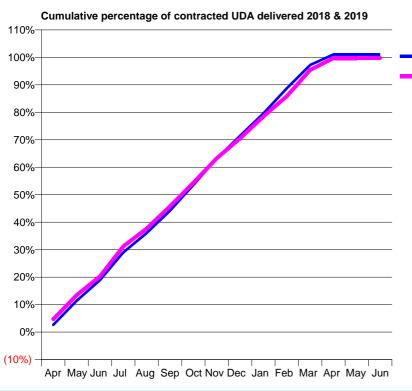




2018

2019

ACTIVITY



Adjusted Scheduled Activity (UDA)				
Month	2018	2019		
April	674	1,207		
May	2,915	3,437		
June	4,841	5,193		
July	7,420	7,985		
August	9,225	9,643		
September	11,306	11,705		
October	13,696	13,906		
November	16,182	16,187		
December	18,273	18,031		
January	20,368	20,077		
February	22,698	21,958		
March	24,867	24,398		
April	25,856	25,512		
May	25,854	25,514		
June	25,853	25,516		

QUALITY

QO/LETT 1						
	Quantity	Base Number	Contract	AT	Region	England
% of FP17s for the same patient ID Re-attending within 3 months - Children		3,111	6.1%	9.5%	12.3%	11.8%
% of FP17s for the same patient ID Re-attending within 3 months - Adults	1,289	11,823	10.9%	12.9%	15.9%	15.7%
% of FP17s for the same patient ID Re-attending between 3 & 9 months - Children	2,292	3,111	73.7%	63.1%	60.2%	58.9%
% of FP17s for the same patient ID Re-attending between 3 & 9 months - Adults	7,485	11,823	63.3%	54.4%	53.0%	50.8%
% of FP17s for Band 1 Urgent Courses	1,005	14,926	6.7%	7.4%	9.1%	9.1%
% of FP17s Relating to Free Repair or Replacements	130	14,926	0.9%	0.9%	1.0%	0.8%
% of FP17s Relating to Continuations	119	14,926	0.8%	0.9%	1.0%	0.9%
% of Patients satisfied with the dentistry they have received	13	14	92.9%	93.3%	93.2%	92.5%
% of Patients satisfied with the time they had to wait for an appointment	11	14	78.6%	89.9%	88.1%	87.0%

^{*} This is based on patients treated on this contract for their most recent course of treatment.



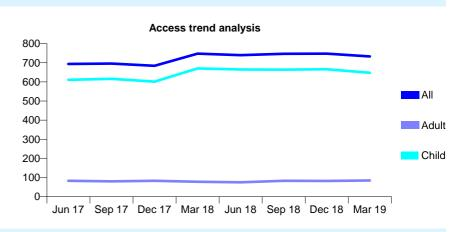
Q50 - Vital Signs At a Glance Contract Report for 239534/0001 - Year end March 2019

Name or company name	MR JE MARTIN
Contract type name	GDS Contract
Purpose of contract	General
Contract start date	01/04/2006
Contract end date	

18/19 Contracted general activity (UDA)	1,442
Carry forward general activity (UDA)	-29
18/19 Contracted orthodontic activity (UOA)	0
Carry forward orthodontic activity (UOA)	0
Baseline contract value	£51,710.43

ACCESS*

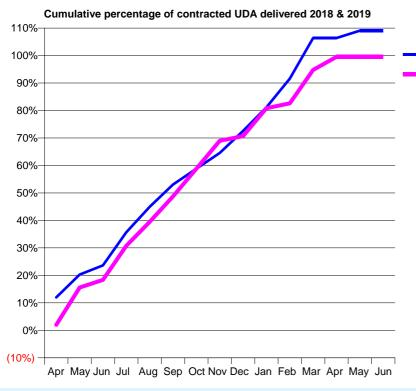
Patients seen in 24 months	Total	Change since previous quarter
Quarter ending March 2018	748	
Quarter ending June 2018	740	1
Quarter ending September 2018	747	\rightarrow
Quarter ending December 2018	748	\rightarrow
Quarter ending March 2019	733	1
Variance since March 2018	(2.0%)	Ţ



2018

2019

ACTIVITY



Adjusted Scheduled Activity (UDA)					
Month	2018	2019			
April	173	29			
May	293	224			
June	341	265			
July	514	444			
August	648	569			
September	765	703			
October	848	848			
November	931	995			
December	1,046	1,019			
January	1,170	1,165			
February	1,321	1,191			
March	1,534	1,366			
April	1,534	1,435			
May	1,572	1,435			
June	1,572	1,435			

	Quantity	Base Number	Contract	AT	Region	England
% of FP17s for the same patient ID Re-attending within 3 months - Children	74	1,071	6.9%	9.5%	12.3%	11.8%
% of FP17s for the same patient ID Re-attending within 3 months - Adults	0	35	0.0%	12.9%	15.9%	15.7%
% of FP17s for the same patient ID Re-attending between 3 & 9 months - Children	814	1,071	76.0%	63.1%	60.2%	58.9%
% of FP17s for the same patient ID Re-attending between 3 & 9 months - Adults	26	35	74.3%	54.4%	53.0%	50.8%
% of FP17s for Band 1 Urgent Courses	37	1,117	3.3%	7.4%	9.1%	9.1%
% of FP17s Relating to Free Repair or Replacements	0	1,117	0.0%	0.9%	1.0%	0.8%
% of FP17s Relating to Continuations	0	1,117	0.0%	0.9%	1.0%	0.9%
% of Patients satisfied with the dentistry they have received	0	0	N/A	93.3%	93.2%	92.5%
% of Patients satisfied with the time they had to wait for an appointment	0	0	N/A	89.9%	88.1%	87.0%

^{*} This is based on patients treated on this contract for their most recent course of treatment.



Adult

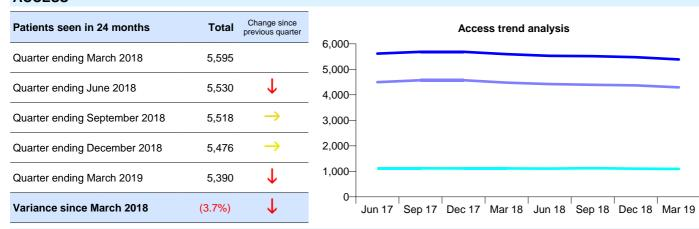
Child

Q50 - Vital Signs At a Glance Contract Report for 243892/0002 - Year end March 2019

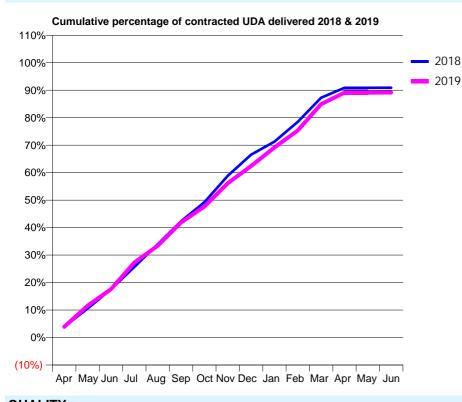
Name or company name	MR JA MCCOURT
Contract type name	GDS Contract
Purpose of contract	General
Contract start date	01/04/2006
Contract and date	

18/19 Contracted general activity (UDA)	18,750
Carry forward general activity (UDA)	0
18/19 Contracted orthodontic activity (UOA)	0
Carry forward orthodontic activity (UOA)	0
Baseline contract value	£556,197.31

ACCESS*



ACTIVITY



	Adjusted Scheduled Activ	vity (UDA)
Month	2018	2019
April	736	732
May	1,983	2,172
June	3,288	3,297
July	4,818	5,115
August	6,365	6,263
September	7,934	7,845
October	9,228	8,932
November	11,033	10,525
December	12,472	11,703
January	13,364	12,966
February	14,718	14,132
March	16,363	15,925
April	17,036	16,706
May	17,039	16,707
June	17,041	16,719

QUALITY						
	Quantity	Base Number	Contract	AT	Region	England
% of FP17s for the same patient ID Re-attending within 3 months - Children	90	1,972	4.6%	9.5%	12.3%	11.8%
% of FP17s for the same patient ID Re-attending within 3 months - Adults	618	6,634	9.3%	12.9%	15.9%	15.7%
% of FP17s for the same patient ID Re-attending between 3 & 9 months - Children	1,532	1,972	77.7%	63.1%	60.2%	58.9%
% of FP17s for the same patient ID Re-attending between 3 & 9 months - Adults	4,859	6,634	73.2%	54.4%	53.0%	50.8%
% of FP17s for Band 1 Urgent Courses	207	8,608	2.4%	7.4%	9.1%	9.1%
% of FP17s Relating to Free Repair or Replacements	72	8,608	0.8%	0.9%	1.0%	0.8%
% of FP17s Relating to Continuations	86	8,608	1.0%	0.9%	1.0%	0.9%
% of Patients satisfied with the dentistry they have received	4	7	N/A	93.3%	93.2%	92.5%
% of Patients satisfied with the time they had to wait for an appointment	5	7	N/A	89.9%	88.1%	87.0%

^{*} This is based on patients treated on this contract for their most recent course of treatment.



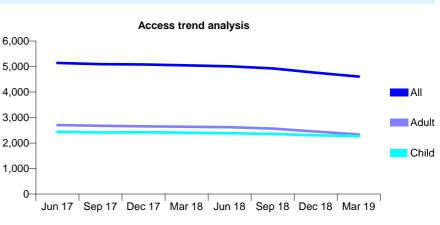
Q50 - Vital Signs At a Glance Contract Report for 278564/0001 - Year end March 2019

Name or company name	MR K LEESON
Contract type name	GDS Contract
Purpose of contract	General
Contract start date	14/01/2008
Contract end date	

18/19 Contracted general activity (UDA)	9,708
Carry forward general activity (UDA)	292
18/19 Contracted orthodontic activity (UOA)	0
Carry forward orthodontic activity (UOA)	0
Baseline contract value	£296,176.50

ACCESS*

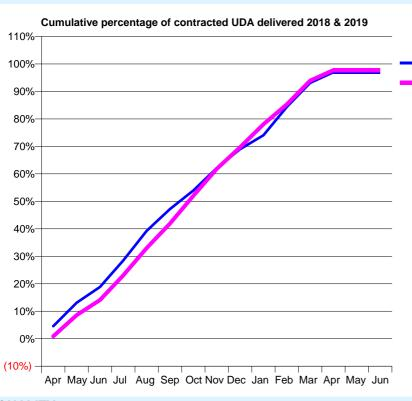




2018

2019

ACTIVITY



	Adjusted Scheduled Activ	vity (UDA)
Month	2018	2019
April	445	85
May	1,272	833
June	1,830	1,368
July	2,766	2,242
August	3,812	3,204
September	4,581	4,070
October	5,238	5,052
November	6,030	6,001
December	6,696	6,766
January	7,189	7,576
February	8,190	8,280
March	9,038	9,117
April	9,416	9,491
May	9,416	9,491
June	9,416	9,491

	Quantity	Base Number	Contract	AT	Region	England
% of FP17s for the same patient ID Re-attending within 3 months - Children	357	4,194	8.5%	9.5%	12.3%	11.8%
% of FP17s for the same patient ID Re-attending within 3 months - Adults	564	3,473	16.2%	12.9%	15.9%	15.7%
% of FP17s for the same patient ID Re-attending between 3 & 9 months - Children	3,144	4,194	75.0%	63.1%	60.2%	58.9%
% of FP17s for the same patient ID Re-attending between 3 & 9 months - Adults	2,445	3,473	70.4%	54.4%	53.0%	50.8%
% of FP17s for Band 1 Urgent Courses	302	6,631	4.6%	7.4%	9.1%	9.1%
% of FP17s Relating to Free Repair or Replacements	35	6,631	0.5%	0.9%	1.0%	0.8%
% of FP17s Relating to Continuations	54	6,631	0.8%	0.9%	1.0%	0.9%
% of Patients satisfied with the dentistry they have received	4	4	N/A	93.3%	93.2%	92.5%
% of Patients satisfied with the time they had to wait for an appointment	3	4	N/A	89.9%	88.1%	87.0%

^{*} This is based on patients treated on this contract for their most recent course of treatment.



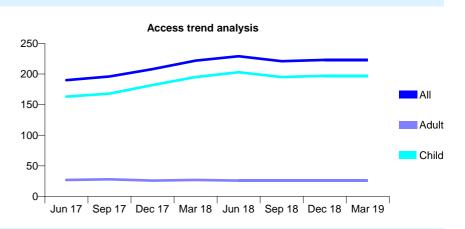
Q50 - Vital Signs At a Glance Contract Report for 309850/0001 - Year end March 2019

Name or company name	MR JJ SCARLETT
Contract type name	GDS Contract
Purpose of contract	General
Contract start date	01/04/2006
Contract end date	

18/19 Contracted general activity (UDA)	572
Carry forward general activity (UDA)	11
18/19 Contracted orthodontic activity (UOA)	0
Carry forward orthodontic activity (UOA)	0
Baseline contract value	£13,553.85

ACCESS*

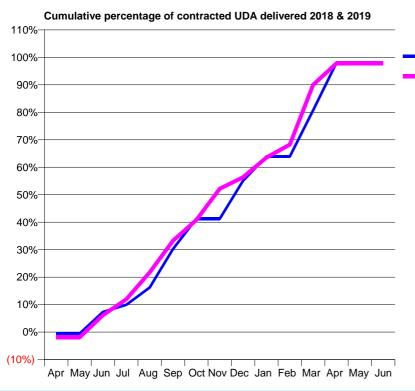
Patients seen in 24 months	Total	Change since previous quarter
Quarter ending March 2018	222	
Quarter ending June 2018	229	1
Quarter ending September 2018	221	$\overline{}$
Quarter ending December 2018	223	\rightarrow
Quarter ending March 2019	223	\rightarrow
Variance since March 2018	0.5%	\rightarrow



2018

2019

ACTIVITY



	Adjusted Scheduled Activi	ty (UDA)
Month	2018	2019
April	-3	-11
May	-3	-11
June	42	35
July	57	68
August	93	124
September	173	190
October	236	233
November	236	298
December	315	322
January	366	363
February	366	390
March	462	515
April	561	560
May	561	560
June	561	560

	Quantity	Base Number	Contract	AT	Region	England
% of FP17s for the same patient ID Re-attending within 3 months - Children	23	324	7.1%	9.5%	12.3%	11.8%
% of FP17s for the same patient ID Re-attending within 3 months - Adults	1	19	5.3%	12.9%	15.9%	15.7%
% of FP17s for the same patient ID Re-attending between 3 & 9 months - Children	222	324	68.5%	63.1%	60.2%	58.9%
% of FP17s for the same patient ID Re-attending between 3 & 9 months - Adults	15	19	78.9%	54.4%	53.0%	50.8%
% of FP17s for Band 1 Urgent Courses	3	311	1.0%	7.4%	9.1%	9.1%
% of FP17s Relating to Free Repair or Replacements	0	311	0.0%	0.9%	1.0%	0.8%
% of FP17s Relating to Continuations	0	311	0.0%	0.9%	1.0%	0.9%
% of Patients satisfied with the dentistry they have received	0	0	N/A	93.3%	93.2%	92.5%
% of Patients satisfied with the time they had to wait for an appointment	0	0	N/A	89.9%	88.1%	87.0%

^{*} This is based on patients treated on this contract for their most recent course of treatment.

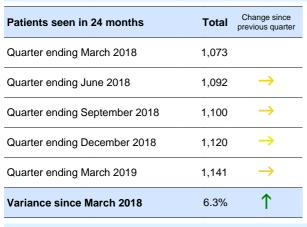


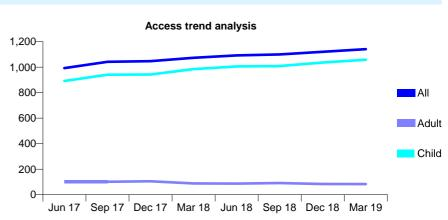
Q50 - Vital Signs At a Glance Contract Report for 321524/0001 - Year end March 2019

Name or company name	MR ML LUND
Contract type name	GDS Contract
Purpose of contract	General
Contract start date	01/04/2006
Contract end date	

18/19 Contracted general activity (UDA)	2,362
Carry forward general activity (UDA)	16
18/19 Contracted orthodontic activity (UOA)	0
Carry forward orthodontic activity (UOA)	0
Baseline contract value	£73,904.53

ACCESS*

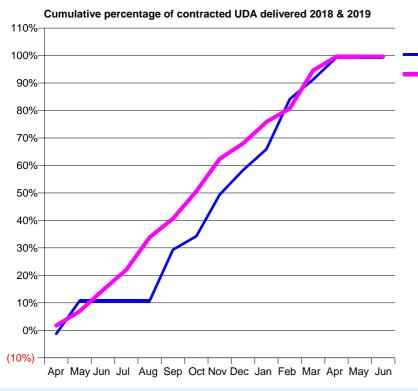




2018

2019

ACTIVITY



	Adjusted Scheduled Activ	ity (UDA)
Month	2018	2019
April	-30	41
May	254	164
June	254	346
July	254	521
August	254	800
September	693	960
October	809	1,196
November	1,167	1,475
December	1,377	1,606
January	1,557	1,791
February	1,988	1,907
March	2,155	2,234
April	2,346	2,352
May	2,346	2,352
June	2,346	2,353

	Quantity	Base Number	Contract	AT	Region	England
% of FP17s for the same patient ID Re-attending within 3 months - Children	129	1,867	6.9%	9.5%	12.3%	11.8%
% of FP17s for the same patient ID Re-attending within 3 months - Adults	0	0	N/A	12.9%	15.9%	15.7%
% of FP17s for the same patient ID Re-attending between 3 & 9 months - Children	1,379	1,867	73.9%	63.1%	60.2%	58.9%
% of FP17s for the same patient ID Re-attending between 3 & 9 months - Adults	0	0	N/A	54.4%	53.0%	50.8%
% of FP17s for Band 1 Urgent Courses	37	1,819	2.0%	7.4%	9.1%	9.1%
% of FP17s Relating to Free Repair or Replacements	0	1,819	0.0%	0.9%	1.0%	0.8%
% of FP17s Relating to Continuations	0	1,819	0.0%	0.9%	1.0%	0.9%
% of Patients satisfied with the dentistry they have received	0	0	N/A	93.3%	93.2%	92.5%
% of Patients satisfied with the time they had to wait for an appointment	0	0	N/A	89.9%	88.1%	87.0%

^{*} This is based on patients treated on this contract for their most recent course of treatment.

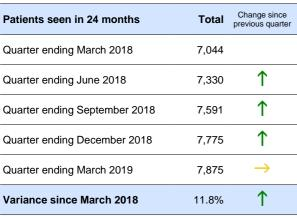


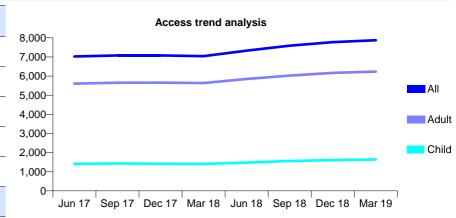
Q50 - Vital Signs At a Glance Contract Report for 328170/0001 - Year end March 2019

Name or company name	MR CD AYER
Contract type name	GDS Contract
Purpose of contract	General
Contract start date	01/04/2006
Contract end date	

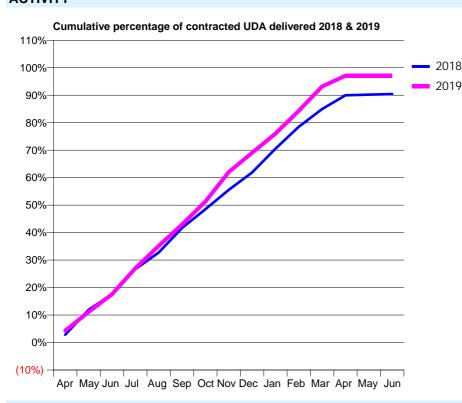
18/19 Contracted general activity (UDA)	22,000
Carry forward general activity (UDA)	0
18/19 Contracted orthodontic activity (UOA)	0
Carry forward orthodontic activity (UOA)	0
Baseline contract value	£632,703.48

ACCESS*





ACTIVITY



	Adjusted Scheduled Activ	vity (UDA)
Month	2018	2019
April	630	953
May	2,627	2,442
June	3,865	3,865
July	5,871	5,943
August	7,207	7,740
September	9,162	9,445
October	10,671	11,291
November	12,224	13,651
December	13,610	15,186
January	15,516	16,721
February	17,278	18,558
March	18,696	20,499
April	19,794	21,364
May	19,845	21,364
June	19,887	21,363

QUALITY Quantity **Base Number** Contract ΑT Region **England** 9.5% % of FP17s for the same patient ID Re-attending within 3 months - Children 6.6% 12.3% 11.8% 173 2,610 % of FP17s for the same patient ID Re-attending within 3 months - Adults 687 8,701 7.9% 12.9% 15.9% 15.7% % of FP17s for the same patient ID Re-attending between 3 $\&\,9$ months - Children 60.2% 58.9% 1,554 2,610 59.5% 63.1% 53.0% % of FP17s for the same patient ID Re-attending between 3 & 9 months - Adults 4,818 55.4% 54.4% 50.8% 8,701 % of FP17s for Band 1 Urgent Courses 496 11,078 4.5% 7.4% 9.1% 9.1% % of FP17s Relating to Free Repair or Replacements 38 11,078 0.9% 0.8% 0.3% 1.0% % of FP17s Relating to Continuations 30 11,078 0.3% 0.9% 1.0% 0.9% % of Patients satisfied with the dentistry they have received N/A 93.3% 93.2% 92.5% 1 % of Patients satisfied with the time they had to wait for an appointment 1 N/A 89.9% 88.1% 87.0%

^{*} This is based on patients treated on this contract for their most recent course of treatment.



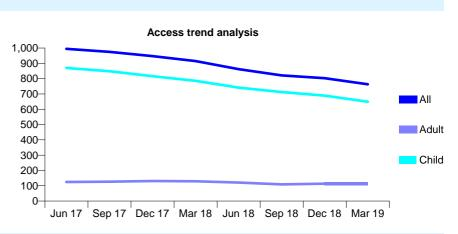
Q50 - Vital Signs At a Glance Contract Report for 334855/0001 - Year end March 2019

Name or company name	The Smile Rooms Dental Practice
Contract type name	GDS Contract
Purpose of contract	General
Contract start date	01/04/2007
Contract end date	

18/19 Contracted general activity (UDA)	2,200
Carry forward general activity (UDA)	0
18/19 Contracted orthodontic activity (UOA)	0
Carry forward orthodontic activity (UOA)	0
Baseline contract value	£49,825.04

ACCESS*

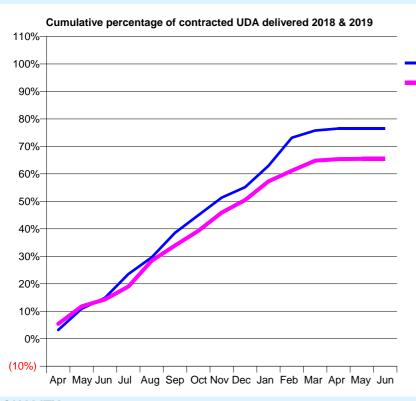
Patients seen in 24 months	Total	Change since previous quarter
Quarter ending March 2018	915	
Quarter ending June 2018	862	1
Quarter ending September 2018	821	1
Quarter ending December 2018	803	1
Quarter ending March 2019	763	1
Variance since March 2018	(16.6%)	Ţ



2018

2019

ACTIVITY



	Adjusted Scheduled Activ	rity (UDA)
Month	2018	2019
April	70	119
May	240	259
June	327	314
July	517	417
August	651	624
September	848	746
October	989	864
November	1,130	1,010
December	1,213	1,110
January	1,384	1,259
February	1,609	1,345
March	1,667	1,425
April	1,683	1,438
May	1,683	1,440
June	1,683	1,440

QUALITY

	Quantity	Base Number	Contract	AT	Region	England
% of FP17s for the same patient ID Re-attending within 3 months - Children	84	1,035	8.1%	9.5%	12.3%	11.8%
% of FP17s for the same patient ID Re-attending within 3 months - Adults	3	45	6.7%	12.9%	15.9%	15.7%
% of FP17s for the same patient ID Re-attending between 3 & 9 months - Children	796	1,035	76.9%	63.1%	60.2%	58.9%
% of FP17s for the same patient ID Re-attending between 3 & 9 months - Adults	33	45	73.3%	54.4%	53.0%	50.8%
% of FP17s for Band 1 Urgent Courses	1	1,093	0.1%	7.4%	9.1%	9.1%
% of FP17s Relating to Free Repair or Replacements	0	1,093	0.0%	0.9%	1.0%	0.8%
% of FP17s Relating to Continuations	1	1,093	0.1%	0.9%	1.0%	0.9%
% of Patients satisfied with the dentistry they have received	0	0	N/A	93.3%	93.2%	92.5%
% of Patients satisfied with the time they had to wait for an appointment	0	0	N/A	89.9%	88.1%	87.0%

^{*} This is based on patients treated on this contract for their most recent course of treatment.

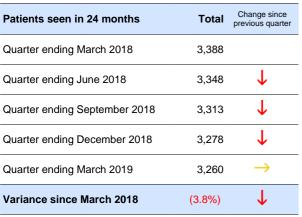


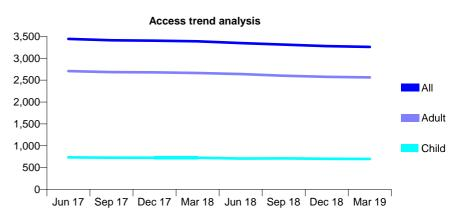
Q50 - Vital Signs At a Glance Contract Report for 336998/0001 - Year end March 2019

Name or company name	MR C LANGLEY
Contract type name	GDS Contract
Purpose of contract	General
Contract start date	01/04/2006
Contract end date	

18/19 Contracted general activity (UDA)	9,000
Carry forward general activity (UDA)	59
18/19 Contracted orthodontic activity (UOA)	0
Carry forward orthodontic activity (UOA)	0
Baseline contract value	£252,590.32

ACCESS*

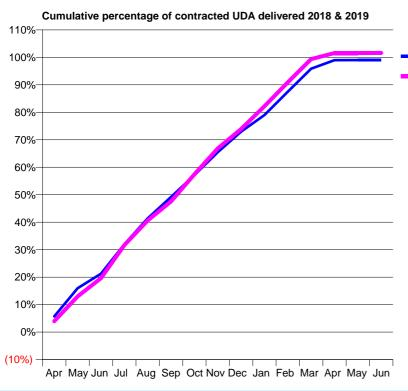




2018

2019

ACTIVITY



	Adjusted Scheduled Activity (UDA)			
Month	2018	2019		
April	560	358		
May	1,560	1,172		
June	2,074	1,767		
July	3,120	2,847		
August	4,042	3,654		
September	4,802	4,279		
October	5,576	5,168		
November	6,395	6,015		
December	7,122	6,651		
January	7,715	7,399		
February	8,543	8,180		
March	9,359	8,943		
April	9,666	9,141		
May	9,667	9,141		
June	9,668	9,143		

QO/LETT 1						
	Quantity	Base Number	Contract	AT	Region	England
% of FP17s for the same patient ID Re-attending within 3 months - Children	89	1,190	7.5%	9.5%	12.3%	11.8%
% of FP17s for the same patient ID Re-attending within 3 months - Adults	758	4,617	16.4%	12.9%	15.9%	15.7%
% of FP17s for the same patient ID Re-attending between 3 & 9 months - Children	819	1,190	68.8%	63.1%	60.2%	58.9%
% of FP17s for the same patient ID Re-attending between 3 & 9 months - Adults	3,053	4,617	66.1%	54.4%	53.0%	50.8%
% of FP17s for Band 1 Urgent Courses	549	5,772	9.5%	7.4%	9.1%	9.1%
% of FP17s Relating to Free Repair or Replacements	27	5,772	0.5%	0.9%	1.0%	0.8%
% of FP17s Relating to Continuations	106	5,772	1.8%	0.9%	1.0%	0.9%
% of Patients satisfied with the dentistry they have received	2	2	N/A	93.3%	93.2%	92.5%
% of Patients satisfied with the time they had to wait for an appointment	2	2	N/A	89.9%	88.1%	87.0%

^{*} This is based on patients treated on this contract for their most recent course of treatment.



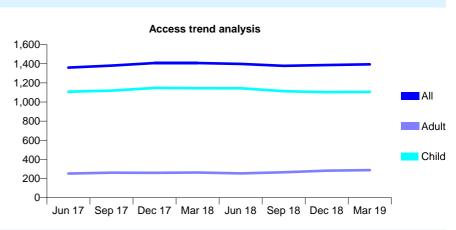
Q50 - Vital Signs At a Glance Contract Report for 352004/0003 - Year end March 2019

Name or company name	MR JG MURRAY
Contract type name	GDS Contract
Purpose of contract	General
Contract start date	01/04/2014
Contract end date	

18/19 Contracted general activity (UDA)	2,811
Carry forward general activity (UDA)	0
18/19 Contracted orthodontic activity (UOA)	0
Carry forward orthodontic activity (UOA)	0
Baseline contract value	£90,044.95

ACCESS*

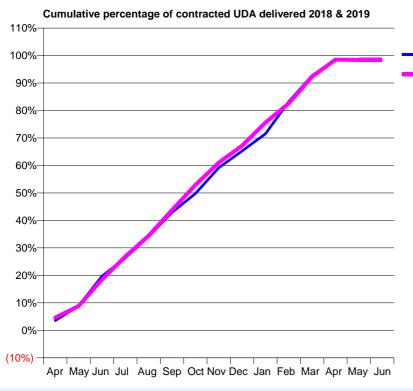
Patients seen in 24 months	Total	Change since previous quarter
Quarter ending March 2018	1,408	
Quarter ending June 2018	1,398	\rightarrow
Quarter ending September 2018	1,378	1
Quarter ending December 2018	1,386	\rightarrow
Quarter ending March 2019	1,394	\rightarrow
Variance since March 2018	(1.0%)	\rightarrow



2018

2019

ACTIVITY



	Adjusted Scheduled	Activity (UDA)
Month	2018	2019
April	99	130
May	252	249
June	553	519
July	740	756
August	960	968
September	1,206	1,230
October	1,399	1,487
November	1,663	1,715
December	1,834	1,888
January	2,010	2,126
February	2,340	2,322
March	2,606	2,595
April	2,769	2,769
May	2,769	2,766
June	2,769	2,766

	Quantity	Base Number	Contract	AT	Region	England
% of FP17s for the same patient ID Re-attending within 3 months - Children	138	1,894	7.3%	9.5%	12.3%	11.8%
% of FP17s for the same patient ID Re-attending within 3 months - Adults	27	205	13.2%	12.9%	15.9%	15.7%
% of FP17s for the same patient ID Re-attending between 3 & 9 months - Children	1,298	1,894	68.5%	63.1%	60.2%	58.9%
% of FP17s for the same patient ID Re-attending between 3 & 9 months - Adults	117	205	57.1%	54.4%	53.0%	50.8%
% of FP17s for Band 1 Urgent Courses	70	2,121	3.3%	7.4%	9.1%	9.1%
% of FP17s Relating to Free Repair or Replacements	0	2,121	0.0%	0.9%	1.0%	0.8%
% of FP17s Relating to Continuations	3	2,121	0.1%	0.9%	1.0%	0.9%
% of Patients satisfied with the dentistry they have received	0	0	N/A	93.3%	93.2%	92.5%
% of Patients satisfied with the time they had to wait for an appointment	0	0	N/A	89.9%	88.1%	87.0%

^{*} This is based on patients treated on this contract for their most recent course of treatment.

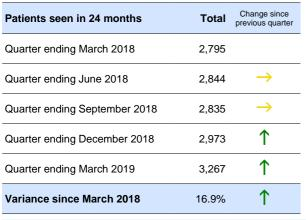


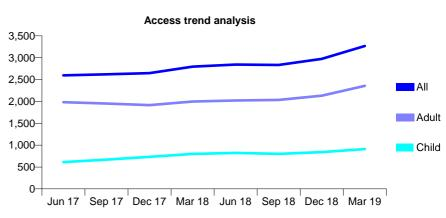
Q50 - Vital Signs At a Glance Contract Report for 358231/0003 - Year end March 2019

Name or company name	Falsgrave Dental Surgery
Contract type name	GDS Contract
Purpose of contract	General
Contract start date	01/07/2011
Contract and date	

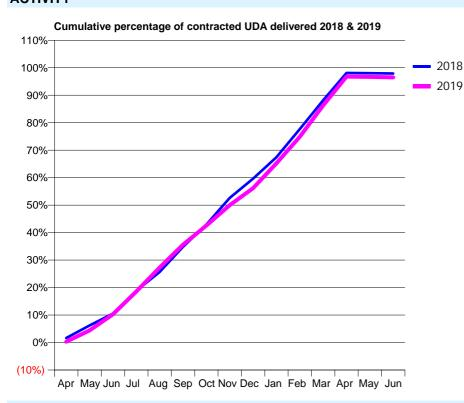
18/19 Contracted general activity (UDA)	10,769
Carry forward general activity (UDA)	227
18/19 Contracted orthodontic activity (UOA)	0
Carry forward orthodontic activity (UOA)	0
Baseline contract value	£339,482.49

ACCESS*





ACTIVITY



	Adjusted Scheduled Activ	ity (UDA)
Month	2018	2019
April	178	33
May	670	476
June	1,136	1,106
July	2,025	2,001
August	2,769	2,942
September	3,749	3,834
October	4,624	4,584
November	5,669	5,385
December	6,422	6,049
January	7,261	7,024
February	8,366	8,066
March	9,492	9,291
April	10,564	10,421
May	10,555	10,409
June	10,542	10,392

QUALITY						
	Quantity	Base Number	Contract	AT	Region	England
% of FP17s for the same patient ID Re-attending within 3 months - Children	106	1,419	7.5%	9.5%	12.3%	11.8%
% of FP17s for the same patient ID Re-attending within 3 months - Adults	402	3,413	11.8%	12.9%	15.9%	15.7%
% of FP17s for the same patient ID Re-attending between 3 & 9 months - Children	787	1,419	55.5%	63.1%	60.2%	58.9%
% of FP17s for the same patient ID Re-attending between 3 & 9 months - Adults		3,413	50.5%	54.4%	53.0%	50.8%
% of FP17s for Band 1 Urgent Courses		4,504	10.0%	7.4%	9.1%	9.1%
% of FP17s Relating to Free Repair or Replacements		4,504	1.5%	0.9%	1.0%	0.8%
% of FP17s Relating to Continuations	12	4,504	0.3%	0.9%	1.0%	0.9%
% of Patients satisfied with the dentistry they have received	4	4	N/A	93.3%	93.2%	92.5%
% of Patients satisfied with the time they had to wait for an appointment	3	4	N/A	89.9%	88.1%	87.0%

^{*} This is based on patients treated on this contract for their most recent course of treatment.

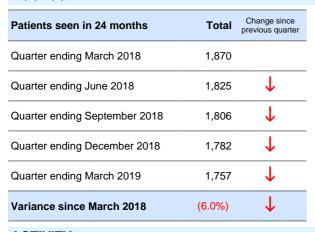


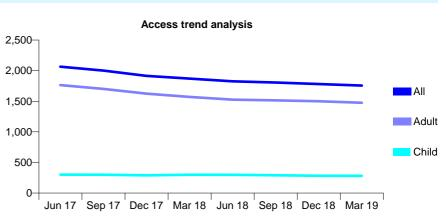
Q50 - Vital Signs At a Glance Contract Report for 359157/0001 - Year end March 2019

Name or company name	MR D TOMKINSON
Contract type name	GDS Contract
Purpose of contract	General
Contract start date	01/04/2014
Contract end date	

18/19 Contracted general activity (UDA)	5,735
Carry forward general activity (UDA)	194
18/19 Contracted orthodontic activity (UOA)	0
Carry forward orthodontic activity (UOA)	0
Baseline contract value	£174,149.65

ACCESS*

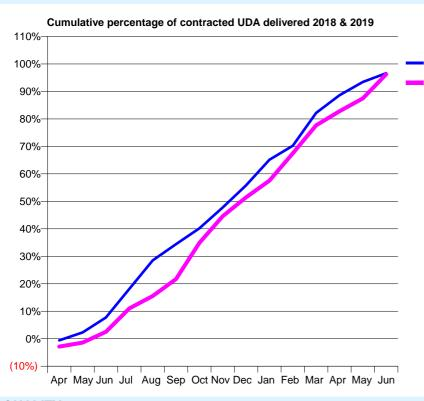




2018

2019

ACTIVITY



	Adjusted Scheduled Activity (UDA)				
Month	2018	2019			
April	-36	-166			
May	131	-82			
June	443	146			
July	1,040	632			
August	1,634	892			
September	1,973	1,245			
October	2,304	2,000			
November	2,739	2,559			
December	3,201	2,951			
January	3,734	3,299			
February	4,027	3,868			
March	4,711	4,453			
April	5,081	4,747			
May	5,359	5,016			
June	5,541	5,519			

QUALITY

	Quantity	Base Number	Contract	AT	Region	England
% of FP17s for the same patient ID Re-attending within 3 months - Children	61	430	14.2%	9.5%	12.3%	11.8%
% of FP17s for the same patient ID Re-attending within 3 months - Adults	419	2,022	20.7%	12.9%	15.9%	15.7%
% of FP17s for the same patient ID Re-attending between 3 & 9 months - Children	224	430	52.1%	63.1%	60.2%	58.9%
% of FP17s for the same patient ID Re-attending between 3 & 9 months - Adults	660	2,022	32.6%	54.4%	53.0%	50.8%
% of FP17s for Band 1 Urgent Courses	197	2,525	7.8%	7.4%	9.1%	9.1%
% of FP17s Relating to Free Repair or Replacements	30	2,525	1.2%	0.9%	1.0%	0.8%
% of FP17s Relating to Continuations	31	2,525	1.2%	0.9%	1.0%	0.9%
% of Patients satisfied with the dentistry they have received	18	18	100.0%	93.3%	93.2%	92.5%
% of Patients satisfied with the time they had to wait for an appointment	16	18	88.9%	89.9%	88.1%	87.0%

^{*} This is based on patients treated on this contract for their most recent course of treatment.

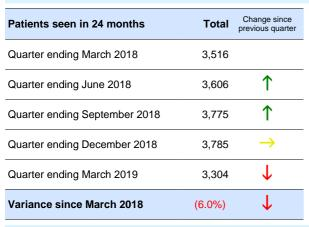


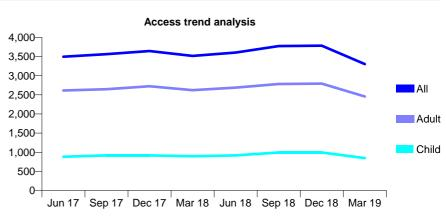
Q50 - Vital Signs At a Glance Contract Report for 567205/0001 - Year end March 2019

Name or company name	Mr Muhammad Farooq
Contract type name	GDS Contract
Purpose of contract	General
Contract start date	01/04/2006
Contract end date	

18/19 Contracted general activity (UDA)	8,540
Carry forward general activity (UDA)	-15
18/19 Contracted orthodontic activity (UOA)	0
Carry forward orthodontic activity (UOA)	0
Baseline contract value	£262,827.75

ACCESS*

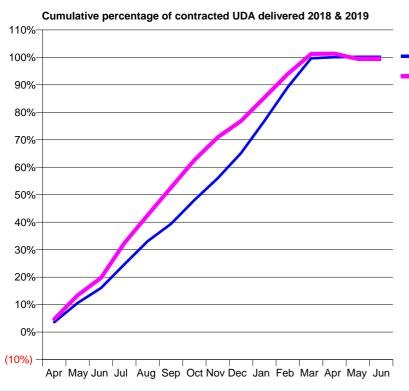




2018

2019

ACTIVITY



Adjusted Scheduled Activi	ty (UDA)
2018	2019
311	405
906	1,145
1,369	1,685
2,105	2,766
2,828	3,638
3,365	4,492
4,103	5,345
4,785	6,057
5,565	6,562
6,564	7,293
7,618	8,025
8,509	8,645
8,543	8,653
8,555	8,490
8,555	8,490
	2018 311 906 1,369 2,105 2,828 3,365 4,103 4,785 5,565 6,564 7,618 8,509 8,543 8,555

QUALITY

40.1E.1						
	Quantity	Base Number	Contract	AT	Region	England
% of FP17s for the same patient ID Re-attending within 3 months - Children	60	1,476	4.1%	9.5%	12.3%	11.8%
% of FP17s for the same patient ID Re-attending within 3 months - Adults	271	3,393	8.0%	12.9%	15.9%	15.7%
% of FP17s for the same patient ID Re-attending between 3 & 9 months - Children	837	1,476	56.7%	63.1%	60.2%	58.9%
% of FP17s for the same patient ID Re-attending between 3 & 9 months - Adults	1,805	3,393	53.2%	54.4%	53.0%	50.8%
% of FP17s for Band 1 Urgent Courses	243	4,539	5.4%	7.4%	9.1%	9.1%
% of FP17s Relating to Free Repair or Replacements	34	4,539	0.7%	0.9%	1.0%	0.8%
% of FP17s Relating to Continuations	27	4,539	0.6%	0.9%	1.0%	0.9%
% of Patients satisfied with the dentistry they have received	1	1	N/A	93.3%	93.2%	92.5%
% of Patients satisfied with the time they had to wait for an appointment	1	1	N/A	89.9%	88.1%	87.0%

^{*} This is based on patients treated on this contract for their most recent course of treatment.



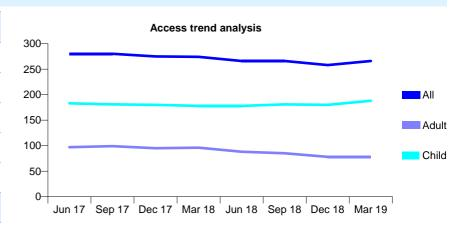
Q50 - Vital Signs At a Glance Contract Report for 572063/0001 - Year end March 2019

Name or company name	Peasholm Dental Practice (Moran)
Contract type name	GDS Contract
Purpose of contract	General
Contract start date	01/04/2006
Contract end date	

18/19 Contracted general activity (UDA)	700
Carry forward general activity (UDA)	-14
18/19 Contracted orthodontic activity (UOA)	0
Carry forward orthodontic activity (UOA)	0
Baseline contract value	£15,873.52

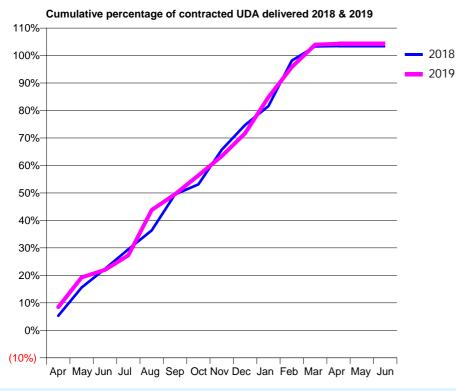
ACCESS*

Patients seen in 24 months	Total	Change since previous quarter
Quarter ending March 2018	274	
Quarter ending June 2018	266	1
Quarter ending September 2018	266	\rightarrow
Quarter ending December 2018	258	1
Quarter ending March 2019	266	1
Variance since March 2018	(2.9%)	\



2019

ACTIVITY



Adjusted Scheduled Activity (UDA)			
Month	2018	2019	
April	37	59	
May	109	135	
June	156	154	
July	206	191	
August	255	307	
September	346	347	
October	372	395	
November	460	444	
December	523	502	
January	571	594	
February	687	671	
March	723	728	
April	724	730	
May	724	730	
June	724	730	

	Quantity	Base Number	Contract	AT	Region	England
% of FP17s for the same patient ID Re-attending within 3 months - Children	12	311	3.9%	9.5%	12.3%	11.8%
% of FP17s for the same patient ID Re-attending within 3 months - Adults	14	97	14.4%	12.9%	15.9%	15.7%
% of FP17s for the same patient ID Re-attending between 3 & 9 months - Children	229	311	73.6%	63.1%	60.2%	58.9%
% of FP17s for the same patient ID Re-attending between 3 & 9 months - Adults	64	97	66.0%	54.4%	53.0%	50.8%
% of FP17s for Band 1 Urgent Courses	14	409	3.4%	7.4%	9.1%	9.1%
% of FP17s Relating to Free Repair or Replacements	0	409	0.0%	0.9%	1.0%	0.8%
% of FP17s Relating to Continuations	7	409	1.7%	0.9%	1.0%	0.9%
% of Patients satisfied with the dentistry they have received	1	1	N/A	93.3%	93.2%	92.5%
% of Patients satisfied with the time they had to wait for an appointment	1	1	N/A	89.9%	88.1%	87.0%

^{*} This is based on patients treated on this contract for their most recent course of treatment.

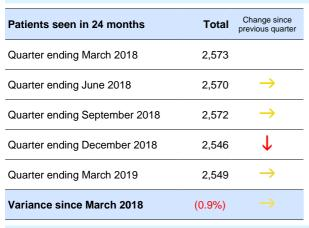


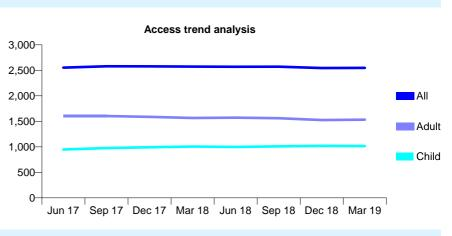
Q50 - Vital Signs At a Glance Contract Report for 573973/0001 - Year end March 2019

Name or company name	MR SB JAMIESON
Contract type name	GDS Contract
Purpose of contract	General and Orthodontic
Contract start date	01/04/2006
Contract and date	

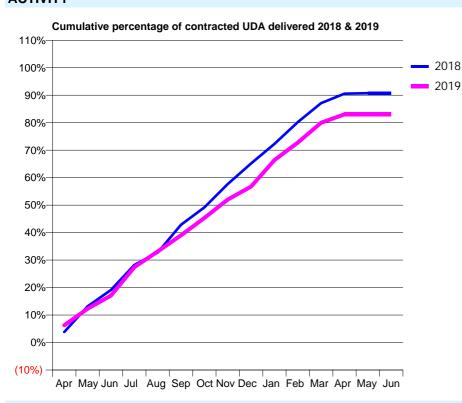
18/19 Contracted general activity (UDA)	8,938
Carry forward general activity (UDA)	0
18/19 Contracted orthodontic activity (UOA)	339
Carry forward orthodontic activity (UOA)	-3
Baseline contract value	£232,506.68

ACCESS*





ACTIVITY



2018 344 1,178	2019 561
	561
1.178	
.,	1,100
1,711	1,528
2,521	2,452
2,926	2,962
3,829	3,486
4,395	4,050
5,154	4,648
5,826	5,072
6,458	5,933
7,171	6,504
7,787	7,150
8,094	7,424
8,109	7,424
8,109	7,424
	1,711 2,521 2,926 3,829 4,395 5,154 5,826 6,458 7,171 7,787 8,094 8,109

QUALITY						
	Quantity	Base Number	Contract	AT	Region	England
% of FP17s for the same patient ID Re-attending within 3 months - Children	460	2,177	21.1%	9.5%	12.3%	11.8%
% of FP17s for the same patient ID Re-attending within 3 months - Adults	348	2,663	13.1%	12.9%	15.9%	15.7%
% of FP17s for the same patient ID Re-attending between 3 & 9 months - Children	1,417	2,177	65.1%	63.1%	60.2%	58.9%
% of FP17s for the same patient ID Re-attending between 3 & 9 months - Adults	1,944	2,663	73.0%	54.4%	53.0%	50.8%
% of FP17s for Band 1 Urgent Courses	233	4,740	4.9%	7.4%	9.1%	9.1%
% of FP17s Relating to Free Repair or Replacements	19	4,740	0.4%	0.9%	1.0%	0.8%
% of FP17s Relating to Continuations	45	4,740	0.9%	0.9%	1.0%	0.9%
% of Patients satisfied with the dentistry they have received	1	1	N/A	93.3%	93.2%	92.5%
% of Patients satisfied with the time they had to wait for an appointment	1	1	N/A	89.9%	88.1%	87.0%

^{*} This is based on patients treated on this contract for their most recent course of treatment.



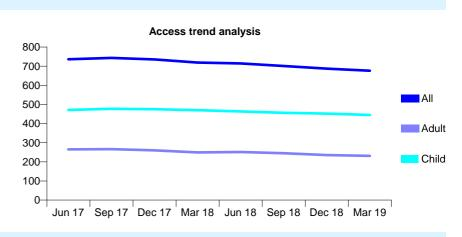
Q50 - Vital Signs At a Glance Contract Report for 576549/0002 - Year end March 2019

Name or company name	MR SK ASHBY
Contract type name	GDS Contract
Purpose of contract	General and Orthodontic
Contract start date	01/04/2006
Contract end date	

18/19 Contracted general activity (UDA)	1,700
Carry forward general activity (UDA)	0
18/19 Contracted orthodontic activity (UOA)	0
Carry forward orthodontic activity (UOA)	0
Baseline contract value	£39,296.40

ACCESS*

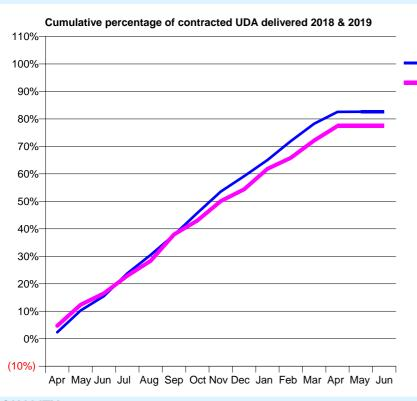
Patients seen in 24 months	Total	Change since previous quarter
Quarter ending March 2018	719	
Quarter ending June 2018	714	\rightarrow
Quarter ending September 2018	701	1
Quarter ending December 2018	687	1
Quarter ending March 2019	676	1
Variance since March 2018	(6.0%)	↓



2018

2019

ACTIVITY



	Adjusted Scheduled Activi	ty (UDA)
Month	2018	2019
April	40	80
May	175	210
June	264	281
July	405	390
August	519	482
September	642	645
October	778	731
November	910	851
December	1,005	924
January	1,105	1,051
February	1,222	1,119
March	1,330	1,226
April	1,403	1,316
May	1,404	1,316
June	1,404	1,316

	Quantity	Base Number	Contract	AT	Region	England
% of FP17s for the same patient ID Re-attending within 3 months - Children	53	801	6.6%	9.5%	12.3%	11.8%
% of FP17s for the same patient ID Re-attending within 3 months - Adults	25	213	11.7%	12.9%	15.9%	15.7%
% of FP17s for the same patient ID Re-attending between 3 & 9 months - Children	588	801	73.4%	63.1%	60.2%	58.9%
% of FP17s for the same patient ID Re-attending between 3 & 9 months - Adults	110	213	51.6%	54.4%	53.0%	50.8%
% of FP17s for Band 1 Urgent Courses	40	1,022	3.9%	7.4%	9.1%	9.1%
% of FP17s Relating to Free Repair or Replacements	1	1,022	0.1%	0.9%	1.0%	0.8%
% of FP17s Relating to Continuations	10	1,022	1.0%	0.9%	1.0%	0.9%
% of Patients satisfied with the dentistry they have received	1	1	N/A	93.3%	93.2%	92.5%
% of Patients satisfied with the time they had to wait for an appointment	1	1	N/A	89.9%	88.1%	87.0%

^{*} This is based on patients treated on this contract for their most recent course of treatment.



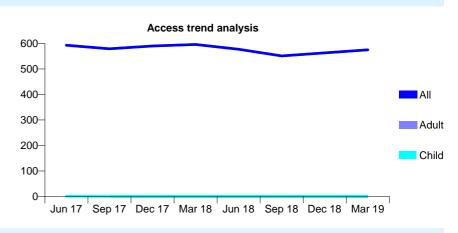
Q50 - Vital Signs At a Glance Contract Report for 577308/0001 - Year end March 2019

Name or company name	MR BR DAVIES
Contract type name	GDS Contract
Purpose of contract	General
Contract start date	01/04/2006
Contract end date	

18/19 Contracted general activity (UDA)	4,000
Carry forward general activity (UDA)	67
18/19 Contracted orthodontic activity (UOA)	0
Carry forward orthodontic activity (UOA)	0
Baseline contract value	£173,766.46

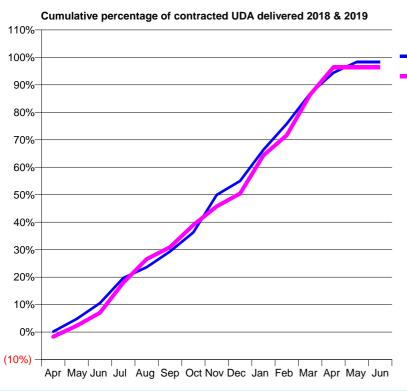
ACCESS*

Patients seen in 24 months	Total	Change since previous quarter
Quarter ending March 2018	596	
Quarter ending June 2018	577	1
Quarter ending September 2018	551	1
Quarter ending December 2018	563	1
Quarter ending March 2019	575	1
Variance since March 2018	(3.5%)	1



2019

ACTIVITY



Adjusted Scheduled Activ	ity (UDA)
2018	2019
8	-67
192	93
423	281
788	720
945	1,063
1,174	1,237
1,452	1,559
1,998	1,831
2,200	2,018
2,654	2,573
3,034	2,867
3,472	3,455
3,776	3,858
3,933	3,858
3,933	3,858
	2018 8 192 423 788 945 1,174 1,452 1,998 2,200 2,654 3,034 3,472 3,776 3,933

	Quantity	Base Number	Contract	AT	Region	England
% of FP17s for the same patient ID Re-attending within 3 months - Children	0	0	N/A	9.5%	12.3%	11.8%
% of FP17s for the same patient ID Re-attending within 3 months - Adults	20	413	4.8%	12.9%	15.9%	15.7%
% of FP17s for the same patient ID Re-attending between 3 & 9 months - Children	0	0	N/A	63.1%	60.2%	58.9%
% of FP17s for the same patient ID Re-attending between 3 & 9 months - Adults	21	413	5.1%	54.4%	53.0%	50.8%
% of FP17s for Band 1 Urgent Courses	0	410	0.0%	7.4%	9.1%	9.1%
% of FP17s Relating to Free Repair or Replacements	0	410	0.0%	0.9%	1.0%	0.8%
% of FP17s Relating to Continuations	1	410	0.2%	0.9%	1.0%	0.9%
% of Patients satisfied with the dentistry they have received	2	4	N/A	93.3%	93.2%	92.5%
% of Patients satisfied with the time they had to wait for an appointment	3	4	N/A	89.9%	88.1%	87.0%

^{*} This is based on patients treated on this contract for their most recent course of treatment.

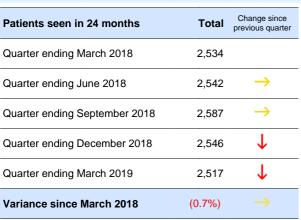


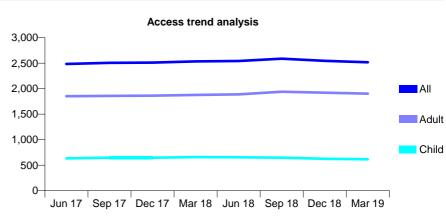
Q50 - Vital Signs At a Glance Contract Report for 610194/0001 - Year end March 2019

Name or company name	MISS C DURNING
Contract type name	GDS Contract
Purpose of contract	General
Contract start date	01/01/2013
Contract end date	

18/19 Contracted general activity (UDA)	7,098
Carry forward general activity (UDA)	-56
18/19 Contracted orthodontic activity (UOA)	0
Carry forward orthodontic activity (UOA)	0
Baseline contract value	£188,241.72

ACCESS*

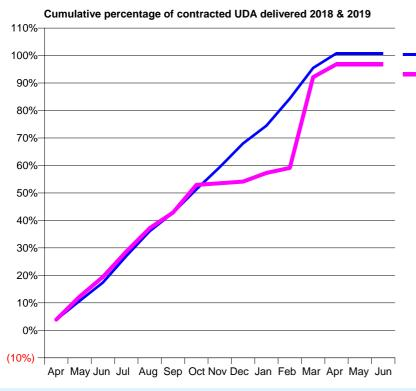




2018

2019

ACTIVITY



	Adjusted Scheduled Activity (UDA)			
Month	2018	2019		
April	275	276		
May	760	872		
June	1,236	1,380		
July	1,919	2,035		
August	2,561	2,640		
September	3,035	3,043		
October	3,641	3,757		
November	4,216	3,799		
December	4,827	3,842		
January	5,287	4,064		
February	5,988	4,195		
March	6,777	6,540		
April	7,154	6,873		
May	7,154	6,873		
June	7,154	6,873		

	Quantity	Base Number	Contract	AT	Region	England
% of FP17s for the same patient ID Re-attending within 3 months - Children	95	1,057	9.0%	9.5%	12.3%	11.8%
% of FP17s for the same patient ID Re-attending within 3 months - Adults	433	2,923	14.8%	12.9%	15.9%	15.7%
% of FP17s for the same patient ID Re-attending between 3 & 9 months - Children	703	1,057	66.5%	63.1%	60.2%	58.9%
% of FP17s for the same patient ID Re-attending between 3 & 9 months - Adults	1,671	2,923	57.2%	54.4%	53.0%	50.8%
% of FP17s for Band 1 Urgent Courses	346	3,932	8.8%	7.4%	9.1%	9.1%
% of FP17s Relating to Free Repair or Replacements	47	3,932	1.2%	0.9%	1.0%	0.8%
% of FP17s Relating to Continuations	63	3,932	1.6%	0.9%	1.0%	0.9%
% of Patients satisfied with the dentistry they have received	2	2	N/A	93.3%	93.2%	92.5%
% of Patients satisfied with the time they had to wait for an appointment	2	2	N/A	89.9%	88.1%	87.0%

^{*} This is based on patients treated on this contract for their most recent course of treatment.



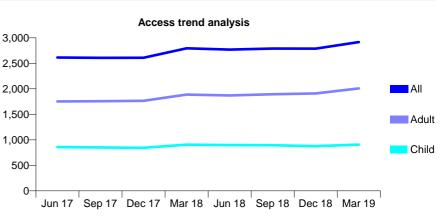
Q50 - Vital Signs At a Glance Contract Report for 618594/0002 - Year end March 2019

Name or company name	Booth, Law, Spence & Maher
Contract type name	GDS Contract
Purpose of contract	General
Contract start date	01/11/2010
Contract end date	

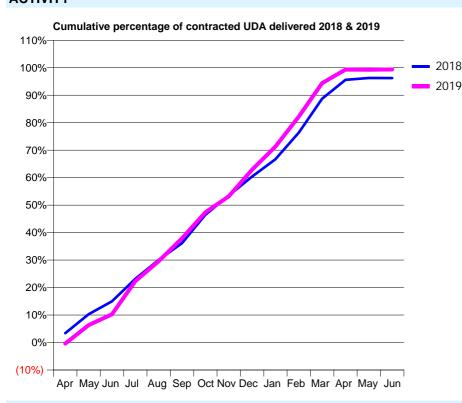
18/19 Contracted general activity (UDA)	7,000
Carry forward general activity (UDA)	264
18/19 Contracted orthodontic activity (UOA)	0
Carry forward orthodontic activity (UOA)	0
Baseline contract value	£206,771.71

ACCESS*





ACTIVITY



	Adjusted Scheduled Activ	ity (UDA)
Month	2018	2019
April	239	-30
May	721	445
June	1,050	719
July	1,622	1,562
August	2,105	2,073
September	2,529	2,657
October	3,255	3,317
November	3,742	3,725
December	4,227	4,402
January	4,669	4,991
February	5,348	5,756
March	6,211	6,608
April	6,691	6,951
May	6,737	6,949
June	6,736	6,956

QUALITY Quantity **Base Number** Contract ΑT Region **England** 9.5% % of FP17s for the same patient ID Re-attending within 3 months - Children 6.7% 12.3% 11.8% 109 1,616 15.7% % of FP17s for the same patient ID Re-attending within 3 months - Adults 433 3,236 13.4% 12.9% 15.9% % of FP17s for the same patient ID Re-attending between 3 $\&\,9$ months - Children 60.2% 58.9% 1,111 1,616 68.8% 63.1% 53.0% % of FP17s for the same patient ID Re-attending between 3 & 9 months - Adults 2,094 64.7% 54.4% 50.8% 3,236 % of FP17s for Band 1 Urgent Courses 227 4,745 4.8% 7.4% 9.1% 9.1% % of FP17s Relating to Free Repair or Replacements 7 4,745 0.1% 0.9% 0.8% 1.0% % of FP17s Relating to Continuations 0 4.745 0.0% 0.9% 1.0% 0.9% % of Patients satisfied with the dentistry they have received 2 2 N/A 93.3% 93.2% 92.5% % of Patients satisfied with the time they had to wait for an appointment 2 N/A 89.9% 88.1% 87.0%

^{*} This is based on patients treated on this contract for their most recent course of treatment.



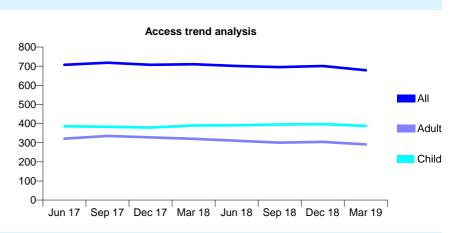
Q50 - Vital Signs At a Glance Contract Report for 620610/0001 - Year end March 2019

Name or company name	MR S OSBORNE
Contract type name	GDS Contract
Purpose of contract	General
Contract start date	01/04/2006
Contract end date	

18/19 Contracted general activity (UDA)	1,600
Carry forward general activity (UDA)	0
18/19 Contracted orthodontic activity (UOA)	0
Carry forward orthodontic activity (UOA)	0
Baseline contract value	£37,672.67

ACCESS*

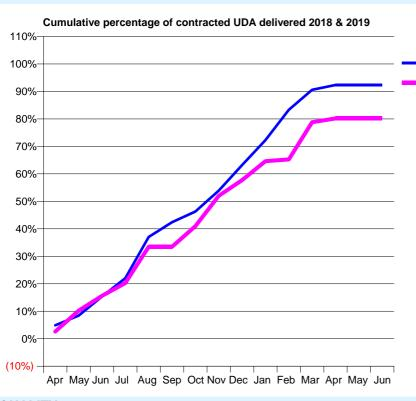
Patients seen in 24 months	Total	Change since previous quarter
Quarter ending March 2018	710	
Quarter ending June 2018	701	1
Quarter ending September 2018	695	\rightarrow
Quarter ending December 2018	701	\rightarrow
Quarter ending March 2019	679	1
Variance since March 2018	(4.4%)	Ţ



2018

2019

ACTIVITY



	Adjusted Scheduled Activity (UDA)			
Month	2018	2019		
April	78	42		
May	135	163		
June	246	250		
July	352	324		
August	593	535		
September	678	535		
October	741	655		
November	862	832		
December	1,011	923		
January	1,156	1,034		
February	1,333	1,044		
March	1,449	1,260		
April	1,477	1,283		
May	1,477	1,283		
June	1,477	1,283		

QUALITY

	Quantity	Base Number	Contract	AT	Region	England
% of FP17s for the same patient ID Re-attending within 3 months - Children	44	644	6.8%	9.5%	12.3%	11.8%
% of FP17s for the same patient ID Re-attending within 3 months - Adults	41	287	14.3%	12.9%	15.9%	15.7%
% of FP17s for the same patient ID Re-attending between 3 & 9 months - Children	439	644	68.2%	63.1%	60.2%	58.9%
% of FP17s for the same patient ID Re-attending between 3 & 9 months - Adults	133	287	46.3%	54.4%	53.0%	50.8%
% of FP17s for Band 1 Urgent Courses	43	930	4.6%	7.4%	9.1%	9.1%
% of FP17s Relating to Free Repair or Replacements	0	930	0.0%	0.9%	1.0%	0.8%
% of FP17s Relating to Continuations	15	930	1.6%	0.9%	1.0%	0.9%
% of Patients satisfied with the dentistry they have received	0	0	N/A	93.3%	93.2%	92.5%
% of Patients satisfied with the time they had to wait for an appointment	0	0	N/A	89.9%	88.1%	87.0%

^{*} This is based on patients treated on this contract for their most recent course of treatment.



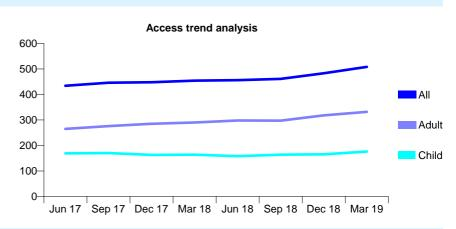
Q50 - Vital Signs At a Glance Contract Report for 632201/0001 - Year end March 2019

Name or company name	MRS FC HEYLINGS
Contract type name	GDS Contract
Purpose of contract	General
Contract start date	01/04/2006
Contract end date	

18/19 Contracted general activity (UDA)	960
Carry forward general activity (UDA)	13
18/19 Contracted orthodontic activity (UOA)	0
Carry forward orthodontic activity (UOA)	0
Baseline contract value	£24,435.89

ACCESS*

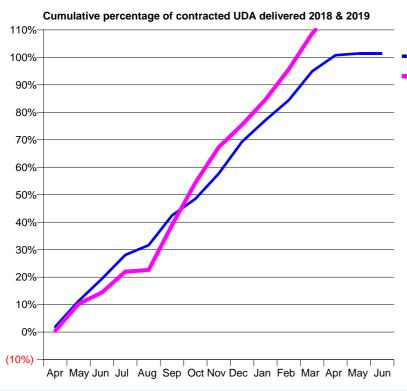
Patients seen in 24 months	Total	Change since previous quarter
Quarter ending March 2018	454	
Quarter ending June 2018	456	\rightarrow
Quarter ending September 2018	461	\rightarrow
Quarter ending December 2018	483	1
Quarter ending March 2019	508	1
Variance since March 2018	11.9%	1



2018

2019

ACTIVITY



Adjusted Scheduled Activity	ty (UDA)
2018	2019
19	5
109	99
186	138
270	211
304	217
408	374
466	522
554	646
665	724
740	812
810	918
911	1,043
967	1,131
973	1,131
973	1,132
	19 109 186 270 304 408 466 554 665 740 810 911 967 973

QUALITY

QO/LETT						
	Quantity	Base Number	Contract	AT	Region	England
% of FP17s for the same patient ID Re-attending within 3 months - Children	4	211	1.9%	9.5%	12.3%	11.8%
% of FP17s for the same patient ID Re-attending within 3 months - Adults	34	413	8.2%	12.9%	15.9%	15.7%
% of FP17s for the same patient ID Re-attending between 3 & 9 months - Children	94	211	44.5%	63.1%	60.2%	58.9%
% of FP17s for the same patient ID Re-attending between 3 & 9 months - Adults	200	413	48.4%	54.4%	53.0%	50.8%
% of FP17s for Band 1 Urgent Courses	15	622	2.4%	7.4%	9.1%	9.1%
% of FP17s Relating to Free Repair or Replacements	0	622	0.0%	0.9%	1.0%	0.8%
% of FP17s Relating to Continuations	0	622	0.0%	0.9%	1.0%	0.9%
% of Patients satisfied with the dentistry they have received	0	0	N/A	93.3%	93.2%	92.5%
% of Patients satisfied with the time they had to wait for an appointment	0	0	N/A	89.9%	88.1%	87.0%

^{*} This is based on patients treated on this contract for their most recent course of treatment.

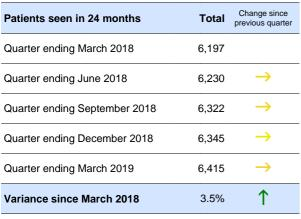


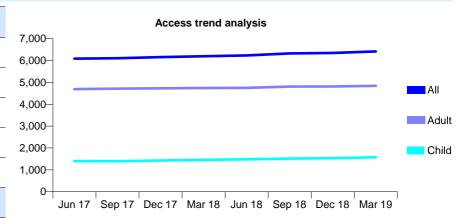
Q50 - Vital Signs At a Glance Contract Report for 638536/0001 - Year end March 2019

Name or company name	MR B WILSON
Contract type name	GDS Contract
Purpose of contract	General
Contract start date	01/04/2006
Contract end date	

18/19 Contracted general activity (UDA)	27,839
Carry forward general activity (UDA)	0
18/19 Contracted orthodontic activity (UOA)	0
Carry forward orthodontic activity (UOA)	0
Baseline contract value	£596,187.01

ACCESS*

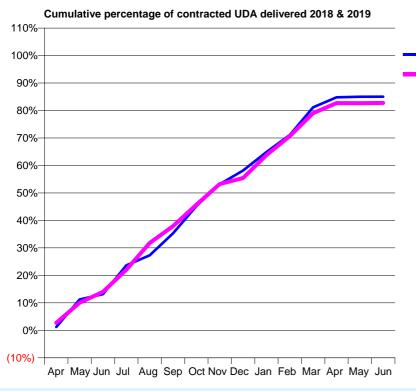




2018

2019

ACTIVITY



Adjusted Scheduled Activity (UDA)				
Month	2018	2019		
April	334	758		
May	3,122	2,794		
June	3,658	3,893		
July	6,574	6,146		
August	7,606	8,853		
September	9,826	10,558		
October	12,588	12,726		
November	14,811	14,826		
December	16,181	15,424		
January	18,064	17,753		
February	19,788	19,679		
March	22,589	22,000		
April	23,609	23,023		
May	23,665	23,013		
June	23,666	23,036		

	Quantity	Base Number	Contract	AT	Region	England
% of FP17s for the same patient ID Re-attending within 3 months - Children	190	2,425	7.8%	9.5%	12.3%	11.8%
% of FP17s for the same patient ID Re-attending within 3 months - Adults	1,067	7,566	14.1%	12.9%	15.9%	15.7%
% of FP17s for the same patient ID Re-attending between 3 & 9 months - Children	1,535	2,425	63.3%	63.1%	60.2%	58.9%
% of FP17s for the same patient ID Re-attending between 3 & 9 months - Adults	4,824	7,566	63.8%	54.4%	53.0%	50.8%
% of FP17s for Band 1 Urgent Courses	373	9,915	3.8%	7.4%	9.1%	9.1%
% of FP17s Relating to Free Repair or Replacements	287	9,915	2.9%	0.9%	1.0%	0.8%
% of FP17s Relating to Continuations	58	9,915	0.6%	0.9%	1.0%	0.9%
% of Patients satisfied with the dentistry they have received	9	9	N/A	93.3%	93.2%	92.5%
% of Patients satisfied with the time they had to wait for an appointment	9	9	N/A	89.9%	88.1%	87.0%

^{*} This is based on patients treated on this contract for their most recent course of treatment.

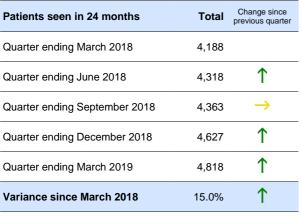


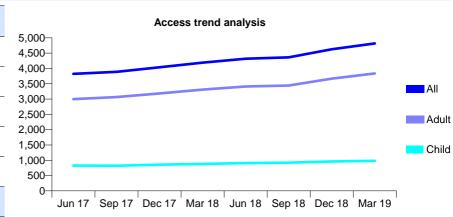
Q50 - Vital Signs At a Glance Contract Report for 643173/0001 - Year end March 2019

Name or company name	The White House Dental Practice
Contract type name	GDS Contract
Purpose of contract	General
Contract start date	01/04/2006
Contract end date	

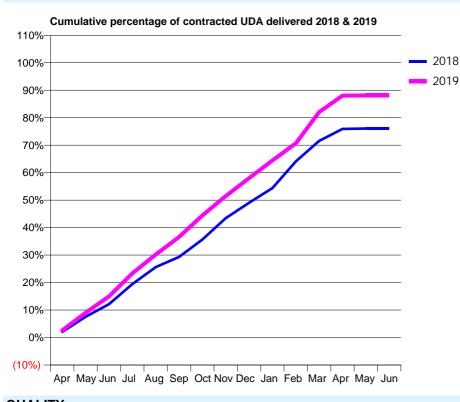
18/19 Contracted general activity (UDA)	19,500
Carry forward general activity (UDA)	0
18/19 Contracted orthodontic activity (UOA)	0
Carry forward orthodontic activity (UOA)	0
Baseline contract value	£671,134.72

ACCESS*





ACTIVITY



Adjusted Scheduled Activity (UDA)				
2018	2019			
401	507			
1,475	1,756			
2,363	2,915			
3,792	4,551			
4,994	5,887			
5,717	7,130			
6,954	8,663			
8,474	10,037			
9,561	11,314			
10,605	12,565			
12,494	13,778			
13,953	15,996			
14,803	17,166			
14,830	17,178			
14,834	17,178			
	2018 401 1,475 2,363 3,792 4,994 5,717 6,954 8,474 9,561 10,605 12,494 13,953 14,803 14,830			

QUALITY						
	Quantity	Base Number	Contract	AT	Region	England
% of FP17s for the same patient ID Re-attending within 3 months - Children	70	1,325	5.3%	9.5%	12.3%	11.8%
% of FP17s for the same patient ID Re-attending within 3 months - Adults	734	5,029	14.6%	12.9%	15.9%	15.7%
% of FP17s for the same patient ID Re-attending between 3 & 9 months - Children	776	1,325	58.6%	63.1%	60.2%	58.9%
% of FP17s for the same patient ID Re-attending between 3 & 9 months - Adults	2,529	5,029	50.3%	54.4%	53.0%	50.8%
% of FP17s for Band 1 Urgent Courses	718	6,388	11.2%	7.4%	9.1%	9.1%
% of FP17s Relating to Free Repair or Replacements	77	6,388	1.2%	0.9%	1.0%	0.8%
% of FP17s Relating to Continuations	130	6,388	2.0%	0.9%	1.0%	0.9%
% of Patients satisfied with the dentistry they have received	2	2	N/A	93.3%	93.2%	92.5%
% of Patients satisfied with the time they had to wait for an appointment	2	2	N/A	89.9%	88.1%	87.0%

^{*} This is based on patients treated on this contract for their most recent course of treatment.

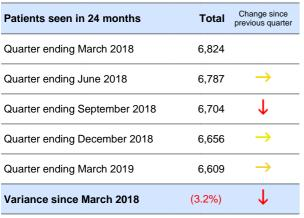


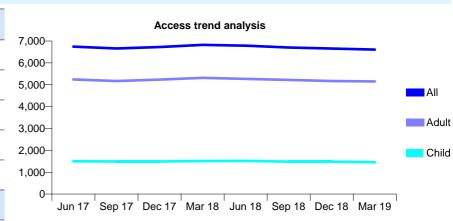
Q50 - Vital Signs At a Glance Contract Report for 643181/0002 - Year end March 2019

Name or company name	MR RP BERRY
Contract type name	GDS Contract
Purpose of contract	General
Contract start date	01/04/2006
Contract end date	

18/19 Contracted general activity (UDA)	17,500
Carry forward general activity (UDA)	505
18/19 Contracted orthodontic activity (UOA)	0
Carry forward orthodontic activity (UOA)	0
Baseline contract value	£536,102.32

ACCESS*

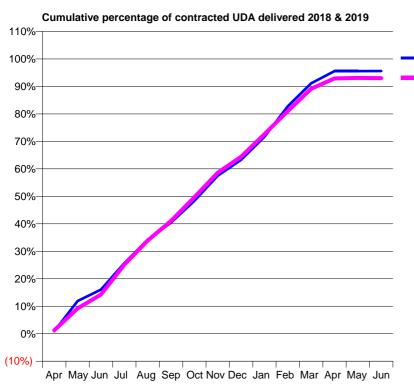




2018

2019

ACTIVITY



Adjusted Scheduled Activity (UDA)				
Month	2018	2019		
April	164	220		
May	2,082	1,614		
June	2,809	2,494		
July	4,491	4,397		
August	5,987	5,936		
September	7,078	7,183		
October	8,462	8,691		
November	10,062	10,260		
December	11,073	11,271		
January	12,536	12,708		
February	14,487	14,177		
March	15,946	15,594		
April	16,721	16,259		
May	16,728	16,288		
June	16,729	16,274		

QUALITY

	Quantity	Base Number	Contract	AT	Region	England
% of FP17s for the same patient ID Re-attending within 3 months - Children	135	2,193	6.2%	9.5%	12.3%	11.8%
% of FP17s for the same patient ID Re-attending within 3 months - Adults	1,053	7,543	14.0%	12.9%	15.9%	15.7%
% of FP17s for the same patient ID Re-attending between 3 & 9 months - Children	1,501	2,193	68.4%	63.1%	60.2%	58.9%
% of FP17s for the same patient ID Re-attending between 3 & 9 months - Adults	4,114	7,543	54.5%	54.4%	53.0%	50.8%
% of FP17s for Band 1 Urgent Courses	1,034	8,957	11.5%	7.4%	9.1%	9.1%
% of FP17s Relating to Free Repair or Replacements	125	8,957	1.4%	0.9%	1.0%	0.8%
% of FP17s Relating to Continuations	49	8,957	0.5%	0.9%	1.0%	0.9%
% of Patients satisfied with the dentistry they have received	6	7	N/A	93.3%	93.2%	92.5%
% of Patients satisfied with the time they had to wait for an appointment	7	7	N/A	89.9%	88.1%	87.0%

^{*} This is based on patients treated on this contract for their most recent course of treatment.

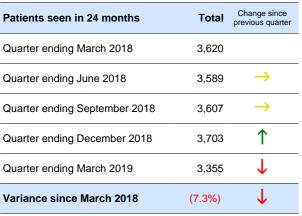


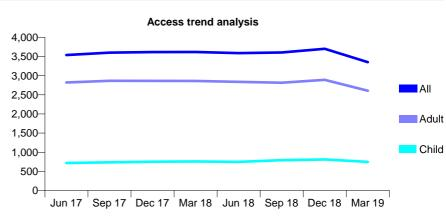
Q50 - Vital Signs At a Glance Contract Report for 648647/0001 - Year end March 2019

Name or company name	Dental Design Studio
Contract type name	GDS Contract
Purpose of contract	General
Contract start date	01/04/2006
Contract end date	

18/19 Contracted general activity (UDA)	8,752
Carry forward general activity (UDA)	-82
18/19 Contracted orthodontic activity (UOA)	0
Carry forward orthodontic activity (UOA)	0
Baseline contract value	£277,051.38

ACCESS*

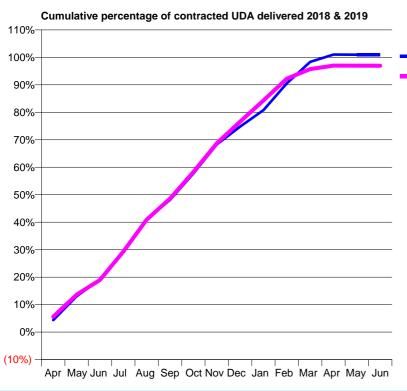




2018

2019

ACTIVITY



Adjusted Scheduled Activi	ity (UDA)
2018	2019
382	492
1,142	1,195
1,683	1,659
2,539	2,566
3,594	3,581
4,209	4,252
5,050	5,103
5,976	6,011
6,544	6,701
7,070	7,377
7,922	8,073
8,604	8,375
8,841	8,488
8,835	8,485
8,834	8,483
	2018 382 1,142 1,683 2,539 3,594 4,209 5,050 5,976 6,544 7,070 7,922 8,604 8,841 8,835

QO/LETT 1						
	Quantity	Base Number	Contract	AT	Region	England
% of FP17s for the same patient ID Re-attending within 3 months - Children	36	1,281	2.8%	9.5%	12.3%	11.8%
% of FP17s for the same patient ID Re-attending within 3 months - Adults	205	3,375	6.1%	12.9%	15.9%	15.7%
% of FP17s for the same patient ID Re-attending between 3 & 9 months - Children	858	1,281	67.0%	63.1%	60.2%	58.9%
% of FP17s for the same patient ID Re-attending between 3 & 9 months - Adults	948	3,375	28.1%	54.4%	53.0%	50.8%
% of FP17s for Band 1 Urgent Courses	209	4,569	4.6%	7.4%	9.1%	9.1%
% of FP17s Relating to Free Repair or Replacements	10	4,569	0.2%	0.9%	1.0%	0.8%
% of FP17s Relating to Continuations	5	4,569	0.1%	0.9%	1.0%	0.9%
% of Patients satisfied with the dentistry they have received	2	2	N/A	93.3%	93.2%	92.5%
% of Patients satisfied with the time they had to wait for an appointment	2	2	N/A	89.9%	88.1%	87.0%

^{*} This is based on patients treated on this contract for their most recent course of treatment.

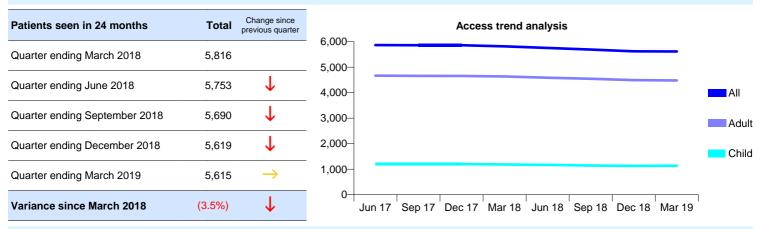


Q50 - Vital Signs At a Glance Contract Report for 651311/0001 - Year end March 2019

Name or company name	MR MA AMOS
Contract type name	GDS Contract
Purpose of contract	General
Contract start date	01/04/2006
Contract end date	

18/19 Contracted general activity (UDA)	14,800
Carry forward general activity (UDA)	0
18/19 Contracted orthodontic activity (UOA)	0
Carry forward orthodontic activity (UOA)	0
Baseline contract value	£352,086.99

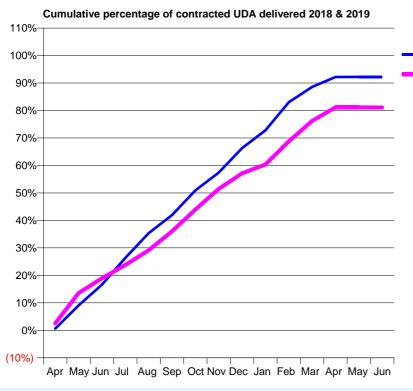
ACCESS*



2018

2019

ACTIVITY



	Adjusted Scheduled Activi	ty (UDA)
Month	2018	2019
April	93	384
May	1,342	2,015
June	2,459	2,804
July	3,898	3,520
August	5,233	4,311
September	6,203	5,335
October	7,537	6,506
November	8,499	7,620
December	9,810	8,457
January	10,774	8,935
February	12,284	10,177
March	13,108	11,280
April	13,643	12,007
May	13,646	12,008
June	13,646	12,003

	Quantity	Base Number	Contract	AT	Region	England
% of FP17s for the same patient ID Re-attending within 3 months - Children	138	1,866	7.4%	9.5%	12.3%	11.8%
% of FP17s for the same patient ID Re-attending within 3 months - Adults	765	6,134	12.5%	12.9%	15.9%	15.7%
% of FP17s for the same patient ID Re-attending between 3 & 9 months - Children	1,286	1,866	68.9%	63.1%	60.2%	58.9%
% of FP17s for the same patient ID Re-attending between 3 & 9 months - Adults	3,267	6,134	53.3%	54.4%	53.0%	50.8%
% of FP17s for Band 1 Urgent Courses	259	6,861	3.8%	7.4%	9.1%	9.1%
% of FP17s Relating to Free Repair or Replacements	40	6,861	0.6%	0.9%	1.0%	0.8%
% of FP17s Relating to Continuations	23	6,861	0.3%	0.9%	1.0%	0.9%
% of Patients satisfied with the dentistry they have received	14	14	100.0%	93.3%	93.2%	92.5%
% of Patients satisfied with the time they had to wait for an appointment	14	14	100.0%	89.9%	88.1%	87.0%

^{*} This is based on patients treated on this contract for their most recent course of treatment.

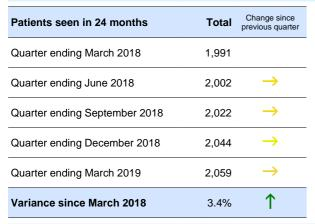


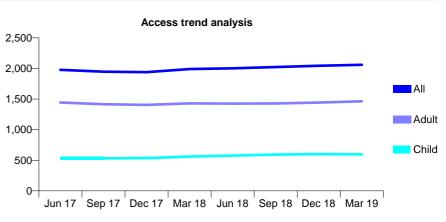
Q50 - Vital Signs At a Glance Contract Report for 651788/0001 - Year end March 2019

Name or company name	MR A MOHAGH
Contract type name	GDS Contract
Purpose of contract	General
Contract start date	01/04/2006
Contract end date	

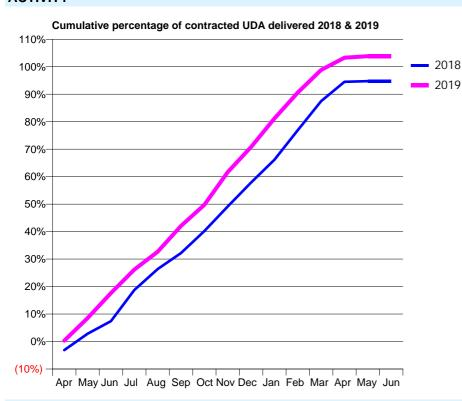
18/19 Contracted general activity (UDA)	5,051
Carry forward general activity (UDA)	0
18/19 Contracted orthodontic activity (UOA)	0
Carry forward orthodontic activity (UOA)	0
Baseline contract value	£131,748.30

ACCESS*





ACTIVITY



	Adjusted Scheduled Activ	ity (UDA)
Month	2018	2019
April	-159	15
May	144	432
June	375	890
July	947	1,322
August	1,331	1,652
September	1,626	2,124
October	2,031	2,514
November	2,483	3,115
December	2,921	3,574
January	3,342	4,101
February	3,886	4,577
March	4,418	4,992
April	4,773	5,217
May	4,786	5,245
June	4,786	5,245

QUALITY						
	Quantity	Base Number	Contract	AT	Region	England
% of FP17s for the same patient ID Re-attending within 3 months - Children	130	970	13.4%	9.5%	12.3%	11.8%
% of FP17s for the same patient ID Re-attending within 3 months - Adults	133	1,561	8.5%	12.9%	15.9%	15.7%
% of FP17s for the same patient ID Re-attending between 3 & 9 months - Children	497	970	51.2%	63.1%	60.2%	58.9%
% of FP17s for the same patient ID Re-attending between 3 & 9 months - Adults	547	1,561	35.0%	54.4%	53.0%	50.8%
% of FP17s for Band 1 Urgent Courses	267	2,500	10.7%	7.4%	9.1%	9.1%
% of FP17s Relating to Free Repair or Replacements	3	2,500	0.1%	0.9%	1.0%	0.8%
% of FP17s Relating to Continuations	2	2,500	0.1%	0.9%	1.0%	0.9%
% of Patients satisfied with the dentistry they have received	2	3	N/A	93.3%	93.2%	92.5%
% of Patients satisfied with the time they had to wait for an appointment	2	3	N/A	89.9%	88.1%	87.0%

^{*} This is based on patients treated on this contract for their most recent course of treatment.



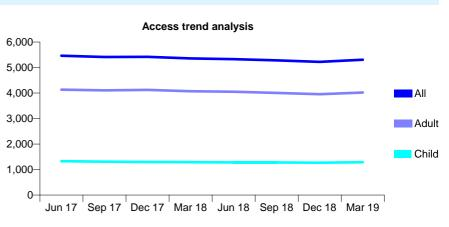
Q50 - Vital Signs At a Glance Contract Report for 678473/0001 - Year end March 2019

Name or company name	MR TJ SPENCE
Contract type name	GDS Contract
Purpose of contract	General
Contract start date	01/04/2006
Contract end date	

18/19 Contracted general activity (UDA)	16,050
Carry forward general activity (UDA)	-32
18/19 Contracted orthodontic activity (UOA)	0
Carry forward orthodontic activity (UOA)	0
Baseline contract value	£459,095.26

ACCESS*

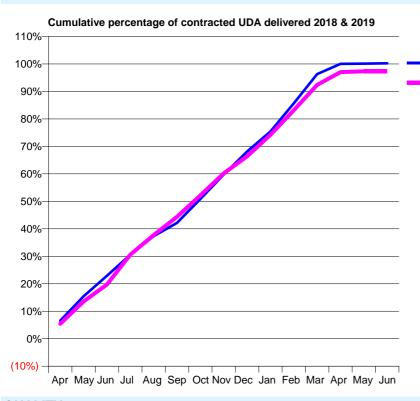




2018

2019

ACTIVITY



	Adjusted Scheduled Activity (UDA)				
Month	2018	2019			
April	1,054	869			
May	2,480	2,173			
June	3,681	3,167			
July	4,906	4,909			
August	5,989	6,055			
September	6,769	7,122			
October	8,163	8,377			
November	9,591	9,660			
December	10,932	10,649			
January	12,104	11,909			
February	13,750	13,347			
March	15,458	14,826			
April	16,053	15,568			
May	16,069	15,616			
June	16,082	15,617			

	Quantity	Base Number	Contract	AT	Region	England
% of FP17s for the same patient ID Re-attending within 3 months - Children	151	2,161	7.0%	9.5%	12.3%	11.8%
% of FP17s for the same patient ID Re-attending within 3 months - Adults	732	6,449	11.4%	12.9%	15.9%	15.7%
% of FP17s for the same patient ID Re-attending between 3 & 9 months - Children	1,524	2,161	70.5%	63.1%	60.2%	58.9%
% of FP17s for the same patient ID Re-attending between 3 & 9 months - Adults	4,482	6,449	69.5%	54.4%	53.0%	50.8%
% of FP17s for Band 1 Urgent Courses	427	8,697	4.9%	7.4%	9.1%	9.1%
% of FP17s Relating to Free Repair or Replacements	133	8,697	1.5%	0.9%	1.0%	0.8%
% of FP17s Relating to Continuations	100	8,697	1.1%	0.9%	1.0%	0.9%
% of Patients satisfied with the dentistry they have received	1	1	N/A	93.3%	93.2%	92.5%
% of Patients satisfied with the time they had to wait for an appointment	1	1	N/A	89.9%	88.1%	87.0%

^{*} This is based on patients treated on this contract for their most recent course of treatment.

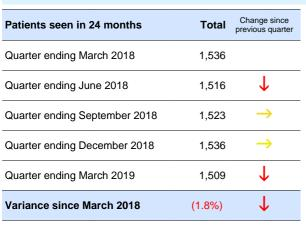


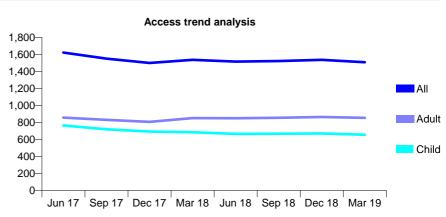
Q50 - Vital Signs At a Glance Contract Report for 678473/0002 - Year end March 2019

Name or company name	MR TJ SPENCE
Contract type name	GDS Contract
Purpose of contract	General
Contract start date	01/04/2006
Contract end date	

18/19 Contracted general activity (UDA)	3,787
Carry forward general activity (UDA)	0
18/19 Contracted orthodontic activity (UOA)	0
Carry forward orthodontic activity (UOA)	0
Baseline contract value	£100,214.01

ACCESS*

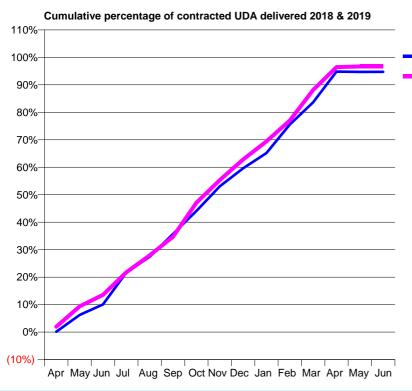




2018

2019

ACTIVITY



Adjusted Scheduled Activity (UDA)			
2018	2019		
5	75		
237	354		
381	513		
821	825		
1,038	1,058		
1,352	1,315		
1,669	1,783		
2,010	2,095		
2,257	2,378		
2,468	2,629		
2,862	2,917		
3,167	3,336		
3,590	3,652		
3,586	3,661		
3,587	3,661		
	2018 5 237 381 821 1,038 1,352 1,669 2,010 2,257 2,468 2,862 3,167 3,590 3,586		

QUALITY

407.						
	Quantity	Base Number	Contract	AT	Region	England
% of FP17s for the same patient ID Re-attending within 3 months - Children	78	1,140	6.8%	9.5%	12.3%	11.8%
% of FP17s for the same patient ID Re-attending within 3 months - Adults	91	1,217	7.5%	12.9%	15.9%	15.7%
% of FP17s for the same patient ID Re-attending between 3 & 9 months - Children	758	1,140	66.5%	63.1%	60.2%	58.9%
% of FP17s for the same patient ID Re-attending between 3 & 9 months - Adults	735	1,217	60.4%	54.4%	53.0%	50.8%
% of FP17s for Band 1 Urgent Courses	66	2,277	2.9%	7.4%	9.1%	9.1%
% of FP17s Relating to Free Repair or Replacements	22	2,277	1.0%	0.9%	1.0%	0.8%
% of FP17s Relating to Continuations	8	2,277	0.4%	0.9%	1.0%	0.9%
% of Patients satisfied with the dentistry they have received	0	0	N/A	93.3%	93.2%	92.5%
% of Patients satisfied with the time they had to wait for an appointment	0	0	N/A	89.9%	88.1%	87.0%

^{*} This is based on patients treated on this contract for their most recent course of treatment.

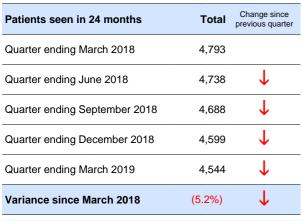


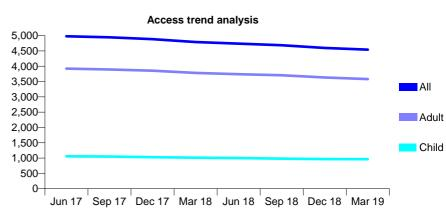
Q50 - Vital Signs At a Glance Contract Report for 682985/0001 - Year end March 2019

Name or company name	MRS ZR BURNS
Contract type name	GDS Contract
Purpose of contract	General
Contract start date	01/04/2015
Contract end date	

18/19 Contracted general activity (UDA)	16,157
Carry forward general activity (UDA)	0
18/19 Contracted orthodontic activity (UOA)	0
Carry forward orthodontic activity (UOA)	0
Baseline contract value	£388,074.56

ACCESS*

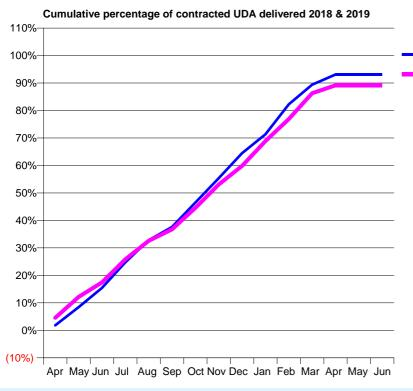




2018

2019

ACTIVITY



	Adjusted Scheduled Activ	ity (UDA)
Month	2018	2019
April	296	739
May	1,363	1,967
June	2,493	2,816
July	3,997	4,176
August	5,304	5,265
September	6,073	5,933
October	7,511	7,197
November	8,948	8,577
December	10,417	9,665
January	11,527	11,126
February	13,289	12,424
March	14,442	13,940
April	15,038	14,407
May	15,042	14,408
June	15,042	14,408

	Quantity	Base Number	Contract	AT	Region	England
% of FP17s for the same patient ID Re-attending within 3 months - Children	122	1,644	7.4%	9.5%	12.3%	11.8%
% of FP17s for the same patient ID Re-attending within 3 months - Adults	740	5,602	13.2%	12.9%	15.9%	15.7%
% of FP17s for the same patient ID Re-attending between 3 & 9 months - Children	1,144	1,644	69.6%	63.1%	60.2%	58.9%
% of FP17s for the same patient ID Re-attending between 3 & 9 months - Adults	3,681	5,602	65.7%	54.4%	53.0%	50.8%
% of FP17s for Band 1 Urgent Courses	334	7,158	4.7%	7.4%	9.1%	9.1%
% of FP17s Relating to Free Repair or Replacements	56	7,158	0.8%	0.9%	1.0%	0.8%
% of FP17s Relating to Continuations	79	7,158	1.1%	0.9%	1.0%	0.9%
% of Patients satisfied with the dentistry they have received	3	4	N/A	93.3%	93.2%	92.5%
% of Patients satisfied with the time they had to wait for an appointment	3	4	N/A	89.9%	88.1%	87.0%

^{*} This is based on patients treated on this contract for their most recent course of treatment.



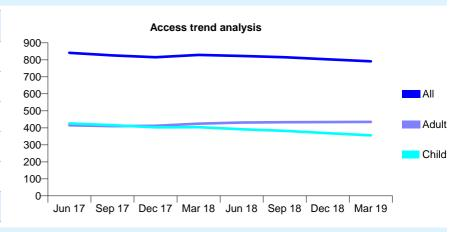
Q50 - Vital Signs At a Glance Contract Report for 706523/0001 - Year end March 2019

Name or company name	Market Place Dentistry
Contract type name	GDS Contract
Purpose of contract	General
Contract start date	01/04/2014
Contract and date	

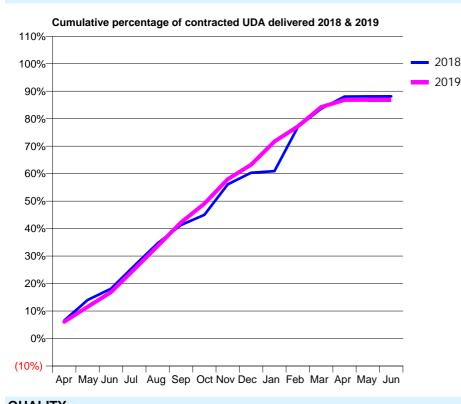
18/19 Contracted general activity (UDA)	1,990
Carry forward general activity (UDA)	0
18/19 Contracted orthodontic activity (UOA)	0
Carry forward orthodontic activity (UOA)	0
Baseline contract value	£56,618.61

ACCESS*

Patients seen in 24 months	Total	Change since previous quarter
Quarter ending March 2018	829	
Quarter ending June 2018	823	\rightarrow
Quarter ending September 2018	815	\rightarrow
Quarter ending December 2018	803	1
Quarter ending March 2019	791	1
Variance since March 2018	(4.6%)	Ţ



ACTIVITY



	Adjusted Scheduled Activit	ty (UDA)
Month	2018	2019
April	154	121
May	330	230
June	426	335
July	622	502
August	814	670
September	970	841
October	1,057	977
November	1,317	1,154
December	1,417	1,258
January	1,430	1,426
February	1,807	1,536
March	1,964	1,677
April	2,067	1,728
May	2,068	1,729
June	2,069	1,729

QUALITY Quantity **Base Number** Contract ΑT Region **England** 34 9.5% % of FP17s for the same patient ID Re-attending within 3 months - Children 671 5.1% 12.3% 11.8% 15.7% % of FP17s for the same patient ID Re-attending within 3 months - Adults 84 560 15.0% 12.9% 15.9% % of FP17s for the same patient ID Re-attending between 3 & 9 months - Children 60.2% 58.9% 524 671 78.1% 63.1% 53.0% % of FP17s for the same patient ID Re-attending between 3 & 9 months - Adults 333 59.5% 54.4% 50.8% 560 % of FP17s for Band 1 Urgent Courses 39 1,207 3.2% 7.4% 9.1% 9.1% % of FP17s Relating to Free Repair or Replacements 1,207 0.9% 1.0% 0.8% 1 0.1% % of FP17s Relating to Continuations 22 1,207 1.8% 0.9% 1.0% 0.9% % of Patients satisfied with the dentistry they have received 0 0 N/A 93.3% 93.2% 92.5% % of Patients satisfied with the time they had to wait for an appointment 0 N/A 89.9% 88.1% 87.0%

^{*} This is based on patients treated on this contract for their most recent course of treatment.



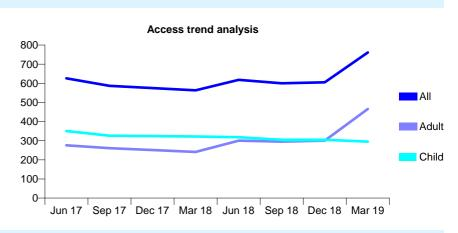
Q50 - Vital Signs At a Glance Contract Report for 725153/0002 - Year end March 2019

Name or company name	MR DC GILKESON
Contract type name	GDS Contract
Purpose of contract	General
Contract start date	23/12/2012
Contract end date	

18/19 Contracted general activity (UDA)	1,390
Carry forward general activity (UDA)	0
18/19 Contracted orthodontic activity (UOA)	0
Carry forward orthodontic activity (UOA)	0
Baseline contract value	£42,534.94

ACCESS*

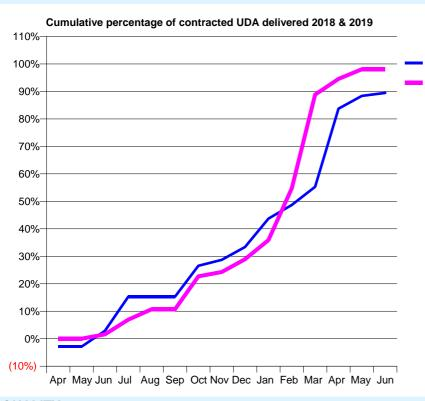
Patients seen in 24 months	Total	Change since previous quarter
Quarter ending March 2018	563	
Quarter ending June 2018	618	1
Quarter ending September 2018	600	1
Quarter ending December 2018	605	\rightarrow
Quarter ending March 2019	761	1
Variance since March 2018	35.2%	1



2018

2019

ACTIVITY



	Adjusted Scheduled Activ	vity (UDA)
Month	2018	2019
April	-40	0
May	-40	0
June	40	22
July	213	97
August	213	149
September	213	149
October	369	316
November	399	338
December	464	402
January	607	499
February	677	761
March	769	1,235
April	1,163	1,314
May	1,228	1,363
June	1,243	1,363
	,	

	Quantity	Base Number	Contract	AT	Region	England
% of FP17s for the same patient ID Re-attending within 3 months - Children	6	385	1.6%	9.5%	12.3%	11.8%
% of FP17s for the same patient ID Re-attending within 3 months - Adults	18	456	3.9%	12.9%	15.9%	15.7%
% of FP17s for the same patient ID Re-attending between 3 & 9 months - Children	201	385	52.2%	63.1%	60.2%	58.9%
% of FP17s for the same patient ID Re-attending between 3 & 9 months - Adults	87	456	19.1%	54.4%	53.0%	50.8%
% of FP17s for Band 1 Urgent Courses	2	710	0.3%	7.4%	9.1%	9.1%
% of FP17s Relating to Free Repair or Replacements	0	710	0.0%	0.9%	1.0%	0.8%
% of FP17s Relating to Continuations	0	710	0.0%	0.9%	1.0%	0.9%
% of Patients satisfied with the dentistry they have received	0	0	N/A	93.3%	93.2%	92.5%
% of Patients satisfied with the time they had to wait for an appointment	0	0	N/A	89.9%	88.1%	87.0%

^{*} This is based on patients treated on this contract for their most recent course of treatment.



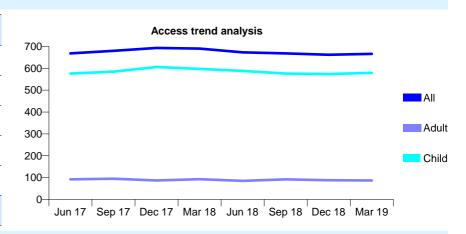
Q50 - Vital Signs At a Glance Contract Report for 732974/0001 - Year end March 2019

Name or company name	MR IJ AUCKLAND
Contract type name	GDS Contract
Purpose of contract	General and Orthodontic
Contract start date	01/04/2006
Contract end date	

18/19 Contracted general activity (UDA)	1,332
Carry forward general activity (UDA)	0
18/19 Contracted orthodontic activity (UOA)	815
Carry forward orthodontic activity (UOA)	0
Baseline contract value	£108,599.59

ACCESS*

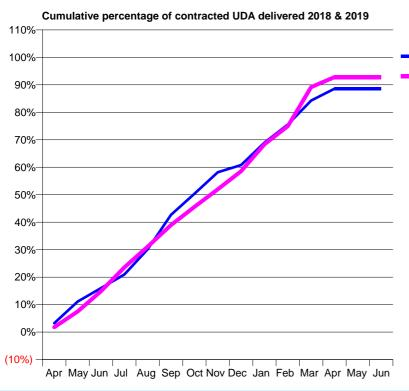
Patients seen in 24 months	Total	Change since previous quarter
Quarter ending March 2018	690	
Quarter ending June 2018	673	1
Quarter ending September 2018	668	\rightarrow
Quarter ending December 2018	662	\rightarrow
Quarter ending March 2019	666	\rightarrow
Variance since March 2018	(3.5%)	Ţ



2018

2019

ACTIVITY



Adjusted Scheduled Activity (UDA)					
Month	2018	2019			
April	48	24			
May	165	100			
June	237	198			
July	310	314			
August	446	415			
September	632	519			
October	745	607			
November	861	692			
December	900	780			
January	1,021	910			
February	1,118	998			
March	1,247	1,188			
April	1,311	1,236			
May	1,311	1,236			
June	1,311	1,236			

	Quantity	Base Number	Contract	AT	Region	England
% of FP17s for the same patient ID Re-attending within 3 months - Children	63	984	6.4%	9.5%	12.3%	11.8%
% of FP17s for the same patient ID Re-attending within 3 months - Adults	0	42	0.0%	12.9%	15.9%	15.7%
% of FP17s for the same patient ID Re-attending between 3 & 9 months - Children	705	984	71.6%	63.1%	60.2%	58.9%
% of FP17s for the same patient ID Re-attending between 3 & 9 months - Adults	32	42	76.2%	54.4%	53.0%	50.8%
% of FP17s for Band 1 Urgent Courses	20	916	2.2%	7.4%	9.1%	9.1%
% of FP17s Relating to Free Repair or Replacements	0	916	0.0%	0.9%	1.0%	0.8%
% of FP17s Relating to Continuations	0	916	0.0%	0.9%	1.0%	0.9%
% of Patients satisfied with the dentistry they have received	1	1	N/A	93.3%	93.2%	92.5%
% of Patients satisfied with the time they had to wait for an appointment	1	1	N/A	89.9%	88.1%	87.0%

^{*} This is based on patients treated on this contract for their most recent course of treatment.

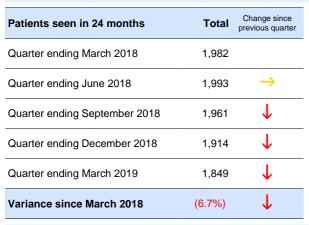


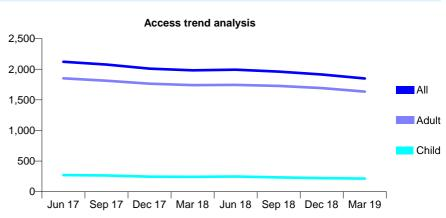
Q50 - Vital Signs At a Glance Contract Report for 736449/0001 - Year end March 2019

Name or company name	MR N SINCLAIR
Contract type name	GDS Contract
Purpose of contract	General
Contract start date	01/04/2006
Contract end date	

18/19 Contracted general activity (UDA)	9,815
Carry forward general activity (UDA)	0
18/19 Contracted orthodontic activity (UOA)	0
Carry forward orthodontic activity (UOA)	0
Baseline contract value	£229,358.02

ACCESS*

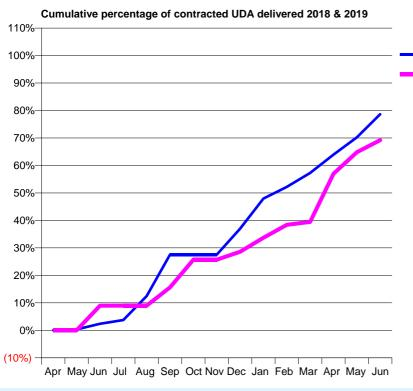




2018

2019

ACTIVITY



Adjusted Scheduled Activity (UDA)					
2018	2019				
0	0				
36	1				
235	880				
369	882				
1,226	882				
2,702	1,534				
2,702	2,524				
2,702	2,524				
3,630	2,804				
4,708	3,304				
5,124	3,768				
5,621	3,872				
6,274	5,591				
6,895	6,361				
7,718	6,795				
	2018 0 36 235 369 1,226 2,702 2,702 2,702 3,630 4,708 5,124 5,621 6,274 6,895				

	Quantity	Base Number	Contract	AT	Region	England
% of FP17s for the same patient ID Re-attending within 3 months - Children	23	317	7.3%	9.5%	12.3%	11.8%
% of FP17s for the same patient ID Re-attending within 3 months - Adults	462	2,431	19.0%	12.9%	15.9%	15.7%
% of FP17s for the same patient ID Re-attending between 3 & 9 months - Children	232	317	73.2%	63.1%	60.2%	58.9%
% of FP17s for the same patient ID Re-attending between 3 & 9 months - Adults	1,625	2,431	66.8%	54.4%	53.0%	50.8%
% of FP17s for Band 1 Urgent Courses	337	3,134	10.8%	7.4%	9.1%	9.1%
% of FP17s Relating to Free Repair or Replacements	52	3,134	1.7%	0.9%	1.0%	0.8%
% of FP17s Relating to Continuations	16	3,134	0.5%	0.9%	1.0%	0.9%
% of Patients satisfied with the dentistry they have received	5	5	N/A	93.3%	93.2%	92.5%
% of Patients satisfied with the time they had to wait for an appointment	5	5	N/A	89.9%	88.1%	87.0%

^{*} This is based on patients treated on this contract for their most recent course of treatment.

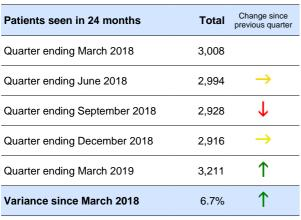


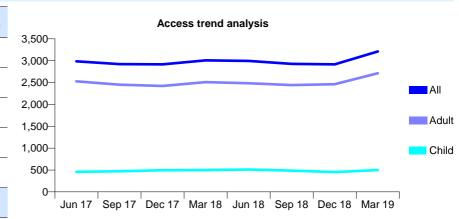
Q50 - Vital Signs At a Glance Contract Report for 737089/0001 - Year end March 2019

Name or company name	MR AN GATECLIFF
Contract type name	GDS Contract
Purpose of contract	General
Contract start date	01/04/2006
Contract end date	

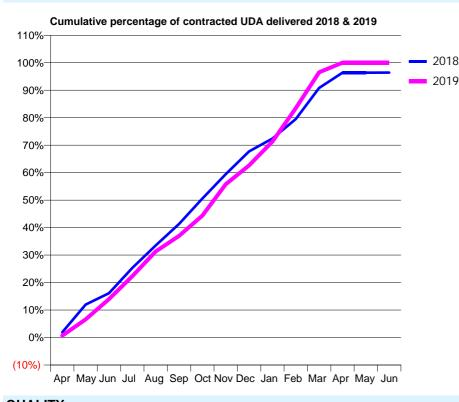
18/19 Contracted general activity (UDA)	8,178
Carry forward general activity (UDA)	294
18/19 Contracted orthodontic activity (UOA)	0
Carry forward orthodontic activity (UOA)	0
Baseline contract value	£263,303.82

ACCESS*





ACTIVITY



	Adjusted Scheduled Activ	ity (UDA)
Month	2018	2019
April	155	56
May	980	541
June	1,318	1,141
July	2,070	1,827
August	2,739	2,561
September	3,380	3,023
October	4,137	3,628
November	4,861	4,562
December	5,538	5,121
January	5,921	5,832
February	6,502	6,828
March	7,428	7,894
April	7,881	8,180
May	7,881	8,180
June	7,884	8,180

QUALITY Quantity **Base Number** Contract ΑT Region **England** 9.5% % of FP17s for the same patient ID Re-attending within 3 months - Children 1.9% 12.3% 11.8% 17 889 % of FP17s for the same patient ID Re-attending within 3 months - Adults 282 3,524 8.0% 12.9% 15.9% 15.7% % of FP17s for the same patient ID Re-attending between 3 & 9 months - Children 483 889 54.3% 63.1% 60.2% 58.9% 53.0% % of FP17s for the same patient ID Re-attending between 3 & 9 months - Adults 29.0% 54.4% 50.8% 1,023 3,524 % of FP17s for Band 1 Urgent Courses 134 4,322 3.1% 7.4% 9.1% 9.1% % of FP17s Relating to Free Repair or Replacements 4,322 0.9% 48 1.1% 1.0% 0.8% % of FP17s Relating to Continuations 92 4.322 2.1% 0.9% 1.0% 0.9% % of Patients satisfied with the dentistry they have received 2 N/A 93.3% 93.2% 92.5% 1 % of Patients satisfied with the time they had to wait for an appointment 1 N/A 89.9% 88.1% 87.0%

^{*} This is based on patients treated on this contract for their most recent course of treatment.

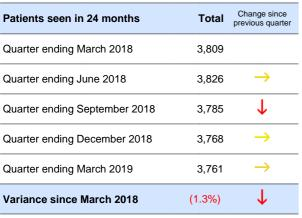


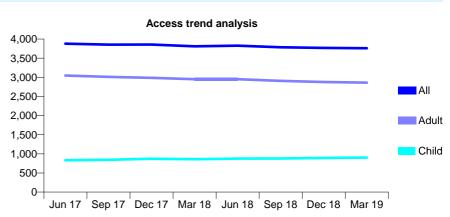
Q50 - Vital Signs At a Glance Contract Report for 739146/0001 - Year end March 2019

Name or company name	MR MA HOMA
Contract type name	GDS Contract
Purpose of contract	General
Contract start date	01/04/2006
Contract end date	

18/19 Contracted general activity (UDA)	7,753
Carry forward general activity (UDA)	96
18/19 Contracted orthodontic activity (UOA)	0
Carry forward orthodontic activity (UOA)	0
Baseline contract value	£225,084.16

ACCESS*

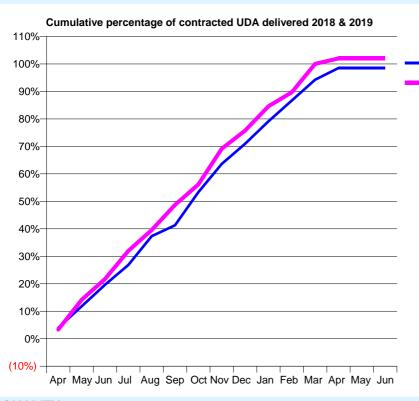




2018

2019

ACTIVITY



	Adjusted Scheduled Activit	y (UDA)
Month	2018	2019
April	308	258
May	914	1,097
June	1,521	1,683
July	2,081	2,478
August	2,895	3,067
September	3,201	3,777
October	4,134	4,355
November	4,933	5,361
December	5,498	5,871
January	6,134	6,557
February	6,720	6,953
March	7,306	7,754
April	7,637	7,908
May	7,637	7,908
June	7,637	7,908

QUALITY

	Quantity	Base Number	Contract	AT	Region	England
% of FP17s for the same patient ID Re-attending within 3 months - Children	43	1,292	3.3%	9.5%	12.3%	11.8%
% of FP17s for the same patient ID Re-attending within 3 months - Adults	512	3,870	13.2%	12.9%	15.9%	15.7%
% of FP17s for the same patient ID Re-attending between 3 & 9 months - Children	823	1,292	63.7%	63.1%	60.2%	58.9%
% of FP17s for the same patient ID Re-attending between 3 & 9 months - Adults	1,989	3,870	51.4%	54.4%	53.0%	50.8%
% of FP17s for Band 1 Urgent Courses	265	4,032	6.6%	7.4%	9.1%	9.1%
% of FP17s Relating to Free Repair or Replacements	16	4,032	0.4%	0.9%	1.0%	0.8%
% of FP17s Relating to Continuations	68	4,032	1.7%	0.9%	1.0%	0.9%
% of Patients satisfied with the dentistry they have received	2	2	N/A	93.3%	93.2%	92.5%
% of Patients satisfied with the time they had to wait for an appointment	2	2	N/A	89.9%	88.1%	87.0%

^{*} This is based on patients treated on this contract for their most recent course of treatment.



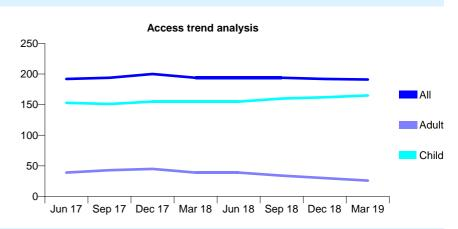
Q50 - Vital Signs At a Glance Contract Report for 739375/0001 - Year end March 2019

Name or company name	Holbrook Dental Practice
Contract type name	GDS Contract
Purpose of contract	General
Contract start date	01/04/2006
Contract end date	

18/19 Contracted general activity (UDA)	400
Carry forward general activity (UDA)	0
18/19 Contracted orthodontic activity (UOA)	0
Carry forward orthodontic activity (UOA)	0
Baseline contract value	£12,043.85

ACCESS*

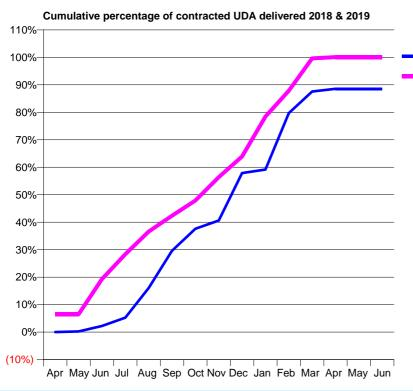
Patients seen in 24 months	Total	Change since previous quarter
Quarter ending March 2018	194	
Quarter ending June 2018	194	\rightarrow
Quarter ending September 2018	194	\rightarrow
Quarter ending December 2018	192	$\overline{}$
Quarter ending March 2019	191	\rightarrow
Variance since March 2018	(1.5%)	1



2018

2019

ACTIVITY



	Adjusted Scheduled Activ	ity (UDA)
Month	2018	2019
April	0	26
May	1	26
June	9	77
July	21	113
August	64	146
September	118	169
October	150	192
November	162	226
December	232	256
January	237	314
February	319	351
March	350	398
April	354	400
May	354	400
June	354	400

	Quantity	Base Number	Contract	AT	Region	England
% of FP17s for the same patient ID Re-attending within 3 months - Children	15	275	5.5%	9.5%	12.3%	11.8%
% of FP17s for the same patient ID Re-attending within 3 months - Adults	0	20	0.0%	12.9%	15.9%	15.7%
% of FP17s for the same patient ID Re-attending between 3 & 9 months - Children	170	275	61.8%	63.1%	60.2%	58.9%
% of FP17s for the same patient ID Re-attending between 3 & 9 months - Adults	16	20	80.0%	54.4%	53.0%	50.8%
% of FP17s for Band 1 Urgent Courses	7	295	2.4%	7.4%	9.1%	9.1%
% of FP17s Relating to Free Repair or Replacements	0	295	0.0%	0.9%	1.0%	0.8%
% of FP17s Relating to Continuations	2	295	0.7%	0.9%	1.0%	0.9%
% of Patients satisfied with the dentistry they have received	0	0	N/A	93.3%	93.2%	92.5%
% of Patients satisfied with the time they had to wait for an appointment	0	0	N/A	89.9%	88.1%	87.0%

^{*} This is based on patients treated on this contract for their most recent course of treatment.

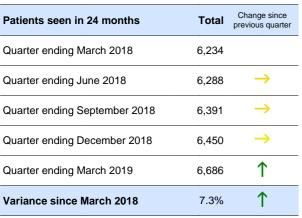


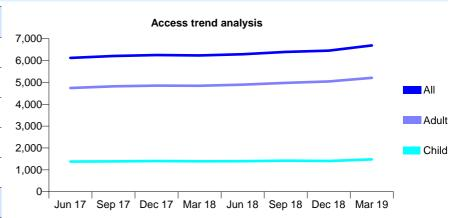
Q50 - Vital Signs At a Glance Contract Report for 739766/0001 - Year end March 2019

Name or company name	MR DG BOFF
Contract type name	GDS Contract
Purpose of contract	General
Contract start date	01/04/2006
Contract end date	

18/19 Contracted general activity (UDA)	15,658
Carry forward general activity (UDA)	-256
18/19 Contracted orthodontic activity (UOA)	0
Carry forward orthodontic activity (UOA)	0
Baseline contract value	£483,294.56

ACCESS*

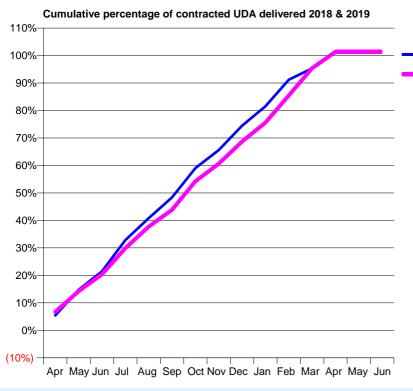




2018

2019

ACTIVITY



	Adjusted Scheduled Activ	vity (UDA)
Month	2018	2019
April	846	1,051
May	2,313	2,228
June	3,360	3,190
July	5,138	4,682
August	6,389	5,905
September	7,570	6,864
October	9,242	8,496
November	10,274	9,496
December	11,655	10,755
January	12,765	11,834
February	14,276	13,386
March	14,926	14,935
April	15,912	15,867
May	15,914	15,867
June	15,914	15,867

	Quantity	Base Number	Contract	AT	Region	England
% of FP17s for the same patient ID Re-attending within 3 months - Children	165	2,556	6.5%	9.5%	12.3%	11.8%
% of FP17s for the same patient ID Re-attending within 3 months - Adults	645	6,573	9.8%	12.9%	15.9%	15.7%
% of FP17s for the same patient ID Re-attending between 3 & 9 months - Children	1,717	2,556	67.2%	63.1%	60.2%	58.9%
% of FP17s for the same patient ID Re-attending between 3 & 9 months - Adults	2,259	6,573	34.4%	54.4%	53.0%	50.8%
% of FP17s for Band 1 Urgent Courses	168	9,008	1.9%	7.4%	9.1%	9.1%
% of FP17s Relating to Free Repair or Replacements	33	9,008	0.4%	0.9%	1.0%	0.8%
% of FP17s Relating to Continuations	81	9,008	0.9%	0.9%	1.0%	0.9%
% of Patients satisfied with the dentistry they have received	2	2	N/A	93.3%	93.2%	92.5%
% of Patients satisfied with the time they had to wait for an appointment	1	2	N/A	89.9%	88.1%	87.0%

^{*} This is based on patients treated on this contract for their most recent course of treatment.

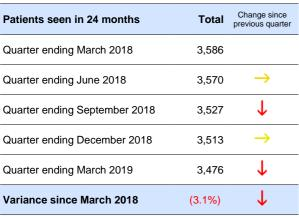


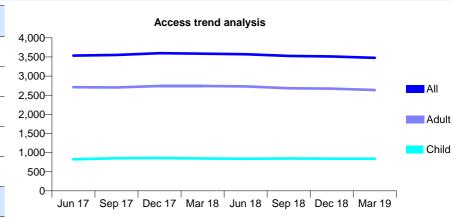
Q50 - Vital Signs At a Glance Contract Report for 739766/0002 - Year end March 2019

Name or company name	MR DG BOFF
Contract type name	GDS Contract
Purpose of contract	General
Contract start date	01/04/2006
Contract end date	

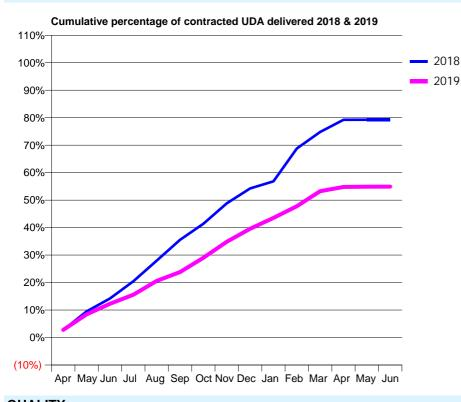
18/19 Contracted general activity (UDA)	18,000
Carry forward general activity (UDA)	0
18/19 Contracted orthodontic activity (UOA)	0
Carry forward orthodontic activity (UOA)	0
Baseline contract value	£593,609.36

ACCESS*





ACTIVITY



	Adjusted Scheduled Activ	ity (UDA)
Month	2018	2019
April	489	499
May	1,714	1,518
June	2,557	2,209
July	3,684	2,800
August	5,032	3,713
September	6,398	4,286
October	7,448	5,227
November	8,790	6,269
December	9,766	7,123
January	10,232	7,834
February	12,382	8,599
March	13,463	9,588
April	14,260	9,859
May	14,264	9,878
June	14,264	9,882

QUALITY						
	Quantity	Base Number	Contract	AT	Region	England
% of FP17s for the same patient ID Re-attending within 3 months - Children	118	1,454	8.1%	9.5%	12.3%	11.8%
% of FP17s for the same patient ID Re-attending within 3 months - Adults	412	3,481	11.8%	12.9%	15.9%	15.7%
% of FP17s for the same patient ID Re-attending between 3 & 9 months - Children	954	1,454	65.6%	63.1%	60.2%	58.9%
% of FP17s for the same patient ID Re-attending between 3 & 9 months - Adults	2,125	3,481	61.0%	54.4%	53.0%	50.8%
% of FP17s for Band 1 Urgent Courses	261	4,734	5.5%	7.4%	9.1%	9.1%
% of FP17s Relating to Free Repair or Replacements	65	4,734	1.4%	0.9%	1.0%	0.8%
% of FP17s Relating to Continuations	57	4,734	1.2%	0.9%	1.0%	0.9%
% of Patients satisfied with the dentistry they have received	5	5	N/A	93.3%	93.2%	92.5%
% of Patients satisfied with the time they had to wait for an appointment	5	5	N/A	89.9%	88.1%	87.0%

^{*} This is based on patients treated on this contract for their most recent course of treatment.



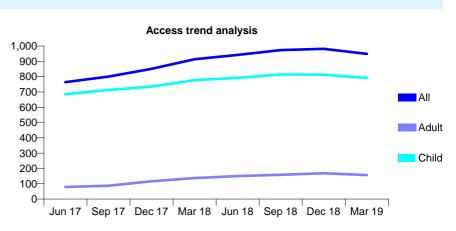
Q50 - Vital Signs At a Glance Contract Report for 740683/0001 - Year end March 2019

Name or company name	MR JW MUIRHEAD
Contract type name	GDS Contract
Purpose of contract	General
Contract start date	01/04/2006
Contract end date	

18/19 Contracted general activity (UDA)	1,404
Carry forward general activity (UDA)	-23
18/19 Contracted orthodontic activity (UOA)	0
Carry forward orthodontic activity (UOA)	0
Baseline contract value	£36,139.13

ACCESS*

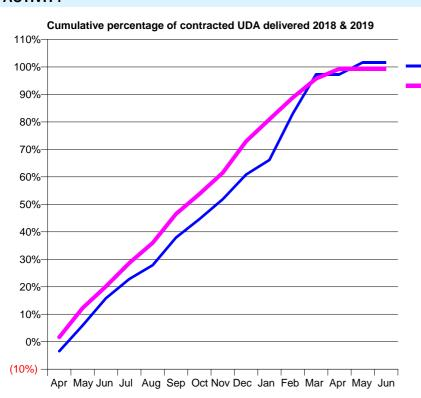
Patients seen in 24 months	Total	Change since previous quarter
Quarter ending March 2018	914	
Quarter ending June 2018	942	1
Quarter ending September 2018	973	1
Quarter ending December 2018	982	\rightarrow
Quarter ending March 2019	949	1
Variance since March 2018	3.8%	1



2018

2019

ACTIVITY



	Adjusted Scheduled Activ	vity (UDA)
Month	2018	2019
April	-49	23
May	83	173
June	222	283
July	321	402
August	391	505
September	532	653
October	626	755
November	728	863
December	854	1,024
January	929	1,137
February	1,165	1,247
March	1,366	1,344
April	1,366	1,395
May	1,427	1,395
June	1,427	1,395
·	·	

QUALITY

	Quantity	Base Number	Contract	AT	Region	England
% of FP17s for the same patient ID Re-attending within 3 months - Children	58	1,072	5.4%	9.5%	12.3%	11.8%
% of FP17s for the same patient ID Re-attending within 3 months - Adults	1	69	1.4%	12.9%	15.9%	15.7%
% of FP17s for the same patient ID Re-attending between 3 & 9 months - Children	596	1,072	55.6%	63.1%	60.2%	58.9%
% of FP17s for the same patient ID Re-attending between 3 & 9 months - Adults	32	69	46.4%	54.4%	53.0%	50.8%
% of FP17s for Band 1 Urgent Courses	54	1,136	4.8%	7.4%	9.1%	9.1%
% of FP17s Relating to Free Repair or Replacements	0	1,136	0.0%	0.9%	1.0%	0.8%
% of FP17s Relating to Continuations	0	1,136	0.0%	0.9%	1.0%	0.9%
% of Patients satisfied with the dentistry they have received	0	0	N/A	93.3%	93.2%	92.5%
% of Patients satisfied with the time they had to wait for an appointment	0	0	N/A	89.9%	88.1%	87.0%

^{*} This is based on patients treated on this contract for their most recent course of treatment.

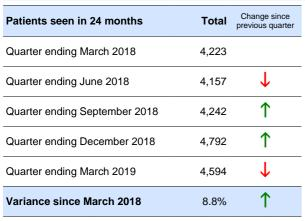


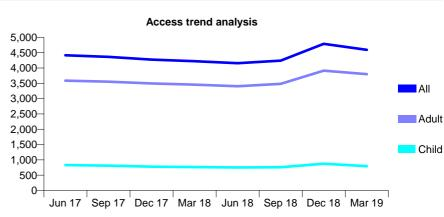
Q50 - Vital Signs At a Glance Contract Report for 740888/0002 - Year end March 2019

Name or company name	MR A FORDY
Contract type name	GDS Contract
Purpose of contract	General
Contract start date	01/04/2006
Contract end date	

18/19 Contracted general activity (UDA)	13,620
Carry forward general activity (UDA)	0
18/19 Contracted orthodontic activity (UOA)	0
Carry forward orthodontic activity (UOA)	0
Baseline contract value	£429,378.65

ACCESS*

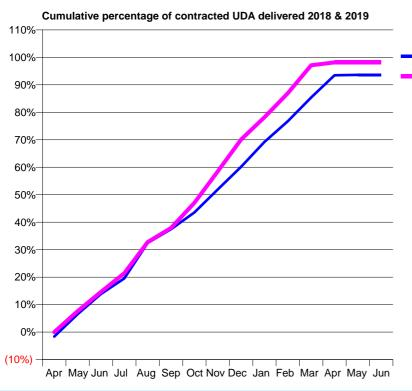




2018

2019

ACTIVITY



	Adjusted Scheduled Activ	rity (UDA)
Month	2018	2019
April	-223	0
May	892	1,042
June	1,892	1,995
July	2,663	2,920
August	4,421	4,462
September	5,099	5,162
October	5,931	6,407
November	7,072	7,968
December	8,191	9,546
January	9,426	10,646
February	10,452	11,842
March	11,626	13,227
April	12,731	13,368
May	12,749	13,369
June	12,749	13,369

QUALITY

QO/LETT 1						
	Quantity	Base Number	Contract	AT	Region	England
% of FP17s for the same patient ID Re-attending within 3 months - Children	94	1,430	6.6%	9.5%	12.3%	11.8%
% of FP17s for the same patient ID Re-attending within 3 months - Adults	923	5,659	16.3%	12.9%	15.9%	15.7%
% of FP17s for the same patient ID Re-attending between 3 & 9 months - Children	926	1,430	64.8%	63.1%	60.2%	58.9%
% of FP17s for the same patient ID Re-attending between 3 & 9 months - Adults	2,017	5,659	35.6%	54.4%	53.0%	50.8%
% of FP17s for Band 1 Urgent Courses	343	6,594	5.2%	7.4%	9.1%	9.1%
% of FP17s Relating to Free Repair or Replacements	53	6,594	0.8%	0.9%	1.0%	0.8%
% of FP17s Relating to Continuations	214	6,594	3.2%	0.9%	1.0%	0.9%
% of Patients satisfied with the dentistry they have received	4	4	N/A	93.3%	93.2%	92.5%
% of Patients satisfied with the time they had to wait for an appointment	4	4	N/A	89.9%	88.1%	87.0%

^{*} This is based on patients treated on this contract for their most recent course of treatment.



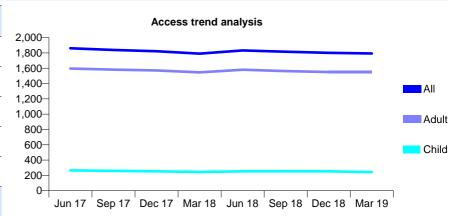
Q50 - Vital Signs At a Glance Contract Report for 741671/0002 - Year end March 2019

Name or company name	MR DA JACKSON
Contract type name	GDS Contract
Purpose of contract	General
Contract start date	01/04/2006
Contract end date	

18/19 Contracted general activity (UDA)	5,851
Carry forward general activity (UDA)	-2
18/19 Contracted orthodontic activity (UOA)	0
Carry forward orthodontic activity (UOA)	0
Baseline contract value	£135,905.74

ACCESS*

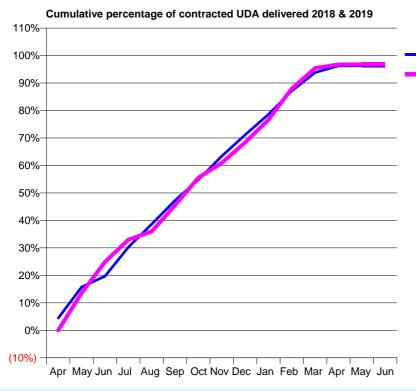
Patients seen in 24 months	Total	Change since previous quarter
Quarter ending March 2018	1,791	
Quarter ending June 2018	1,832	1
Quarter ending September 2018	1,816	\rightarrow
Quarter ending December 2018	1,802	\rightarrow
Quarter ending March 2019	1,793	\rightarrow
Variance since March 2018	0.1%	\rightarrow



2018

2019

ACTIVITY



	Adjusted Scheduled Activ	vity (UDA)
Month	2018	2019
April	260	2
May	923	794
June	1,151	1,454
July	1,770	1,931
August	2,262	2,104
September	2,765	2,661
October	3,204	3,251
November	3,709	3,565
December	4,161	3,998
January	4,599	4,483
February	5,097	5,149
March	5,490	5,585
April	5,630	5,660
May	5,633	5,663
June	5,633	5,663

	Quantity	Base Number	Contract	AT	Region	England
% of FP17s for the same patient ID Re-attending within 3 months - Children	22	398	5.5%	9.5%	12.3%	11.8%
% of FP17s for the same patient ID Re-attending within 3 months - Adults	411	2,614	15.7%	12.9%	15.9%	15.7%
% of FP17s for the same patient ID Re-attending between 3 & 9 months - Children	264	398	66.3%	63.1%	60.2%	58.9%
% of FP17s for the same patient ID Re-attending between 3 & 9 months - Adults	1,605	2,614	61.4%	54.4%	53.0%	50.8%
% of FP17s for Band 1 Urgent Courses	230	2,975	7.7%	7.4%	9.1%	9.1%
% of FP17s Relating to Free Repair or Replacements	27	2,975	0.9%	0.9%	1.0%	0.8%
% of FP17s Relating to Continuations	64	2,975	2.2%	0.9%	1.0%	0.9%
% of Patients satisfied with the dentistry they have received	1	1	N/A	93.3%	93.2%	92.5%
% of Patients satisfied with the time they had to wait for an appointment	1	1	N/A	89.9%	88.1%	87.0%

^{*} This is based on patients treated on this contract for their most recent course of treatment.

Figures in italics indicate the base number of FP17s or Patient Questionnaire responses are less than 100. N/A is shown where the base number of responses is less than 10 during the period. % is calculated as Quantity/Base number*100



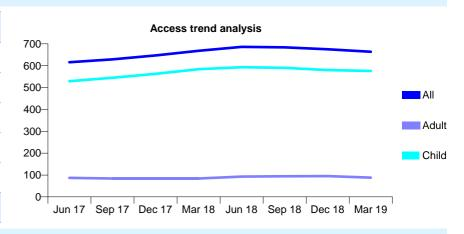
Q50 - Vital Signs At a Glance Contract Report for 742775/0001 - Year end March 2019

Name or company name	Belle Vue Dental Practice
Contract type name	GDS Contract
Purpose of contract	General
Contract start date	01/04/2006
Contract and date	

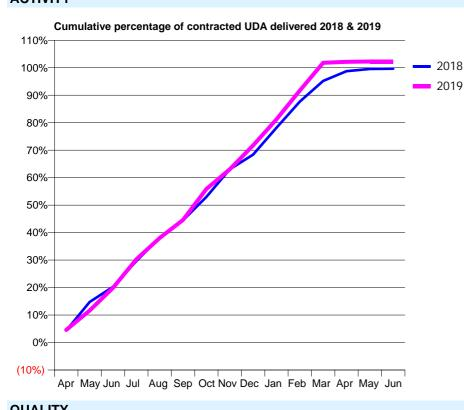
18/19 Contracted general activity (UDA)	1,350
Carry forward general activity (UDA)	5
18/19 Contracted orthodontic activity (UOA)	0
Carry forward orthodontic activity (UOA)	0
Baseline contract value	£29,843.90

ACCESS*

Patients seen in 24 months	Total	Change since previous quarter
Quarter ending March 2018	668	
Quarter ending June 2018	686	1
Quarter ending September 2018	684	\rightarrow
Quarter ending December 2018	675	1
Quarter ending March 2019	664	1
Variance since March 2018	(0.6%)	\rightarrow



ACTIVITY



	Adjusted Scheduled Acti	vity (UDA)
Month	2018	2019
April	59	62
May	199	157
June	273	268
July	400	409
August	516	514
September	600	602
October	715	754
November	851	851
December	923	968
January	1,055	1,096
February	1,183	1,238
March	1,285	1,374
April	1,333	1,379
May	1,344	1,380
June	1,345	1,380

QUALITY						
	Quantity	Base Number	Contract	AT	Region	England
% of FP17s for the same patient ID Re-attending within 3 months - Children	62	1,036	6.0%	9.5%	12.3%	11.8%
% of FP17s for the same patient ID Re-attending within 3 months - Adults	5	40	12.5%	12.9%	15.9%	15.7%
% of FP17s for the same patient ID Re-attending between 3 & 9 months - Children	802	1,036	77.4%	63.1%	60.2%	58.9%
% of FP17s for the same patient ID Re-attending between 3 & 9 months - Adults	30	40	75.0%	54.4%	53.0%	50.8%
% of FP17s for Band 1 Urgent Courses	16	1,035	1.5%	7.4%	9.1%	9.1%
% of FP17s Relating to Free Repair or Replacements	0	1,035	0.0%	0.9%	1.0%	0.8%
% of FP17s Relating to Continuations	0	1,035	0.0%	0.9%	1.0%	0.9%
% of Patients satisfied with the dentistry they have received	0	0	N/A	93.3%	93.2%	92.5%
% of Patients satisfied with the time they had to wait for an appointment	0	0	N/A	89 9%	88 1%	87.0%

^{*} This is based on patients treated on this contract for their most recent course of treatment.



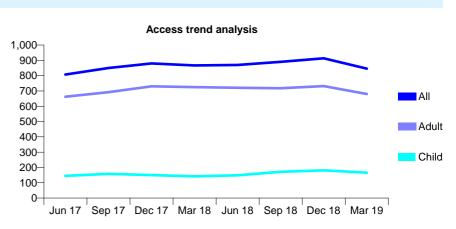
Q50 - Vital Signs At a Glance Contract Report for 749869/0001 - Year end March 2019

Name or company name	MRS ML GATECLIFF
Contract type name	GDS Contract
Purpose of contract	General and Orthodontic
Contract start date	01/04/2006
Contract end date	

18/19 Contracted general activity (UDA)	2,024
Carry forward general activity (UDA)	31
18/19 Contracted orthodontic activity (UOA)	420
Carry forward orthodontic activity (UOA)	0
Baseline contract value	£93,087.30

ACCESS*

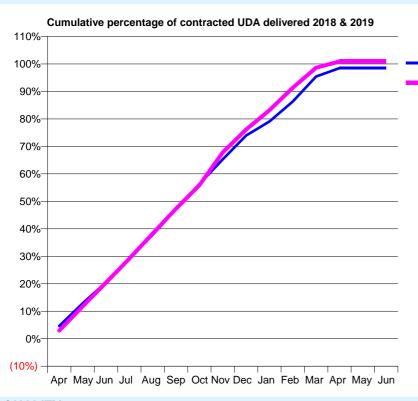
Patients seen in 24 months	Total	Change since previous quarter
Quarter ending March 2018	867	
Quarter ending June 2018	870	\rightarrow
Quarter ending September 2018	890	1
Quarter ending December 2018	913	1
Quarter ending March 2019	846	1
Variance since March 2018	(2.4%)	Ţ



2018

2019

ACTIVITY



	Adjusted Scheduled Activi	ty (UDA)
Month	2018	2019
April	94	60
May	261	238
June	415	413
July	590	590
August	765	775
September	954	957
October	1,139	1,131
November	1,322	1,373
December	1,496	1,540
January	1,600	1,683
February	1,747	1,849
March	1,931	1,996
April	1,993	2,042
May	1,993	2,042
June	1,993	2,042

	Quantity	Base Number	Contract	AT	Region	England
% of FP17s for the same patient ID Re-attending within 3 months - Children	24	366	6.6%	9.5%	12.3%	11.8%
% of FP17s for the same patient ID Re-attending within 3 months - Adults	87	994	8.8%	12.9%	15.9%	15.7%
% of FP17s for the same patient ID Re-attending between 3 & 9 months - Children	148	366	40.4%	63.1%	60.2%	58.9%
% of FP17s for the same patient ID Re-attending between 3 & 9 months - Adults	322	994	32.4%	54.4%	53.0%	50.8%
% of FP17s for Band 1 Urgent Courses	46	1,293	3.6%	7.4%	9.1%	9.1%
% of FP17s Relating to Free Repair or Replacements	13	1,293	1.0%	0.9%	1.0%	0.8%
% of FP17s Relating to Continuations	29	1,293	2.2%	0.9%	1.0%	0.9%
% of Patients satisfied with the dentistry they have received	1	1	N/A	93.3%	93.2%	92.5%
% of Patients satisfied with the time they had to wait for an appointment	1	1	N/A	89.9%	88.1%	87.0%

^{*} This is based on patients treated on this contract for their most recent course of treatment.

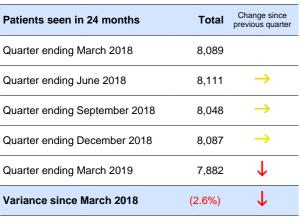


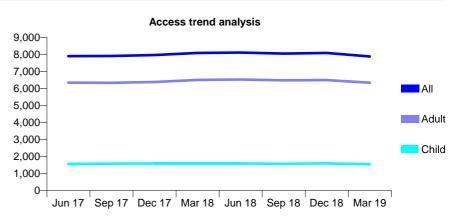
Q50 - Vital Signs At a Glance Contract Report for 750069/0001 - Year end March 2019

Name or company name	MISS IT GREENSTREET
Contract type name	GDS Contract
Purpose of contract	General
Contract start date	01/04/2006
Contract end date	

18/19 Contracted general activity (UDA)	17,900
Carry forward general activity (UDA)	-293
18/19 Contracted orthodontic activity (UOA)	0
Carry forward orthodontic activity (UOA)	0
Baseline contract value	£564,147.17

ACCESS*

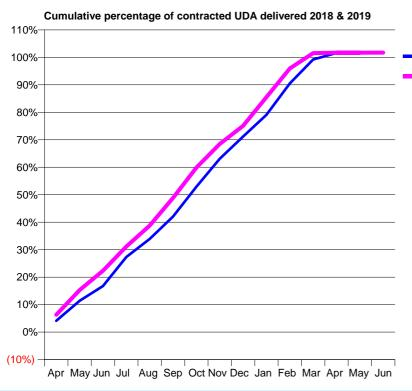




2018

2019

ACTIVITY



Adjusted Scheduled Activity (UDA)				
Month	2018	2019		
April	739	1,131		
May	2,041	2,741		
June	2,998	3,994		
July	4,892	5,577		
August	6,073	6,942		
September	7,524	8,744		
October	9,467	10,716		
November	11,291	12,260		
December	12,740	13,438		
January	14,153	15,305		
February	16,200	17,174		
March	17,754	18,178		
April	18,186	18,198		
May	18,187	18,202		
June	18,193	18,207		

QO/LLITT						
	Quantity	Base Number	Contract	AT	Region	England
% of FP17s for the same patient ID Re-attending within 3 months - Children	126	2,458	5.1%	9.5%	12.3%	11.8%
% of FP17s for the same patient ID Re-attending within 3 months - Adults	1,422	9,956	14.3%	12.9%	15.9%	15.7%
% of FP17s for the same patient ID Re-attending between 3 & 9 months - Children	1,676	2,458	68.2%	63.1%	60.2%	58.9%
% of FP17s for the same patient ID Re-attending between 3 & 9 months - Adults	5,622	9,956	56.5%	54.4%	53.0%	50.8%
% of FP17s for Band 1 Urgent Courses	967	11,128	8.7%	7.4%	9.1%	9.1%
% of FP17s Relating to Free Repair or Replacements	201	11,128	1.8%	0.9%	1.0%	0.8%
% of FP17s Relating to Continuations	58	11,128	0.5%	0.9%	1.0%	0.9%
% of Patients satisfied with the dentistry they have received	4	4	N/A	93.3%	93.2%	92.5%
% of Patients satisfied with the time they had to wait for an appointment	4	4	N/A	89.9%	88.1%	87.0%

^{*} This is based on patients treated on this contract for their most recent course of treatment.



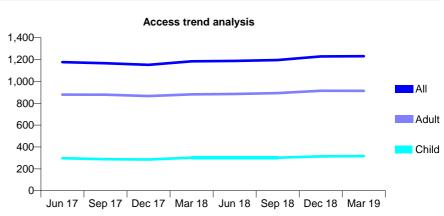
Q50 - Vital Signs At a Glance Contract Report for 750069/0002 - Year end March 2019

Name or company name	MISS IT GREENSTREET
Contract type name	GDS Contract
Purpose of contract	General
Contract start date	01/11/2014
Contract end date	

18/19 Contracted general activity (UDA)	3,210
Carry forward general activity (UDA)	17
18/19 Contracted orthodontic activity (UOA)	0
Carry forward orthodontic activity (UOA)	0
Baseline contract value	£101,177.23

ACCESS*

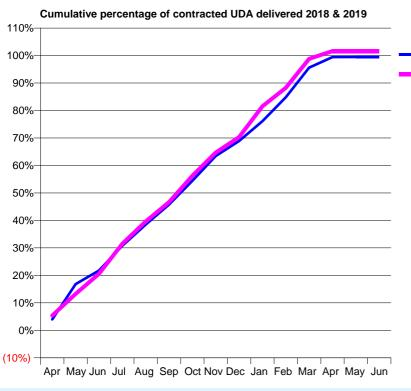




2018

2019

ACTIVITY



	Adjusted Scheduled Activ	ity (UDA)
Month	2018	2019
April	128	172
May	540	426
June	698	659
July	987	1,012
August	1,236	1,272
September	1,468	1,498
October	1,747	1,805
November	2,036	2,077
December	2,211	2,257
January	2,443	2,617
February	2,723	2,833
March	3,068	3,172
April	3,192	3,262
May	3,193	3,262
June	3,193	3,262

	Quantity	Base Number	Contract	AT	Region	England
% of FP17s for the same patient ID Re-attending within 3 months - Children	19	554	3.4%	9.5%	12.3%	11.8%
% of FP17s for the same patient ID Re-attending within 3 months - Adults	213	1,612	13.2%	12.9%	15.9%	15.7%
% of FP17s for the same patient ID Re-attending between 3 & 9 months - Children	447	554	80.7%	63.1%	60.2%	58.9%
% of FP17s for the same patient ID Re-attending between 3 & 9 months - Adults	1,087	1,612	67.4%	54.4%	53.0%	50.8%
% of FP17s for Band 1 Urgent Courses	138	2,145	6.4%	7.4%	9.1%	9.1%
% of FP17s Relating to Free Repair or Replacements	24	2,145	1.1%	0.9%	1.0%	0.8%
% of FP17s Relating to Continuations	6	2,145	0.3%	0.9%	1.0%	0.9%
% of Patients satisfied with the dentistry they have received	1	1	N/A	93.3%	93.2%	92.5%
% of Patients satisfied with the time they had to wait for an appointment	1	1	N/A	89.9%	88.1%	87.0%

^{*} This is based on patients treated on this contract for their most recent course of treatment.



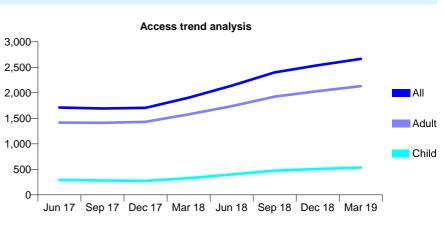
Q50 - Vital Signs At a Glance Contract Report for 761060/0001 - Year end March 2019

Name or company name	Mr Jagdeep Matharu
Contract type name	GDS Contract
Purpose of contract	General
Contract start date	01/04/2006
Contract and date	

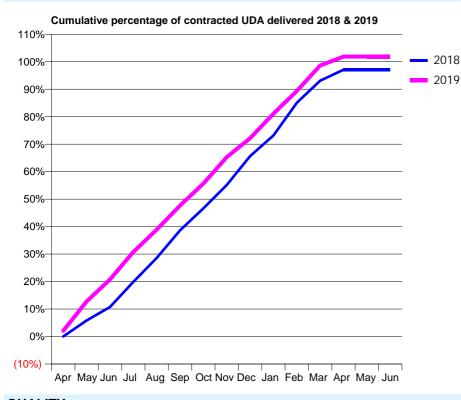
18/19 Contracted general activity (UDA)	6,072
Carry forward general activity (UDA)	178
18/19 Contracted orthodontic activity (UOA)	0
Carry forward orthodontic activity (UOA)	0
Baseline contract value	£181,762.03

ACCESS*





ACTIVITY



	Adjusted Scheduled Activ	ity (UDA)
Month	2018	2019
April	0	127
May	354	776
June	652	1,261
July	1,207	1,867
August	1,736	2,361
September	2,345	2,893
October	2,831	3,380
November	3,349	3,964
December	3,985	4,382
January	4,443	4,924
February	5,163	5,425
March	5,652	5,990
April	5,894	6,186
May	5,894	6,187
June	5,894	6,187

QUALITY						
	Quantity	Base Number	Contract	AT	Region	England
% of FP17s for the same patient ID Re-attending within 3 months - Children	52	876	5.9%	9.5%	12.3%	11.8%
% of FP17s for the same patient ID Re-attending within 3 months - Adults		2,556	12.2%	12.9%	15.9%	15.7%
% of FP17s for the same patient ID Re-attending between 3 & 9 months - Children	479	876	54.7%	63.1%	60.2%	58.9%
% of FP17s for the same patient ID Re-attending between 3 & 9 months - Adults		2,556	47.7%	54.4%	53.0%	50.8%
% of FP17s for Band 1 Urgent Courses	28	3,396	0.8%	7.4%	9.1%	9.1%
% of FP17s Relating to Free Repair or Replacements	46	3,396	1.4%	0.9%	1.0%	0.8%
% of FP17s Relating to Continuations	55	3,396	1.6%	0.9%	1.0%	0.9%
% of Patients satisfied with the dentistry they have received	1	1	N/A	93.3%	93.2%	92.5%
% of Patients satisfied with the time they had to wait for an appointment	1	1	N/A	89.9%	88.1%	87.0%

^{*} This is based on patients treated on this contract for their most recent course of treatment.

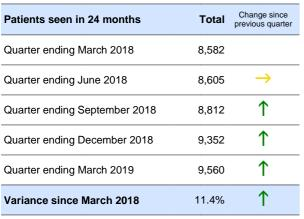


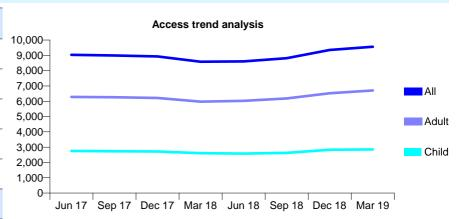
Q50 - Vital Signs At a Glance Contract Report for 762180/0001 - Year end March 2019

Name or company name	MR RJ BROMILEY
Contract type name	GDS Contract
Purpose of contract	General
Contract start date	01/04/2006
Contract end date	

18/19 Contracted general activity (UDA)	23,124
Carry forward general activity (UDA)	653
18/19 Contracted orthodontic activity (UOA)	0
Carry forward orthodontic activity (UOA)	0
Baseline contract value	£788,915.03

ACCESS*

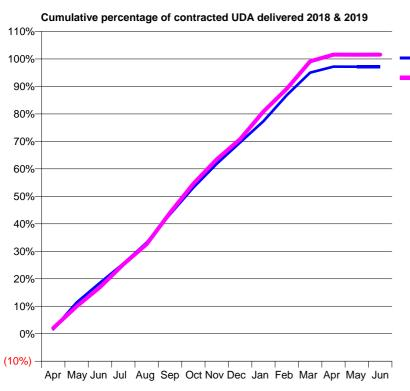




2018

2019

ACTIVITY



2018 375 2,627 4,285	2019 477 2,301 3,906
2,627 4,285	2,301
4,285	· · · · · · · · · · · · · · · · · · ·
•	3,906
	- ,
5,897	5,832
7,673	7,542
10,047	10,180
12,304	12,625
14,300	14,674
16,090	16,366
17,881	18,702
20,075	20,615
21,974	22,921
22,477	23,486
22,468	23,480
22,471	23,485
	5,897 7,673 10,047 12,304 14,300 16,090 17,881 20,075 21,974 22,477 22,468

QUALITY

COLLIT						
	Quantity	Base Number	Contract	AT	Region	England
% of FP17s for the same patient ID Re-attending within 3 months - Children	458	5,224	8.8%	9.5%	12.3%	11.8%
% of FP17s for the same patient ID Re-attending within 3 months - Adults	1,568	10,113	15.5%	12.9%	15.9%	15.7%
% of FP17s for the same patient ID Re-attending between 3 & 9 months - Children	3,667	5,224	70.2%	63.1%	60.2%	58.9%
% of FP17s for the same patient ID Re-attending between 3 & 9 months - Adults	5,294	10,113	52.3%	54.4%	53.0%	50.8%
% of FP17s for Band 1 Urgent Courses	1,629	14,569	11.2%	7.4%	9.1%	9.1%
% of FP17s Relating to Free Repair or Replacements	200	14,569	1.4%	0.9%	1.0%	0.8%
% of FP17s Relating to Continuations	34	14,569	0.2%	0.9%	1.0%	0.9%
% of Patients satisfied with the dentistry they have received	9	9	N/A	93.3%	93.2%	92.5%
% of Patients satisfied with the time they had to wait for an appointment	9	9	N/A	89.9%	88.1%	87.0%

^{*} This is based on patients treated on this contract for their most recent course of treatment.



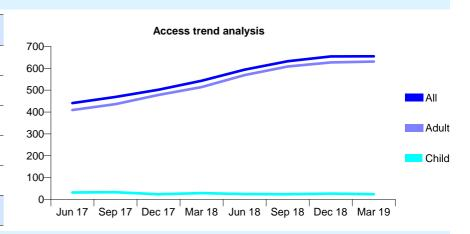
Q50 - Vital Signs At a Glance Contract Report for 762180/0003 - Year end March 2019

Name or company name	MR RJ BROMILEY
Contract type name	PDS Contract
Purpose of contract	General
Contract start date	01/02/2010
Contract end date	31/03/2019

18/19 Contracted general activity (UDA)	4
Carry forward general activity (UDA)	0
18/19 Contracted orthodontic activity (UOA)	0
Carry forward orthodontic activity (UOA)	0
Baseline contract value	£68,823.46

ACCESS*

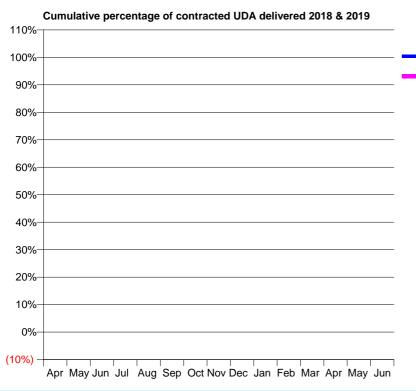
Total	Change since previous quarter
543	
594	1
632	1
654	1
655	\rightarrow
20.6%	1
	543 594 632 654 655



2018

2019

ACTIVITY



	Adjusted Scheduled Activ	rity (UDA)
Month	2018	2019
April	12	69
May	157	179
June	237	249
July	315	335
August	390	402
September	521	518
October	597	608
November	696	689
December	738	750
January	862	887
February	890	967
March	1,018	1,024
April	1,069	1,064
May	1,069	1,064
June	1,069	1,064

QUALITY

40.1E.1						
	Quantity	Base Number	Contract	AT	Region	England
% of FP17s for the same patient ID Re-attending within 3 months - Children	2	83	2.4%	9.5%	12.3%	11.8%
% of FP17s for the same patient ID Re-attending within 3 months - Adults	10	805	1.2%	12.9%	15.9%	15.7%
% of FP17s for the same patient ID Re-attending between 3 & 9 months - Children	0	83	0.0%	63.1%	60.2%	58.9%
% of FP17s for the same patient ID Re-attending between 3 & 9 months - Adults	10	805	1.2%	54.4%	53.0%	50.8%
% of FP17s for Band 1 Urgent Courses	866	879	98.5%	7.4%	9.1%	9.1%
% of FP17s Relating to Free Repair or Replacements	0	879	0.0%	0.9%	1.0%	0.8%
% of FP17s Relating to Continuations	0	879	0.0%	0.9%	1.0%	0.9%
% of Patients satisfied with the dentistry they have received	2	2	N/A	93.3%	93.2%	92.5%
% of Patients satisfied with the time they had to wait for an appointment	2	2	N/A	89.9%	88.1%	87.0%

^{*} This is based on patients treated on this contract for their most recent course of treatment.



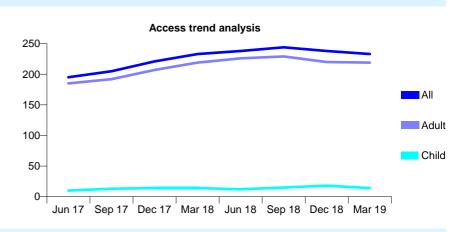
Q50 - Vital Signs At a Glance Contract Report for 762180/0004 - Year end March 2019

Name or company name	MR RJ BROMILEY
Contract type name	PDS Contract
Purpose of contract	General
Contract start date	01/02/2010
Contract end date	31/03/2019

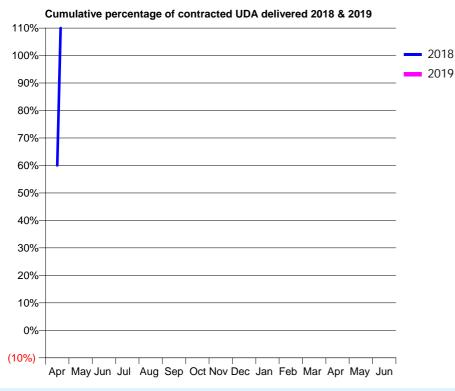
18/19 Contracted general activity (UDA)	16
Carry forward general activity (UDA)	0
18/19 Contracted orthodontic activity (UOA)	0
Carry forward orthodontic activity (UOA)	0
Baseline contract value	£30,110.28

ACCESS*

Patients seen in 24 months	Total	Change since previous quarter
Quarter ending March 2018	233	
Quarter ending June 2018	238	1
Quarter ending September 2018	244	1
Quarter ending December 2018	238	1
Quarter ending March 2019	233	1
Variance since March 2018	0.0%	\rightarrow



ACTIVITY



	Adjusted Scheduled Activ	ity (UDA)
Month	2018	2019
April	10	25
May	64	60
June	92	88
July	112	120
August	144	142
September	195	191
October	219	217
November	243	248
December	260	262
January	321	319
February	345	356
March	373	393
April	407	403
May	407	403
June	407	403

	Quantity	Base Number	Contract	AT	Region	England
% of FP17s for the same patient ID Re-attending within 3 months - Children	1	42	2.4%	9.5%	12.3%	11.8%
% of FP17s for the same patient ID Re-attending within 3 months - Adults	4	317	1.3%	12.9%	15.9%	15.7%
% of FP17s for the same patient ID Re-attending between 3 & 9 months - Children	0	42	0.0%	63.1%	60.2%	58.9%
% of FP17s for the same patient ID Re-attending between 3 & 9 months - Adults	1	317	0.3%	54.4%	53.0%	50.8%
% of FP17s for Band 1 Urgent Courses	330	339	97.3%	7.4%	9.1%	9.1%
% of FP17s Relating to Free Repair or Replacements	0	339	0.0%	0.9%	1.0%	0.8%
% of FP17s Relating to Continuations	0	339	0.0%	0.9%	1.0%	0.9%
% of Patients satisfied with the dentistry they have received	0	0	N/A	93.3%	93.2%	92.5%
% of Patients satisfied with the time they had to wait for an appointment	0	0	N/A	89.9%	88.1%	87.0%

^{*} This is based on patients treated on this contract for their most recent course of treatment.



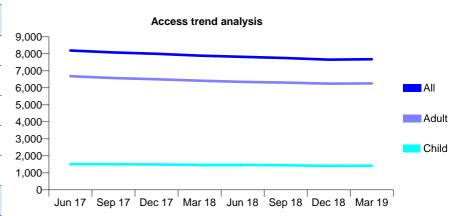
Q50 - Vital Signs At a Glance Contract Report for 772275/0001 - Year end March 2019

Name or company name	MS MM ODUKOYA
Contract type name	GDS Contract
Purpose of contract	General
Contract start date	01/04/2006
Contract end date	

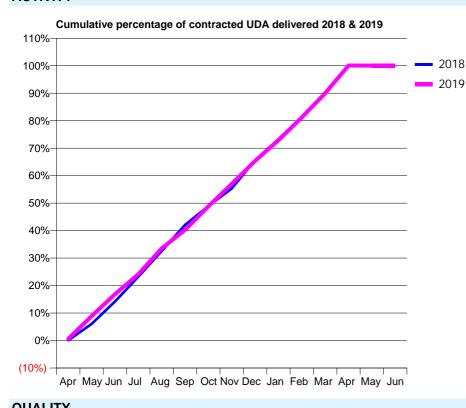
18/19 Contracted general activity (UDA)	19,042
Carry forward general activity (UDA)	12
18/19 Contracted orthodontic activity (UOA)	0
Carry forward orthodontic activity (UOA)	0
Baseline contract value	£609,981.32

ACCESS*

Patients seen in 24 months	Total	Change since previous quarter
Quarter ending March 2018	7,896	
Quarter ending June 2018	7,821	\rightarrow
Quarter ending September 2018	7,753	\rightarrow
Quarter ending December 2018	7,657	1
Quarter ending March 2019	7,684	\rightarrow
Variance since March 2018	(2.7%)	↓



ACTIVITY



	Adjusted Scheduled Act	tivity (UDA)
Month	2018	2019
April	16	119
May	1,153	1,695
June	2,700	3,210
July	4,423	4,595
August	6,203	6,389
September	8,010	7,659
October	9,314	9,295
November	10,540	10,855
December	12,492	12,445
January	13,957	13,877
February	15,476	15,462
March	17,075	17,139
April	19,031	19,057
May	19,031	19,052
June	19,030	19,050

QUALITY						
	Quantity	Base Number	Contract	AT	Region	England
% of FP17s for the same patient ID Re-attending within 3 months - Children	207	2,496	8.3%	9.5%	12.3%	11.8%
% of FP17s for the same patient ID Re-attending within 3 months - Adults	1,121	8,880	12.6%	12.9%	15.9%	15.7%
% of FP17s for the same patient ID Re-attending between 3 & 9 months - Children	1,738	2,496	69.6%	63.1%	60.2%	58.9%
% of FP17s for the same patient ID Re-attending between 3 & 9 months - Adults	4,061	8,880	45.7%	54.4%	53.0%	50.8%
% of FP17s for Band 1 Urgent Courses	838	11,366	7.4%	7.4%	9.1%	9.1%
% of FP17s Relating to Free Repair or Replacements	230	11,366	2.0%	0.9%	1.0%	0.8%
% of FP17s Relating to Continuations	123	11,366	1.1%	0.9%	1.0%	0.9%
% of Patients satisfied with the dentistry they have received	2	2	N/A	93.3%	93.2%	92.5%
% of Patients satisfied with the time they had to wait for an appointment	1	2	N/A	89.9%	88.1%	87.0%

^{*} This is based on patients treated on this contract for their most recent course of treatment.

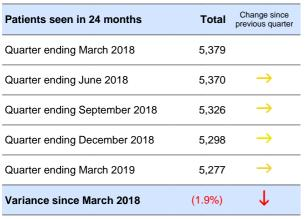


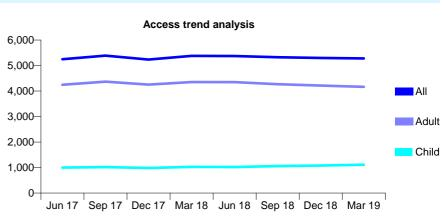
Q50 - Vital Signs At a Glance Contract Report for 776882/0001 - Year end March 2019

Name or company name	Dental Design Studio Hull
Contract type name	GDS Contract
Purpose of contract	General
Contract start date	01/12/2006
Contract end date	

18/19 Contracted general activity (UDA)	13,078
Carry forward general activity (UDA)	-151
18/19 Contracted orthodontic activity (UOA)	0
Carry forward orthodontic activity (UOA)	0
Baseline contract value	£354,008.68

ACCESS*

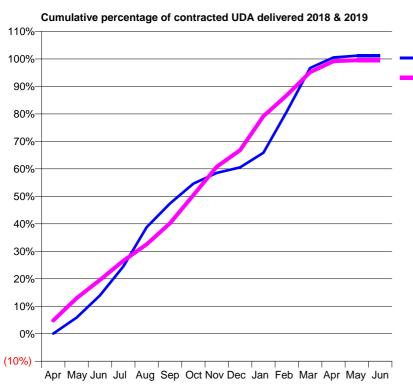




2018

2019

ACTIVITY



	Adjusted Scheduled Acti	vity (UDA)
Month	2018	2019
April	6	631
May	771	1,692
June	1,824	2,555
July	3,199	3,471
August	5,070	4,258
September	6,200	5,257
October	7,141	6,595
November	7,655	7,944
December	7,917	8,734
January	8,616	10,353
February	10,578	11,350
March	12,646	12,447
April	13,149	12,968
May	13,230	13,016
June	13,229	13,017

	Quantity	Base Number	Contract	AT	Region	England
% of FP17s for the same patient ID Re-attending within 3 months - Children	135	1,692	8.0%	9.5%	12.3%	11.8%
% of FP17s for the same patient ID Re-attending within 3 months - Adults	769	5,817	13.2%	12.9%	15.9%	15.7%
% of FP17s for the same patient ID Re-attending between 3 & 9 months - Children	961	1,692	56.8%	63.1%	60.2%	58.9%
% of FP17s for the same patient ID Re-attending between 3 & 9 months - Adults	3,243	5,817	55.8%	54.4%	53.0%	50.8%
% of FP17s for Band 1 Urgent Courses	464	6,283	7.4%	7.4%	9.1%	9.1%
% of FP17s Relating to Free Repair or Replacements	27	6,283	0.4%	0.9%	1.0%	0.8%
% of FP17s Relating to Continuations	38	6,283	0.6%	0.9%	1.0%	0.9%
% of Patients satisfied with the dentistry they have received	3	3	N/A	93.3%	93.2%	92.5%
% of Patients satisfied with the time they had to wait for an appointment	3	3	N/A	89.9%	88.1%	87.0%

^{*} This is based on patients treated on this contract for their most recent course of treatment.



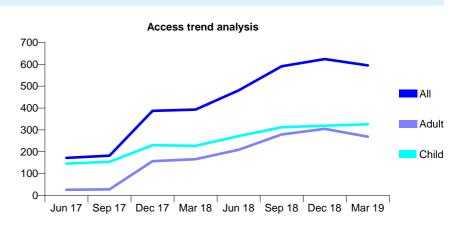
Q50 - Vital Signs At a Glance Contract Report for 802425/0001 - Year end March 2019

Name or company name	Skipper & Moran
Contract type name	GDS Contract
Purpose of contract	General and Orthodontic
Contract start date	01/04/2006
Contract end date	

18/19 Contracted general activity (UDA)	1,846
Carry forward general activity (UDA)	0
18/19 Contracted orthodontic activity (UOA)	0
Carry forward orthodontic activity (UOA)	0
Baseline contract value	£85,238.57

ACCESS*

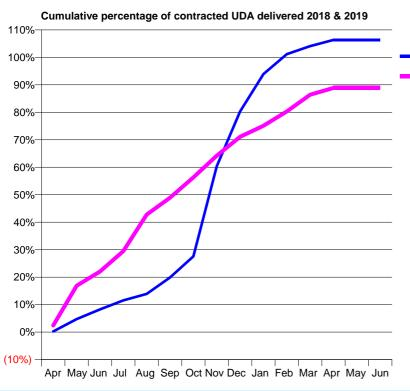
Patients seen in 24 months	Total	Change since previous quarter
Quarter ending March 2018	393	
Quarter ending June 2018	481	1
Quarter ending September 2018	591	1
Quarter ending December 2018	624	1
Quarter ending March 2019	595	$\overline{}$
Variance since March 2018	51.4%	1



2018

2019

ACTIVITY



Adjusted Scheduled Activity (UDA)				
Month	2018	2019		
April	2	45		
May	38	311		
June	67	406		
July	93	545		
August	112	790		
September	160	903		
October	222	1,039		
November	487	1,185		
December	647	1,312		
January	757	1,386		
February	815	1,483		
March	839	1,595		
April	857	1,640		
May	857	1,640		
June	857	1,640		

	Quantity	Base Number	Contract	AT	Region	England
% of FP17s for the same patient ID Re-attending within 3 months - Children	44	584	7.5%	9.5%	12.3%	11.8%
% of FP17s for the same patient ID Re-attending within 3 months - Adults	46	500	9.2%	12.9%	15.9%	15.7%
% of FP17s for the same patient ID Re-attending between 3 & 9 months - Children	265	584	45.4%	63.1%	60.2%	58.9%
% of FP17s for the same patient ID Re-attending between 3 & 9 months - Adults	64	500	12.8%	54.4%	53.0%	50.8%
% of FP17s for Band 1 Urgent Courses	326	1,088	30.0%	7.4%	9.1%	9.1%
% of FP17s Relating to Free Repair or Replacements	2	1,088	0.2%	0.9%	1.0%	0.8%
% of FP17s Relating to Continuations	17	1,088	1.6%	0.9%	1.0%	0.9%
% of Patients satisfied with the dentistry they have received	1	1	N/A	93.3%	93.2%	92.5%
% of Patients satisfied with the time they had to wait for an appointment	1	1	N/A	89.9%	88.1%	87.0%

^{*} This is based on patients treated on this contract for their most recent course of treatment.



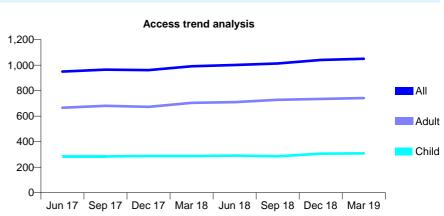
Q50 - Vital Signs At a Glance Contract Report for 810223/0001 - Year end March 2019

Name or company name	MR SW HEYLINGS
Contract type name	GDS Contract
Purpose of contract	General
Contract start date	01/04/2006
Contract end date	

18/19 Contracted general activity (UDA)	2,635
Carry forward general activity (UDA)	-53
18/19 Contracted orthodontic activity (UOA)	0
Carry forward orthodontic activity (UOA)	0
Baseline contract value	£73,497.76

ACCESS*

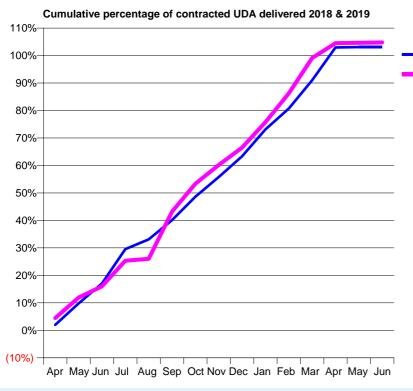




2018

2019

ACTIVITY



	Adjusted Scheduled Activit	ty (UDA)
Month	2018	2019
April	53	118
May	258	314
June	449	422
July	779	667
August	873	686
September	1,056	1,138
October	1,281	1,405
November	1,470	1,586
December	1,669	1,752
January	1,926	1,996
February	2,127	2,272
March	2,398	2,611
April	2,712	2,754
May	2,716	2,757
June	2,716	2,761

	Quantity	Base Number	Contract	AT	Region	England
% of FP17s for the same patient ID Re-attending within 3 months - Children	21	437	4.8%	9.5%	12.3%	11.8%
% of FP17s for the same patient ID Re-attending within 3 months - Adults	153	1,063	14.4%	12.9%	15.9%	15.7%
% of FP17s for the same patient ID Re-attending between 3 & 9 months - Children	226	437	51.7%	63.1%	60.2%	58.9%
% of FP17s for the same patient ID Re-attending between 3 & 9 months - Adults	552	1,063	51.9%	54.4%	53.0%	50.8%
% of FP17s for Band 1 Urgent Courses	53	1,428	3.7%	7.4%	9.1%	9.1%
% of FP17s Relating to Free Repair or Replacements	1	1,428	0.1%	0.9%	1.0%	0.8%
% of FP17s Relating to Continuations	24	1,428	1.7%	0.9%	1.0%	0.9%
% of Patients satisfied with the dentistry they have received	1	1	N/A	93.3%	93.2%	92.5%
% of Patients satisfied with the time they had to wait for an appointment	1	1	N/A	89.9%	88.1%	87.0%

^{*} This is based on patients treated on this contract for their most recent course of treatment.



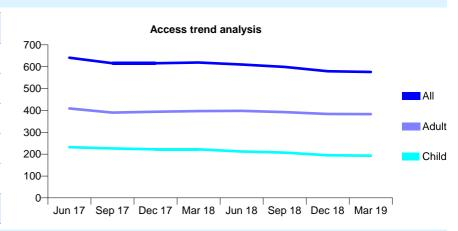
Q50 - Vital Signs At a Glance Contract Report for 810290/0001 - Year end March 2019

Name or company name	MR PA RIDING
Contract type name	GDS Contract
Purpose of contract	General
Contract start date	01/04/2006
Contract and date	

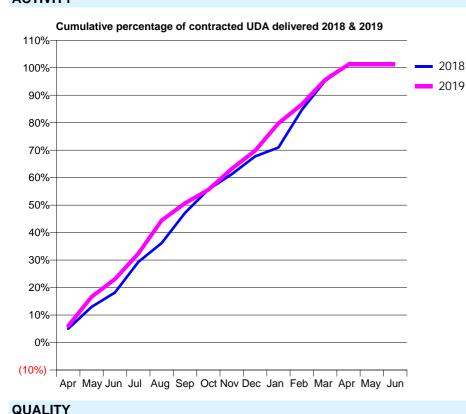
18/19 Contracted general activity (UDA)	1,711
Carry forward general activity (UDA)	-19
18/19 Contracted orthodontic activity (UOA)	0
Carry forward orthodontic activity (UOA)	0
Baseline contract value	£52,586.51

ACCESS*

Patients seen in 24 months	Total	Change since previous quarter
Quarter ending March 2018	619	
Quarter ending June 2018	610	\
Quarter ending September 2018	599	1
Quarter ending December 2018	579	<u> </u>
Quarter ending March 2019	576	\rightarrow
Variance since March 2018	(6.9%)	Ţ



ACTIVITY



	Adjusted Scheduled Activ	vity (UDA)
Month	2018	2019
April	86	104
May	222	285
June	311	395
July	502	554
August	620	761
September	807	867
October	952	952
November	1,048	1,082
December	1,159	1,194
January	1,214	1,365
February	1,448	1,483
March	1,629	1,636
April	1,730	1,731
May	1,730	1,731
June	1,730	1,731
March April May	1,629 1,730 1,730	1,63 1,73

COALITI						
	Quantity	Base Number	Contract	AT	Region	England
% of FP17s for the same patient ID Re-attending within 3 months - Children	19	282	6.7%	9.5%	12.3%	11.8%
% of FP17s for the same patient ID Re-attending within 3 months - Adults	39	416	9.4%	12.9%	15.9%	15.7%
% of FP17s for the same patient ID Re-attending between 3 & 9 months - Children	169	282	59.9%	63.1%	60.2%	58.9%
% of FP17s for the same patient ID Re-attending between 3 & 9 months - Adults	219	416	52.6%	54.4%	53.0%	50.8%
% of FP17s for Band 1 Urgent Courses	16	695	2.3%	7.4%	9.1%	9.1%
% of FP17s Relating to Free Repair or Replacements	0	695	0.0%	0.9%	1.0%	0.8%
% of FP17s Relating to Continuations	6	695	0.9%	0.9%	1.0%	0.9%
% of Patients satisfied with the dentistry they have received	0	0	N/A	93.3%	93.2%	92.5%
% of Patients satisfied with the time they had to wait for an appointment	0	0	N/A	89.9%	88.1%	87.0%

^{*} This is based on patients treated on this contract for their most recent course of treatment.



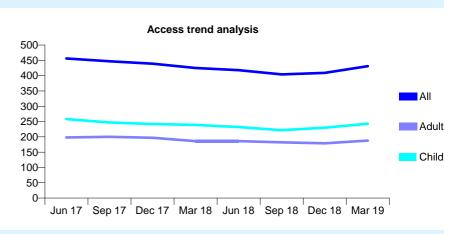
Q50 - Vital Signs At a Glance Contract Report for 811076/0001 - Year end March 2019

Name or company name	MR DR FEIRN
Contract type name	GDS Contract
Purpose of contract	General and Orthodontic
Contract start date	01/04/2006
Contract end date	

18/19 Contracted general activity (UDA)	1,000
Carry forward general activity (UDA)	0
18/19 Contracted orthodontic activity (UOA)	220
Carry forward orthodontic activity (UOA)	0
Baseline contract value	£41,108.73

ACCESS*

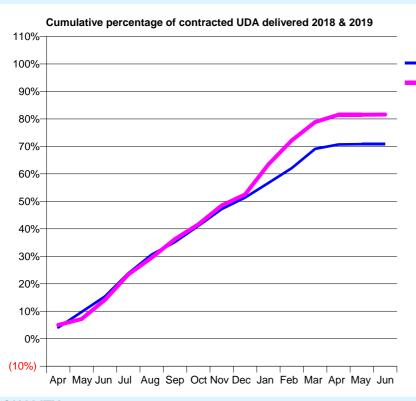
Patients seen in 24 months	Total	Change since previous quarter
Quarter ending March 2018	425	
Quarter ending June 2018	418	1
Quarter ending September 2018	404	\
Quarter ending December 2018	409	\rightarrow
Quarter ending March 2019	431	1
Variance since March 2018	1.4%	\rightarrow



2018

2019

ACTIVITY



	Adjusted	Scheduled Ad	tivity (UDA)
Month		2018	2019
April		50	50
May		118	72
June		187	141
July		289	234
August		372	295
September		427	363
October		499	416
November		573	485
December		624	525
January		688	634
February		754	722
March		839	789
April		858	815
May		859	815
June		859	816

QUALITY

	Quantity	Base Number	Contract	AT	Region	England
% of FP17s for the same patient ID Re-attending within 3 months - Children	31	353	8.8%	9.5%	12.3%	11.8%
% of FP17s for the same patient ID Re-attending within 3 months - Adults	32	218	14.7%	12.9%	15.9%	15.7%
% of FP17s for the same patient ID Re-attending between 3 & 9 months - Children	209	353	59.2%	63.1%	60.2%	58.9%
% of FP17s for the same patient ID Re-attending between 3 & 9 months - Adults	105	218	48.2%	54.4%	53.0%	50.8%
% of FP17s for Band 1 Urgent Courses	35	572	6.1%	7.4%	9.1%	9.1%
% of FP17s Relating to Free Repair or Replacements	0	572	0.0%	0.9%	1.0%	0.8%
% of FP17s Relating to Continuations	0	572	0.0%	0.9%	1.0%	0.9%
% of Patients satisfied with the dentistry they have received	0	0	N/A	93.3%	93.2%	92.5%
% of Patients satisfied with the time they had to wait for an appointment	0	0	N/A	89.9%	88.1%	87.0%

^{*} This is based on patients treated on this contract for their most recent course of treatment.

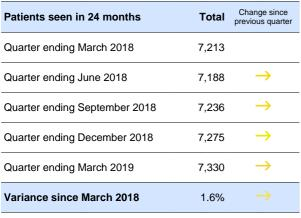


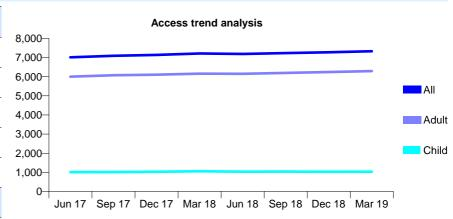
Q50 - Vital Signs At a Glance Contract Report for 819794/0001 - Year end March 2019

Name or company name	Stokesley Dental Practice
Contract type name	GDS Contract
Purpose of contract	General
Contract start date	01/12/2006
Contract end date	

18/19 Contracted general activity (UDA)	24,510
Carry forward general activity (UDA)	241
18/19 Contracted orthodontic activity (UOA)	0
Carry forward orthodontic activity (UOA)	0
Baseline contract value	£585,380.13

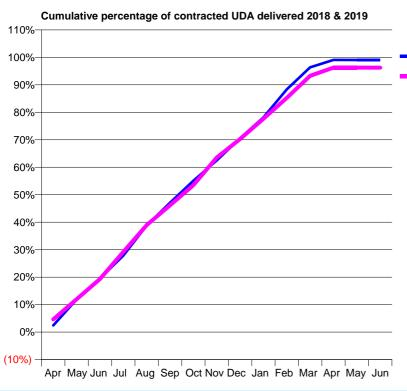
ACCESS*





2019

ACTIVITY



	Adjusted Scheduled Activ	ity (UDA)
Month	2018	2019
April	600	1,141
May	2,919	2,934
June	4,778	4,736
July	6,824	7,157
August	9,513	9,552
September	11,540	11,308
October	13,505	13,103
November	15,315	15,569
December	17,279	17,221
January	19,155	19,026
February	21,656	20,896
March	23,619	22,858
April	24,274	23,594
May	24,270	23,589
June	24,269	23,586

QUALITY

	Quantity	Base Number	Contract	AT	Region	England
% of FP17s for the same patient ID Re-attending within 3 months - Children	85	1,772	4.8%	9.5%	12.3%	11.8%
% of FP17s for the same patient ID Re-attending within 3 months - Adults	1,901	11,594	16.4%	12.9%	15.9%	15.7%
% of FP17s for the same patient ID Re-attending between 3 & 9 months - Children	1,267	1,772	71.5%	63.1%	60.2%	58.9%
% of FP17s for the same patient ID Re-attending between 3 & 9 months - Adults	7,884	11,594	68.0%	54.4%	53.0%	50.8%
% of FP17s for Band 1 Urgent Courses	1,328	13,396	9.9%	7.4%	9.1%	9.1%
% of FP17s Relating to Free Repair or Replacements	430	13,396	3.2%	0.9%	1.0%	0.8%
% of FP17s Relating to Continuations	282	13,396	2.1%	0.9%	1.0%	0.9%
% of Patients satisfied with the dentistry they have received	8	9	N/A	93.3%	93.2%	92.5%
% of Patients satisfied with the time they had to wait for an appointment	8	9	N/A	89.9%	88.1%	87.0%

^{*} This is based on patients treated on this contract for their most recent course of treatment.



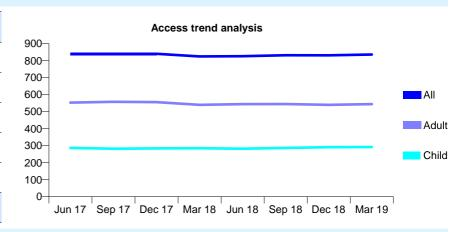
Q50 - Vital Signs At a Glance Contract Report for 824100/0001 - Year end March 2019

Name or company name	MR AR DICKENS
Contract type name	GDS Contract
Purpose of contract	General
Contract start date	01/04/2006
Contract end date	

18/19 Contracted general activity (UDA)	1,924
Carry forward general activity (UDA)	-38
18/19 Contracted orthodontic activity (UOA)	0
Carry forward orthodontic activity (UOA)	0
Baseline contract value	£59,460.23

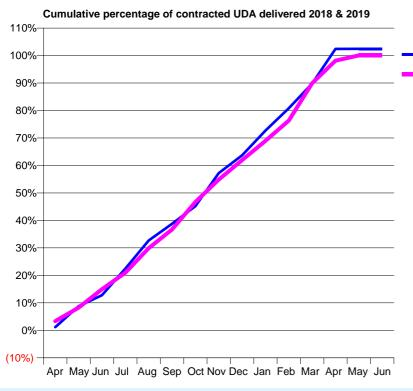
ACCESS*

Patients seen in 24 months	Total	Change since previous quarter
Quarter ending March 2018	825	
Quarter ending June 2018	826	\rightarrow
Quarter ending September 2018	832	\rightarrow
Quarter ending December 2018	831	\rightarrow
Quarter ending March 2019	836	\rightarrow
Variance since March 2018	1.3%	\rightarrow



2019

ACTIVITY



	Adjusted Scheduled Activity	ty (UDA)
Month	2018	2019
April	22	64
May	169	159
June	246	288
July	432	403
August	629	575
September	746	706
October	869	898
November	1,101	1,055
December	1,225	1,191
January	1,398	1,327
February	1,555	1,468
March	1,728	1,730
April	1,970	1,888
May	1,971	1,925
June	1,971	1,925

	Quantity	Base Number	Contract	AT	Region	England
% of FP17s for the same patient ID Re-attending within 3 months - Children	29	409	7.1%	9.5%	12.3%	11.8%
% of FP17s for the same patient ID Re-attending within 3 months - Adults	81	623	13.0%	12.9%	15.9%	15.7%
% of FP17s for the same patient ID Re-attending between 3 & 9 months - Children	222	409	54.3%	63.1%	60.2%	58.9%
% of FP17s for the same patient ID Re-attending between 3 & 9 months - Adults	259	623	41.6%	54.4%	53.0%	50.8%
% of FP17s for Band 1 Urgent Courses	79	992	8.0%	7.4%	9.1%	9.1%
% of FP17s Relating to Free Repair or Replacements	6	992	0.6%	0.9%	1.0%	0.8%
% of FP17s Relating to Continuations	7	992	0.7%	0.9%	1.0%	0.9%
% of Patients satisfied with the dentistry they have received	4	4	N/A	93.3%	93.2%	92.5%
% of Patients satisfied with the time they had to wait for an appointment	4	4	N/A	89.9%	88.1%	87.0%

^{*} This is based on patients treated on this contract for their most recent course of treatment.

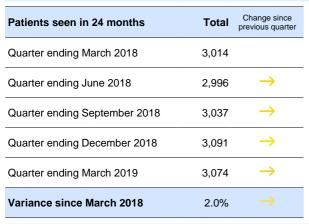


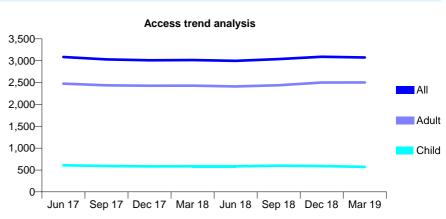
Q50 - Vital Signs At a Glance Contract Report for 844152/0001 - Year end March 2019

Name or company name	MR ST COLES
Contract type name	GDS Contract
Purpose of contract	General
Contract start date	01/04/2006
Contract end date	

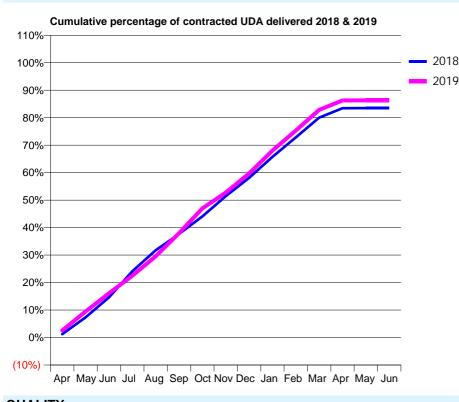
18/19 Contracted general activity (UDA)	8,810
Carry forward general activity (UDA)	0
18/19 Contracted orthodontic activity (UOA)	0
Carry forward orthodontic activity (UOA)	0
Baseline contract value	£277,257.95

ACCESS*





ACTIVITY



Adjusted Scheduled Activity (UDA)		
Month	2018	2019
April	105	228
May	650	835
June	1,288	1,418
July	2,124	1,979
August	2,798	2,604
September	3,319	3,345
October	3,883	4,139
November	4,532	4,647
December	5,116	5,258
January	5,793	5,993
February	6,416	6,637
March	7,051	7,298
April	7,350	7,601
May	7,354	7,604
June	7,354	7,604

QUALITY Quantity **Base Number** Contract ΑT Region **England** 9.5% 12.3% % of FP17s for the same patient ID Re-attending within 3 months - Children 7.7% 11.8% 43 561 % of FP17s for the same patient ID Re-attending within 3 months - Adults 380 2,572 14.8% 12.9% 15.9% 15.7% % of FP17s for the same patient ID Re-attending between 3 $\&\,9$ months - Children 60.2% 58.9% 90 561 16.0% 63.1% 53.0% % of FP17s for the same patient ID Re-attending between 3 & 9 months - Adults 608 23.6% 54.4% 50.8% 2,572 % of FP17s for Band 1 Urgent Courses 178 3,169 5.6% 7.4% 9.1% 9.1% % of FP17s Relating to Free Repair or Replacements 2.1% 0.9% 0.8% 66 3,169 1.0% % of FP17s Relating to Continuations 39 3.169 1.2% 0.9% 1.0% 0.9% % of Patients satisfied with the dentistry they have received 2 3 N/A 93.3% 93.2% 92.5% % of Patients satisfied with the time they had to wait for an appointment N/A 89.9% 88.1% 87.0%

^{*} This is based on patients treated on this contract for their most recent course of treatment.

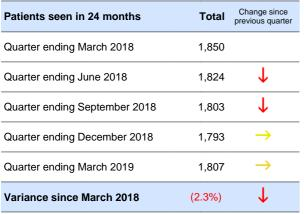


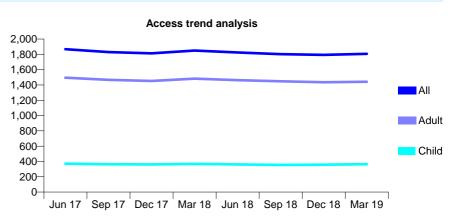
Q50 - Vital Signs At a Glance Contract Report for 854549/0001 - Year end March 2019

Name or company name	Nirav Thakker Dental Limited
Contract type name	GDS Contract
Purpose of contract	General
Contract start date	20/07/2009
Contract end date	

18/19 Contracted general activity (UDA)	7,000
Carry forward general activity (UDA)	70
18/19 Contracted orthodontic activity (UOA)	0
Carry forward orthodontic activity (UOA)	0
Baseline contract value	£193,399.98

ACCESS*

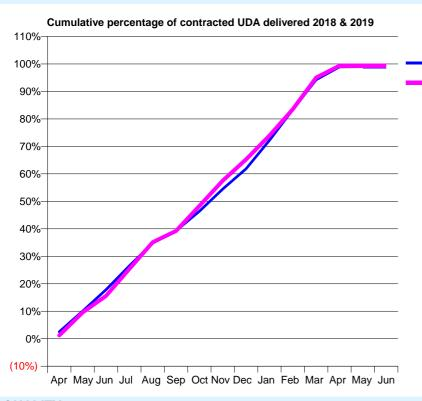




2018

2019

ACTIVITY



	Adjusted Scheduled Activity (UDA)				
Month	2018	2019			
April	177	86			
May	704	670			
June	1,247	1,089			
July	1,855	1,775			
August	2,435	2,457			
September	2,748	2,745			
October	3,248	3,383			
November	3,813	4,027			
December	4,329	4,567			
January	5,052	5,176			
February	5,833	5,846			
March	6,596	6,651			
April	6,925	6,953			
May	6,930	6,955			
June	6,930	6,955			

QUALITY

	Quantity	Base Number	Contract	AT	Region	England
% of FP17s for the same patient ID Re-attending within 3 months - Children	70	691	10.1%	9.5%	12.3%	11.8%
% of FP17s for the same patient ID Re-attending within 3 months - Adults	423	2,668	15.9%	12.9%	15.9%	15.7%
% of FP17s for the same patient ID Re-attending between 3 & 9 months - Children	508	691	73.5%	63.1%	60.2%	58.9%
% of FP17s for the same patient ID Re-attending between 3 & 9 months - Adults	1,908	2,668	71.5%	54.4%	53.0%	50.8%
% of FP17s for Band 1 Urgent Courses	129	3,334	3.9%	7.4%	9.1%	9.1%
% of FP17s Relating to Free Repair or Replacements	36	3,334	1.1%	0.9%	1.0%	0.8%
% of FP17s Relating to Continuations	7	3,334	0.2%	0.9%	1.0%	0.9%
% of Patients satisfied with the dentistry they have received	1	2	N/A	93.3%	93.2%	92.5%
% of Patients satisfied with the time they had to wait for an appointment	2	2	N/A	89.9%	88.1%	87.0%

^{*} This is based on patients treated on this contract for their most recent course of treatment.

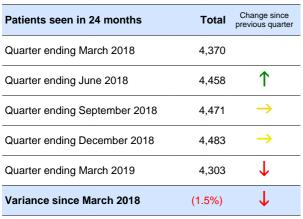


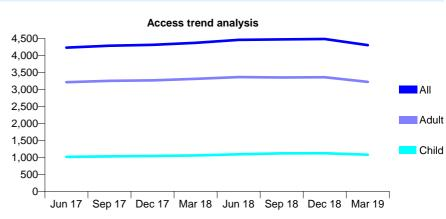
Q50 - Vital Signs At a Glance Contract Report for 858404/0001 - Year end March 2019

Name or company name	MR MS AKHTAR
Contract type name	GDS Contract
Purpose of contract	General
Contract start date	01/12/2009
Contract end date	

18/19 Contracted general activity (UDA)	14,000
Carry forward general activity (UDA)	0
18/19 Contracted orthodontic activity (UOA)	0
Carry forward orthodontic activity (UOA)	0
Baseline contract value	£371,015.55

ACCESS*

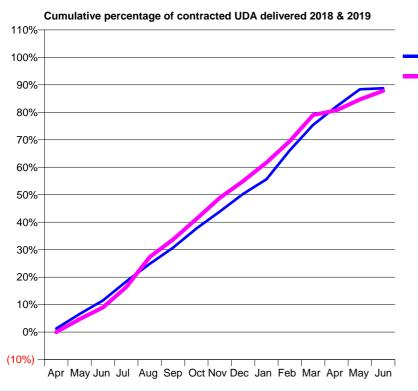




2018

2019

ACTIVITY



	Adjusted Scheduled Activ	ity (UDA)
Month	2018	2019
April	183	0
May	925	663
June	1,611	1,259
July	2,584	2,297
August	3,476	3,826
September	4,299	4,714
October	5,277	5,764
November	6,140	6,840
December	7,041	7,689
January	7,786	8,637
February	9,267	9,735
March	10,557	11,064
April	11,500	11,297
May	12,371	11,854
June	12,426	12,294

QUALITY

	Quantity	Base Number	Contract	AT	Region	England
% of FP17s for the same patient ID Re-attending within 3 months - Children	66	1,487	4.4%	9.5%	12.3%	11.8%
% of FP17s for the same patient ID Re-attending within 3 months - Adults	503	4,438	11.3%	12.9%	15.9%	15.7%
% of FP17s for the same patient ID Re-attending between 3 & 9 months - Children	854	1,487	57.4%	63.1%	60.2%	58.9%
% of FP17s for the same patient ID Re-attending between 3 & 9 months - Adults	2,702	4,438	60.9%	54.4%	53.0%	50.8%
% of FP17s for Band 1 Urgent Courses	343	5,683	6.0%	7.4%	9.1%	9.1%
% of FP17s Relating to Free Repair or Replacements	89	5,683	1.6%	0.9%	1.0%	0.8%
% of FP17s Relating to Continuations	34	5,683	0.6%	0.9%	1.0%	0.9%
% of Patients satisfied with the dentistry they have received	5	5	N/A	93.3%	93.2%	92.5%
% of Patients satisfied with the time they had to wait for an appointment	5	5	N/A	89.9%	88.1%	87.0%

^{*} This is based on patients treated on this contract for their most recent course of treatment.

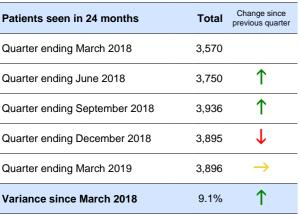


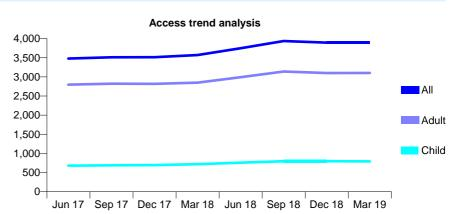
Q50 - Vital Signs At a Glance Contract Report for 876712/0001 - Year end March 2019

Name or company name	MR A BAGGA
Contract type name	GDS Contract
Purpose of contract	General
Contract start date	01/09/2015
Contract end date	

18/19 Contracted general activity (UDA)	9,841
Carry forward general activity (UDA)	317
18/19 Contracted orthodontic activity (UOA)	0
Carry forward orthodontic activity (UOA)	0
Baseline contract value	£312,657.88

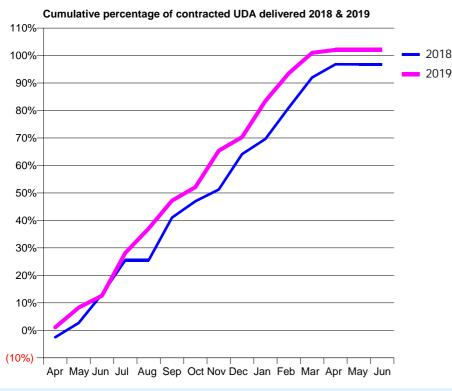
ACCESS*





2019

ACTIVITY



	Adjusted Scheduled Activ	ity (UDA)
Month	2018	2019
April	-249	108
May	263	812
June	1,291	1,240
July	2,513	2,774
August	2,513	3,647
September	4,036	4,645
October	4,623	5,128
November	5,044	6,433
December	6,309	6,919
January	6,856	8,215
February	7,976	9,207
March	9,054	9,938
April	9,527	10,043
May	9,525	10,043
June	9,524	10,043

	Quantity	Base Number	Contract	AT	Region	England
% of FP17s for the same patient ID Re-attending within 3 months - Children	28	1,173	2.4%	9.5%	12.3%	11.8%
% of FP17s for the same patient ID Re-attending within 3 months - Adults	377	4,580	8.2%	12.9%	15.9%	15.7%
% of FP17s for the same patient ID Re-attending between 3 & 9 months - Children	687	1,173	58.6%	63.1%	60.2%	58.9%
% of FP17s for the same patient ID Re-attending between 3 & 9 months - Adults	2,845	4,580	62.1%	54.4%	53.0%	50.8%
% of FP17s for Band 1 Urgent Courses	208	5,625	3.7%	7.4%	9.1%	9.1%
% of FP17s Relating to Free Repair or Replacements	42	5,625	0.7%	0.9%	1.0%	0.8%
% of FP17s Relating to Continuations	20	5,625	0.4%	0.9%	1.0%	0.9%
% of Patients satisfied with the dentistry they have received	1	1	N/A	93.3%	93.2%	92.5%
% of Patients satisfied with the time they had to wait for an appointment	1	1	N/A	89.9%	88.1%	87.0%

^{*} This is based on patients treated on this contract for their most recent course of treatment.

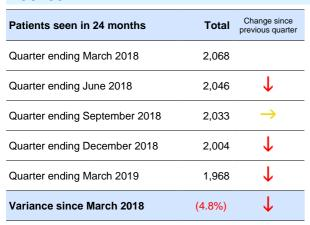


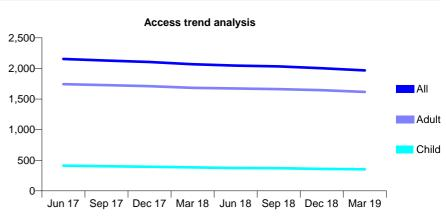
Q50 - Vital Signs At a Glance Contract Report for 878340/0001 - Year end March 2019

Name or company name	Bridge Street Dental Surgery
Contract type name	GDS Contract
Purpose of contract	General
Contract start date	01/06/2012
Contract end date	

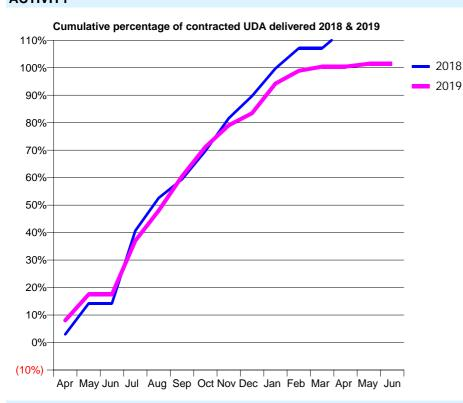
18/19 Contracted general activity (UDA)	5,696
Carry forward general activity (UDA)	-114
18/19 Contracted orthodontic activity (UOA)	0
Carry forward orthodontic activity (UOA)	0
Baseline contract value	£174,555.68

ACCESS*





ACTIVITY



Adjusted Scheduled Activity (UDA)				
Month	2018	2019		
April	171	458		
May	811	997		
June	811	997		
July	2,318	2,111		
August	2,998	2,735		
September	3,384	3,443		
October	3,970	4,053		
November	4,649	4,502		
December	5,110	4,753		
January	5,681	5,366		
February	6,101	5,632		
March	6,101	5,719		
April	6,507	5,719		
May	6,507	5,778		
June	6,507	5,778		

QUALITY						
	Quantity	Base Number	Contract	AT	Region	England
% of FP17s for the same patient ID Re-attending within 3 months - Children	25	681	3.7%	9.5%	12.3%	11.8%
% of FP17s for the same patient ID Re-attending within 3 months - Adults	442	3,003	14.7%	12.9%	15.9%	15.7%
% of FP17s for the same patient ID Re-attending between 3 & 9 months - Children	571	681	83.8%	63.1%	60.2%	58.9%
% of FP17s for the same patient ID Re-attending between 3 & 9 months - Adults	2,183	3,003	72.7%	54.4%	53.0%	50.8%
% of FP17s for Band 1 Urgent Courses	222	3,405	6.5%	7.4%	9.1%	9.1%
% of FP17s Relating to Free Repair or Replacements	11	3,405	0.3%	0.9%	1.0%	0.8%
% of FP17s Relating to Continuations	29	3,405	0.9%	0.9%	1.0%	0.9%
% of Patients satisfied with the dentistry they have received	1	1	N/A	93.3%	93.2%	92.5%
% of Patients satisfied with the time they had to wait for an appointment	1	1	N/A	89.9%	88.1%	87.0%

^{*} This is based on patients treated on this contract for their most recent course of treatment.



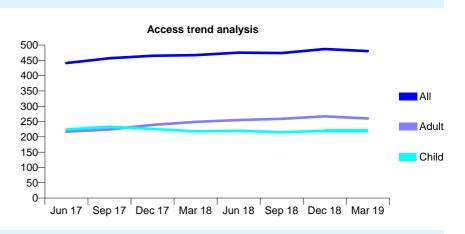
Q50 - Vital Signs At a Glance Contract Report for 911747/0001 - Year end March 2019

Name or company name	MR N MUHAIREZ	
Contract type name	GDS Contract	
Purpose of contract	General	
Contract start date	01/04/2006	
Contract end date		

18/19 Contracted general activity (UDA)	1,850
Carry forward general activity (UDA)	-18
18/19 Contracted orthodontic activity (UOA)	0
Carry forward orthodontic activity (UOA)	0
Baseline contract value	£44,086.97

ACCESS*

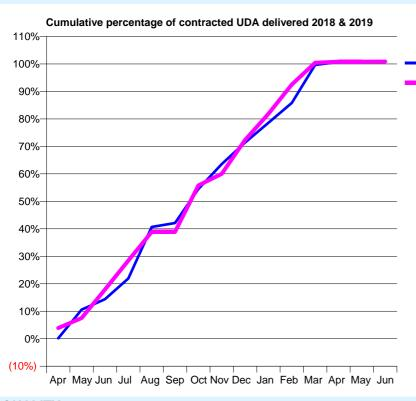
Patients seen in 24 months	Total	Change since previous quarter
Quarter ending March 2018	467	
Quarter ending June 2018	475	\rightarrow
Quarter ending September 2018	474	\rightarrow
Quarter ending December 2018	487	1
Quarter ending March 2019	480	1
Variance since March 2018	2.8%	1



2018

2019

ACTIVITY



Adjusted Scheduled Activity (UDA)				
Month	2018	2019		
April	3	72		
May	196	140		
June	266	331		
July	405	527		
August	752	719		
September	779	719		
October	1,008	1,032		
November	1,176	1,110		
December	1,320	1,338		
January	1,454	1,514		
February	1,587	1,711		
March	1,843	1,858		
April	1,863	1,865		
May	1,863	1,865		
June	1,868	1,866		

QUALITY

	Quantity	Base Number	Contract	AT	Region	England
% of FP17s for the same patient ID Re-attending within 3 months - Children	47	437	10.8%	9.5%	12.3%	11.8%
% of FP17s for the same patient ID Re-attending within 3 months - Adults	86	432	19.9%	12.9%	15.9%	15.7%
% of FP17s for the same patient ID Re-attending between 3 & 9 months - Children	306	437	70.0%	63.1%	60.2%	58.9%
% of FP17s for the same patient ID Re-attending between 3 & 9 months - Adults	257	432	59.5%	54.4%	53.0%	50.8%
% of FP17s for Band 1 Urgent Courses	39	856	4.6%	7.4%	9.1%	9.1%
% of FP17s Relating to Free Repair or Replacements	1	856	0.1%	0.9%	1.0%	0.8%
% of FP17s Relating to Continuations	0	856	0.0%	0.9%	1.0%	0.9%
% of Patients satisfied with the dentistry they have received	0	0	N/A	93.3%	93.2%	92.5%
% of Patients satisfied with the time they had to wait for an appointment	0	0	N/A	89.9%	88.1%	87.0%

^{*} This is based on patients treated on this contract for their most recent course of treatment.



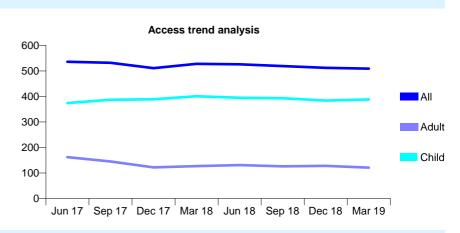
Q50 - Vital Signs At a Glance Contract Report for 915009/0001 - Year end March 2019

Name or company name	MR NJ ALLDAY
Contract type name	GDS Contract
Purpose of contract	General and Orthodontic
Contract start date	01/04/2006
Contract end date	

18/19 Contracted general activity (UDA)	1,000
Carry forward general activity (UDA)	-20
18/19 Contracted orthodontic activity (UOA)	147
Carry forward orthodontic activity (UOA)	-1
Baseline contract value	£37,447.13

ACCESS*

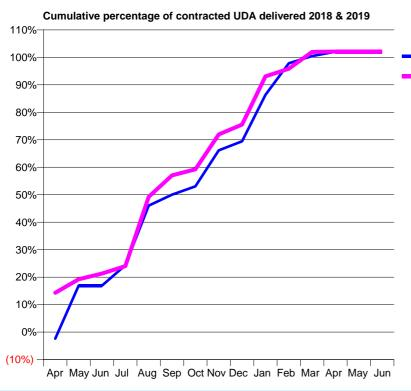
Patients seen in 24 months	Total	Change since previous quarter
Quarter ending March 2018	528	
Quarter ending June 2018	526	\rightarrow
Quarter ending September 2018	519	$\overline{}$
Quarter ending December 2018	512	
Quarter ending March 2019	509	\rightarrow
Variance since March 2018	(3.6%)	\



2018

2019

ACTIVITY



	Adjusted Scheduled Activity (UDA)				
Month	2018	2019			
April	-24	143			
May	169	192			
June	169	213			
July	243	240			
August	460	492			
September	500	570			
October	530	592			
November	661	719			
December	694	755			
January	863	930			
February	978	958			
March	1,005	1,020			
April	1,021	1,021			
May	1,022	1,021			
June	1,022	1,021			

QUALITY

4,07,1111								
	Quantity	Base Number	Contract	AT	Region	England		
% of FP17s for the same patient ID Re-attending within 3 months - Children		744	13.7%	9.5%	12.3%	11.8%		
% of FP17s for the same patient ID Re-attending within 3 months - Adults		98	1.0%	12.9%	15.9%	15.7%		
% of FP17s for the same patient ID Re-attending between 3 & 9 months - Children	501	744	67.3%	63.1%	60.2%	58.9%		
% of FP17s for the same patient ID Re-attending between 3 & 9 months - Adults	49	98	50.0%	54.4%	53.0%	50.8%		
% of FP17s for Band 1 Urgent Courses	9	818	1.1%	7.4%	9.1%	9.1%		
% of FP17s Relating to Free Repair or Replacements		818	0.0%	0.9%	1.0%	0.8%		
% of FP17s Relating to Continuations		818	0.0%	0.9%	1.0%	0.9%		
% of Patients satisfied with the dentistry they have received		0	N/A	93.3%	93.2%	92.5%		
% of Patients satisfied with the time they had to wait for an appointment		0	N/A	89.9%	88.1%	87.0%		

^{*} This is based on patients treated on this contract for their most recent course of treatment.

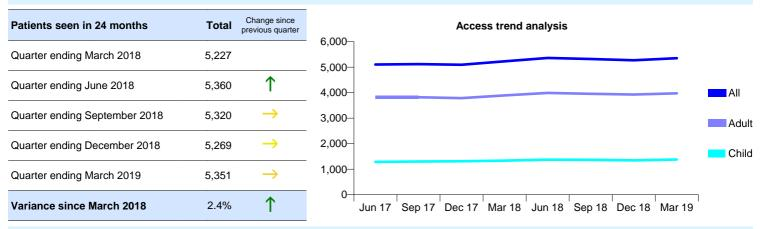


Q50 - Vital Signs At a Glance Contract Report for 917370/0012 - Year end March 2019

Name or company name	Chatsworth House Dental Clinic
Contract type name	GDS Contract
Purpose of contract	General
Contract start date	19/02/2009
Contract end date	

18/19 Contracted general activity (UDA)	14,100
Carry forward general activity (UDA)	0
18/19 Contracted orthodontic activity (UOA)	0
Carry forward orthodontic activity (UOA)	0
Baseline contract value	£325,296.37

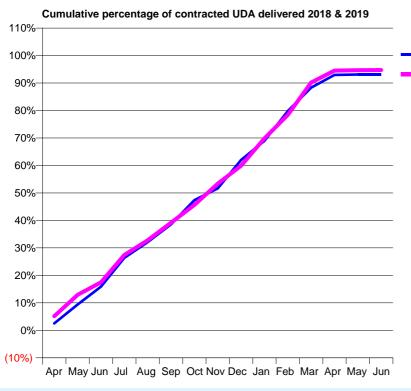
ACCESS*



2018

2019

ACTIVITY



Adjusted Scheduled Activity (UDA)		
Month	2018	2019
April	355	726
May	1,326	1,823
June	2,240	2,462
July	3,719	3,869
August	4,530	4,620
September	5,434	5,519
October	6,682	6,434
November	7,282	7,526
December	8,741	8,441
January	9,723	9,848
February	11,248	11,049
March	12,453	12,716
April	13,104	13,325
May	13,124	13,345
June	13,126	13,357

	Quantity	Base Number	Contract	AT	Region	England
% of FP17s for the same patient ID Re-attending within 3 months - Children	119	1,836	6.5%	9.5%	12.3%	11.8%
% of FP17s for the same patient ID Re-attending within 3 months - Adults	791	5,395	14.7%	12.9%	15.9%	15.7%
% of FP17s for the same patient ID Re-attending between 3 & 9 months - Children	898	1,836	48.9%	63.1%	60.2%	58.9%
% of FP17s for the same patient ID Re-attending between 3 & 9 months - Adults	2,703	5,395	50.1%	54.4%	53.0%	50.8%
% of FP17s for Band 1 Urgent Courses	392	7,156	5.5%	7.4%	9.1%	9.1%
% of FP17s Relating to Free Repair or Replacements	95	7,156	1.3%	0.9%	1.0%	0.8%
% of FP17s Relating to Continuations	81	7,156	1.1%	0.9%	1.0%	0.9%
% of Patients satisfied with the dentistry they have received	0	0	N/A	93.3%	93.2%	92.5%
% of Patients satisfied with the time they had to wait for an appointment	0	0	N/A	89.9%	88.1%	87.0%

^{*} This is based on patients treated on this contract for their most recent course of treatment.



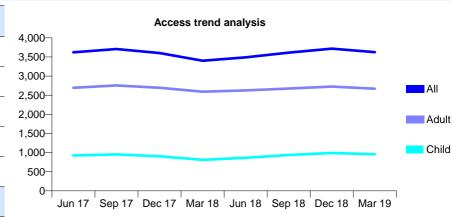
Q50 - Vital Signs At a Glance Contract Report for 925802/0001 - Year end March 2019

Name or company name	MR KB SINCLAIR
Contract type name	GDS Contract
Purpose of contract	General
Contract start date	01/04/2006
Contract end date	

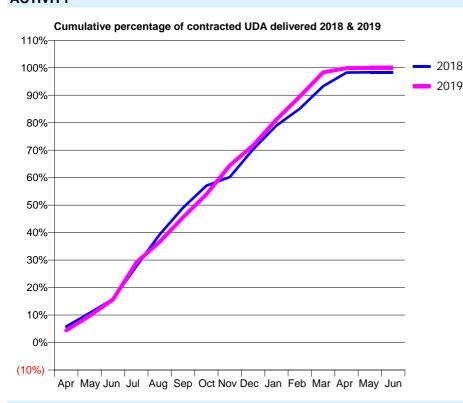
18/19 Contracted general activity (UDA)	10,969
Carry forward general activity (UDA)	184
18/19 Contracted orthodontic activity (UOA)	0
Carry forward orthodontic activity (UOA)	0
Baseline contract value	£330,357.66

ACCESS*





ACTIVITY



Adjusted Scheduled Activity (UDA		
Month	2018	2019
April	638	482
May	1,177	1,067
June	1,735	1,713
July	3,040	3,191
August	4,315	4,022
September	5,379	4,994
October	6,260	5,916
November	6,605	7,069
December	7,709	7,868
January	8,660	8,900
February	9,337	9,821
March	10,231	10,782
April	10,775	10,955
May	10,784	10,960
June	10,785	10,959

QUALITY Quantity **Base Number** Contract ΑT Region **England** 9.5% % of FP17s for the same patient ID Re-attending within 3 months - Children 9.5% 12.3% 11.8% 181 1,897 % of FP17s for the same patient ID Re-attending within 3 months - Adults 492 3,931 12.5% 12.9% 15.9% 15.7% % of FP17s for the same patient ID Re-attending between 3 $\&\,9$ months - Children 60.2% 58.9% 1,130 1,897 59.6% 63.1% 53.0% % of FP17s for the same patient ID Re-attending between 3 & 9 months - Adults 41.5% 54.4% 50.8% 1,631 3,931 % of FP17s for Band 1 Urgent Courses 249 5,632 4.4% 7.4% 9.1% 9.1% % of FP17s Relating to Free Repair or Replacements 1.2% 0.9% 0.8% 65 5,632 1.0% % of FP17s Relating to Continuations 47 5.632 0.8% 0.9% 1.0% 0.9% % of Patients satisfied with the dentistry they have received 3 N/A 93.3% 93.2% 92.5% 3 % of Patients satisfied with the time they had to wait for an appointment 3 N/A 89.9% 88.1% 87.0%

^{*} This is based on patients treated on this contract for their most recent course of treatment.



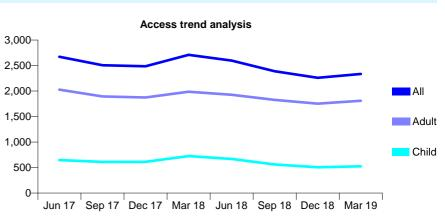
Q50 - Vital Signs At a Glance Contract Report for 925802/0002 - Year end March 2019

Name or company name	MR KB SINCLAIR
Contract type name	GDS Contract
Purpose of contract	General
Contract start date	01/04/2012
Contract end date	

18/19 Contracted general activity (UDA)	8,831
Carry forward general activity (UDA)	149
18/19 Contracted orthodontic activity (UOA)	0
Carry forward orthodontic activity (UOA)	0
Baseline contract value	£219,563.94

ACCESS*

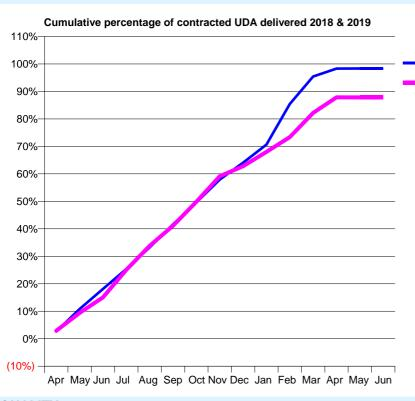




2018

2019

ACTIVITY



	Adjusted Scheduled Activity (UDA)		
Month	2018	2019	
April	231	257	
May	957	831	
June	1,599	1,327	
July	2,242	2,212	
August	2,935	2,986	
September	3,674	3,631	
October	4,379	4,403	
November	5,115	5,221	
December	5,657	5,544	
January	6,238	6,003	
February	7,544	6,480	
March	8,426	7,256	
April	8,681	7,756	
May	8,683	7,754	
June	8,682	7,754	

QUALITY

Q0/(Z11)						
	Quantity	Base Number	Contract	AT	Region	England
% of FP17s for the same patient ID Re-attending within 3 months - Children	131	1,036	12.6%	9.5%	12.3%	11.8%
% of FP17s for the same patient ID Re-attending within 3 months - Adults	429	3,007	14.3%	12.9%	15.9%	15.7%
% of FP17s for the same patient ID Re-attending between 3 & 9 months - Children	714	1,036	68.9%	63.1%	60.2%	58.9%
% of FP17s for the same patient ID Re-attending between 3 & 9 months - Adults	1,863	3,007	62.0%	54.4%	53.0%	50.8%
% of FP17s for Band 1 Urgent Courses	132	4,170	3.2%	7.4%	9.1%	9.1%
% of FP17s Relating to Free Repair or Replacements	47	4,170	1.1%	0.9%	1.0%	0.8%
% of FP17s Relating to Continuations	38	4,170	0.9%	0.9%	1.0%	0.9%
% of Patients satisfied with the dentistry they have received	1	1	N/A	93.3%	93.2%	92.5%
% of Patients satisfied with the time they had to wait for an appointment	1	1	N/A	89.9%	88.1%	87.0%

^{*} This is based on patients treated on this contract for their most recent course of treatment.

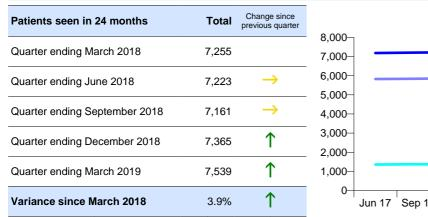


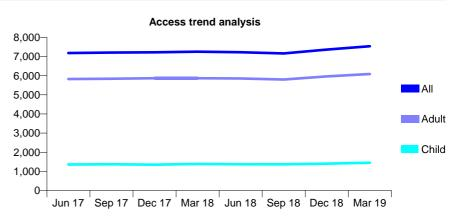
Q50 - Vital Signs At a Glance Contract Report for 938912/0004 - Year end March 2019

Name or company name	Lloyd Lane Limited t/a Kirkgate Dental Surg
Contract type name	GDS Contract
Purpose of contract	General
Contract start date	09/09/2012
Contract end date	

18/19 Contracted general activity (UDA)	20,447
Carry forward general activity (UDA)	541
18/19 Contracted orthodontic activity (UOA)	0
Carry forward orthodontic activity (UOA)	0
Baseline contract value	£596,650.31

ACCESS*

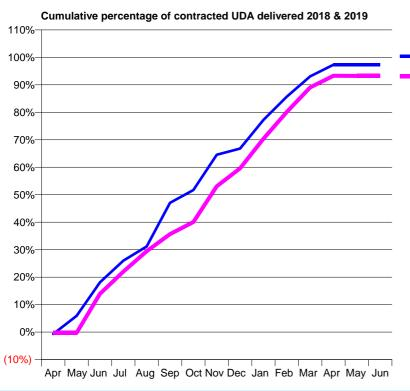




2018

2019

ACTIVITY



	Adjusted Scheduled Activ	ity (UDA)
Month	2018	2019
April	-139	-59
May	1,201	-59
June	3,667	2,851
July	5,261	4,500
August	6,311	6,020
September	9,521	7,290
October	10,465	8,190
November	13,070	10,854
December	13,520	12,185
January	15,630	14,391
February	17,345	16,385
March	18,831	18,208
April	19,695	19,073
May	19,695	19,062
June	19,699	19,062

QO/LETT 1						
	Quantity	Base Number	Contract	AT	Region	England
% of FP17s for the same patient ID Re-attending within 3 months - Children	135	2,444	5.5%	9.5%	12.3%	11.8%
% of FP17s for the same patient ID Re-attending within 3 months - Adults	1,141	9,552	11.9%	12.9%	15.9%	15.7%
% of FP17s for the same patient ID Re-attending between 3 & 9 months - Children	1,714	2,444	70.1%	63.1%	60.2%	58.9%
% of FP17s for the same patient ID Re-attending between 3 & 9 months - Adults	6,218	9,552	65.1%	54.4%	53.0%	50.8%
% of FP17s for Band 1 Urgent Courses	753	11,924	6.3%	7.4%	9.1%	9.1%
% of FP17s Relating to Free Repair or Replacements	62	11,924	0.5%	0.9%	1.0%	0.8%
% of FP17s Relating to Continuations	114	11,924	1.0%	0.9%	1.0%	0.9%
% of Patients satisfied with the dentistry they have received	7	7	N/A	93.3%	93.2%	92.5%
% of Patients satisfied with the time they had to wait for an appointment	6	7	N/A	89.9%	88.1%	87.0%

^{*} This is based on patients treated on this contract for their most recent course of treatment.



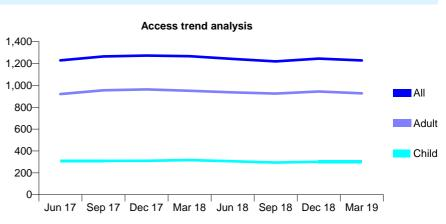
Q50 - Vital Signs At a Glance Contract Report for 939838/0010 - Year end March 2019

Name or company name	MISS Z ISHAK
Contract type name	GDS Contract
Purpose of contract	General
Contract start date	01/10/2015
Contract end date	

18/19 Contracted general activity (UDA)	3,800
Carry forward general activity (UDA)	15
18/19 Contracted orthodontic activity (UOA)	0
Carry forward orthodontic activity (UOA)	0
Baseline contract value	£102,880.15

ACCESS*

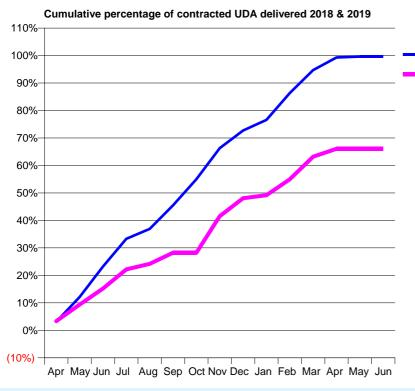




2018

2019

ACTIVITY



	Adjusted Scheduled Activ	vity (UDA)
Month	2018	2019
April	119	126
May	462	356
June	882	577
July	1,266	844
August	1,403	919
September	1,729	1,073
October	2,090	1,073
November	2,519	1,580
December	2,763	1,827
January	2,910	1,869
February	3,281	2,089
March	3,598	2,401
April	3,773	2,510
May	3,785	2,510
June	3,785	2,510

	Quantity	Base Number	Contract	AT	Region	England
% of FP17s for the same patient ID Re-attending within 3 months - Children	9	382	2.4%	9.5%	12.3%	11.8%
% of FP17s for the same patient ID Re-attending within 3 months - Adults	104	1,156	9.0%	12.9%	15.9%	15.7%
% of FP17s for the same patient ID Re-attending between 3 & 9 months - Children	214	382	56.0%	63.1%	60.2%	58.9%
% of FP17s for the same patient ID Re-attending between 3 & 9 months - Adults	681	1,156	58.9%	54.4%	53.0%	50.8%
% of FP17s for Band 1 Urgent Courses	121	1,526	7.9%	7.4%	9.1%	9.1%
% of FP17s Relating to Free Repair or Replacements	10	1,526	0.7%	0.9%	1.0%	0.8%
% of FP17s Relating to Continuations	3	1,526	0.2%	0.9%	1.0%	0.9%
% of Patients satisfied with the dentistry they have received	0	0	N/A	93.3%	93.2%	92.5%
% of Patients satisfied with the time they had to wait for an appointment	0	0	N/A	89.9%	88.1%	87.0%

^{*} This is based on patients treated on this contract for their most recent course of treatment.



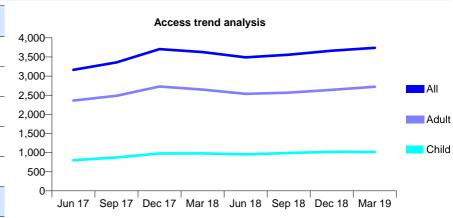
Q50 - Vital Signs At a Glance Contract Report for 950289/0001 - Year end March 2019

Name or company name	MR JS GAKHAL
Contract type name	GDS Contract
Purpose of contract	General
Contract start date	01/04/2006
Contract end date	

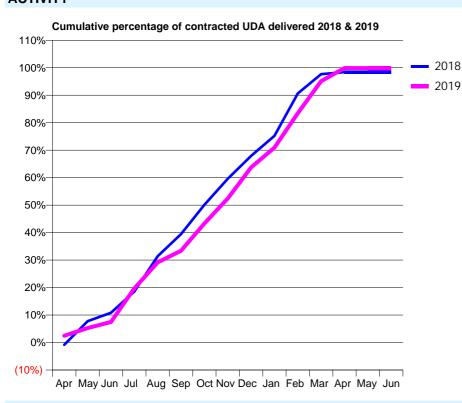
18/19 Contracted general activity (UDA)	11,851
Carry forward general activity (UDA)	0
18/19 Contracted orthodontic activity (UOA)	0
Carry forward orthodontic activity (UOA)	0
Baseline contract value	£348,441.20

ACCESS*





ACTIVITY



Adjusted Scheduled Activ	ity (UDA)
2018	2019
-98	292
920	623
1,281	887
2,200	2,331
3,722	3,458
4,675	3,955
5,938	5,135
7,062	6,210
8,049	7,550
8,914	8,404
10,744	9,889
11,573	11,269
11,660	11,837
11,660	11,834
11,660	11,834
	2018 -98 920 1,281 2,200 3,722 4,675 5,938 7,062 8,049 8,914 10,744 11,573 11,660 11,660

QUALITY						
	Quantity	Base Number	Contract	AT	Region	England
% of FP17s for the same patient ID Re-attending within 3 months - Children	109	1,319	8.3%	9.5%	12.3%	11.8%
% of FP17s for the same patient ID Re-attending within 3 months - Adults	495	3,517	14.1%	12.9%	15.9%	15.7%
% of FP17s for the same patient ID Re-attending between 3 & 9 months - Children	671	1,319	50.9%	63.1%	60.2%	58.9%
% of FP17s for the same patient ID Re-attending between 3 & 9 months - Adults	1,781	3,517	50.6%	54.4%	53.0%	50.8%
% of FP17s for Band 1 Urgent Courses	374	5,044	7.4%	7.4%	9.1%	9.1%
% of FP17s Relating to Free Repair or Replacements	61	5,044	1.2%	0.9%	1.0%	0.8%
% of FP17s Relating to Continuations	33	5,044	0.7%	0.9%	1.0%	0.9%
% of Patients satisfied with the dentistry they have received	2	3	N/A	93.3%	93.2%	92.5%
% of Patients satisfied with the time they had to wait for an appointment	2	3	N/A	89.9%	88.1%	87.0%

^{*} This is based on patients treated on this contract for their most recent course of treatment.

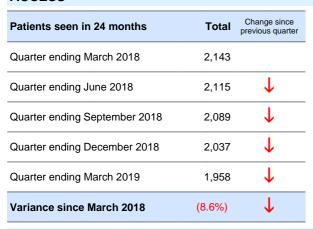


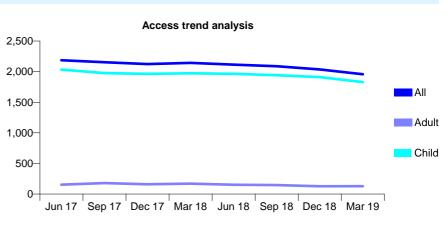
Q50 - Vital Signs At a Glance Contract Report for 952907/0001 - Year end March 2019

Name or company name	Campbell Dental Health	
Contract type name	GDS Contract	
Purpose of contract	General	
Contract start date	01/04/2006	
Contract end date		

18/19 Contracted general activity (UDA)	4,232
Carry forward general activity (UDA)	103
18/19 Contracted orthodontic activity (UOA)	0
Carry forward orthodontic activity (UOA)	0
Baseline contract value	£99,510.40

ACCESS*

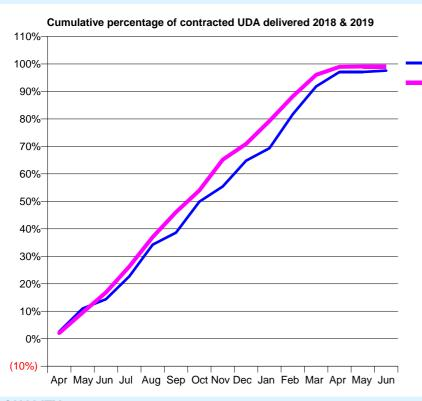




2018

2019

ACTIVITY



Adjusted Scheduled Activity (UDA)				
Month	2018	2019		
April	110	89		
May	466	402		
June	608	713		
July	961	1,113		
August	1,448	1,566		
September	1,633	1,950		
October	2,111	2,285		
November	2,345	2,758		
December	2,741	3,001		
January	2,934	3,353		
February	3,457	3,733		
March	3,886	4,064		
April	4,108	4,188		
May	4,108	4,192		
June	4,129	4,192		

QUALITY

	Quantity	Base Number	Contract	AT	Region	England
% of FP17s for the same patient ID Re-attending within 3 months - Children	251	3,150	8.0%	9.5%	12.3%	11.8%
% of FP17s for the same patient ID Re-attending within 3 months - Adults	0	0	N/A	12.9%	15.9%	15.7%
% of FP17s for the same patient ID Re-attending between 3 & 9 months - Children	2,177	3,150	69.1%	63.1%	60.2%	58.9%
% of FP17s for the same patient ID Re-attending between 3 & 9 months - Adults	0	0	N/A	54.4%	53.0%	50.8%
% of FP17s for Band 1 Urgent Courses	104	3,090	3.4%	7.4%	9.1%	9.1%
% of FP17s Relating to Free Repair or Replacements	0	3,090	0.0%	0.9%	1.0%	0.8%
% of FP17s Relating to Continuations	0	3,090	0.0%	0.9%	1.0%	0.9%
% of Patients satisfied with the dentistry they have received	0	0	N/A	93.3%	93.2%	92.5%
% of Patients satisfied with the time they had to wait for an appointment	0	0	N/A	89.9%	88.1%	87.0%

^{*} This is based on patients treated on this contract for their most recent course of treatment.

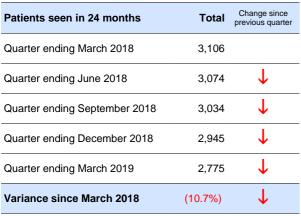


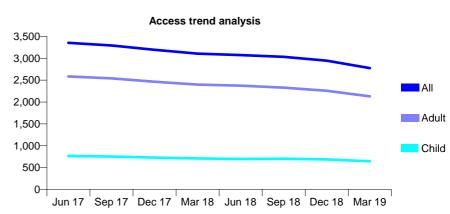
Q50 - Vital Signs At a Glance Contract Report for 962147/0002 - Year end March 2019

Name or company name	MS Z NEMCIK
Contract type name	GDS Contract
Purpose of contract	General
Contract start date	01/07/2011
Contract end date	

18/19 Contracted general activity (UDA)	10,769
Carry forward general activity (UDA)	0
18/19 Contracted orthodontic activity (UOA)	0
Carry forward orthodontic activity (UOA)	0
Baseline contract value	£339,482.49

ACCESS*

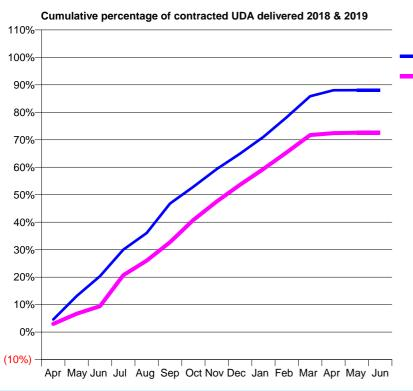




2018

2019

ACTIVITY



Adjusted Scheduled Activ	ity (UDA)
2018	2019
496	323
1,413	721
2,191	1,015
3,231	2,233
3,885	2,803
5,039	3,523
5,697	4,396
6,391	5,120
6,994	5,777
7,652	6,392
8,425	7,049
9,246	7,724
9,479	7,798
9,482	7,813
9,482	7,813
	496 1,413 2,191 3,231 3,885 5,039 5,697 6,391 6,994 7,652 8,425 9,246 9,479 9,482

QUALITY

401						
	Quantity	Base Number	Contract	AT	Region	England
% of FP17s for the same patient ID Re-attending within 3 months - Children	42	797	5.3%	9.5%	12.3%	11.8%
% of FP17s for the same patient ID Re-attending within 3 months - Adults	478	2,917	16.4%	12.9%	15.9%	15.7%
% of FP17s for the same patient ID Re-attending between 3 & 9 months - Children	478	797	60.0%	63.1%	60.2%	58.9%
% of FP17s for the same patient ID Re-attending between 3 & 9 months - Adults	1,752	2,917	60.1%	54.4%	53.0%	50.8%
% of FP17s for Band 1 Urgent Courses	244	3,606	6.8%	7.4%	9.1%	9.1%
% of FP17s Relating to Free Repair or Replacements	55	3,606	1.5%	0.9%	1.0%	0.8%
% of FP17s Relating to Continuations	47	3,606	1.3%	0.9%	1.0%	0.9%
% of Patients satisfied with the dentistry they have received	6	6	N/A	93.3%	93.2%	92.5%
% of Patients satisfied with the time they had to wait for an appointment	5	6	N/A	89.9%	88.1%	87.0%

^{*} This is based on patients treated on this contract for their most recent course of treatment.



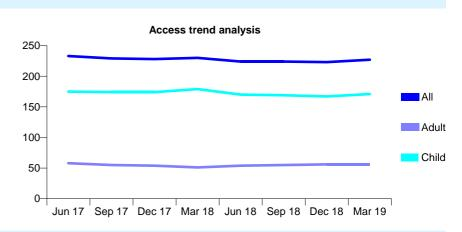
Q50 - Vital Signs At a Glance Contract Report for 999334/0001 - Year end March 2019

Name or company name	MR EO DUODU
Contract type name	GDS Contract
Purpose of contract	General and Orthodontic
Contract start date	01/04/2006
Contract end date	

18/19 Contracted general activity (UDA)	1,043
Carry forward general activity (UDA)	0
18/19 Contracted orthodontic activity (UOA)	154
Carry forward orthodontic activity (UOA)	0
Baseline contract value	£42,308.50

ACCESS*

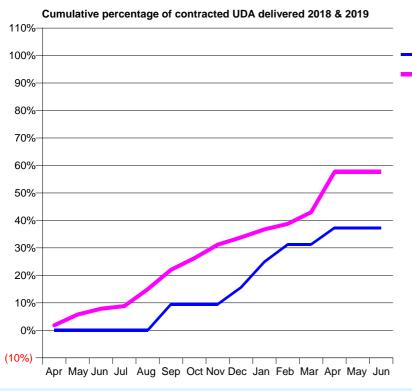
Patients seen in 24 months	Total	Change since previous quarter
Quarter ending March 2018	230	
Quarter ending June 2018	224	\
Quarter ending September 2018	224	\rightarrow
Quarter ending December 2018	223	\rightarrow
Quarter ending March 2019	227	\rightarrow
Variance since March 2018	(1.3%)	↓



2018

2019

ACTIVITY



Adjusted Scheduled Activity (UDA)				
Month	2018	2019		
April	0	19		
May	0	60		
June	0	82		
July	0	92		
August	0	156		
September	99	230		
October	99	274		
November	99	325		
December	163	353		
January	260	383		
February	326	404		
March	326	448		
April	389	601		
May	389	601		
June	389	601		

	Quantity	Base Number	Contract	AT	Region	England
% of FP17s for the same patient ID Re-attending within 3 months - Children	16	282	5.7%	9.5%	12.3%	11.8%
% of FP17s for the same patient ID Re-attending within 3 months - Adults	3	36	8.3%	12.9%	15.9%	15.7%
% of FP17s for the same patient ID Re-attending between 3 & 9 months - Children	204	282	72.3%	63.1%	60.2%	58.9%
% of FP17s for the same patient ID Re-attending between 3 & 9 months - Adults	18	36	50.0%	54.4%	53.0%	50.8%
% of FP17s for Band 1 Urgent Courses	0	313	0.0%	7.4%	9.1%	9.1%
% of FP17s Relating to Free Repair or Replacements	0	313	0.0%	0.9%	1.0%	0.8%
% of FP17s Relating to Continuations	8	313	2.6%	0.9%	1.0%	0.9%
% of Patients satisfied with the dentistry they have received	0	0	N/A	93.3%	93.2%	92.5%
% of Patients satisfied with the time they had to wait for an appointment	0	0	N/A	89.9%	88.1%	87.0%

^{*} This is based on patients treated on this contract for their most recent course of treatment.



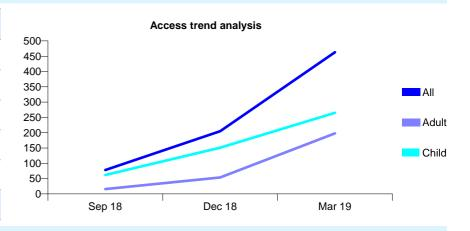
Q51 - Vital Signs At a Glance Contract Report for 100715/0000 - Year end March 2019

Name or company name	Pitsmoor Dental Health
Contract type name	GDS Contract
Purpose of contract	General
Contract start date	01/07/2018
Contract end date	31/03/2021

18/19 Contracted general activity (UDA)	2,010
Carry forward general activity (UDA)	0
18/19 Contracted orthodontic activity (UOA)	0
Carry forward orthodontic activity (UOA)	0
Baseline contract value	£56,883.00

ACCESS*

Patients seen in 24 months	Total	Change since previous quarter
Quarter ending March 2018	0	
Quarter ending June 2018	0	
Quarter ending September 2018	78	1
Quarter ending December 2018	205	1
Quarter ending March 2019	463	1
Variance since March 2018	N/A	



ACTIVITY



Cumulative percentage of contracted UDA delivered 2018 & 2019

Adjusted Scheduled Activity (UDA)				
Month	2018	2019		
April	0	0		
May	0	0		
June	0	0		
July	0	24		
August	0	85		
September	0	116		
October	0	236		
November	0	355		
December	0	423		
January	0	565		
February	0	745		
March	0	1,061		
April	0	1,241		
May	0	1,242		
June	0	1,242		

QUALITY

0%

(10%) -

	Quantity	Base Number	Contract	AT	Region	England
% of FP17s for the same patient ID Re-attending within 3 months - Children	5	299	1.7%	9.5%	12.3%	11.8%
% of FP17s for the same patient ID Re-attending within 3 months - Adults	5	177	2.8%	13.7%	15.9%	15.7%
% of FP17s for the same patient ID Re-attending between 3 & 9 months - Children	25	299	8.4%	60.7%	60.2%	58.9%
% of FP17s for the same patient ID Re-attending between 3 & 9 months - Adults	10	177	5.6%	54.1%	53.0%	50.8%
% of FP17s for Band 1 Urgent Courses	11	536	2.1%	7.5%	9.1%	9.1%
% of FP17s Relating to Free Repair or Replacements	0	536	0.0%	1.2%	1.0%	0.8%
% of FP17s Relating to Continuations	0	536	0.0%	1.1%	1.0%	0.9%
% of Patients satisfied with the dentistry they have received	0	0	N/A	94.4%	93.2%	92.5%
% of Patients satisfied with the time they had to wait for an appointment	0	0	N/A	86.1%	88.1%	87.0%

^{*} This is based on patients treated on this contract for their most recent course of treatment.

Apr May Jun Jul Aug Sep Oct Nov Dec Jan Feb Mar Apr May Jun



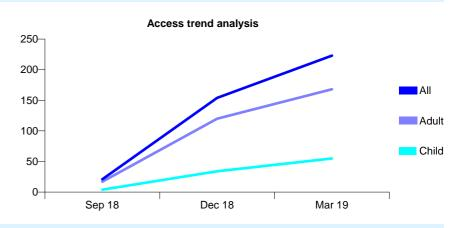
Q51 - Vital Signs At a Glance Contract Report for 100716/0000 - Year end March 2019

Name or company name	LWT Dental Care (Leppings Lane)
Contract type name	GDS Contract
Purpose of contract	General
Contract start date	01/07/2018
Contract end date	31/03/2021

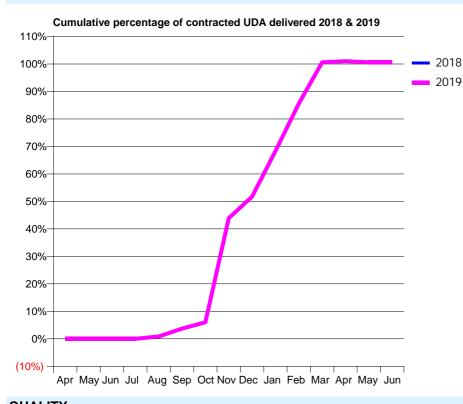
18/19 Contracted general activity (UDA)	745
Carry forward general activity (UDA)	0
18/19 Contracted orthodontic activity (UOA)	0
Carry forward orthodontic activity (UOA)	0
Baseline contract value	£21,090.00

ACCESS*

Patients seen in 24 months	Total	Change since previous quarter
Quarter ending March 2018	0	
Quarter ending June 2018	0	
Quarter ending September 2018	21	1
Quarter ending December 2018	154	1
Quarter ending March 2019	223	1
Variance since March 2018	N/A	



ACTIVITY



Adjusted Scheduled Activity (UDA)				
Month		2018	2019	
April		0	0	
May		0	0	
June		0	0	
July		0	0	
August		0	6	
September		0	28	
October		0	45	
November		0	327	
December		0	385	
January		0	509	
February		0	638	
March		0	750	
April		0	753	
May		0	750	
June	·	0	750	

QUALITY						
	Quantity	Base Number	Contract	AT	Region	England
% of FP17s for the same patient ID Re-attending within 3 months - Children	0	65	0.0%	9.5%	12.3%	11.8%
% of FP17s for the same patient ID Re-attending within 3 months - Adults	9	221	4.1%	13.7%	15.9%	15.7%
% of FP17s for the same patient ID Re-attending between 3 & 9 months - Children	5	65	7.7%	60.7%	60.2%	58.9%
% of FP17s for the same patient ID Re-attending between 3 & 9 months - Adults	12	221	5.4%	54.1%	53.0%	50.8%
% of FP17s for Band 1 Urgent Courses	28	288	9.7%	7.5%	9.1%	9.1%
% of FP17s Relating to Free Repair or Replacements	0	288	0.0%	1.2%	1.0%	0.8%
% of FP17s Relating to Continuations	1	288	0.3%	1.1%	1.0%	0.9%
% of Patients satisfied with the dentistry they have received	0	0	N/A	94.4%	93.2%	92.5%
% of Patients satisfied with the time they had to wait for an appointment	0	0	N/A	86.1%	88.1%	87.0%

^{*} This is based on patients treated on this contract for their most recent course of treatment.



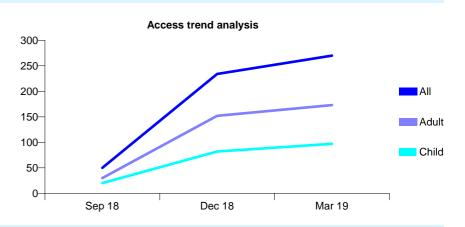
Q51 - Vital Signs At a Glance Contract Report for 100717/0000 - Year end March 2019

Name or company name	Genix Healthcare Ltd
Contract type name	GDS Contract
Purpose of contract	General
Contract start date	31/07/2018
Contract end date	31/03/2021

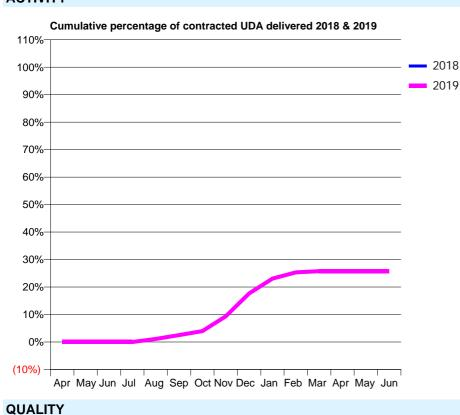
18/19 Contracted general activity (UDA)	2,549
Carry forward general activity (UDA)	0
18/19 Contracted orthodontic activity (UOA)	0
Carry forward orthodontic activity (UOA)	0
Baseline contract value	£72,136.70

ACCESS*

Patients seen in 24 months	Total	Change since previous quarter
Quarter ending March 2018	0	
Quarter ending June 2018	0	
Quarter ending September 2018	50	1
Quarter ending December 2018	234	1
Quarter ending March 2019	270	1
Variance since March 2018	N/A	



ACTIVITY



Adjusted Scheduled Activity (UDA)		
Month	2018	2019
April	0	0
May	0	0
June	0	0
July	0	0
August	0	28
September	0	64
October	0	101
November	0	238
December	0	450
January	0	588
February	0	645
March	0	656
April	0	656
May	0	656
June	0	656

	Quantity	Base Number	Contract	AT	Region	England
% of FP17s for the same patient ID Re-attending within 3 months - Children		118	0.0%	9.5%	12.3%	11.8%
% of FP17s for the same patient ID Re-attending within 3 months - Adults	4	227	1.8%	13.7%	15.9%	15.7%
% of FP17s for the same patient ID Re-attending between 3 & 9 months - Children	0	118	0.0%	60.7%	60.2%	58.9%
% of FP17s for the same patient ID Re-attending between 3 & 9 months - Adults	0	227	0.0%	54.1%	53.0%	50.8%
% of FP17s for Band 1 Urgent Courses	27	345	7.8%	7.5%	9.1%	9.1%
% of FP17s Relating to Free Repair or Replacements	1	345	0.3%	1.2%	1.0%	0.8%
% of FP17s Relating to Continuations	0	345	0.0%	1.1%	1.0%	0.9%
% of Patients satisfied with the dentistry they have received	0	0	N/A	94.4%	93.2%	92.5%
% of Patients satisfied with the time they had to wait for an appointment	0	0	N/A	86.1%	88.1%	87.0%

^{*} This is based on patients treated on this contract for their most recent course of treatment.



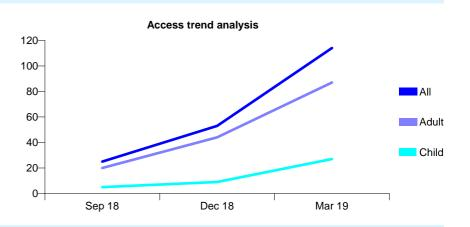
Q51 - Vital Signs At a Glance Contract Report for 100718/0000 - Year end March 2019

Name or company name	Thurcroft Dental Practice
Contract type name	GDS Contract
Purpose of contract	General
Contract start date	01/07/2018
Contract end date	31/03/2021

18/19 Contracted general activity (UDA)	338
Carry forward general activity (UDA)	0
18/19 Contracted orthodontic activity (UOA)	0
Carry forward orthodontic activity (UOA)	0
Baseline contract value	£9,552.00

ACCESS*

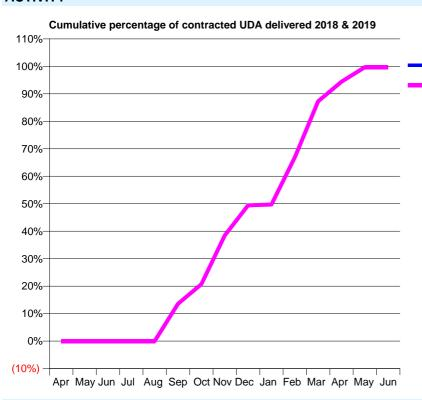
Patients seen in 24 months	Total	Change since previous quarter
Quarter ending March 2018	0	
Quarter ending June 2018	0	
Quarter ending September 2018	25	1
Quarter ending December 2018	53	1
Quarter ending March 2019	114	1
Variance since March 2018	N/A	



2018

2019

ACTIVITY



Adjusted Scheduled Activity (UDA)		
Month	2018	2019
April	0	0
May	0	0
June	0	0
July	0	0
August	0	0
September	0	46
October	0	70
November	0	130
December	0	167
January	0	168
February	0	226
March	0	295
April	0	319
May	0	337
June	0	337

QO/LETT						
	Quantity	Base Number	Contract	AT	Region	England
% of FP17s for the same patient ID Re-attending within 3 months - Children	0	27	0.0%	9.5%	12.3%	11.8%
% of FP17s for the same patient ID Re-attending within 3 months - Adults	1	87	1.1%	13.7%	15.9%	15.7%
% of FP17s for the same patient ID Re-attending between 3 & 9 months - Children	0	27	0.0%	60.7%	60.2%	58.9%
% of FP17s for the same patient ID Re-attending between 3 & 9 months - Adults	0	87	0.0%	54.1%	53.0%	50.8%
% of FP17s for Band 1 Urgent Courses	0	133	0.0%	7.5%	9.1%	9.1%
% of FP17s Relating to Free Repair or Replacements	0	133	0.0%	1.2%	1.0%	0.8%
% of FP17s Relating to Continuations	0	133	0.0%	1.1%	1.0%	0.9%
% of Patients satisfied with the dentistry they have received	0	0	N/A	94.4%	93.2%	92.5%
% of Patients satisfied with the time they had to wait for an appointment	0	0	N/A	86.1%	88.1%	87.0%

^{*} This is based on patients treated on this contract for their most recent course of treatment.



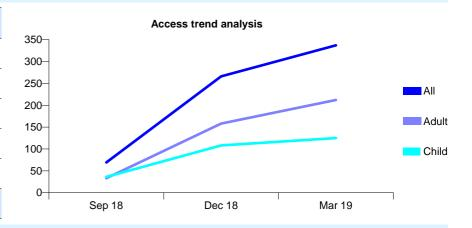
Q51 - Vital Signs At a Glance Contract Report for 100720/0000 - Year end March 2019

Name or company name	Dental Directions
Contract type name	GDS Contract
Purpose of contract	General
Contract start date	01/07/2018
Contract end date	31/03/2021

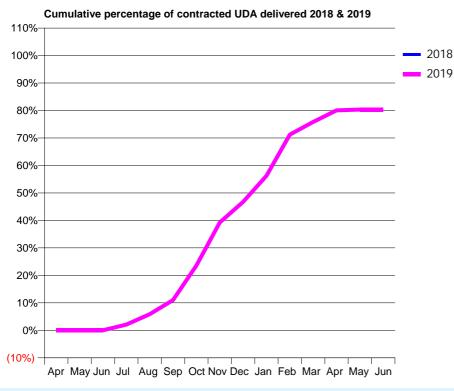
18/19 Contracted general activity (UDA)	1,328
Carry forward general activity (UDA)	0
18/19 Contracted orthodontic activity (UOA)	0
Carry forward orthodontic activity (UOA)	0
Baseline contract value	£37,582.40

ACCESS*

Patients seen in 24 months	Total	Change since previous quarter
Quarter ending March 2018	0	
Quarter ending June 2018	0	
Quarter ending September 2018	69	1
Quarter ending December 2018	266	1
Quarter ending March 2019	337	1
Variance since March 2018	N/A	



ACTIVITY



Adjusted Scheduled Activity (UDA)			
Month	2018	2019	
April	0	0	
May	0	0	
June	0	0	
July	0	28	
August	0	78	
September	0	146	
October	0	313	
November	0	521	
December	0	620	
January	0	747	
February	0	946	
March	0	1,007	
April	0	1,063	
May	0	1,067	
June	0	1,067	

	Quantity	Base Number	Contract	AT	Region	England
% of FP17s for the same patient ID Re-attending within 3 months - Children	3	162	1.9%	9.5%	12.3%	11.8%
% of FP17s for the same patient ID Re-attending within 3 months - Adults	13	262	5.0%	13.7%	15.9%	15.7%
% of FP17s for the same patient ID Re-attending between 3 & 9 months - Children	6	162	3.7%	60.7%	60.2%	58.9%
% of FP17s for the same patient ID Re-attending between 3 & 9 months - Adults	14	262	5.3%	54.1%	53.0%	50.8%
% of FP17s for Band 1 Urgent Courses	10	437	2.3%	7.5%	9.1%	9.1%
% of FP17s Relating to Free Repair or Replacements	4	437	0.9%	1.2%	1.0%	0.8%
% of FP17s Relating to Continuations	1	437	0.2%	1.1%	1.0%	0.9%
% of Patients satisfied with the dentistry they have received	0	0	N/A	94.4%	93.2%	92.5%
% of Patients satisfied with the time they had to wait for an appointment	0	0	N/A	86.1%	88.1%	87.0%

^{*} This is based on patients treated on this contract for their most recent course of treatment.



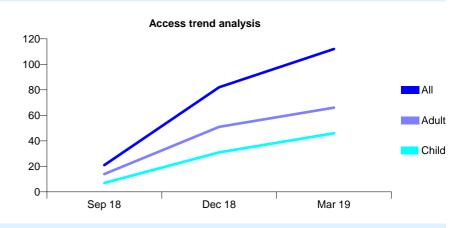
Q51 - Vital Signs At a Glance Contract Report for 100721/0000 - Year end March 2019

Name or company name	Prime Dental Care Limited
Contract type name	GDS Contract
Purpose of contract	General
Contract start date	01/07/2018
Contract end date	31/03/2021

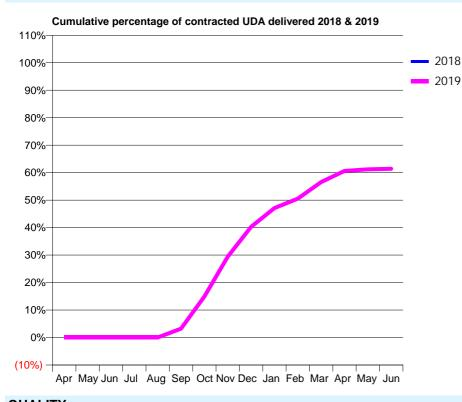
18/19 Contracted general activity (UDA)	497
Carry forward general activity (UDA)	0
18/19 Contracted orthodontic activity (UOA)	0
Carry forward orthodontic activity (UOA)	0
Baseline contract value	£14,047.00

ACCESS*

Patients seen in 24 months	Total	Change since previous quarter
Quarter ending March 2018	0	
Quarter ending June 2018	0	
Quarter ending September 2018	21	1
Quarter ending December 2018	82	1
Quarter ending March 2019	112	1
Variance since March 2018	N/A	



ACTIVITY



Adjusted Scheduled Activity (UDA			
Month	2018	2019	
April	0	0	
May	0	0	
June	0	0	
July	0	0	
August	0	0	
September	0	16	
October	0	74	
November	0	146	
December	0	200	
January	0	234	
February	0	251	
March	0	281	
April	0	301	
May	0	304	
June	0	305	

QUALITY						
	Quantity	Base Number	Contract	AT	Region	England
% of FP17s for the same patient ID Re-attending within 3 months - Children	0	46	0.0%	9.5%	12.3%	11.8%
% of FP17s for the same patient ID Re-attending within 3 months - Adults	2	76	2.6%	13.7%	15.9%	15.7%
% of FP17s for the same patient ID Re-attending between 3 & 9 months - Children	1	46	2.2%	60.7%	60.2%	58.9%
% of FP17s for the same patient ID Re-attending between 3 & 9 months - Adults	0	76	0.0%	54.1%	53.0%	50.8%
% of FP17s for Band 1 Urgent Courses	1	136	0.7%	7.5%	9.1%	9.1%
% of FP17s Relating to Free Repair or Replacements	0	136	0.0%	1.2%	1.0%	0.8%
% of FP17s Relating to Continuations	1	136	0.7%	1.1%	1.0%	0.9%
% of Patients satisfied with the dentistry they have received	0	0	N/A	94.4%	93.2%	92.5%
% of Patients satisfied with the time they had to wait for an appointment	0	0	N/A	86.1%	88.1%	87.0%

^{*} This is based on patients treated on this contract for their most recent course of treatment.



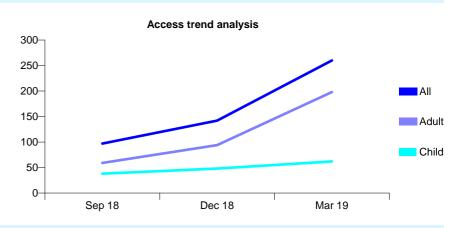
Q51 - Vital Signs At a Glance Contract Report for 100722/0000 - Year end March 2019

Name or company name	Anderson & Broadberry Dental Care
Contract type name	GDS Contract
Purpose of contract	General
Contract start date	01/07/2018
Contract end date	31/03/2021

18/19 Contracted general activity (UDA)	1,500
Carry forward general activity (UDA)	0
18/19 Contracted orthodontic activity (UOA)	0
Carry forward orthodontic activity (UOA)	0
Baseline contract value	£42,450.00

ACCESS*

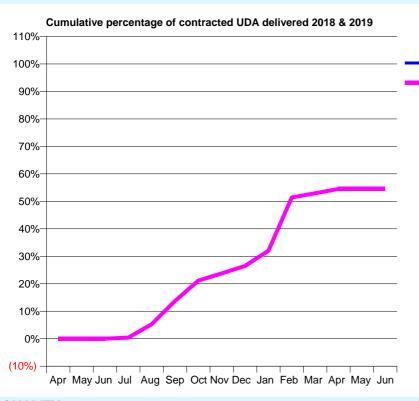
Patients seen in 24 months	Total	Change since previous quarter
Quarter ending March 2018	0	
Quarter ending June 2018	0	
Quarter ending September 2018	97	1
Quarter ending December 2018	142	1
Quarter ending March 2019	260	1
Variance since March 2018	N/A	



2018

2019

ACTIVITY



	Adjusted Scheduled Activity (UDA)		
Month		2018	2019
April		0	0
May		0	0
June		0	0
July		0	6
August		0	79
September		0	206
October		0	317
November		0	356
December		0	397
January		0	480
February		0	771
March		0	794
April		0	817
May		0	817
June		0	817

QUALITY

	Quantity	Base Number	Contract	AT	Region	England
% of FP17s for the same patient ID Re-attending within 3 months - Children	0	87	0.0%	9.5%	12.3%	11.8%
% of FP17s for the same patient ID Re-attending within 3 months - Adults	2	231	0.9%	13.7%	15.9%	15.7%
% of FP17s for the same patient ID Re-attending between 3 & 9 months - Children	3	87	3.4%	60.7%	60.2%	58.9%
% of FP17s for the same patient ID Re-attending between 3 & 9 months - Adults	1	231	0.4%	54.1%	53.0%	50.8%
% of FP17s for Band 1 Urgent Courses	11	327	3.4%	7.5%	9.1%	9.1%
% of FP17s Relating to Free Repair or Replacements	4	327	1.2%	1.2%	1.0%	0.8%
% of FP17s Relating to Continuations	0	327	0.0%	1.1%	1.0%	0.9%
% of Patients satisfied with the dentistry they have received	0	0	N/A	94.4%	93.2%	92.5%
% of Patients satisfied with the time they had to wait for an appointment	0	0	N/A	86.1%	88.1%	87.0%

^{*} This is based on patients treated on this contract for their most recent course of treatment.



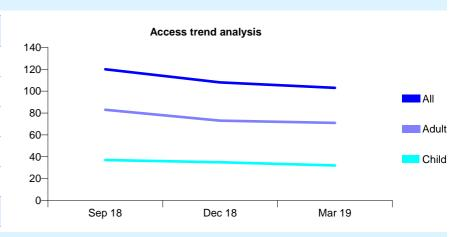
Q51 - Vital Signs At a Glance Contract Report for 100723/0000 - Year end March 2019

Name or company name	MISS F ARDABILI
Contract type name	GDS Contract
Purpose of contract	General
Contract start date	01/07/2018
Contract end date	31/03/2021

18/19 Contracted general activity (UDA)	1,044
Carry forward general activity (UDA)	0
18/19 Contracted orthodontic activity (UOA)	0
Carry forward orthodontic activity (UOA)	0
Baseline contract value	£29,545.20

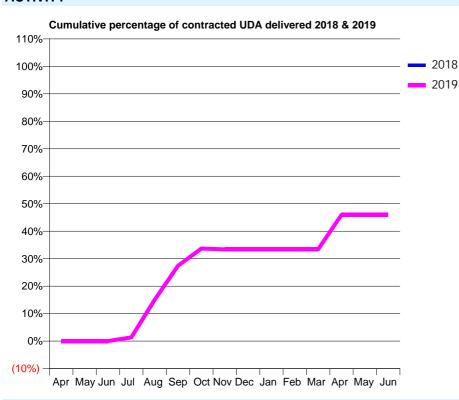
ACCESS*

Patients seen in 24 months	Total	Change since previous quarter
Quarter ending March 2018	0	
Quarter ending June 2018	0	
Quarter ending September 2018	120	1
Quarter ending December 2018	108	1
Quarter ending March 2019	103	1
Variance since March 2018	N/A	



2018

ACTIVITY



Adjusted Scheduled Activity (UDA)			
Month	2018	2019	
April	0	0	
May	0	0	
June	0	0	
July	0	14	
August	0	157	
September	0	286	
October	0	352	
November	0	349	
December	0	349	
January	0	349	
February	0	349	
March	0	349	
April	0	480	
May	0	480	
June	0	480	

QUALITY

QO/LETT						
	Quantity	Base Number	Contract	AT	Region	England
% of FP17s for the same patient ID Re-attending within 3 months - Children	0	37	0.0%	9.5%	12.3%	11.8%
% of FP17s for the same patient ID Re-attending within 3 months - Adults	0	84	0.0%	13.7%	15.9%	15.7%
% of FP17s for the same patient ID Re-attending between 3 & 9 months - Children	0	37	0.0%	60.7%	60.2%	58.9%
% of FP17s for the same patient ID Re-attending between 3 & 9 months - Adults	0	84	0.0%	54.1%	53.0%	50.8%
% of FP17s for Band 1 Urgent Courses	3	159	1.9%	7.5%	9.1%	9.1%
% of FP17s Relating to Free Repair or Replacements	0	159	0.0%	1.2%	1.0%	0.8%
% of FP17s Relating to Continuations	0	159	0.0%	1.1%	1.0%	0.9%
% of Patients satisfied with the dentistry they have received	0	0	N/A	94.4%	93.2%	92.5%
% of Patients satisfied with the time they had to wait for an appointment	0	0	N/A	86.1%	88.1%	87.0%

^{*} This is based on patients treated on this contract for their most recent course of treatment.



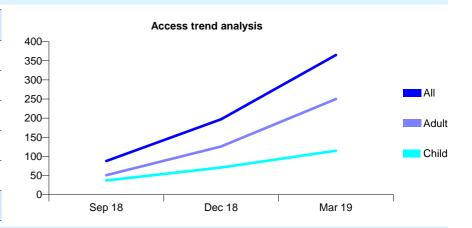
Q51 - Vital Signs At a Glance Contract Report for 100726/0000 - Year end March 2019

Name or company name	Pawson Dental Partnership	
Contract type name	GDS Contract	
Purpose of contract	General	
Contract start date	01/07/2018	
Contract end date	31/03/2021	

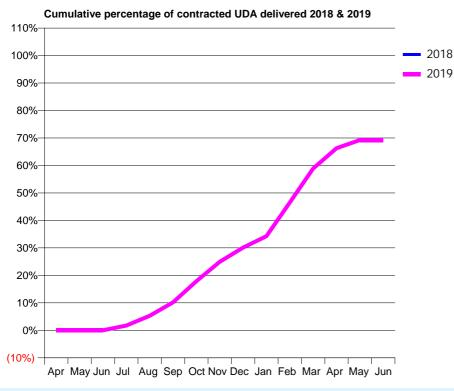
18/19 Contracted general activity (UDA)	2,425
Carry forward general activity (UDA)	0
18/19 Contracted orthodontic activity (UOA)	0
Carry forward orthodontic activity (UOA)	0
Baseline contract value	£68,627.50

ACCESS*

Patients seen in 24 months	Total	Change since previous quarter
Quarter ending March 2018	0	
Quarter ending June 2018	0	
Quarter ending September 2018	88	1
Quarter ending December 2018	197	1
Quarter ending March 2019	365	1
Variance since March 2018	N/A	



ACTIVITY



Adjusted Scheduled Activity (UDA)				
Month	2018	3 :	2019	
April	()	0	
May	()	0	
June	()	0	
July	()	42	
August	()	128	
September	()	247	
October	()	433	
November	()	605	
December	()	730	
January	()	831	
February	() 1	,128	
March	() 1	,428	
April	() 1	,607	
May	() 1	,679	
June	() 1	,679	

	Quantity	Base Number	Contract	AT	Region	England
% of FP17s for the same patient ID Re-attending within 3 months - Children	5	135	3.7%	9.5%	12.3%	11.8%
% of FP17s for the same patient ID Re-attending within 3 months - Adults	22	326	6.7%	13.7%	15.9%	15.7%
% of FP17s for the same patient ID Re-attending between 3 & 9 months - Children	3	135	2.2%	60.7%	60.2%	58.9%
% of FP17s for the same patient ID Re-attending between 3 & 9 months - Adults	10	326	3.1%	54.1%	53.0%	50.8%
% of FP17s for Band 1 Urgent Courses	46	536	8.6%	7.5%	9.1%	9.1%
% of FP17s Relating to Free Repair or Replacements	13	536	2.4%	1.2%	1.0%	0.8%
% of FP17s Relating to Continuations	1	536	0.2%	1.1%	1.0%	0.9%
% of Patients satisfied with the dentistry they have received	0	0	N/A	94.4%	93.2%	92.5%
% of Patients satisfied with the time they had to wait for an appointment	0	0	N/A	86.1%	88.1%	87.0%

^{*} This is based on patients treated on this contract for their most recent course of treatment.



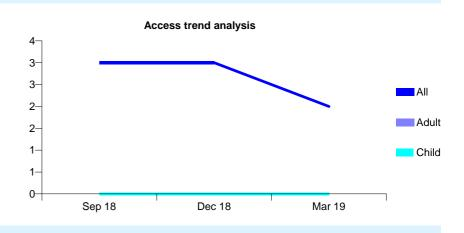
Q51 - Vital Signs At a Glance Contract Report for 100728/0000 - Year end March 2019

Name or company name	Wensley & Wright
Contract type name	GDS Contract
Purpose of contract	General
Contract start date	01/07/2018
Contract end date	31/03/2021

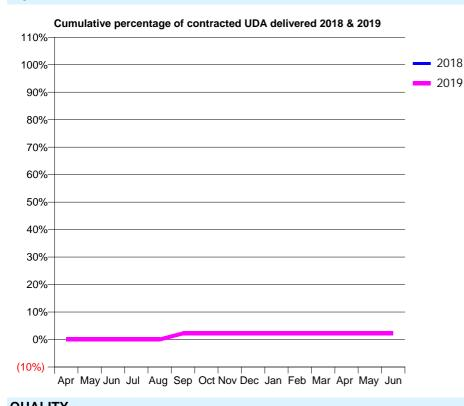
18/19 Contracted general activity (UDA)	722
Carry forward general activity (UDA)	0
18/19 Contracted orthodontic activity (UOA)	0
Carry forward orthodontic activity (UOA)	0
Baseline contract value	£20,431.00

ACCESS*

Patients seen in 24 months	Total	Change since previous quarter
Quarter ending March 2018	0	
Quarter ending June 2018	0	
Quarter ending September 2018	3	1
Quarter ending December 2018	3	\rightarrow
Quarter ending March 2019	2	1
Variance since March 2018	N/A	



ACTIVITY



	Adjusted Scheduled Activi	ity (UDA)
Month	2018	2019
April	0	0
May	0	0
June	0	0
July	0	0
August	0	0
September	0	16
October	0	16
November	0	16
December	0	16
January	0	16
February	0	16
March	0	16
April	0	16
May	0	16
June	0	16

QUALITY						
	Quantity	Base Number	Contract	AT	Region	England
% of FP17s for the same patient ID Re-attending within 3 months - Children	0	0	N/A	9.5%	12.3%	11.8%
% of FP17s for the same patient ID Re-attending within 3 months - Adults	0	3	0.0%	13.7%	15.9%	15.7%
% of FP17s for the same patient ID Re-attending between 3 & 9 months - Children	0	0	N/A	60.7%	60.2%	58.9%
% of FP17s for the same patient ID Re-attending between 3 & 9 months - Adults	0	3	0.0%	54.1%	53.0%	50.8%
% of FP17s for Band 1 Urgent Courses	0	3	0.0%	7.5%	9.1%	9.1%
% of FP17s Relating to Free Repair or Replacements	0	3	0.0%	1.2%	1.0%	0.8%
% of FP17s Relating to Continuations	0	3	0.0%	1.1%	1.0%	0.9%
% of Patients satisfied with the dentistry they have received	0	0	N/A	94.4%	93.2%	92.5%
% of Patients satisfied with the time they had to wait for an appointment	0	0	N/A	86.1%	88.1%	87.0%

^{*} This is based on patients treated on this contract for their most recent course of treatment.



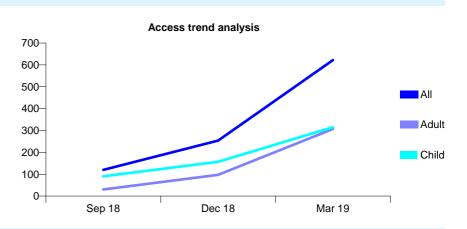
Q51 - Vital Signs At a Glance Contract Report for 100729/0000 - Year end March 2019

Name or company name	Adrian Vasile
Contract type name	GDS Contract
Purpose of contract	General
Contract start date	01/07/2018
Contract end date	31/03/2021

18/19 Contracted general activity (UDA)	1,766
Carry forward general activity (UDA)	0
18/19 Contracted orthodontic activity (UOA)	0
Carry forward orthodontic activity (UOA)	0
Baseline contract value	£49,977.80

ACCESS*

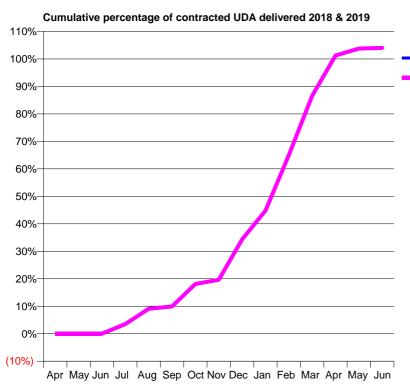
Patients seen in 24 months	Total	Change since previous quarter
Quarter ending March 2018	0	
Quarter ending June 2018	0	
Quarter ending September 2018	120	1
Quarter ending December 2018	254	1
Quarter ending March 2019	622	1
Variance since March 2018	N/A	



2018

2019

ACTIVITY



	Adjusted Sched	uled Activity	(UDA)
Month	201	8	2019
April		0	0
May		0	0
June		0	0
July		0	62
August		0	160
September		0	175
October		0	319
November		0	346
December		0	606
January		0	791
February		0	1,147
March	1	0	1,528
April		0	1,788
May		0	1,833
June	1	0	1,837
	-		

QUALITY

QO/LETT						
	Quantity	Base Number	Contract	AT	Region	England
% of FP17s for the same patient ID Re-attending within 3 months - Children	4	356	1.1%	9.5%	12.3%	11.8%
% of FP17s for the same patient ID Re-attending within 3 months - Adults	11	296	3.7%	13.7%	15.9%	15.7%
% of FP17s for the same patient ID Re-attending between 3 & 9 months - Children	37	356	10.4%	60.7%	60.2%	58.9%
% of FP17s for the same patient ID Re-attending between 3 & 9 months - Adults	9	296	3.0%	54.1%	53.0%	50.8%
% of FP17s for Band 1 Urgent Courses	21	778	2.7%	7.5%	9.1%	9.1%
% of FP17s Relating to Free Repair or Replacements	0	778	0.0%	1.2%	1.0%	0.8%
% of FP17s Relating to Continuations	0	778	0.0%	1.1%	1.0%	0.9%
% of Patients satisfied with the dentistry they have received	0	0	N/A	94.4%	93.2%	92.5%
% of Patients satisfied with the time they had to wait for an appointment	0	0	N/A	86.1%	88.1%	87.0%

^{*} This is based on patients treated on this contract for their most recent course of treatment.



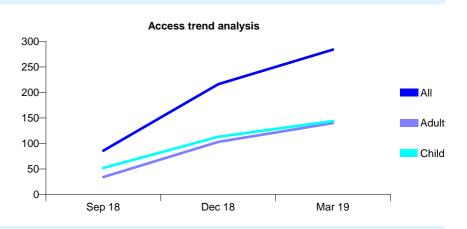
Q51 - Vital Signs At a Glance Contract Report for 100730/0000 - Year end March 2019

Name or company name	Parson Cross Dental Surgery
Contract type name	GDS Contract
Purpose of contract	General
Contract start date	01/07/2018
Contract end date	31/03/2021

18/19 Contracted general activity (UDA)	799
Carry forward general activity (UDA)	0
18/19 Contracted orthodontic activity (UOA)	0
Carry forward orthodontic activity (UOA)	0
Baseline contract value	£22,600.00

ACCESS*

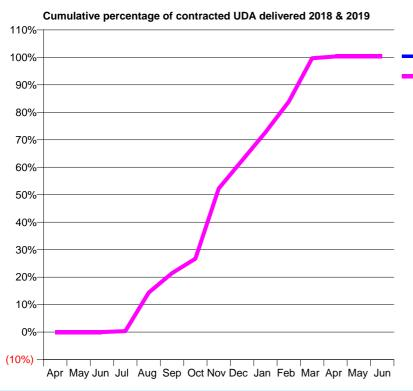
Patients seen in 24 months	Total	Change since previous quarter
Quarter ending March 2018	0	
Quarter ending June 2018	0	
Quarter ending September 2018	86	<u> </u>
Quarter ending December 2018	216	1
Quarter ending March 2019	284	1
Variance since March 2018	N/A	



2018

2019

ACTIVITY



	Adjusted Scheduled Activi	ty (UDA)
Month	2018	2019
April	0	0
May	0	0
June	0	0
July	0	3
August	0	115
September	0	171
October	0	214
November	0	418
December	0	499
January	0	581
February	0	670
March	0	796
April	0	801
May	0	801
June	0	801

QO/LLITT						
	Quantity	Base Number	Contract	AT	Region	England
% of FP17s for the same patient ID Re-attending within 3 months - Children	1	200	0.5%	9.5%	12.3%	11.8%
% of FP17s for the same patient ID Re-attending within 3 months - Adults	2	185	1.1%	13.7%	15.9%	15.7%
% of FP17s for the same patient ID Re-attending between 3 & 9 months - Children	9	200	4.5%	60.7%	60.2%	58.9%
% of FP17s for the same patient ID Re-attending between 3 & 9 months - Adults	6	185	3.2%	54.1%	53.0%	50.8%
% of FP17s for Band 1 Urgent Courses	37	388	9.5%	7.5%	9.1%	9.1%
% of FP17s Relating to Free Repair or Replacements	0	388	0.0%	1.2%	1.0%	0.8%
% of FP17s Relating to Continuations	1	388	0.3%	1.1%	1.0%	0.9%
% of Patients satisfied with the dentistry they have received	0	0	N/A	94.4%	93.2%	92.5%
% of Patients satisfied with the time they had to wait for an appointment	0	0	N/A	86.1%	88.1%	87.0%

^{*} This is based on patients treated on this contract for their most recent course of treatment.



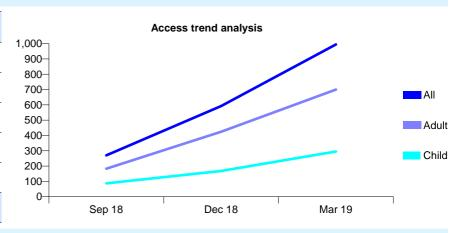
Q51 - Vital Signs At a Glance Contract Report for 100739/0000 - Year end March 2019

Name or company name	Arif & Razzaq Dental Surgery
Contract type name	GDS Contract
Purpose of contract	General
Contract start date	01/07/2018
Contract end date	31/03/2021

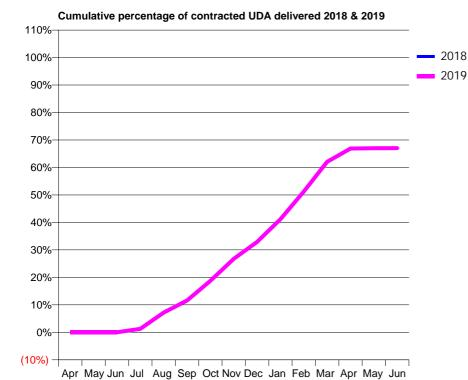
18/19 Contracted general activity (UDA)	4,312
Carry forward general activity (UDA)	0
18/19 Contracted orthodontic activity (UOA)	0
Carry forward orthodontic activity (UOA)	0
Baseline contract value	£122,029.60

ACCESS*

Patients seen in 24 months	Total	Change since previous quarter
Quarter ending March 2018	0	
Quarter ending June 2018	0	
Quarter ending September 2018	270	1
Quarter ending December 2018	592	1
Quarter ending March 2019	995	1
Variance since March 2018	N/A	



ACTIVITY



Adjusted Scheduled Activity (UDA)			
Month	2018	2019	
April	0	0	
May	0	0	
June	0	0	
July	0	55	
August	0	310	
September	0	500	
October	0	809	
November	0	1,154	
December	0	1,418	
January	0	1,775	
February	0	2,209	
March	0	2,675	
April	0	2,884	
May	0	2,888	
June	0	2,889	

	Quantity	Base Number	Contract	AT	Region	England
% of FP17s for the same patient ID Re-attending within 3 months - Children	20	361	5.5%	9.5%	12.3%	11.8%
% of FP17s for the same patient ID Re-attending within 3 months - Adults	79	861	9.2%	13.7%	15.9%	15.7%
% of FP17s for the same patient ID Re-attending between 3 & 9 months - Children	49	361	13.6%	60.7%	60.2%	58.9%
% of FP17s for the same patient ID Re-attending between 3 & 9 months - Adults	110	861	12.8%	54.1%	53.0%	50.8%
% of FP17s for Band 1 Urgent Courses	31	1,333	2.3%	7.5%	9.1%	9.1%
% of FP17s Relating to Free Repair or Replacements	5	1,333	0.4%	1.2%	1.0%	0.8%
% of FP17s Relating to Continuations	12	1,333	0.9%	1.1%	1.0%	0.9%
% of Patients satisfied with the dentistry they have received	1	1	N/A	94.4%	93.2%	92.5%
% of Patients satisfied with the time they had to wait for an appointment	1	1	N/A	86.1%	88.1%	87.0%

^{*} This is based on patients treated on this contract for their most recent course of treatment.



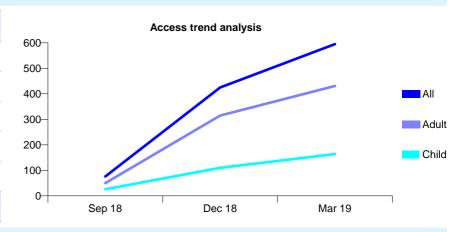
Q51 - Vital Signs At a Glance Contract Report for 100740/0000 - Year end March 2019

Name or company name	Bramley Dental Practice
Contract type name	GDS Contract
Purpose of contract	General
Contract start date	01/07/2018
Contract end date	31/03/2021

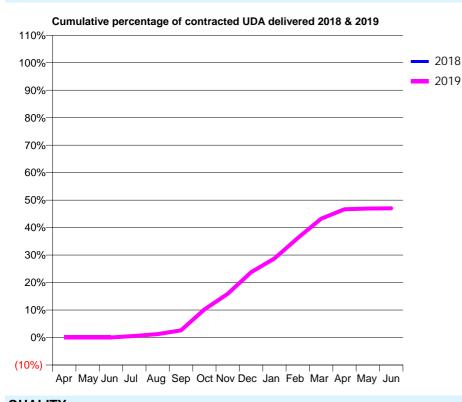
18/19 Contracted general activity (UDA)	3,534
Carry forward general activity (UDA)	0
18/19 Contracted orthodontic activity (UOA)	0
Carry forward orthodontic activity (UOA)	0
Baseline contract value	£100,032.00

ACCESS*

Patients seen in 24 months	Total	Change since previous quarter
Quarter ending March 2018	0	
Quarter ending June 2018	0	
Quarter ending September 2018	76	1
Quarter ending December 2018	425	1
Quarter ending March 2019	595	1
Variance since March 2018	N/A	



ACTIVITY



Adjusted Scheduled Activity (UDA)			
Month	2018	2019	
April	0	0	
May	0	0	
June	0	0	
July	0	20	
August	0	44	
September	0	92	
October	0	361	
November	0	563	
December	0	839	
January	0	1,017	
February	0	1,280	
March	0	1,528	
April	0	1,650	
May	0	1,659	
June	0	1,662	

QUALITY						
	Quantity	Base Number	Contract	AT	Region	England
% of FP17s for the same patient ID Re-attending within 3 months - Children	4	179	2.2%	9.5%	12.3%	11.8%
% of FP17s for the same patient ID Re-attending within 3 months - Adults	20	502	4.0%	13.7%	15.9%	15.7%
% of FP17s for the same patient ID Re-attending between 3 & 9 months - Children	12	179	6.7%	60.7%	60.2%	58.9%
% of FP17s for the same patient ID Re-attending between 3 & 9 months - Adults	30	502	6.0%	54.1%	53.0%	50.8%
% of FP17s for Band 1 Urgent Courses	14	739	1.9%	7.5%	9.1%	9.1%
% of FP17s Relating to Free Repair or Replacements	3	739	0.4%	1.2%	1.0%	0.8%
% of FP17s Relating to Continuations	3	739	0.4%	1.1%	1.0%	0.9%
% of Patients satisfied with the dentistry they have received	1	1	N/A	94.4%	93.2%	92.5%
% of Patients satisfied with the time they had to wait for an appointment	1	1	N/A	86.1%	88.1%	87.0%

^{*} This is based on patients treated on this contract for their most recent course of treatment.



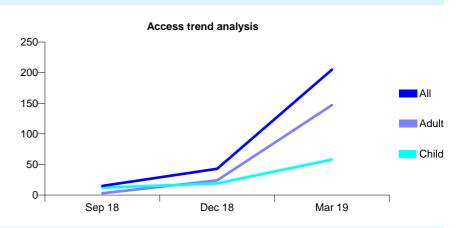
Q51 - Vital Signs At a Glance Contract Report for 100741/0000 - Year end March 2019

Name or company name	Swinton Dental Practice
Contract type name	GDS Contract
Purpose of contract	General
Contract start date	01/07/2018
Contract end date	31/03/2021

18/19 Contracted general activity (UDA)	6,026
Carry forward general activity (UDA)	0
18/19 Contracted orthodontic activity (UOA)	0
Carry forward orthodontic activity (UOA)	0
Baseline contract value	£170,535.80

ACCESS*

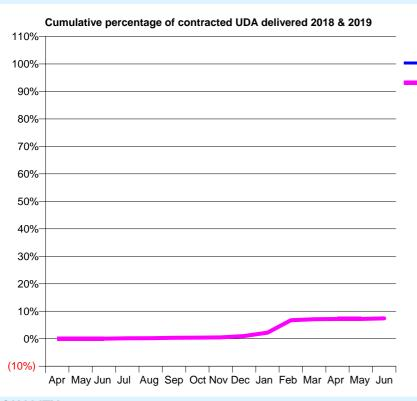
Patients seen in 24 months	Total	Change since previous quarter
Quarter ending March 2018	0	
Quarter ending June 2018	0	·
Quarter ending September 2018	15	1
Quarter ending December 2018	43	1
Quarter ending March 2019	205	1
Variance since March 2018	N/A	



2018

2019

ACTIVITY



Adjusted Scheduled Activity (UDA			tivity (UDA)
Month		2018	2019
April		0	0
May		0	0
June		0	0
July		0	9
August		0	13
September		0	21
October		0	24
November		0	29
December		0	59
January		0	132
February		0	405
March		0	428
April		0	432
May		0	432
June		0	447

QUALITY

	Quantity	Base Number	Contract	AT	Region	England
% of FP17s for the same patient ID Re-attending within 3 months - Children	0	66	0.0%	9.5%	12.3%	11.8%
% of FP17s for the same patient ID Re-attending within 3 months - Adults	1	155	0.6%	13.7%	15.9%	15.7%
% of FP17s for the same patient ID Re-attending between 3 & 9 months - Children	3	66	4.5%	60.7%	60.2%	58.9%
% of FP17s for the same patient ID Re-attending between 3 & 9 months - Adults	0	155	0.0%	54.1%	53.0%	50.8%
% of FP17s for Band 1 Urgent Courses	6	225	2.7%	7.5%	9.1%	9.1%
% of FP17s Relating to Free Repair or Replacements	1	225	0.4%	1.2%	1.0%	0.8%
% of FP17s Relating to Continuations	0	225	0.0%	1.1%	1.0%	0.9%
% of Patients satisfied with the dentistry they have received	0	0	N/A	94.4%	93.2%	92.5%
% of Patients satisfied with the time they had to wait for an appointment	0	0	N/A	86.1%	88.1%	87.0%

^{*} This is based on patients treated on this contract for their most recent course of treatment.




Q51 - Vital Signs At a Glance Contract Report for 100742/0000 - Year end March 2019

Name or company name	Norfolk Park Family Dental Centre
Contract type name	GDS Contract
Purpose of contract	General
Contract start date	01/07/2018
Contract end date	31/03/2021

18/19 Contracted general activity (UDA)	65
Carry forward general activity (UDA)	0
18/19 Contracted orthodontic activity (UOA)	0
Carry forward orthodontic activity (UOA)	0
Baseline contract value	£1,821.00

ACCESS*

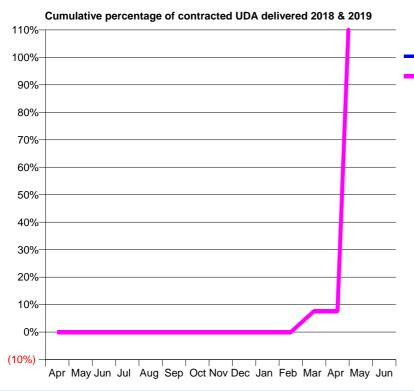
Patients seen in 24 months	Total	Change since previous quarter
Quarter ending March 2018	0	
Quarter ending June 2018	0	
Quarter ending September 2018	0	
Quarter ending December 2018	0	
Quarter ending March 2019	18	
Variance since March 2018	N/A	



2018

2019

ACTIVITY



	Adjusted Scheduled Activity	ty (UDA)
Month	2018	2019
April	0	0
May	0	0
June	0	0
July	0	0
August	0	0
September	0	0
October	0	0
November	0	0
December	0	0
January	0	0
February	0	0
March	0	5
April	0	5
May	0	148
June	0	148

QO/LETT						
	Quantity	Base Number	Contract	AT	Region	England
% of FP17s for the same patient ID Re-attending within 3 months - Children	0	2	0.0%	9.5%	12.3%	11.8%
% of FP17s for the same patient ID Re-attending within 3 months - Adults	0	13	0.0%	13.7%	15.9%	15.7%
% of FP17s for the same patient ID Re-attending between 3 & 9 months - Children	0	2	0.0%	60.7%	60.2%	58.9%
% of FP17s for the same patient ID Re-attending between 3 & 9 months - Adults	0	13	0.0%	54.1%	53.0%	50.8%
% of FP17s for Band 1 Urgent Courses	5	49	10.2%	7.5%	9.1%	9.1%
% of FP17s Relating to Free Repair or Replacements	1	49	2.0%	1.2%	1.0%	0.8%
% of FP17s Relating to Continuations	0	49	0.0%	1.1%	1.0%	0.9%
% of Patients satisfied with the dentistry they have received	0	0	N/A	94.4%	93.2%	92.5%
% of Patients satisfied with the time they had to wait for an appointment	0	0	N/A	86.1%	88.1%	87.0%

^{*} This is based on patients treated on this contract for their most recent course of treatment.



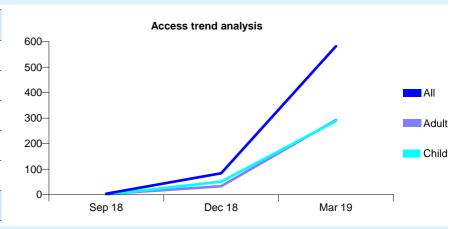
Q51 - Vital Signs At a Glance Contract Report for 100743/0000 - Year end March 2019

Name or company name	Al-Kufaishi and Hanji Partnership
Contract type name	GDS Contract
Purpose of contract	General
Contract start date	01/07/2018
Contract end date	31/03/2021

18/19 Contracted general activity (UDA)	1,034
Carry forward general activity (UDA)	0
18/19 Contracted orthodontic activity (UOA)	0
Carry forward orthodontic activity (UOA)	0
Baseline contract value	£29,262.20

ACCESS*

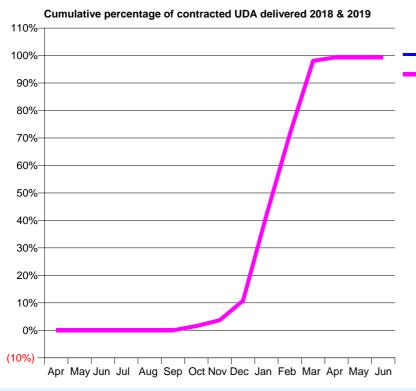
Patients seen in 24 months	Total	Change since previous quarter
Quarter ending March 2018	0	
Quarter ending June 2018	0	
Quarter ending September 2018	4	1
Quarter ending December 2018	84	1
Quarter ending March 2019	582	1
Variance since March 2018	N/A	



2018

2019

ACTIVITY



Adjusted Scheduled Activity (UDA)		
Month	2018	2019
April	0	0
May	0	0
June	0	0
July	0	0
August	0	0
September	0	0
October	0	16
November	0	38
December	0	112
January	0	433
February	0	738
March	0	1,014
April	0	1,028
May	0	1,028
June	0	1,028

	Quantity	Base Number	Contract	AT	Region	England
% of FP17s for the same patient ID Re-attending within 3 months - Children	4	297	1.3%	9.5%	12.3%	11.8%
% of FP17s for the same patient ID Re-attending within 3 months - Adults	1	308	0.3%	13.7%	15.9%	15.7%
% of FP17s for the same patient ID Re-attending between 3 & 9 months - Children	6	297	2.0%	60.7%	60.2%	58.9%
% of FP17s for the same patient ID Re-attending between 3 & 9 months - Adults	0	308	0.0%	54.1%	53.0%	50.8%
% of FP17s for Band 1 Urgent Courses	25	615	4.1%	7.5%	9.1%	9.1%
% of FP17s Relating to Free Repair or Replacements	0	615	0.0%	1.2%	1.0%	0.8%
% of FP17s Relating to Continuations	0	615	0.0%	1.1%	1.0%	0.9%
% of Patients satisfied with the dentistry they have received	0	0	N/A	94.4%	93.2%	92.5%
% of Patients satisfied with the time they had to wait for an appointment	0	0	N/A	86.1%	88.1%	87.0%

^{*} This is based on patients treated on this contract for their most recent course of treatment.



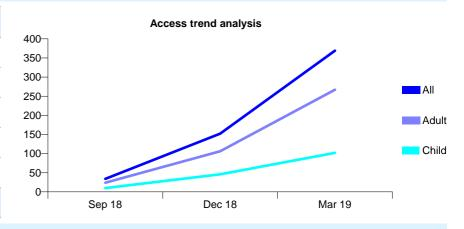
Q51 - Vital Signs At a Glance Contract Report for 100745/0000 - Year end March 2019

Name or company name	MR SI HODGSON
Contract type name	GDS Contract
Purpose of contract	General
Contract start date	01/07/2018
Contract end date	31/03/2021

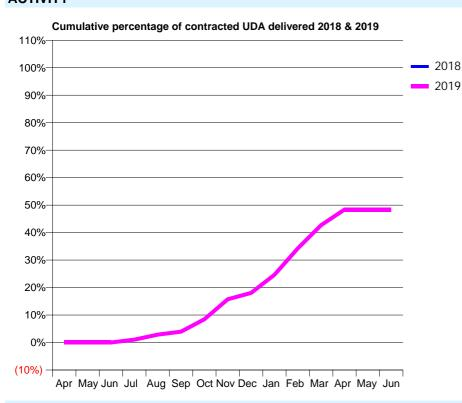
18/19 Contracted general activity (UDA)	2,338
Carry forward general activity (UDA)	0
18/19 Contracted orthodontic activity (UOA)	0
Carry forward orthodontic activity (UOA)	0
Baseline contract value	£66,165.40

ACCESS*

Patients seen in 24 months	Total	Change since previous quarter
Quarter ending March 2018	0	
Quarter ending June 2018	0	
Quarter ending September 2018	34	1
Quarter ending December 2018	152	1
Quarter ending March 2019	369	1
Variance since March 2018	N/A	



ACTIVITY



Adjusted Scheduled Activity (UDA			
Month	2018	2019	
April	0	0	
May	0	0	
June	0	0	
July	0	24	
August	0	67	
September	0	92	
October	0	198	
November	0	368	
December	0	422	
January	0	576	
February	0	801	
March	0	998	
April	0	1,132	
May	0	1,132	
June	0	1,132	

QUALITY						
	Quantity	Base Number	Contract	AT	Region	England
% of FP17s for the same patient ID Re-attending within 3 months - Children	7	98	7.1%	9.5%	12.3%	11.8%
% of FP17s for the same patient ID Re-attending within 3 months - Adults	8	245	3.3%	13.7%	15.9%	15.7%
% of FP17s for the same patient ID Re-attending between 3 & 9 months - Children	2	98	2.0%	60.7%	60.2%	58.9%
% of FP17s for the same patient ID Re-attending between 3 & 9 months - Adults	5	245	2.0%	54.1%	53.0%	50.8%
% of FP17s for Band 1 Urgent Courses	4	414	1.0%	7.5%	9.1%	9.1%
% of FP17s Relating to Free Repair or Replacements	1	414	0.2%	1.2%	1.0%	0.8%
% of FP17s Relating to Continuations	1	414	0.2%	1.1%	1.0%	0.9%
% of Patients satisfied with the dentistry they have received	0	0	N/A	94.4%	93.2%	92.5%
% of Patients satisfied with the time they had to wait for an appointment	0	0	N/A	86.1%	88.1%	87.0%

^{*} This is based on patients treated on this contract for their most recent course of treatment.



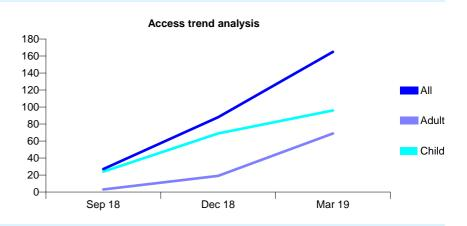
Q51 - Vital Signs At a Glance Contract Report for 100746/0000 - Year end March 2019

Name or company name	Lowedges Dental Care Limited
Contract type name	GDS Contract
Purpose of contract	General
Contract start date	01/07/2018
Contract end date	31/03/2021

18/19 Contracted general activity (UDA)	632
Carry forward general activity (UDA)	0
18/19 Contracted orthodontic activity (UOA)	0
Carry forward orthodontic activity (UOA)	0
Baseline contract value	£17,885.60

ACCESS*

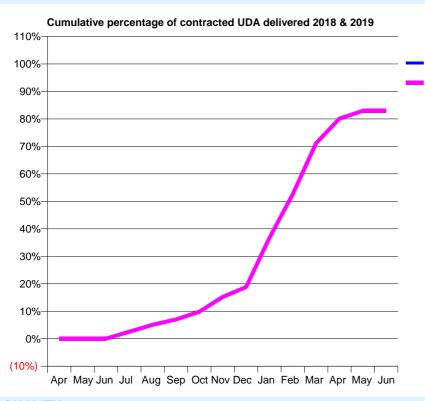
Patients seen in 24 months	Total	Change since previous quarter
Quarter ending March 2018	0	
Quarter ending June 2018	0	
Quarter ending September 2018	27	1
Quarter ending December 2018	88	1
Quarter ending March 2019	165	1
Variance since March 2018	N/A	



2018

2019

ACTIVITY



Adjusted Scheduled Activity (UDA)			
Month	2018	2019	
April	0	0	
May	0	0	
June	0	0	
July	0	16	
August	0	32	
September	0	44	
October	0	62	
November	0	96	
December	0	119	
January	0	232	
February	0	333	
March	0	450	
April	0	506	
May	0	524	
June	0	524	

QUALITY

	Quantity	Base Number	Contract	AT	Region	England
% of FP17s for the same patient ID Re-attending within 3 months - Children	1	111	0.9%	9.5%	12.3%	11.8%
% of FP17s for the same patient ID Re-attending within 3 months - Adults	0	72	0.0%	13.7%	15.9%	15.7%
% of FP17s for the same patient ID Re-attending between 3 & 9 months - Children	4	111	3.6%	60.7%	60.2%	58.9%
% of FP17s for the same patient ID Re-attending between 3 & 9 months - Adults	2	72	2.8%	54.1%	53.0%	50.8%
% of FP17s for Band 1 Urgent Courses	6	204	2.9%	7.5%	9.1%	9.1%
% of FP17s Relating to Free Repair or Replacements	0	204	0.0%	1.2%	1.0%	0.8%
% of FP17s Relating to Continuations	1	204	0.5%	1.1%	1.0%	0.9%
% of Patients satisfied with the dentistry they have received	0	0	N/A	94.4%	93.2%	92.5%
% of Patients satisfied with the time they had to wait for an appointment	0	0	N/A	86.1%	88.1%	87.0%

^{*} This is based on patients treated on this contract for their most recent course of treatment.



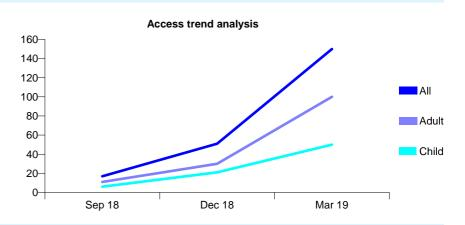
Q51 - Vital Signs At a Glance Contract Report for 100747/0000 - Year end March 2019

Name or company name	Aditya Singh
Contract type name	GDS Contract
Purpose of contract	General
Contract start date	01/07/2018
Contract end date	31/03/2021

18/19 Contracted general activity (UDA)	425
Carry forward general activity (UDA)	0
18/19 Contracted orthodontic activity (UOA)	0
Carry forward orthodontic activity (UOA)	0
Baseline contract value	£12,027.50

ACCESS*

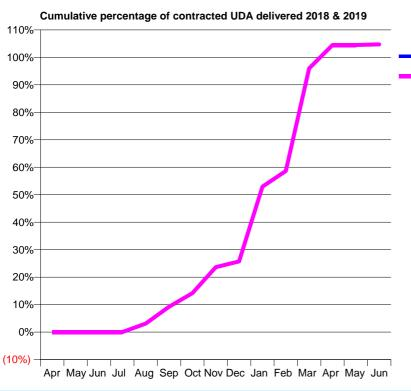
Patients seen in 24 months	Total	Change since previous quarter
Quarter ending March 2018	0	
Quarter ending June 2018	0	
Quarter ending September 2018	17	1
Quarter ending December 2018	51	1
Quarter ending March 2019	150	1
Variance since March 2018	N/A	



2018

2019

ACTIVITY



Adjusted Scheduled Activity (UDA)			
Month	2018	2019	
April	0	0	
May	0	0	
June	0	0	
July	0	0	
August	0	13	
September	0	39	
October	0	60	
November	0	100	
December	0	109	
January	0	225	
February	0	249	
March	0	408	
April	0	444	
May	0	444	
June	0	445	

407.						
	Quantity	Base Number	Contract	AT	Region	England
% of FP17s for the same patient ID Re-attending within 3 months - Children	2	66	3.0%	9.5%	12.3%	11.8%
% of FP17s for the same patient ID Re-attending within 3 months - Adults	4	102	3.9%	13.7%	15.9%	15.7%
% of FP17s for the same patient ID Re-attending between 3 & 9 months - Children	3	66	4.5%	60.7%	60.2%	58.9%
% of FP17s for the same patient ID Re-attending between 3 & 9 months - Adults	1	102	1.0%	54.1%	53.0%	50.8%
% of FP17s for Band 1 Urgent Courses	10	180	5.6%	7.5%	9.1%	9.1%
% of FP17s Relating to Free Repair or Replacements	0	180	0.0%	1.2%	1.0%	0.8%
% of FP17s Relating to Continuations	1	180	0.6%	1.1%	1.0%	0.9%
% of Patients satisfied with the dentistry they have received	0	0	N/A	94.4%	93.2%	92.5%
% of Patients satisfied with the time they had to wait for an appointment	0	0	N/A	86.1%	88.1%	87.0%

^{*} This is based on patients treated on this contract for their most recent course of treatment.



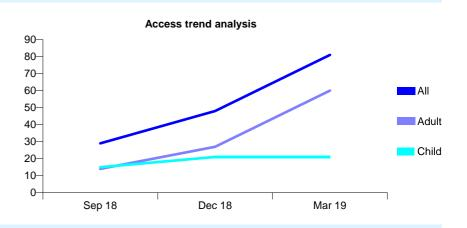
Q51 - Vital Signs At a Glance Contract Report for 100748/0000 - Year end March 2019

Name or company name	Mr D Leung
Contract type name	GDS Contract
Purpose of contract	General
Contract start date	01/07/2018
Contract end date	31/03/2021

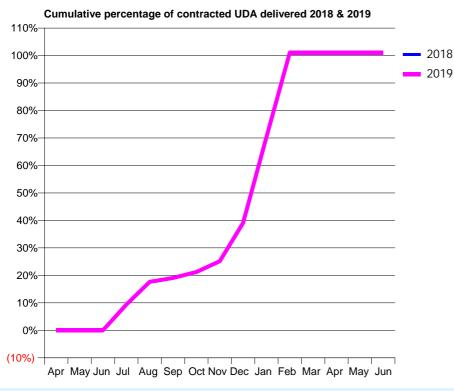
18/19 Contracted general activity (UDA)	279
Carry forward general activity (UDA)	0
18/19 Contracted orthodontic activity (UOA)	0
Carry forward orthodontic activity (UOA)	0
Baseline contract value	£7,895.70

ACCESS*

Patients seen in 24 months	Total	Change since previous quarter
Quarter ending March 2018	0	
Quarter ending June 2018	0	·
Quarter ending September 2018	29	1
Quarter ending December 2018	48	1
Quarter ending March 2019	81	1
Variance since March 2018	N/A	



ACTIVITY



Adjusted Scheduled Activity (UDA)			
Month	2018	2019	
April	0	0	
May	0	0	
June	0	0	
July	0	26	
August	0	49	
September	0	53	
October	0	59	
November	0	70	
December	0	109	
January	0	196	
February	0	282	
March	0	282	
April	0	282	
May	0	282	
June	0	282	

	Quantity	Base Number	Contract	AT	Region	England
% of FP17s for the same patient ID Re-attending within 3 months - Children	1	45	2.2%	9.5%	12.3%	11.8%
% of FP17s for the same patient ID Re-attending within 3 months - Adults	11	84	13.1%	13.7%	15.9%	15.7%
% of FP17s for the same patient ID Re-attending between 3 & 9 months - Children	9	45	20.0%	60.7%	60.2%	58.9%
% of FP17s for the same patient ID Re-attending between 3 & 9 months - Adults	2	84	2.4%	54.1%	53.0%	50.8%
% of FP17s for Band 1 Urgent Courses	15	129	11.6%	7.5%	9.1%	9.1%
% of FP17s Relating to Free Repair or Replacements	1	129	0.8%	1.2%	1.0%	0.8%
% of FP17s Relating to Continuations	3	129	2.3%	1.1%	1.0%	0.9%
% of Patients satisfied with the dentistry they have received	0	0	N/A	94.4%	93.2%	92.5%
% of Patients satisfied with the time they had to wait for an appointment	0	0	N/A	86.1%	88.1%	87.0%

^{*} This is based on patients treated on this contract for their most recent course of treatment.




Q51 - Vital Signs At a Glance Contract Report for 100750/0000 - Year end March 2019

Name or company name	Hurlfield Limited
Contract type name	GDS Contract
Purpose of contract	General
Contract start date	01/09/2018
Contract end date	31/03/2021

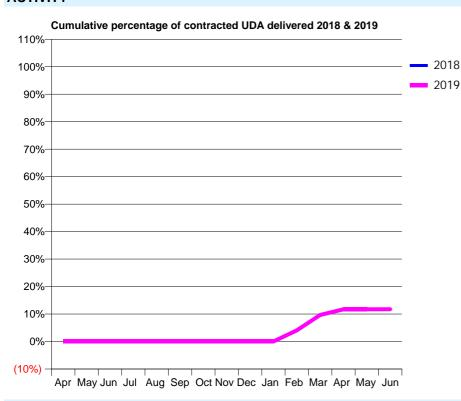
18/19 Contracted general activity (UDA)	2,313
Carry forward general activity (UDA)	0
18/19 Contracted orthodontic activity (UOA)	0
Carry forward orthodontic activity (UOA)	0
Baseline contract value	£65,457.90

ACCESS*

Patients seen in 24 months	Total	Change since previous quarter
Quarter ending March 2018	0	
Quarter ending June 2018	0	
Quarter ending September 2018	0	
Quarter ending December 2018	0	
Quarter ending March 2019	99	
Variance since March 2018	N/A	



ACTIVITY



	Adjusted Scheduled Activi	ity (UDA)
Month	2018	2019
April	0	0
May	0	0
June	0	0
July	0	0
August	0	0
September	0	0
October	0	0
November	0	0
December	0	0
January	0	0
February	0	94
March	0	223
April	0	271
May	0	271
June	0	272

QUALITY						
	Quantity	Base Number	Contract	AT	Region	England
% of FP17s for the same patient ID Re-attending within 3 months - Children	0	33	0.0%	9.5%	12.3%	11.8%
% of FP17s for the same patient ID Re-attending within 3 months - Adults	0	56	0.0%	13.7%	15.9%	15.7%
% of FP17s for the same patient ID Re-attending between 3 & 9 months - Children	0	33	0.0%	60.7%	60.2%	58.9%
% of FP17s for the same patient ID Re-attending between 3 & 9 months - Adults	0	56	0.0%	54.1%	53.0%	50.8%
% of FP17s for Band 1 Urgent Courses	1	104	1.0%	7.5%	9.1%	9.1%
% of FP17s Relating to Free Repair or Replacements	0	104	0.0%	1.2%	1.0%	0.8%
% of FP17s Relating to Continuations	0	104	0.0%	1.1%	1.0%	0.9%
% of Patients satisfied with the dentistry they have received	0	0	N/A	94.4%	93.2%	92.5%
% of Patients satisfied with the time they had to wait for an appointment	0	0	N/A	86.1%	88.1%	87.0%

^{*} This is based on patients treated on this contract for their most recent course of treatment.



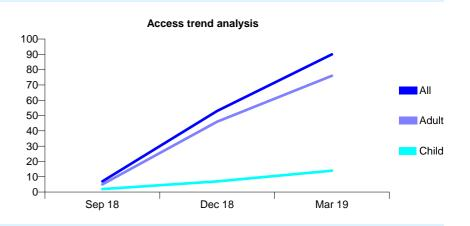
Q51 - Vital Signs At a Glance Contract Report for 100752/0000 - Year end March 2019

Name or company name	Ridgeway Dental Practice	
Contract type name	GDS Contract	
Purpose of contract	General	
Contract start date	01/07/2018	
Contract end date	31/03/2021	

18/19 Contracted general activity (UDA)	196
Carry forward general activity (UDA)	0
18/19 Contracted orthodontic activity (UOA)	0
Carry forward orthodontic activity (UOA)	0
Baseline contract value	£5,553.00

ACCESS*

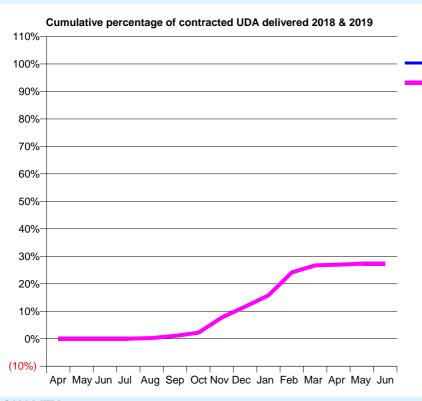
Patients seen in 24 months	Total	Change since previous quarter
Quarter ending March 2018	0	
Quarter ending June 2018	0	
Quarter ending September 2018	7	1
Quarter ending December 2018	53	1
Quarter ending March 2019	90	1
Variance since March 2018	N/A	



2018

2019

ACTIVITY



	Adjusted Scheduled Acti	vity (UDA)
Month	2018	2019
April	0	0
May	0	0
June	0	0
July	0	0
August	0	2
September	0	8
October	0	17
November	0	60
December	0	91
January	0	124
February	0	189
March	0	209
April	0	211
May	0	214
June	0	214

QUALITY

	Quantity	Base Number	Contract	AT	Region	England
% of FP17s for the same patient ID Re-attending within 3 months - Children	0	17	0.0%	9.5%	12.3%	11.8%
% of FP17s for the same patient ID Re-attending within 3 months - Adults	5	91	5.5%	13.7%	15.9%	15.7%
% of FP17s for the same patient ID Re-attending between 3 & 9 months - Children	0	17	0.0%	60.7%	60.2%	58.9%
% of FP17s for the same patient ID Re-attending between 3 & 9 months - Adults	3	91	3.3%	54.1%	53.0%	50.8%
% of FP17s for Band 1 Urgent Courses	6	111	5.4%	7.5%	9.1%	9.1%
% of FP17s Relating to Free Repair or Replacements	0	111	0.0%	1.2%	1.0%	0.8%
% of FP17s Relating to Continuations	0	111	0.0%	1.1%	1.0%	0.9%
% of Patients satisfied with the dentistry they have received	0	0	N/A	94.4%	93.2%	92.5%
% of Patients satisfied with the time they had to wait for an appointment	0	0	N/A	86.1%	88.1%	87.0%

^{*} This is based on patients treated on this contract for their most recent course of treatment.

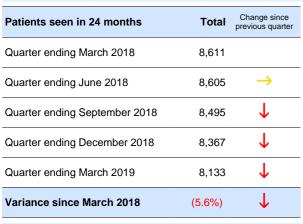


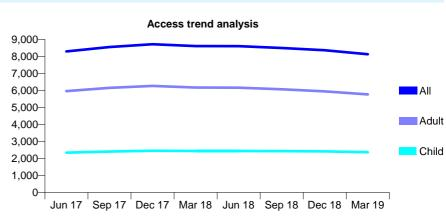
Q51 - Vital Signs At a Glance Contract Report for 101281/0026 - Year end March 2019

Name or company name	OASIS DENTAL CARE LTD
Contract type name	GDS Contract
Purpose of contract	General
Contract start date	01/04/2006
Contract end date	

18/19 Contracted general activity (UDA)	25,823
Carry forward general activity (UDA)	-106
18/19 Contracted orthodontic activity (UOA)	0
Carry forward orthodontic activity (UOA)	0
Baseline contract value	£627,405.32

ACCESS*

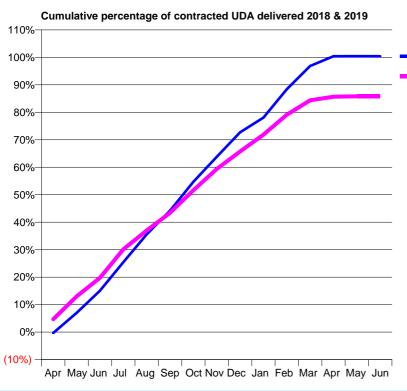




2018

2019

ACTIVITY



	Adjusted Scheduled Acti	vity (UDA)
Month	2018	2019
April	-87	1,219
May	1,806	3,358
June	3,893	5,104
July	6,573	7,777
August	9,181	9,551
September	11,417	11,201
October	14,130	13,331
November	16,472	15,332
December	18,774	16,968
January	20,158	18,559
February	22,824	20,424
March	25,004	21,788
April	25,928	22,126
May	25,936	22,164
June	25,929	22,164

QUALITY

	Quantity	Base Number	Contract	AT	Region	England
% of FP17s for the same patient ID Re-attending within 3 months - Children	260	3,405	7.6%	9.5%	12.3%	11.8%
% of FP17s for the same patient ID Re-attending within 3 months - Adults	785	7,820	10.0%	13.7%	15.9%	15.7%
% of FP17s for the same patient ID Re-attending between 3 & 9 months - Children	2,210	3,405	64.9%	60.7%	60.2%	58.9%
% of FP17s for the same patient ID Re-attending between 3 & 9 months - Adults	5,085	7,820	65.0%	54.1%	53.0%	50.8%
% of FP17s for Band 1 Urgent Courses	653	11,014	5.9%	7.5%	9.1%	9.1%
% of FP17s Relating to Free Repair or Replacements	181	11,014	1.6%	1.2%	1.0%	0.8%
% of FP17s Relating to Continuations	106	11,014	1.0%	1.1%	1.0%	0.9%
% of Patients satisfied with the dentistry they have received	1	2	N/A	94.4%	93.2%	92.5%
% of Patients satisfied with the time they had to wait for an appointment	2	2	N/A	86.1%	88.1%	87.0%

^{*} This is based on patients treated on this contract for their most recent course of treatment.



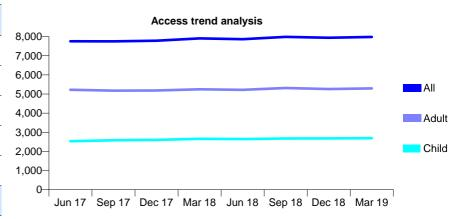
Q51 - Vital Signs At a Glance Contract Report for 101281/0179 - Year end March 2019

Name or company name	OASIS DENTAL CARE LTD
Contract type name	GDS Contract
Purpose of contract	General
Contract start date	01/06/2008
Contract end date	

18/19 Contracted general activity (UDA)	25,086
Carry forward general activity (UDA)	0
18/19 Contracted orthodontic activity (UOA)	0
Carry forward orthodontic activity (UOA)	0
Baseline contract value	£746,451.45

ACCESS*

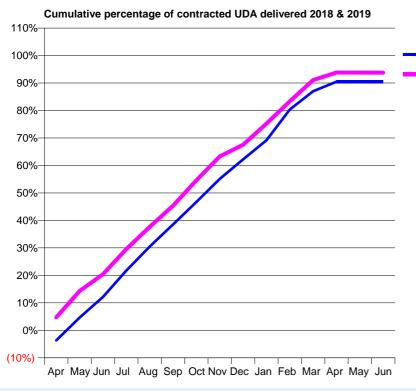
Patients seen in 24 months	Total	Change since previous quarter
Quarter ending March 2018	7,908	
Quarter ending June 2018	7,866	\rightarrow
Quarter ending September 2018	7,987	\rightarrow
Quarter ending December 2018	7,943	\rightarrow
Quarter ending March 2019	7,985	\rightarrow
Variance since March 2018	1.0%	\rightarrow



2018

2019

ACTIVITY



Adjusted Scheduled Activity (UDA)					
Month	2018	2019			
April	-924	1,192			
May	1,164	3,596			
June	3,046	5,118			
July	5,450	7,417			
August	7,651	9,447			
September	9,661	11,366			
October	11,717	13,694			
November	13,830	15,882			
December	15,600	16,940			
January	17,349	18,877			
February	20,157	20,903			
March	21,830	22,851			
April	22,700	23,533			
May	22,692	23,523			
June	22,690	23,519			

1 1						
	Quantity	Base Number	Contract	AT	Region	England
% of FP17s for the same patient ID Re-attending within 3 months - Children	233	3,920	5.9%	9.5%	12.3%	11.8%
% of FP17s for the same patient ID Re-attending within 3 months - Adults	560	6,925	8.1%	13.7%	15.9%	15.7%
% of FP17s for the same patient ID Re-attending between 3 & 9 months - Children	2,349	3,920	59.9%	60.7%	60.2%	58.9%
% of FP17s for the same patient ID Re-attending between 3 & 9 months - Adults	4,180	6,925	60.4%	54.1%	53.0%	50.8%
% of FP17s for Band 1 Urgent Courses	309	10,712	2.9%	7.5%	9.1%	9.1%
% of FP17s Relating to Free Repair or Replacements	106	10,712	1.0%	1.2%	1.0%	0.8%
% of FP17s Relating to Continuations	69	10,712	0.6%	1.1%	1.0%	0.9%
% of Patients satisfied with the dentistry they have received	1	1	N/A	94.4%	93.2%	92.5%
% of Patients satisfied with the time they had to wait for an appointment	1	1	N/A	86.1%	88.1%	87.0%

^{*} This is based on patients treated on this contract for their most recent course of treatment.

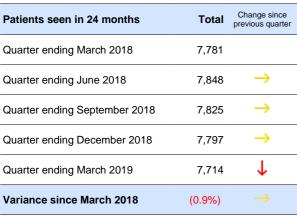


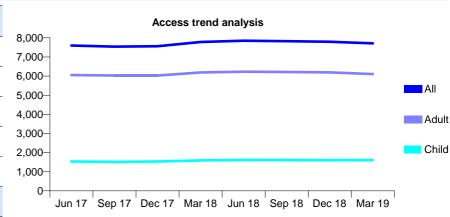
Q51 - Vital Signs At a Glance Contract Report for 101338/0069 - Year end March 2019

Name or company name	Whitecross Dental Care Limited
Contract type name	GDS Contract
Purpose of contract	General and Orthodontic
Contract start date	01/11/2008
Contract end date	

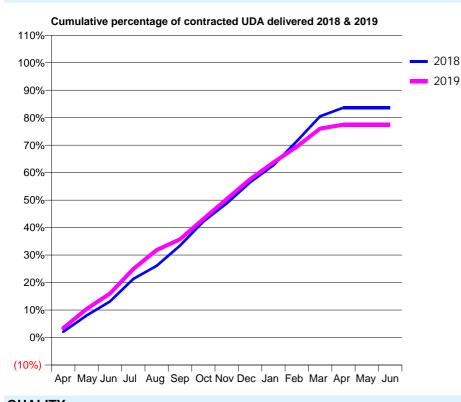
18/19 Contracted general activity (UDA)	24,277
Carry forward general activity (UDA)	0
18/19 Contracted orthodontic activity (UOA)	1,008
Carry forward orthodontic activity (UOA)	22
Baseline contract value	£773,707.98

ACCESS*





ACTIVITY



	Adjusted Scheduled Acti	ivity (UDA)
Month	2018	2019
April	507	836
May	1,946	2,531
June	3,184	3,887
July	5,182	6,054
August	6,342	7,732
September	8,119	8,678
October	10,248	10,474
November	11,855	12,235
December	13,708	13,985
January	15,226	15,465
February	17,345	16,860
March	19,544	18,465
April	20,310	18,804
May	20,309	18,804
June	20,309	18,804

QUALITY						
	Quantity	Base Number	Contract	AT	Region	England
% of FP17s for the same patient ID Re-attending within 3 months - Children	157	2,307	6.8%	9.5%	12.3%	11.8%
% of FP17s for the same patient ID Re-attending within 3 months - Adults	939	7,400	12.7%	13.7%	15.9%	15.7%
% of FP17s for the same patient ID Re-attending between 3 & 9 months - Children	1,266	2,307	54.9%	60.7%	60.2%	58.9%
% of FP17s for the same patient ID Re-attending between 3 & 9 months - Adults	3,151	7,400	42.6%	54.1%	53.0%	50.8%
% of FP17s for Band 1 Urgent Courses	739	9,462	7.8%	7.5%	9.1%	9.1%
% of FP17s Relating to Free Repair or Replacements	89	9,462	0.9%	1.2%	1.0%	0.8%
% of FP17s Relating to Continuations	158	9,462	1.7%	1.1%	1.0%	0.9%
% of Patients satisfied with the dentistry they have received	5	5	N/A	94.4%	93.2%	92.5%
% of Patients satisfied with the time they had to wait for an appointment	4	5	N/A	86.1%	88.1%	87.0%

^{*} This is based on patients treated on this contract for their most recent course of treatment.

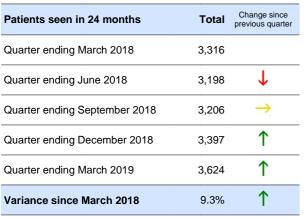


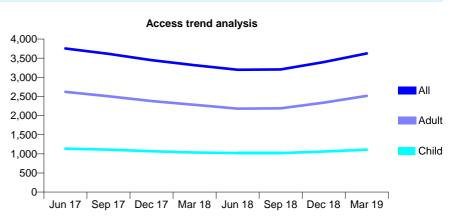
Q51 - Vital Signs At a Glance Contract Report for 101338/0086 - Year end March 2019

Name or company name	Whitecross Dental Care Limited
Contract type name	GDS Contract
Purpose of contract	General
Contract start date	01/04/2009
Contract end date	

18/19 Contracted general activity (UDA)	13,567
Carry forward general activity (UDA)	0
18/19 Contracted orthodontic activity (UOA)	0
Carry forward orthodontic activity (UOA)	0
Baseline contract value	£386,624.12

ACCESS*

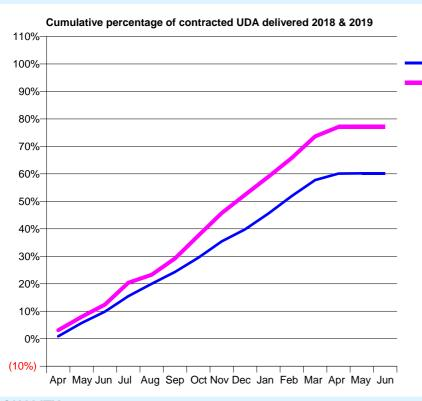




2018

2019

ACTIVITY



Adjusted Scheduled Activity (UDA)					
Month	2018	2019			
April	120	421			
May	776	1,082			
June	1,338	1,683			
July	2,103	2,764			
August	2,715	3,158			
September	3,298	3,967			
October	4,003	5,091			
November	4,805	6,204			
December	5,401	7,106			
January	6,183	7,998			
February	7,047	8,926			
March	7,834	9,991			
April	8,153	10,457			
May	8,162	10,457			
June	8,166	10,456			

QUALITY

	Quantity	Base Number	Contract	AT	Region	England
% of FP17s for the same patient ID Re-attending within 3 months - Children	68	1,414	4.8%	9.5%	12.3%	11.8%
% of FP17s for the same patient ID Re-attending within 3 months - Adults	266	3,072	8.7%	13.7%	15.9%	15.7%
% of FP17s for the same patient ID Re-attending between 3 & 9 months - Children	640	1,414	45.3%	60.7%	60.2%	58.9%
% of FP17s for the same patient ID Re-attending between 3 & 9 months - Adults	1,299	3,072	42.3%	54.1%	53.0%	50.8%
% of FP17s for Band 1 Urgent Courses	276	4,539	6.1%	7.5%	9.1%	9.1%
% of FP17s Relating to Free Repair or Replacements	76	4,539	1.7%	1.2%	1.0%	0.8%
% of FP17s Relating to Continuations	42	4,539	0.9%	1.1%	1.0%	0.9%
% of Patients satisfied with the dentistry they have received	1	2	N/A	94.4%	93.2%	92.5%
% of Patients satisfied with the time they had to wait for an appointment	1	2	N/A	86.1%	88.1%	87.0%

^{*} This is based on patients treated on this contract for their most recent course of treatment.

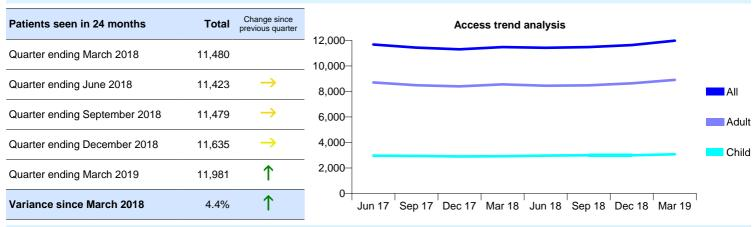


Q51 - Vital Signs At a Glance Contract Report for 101338/0090 - Year end March 2019

Name or company name	Whitecross Dental Care Limited
Contract type name	GDS Contract
Purpose of contract	General
Contract start date	01/08/2009
Contract end date	

18/19 Contracted general activity (UDA)	36,924
Carry forward general activity (UDA)	0
18/19 Contracted orthodontic activity (UOA)	0
Carry forward orthodontic activity (UOA)	0
Baseline contract value	£1,074,705.61

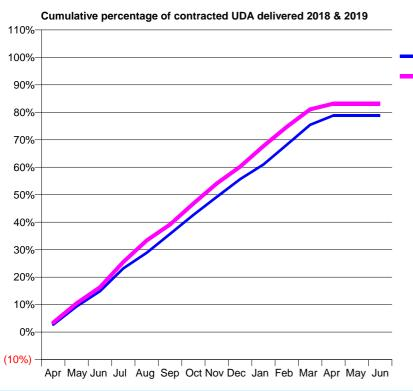
ACCESS*



2018

2019

ACTIVITY



	Adjusted Scheduled Acti	vity (UDA)
Month	2018	2019
April	1,005	1,290
May	3,467	3,876
June	5,487	6,025
July	8,570	9,431
August	10,659	12,313
September	13,183	14,457
October	15,748	17,270
November	18,168	19,974
December	20,541	22,223
January	22,522	24,998
February	25,170	27,587
March	27,850	29,933
April	29,121	30,706
May	29,114	30,706
June	29,113	30,706

QUALITY

COALIT						
	Quantity	Base Number	Contract	AT	Region	England
% of FP17s for the same patient ID Re-attending within 3 months - Children	200	3,971	5.0%	9.5%	12.3%	11.8%
% of FP17s for the same patient ID Re-attending within 3 months - Adults	1,009	10,605	9.5%	13.7%	15.9%	15.7%
% of FP17s for the same patient ID Re-attending between 3 & 9 months - Children	2,039	3,971	51.3%	60.7%	60.2%	58.9%
% of FP17s for the same patient ID Re-attending between 3 & 9 months - Adults	5,006	10,605	47.2%	54.1%	53.0%	50.8%
% of FP17s for Band 1 Urgent Courses	744	14,433	5.2%	7.5%	9.1%	9.1%
% of FP17s Relating to Free Repair or Replacements	101	14,433	0.7%	1.2%	1.0%	0.8%
% of FP17s Relating to Continuations	180	14,433	1.2%	1.1%	1.0%	0.9%
% of Patients satisfied with the dentistry they have received	6	7	N/A	94.4%	93.2%	92.5%
% of Patients satisfied with the time they had to wait for an appointment	6	7	N/A	86.1%	88.1%	87.0%

^{*} This is based on patients treated on this contract for their most recent course of treatment.

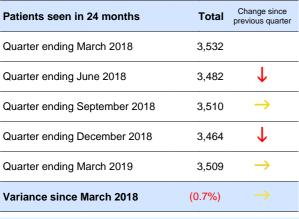


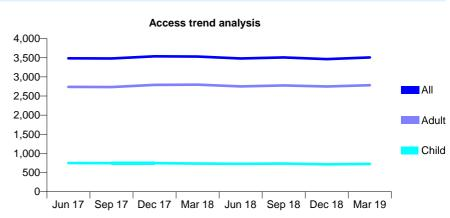
Q51 - Vital Signs At a Glance Contract Report for 101338/0093 - Year end March 2019

Name or company name	Whitecross Dental Care Limited
Contract type name	GDS Contract
Purpose of contract	General
Contract start date	01/08/2009
Contract end date	

18/19 Contracted general activity (UDA)	10,563
Carry forward general activity (UDA)	391
18/19 Contracted orthodontic activity (UOA)	0
Carry forward orthodontic activity (UOA)	0
Baseline contract value	£281,480.33

ACCESS*

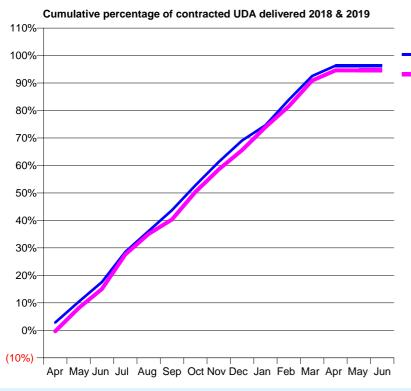




2018

2019

ACTIVITY



	Adjusted Scheduled Acti	vity (UDA)
Month	2018	2019
April	302	-37
May	1,094	855
June	1,856	1,590
July	3,013	2,918
August	3,818	3,706
September	4,617	4,262
October	5,575	5,318
November	6,474	6,184
December	7,296	6,925
January	7,883	7,809
February	8,860	8,611
March	9,776	9,600
April	10,173	9,994
May	10,173	9,992
June	10,172	9,992

	Quantity	Base Number	Contract	AT	Region	England
% of FP17s for the same patient ID Re-attending within 3 months - Children	75	1,054	7.1%	9.5%	12.3%	11.8%
% of FP17s for the same patient ID Re-attending within 3 months - Adults	425	3,763	11.3%	13.7%	15.9%	15.7%
% of FP17s for the same patient ID Re-attending between 3 & 9 months - Children	633	1,054	60.1%	60.7%	60.2%	58.9%
% of FP17s for the same patient ID Re-attending between 3 & 9 months - Adults	2,139	3,763	56.8%	54.1%	53.0%	50.8%
% of FP17s for Band 1 Urgent Courses	283	4,829	5.9%	7.5%	9.1%	9.1%
% of FP17s Relating to Free Repair or Replacements	18	4,829	0.4%	1.2%	1.0%	0.8%
% of FP17s Relating to Continuations	78	4,829	1.6%	1.1%	1.0%	0.9%
% of Patients satisfied with the dentistry they have received	5	5	N/A	94.4%	93.2%	92.5%
% of Patients satisfied with the time they had to wait for an appointment	5	5	N/A	86.1%	88.1%	87.0%

^{*} This is based on patients treated on this contract for their most recent course of treatment.



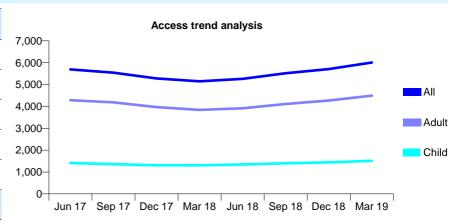
Q51 - Vital Signs At a Glance Contract Report for 101338/0108 - Year end March 2019

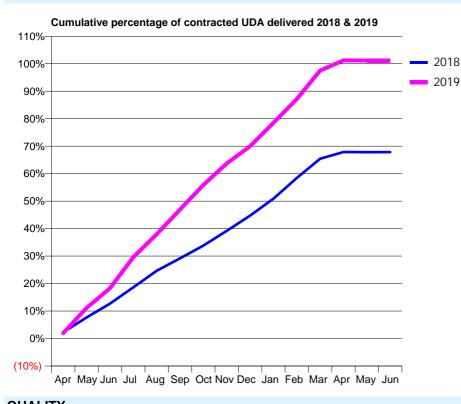
Name or company name	Whitecross Dental Care Limited
Contract type name	GDS Contract
Purpose of contract	General
Contract start date	01/12/2009
Contract end date	

18/19 Contracted general activity (UDA)	18,070
Carry forward general activity (UDA)	0
18/19 Contracted orthodontic activity (UOA)	0
Carry forward orthodontic activity (UOA)	0
Baseline contract value	£490,363.54

ACCESS*







	Adjusted Scheduled Activ	justed Scheduled Activity (UDA)				
Month	2018	2019				
April	413	356				
May	1,386	2,020				
June	2,291	3,303				
July	3,364	5,348				
August	4,459	6,858				
September	5,269	8,482				
October	6,111	10,100				
November	7,079	11,512				
December	8,081	12,643				
January	9,200	14,184				
February	10,558	15,751				
March	11,820	17,623				
April	12,261	18,289				
May	12,255	18,278				
June	12,257	18,278				

QUALITY						
	Quantity	Base Number	Contract	AT	Region	England
% of FP17s for the same patient ID Re-attending within 3 months - Children	117	2,204	5.3%	9.5%	12.3%	11.8%
% of FP17s for the same patient ID Re-attending within 3 months - Adults	581	6,445	9.0%	13.7%	15.9%	15.7%
% of FP17s for the same patient ID Re-attending between 3 & 9 months - Children	1,047	2,204	47.5%	60.7%	60.2%	58.9%
% of FP17s for the same patient ID Re-attending between 3 & 9 months - Adults	3,121	6,445	48.4%	54.1%	53.0%	50.8%
% of FP17s for Band 1 Urgent Courses	552	8,747	6.3%	7.5%	9.1%	9.1%
% of FP17s Relating to Free Repair or Replacements	63	8,747	0.7%	1.2%	1.0%	0.8%
% of FP17s Relating to Continuations	80	8,747	0.9%	1.1%	1.0%	0.9%
% of Patients satisfied with the dentistry they have received	3	3	N/A	94.4%	93.2%	92.5%
% of Patients satisfied with the time they had to wait for an appointment	3	3	N/A	86.1%	88.1%	87.0%

^{*} This is based on patients treated on this contract for their most recent course of treatment.



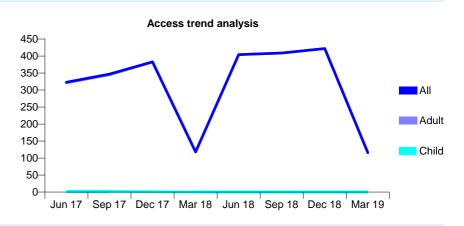
Q51 - Vital Signs At a Glance Contract Report for 101338/0153 - Year end March 2019

Name or company name	Whitecross Dental Care Limited
Contract type name	PDS Contract
Purpose of contract	General
Contract start date	01/05/2015
Contract end date	30/04/2020

18/19 Contracted general activity (UDA)	1,800
Carry forward general activity (UDA)	0
18/19 Contracted orthodontic activity (UOA)	0
Carry forward orthodontic activity (UOA)	0
Baseline contract value	£77,444.38

ACCESS*

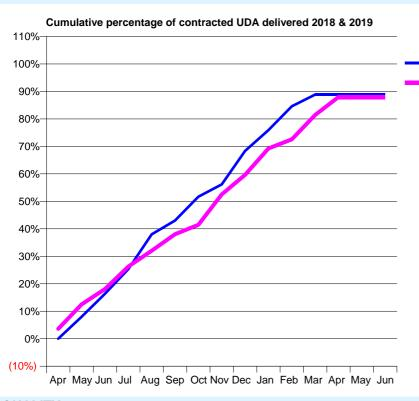
Patients seen in 24 months	Total	Change since previous quarter
Quarter ending March 2018	118	
Quarter ending June 2018	404	1
Quarter ending September 2018	409	\rightarrow
Quarter ending December 2018	422	1
Quarter ending March 2019	116	1
Variance since March 2018	(1.7%)	1



2018

2019

ACTIVITY



Adjusted Scheduled Activity (UDA)			
Month	2018	2019	
April	0	65	
May	96	225	
June	196	325	
July	304	472	
August	456	576	
September	516	684	
October	620	746	
November	674	945	
December	820	1,073	
January	911	1,246	
February	1,015	1,306	
March	1,066	1,465	
April	1,066	1,583	
May	1,066	1,583	
June	1,066	1,583	

QUALITY

	Quantity	Base Number	Contract	AT	Region	England
% of FP17s for the same patient ID Re-attending within 3 months - Children	0	0	N/A	9.5%	12.3%	11.8%
% of FP17s for the same patient ID Re-attending within 3 months - Adults	45	557	8.1%	13.7%	15.9%	15.7%
% of FP17s for the same patient ID Re-attending between 3 & 9 months - Children	0	0	N/A	60.7%	60.2%	58.9%
% of FP17s for the same patient ID Re-attending between 3 & 9 months - Adults	4	557	0.7%	54.1%	53.0%	50.8%
% of FP17s for Band 1 Urgent Courses	2	601	0.3%	7.5%	9.1%	9.1%
% of FP17s Relating to Free Repair or Replacements	0	601	0.0%	1.2%	1.0%	0.8%
% of FP17s Relating to Continuations	0	601	0.0%	1.1%	1.0%	0.9%
% of Patients satisfied with the dentistry they have received	1	1	N/A	94.4%	93.2%	92.5%
% of Patients satisfied with the time they had to wait for an appointment	1	1	N/A	86.1%	88.1%	87.0%

^{*} This is based on patients treated on this contract for their most recent course of treatment.



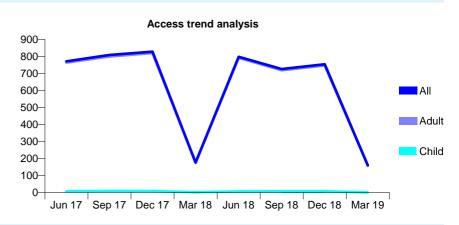
Q51 - Vital Signs At a Glance Contract Report for 101338/0154 - Year end March 2019

Name or company name	Whitecross Dental Care Limited	
Contract type name	PDS Contract	
Purpose of contract	General	
Contract start date	01/05/2015	
Contract end date	30/04/2020	

18/19 Contracted general activity (UDA)	2,565
Carry forward general activity (UDA)	0
18/19 Contracted orthodontic activity (UOA)	0
Carry forward orthodontic activity (UOA)	0
Baseline contract value	£109,712.88

ACCESS*

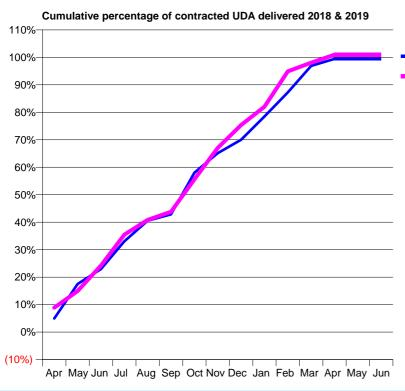
Patients seen in 24 months	Total	Change since previous quarter
Quarter ending March 2018	176	
Quarter ending June 2018	798	1
Quarter ending September 2018	726	
Quarter ending December 2018	754	1
Quarter ending March 2019	159	
Variance since March 2018	(9.7%)	1



2018

2019

ACTIVITY



Adjusted Scheduled Activity (UDA)				
2018	2019			
156	228			
552	384			
723	621			
1,041	910			
1,278	1,048			
1,350	1,123			
1,827	1,426			
2,052	1,720			
2,205	1,933			
2,472	2,104			
2,748	2,434			
3,051	2,515			
3,132	2,590			
3,132	2,590			
3,132	2,590			
	2018 156 552 723 1,041 1,278 1,350 1,827 2,052 2,205 2,472 2,748 3,051 3,132 3,132			

46.1						
	Quantity	Base Number	Contract	AT	Region	England
% of FP17s for the same patient ID Re-attending within 3 months - Children		14	14.3%	9.5%	12.3%	11.8%
% of FP17s for the same patient ID Re-attending within 3 months - Adults	69	852	8.1%	13.7%	15.9%	15.7%
% of FP17s for the same patient ID Re-attending between 3 & 9 months - Children	0	14	0.0%	60.7%	60.2%	58.9%
% of FP17s for the same patient ID Re-attending between 3 & 9 months - Adults	15	852	1.8%	54.1%	53.0%	50.8%
% of FP17s for Band 1 Urgent Courses	0	864	0.0%	7.5%	9.1%	9.1%
% of FP17s Relating to Free Repair or Replacements	0	864	0.0%	1.2%	1.0%	0.8%
% of FP17s Relating to Continuations	0	864	0.0%	1.1%	1.0%	0.9%
% of Patients satisfied with the dentistry they have received	1	1	N/A	94.4%	93.2%	92.5%
% of Patients satisfied with the time they had to wait for an appointment	1	1	N/A	86.1%	88.1%	87.0%

^{*} This is based on patients treated on this contract for their most recent course of treatment.

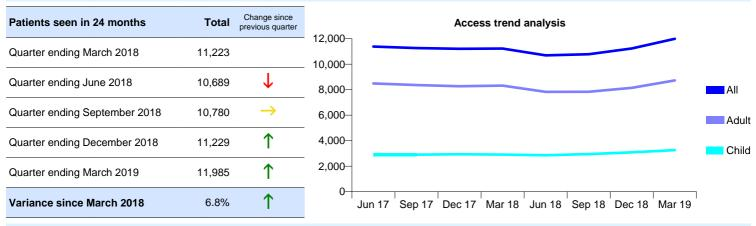


Q51 - Vital Signs At a Glance Contract Report for 101338/0155 - Year end March 2019

Name or company name	Whitecross Dental Care Limited	
Contract type name	GDS Contract	
Purpose of contract	General	
Contract start date	01/06/2015	
Contract end date		

18/19 Contracted general activity (UDA)	42,692
Carry forward general activity (UDA)	0
18/19 Contracted orthodontic activity (UOA)	0
Carry forward orthodontic activity (UOA)	0
Baseline contract value	£1,217,223.90

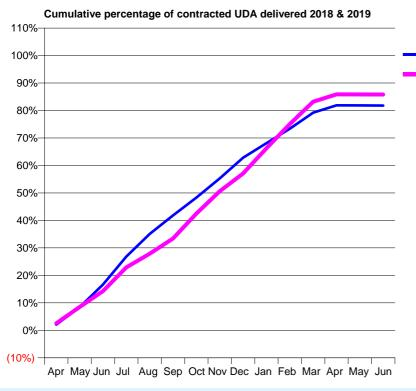
ACCESS*



2018

2019

ACTIVITY



Adjusted Scheduled Activity (UDA)			
Month	2018	2019	
April	872	1,090	
May	3,595	3,631	
June	7,110	6,086	
July	11,449	9,788	
August	14,972	11,906	
September	17,842	14,267	
October	20,618	18,135	
November	23,603	21,618	
December	26,805	24,359	
January	29,075	28,274	
February	31,323	32,048	
March	33,807	35,523	
April	34,946	36,657	
May	34,944	36,647	
June	34,916	36,643	

	Quantity	Base Number	Contract	AT	Region	England
% of FP17s for the same patient ID Re-attending within 3 months - Children	287	5,165	5.6%	9.5%	12.3%	11.8%
% of FP17s for the same patient ID Re-attending within 3 months - Adults	1,009	10,913	9.2%	13.7%	15.9%	15.7%
% of FP17s for the same patient ID Re-attending between 3 & 9 months - Children	2,930	5,165	56.7%	60.7%	60.2%	58.9%
% of FP17s for the same patient ID Re-attending between 3 & 9 months - Adults	5,044	10,913	46.2%	54.1%	53.0%	50.8%
% of FP17s for Band 1 Urgent Courses	557	16,004	3.5%	7.5%	9.1%	9.1%
% of FP17s Relating to Free Repair or Replacements	151	16,004	0.9%	1.2%	1.0%	0.8%
% of FP17s Relating to Continuations	247	16,004	1.5%	1.1%	1.0%	0.9%
% of Patients satisfied with the dentistry they have received	5	5	N/A	94.4%	93.2%	92.5%
% of Patients satisfied with the time they had to wait for an appointment	3	5	N/A	86.1%	88.1%	87.0%

^{*} This is based on patients treated on this contract for their most recent course of treatment.

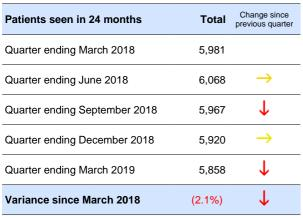


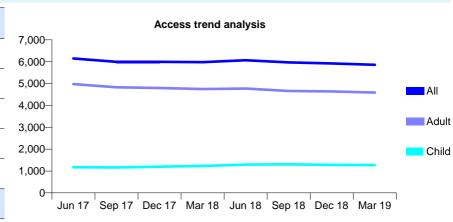
Q51 - Vital Signs At a Glance Contract Report for 101370/0005 - Year end March 2019

Name or company name	Petrie Tucker & Partners Ltd
Contract type name	GDS Contract
Purpose of contract	General and Orthodontic
Contract start date	01/04/2006
Contract end date	

18/19 Contracted general activity (UDA)	24,146
Carry forward general activity (UDA)	0
18/19 Contracted orthodontic activity (UOA)	630
Carry forward orthodontic activity (UOA)	-13
Baseline contract value	£744,692.90

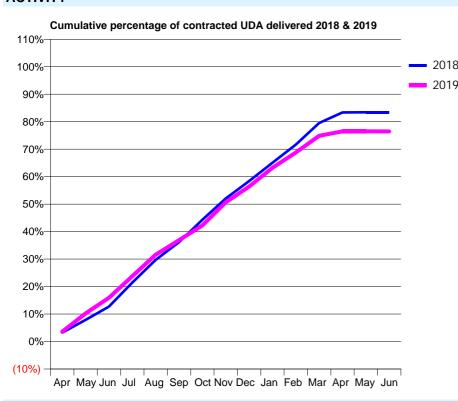
ACCESS*





2019

ACTIVITY



Adjusted Scheduled Activity (UDA)			
Month	2018	2019	
April	781	871	
May	1,901	2,478	
June	3,076	3,841	
July	5,184	5,743	
August	7,173	7,632	
September	8,730	8,903	
October	10,699	10,200	
November	12,571	12,233	
December	14,094	13,607	
January	15,707	15,260	
February	17,299	16,605	
March	19,201	18,071	
April	20,128	18,472	
May	20,140	18,472	
June	20,140	18,461	

QUALITY Quantity **Base Number** Contract ΑT Region **England** 9.5% 12.3% % of FP17s for the same patient ID Re-attending within 3 months - Children 8.7% 11.8% 167 1,921 % of FP17s for the same patient ID Re-attending within 3 months - Adults 756 6,267 12.1% 13.7% 15.9% 15.7% % of FP17s for the same patient ID Re-attending between 3 $\&\,9$ months - Children 58.9% 1,065 1,921 55.4% 60.7% 60.2% 3,415 53.0% % of FP17s for the same patient ID Re-attending between 3 & 9 months - Adults 54.5% 54.1% 50.8% 6,267 % of FP17s for Band 1 Urgent Courses 542 7,904 6.9% 7.5% 9.1% 9.1% % of FP17s Relating to Free Repair or Replacements 1.2% 0.8% 84 7,904 1.1% 1.0% % of FP17s Relating to Continuations 120 7.904 1.5% 1.1% 1.0% 0.9% % of Patients satisfied with the dentistry they have received 4 N/A 94.4% 93.2% 92.5% 3 % of Patients satisfied with the time they had to wait for an appointment 3 N/A 86.1% 88.1% 87.0%

^{*} This is based on patients treated on this contract for their most recent course of treatment.

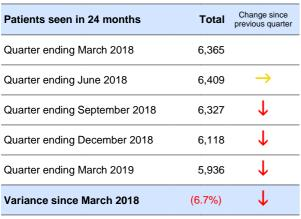


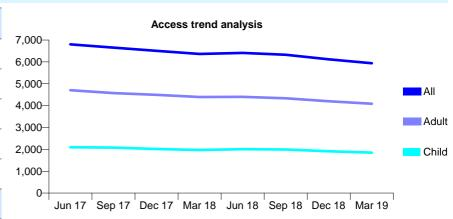
Q51 - Vital Signs At a Glance Contract Report for 101370/0010 - Year end March 2019

Name or company name	Petrie Tucker & Partners Ltd
Contract type name	Pilot Contract
Purpose of contract	General
Contract start date	01/04/2006
Contract end date	

18/19 Contracted general activity (UDA)	20,443
Carry forward general activity (UDA)	0
18/19 Contracted orthodontic activity (UOA)	0
Carry forward orthodontic activity (UOA)	0
Baseline contract value	£567,206.36

ACCESS*

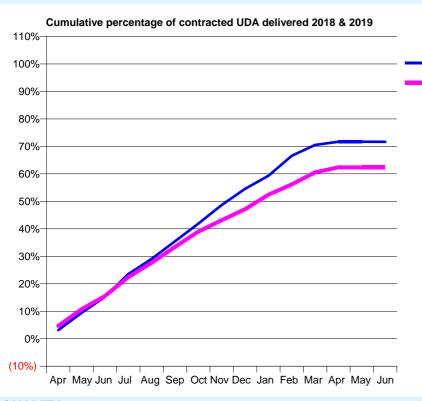




2018

2019

ACTIVITY



	Adjusted Scheduled Activ	ity (UDA)
Month	2018	2019
April	641	956
May	1,927	2,198
June	3,119	3,179
July	4,811	4,579
August	5,946	5,651
September	7,249	6,836
October	8,564	7,969
November	9,952	8,822
December	11,150	9,639
January	12,129	10,711
February	13,615	11,481
March	14,421	12,379
April	14,650	12,746
May	14,653	12,742
June	14,649	12,742

QUALITY

QO/LETT						
	Quantity	Base Number	Contract	AT	Region	England
% of FP17s for the same patient ID Re-attending within 3 months - Children	35	1,732	2.0%	9.5%	12.3%	11.8%
% of FP17s for the same patient ID Re-attending within 3 months - Adults	146	3,735	3.9%	13.7%	15.9%	15.7%
% of FP17s for the same patient ID Re-attending between 3 & 9 months - Children	641	1,732	37.0%	60.7%	60.2%	58.9%
% of FP17s for the same patient ID Re-attending between 3 & 9 months - Adults	1,548	3,735	41.4%	54.1%	53.0%	50.8%
% of FP17s for Band 1 Urgent Courses	38	5,536	0.7%	7.5%	9.1%	9.1%
% of FP17s Relating to Free Repair or Replacements	18	5,536	0.3%	1.2%	1.0%	0.8%
% of FP17s Relating to Continuations	34	5,536	0.6%	1.1%	1.0%	0.9%
% of Patients satisfied with the dentistry they have received	3	3	N/A	94.4%	93.2%	92.5%
% of Patients satisfied with the time they had to wait for an appointment	2	3	N/A	86.1%	88.1%	87.0%

^{*} This is based on patients treated on this contract for their most recent course of treatment.



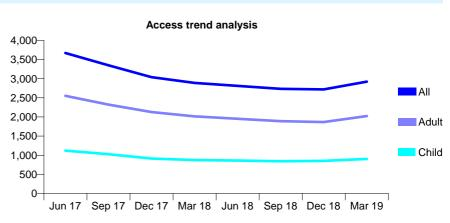
Q51 - Vital Signs At a Glance Contract Report for 101370/0069 - Year end March 2019

Name or company name	Whitecross Dental Care Limited
Contract type name	GDS Contract
Purpose of contract	General
Contract start date	26/05/2006
Contract end date	

18/19 Contracted general activity (UDA)	14,267
Carry forward general activity (UDA)	0
18/19 Contracted orthodontic activity (UOA)	0
Carry forward orthodontic activity (UOA)	0
Baseline contract value	£415,189.43

ACCESS*

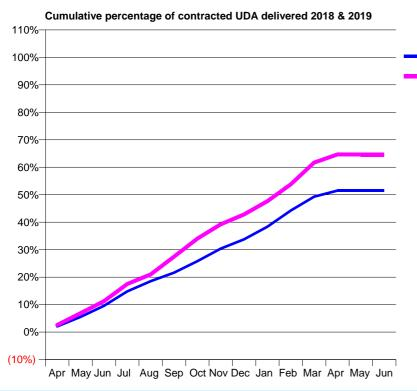
Patients seen in 24 months		Change since previous quarter
Quarter ending March 2018	2,889	
Quarter ending June 2018	2,813	1
Quarter ending September 2018	2,733	\
Quarter ending December 2018	2,719	\rightarrow
Quarter ending March 2019	2,924	1
Variance since March 2018	1.2%	\rightarrow



2018

2019

ACTIVITY



Adjusted Scheduled Activity (UDA		
Month	2018	2019
April	298	373
May	791	987
June	1,364	1,607
July	2,118	2,502
August	2,646	3,000
September	3,085	3,917
October	3,682	4,856
November	4,335	5,601
December	4,818	6,108
January	5,475	6,797
February	6,313	7,676
March	7,035	8,802
April	7,348	9,225
May	7,348	9,222
June	7,348	9,222

	Quantity	Base Number	Contract	AT	Region	England
% of FP17s for the same patient ID Re-attending within 3 months - Children	117	1,450	8.1%	9.5%	12.3%	11.8%
% of FP17s for the same patient ID Re-attending within 3 months - Adults	265	2,618	10.1%	13.7%	15.9%	15.7%
% of FP17s for the same patient ID Re-attending between 3 & 9 months - Children	811	1,450	55.9%	60.7%	60.2%	58.9%
% of FP17s for the same patient ID Re-attending between 3 & 9 months - Adults	1,229	2,618	46.9%	54.1%	53.0%	50.8%
% of FP17s for Band 1 Urgent Courses	187	4,097	4.6%	7.5%	9.1%	9.1%
% of FP17s Relating to Free Repair or Replacements	25	4,097	0.6%	1.2%	1.0%	0.8%
% of FP17s Relating to Continuations	50	4,097	1.2%	1.1%	1.0%	0.9%
% of Patients satisfied with the dentistry they have received	0	0	N/A	94.4%	93.2%	92.5%
% of Patients satisfied with the time they had to wait for an appointment	0	0	N/A	86.1%	88.1%	87.0%

^{*} This is based on patients treated on this contract for their most recent course of treatment.

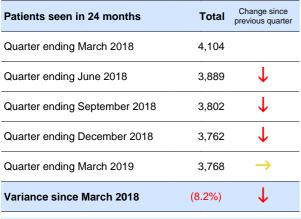


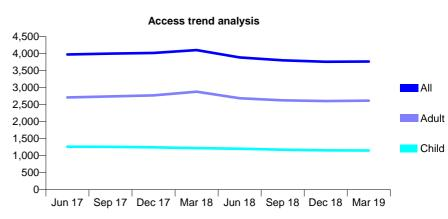
Q51 - Vital Signs At a Glance Contract Report for 101370/0109 - Year end March 2019

Name or company name	Petrie Tucker & Partners Ltd
Contract type name	GDS Contract
Purpose of contract	General
Contract start date	01/10/2008
Contract end date	

18/19 Contracted general activity (UDA)	12,748
Carry forward general activity (UDA)	0
18/19 Contracted orthodontic activity (UOA)	0
Carry forward orthodontic activity (UOA)	0
Baseline contract value	£363,467.87

ACCESS*

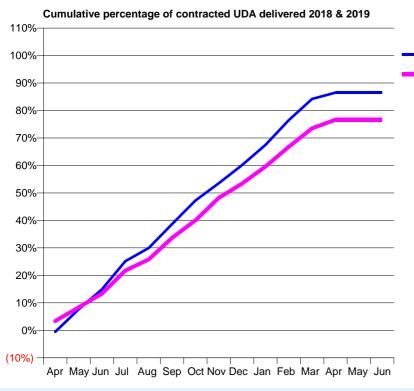




2018

2019

ACTIVITY



Adjusted Scheduled Activity (UDA			
2018	2019		
-69	428		
973	1,062		
1,904	1,703		
3,207	2,769		
3,820	3,287		
4,927	4,287		
6,018	5,099		
6,822	6,144		
7,663	6,808		
8,598	7,595		
9,750	8,515		
10,736	9,373		
11,026	9,766		
11,026	9,767		
11,026	9,768		
	2018 -69 973 1,904 3,207 3,820 4,927 6,018 6,822 7,663 8,598 9,750 10,736 11,026 11,026		

	Quantity	Base Number	Contract	AT	Region	England
% of FP17s for the same patient ID Re-attending within 3 months - Children	55	1,444	3.8%	9.5%	12.3%	11.8%
% of FP17s for the same patient ID Re-attending within 3 months - Adults	244	2,764	8.8%	13.7%	15.9%	15.7%
% of FP17s for the same patient ID Re-attending between 3 & 9 months - Children	808	1,444	56.0%	60.7%	60.2%	58.9%
% of FP17s for the same patient ID Re-attending between 3 & 9 months - Adults	1,231	2,764	44.5%	54.1%	53.0%	50.8%
% of FP17s for Band 1 Urgent Courses	253	4,249	6.0%	7.5%	9.1%	9.1%
% of FP17s Relating to Free Repair or Replacements	47	4,249	1.1%	1.2%	1.0%	0.8%
% of FP17s Relating to Continuations	48	4,249	1.1%	1.1%	1.0%	0.9%
% of Patients satisfied with the dentistry they have received	1	2	N/A	94.4%	93.2%	92.5%
% of Patients satisfied with the time they had to wait for an appointment	1	2	N/A	86.1%	88.1%	87.0%

^{*} This is based on patients treated on this contract for their most recent course of treatment.



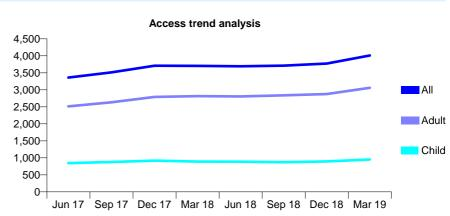
Q51 - Vital Signs At a Glance Contract Report for 101435/0106 - Year end March 2019

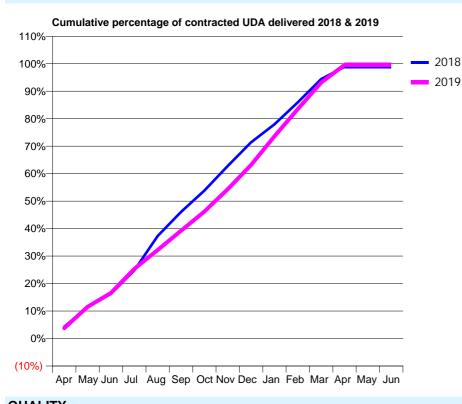
Name or company name	IDH Limited
Contract type name	GDS Contract
Purpose of contract	General
Contract start date	01/08/2008
Contract end date	

18/19 Contracted general activity (UDA)	11,883
Carry forward general activity (UDA)	132
18/19 Contracted orthodontic activity (UOA)	0
Carry forward orthodontic activity (UOA)	0
Baseline contract value	£354,951.71

ACCESS*

Patients seen in 24 months	Total	Change since previous quarter
Quarter ending March 2018	3,705	
Quarter ending June 2018	3,694	\rightarrow
Quarter ending September 2018	3,711	\rightarrow
Quarter ending December 2018	3,774	\rightarrow
Quarter ending March 2019	4,011	1
Variance since March 2018	8.3%	1





	Adjusted Scheduled Activ	vity (UDA)
Month	2018	2019
April	511	448
May	1,359	1,371
June	1,932	1,972
July	2,949	3,012
August	4,434	3,828
September	5,471	4,658
October	6,397	5,491
November	7,463	6,458
December	8,485	7,504
January	9,263	8,742
February	10,212	9,923
March	11,215	11,066
April	11,751	11,831
May	11,751	11,831
June	11,751	11,831

QUALITY						
	Quantity	Base Number	Contract	AT	Region	England
% of FP17s for the same patient ID Re-attending within 3 months - Children	96	1,630	5.9%	9.5%	12.3%	11.8%
% of FP17s for the same patient ID Re-attending within 3 months - Adults	498	4,582	10.9%	13.7%	15.9%	15.7%
% of FP17s for the same patient ID Re-attending between 3 & 9 months - Children	1,131	1,630	69.4%	60.7%	60.2%	58.9%
% of FP17s for the same patient ID Re-attending between 3 & 9 months - Adults	2,901	4,582	63.3%	54.1%	53.0%	50.8%
% of FP17s for Band 1 Urgent Courses	344	6,248	5.5%	7.5%	9.1%	9.1%
% of FP17s Relating to Free Repair or Replacements	50	6,248	0.8%	1.2%	1.0%	0.8%
% of FP17s Relating to Continuations	79	6,248	1.3%	1.1%	1.0%	0.9%
% of Patients satisfied with the dentistry they have received	1	1	N/A	94.4%	93.2%	92.5%
% of Patients satisfied with the time they had to wait for an appointment	1	1	N/A	86.1%	88.1%	87.0%

^{*} This is based on patients treated on this contract for their most recent course of treatment.



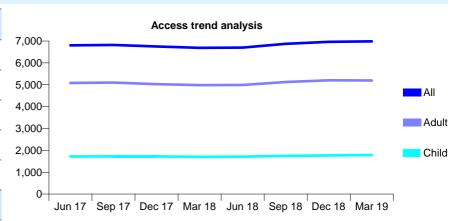
Q51 - Vital Signs At a Glance Contract Report for 101435/0112 - Year end March 2019

Name or company name	IDH Limited
Contract type name	GDS Contract
Purpose of contract	General
Contract start date	01/08/2008
Contract end date	

18/19 Contracted general activity (UDA)	18,223
Carry forward general activity (UDA)	652
18/19 Contracted orthodontic activity (UOA)	0
Carry forward orthodontic activity (UOA)	0
Baseline contract value	£514,406.14

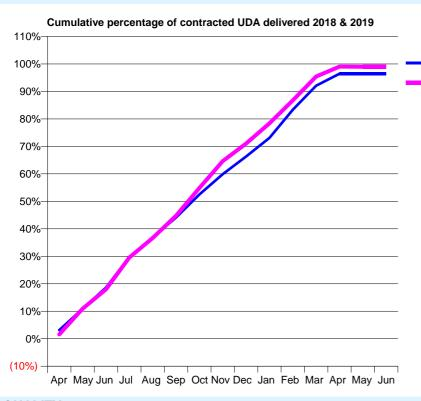
ACCESS*





2018

ACTIVITY



	Adjusted Scheduled Activ	vity (UDA)
Month	2018	2019
April	571	287
May	1,986	1,991
June	3,390	3,269
July	5,410	5,384
August	6,725	6,680
September	8,031	8,152
October	9,568	9,996
November	10,918	11,778
December	12,080	12,941
January	13,317	14,287
February	15,189	15,806
March	16,781	17,387
April	17,571	18,046
May	17,570	18,037
June	17,571	18,037

QUALITY

	Quantity	Base Number	Contract	AT	Region	England
% of FP17s for the same patient ID Re-attending within 3 months - Children	111	2,231	5.0%	9.5%	12.3%	11.8%
% of FP17s for the same patient ID Re-attending within 3 months - Adults	581	6,154	9.4%	13.7%	15.9%	15.7%
% of FP17s for the same patient ID Re-attending between 3 & 9 months - Children	1,073	2,231	48.1%	60.7%	60.2%	58.9%
% of FP17s for the same patient ID Re-attending between 3 & 9 months - Adults	2,762	6,154	44.9%	54.1%	53.0%	50.8%
% of FP17s for Band 1 Urgent Courses	355	8,372	4.2%	7.5%	9.1%	9.1%
% of FP17s Relating to Free Repair or Replacements	27	8,372	0.3%	1.2%	1.0%	0.8%
% of FP17s Relating to Continuations	168	8,372	2.0%	1.1%	1.0%	0.9%
% of Patients satisfied with the dentistry they have received	3	3	N/A	94.4%	93.2%	92.5%
% of Patients satisfied with the time they had to wait for an appointment	3	3	N/A	86.1%	88.1%	87.0%

^{*} This is based on patients treated on this contract for their most recent course of treatment.

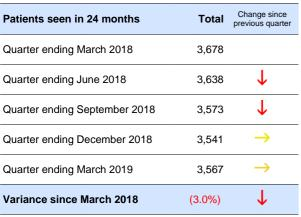


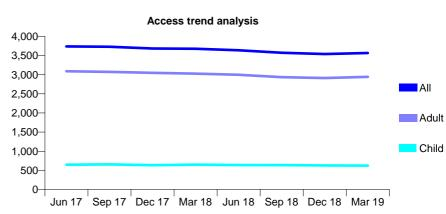
Q51 - Vital Signs At a Glance Contract Report for 101613/0001 - Year end March 2019

Name or company name	Yorkshire Smiles Limited
Contract type name	GDS Contract
Purpose of contract	General
Contract start date	01/07/2012
Contract end date	

18/19 Contracted general activity (UDA)	16,000
Carry forward general activity (UDA)	0
18/19 Contracted orthodontic activity (UOA)	0
Carry forward orthodontic activity (UOA)	0
Baseline contract value	£456,112.21

ACCESS*

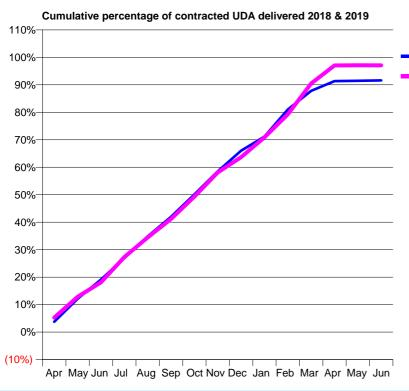




2018

2019

ACTIVITY



	Adjusted Scheduled Activ	ity (UDA)
Month	2018	2019
April	603	850
May	1,939	2,060
June	3,060	2,894
July	4,306	4,372
August	5,579	5,515
September	6,711	6,586
October	8,014	7,891
November	9,363	9,296
December	10,561	10,182
January	11,387	11,338
February	12,964	12,677
March	14,047	14,479
April	14,614	15,530
May	14,632	15,535
June	14,654	15,532

	Quantity	Base Number	Contract	AT	Region	England
% of FP17s for the same patient ID Re-attending within 3 months - Children	80	1,045	7.7%	9.5%	12.3%	11.8%
% of FP17s for the same patient ID Re-attending within 3 months - Adults	698	4,379	15.9%	13.7%	15.9%	15.7%
% of FP17s for the same patient ID Re-attending between 3 & 9 months - Children	639	1,045	61.1%	60.7%	60.2%	58.9%
% of FP17s for the same patient ID Re-attending between 3 & 9 months - Adults	2,365	4,379	54.0%	54.1%	53.0%	50.8%
% of FP17s for Band 1 Urgent Courses	357	5,538	6.4%	7.5%	9.1%	9.1%
% of FP17s Relating to Free Repair or Replacements	117	5,538	2.1%	1.2%	1.0%	0.8%
% of FP17s Relating to Continuations	96	5,538	1.7%	1.1%	1.0%	0.9%
% of Patients satisfied with the dentistry they have received	3	3	N/A	94.4%	93.2%	92.5%
% of Patients satisfied with the time they had to wait for an appointment	3	3	N/A	86.1%	88.1%	87.0%

^{*} This is based on patients treated on this contract for their most recent course of treatment.

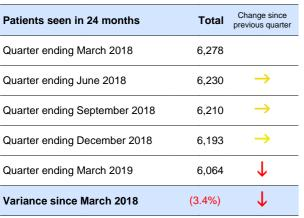


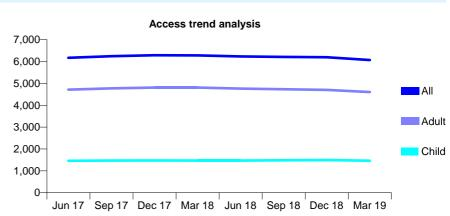
Q51 - Vital Signs At a Glance Contract Report for 102334/0001 - Year end March 2019

Name or company name	157 Dental Care Limited
Contract type name	GDS Contract
Purpose of contract	General
Contract start date	01/11/2010
Contract end date	

18/19 Contracted general activity (UDA)	17,639
Carry forward general activity (UDA)	47
18/19 Contracted orthodontic activity (UOA)	0
Carry forward orthodontic activity (UOA)	0
Baseline contract value	£510,100.21

ACCESS*

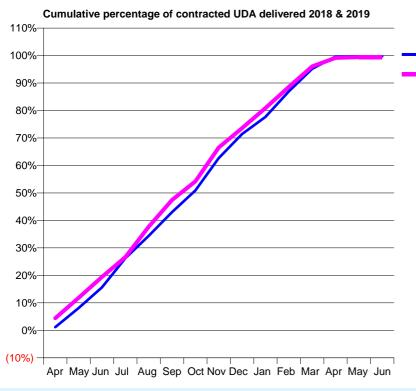




2018

2019

ACTIVITY



	Adjusted Scheduled Act	ivity (UDA)
Month	2018	2019
April	202	777
May	1,432	2,086
June	2,757	3,423
July	4,626	4,699
August	6,065	6,650
September	7,589	8,368
October	8,979	9,564
November	11,058	11,736
December	12,601	12,976
January	13,693	14,268
February	15,337	15,620
March	16,784	16,941
April	17,569	17,487
May	17,587	17,533
June	17,592	17,533

	Quantity	Base Number	Contract	AT	Region	England
% of FP17s for the same patient ID Re-attending within 3 months - Children	120	2,305	5.2%	9.5%	12.3%	11.8%
% of FP17s for the same patient ID Re-attending within 3 months - Adults	820	5,940	13.8%	13.7%	15.9%	15.7%
% of FP17s for the same patient ID Re-attending between 3 & 9 months - Children	1,551	2,305	67.3%	60.7%	60.2%	58.9%
% of FP17s for the same patient ID Re-attending between 3 & 9 months - Adults	2,830	5,940	47.6%	54.1%	53.0%	50.8%
% of FP17s for Band 1 Urgent Courses	700	8,241	8.5%	7.5%	9.1%	9.1%
% of FP17s Relating to Free Repair or Replacements	160	8,241	1.9%	1.2%	1.0%	0.8%
% of FP17s Relating to Continuations	204	8,241	2.5%	1.1%	1.0%	0.9%
% of Patients satisfied with the dentistry they have received	1	1	N/A	94.4%	93.2%	92.5%
% of Patients satisfied with the time they had to wait for an appointment	1	1	N/A	86.1%	88.1%	87.0%

^{*} This is based on patients treated on this contract for their most recent course of treatment.



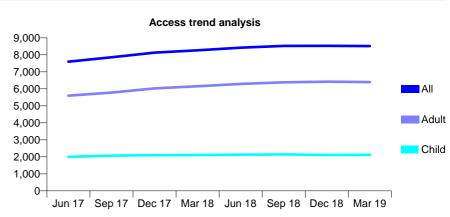
Q51 - Vital Signs At a Glance Contract Report for 104221/0001 - Year end March 2019

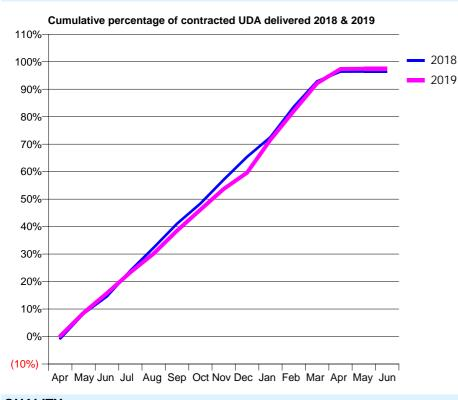
Name or company name	Hoyland Family Dental Centre
Contract type name	GDS Contract
Purpose of contract	General
Contract start date	01/01/2009
Contract end date	

18/19 Contracted general activity (UDA)	24,001
Carry forward general activity (UDA)	855
18/19 Contracted orthodontic activity (UOA)	0
Carry forward orthodontic activity (UOA)	0
Baseline contract value	£684,310.66

ACCESS*







	Adjusted Scheduled Acti	vity (UDA)
Month	2018	2019
April	-178	41
May	2,003	2,073
June	3,510	3,787
July	5,753	5,599
August	7,760	7,240
September	9,851	9,243
October	11,613	11,076
November	13,701	12,895
December	15,691	14,312
January	17,419	17,185
February	20,072	19,698
March	22,294	22,123
April	23,136	23,362
May	23,146	23,381
June	23,146	23,383

QUALITY						
	Quantity	Base Number	Contract	AT	Region	England
% of FP17s for the same patient ID Re-attending within 3 months - Children	194	3,100	6.3%	9.5%	12.3%	11.8%
% of FP17s for the same patient ID Re-attending within 3 months - Adults	758	8,403	9.0%	13.7%	15.9%	15.7%
% of FP17s for the same patient ID Re-attending between 3 & 9 months - Children	1,940	3,100	62.6%	60.7%	60.2%	58.9%
% of FP17s for the same patient ID Re-attending between 3 & 9 months - Adults	4,857	8,403	57.8%	54.1%	53.0%	50.8%
% of FP17s for Band 1 Urgent Courses	512	11,718	4.4%	7.5%	9.1%	9.1%
% of FP17s Relating to Free Repair or Replacements	126	11,718	1.1%	1.2%	1.0%	0.8%
% of FP17s Relating to Continuations	131	11,718	1.1%	1.1%	1.0%	0.9%
% of Patients satisfied with the dentistry they have received	9	11	81.8%	94.4%	93.2%	92.5%
% of Patients satisfied with the time they had to wait for an appointment	10	11	90.9%	86.1%	88.1%	87.0%

^{*} This is based on patients treated on this contract for their most recent course of treatment.



All

Adult

Child

Q51 - Vital Signs At a Glance Contract Report for 108022/0001 - Year end March 2019

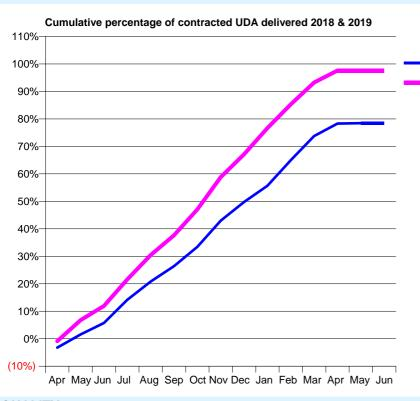
Name or company name	P B Robinson Doncaster Ltd	
Contract type name	GDS Contract	
Purpose of contract	General	
Contract start date	01/10/2011	
Contract end date		

18/19 Contracted general activity (UDA)	28,644
Carry forward general activity (UDA)	0
18/19 Contracted orthodontic activity (UOA)	0
Carry forward orthodontic activity (UOA)	0
Baseline contract value	£833,589.79

ACCESS*



ACTIVITY



	Adjusted Scheduled Act	ivity (UDA)
Month	2018	2019
April	-937	-261
May	449	1,945
June	1,644	3,414
July	4,060	6,181
August	5,962	8,718
September	7,559	10,783
October	9,581	13,481
November	12,304	16,845
December	14,253	19,223
January	15,952	21,964
February	18,611	24,439
March	21,127	26,701
April	22,430	27,963
May	22,470	27,960
June	22,471	27,960

QUALITY

	Quantity	Base Number	Contract	AT	Region	England
% of FP17s for the same patient ID Re-attending within 3 months - Children	284	3,353	8.5%	9.5%	12.3%	11.8%
% of FP17s for the same patient ID Re-attending within 3 months - Adults	1,328	10,188	13.0%	13.7%	15.9%	15.7%
% of FP17s for the same patient ID Re-attending between 3 & 9 months - Children	1,749	3,353	52.2%	60.7%	60.2%	58.9%
% of FP17s for the same patient ID Re-attending between 3 & 9 months - Adults	5,066	10,188	49.7%	54.1%	53.0%	50.8%
% of FP17s for Band 1 Urgent Courses	1,105	13,479	8.2%	7.5%	9.1%	9.1%
% of FP17s Relating to Free Repair or Replacements	187	13,479	1.4%	1.2%	1.0%	0.8%
% of FP17s Relating to Continuations	112	13,479	0.8%	1.1%	1.0%	0.9%
% of Patients satisfied with the dentistry they have received	0	0	N/A	94.4%	93.2%	92.5%
% of Patients satisfied with the time they had to wait for an appointment	0	0	N/A	86.1%	88.1%	87.0%

2018

2019

^{*} This is based on patients treated on this contract for their most recent course of treatment.

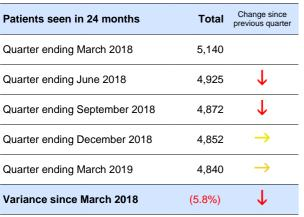


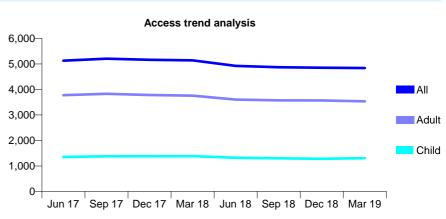
Q51 - Vital Signs At a Glance Contract Report for 108022/0002 - Year end March 2019

Name or company name	P B Robinson Doncaster Ltd
Contract type name	GDS Contract
Purpose of contract	General
Contract start date	01/10/2011
Contract end date	

18/19 Contracted general activity (UDA)	14,348
Carry forward general activity (UDA)	551
18/19 Contracted orthodontic activity (UOA)	0
Carry forward orthodontic activity (UOA)	0
Baseline contract value	£417,611.09

ACCESS*

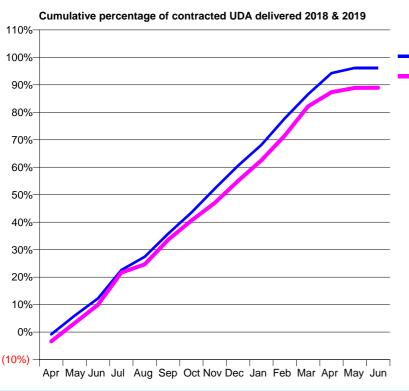




2018

2019

ACTIVITY



	Adjusted Scheduled Activ	vity (UDA)
Month	2018	2019
April	-118	-486
May	857	473
June	1,758	1,429
July	3,241	3,108
August	3,932	3,536
September	5,131	4,815
October	6,242	5,823
November	7,492	6,747
December	8,690	7,894
January	9,780	8,973
February	11,161	10,263
March	12,421	11,792
April	13,523	12,531
May	13,796	12,751
June	13,797	12,759

QUALITY

407.						
	Quantity	Base Number	Contract	AT	Region	England
% of FP17s for the same patient ID Re-attending within 3 months - Children	139	1,737	8.0%	9.5%	12.3%	11.8%
% of FP17s for the same patient ID Re-attending within 3 months - Adults	434	4,258	10.2%	13.7%	15.9%	15.7%
% of FP17s for the same patient ID Re-attending between 3 & 9 months - Children	962	1,737	55.4%	60.7%	60.2%	58.9%
% of FP17s for the same patient ID Re-attending between 3 & 9 months - Adults	2,216	4,258	52.0%	54.1%	53.0%	50.8%
% of FP17s for Band 1 Urgent Courses	410	5,851	7.0%	7.5%	9.1%	9.1%
% of FP17s Relating to Free Repair or Replacements	22	5,851	0.4%	1.2%	1.0%	0.8%
% of FP17s Relating to Continuations	27	5,851	0.5%	1.1%	1.0%	0.9%
% of Patients satisfied with the dentistry they have received	0	0	N/A	94.4%	93.2%	92.5%
% of Patients satisfied with the time they had to wait for an appointment	0	0	N/A	86.1%	88.1%	87.0%

^{*} This is based on patients treated on this contract for their most recent course of treatment.



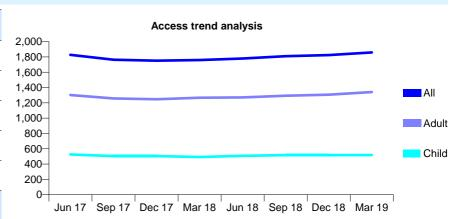
Q51 - Vital Signs At a Glance Contract Report for 108022/0003 - Year end March 2019

Name or company name	P B Robinson Doncaster Ltd
Contract type name	GDS Contract
Purpose of contract	General
Contract start date	01/10/2011
Contract end date	

18/19 Contracted general activity (UDA)	4,696
Carry forward general activity (UDA)	120
18/19 Contracted orthodontic activity (UOA)	0
Carry forward orthodontic activity (UOA)	0
Baseline contract value	£136,660.50

ACCESS*

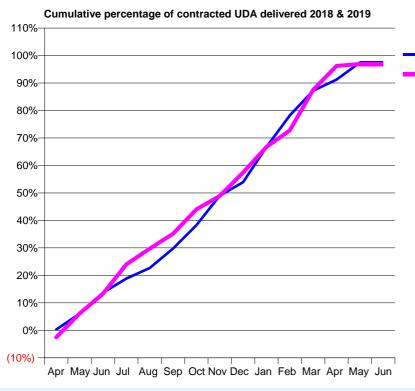
Patients seen in 24 months	Total	Change since previous quarter
Quarter ending March 2018	1,759	
Quarter ending June 2018	1,779	\rightarrow
Quarter ending September 2018	1,810	\rightarrow
Quarter ending December 2018	1,824	\rightarrow
Quarter ending March 2019	1,859	\rightarrow
Variance since March 2018	5.7%	1



2018

2019

ACTIVITY



	Adjusted Scheduled Activity	ty (UDA)
Month	2018	2019
April	14	-120
May	285	288
June	642	624
July	885	1,128
August	1,065	1,395
September	1,396	1,651
October	1,797	2,068
November	2,301	2,297
December	2,531	2,697
January	3,132	3,134
February	3,672	3,417
March	4,096	4,110
April	4,284	4,518
May	4,576	4,551
June	4,576	4,551

	Quantity	Base Number	Contract	AT	Region	England
% of FP17s for the same patient ID Re-attending within 3 months - Children	48	638	7.5%	9.5%	12.3%	11.8%
% of FP17s for the same patient ID Re-attending within 3 months - Adults	238	1,746	13.6%	13.7%	15.9%	15.7%
% of FP17s for the same patient ID Re-attending between 3 & 9 months - Children	280	638	43.9%	60.7%	60.2%	58.9%
% of FP17s for the same patient ID Re-attending between 3 & 9 months - Adults	818	1,746	46.8%	54.1%	53.0%	50.8%
% of FP17s for Band 1 Urgent Courses	208	2,345	8.9%	7.5%	9.1%	9.1%
% of FP17s Relating to Free Repair or Replacements	28	2,345	1.2%	1.2%	1.0%	0.8%
% of FP17s Relating to Continuations	54	2,345	2.3%	1.1%	1.0%	0.9%
% of Patients satisfied with the dentistry they have received	0	0	N/A	94.4%	93.2%	92.5%
% of Patients satisfied with the time they had to wait for an appointment	0	0	N/A	86.1%	88.1%	87.0%

^{*} This is based on patients treated on this contract for their most recent course of treatment.



Adult

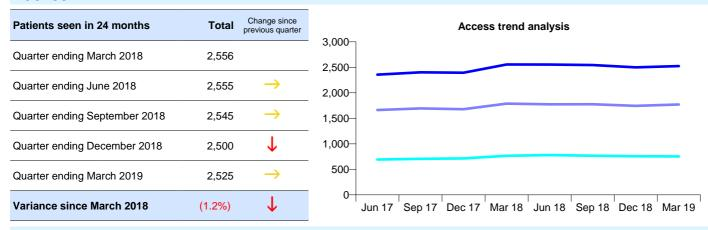
Child

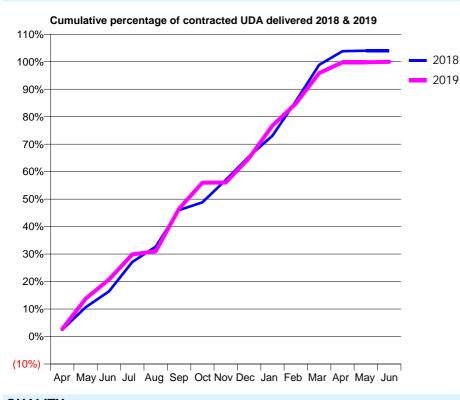
Q51 - Vital Signs At a Glance Contract Report for 108022/0004 - Year end March 2019

Name or company name	P B Robinson Doncaster Ltd
Contract type name	GDS Contract
Purpose of contract	General
Contract start date	01/10/2011
Contract end date	

18/19 Contracted general activity (UDA)	6,618
Carry forward general activity (UDA)	-132
18/19 Contracted orthodontic activity (UOA)	0
Carry forward orthodontic activity (UOA)	0
Baseline contract value	£192,595.21

ACCESS*





	Adjusted Scheduled Activ	ity (UDA)
Month	2018	2019
April	165	179
May	704	911
June	1,086	1,373
July	1,795	1,980
August	2,163	2,052
September	3,044	3,075
October	3,230	3,707
November	3,772	3,709
December	4,335	4,296
January	4,836	5,079
February	5,666	5,608
March	6,542	6,344
April	6,871	6,602
May	6,882	6,604
June	6,883	6,616

QUALITY						
	Quantity	Base Number	Contract	AT	Region	England
% of FP17s for the same patient ID Re-attending within 3 months - Children	82	872	9.4%	9.5%	12.3%	11.8%
% of FP17s for the same patient ID Re-attending within 3 months - Adults	273	1,966	13.9%	13.7%	15.9%	15.7%
% of FP17s for the same patient ID Re-attending between 3 & 9 months - Children	364	872	41.7%	60.7%	60.2%	58.9%
% of FP17s for the same patient ID Re-attending between 3 & 9 months - Adults		1,966	37.2%	54.1%	53.0%	50.8%
% of FP17s for Band 1 Urgent Courses		2,787	9.9%	7.5%	9.1%	9.1%
% of FP17s Relating to Free Repair or Replacements		2,787	1.0%	1.2%	1.0%	0.8%
% of FP17s Relating to Continuations		2,787	0.8%	1.1%	1.0%	0.9%
% of Patients satisfied with the dentistry they have received	0	0	N/A	94.4%	93.2%	92.5%
% of Patients satisfied with the time they had to wait for an appointment	0	0	N/A	86.1%	88.1%	87.0%

^{*} This is based on patients treated on this contract for their most recent course of treatment.



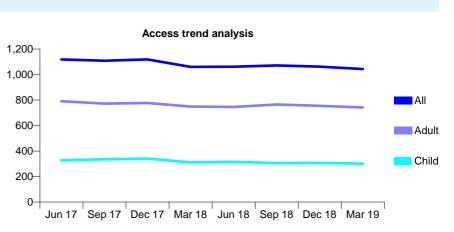
Q51 - Vital Signs At a Glance Contract Report for 108022/0005 - Year end March 2019

Name or company name	P B Robinson Doncaster Ltd
Contract type name	GDS Contract
Purpose of contract	General
Contract start date	01/11/2011
Contract end date	

18/19 Contracted general activity (UDA)	3,346
Carry forward general activity (UDA)	1
18/19 Contracted orthodontic activity (UOA)	0
Carry forward orthodontic activity (UOA)	0
Baseline contract value	£89,163.41

ACCESS*

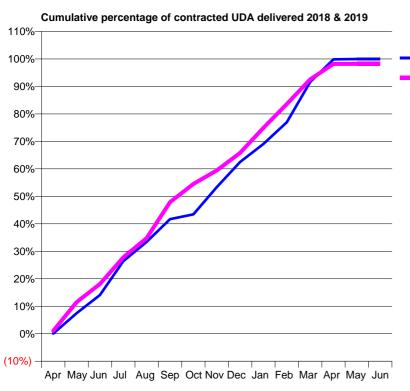




2018

2019

ACTIVITY



	Adjusted Scheduled Activity (UDA)				
Month	2018	2019			
April	2	36			
May	250	384			
June	471	605			
July	884	930			
August	1,119	1,165			
September	1,394	1,602			
October	1,454	1,823			
November	1,785	1,988			
December	2,090	2,202			
January	2,311	2,507			
February	2,575	2,796			
March	3,064	3,097			
April	3,341	3,286			
May	3,345	3,287			
June	3,345	3,287			

QUALITY

	Quantity	Base Number	Contract	AT	Region	England
% of FP17s for the same patient ID Re-attending within 3 months - Children	80	409	19.6%	9.5%	12.3%	11.8%
% of FP17s for the same patient ID Re-attending within 3 months - Adults	134	917	14.6%	13.7%	15.9%	15.7%
% of FP17s for the same patient ID Re-attending between 3 & 9 months - Children	171	409	41.8%	60.7%	60.2%	58.9%
% of FP17s for the same patient ID Re-attending between 3 & 9 months - Adults	389	917	42.4%	54.1%	53.0%	50.8%
% of FP17s for Band 1 Urgent Courses	109	1,289	8.5%	7.5%	9.1%	9.1%
% of FP17s Relating to Free Repair or Replacements	21	1,289	1.6%	1.2%	1.0%	0.8%
% of FP17s Relating to Continuations	10	1,289	0.8%	1.1%	1.0%	0.9%
% of Patients satisfied with the dentistry they have received	1	1	N/A	94.4%	93.2%	92.5%
% of Patients satisfied with the time they had to wait for an appointment	1	1	N/A	86.1%	88.1%	87.0%

^{*} This is based on patients treated on this contract for their most recent course of treatment.



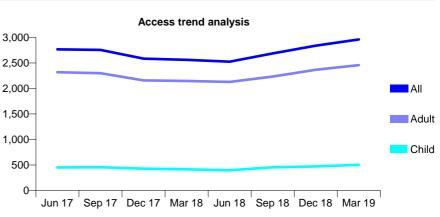
Q51 - Vital Signs At a Glance Contract Report for 108022/0006 - Year end March 2019

Name or company name	P B Robinson Doncaster Ltd
Contract type name	GDS Contract
Purpose of contract	General
Contract start date	01/11/2011
Contract end date	

18/19 Contracted general activity (UDA)	8,800
Carry forward general activity (UDA)	0
18/19 Contracted orthodontic activity (UOA)	0
Carry forward orthodontic activity (UOA)	0
Baseline contract value	£256,066.79

ACCESS*

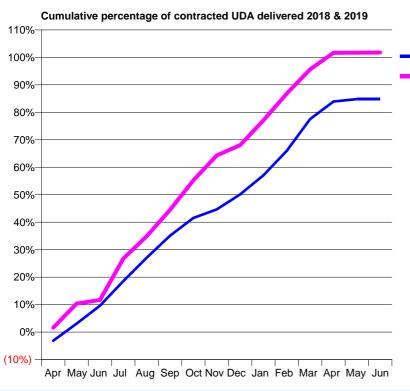




2018

2019

ACTIVITY



	Adjusted Scheduled Activ	vity (UDA)
Month	2018	2019
April	-276	142
May	274	915
June	844	1,030
July	1,636	2,354
August	2,383	3,071
September	3,087	3,916
October	3,655	4,862
November	3,931	5,660
December	4,408	5,985
January	5,021	6,781
February	5,808	7,642
March	6,825	8,415
April	7,384	8,944
May	7,461	8,949
June	7,461	8,952

46.1						
	Quantity	Base Number	Contract	AT	Region	England
% of FP17s for the same patient ID Re-attending within 3 months - Children	44	587	7.5%	9.5%	12.3%	11.8%
% of FP17s for the same patient ID Re-attending within 3 months - Adults	288	2,631	10.9%	13.7%	15.9%	15.7%
% of FP17s for the same patient ID Re-attending between 3 & 9 months - Children	216	587	36.8%	60.7%	60.2%	58.9%
% of FP17s for the same patient ID Re-attending between 3 & 9 months - Adults	917	2,631	34.9%	54.1%	53.0%	50.8%
% of FP17s for Band 1 Urgent Courses	243	3,171	7.7%	7.5%	9.1%	9.1%
% of FP17s Relating to Free Repair or Replacements	9	3,171	0.3%	1.2%	1.0%	0.8%
% of FP17s Relating to Continuations	39	3,171	1.2%	1.1%	1.0%	0.9%
% of Patients satisfied with the dentistry they have received	2	2	N/A	94.4%	93.2%	92.5%
% of Patients satisfied with the time they had to wait for an appointment	2	2	N/A	86.1%	88.1%	87.0%

^{*} This is based on patients treated on this contract for their most recent course of treatment.



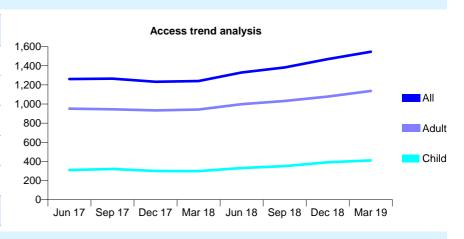
Q51 - Vital Signs At a Glance Contract Report for 108022/0007 - Year end March 2019

Name or company name	P B Robinson Doncaster Ltd	
Contract type name	GDS Contract	
Purpose of contract	General	
Contract start date	01/02/2013	
Contract end date		

18/19 Contracted general activity (UDA)	5,120
Carry forward general activity (UDA)	0
18/19 Contracted orthodontic activity (UOA)	0
Carry forward orthodontic activity (UOA)	0
Baseline contract value	£166,007.08

ACCESS*

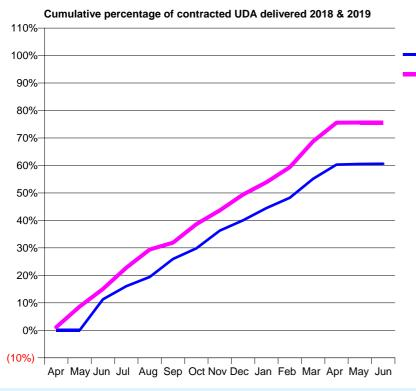
Patients seen in 24 months	Total	Change since previous quarter
Quarter ending March 2018	1,240	
Quarter ending June 2018	1,330	1
Quarter ending September 2018	1,383	1
Quarter ending December 2018	1,469	1
Quarter ending March 2019	1,547	1
Variance since March 2018	24.8%	1



2018

2019

ACTIVITY



Month 2018 April 0 May 0 June 578 July 821 August 995 September 1,330	ty (UDA)
May 0 June 578 July 821 August 995	2019
June 578 July 821 August 995	59
July 821 August 995	443
August 995	771
	1,168
September 1.330	1,505
7	1,633
October 1,527	1,978
November 1,857	2,235
December 2,050	2,530
January 2,279	2,759
February 2,471	3,039
March 2,823	3,522
April 3,087	3,869
May 3,099	3,871
June 3,103	3,871

	Quantity	Base Number	Contract	AT	Region	England
% of FP17s for the same patient ID Re-attending within 3 months - Children	43	524	8.2%	9.5%	12.3%	11.8%
% of FP17s for the same patient ID Re-attending within 3 months - Adults	166	1,396	11.9%	13.7%	15.9%	15.7%
% of FP17s for the same patient ID Re-attending between 3 & 9 months - Children	209	524	39.9%	60.7%	60.2%	58.9%
% of FP17s for the same patient ID Re-attending between 3 & 9 months - Adults	596	1,396	42.7%	54.1%	53.0%	50.8%
% of FP17s for Band 1 Urgent Courses	209	1,958	10.7%	7.5%	9.1%	9.1%
% of FP17s Relating to Free Repair or Replacements	13	1,958	0.7%	1.2%	1.0%	0.8%
% of FP17s Relating to Continuations	38	1,958	1.9%	1.1%	1.0%	0.9%
% of Patients satisfied with the dentistry they have received	1	1	N/A	94.4%	93.2%	92.5%
% of Patients satisfied with the time they had to wait for an appointment	1	1	N/A	86.1%	88.1%	87.0%

^{*} This is based on patients treated on this contract for their most recent course of treatment.

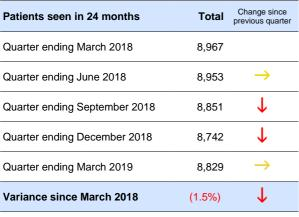


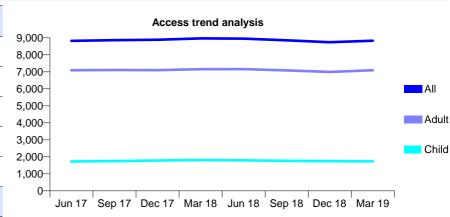
Q51 - Vital Signs At a Glance Contract Report for 109134/0001 - Year end March 2019

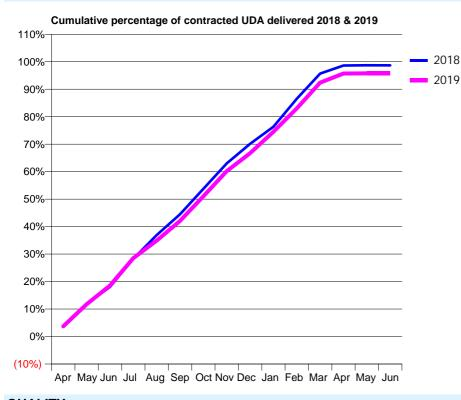
Name or company name	Number 9 Dental Care Ltd
Contract type name	GDS Contract
Purpose of contract	General
Contract start date	01/06/2014
Contract and date	

18/19 Contracted general activity (UDA)	27,894
Carry forward general activity (UDA)	365
18/19 Contracted orthodontic activity (UOA)	0
Carry forward orthodontic activity (UOA)	0
Baseline contract value	£802,877.58

ACCESS*







	Adjusted Scheduled Activ	vity (UDA)
Month	2018	2019
April	999	1,038
May	3,310	3,277
June	5,035	5,176
July	7,894	7,955
August	10,299	9,735
September	12,410	11,736
October	14,993	14,239
November	17,575	16,786
December	19,557	18,603
January	21,290	20,787
February	24,142	23,160
March	26,690	25,774
April	27,503	26,701
May	27,533	26,714
June	27,529	26,714

QUALITY						
	Quantity	Base Number	Contract	AT	Region	England
% of FP17s for the same patient ID Re-attending within 3 months - Children	215	2,924	7.4%	9.5%	12.3%	11.8%
% of FP17s for the same patient ID Re-attending within 3 months - Adults	1,532	11,525	13.3%	13.7%	15.9%	15.7%
% of FP17s for the same patient ID Re-attending between 3 & 9 months - Children	1,904	2,924	65.1%	60.7%	60.2%	58.9%
% of FP17s for the same patient ID Re-attending between 3 & 9 months - Adults	7,125	11,525	61.8%	54.1%	53.0%	50.8%
% of FP17s for Band 1 Urgent Courses	907	14,451	6.3%	7.5%	9.1%	9.1%
% of FP17s Relating to Free Repair or Replacements	221	14,451	1.5%	1.2%	1.0%	0.8%
% of FP17s Relating to Continuations	103	14,451	0.7%	1.1%	1.0%	0.9%
% of Patients satisfied with the dentistry they have received	3	3	N/A	94.4%	93.2%	92.5%
% of Patients satisfied with the time they had to wait for an appointment	2	3	N/A	86.1%	88.1%	87.0%

^{*} This is based on patients treated on this contract for their most recent course of treatment.



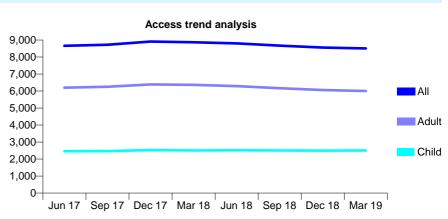
Q51 - Vital Signs At a Glance Contract Report for 109630/0001 - Year end March 2019

Name or company name	TSJ Smile Limited	
Contract type name	GDS Contract	
Purpose of contract	General	
Contract start date	01/04/2012	
Contract end date		

18/19 Contracted general activity (UDA)	25,537
Carry forward general activity (UDA)	0
18/19 Contracted orthodontic activity (UOA)	0
Carry forward orthodontic activity (UOA)	0
Baseline contract value	£738,450.40

ACCESS*

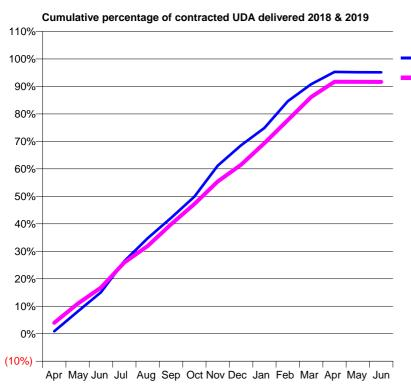




2018

2019

ACTIVITY



	Adjusted Scheduled Activ	ity (UDA)
Month	2018	2019
April	225	1,018
May	2,061	2,788
June	3,851	4,292
July	6,748	6,618
August	8,880	8,161
September	10,762	10,164
October	12,739	12,053
November	15,623	14,152
December	17,510	15,700
January	19,129	17,712
February	21,605	19,850
March	23,189	21,995
April	24,332	23,413
May	24,300	23,411
June	24,297	23,406

COALIT						
	Quantity	Base Number	Contract	AT	Region	England
% of FP17s for the same patient ID Re-attending within 3 months - Children	331	3,879	8.5%	9.5%	12.3%	11.8%
% of FP17s for the same patient ID Re-attending within 3 months - Adults	1,332	8,460	15.7%	13.7%	15.9%	15.7%
% of FP17s for the same patient ID Re-attending between 3 & 9 months - Children	2,386	3,879	61.5%	60.7%	60.2%	58.9%
% of FP17s for the same patient ID Re-attending between 3 & 9 months - Adults	4,524	8,460	53.5%	54.1%	53.0%	50.8%
% of FP17s for Band 1 Urgent Courses	1,286	12,024	10.7%	7.5%	9.1%	9.1%
% of FP17s Relating to Free Repair or Replacements	153	12,024	1.3%	1.2%	1.0%	0.8%
% of FP17s Relating to Continuations	100	12,024	0.8%	1.1%	1.0%	0.9%
% of Patients satisfied with the dentistry they have received	3	3	N/A	94.4%	93.2%	92.5%
% of Patients satisfied with the time they had to wait for an appointment	2	3	N/A	86.1%	88.1%	87.0%

^{*} This is based on patients treated on this contract for their most recent course of treatment.

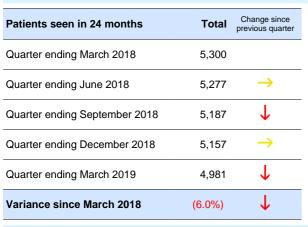


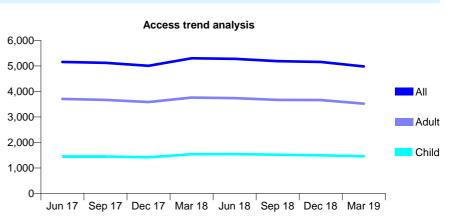
Q51 - Vital Signs At a Glance Contract Report for 109630/0002 - Year end March 2019

Name or company name	TSJ Smile Limited
Contract type name	GDS Contract
Purpose of contract	General
Contract start date	01/04/2012
Contract end date	

18/19 Contracted general activity (UDA)	15,000
Carry forward general activity (UDA)	0
18/19 Contracted orthodontic activity (UOA)	0
Carry forward orthodontic activity (UOA)	0
Baseline contract value	£427,676.35

ACCESS*

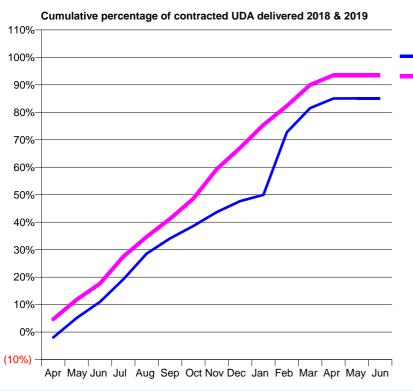




2018

2019

ACTIVITY



	Adjusted Scheduled Activ	vity (UDA)
Month	2018	2019
April	-292	708
May	771	1,773
June	1,652	2,652
July	2,883	4,124
August	4,288	5,203
September	5,113	6,184
October	5,797	7,288
November	6,551	8,895
December	7,148	10,058
January	7,492	11,313
February	10,905	12,344
March	12,228	13,497
April	12,755	14,028
May	12,756	14,028
June	12,756	14,031

QUALITY

QO/LETT 1						
	Quantity	Base Number	Contract	AT	Region	England
% of FP17s for the same patient ID Re-attending within 3 months - Children	233	2,258	10.3%	9.5%	12.3%	11.8%
% of FP17s for the same patient ID Re-attending within 3 months - Adults	902	5,001	18.0%	13.7%	15.9%	15.7%
% of FP17s for the same patient ID Re-attending between 3 & 9 months - Children	1,373	2,258	60.8%	60.7%	60.2%	58.9%
% of FP17s for the same patient ID Re-attending between 3 & 9 months - Adults	2,717	5,001	54.3%	54.1%	53.0%	50.8%
% of FP17s for Band 1 Urgent Courses	880	7,250	12.1%	7.5%	9.1%	9.1%
% of FP17s Relating to Free Repair or Replacements	126	7,250	1.7%	1.2%	1.0%	0.8%
% of FP17s Relating to Continuations	114	7,250	1.6%	1.1%	1.0%	0.9%
% of Patients satisfied with the dentistry they have received	2	2	N/A	94.4%	93.2%	92.5%
% of Patients satisfied with the time they had to wait for an appointment	2	2	N/A	86.1%	88.1%	87.0%

^{*} This is based on patients treated on this contract for their most recent course of treatment.

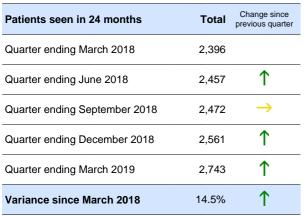


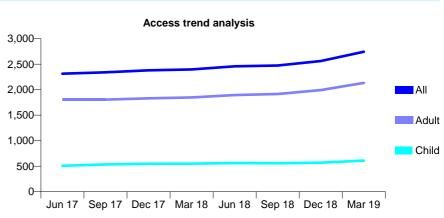
Q51 - Vital Signs At a Glance Contract Report for 109630/0006 - Year end March 2019

Name or company name	TSJ Smile Limited
Contract type name	GDS Contract
Purpose of contract	General
Contract start date	01/12/2012
Contract end date	

18/19 Contracted general activity (UDA)	7,500
Carry forward general activity (UDA)	127
18/19 Contracted orthodontic activity (UOA)	0
Carry forward orthodontic activity (UOA)	0
Baseline contract value	£213,838.16

ACCESS*

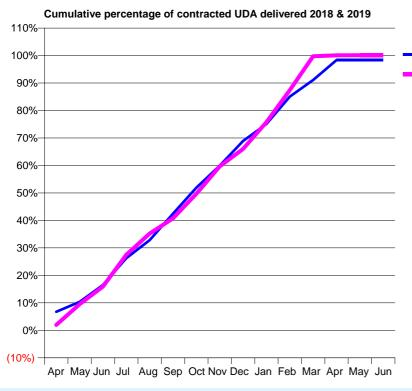




2018

2019

ACTIVITY



	Adjusted Scheduled Act	ivity (UDA)
Month	2018	2019
April	505	149
May	777	715
June	1,239	1,194
July	1,969	2,063
August	2,463	2,641
September	3,184	3,057
October	3,893	3,727
November	4,497	4,475
December	5,167	4,950
January	5,631	5,681
February	6,377	6,557
March	6,831	7,480
April	7,373	7,507
May	7,373	7,508
June	7,373	7,508

	Quantity	Base Number	Contract	AT	Region	England
% of FP17s for the same patient ID Re-attending within 3 months - Children	33	876	3.8%	9.5%	12.3%	11.8%
% of FP17s for the same patient ID Re-attending within 3 months - Adults	219	2,929	7.5%	13.7%	15.9%	15.7%
% of FP17s for the same patient ID Re-attending between 3 & 9 months - Children	525	876	59.9%	60.7%	60.2%	58.9%
% of FP17s for the same patient ID Re-attending between 3 & 9 months - Adults	1,584	2,929	54.1%	54.1%	53.0%	50.8%
% of FP17s for Band 1 Urgent Courses	100	3,643	2.7%	7.5%	9.1%	9.1%
% of FP17s Relating to Free Repair or Replacements	29	3,643	0.8%	1.2%	1.0%	0.8%
% of FP17s Relating to Continuations	43	3,643	1.2%	1.1%	1.0%	0.9%
% of Patients satisfied with the dentistry they have received	1	1	N/A	94.4%	93.2%	92.5%
% of Patients satisfied with the time they had to wait for an appointment	1	1	N/A	86.1%	88.1%	87.0%

^{*} This is based on patients treated on this contract for their most recent course of treatment.

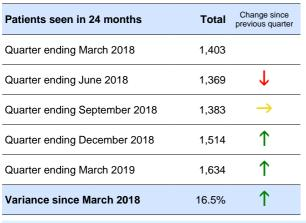


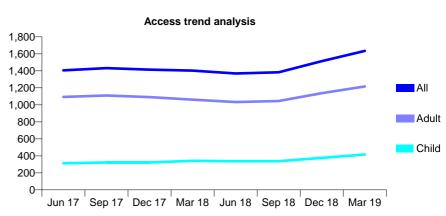
Q51 - Vital Signs At a Glance Contract Report for 109630/0007 - Year end March 2019

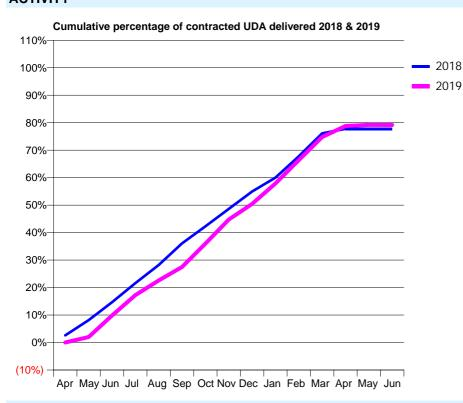
Name or company name	TSJ Smile Limited
Contract type name	GDS Contract
Purpose of contract	General
Contract start date	01/10/2015
Contract and date	

18/19 Contracted general activity (UDA)	6,086
Carry forward general activity (UDA)	0
18/19 Contracted orthodontic activity (UOA)	0
Carry forward orthodontic activity (UOA)	0
Baseline contract value	£173,522.53

ACCESS*







	Adjusted Scheduled Activ	ity (UDA)
Month	2018	2019
April	158	0
May	495	122
June	891	597
July	1,314	1,050
August	1,717	1,374
September	2,195	1,672
October	2,574	2,190
November	2,959	2,723
December	3,342	3,068
January	3,651	3,523
February	4,125	4,040
March	4,632	4,552
April	4,733	4,794
May	4,733	4,819
June	4,733	4,818

QUALITY						
	Quantity	Base Number	Contract	AT	Region	England
% of FP17s for the same patient ID Re-attending within 3 months - Children	45	691	6.5%	9.5%	12.3%	11.8%
% of FP17s for the same patient ID Re-attending within 3 months - Adults	171	1,779	9.6%	13.7%	15.9%	15.7%
% of FP17s for the same patient ID Re-attending between 3 & 9 months - Children		691	64.4%	60.7%	60.2%	58.9%
% of FP17s for the same patient ID Re-attending between 3 & 9 months - Adults	1,092	1,779	61.4%	54.1%	53.0%	50.8%
% of FP17s for Band 1 Urgent Courses		2,547	7.3%	7.5%	9.1%	9.1%
% of FP17s Relating to Free Repair or Replacements		2,547	0.7%	1.2%	1.0%	0.8%
% of FP17s Relating to Continuations	15	2,547	0.6%	1.1%	1.0%	0.9%
% of Patients satisfied with the dentistry they have received	0	0	N/A	94.4%	93.2%	92.5%
% of Patients satisfied with the time they had to wait for an appointment	0	0	N/A	86.1%	88.1%	87.0%

^{*} This is based on patients treated on this contract for their most recent course of treatment.

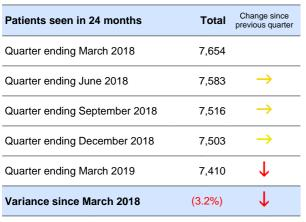


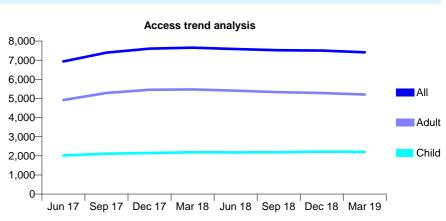
Q51 - Vital Signs At a Glance Contract Report for 109630/0008 - Year end March 2019

Name or company name	TSJ Smile Limited	
Contract type name	GDS Contract	
Purpose of contract	General	
Contract start date	01/10/2015	
Contract end date		

18/19 Contracted general activity (UDA)	24,500
Carry forward general activity (UDA)	0
18/19 Contracted orthodontic activity (UOA)	0
Carry forward orthodontic activity (UOA)	0
Baseline contract value	£698,505.75

ACCESS*

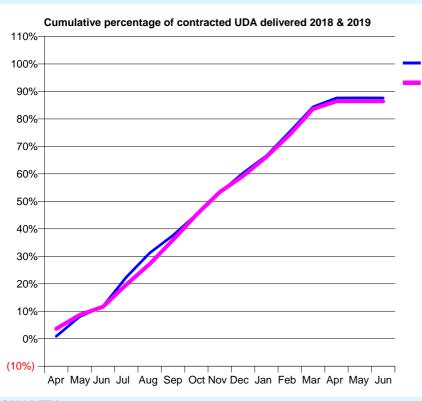




2018

2019

ACTIVITY



	Adjusted Scheduled Act	ivity (UDA)
Month	2018	2019
April	215	888
May	1,965	2,124
June	2,888	2,852
July	5,493	4,828
August	7,643	6,664
September	9,219	8,806
October	11,071	11,051
November	13,020	13,076
December	14,771	14,510
January	16,309	16,215
February	18,464	18,206
March	20,673	20,493
April	21,468	21,177
May	21,471	21,179
June	21,468	21,177

QUALITY

	Quantity	Base Number	Contract	AT	Region	England
% of FP17s for the same patient ID Re-attending within 3 months - Children		3,078	11.0%	9.5%	12.3%	11.8%
% of FP17s for the same patient ID Re-attending within 3 months - Adults	1,060	6,535	16.2%	13.7%	15.9%	15.7%
% of FP17s for the same patient ID Re-attending between 3 & 9 months - Children	1,700	3,078	55.2%	60.7%	60.2%	58.9%
% of FP17s for the same patient ID Re-attending between 3 & 9 months - Adults	3,159	6,535	48.3%	54.1%	53.0%	50.8%
% of FP17s for Band 1 Urgent Courses	1,354	9,624	14.1%	7.5%	9.1%	9.1%
% of FP17s Relating to Free Repair or Replacements	90	9,624	0.9%	1.2%	1.0%	0.8%
% of FP17s Relating to Continuations	98	9,624	1.0%	1.1%	1.0%	0.9%
% of Patients satisfied with the dentistry they have received	1	1	N/A	94.4%	93.2%	92.5%
% of Patients satisfied with the time they had to wait for an appointment	1	1	N/A	86.1%	88.1%	87.0%

^{*} This is based on patients treated on this contract for their most recent course of treatment.

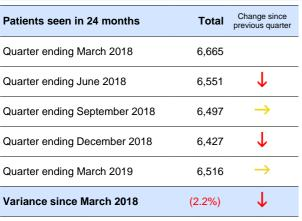


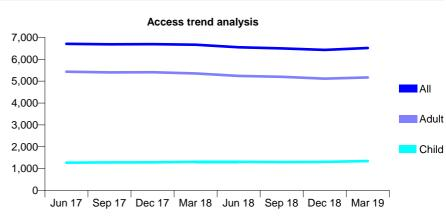
Q51 - Vital Signs At a Glance Contract Report for 109983/0001 - Year end March 2019

Name or company name	Smile Create Ltd
Contract type name	GDS Contract
Purpose of contract	General and Orthodontic
Contract start date	01/04/2012
Contract end date	

18/19 Contracted general activity (UDA)	15,796
Carry forward general activity (UDA)	310
18/19 Contracted orthodontic activity (UOA)	1,575
Carry forward orthodontic activity (UOA)	-13
Baseline contract value	£564,707.40

ACCESS*

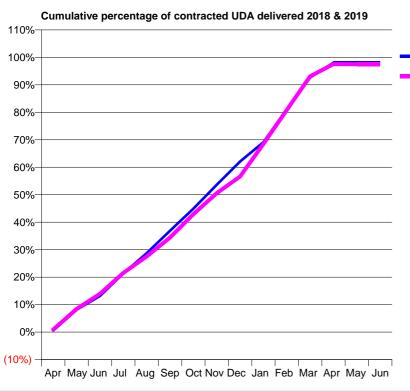




2018

2019

ACTIVITY



Adjusted Scheduled Activity (UDA)			
Month	2018	2019	
April	90	152	
May	1,287	1,333	
June	2,079	2,203	
July	3,371	3,403	
August	4,539	4,349	
September	5,827	5,437	
October	7,097	6,777	
November	8,471	7,990	
December	9,808	8,945	
January	10,920	10,814	
February	12,813	12,775	
March	14,632	14,700	
April	15,488	15,409	
May	15,485	15,399	
June	15,486	15,398	

407.						
	Quantity	Base Number	Contract	AT	Region	England
% of FP17s for the same patient ID Re-attending within 3 months - Children	249	2,231	11.2%	9.5%	12.3%	11.8%
% of FP17s for the same patient ID Re-attending within 3 months - Adults	989	7,393	13.4%	13.7%	15.9%	15.7%
% of FP17s for the same patient ID Re-attending between 3 & 9 months - Children	1,238	2,231	55.5%	60.7%	60.2%	58.9%
% of FP17s for the same patient ID Re-attending between 3 & 9 months - Adults	3,582	7,393	48.5%	54.1%	53.0%	50.8%
% of FP17s for Band 1 Urgent Courses	534	8,527	6.3%	7.5%	9.1%	9.1%
% of FP17s Relating to Free Repair or Replacements	89	8,527	1.0%	1.2%	1.0%	0.8%
% of FP17s Relating to Continuations	32	8,527	0.4%	1.1%	1.0%	0.9%
% of Patients satisfied with the dentistry they have received	4	4	N/A	94.4%	93.2%	92.5%
% of Patients satisfied with the time they had to wait for an appointment	4	4	N/A	86.1%	88.1%	87.0%

^{*} This is based on patients treated on this contract for their most recent course of treatment.



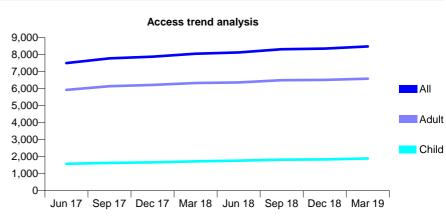
Q51 - Vital Signs At a Glance Contract Report for 110590/0001 - Year end March 2019

Name or company name	London Road Dental Practice Partnership
Name of company name	London Road Dental Fractice Farthership
Contract type name	GDS Contract
Purpose of contract	General
Contract start date	01/04/2012
Contract end date	

18/19 Contracted general activity (UDA)	23,897
Carry forward general activity (UDA)	0
18/19 Contracted orthodontic activity (UOA)	0
Carry forward orthodontic activity (UOA)	0
Baseline contract value	£777,056.03

ACCESS*

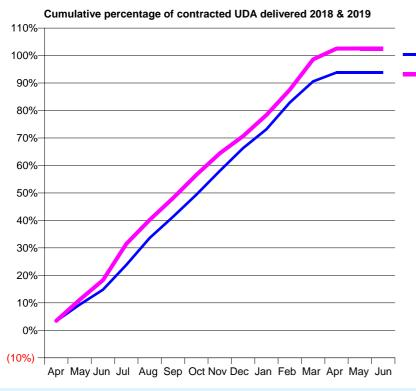




2018

2019

ACTIVITY



	Adjusted Scheduled Acti	vity (UDA)
Month	2018	2019
April	815	827
May	2,228	2,659
June	3,535	4,359
July	5,691	7,519
August	8,035	9,609
September	9,875	11,495
October	11,799	13,523
November	13,859	15,387
December	15,846	16,886
January	17,488	18,721
February	19,815	20,919
March	21,645	23,559
April	22,419	24,497
May	22,420	24,506
June	22,420	24,506

	Quantity	Base Number	Contract	AT	Region	England
% of FP17s for the same patient ID Re-attending within 3 months - Children	157	2,603	6.0%	9.5%	12.3%	11.8%
% of FP17s for the same patient ID Re-attending within 3 months - Adults	1,005	8,720	11.5%	13.7%	15.9%	15.7%
% of FP17s for the same patient ID Re-attending between 3 & 9 months - Children	1,408	2,603	54.1%	60.7%	60.2%	58.9%
% of FP17s for the same patient ID Re-attending between 3 & 9 months - Adults	4,350	8,720	49.9%	54.1%	53.0%	50.8%
% of FP17s for Band 1 Urgent Courses	614	11,347	5.4%	7.5%	9.1%	9.1%
% of FP17s Relating to Free Repair or Replacements	63	11,347	0.6%	1.2%	1.0%	0.8%
% of FP17s Relating to Continuations	181	11,347	1.6%	1.1%	1.0%	0.9%
% of Patients satisfied with the dentistry they have received	6	6	N/A	94.4%	93.2%	92.5%
% of Patients satisfied with the time they had to wait for an appointment	6	6	N/A	86.1%	88.1%	87.0%

^{*} This is based on patients treated on this contract for their most recent course of treatment.

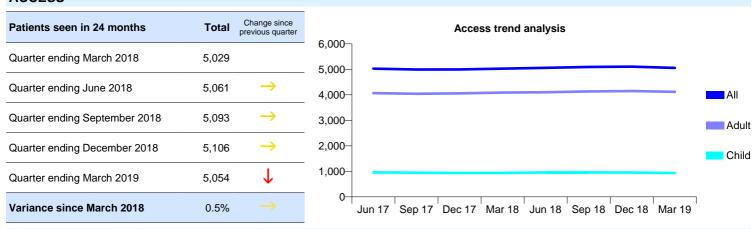


Q51 - Vital Signs At a Glance Contract Report for 111619/0001 - Year end March 2019

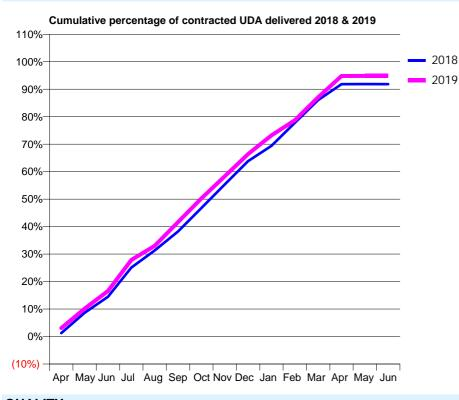
Name or company name	SCA Collins Limited
Contract type name	GDS Contract
Purpose of contract	General
Contract start date	01/10/2013
Contract and data	

18/19 Contracted general activity (UDA)	12,834
Carry forward general activity (UDA)	0
18/19 Contracted orthodontic activity (UOA)	0
Carry forward orthodontic activity (UOA)	0
Baseline contract value	£390,015.01

ACCESS*



2019



	Adjusted Scheduled Act	tivity (UDA)
Month	2018	2019
April	160	394
May	1,110	1,302
June	1,859	2,124
July	3,222	3,576
August	4,019	4,237
September	4,906	5,343
October	5,999	6,447
November	7,101	7,484
December	8,192	8,520
January	8,905	9,395
February	9,981	10,101
March	11,042	11,174
April	11,788	12,167
May	11,789	12,170
June	11,788	12,170
-		

QUALITY						
	Quantity	Base Number	Contract	AT	Region	England
% of FP17s for the same patient ID Re-attending within 3 months - Children	107	1,235	8.7%	9.5%	12.3%	11.8%
% of FP17s for the same patient ID Re-attending within 3 months - Adults	900	5,400	16.7%	13.7%	15.9%	15.7%
% of FP17s for the same patient ID Re-attending between 3 & 9 months - Children	574	1,235	46.5%	60.7%	60.2%	58.9%
% of FP17s for the same patient ID Re-attending between 3 & 9 months - Adults	2,466	5,400	45.7%	54.1%	53.0%	50.8%
% of FP17s for Band 1 Urgent Courses	584	6,799	8.6%	7.5%	9.1%	9.1%
% of FP17s Relating to Free Repair or Replacements	80	6,799	1.2%	1.2%	1.0%	0.8%
% of FP17s Relating to Continuations	165	6,799	2.4%	1.1%	1.0%	0.9%
% of Patients satisfied with the dentistry they have received	2	2	N/A	94.4%	93.2%	92.5%
% of Patients satisfied with the time they had to wait for an appointment	2	2	N/A	86.1%	88.1%	87.0%

^{*} This is based on patients treated on this contract for their most recent course of treatment.

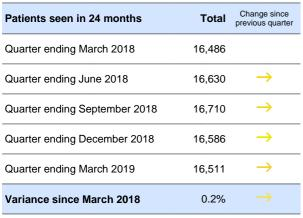


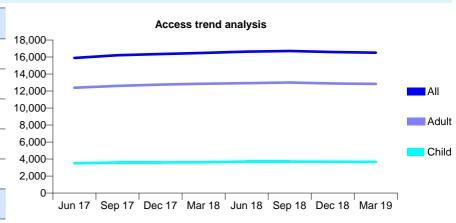
Q51 - Vital Signs At a Glance Contract Report for 112348/0001 - Year end March 2019

Name or company name	Wright Dental Care Ltd
Contract type name	GDS Contract
Purpose of contract	General and Orthodontic
Contract start date	01/12/2011
Contract end date	

18/19 Contracted general activity (UDA)	50,922
Carry forward general activity (UDA)	0
18/19 Contracted orthodontic activity (UOA)	300
Carry forward orthodontic activity (UOA)	-2
Baseline contract value	£1,377,390.12

ACCESS*

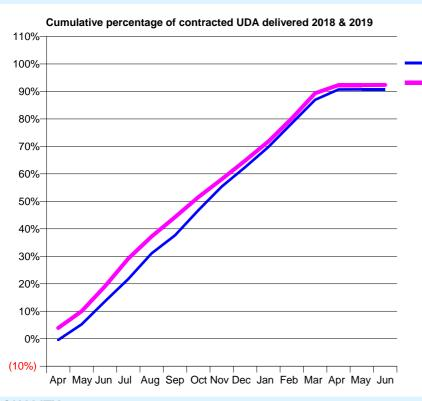




2018

2019

ACTIVITY



	Adjusted Scheduled Act	tivity (UDA)
Month	2018	2019
April	-225	1,996
May	2,661	5,097
June	6,918	9,707
July	11,075	14,854
August	15,831	18,962
September	19,162	22,535
October	23,800	26,236
November	28,208	29,561
December	31,773	32,986
January	35,547	36,564
February	39,911	40,831
March	44,273	45,493
April	46,183	46,997
May	46,193	47,004
June	46,203	47,036

QUALITY

	Quantity	Base Number	Contract	AT	Region	England
% of FP17s for the same patient ID Re-attending within 3 months - Children	420	5,454	7.7%	9.5%	12.3%	11.8%
% of FP17s for the same patient ID Re-attending within 3 months - Adults	2,582	17,862	14.5%	13.7%	15.9%	15.7%
% of FP17s for the same patient ID Re-attending between 3 & 9 months - Children	3,291	5,454	60.3%	60.7%	60.2%	58.9%
% of FP17s for the same patient ID Re-attending between 3 & 9 months - Adults	9,801	17,862	54.9%	54.1%	53.0%	50.8%
% of FP17s for Band 1 Urgent Courses	1,459	22,463	6.5%	7.5%	9.1%	9.1%
% of FP17s Relating to Free Repair or Replacements	314	22,463	1.4%	1.2%	1.0%	0.8%
% of FP17s Relating to Continuations	556	22,463	2.5%	1.1%	1.0%	0.9%
% of Patients satisfied with the dentistry they have received	9	9	N/A	94.4%	93.2%	92.5%
% of Patients satisfied with the time they had to wait for an appointment	9	9	N/A	86.1%	88.1%	87.0%

^{*} This is based on patients treated on this contract for their most recent course of treatment.

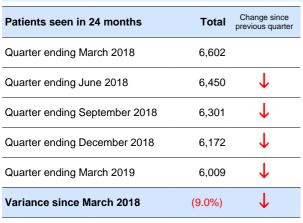


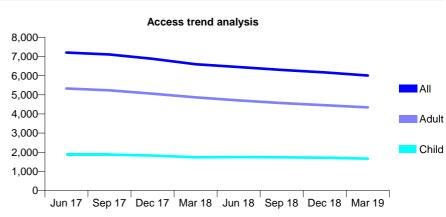
Q51 - Vital Signs At a Glance Contract Report for 113395/0001 - Year end March 2019

Name or company name	Ffolliott Bird Associates Ltd
Contract type name	GDS Contract
Purpose of contract	General
Contract start date	01/09/2007
Contract end date	

18/19 Contracted general activity (UDA)	20,681
Carry forward general activity (UDA)	0
18/19 Contracted orthodontic activity (UOA)	0
Carry forward orthodontic activity (UOA)	0
Baseline contract value	£589,563.22

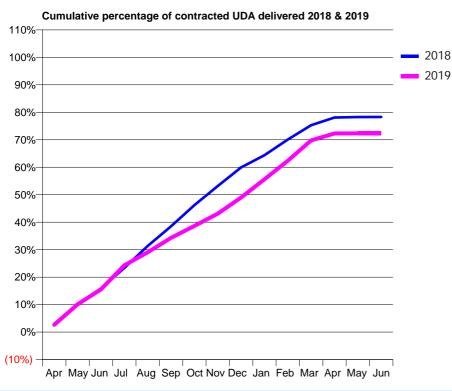
ACCESS*





2018

ACTIVITY



Adjusted Scheduled Activ	vity (UDA)
2018	2019
624	549
2,110	2,095
3,284	3,216
4,825	5,028
6,480	6,011
7,962	7,094
9,551	7,988
10,994	8,914
12,396	10,133
13,314	11,502
14,497	12,894
15,568	14,425
16,155	14,953
16,190	14,958
16,192	14,958
	2018 624 2,110 3,284 4,825 6,480 7,962 9,551 10,994 12,396 13,314 14,497 15,568 16,155 16,190

46.1						
	Quantity	Base Number	Contract	AT	Region	England
% of FP17s for the same patient ID Re-attending within 3 months - Children	136	2,000	6.8%	9.5%	12.3%	11.8%
% of FP17s for the same patient ID Re-attending within 3 months - Adults	527	4,540	11.6%	13.7%	15.9%	15.7%
% of FP17s for the same patient ID Re-attending between 3 & 9 months - Children	793	2,000	39.7%	60.7%	60.2%	58.9%
% of FP17s for the same patient ID Re-attending between 3 & 9 months - Adults	1,582	4,540	34.8%	54.1%	53.0%	50.8%
% of FP17s for Band 1 Urgent Courses	422	6,538	6.5%	7.5%	9.1%	9.1%
% of FP17s Relating to Free Repair or Replacements	72	6,538	1.1%	1.2%	1.0%	0.8%
% of FP17s Relating to Continuations	134	6,538	2.0%	1.1%	1.0%	0.9%
% of Patients satisfied with the dentistry they have received	2	2	N/A	94.4%	93.2%	92.5%
% of Patients satisfied with the time they had to wait for an appointment	2	2	N/A	86.1%	88.1%	87.0%

^{*} This is based on patients treated on this contract for their most recent course of treatment.



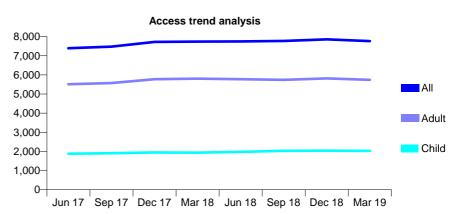
Q51 - Vital Signs At a Glance Contract Report for 113395/0002 - Year end March 2019

Name or company name	Ffolliott Bird Associates Ltd	
Contract type name	GDS Contract	
Purpose of contract	General	
Contract start date	01/09/2007	
Contract end date		

18/19 Contracted general activity (UDA)	19,686
Carry forward general activity (UDA)	-72
18/19 Contracted orthodontic activity (UOA)	0
Carry forward orthodontic activity (UOA)	0
Baseline contract value	£644,448.18

ACCESS*

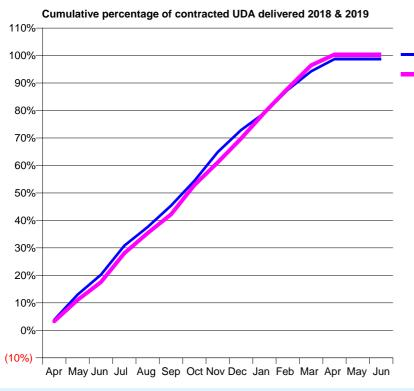
Patients seen in 24 months	Total	Change since previous quarter
Quarter ending March 2018	7,739	
Quarter ending June 2018	7,746	\rightarrow
Quarter ending September 2018	7,775	\rightarrow
Quarter ending December 2018	7,858	\rightarrow
Quarter ending March 2019	7,764	1
Variance since March 2018	0.3%	\rightarrow



2018

2019

ACTIVITY



April 750 652 May 2,563 2,175 June 3,982 3,457 July 6,066 5,523 August 7,406 6,965 September 8,929 8,304 October 10,706 10,404 November 12,773 12,032 December 14,350 13,735 January 15,573 15,597 February 17,230 17,328		Adjusted Scheduled Acti	vity (UDA)
May 2,563 2,175 June 3,982 3,457 July 6,066 5,523 August 7,406 6,965 September 8,929 8,304 October 10,706 10,404 November 12,773 12,032 December 14,350 13,735 January 15,573 15,597 February 17,230 17,328	Month	2018	2019
June 3,982 3,457 July 6,066 5,523 August 7,406 6,965 September 8,929 8,304 October 10,706 10,404 November 12,773 12,032 December 14,350 13,735 January 15,573 15,597 February 17,230 17,328	April	750	652
July 6,066 5,523 August 7,406 6,965 September 8,929 8,304 October 10,706 10,404 November 12,773 12,032 December 14,350 13,735 January 15,573 15,597 February 17,230 17,328	May	2,563	2,175
August 7,406 6,965 September 8,929 8,304 October 10,706 10,404 November 12,773 12,032 December 14,350 13,735 January 15,573 15,597 February 17,230 17,328	June	3,982	3,457
September 8,929 8,304 October 10,706 10,404 November 12,773 12,032 December 14,350 13,735 January 15,573 15,597 February 17,230 17,328	July	6,066	5,523
October 10,706 10,404 November 12,773 12,032 December 14,350 13,735 January 15,573 15,597 February 17,230 17,328	August	7,406	6,965
November 12,773 12,032 December 14,350 13,735 January 15,573 15,597 February 17,230 17,328	September	8,929	8,304
December 14,350 13,735 January 15,573 15,597 February 17,230 17,328	October	10,706	10,404
January 15,573 15,597 February 17,230 17,328	November	12,773	12,032
February 17,230 17,328	December	14,350	13,735
	January	15,573	15,597
March 18,551 18,988	February	17,230	17,328
	March	18,551	18,988
April 19,432 19,761	April	19,432	19,761
May 19,430 19,758	May	19,430	19,758
June 19,430 19,758	June	19,430	19,758

	Quantity	Base Number	Contract	AT	Region	England
% of FP17s for the same patient ID Re-attending within 3 months - Children	116	2,796	4.1%	9.5%	12.3%	11.8%
% of FP17s for the same patient ID Re-attending within 3 months - Adults	861	7,592	11.3%	13.7%	15.9%	15.7%
% of FP17s for the same patient ID Re-attending between 3 & 9 months - Children	1,577	2,796	56.4%	60.7%	60.2%	58.9%
% of FP17s for the same patient ID Re-attending between 3 & 9 months - Adults	4,030	7,592	53.1%	54.1%	53.0%	50.8%
% of FP17s for Band 1 Urgent Courses	625	10,343	6.0%	7.5%	9.1%	9.1%
% of FP17s Relating to Free Repair or Replacements	88	10,343	0.9%	1.2%	1.0%	0.8%
% of FP17s Relating to Continuations	145	10,343	1.4%	1.1%	1.0%	0.9%
% of Patients satisfied with the dentistry they have received	8	8	N/A	94.4%	93.2%	92.5%
% of Patients satisfied with the time they had to wait for an appointment	6	8	N/A	86.1%	88.1%	87.0%

^{*} This is based on patients treated on this contract for their most recent course of treatment.

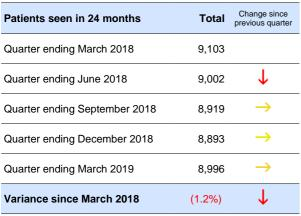


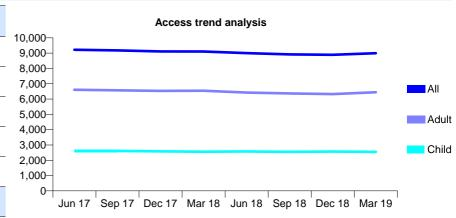
Q51 - Vital Signs At a Glance Contract Report for 113395/0003 - Year end March 2019

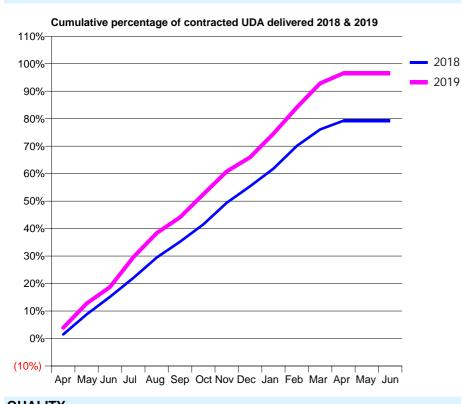
Name or company name	Ffolliott Bird Associates Ltd
Contract type name	GDS Contract
Purpose of contract	General
Contract start date	01/09/2007
Contract end date	

18/19 Contracted general activity (UDA)	26,371
Carry forward general activity (UDA)	0
18/19 Contracted orthodontic activity (UOA)	0
Carry forward orthodontic activity (UOA)	0
Baseline contract value	£845,981.92

ACCESS*







Adjusted Scheduled Activity (UDA)				
Month	2018	2019		
April	399	1,036		
May	2,316	3,365		
June	3,995	4,946		
July	5,810	7,800		
August	7,772	10,119		
September	9,286	11,632		
October	10,955	13,851		
November	13,026	16,040		
December	14,612	17,391		
January	16,304	19,657		
February	18,479	22,178		
March	20,068	24,489		
April	20,900	25,460		
May	20,904	25,459		
June	20,906	25,459		

QUALITY						
	Quantity	Base Number	Contract	AT	Region	England
% of FP17s for the same patient ID Re-attending within 3 months - Children	226	3,504	6.4%	9.5%	12.3%	11.8%
% of FP17s for the same patient ID Re-attending within 3 months - Adults	939	8,228	11.4%	13.7%	15.9%	15.7%
% of FP17s for the same patient ID Re-attending between 3 & 9 months - Children	1,609	3,504	45.9%	60.7%	60.2%	58.9%
% of FP17s for the same patient ID Re-attending between 3 & 9 months - Adults	3,297	8,228	40.1%	54.1%	53.0%	50.8%
% of FP17s for Band 1 Urgent Courses	762	11,788	6.5%	7.5%	9.1%	9.1%
% of FP17s Relating to Free Repair or Replacements	57	11,788	0.5%	1.2%	1.0%	0.8%
% of FP17s Relating to Continuations	158	11,788	1.3%	1.1%	1.0%	0.9%
% of Patients satisfied with the dentistry they have received	3	4	N/A	94.4%	93.2%	92.5%
% of Patients satisfied with the time they had to wait for an appointment	3	4	N/A	86.1%	88.1%	87.0%

^{*} This is based on patients treated on this contract for their most recent course of treatment.



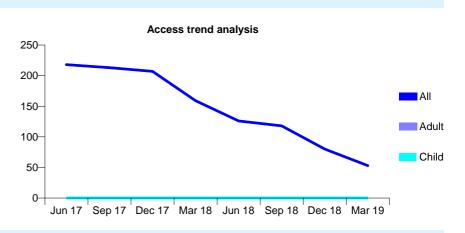
Q51 - Vital Signs At a Glance Contract Report for 113395/0004 - Year end March 2019

Name or company name	Ffolliott Bird Associates Ltd
Contract type name	GDS Contract
Purpose of contract	General
Contract start date	01/04/2008
Contract end date	

18/19 Contracted general activity (UDA)	1,080
Carry forward general activity (UDA)	0
18/19 Contracted orthodontic activity (UOA)	0
Carry forward orthodontic activity (UOA)	0
Baseline contract value	£66,845.88

ACCESS*

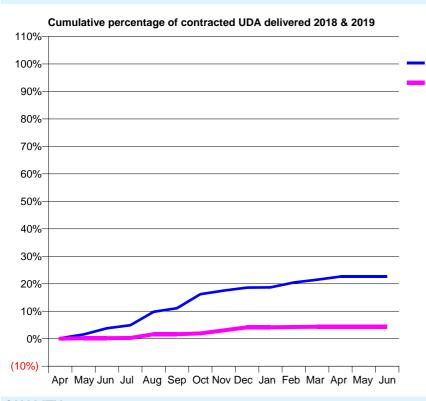
Patients seen in 24 months	Total	Change since previous quarter
Quarter ending March 2018	159	
Quarter ending June 2018	126	1
Quarter ending September 2018	118	\
Quarter ending December 2018	80	1
Quarter ending March 2019	53	1
Variance since March 2018	(66.7%)	1



2018

2019

ACTIVITY



Adjusted Scheduled Activity (UDA)				
Month	2018	2019		
April	2	0		
May	17	2		
June	41	2		
July	53	3		
August	106	18		
September	120	18		
October	175	21		
November	189	33		
December	201	45		
January	202	45		
February	221	46		
March	232	47		
April	244	47		
May	244	47		
June	244	47		

QUALITY

	Quantity	Base Number	Contract	AT	Region	England
% of FP17s for the same patient ID Re-attending within 3 months - Children	0	0	N/A	9.5%	12.3%	11.8%
% of FP17s for the same patient ID Re-attending within 3 months - Adults	1	14	7.1%	13.7%	15.9%	15.7%
% of FP17s for the same patient ID Re-attending between 3 & 9 months - Children	0	0	N/A	60.7%	60.2%	58.9%
% of FP17s for the same patient ID Re-attending between 3 & 9 months - Adults	3	14	21.4%	54.1%	53.0%	50.8%
% of FP17s for Band 1 Urgent Courses	0	13	0.0%	7.5%	9.1%	9.1%
% of FP17s Relating to Free Repair or Replacements	0	13	0.0%	1.2%	1.0%	0.8%
% of FP17s Relating to Continuations	0	13	0.0%	1.1%	1.0%	0.9%
% of Patients satisfied with the dentistry they have received	0	0	N/A	94.4%	93.2%	92.5%
% of Patients satisfied with the time they had to wait for an appointment	0	0	N/A	86.1%	88.1%	87.0%

^{*} This is based on patients treated on this contract for their most recent course of treatment.

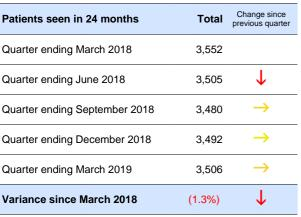


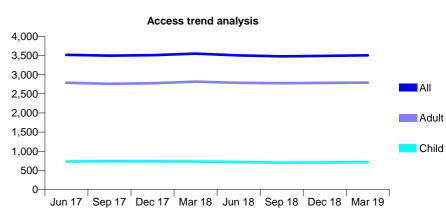
Q51 - Vital Signs At a Glance Contract Report for 114227/0001 - Year end March 2019

Name or company name	Holme Lane Dental Practice
Contract type name	GDS Contract
Purpose of contract	General
Contract start date	01/11/2008
Contract end date	

18/19 Contracted general activity (UDA)	10,817
Carry forward general activity (UDA)	165
18/19 Contracted orthodontic activity (UOA)	0
Carry forward orthodontic activity (UOA)	0
Baseline contract value	£351,171.45

ACCESS*

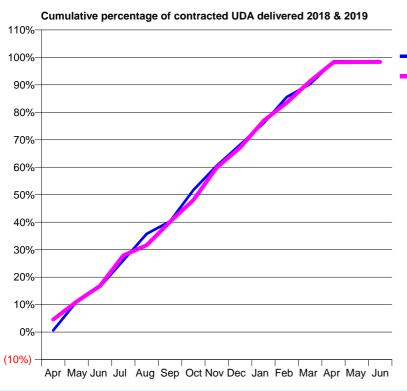




2018

2019

ACTIVITY



	Adjusted Scheduled Activ	vity (UDA)
Month	2018	2019
April	73	498
May	1,201	1,201
June	1,783	1,819
July	2,825	3,016
August	3,870	3,422
September	4,359	4,343
October	5,592	5,199
November	6,551	6,479
December	7,377	7,262
January	8,220	8,312
February	9,257	9,033
March	9,767	9,883
April	10,650	10,625
May	10,652	10,633
June	10,652	10,634

QUALITY

QO/LLITT						
	Quantity	Base Number	Contract	AT	Region	England
% of FP17s for the same patient ID Re-attending within 3 months - Children	86	985	8.7%	9.5%	12.3%	11.8%
% of FP17s for the same patient ID Re-attending within 3 months - Adults	522	3,648	14.3%	13.7%	15.9%	15.7%
% of FP17s for the same patient ID Re-attending between 3 & 9 months - Children	476	985	48.3%	60.7%	60.2%	58.9%
% of FP17s for the same patient ID Re-attending between 3 & 9 months - Adults	1,637	3,648	44.9%	54.1%	53.0%	50.8%
% of FP17s for Band 1 Urgent Courses	320	4,584	7.0%	7.5%	9.1%	9.1%
% of FP17s Relating to Free Repair or Replacements	89	4,584	1.9%	1.2%	1.0%	0.8%
% of FP17s Relating to Continuations	133	4,584	2.9%	1.1%	1.0%	0.9%
% of Patients satisfied with the dentistry they have received	3	3	N/A	94.4%	93.2%	92.5%
% of Patients satisfied with the time they had to wait for an appointment	2	3	N/A	86.1%	88.1%	87.0%

^{*} This is based on patients treated on this contract for their most recent course of treatment.

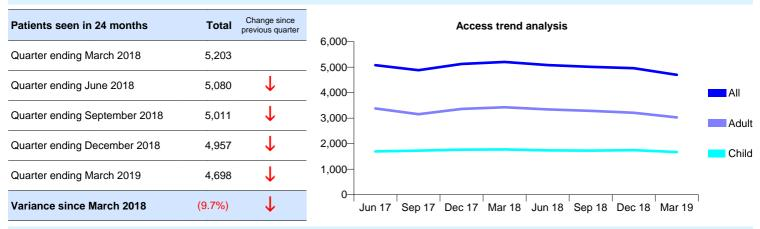


Q51 - Vital Signs At a Glance Contract Report for 114871/0001 - Year end March 2019

Name or company name	Abbeydale Road Family Dental Centre
Contract type name	GDS Contract
Purpose of contract	General
Contract start date	01/04/2012
Contract end date	

18/19 Contracted general activity (UDA)	13,643
Carry forward general activity (UDA)	157
18/19 Contracted orthodontic activity (UOA)	0
Carry forward orthodontic activity (UOA)	0
Baseline contract value	£368,057.36

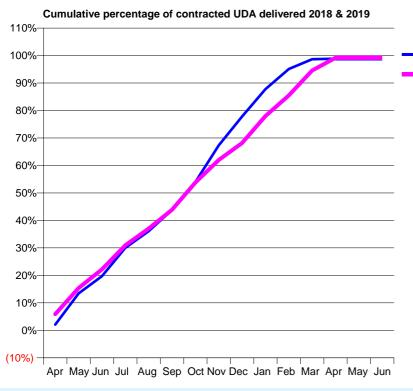
ACCESS*



2018

2019

ACTIVITY



Adjusted Scheduled Activity (UDA)		
2018	2019	
284	805	
1,831	2,100	
2,690	3,025	
4,092	4,223	
4,926	5,050	
5,976	5,988	
7,366	7,338	
9,182	8,456	
10,616	9,299	
11,974	10,639	
12,972	11,663	
13,458	12,899	
13,486	13,530	
13,486	13,530	
13,486	13,530	
	2018 284 1,831 2,690 4,092 4,926 5,976 7,366 9,182 10,616 11,974 12,972 13,458 13,486 13,486	

	Quantity	Base Number	Contract	AT	Region	England
% of FP17s for the same patient ID Re-attending within 3 months - Children	155	2,376	6.5%	9.5%	12.3%	11.8%
% of FP17s for the same patient ID Re-attending within 3 months - Adults	489	3,045	16.1%	13.7%	15.9%	15.7%
% of FP17s for the same patient ID Re-attending between 3 & 9 months - Children	1,294	2,376	54.5%	60.7%	60.2%	58.9%
% of FP17s for the same patient ID Re-attending between 3 & 9 months - Adults	1,245	3,045	40.9%	54.1%	53.0%	50.8%
% of FP17s for Band 1 Urgent Courses	344	5,685	6.1%	7.5%	9.1%	9.1%
% of FP17s Relating to Free Repair or Replacements	6	5,685	0.1%	1.2%	1.0%	0.8%
% of FP17s Relating to Continuations	123	5,685	2.2%	1.1%	1.0%	0.9%
% of Patients satisfied with the dentistry they have received	6	8	N/A	94.4%	93.2%	92.5%
% of Patients satisfied with the time they had to wait for an appointment	2	8	N/A	86.1%	88.1%	87.0%

^{*} This is based on patients treated on this contract for their most recent course of treatment.



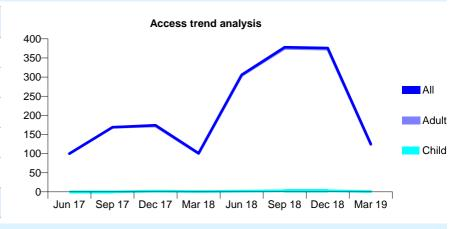
Q51 - Vital Signs At a Glance Contract Report for 115142/0001 - Year end March 2019

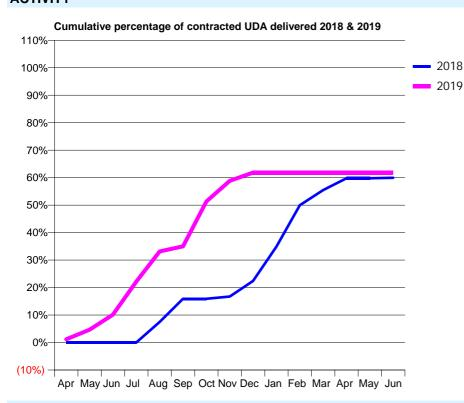
Name or company name	Sheffield Teaching Hospital NHS FT
Contract type name	PDS Contract
Purpose of contract	General
Contract start date	01/05/2015
Contract end date	30/04/2020

18/19 Contracted general activity (UDA)	1,800
Carry forward general activity (UDA)	0
18/19 Contracted orthodontic activity (UOA)	0
Carry forward orthodontic activity (UOA)	0
Baseline contract value	£76,821.00

ACCESS*

Patients seen in 24 months	Total	Change since previous quarter
Quarter ending March 2018	101	
Quarter ending June 2018	306	1
Quarter ending September 2018	378	1
Quarter ending December 2018	376	\rightarrow
Quarter ending March 2019	125	1
Variance since March 2018	23.8%	1





Adjusted Scheduled Activity (UDA)		
Month	2018	2019
April	0	21
May	0	84
June	0	183
July	0	399
August	135	597
September	286	630
October	286	924
November	301	1,059
December	403	1,113
January	628	1,113
February	899	1,113
March	998	1,113
April	1,076	1,113
May	1,076	1,113
June	1,079	1,113

QUALITY						
	Quantity	Base Number	Contract	AT	Region	England
% of FP17s for the same patient ID Re-attending within 3 months - Children	1	6	16.7%	9.5%	12.3%	11.8%
% of FP17s for the same patient ID Re-attending within 3 months - Adults	14	400	3.5%	13.7%	15.9%	15.7%
% of FP17s for the same patient ID Re-attending between 3 $&9$ months - Children	0	6	0.0%	60.7%	60.2%	58.9%
% of FP17s for the same patient ID Re-attending between 3 & 9 months - Adults	2	400	0.5%	54.1%	53.0%	50.8%
% of FP17s for Band 1 Urgent Courses	0	378	0.0%	7.5%	9.1%	9.1%
% of FP17s Relating to Free Repair or Replacements	0	378	0.0%	1.2%	1.0%	0.8%
% of FP17s Relating to Continuations	0	378	0.0%	1.1%	1.0%	0.9%
% of Patients satisfied with the dentistry they have received	0	0	N/A	94.4%	93.2%	92.5%
% of Patients satisfied with the time they had to wait for an appointment	0	0	N/A	86.1%	88.1%	87.0%

^{*} This is based on patients treated on this contract for their most recent course of treatment.



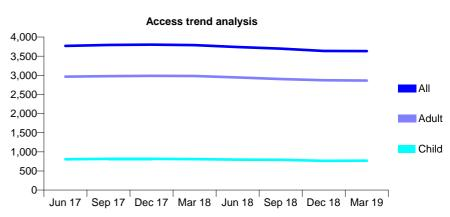
Q51 - Vital Signs At a Glance Contract Report for 116823/0001 - Year end March 2019

Name or company name	Arif & Razzaq Dental Surgery
Contract type name	GDS Contract
Purpose of contract	General
Contract start date	27/01/2010
Contract end date	

18/19 Contracted general activity (UDA)	10,751
Carry forward general activity (UDA)	-7
18/19 Contracted orthodontic activity (UOA)	0
Carry forward orthodontic activity (UOA)	0
Baseline contract value	£349,929.52

ACCESS*

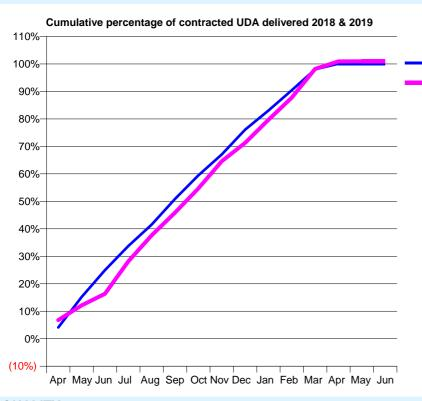




2018

2019

ACTIVITY



	Adjusted Scheduled Activ	vity (UDA)
Month	2018	2019
April	440	730
May	1,633	1,304
June	2,681	1,761
July	3,627	3,027
August	4,466	4,049
September	5,470	4,932
October	6,394	5,881
November	7,211	6,942
December	8,179	7,659
January	8,929	8,564
February	9,723	9,436
March	10,539	10,557
April	10,758	10,849
May	10,758	10,851
June	10,758	10,851

QUALITY

	Quantity	Base Number	Contract	AT	Region	England
% of FP17s for the same patient ID Re-attending within 3 months - Children	217	1,582	13.7%	9.5%	12.3%	11.8%
% of FP17s for the same patient ID Re-attending within 3 months - Adults	548	5,288	10.4%	13.7%	15.9%	15.7%
% of FP17s for the same patient ID Re-attending between 3 & 9 months - Children	1,095	1,582	69.2%	60.7%	60.2%	58.9%
% of FP17s for the same patient ID Re-attending between 3 & 9 months - Adults	4,071	5,288	77.0%	54.1%	53.0%	50.8%
% of FP17s for Band 1 Urgent Courses	197	6,852	2.9%	7.5%	9.1%	9.1%
% of FP17s Relating to Free Repair or Replacements	21	6,852	0.3%	1.2%	1.0%	0.8%
% of FP17s Relating to Continuations	59	6,852	0.9%	1.1%	1.0%	0.9%
% of Patients satisfied with the dentistry they have received	7	7	N/A	94.4%	93.2%	92.5%
% of Patients satisfied with the time they had to wait for an appointment	7	7	N/A	86.1%	88.1%	87.0%

^{*} This is based on patients treated on this contract for their most recent course of treatment.



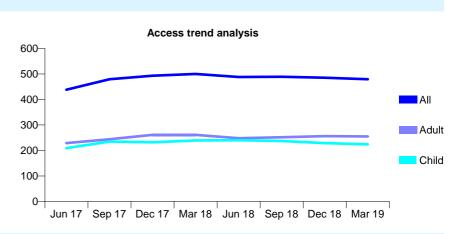
Q51 - Vital Signs At a Glance Contract Report for 117641/0001 - Year end March 2019

Name or company name	Bealby & Jones
Contract type name	GDS Contract
Purpose of contract	General
Contract start date	01/04/2006
Contract end date	

18/19 Contracted general activity (UDA)	1,207
Carry forward general activity (UDA)	-3
18/19 Contracted orthodontic activity (UOA)	0
Carry forward orthodontic activity (UOA)	0
Baseline contract value	£39,075.77

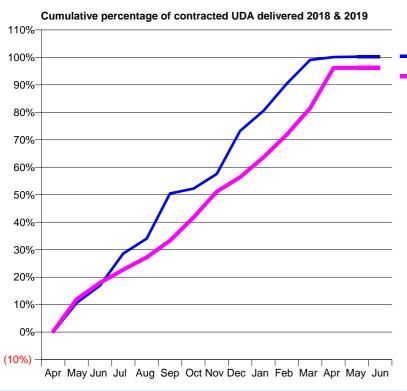
ACCESS*

Patients seen in 24 months	Total	Change since previous quarter
Quarter ending March 2018	500	
Quarter ending June 2018	488	\
Quarter ending September 2018	489	\rightarrow
Quarter ending December 2018	485	\rightarrow
Quarter ending March 2019	479	$\overline{\downarrow}$
Variance since March 2018	(4.2%)	\



2019

ACTIVITY



	Adjusted Scheduled Activi	ity (UDA)
Month	2018	2019
April	0	3
May	128	144
June	204	216
July	346	274
August	411	328
September	609	402
October	630	503
November	695	617
December	884	680
January	972	768
February	1,091	868
March	1,196	984
April	1,208	1,160
May	1,210	1,161
June	1,210	1,161

	Quantity	Base Number	Contract	AT	Region	England
% of FP17s for the same patient ID Re-attending within 3 months - Children	10	287	3.5%	9.5%	12.3%	11.8%
% of FP17s for the same patient ID Re-attending within 3 months - Adults	35	252	13.9%	13.7%	15.9%	15.7%
% of FP17s for the same patient ID Re-attending between 3 & 9 months - Children	182	287	63.4%	60.7%	60.2%	58.9%
% of FP17s for the same patient ID Re-attending between 3 & 9 months - Adults	127	252	50.4%	54.1%	53.0%	50.8%
% of FP17s for Band 1 Urgent Courses	24	600	4.0%	7.5%	9.1%	9.1%
% of FP17s Relating to Free Repair or Replacements	3	600	0.5%	1.2%	1.0%	0.8%
% of FP17s Relating to Continuations	0	600	0.0%	1.1%	1.0%	0.9%
% of Patients satisfied with the dentistry they have received	0	0	N/A	94.4%	93.2%	92.5%
% of Patients satisfied with the time they had to wait for an appointment	0	0	N/A	86.1%	88.1%	87.0%

^{*} This is based on patients treated on this contract for their most recent course of treatment.

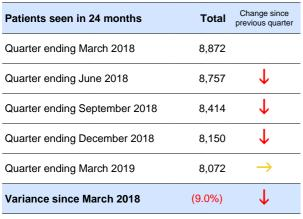


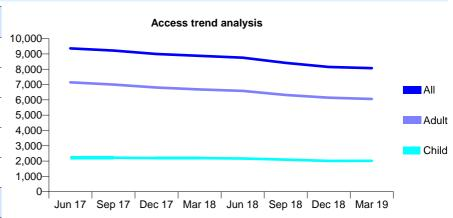
Q51 - Vital Signs At a Glance Contract Report for 118060/0005 - Year end March 2019

Name or company name	Genix Healthcare Ltd
Contract type name	GDS Contract
Purpose of contract	General
Contract start date	01/11/2006
Contract end date	01/11/2000

18/19 Contracted general activity (UDA)	28,148
Carry forward general activity (UDA)	0
18/19 Contracted orthodontic activity (UOA)	0
Carry forward orthodontic activity (UOA)	0
Baseline contract value	£747,019.67

ACCESS*

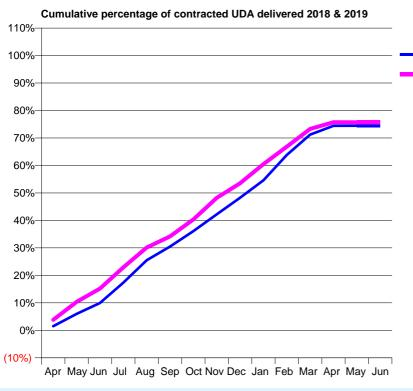




2018

2019

ACTIVITY



Adjusted Scheduled Act	ivity (UDA)
2018	2019
422	1,085
1,680	2,914
2,806	4,276
4,883	6,454
7,178	8,482
8,581	9,618
10,161	11,355
11,879	13,570
13,580	15,067
15,363	17,017
17,964	18,815
20,044	20,627
20,950	21,313
20,955	21,306
20,960	21,307
	2018 422 1,680 2,806 4,883 7,178 8,581 10,161 11,879 13,580 15,363 17,964 20,044 20,950 20,955

	Quantity	Base Number	Contract	AT	Region	England
% of FP17s for the same patient ID Re-attending within 3 months - Children	408	3,539	11.5%	9.5%	12.3%	11.8%
% of FP17s for the same patient ID Re-attending within 3 months - Adults	1,113	9,319	11.9%	13.7%	15.9%	15.7%
% of FP17s for the same patient ID Re-attending between 3 & 9 months - Children	2,406	3,539	68.0%	60.7%	60.2%	58.9%
% of FP17s for the same patient ID Re-attending between 3 & 9 months - Adults	5,763	9,319	61.8%	54.1%	53.0%	50.8%
% of FP17s for Band 1 Urgent Courses	843	12,783	6.6%	7.5%	9.1%	9.1%
% of FP17s Relating to Free Repair or Replacements	136	12,783	1.1%	1.2%	1.0%	0.8%
% of FP17s Relating to Continuations	73	12,783	0.6%	1.1%	1.0%	0.9%
% of Patients satisfied with the dentistry they have received	6	6	N/A	94.4%	93.2%	92.5%
% of Patients satisfied with the time they had to wait for an appointment	4	6	N/A	86.1%	88.1%	87.0%

^{*} This is based on patients treated on this contract for their most recent course of treatment.

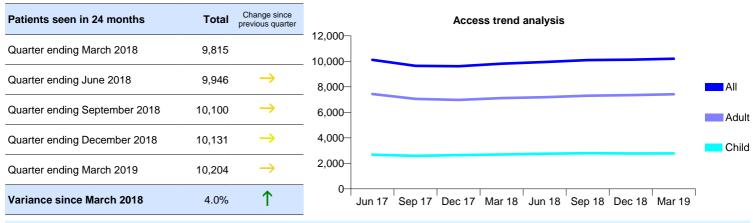


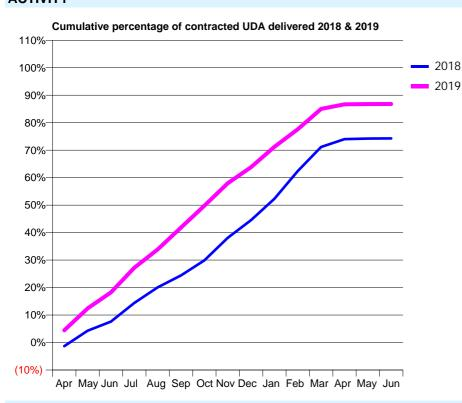
Q51 - Vital Signs At a Glance Contract Report for 118060/0007 - Year end March 2019

Name or company name	Genix Healthcare Ltd
Contract type name	GDS Contract
Purpose of contract	General
Contract start date	01/01/2007
Contract and date	

18/19 Contracted general activity (UDA)	31,865
Carry forward general activity (UDA)	0
18/19 Contracted orthodontic activity (UOA)	0
Carry forward orthodontic activity (UOA)	0
Baseline contract value	£927,315.48

ACCESS*





	Adjusted Scheduled Act	ivity (UDA)
Month	2018	2019
April	-426	1,416
May	1,371	3,956
June	2,428	5,811
July	4,587	8,674
August	6,399	10,802
September	7,783	13,338
October	9,528	15,862
November	12,147	18,469
December	14,195	20,338
January	16,674	22,689
February	19,890	24,732
March	22,679	27,094
April	23,590	27,627
May	23,651	27,644
June	23,669	27,653

QUALITY						
	Quantity	Base Number	Contract	AT	Region	England
% of FP17s for the same patient ID Re-attending within 3 months - Children	239	3,683	6.5%	9.5%	12.3%	11.8%
% of FP17s for the same patient ID Re-attending within 3 months - Adults	1,071	9,226	11.6%	13.7%	15.9%	15.7%
% of FP17s for the same patient ID Re-attending between 3 & 9 months - Children		3,683	53.6%	60.7%	60.2%	58.9%
% of FP17s for the same patient ID Re-attending between 3 & 9 months - Adults		9,226	47.5%	54.1%	53.0%	50.8%
% of FP17s for Band 1 Urgent Courses		12,727	5.6%	7.5%	9.1%	9.1%
% of FP17s Relating to Free Repair or Replacements		12,727	0.6%	1.2%	1.0%	0.8%
% of FP17s Relating to Continuations		12,727	0.4%	1.1%	1.0%	0.9%
% of Patients satisfied with the dentistry they have received		2	N/A	94.4%	93.2%	92.5%
% of Patients satisfied with the time they had to wait for an appointment	2	2	N/A	86.1%	88.1%	87.0%

^{*} This is based on patients treated on this contract for their most recent course of treatment.



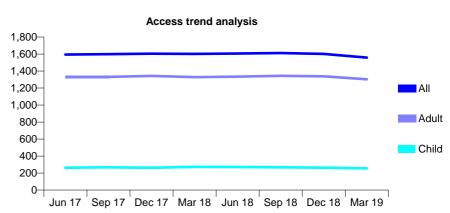
Q51 - Vital Signs At a Glance Contract Report for 118060/0011 - Year end March 2019

Name or company name	Genix Healthcare Ltd
Contract type name	GDS Contract
Purpose of contract	General
Contract start date	01/04/2007
Contract end date	

18/19 Contracted general activity (UDA)	4,381
Carry forward general activity (UDA)	-88
18/19 Contracted orthodontic activity (UOA)	0
Carry forward orthodontic activity (UOA)	0
Baseline contract value	£127,493.51

ACCESS*

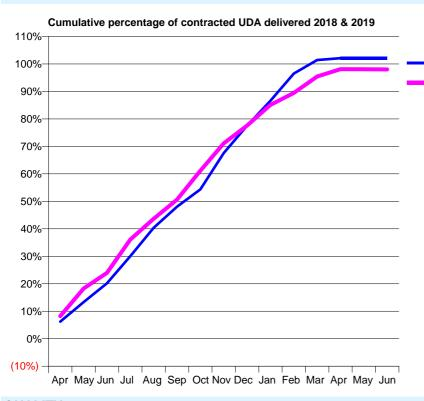




2018

2019

ACTIVITY



	Adjusted Scheduled Activ	vity (UDA)
Month	2018	2019
April	273	361
May	584	802
June	884	1,050
July	1,317	1,582
August	1,768	1,913
September	2,104	2,219
October	2,381	2,679
November	2,960	3,115
December	3,397	3,398
January	3,794	3,727
February	4,227	3,919
March	4,444	4,180
April	4,472	4,298
May	4,472	4,297
June	4,472	4,294

QUALITY

	Quantity	Base Number	Contract	AT	Region	England
% of FP17s for the same patient ID Re-attending within 3 months - Children	18	405	4.4%	9.5%	12.3%	11.8%
% of FP17s for the same patient ID Re-attending within 3 months - Adults	164	1,911	8.6%	13.7%	15.9%	15.7%
% of FP17s for the same patient ID Re-attending between 3 & 9 months - Children	288	405	71.1%	60.7%	60.2%	58.9%
% of FP17s for the same patient ID Re-attending between 3 & 9 months - Adults	1,237	1,911	64.7%	54.1%	53.0%	50.8%
% of FP17s for Band 1 Urgent Courses	137	2,330	5.9%	7.5%	9.1%	9.1%
% of FP17s Relating to Free Repair or Replacements	0	2,330	0.0%	1.2%	1.0%	0.8%
% of FP17s Relating to Continuations	4	2,330	0.2%	1.1%	1.0%	0.9%
% of Patients satisfied with the dentistry they have received	4	4	N/A	94.4%	93.2%	92.5%
% of Patients satisfied with the time they had to wait for an appointment	4	4	N/A	86.1%	88.1%	87.0%

^{*} This is based on patients treated on this contract for their most recent course of treatment.

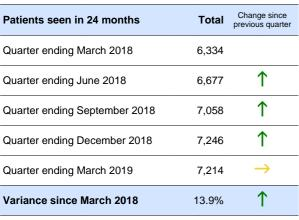


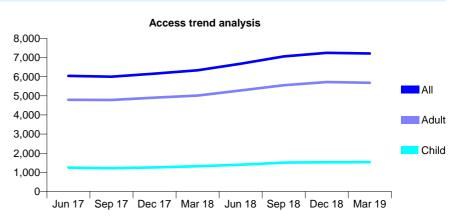
Q51 - Vital Signs At a Glance Contract Report for 118060/0013 - Year end March 2019

Name or company name	Genix Healthcare Ltd
Contract type name	GDS Contract
Purpose of contract	General
Contract start date	01/05/2007
Contract end date	

18/19 Contracted general activity (UDA)	25,767
Carry forward general activity (UDA)	0
18/19 Contracted orthodontic activity (UOA)	0
Carry forward orthodontic activity (UOA)	0
Baseline contract value	£893,214.78

ACCESS*

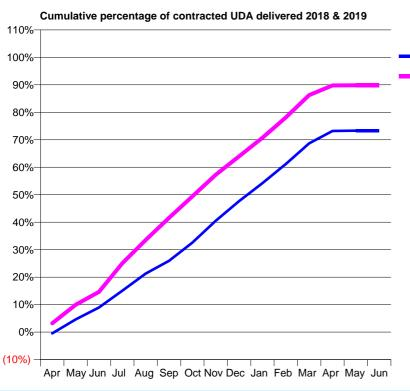




2018

2019

ACTIVITY



	Adjusted Scheduled Activ	vity (UDA)
Month	2018	2019
April	-121	830
May	1,189	2,560
June	2,311	3,773
July	3,883	6,453
August	5,484	8,645
September	6,682	10,714
October	8,394	12,730
November	10,444	14,763
December	12,281	16,482
January	13,970	18,224
February	15,762	20,128
March	17,697	22,222
April	18,862	23,131
May	18,891	23,144
June	18,894	23,142

	Quantity	Base Number	Contract	AT	Region	England
% of FP17s for the same patient ID Re-attending within 3 months - Children	305	2,773	11.0%	9.5%	12.3%	11.8%
% of FP17s for the same patient ID Re-attending within 3 months - Adults	1,086	8,296	13.1%	13.7%	15.9%	15.7%
% of FP17s for the same patient ID Re-attending between 3 & 9 months - Children	1,683	2,773	60.7%	60.7%	60.2%	58.9%
% of FP17s for the same patient ID Re-attending between 3 & 9 months - Adults	3,947	8,296	47.6%	54.1%	53.0%	50.8%
% of FP17s for Band 1 Urgent Courses	909	10,996	8.3%	7.5%	9.1%	9.1%
% of FP17s Relating to Free Repair or Replacements	144	10,996	1.3%	1.2%	1.0%	0.8%
% of FP17s Relating to Continuations	58	10,996	0.5%	1.1%	1.0%	0.9%
% of Patients satisfied with the dentistry they have received	3	3	N/A	94.4%	93.2%	92.5%
% of Patients satisfied with the time they had to wait for an appointment	3	3	N/A	86.1%	88.1%	87.0%

^{*} This is based on patients treated on this contract for their most recent course of treatment.

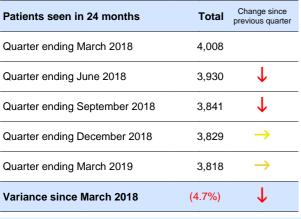


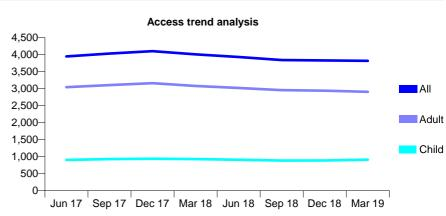
Q51 - Vital Signs At a Glance Contract Report for 119008/0001 - Year end March 2019

Name or company name	765 Dental Care
Contract type name	GDS Contract
Purpose of contract	General
Contract start date	01/04/2014
Contract end date	

18/19 Contracted general activity (UDA)	11,430
Carry forward general activity (UDA)	-109
18/19 Contracted orthodontic activity (UOA)	0
Carry forward orthodontic activity (UOA)	0
Baseline contract value	£352,579.64

ACCESS*

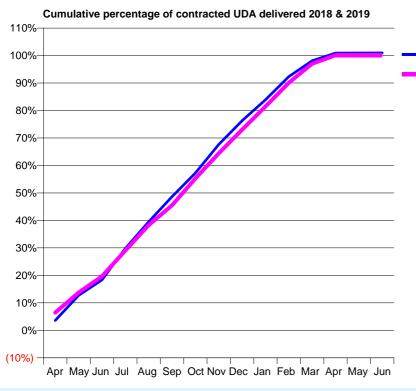




2018

2019

ACTIVITY



Adjusted Scheduled Activity (UDA)					
Month	2018	2019			
April	411	740			
May	1,454	1,572			
June	2,095	2,244			
July	3,405	3,317			
August	4,517	4,376			
September	5,558	5,196			
October	6,543	6,317			
November	7,733	7,359			
December	8,716	8,343			
January	9,587	9,310			
February	10,552	10,297			
March	11,214	11,088			
April	11,533	11,444			
May	11,535	11,443			
June	11,539	11,443			

	Quantity	Base Number	Contract	AT	Region	England
% of FP17s for the same patient ID Re-attending within 3 months - Children	106	1,551	6.8%	9.5%	12.3%	11.8%
% of FP17s for the same patient ID Re-attending within 3 months - Adults	630	4,784	13.2%	13.7%	15.9%	15.7%
% of FP17s for the same patient ID Re-attending between 3 & 9 months - Children	1,074	1,551	69.2%	60.7%	60.2%	58.9%
% of FP17s for the same patient ID Re-attending between 3 & 9 months - Adults	3,262	4,784	68.2%	54.1%	53.0%	50.8%
% of FP17s for Band 1 Urgent Courses	309	6,338	4.9%	7.5%	9.1%	9.1%
% of FP17s Relating to Free Repair or Replacements	54	6,338	0.9%	1.2%	1.0%	0.8%
% of FP17s Relating to Continuations	74	6,338	1.2%	1.1%	1.0%	0.9%
% of Patients satisfied with the dentistry they have received	2	2	N/A	94.4%	93.2%	92.5%
% of Patients satisfied with the time they had to wait for an appointment	2	2	N/A	86.1%	88.1%	87.0%

^{*} This is based on patients treated on this contract for their most recent course of treatment.



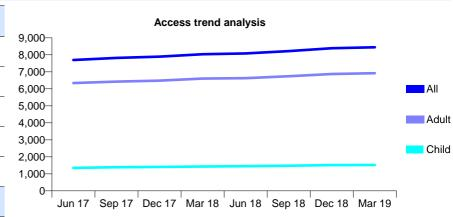
Q51 - Vital Signs At a Glance Contract Report for 120324/0001 - Year end March 2019

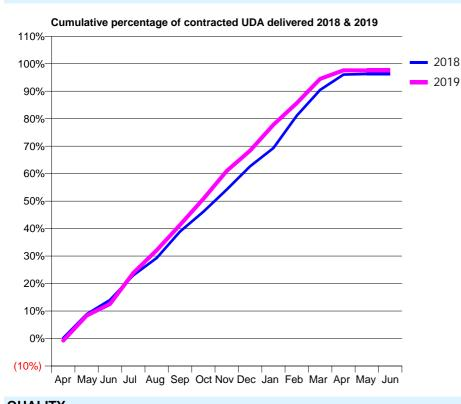
Name or company name	Mrs EA Hughes-Docherty
Contract type name	GDS Contract
Purpose of contract	General
Contract start date	01/04/2006
Contract end date	

18/19 Contracted general activity (UDA)	21,825
Carry forward general activity (UDA)	819
18/19 Contracted orthodontic activity (UOA)	0
Carry forward orthodontic activity (UOA)	0
Baseline contract value	£709,770.85

ACCESS*







Adjusted Scheduled Activity (UDA)				
2018	2019			
37	-167			
1,930	1,826			
3,057	2,735			
5,022	5,207			
6,403	7,013			
8,495	9,022			
10,071	11,095			
11,837	13,314			
13,675	14,925			
15,128	16,980			
17,703	18,705			
19,742	20,623			
20,964	21,298			
21,005	21,288			
21,006	21,287			
	2018 37 1,930 3,057 5,022 6,403 8,495 10,071 11,837 13,675 15,128 17,703 19,742 20,964 21,005			

QUALITY						
	Quantity	Base Number	Contract	AT	Region	England
% of FP17s for the same patient ID Re-attending within 3 months - Children	172	2,622	6.6%	9.5%	12.3%	11.8%
% of FP17s for the same patient ID Re-attending within 3 months - Adults	1,483	11,149	13.3%	13.7%	15.9%	15.7%
% of FP17s for the same patient ID Re-attending between 3 & 9 months - Children	1,851	2,622	70.6%	60.7%	60.2%	58.9%
% of FP17s for the same patient ID Re-attending between 3 & 9 months - Adults	6,884	11,149	61.7%	54.1%	53.0%	50.8%
% of FP17s for Band 1 Urgent Courses	468	13,067	3.6%	7.5%	9.1%	9.1%
% of FP17s Relating to Free Repair or Replacements	185	13,067	1.4%	1.2%	1.0%	0.8%
% of FP17s Relating to Continuations	153	13,067	1.2%	1.1%	1.0%	0.9%
% of Patients satisfied with the dentistry they have received	4	4	N/A	94.4%	93.2%	92.5%
% of Patients satisfied with the time they had to wait for an appointment	4	4	N/A	86.1%	88.1%	87.0%

^{*} This is based on patients treated on this contract for their most recent course of treatment.

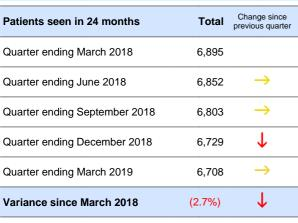


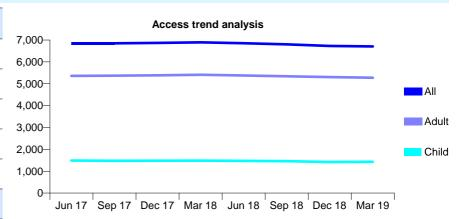
Q51 - Vital Signs At a Glance Contract Report for 122270/0001 - Year end March 2019

Name or company name	Birley Moor Dental Practice Partnership
Contract type name	GDS Contract
Purpose of contract	General
Contract start date	31/03/2012
Contract end date	

18/19 Contracted general activity (UDA)	19,200
Carry forward general activity (UDA)	-32
18/19 Contracted orthodontic activity (UOA)	0
Carry forward orthodontic activity (UOA)	0
Baseline contract value	£523,956.51

ACCESS*

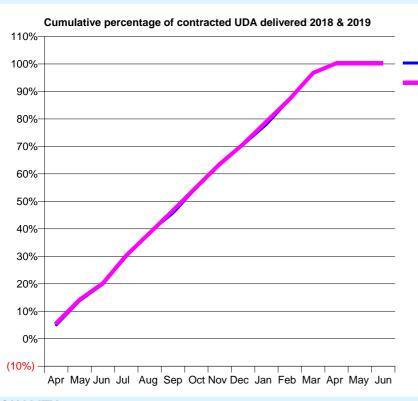




2018

2019

ACTIVITY



Adjusted Scheduled Acti	vity (UDA)
2018	2019
952	1,088
2,645	2,727
3,810	3,884
5,745	5,824
7,444	7,388
8,772	8,969
10,557	10,592
12,142	12,210
13,541	13,591
14,970	15,175
16,724	16,754
18,546	18,573
19,232	19,253
19,232	19,253
19,232	19,253
	2018 952 2,645 3,810 5,745 7,444 8,772 10,557 12,142 13,541 14,970 16,724 18,546 19,232 19,232

QUALITY

	Quantity	Base Number	Contract	AT	Region	England
% of FP17s for the same patient ID Re-attending within 3 months - Children	127	2,474	5.1%	9.5%	12.3%	11.8%
% of FP17s for the same patient ID Re-attending within 3 months - Adults	1,010	8,692	11.6%	13.7%	15.9%	15.7%
% of FP17s for the same patient ID Re-attending between 3 & 9 months - Children	1,923	2,474	77.7%	60.7%	60.2%	58.9%
% of FP17s for the same patient ID Re-attending between 3 & 9 months - Adults	5,837	8,692	67.2%	54.1%	53.0%	50.8%
% of FP17s for Band 1 Urgent Courses	598	11,159	5.4%	7.5%	9.1%	9.1%
% of FP17s Relating to Free Repair or Replacements	46	11,159	0.4%	1.2%	1.0%	0.8%
% of FP17s Relating to Continuations	143	11,159	1.3%	1.1%	1.0%	0.9%
% of Patients satisfied with the dentistry they have received	3	3	N/A	94.4%	93.2%	92.5%
% of Patients satisfied with the time they had to wait for an appointment	3	3	N/A	86.1%	88.1%	87.0%

^{*} This is based on patients treated on this contract for their most recent course of treatment.

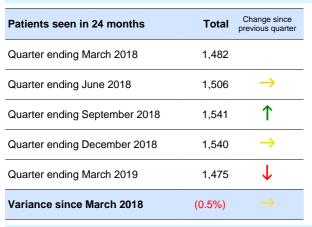


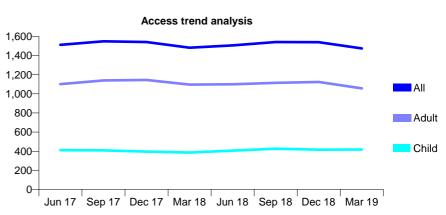
Q51 - Vital Signs At a Glance Contract Report for 122491/0001 - Year end March 2019

Name or company name	Norfolk Park Family Dental Centre
Contract type name	GDS Contract
Purpose of contract	General
Contract start date	01/04/2012
Contract end date	

18/19 Contracted general activity (UDA)	4,621
Carry forward general activity (UDA)	-22
18/19 Contracted orthodontic activity (UOA)	0
Carry forward orthodontic activity (UOA)	0
Baseline contract value	£106,241.92

ACCESS*

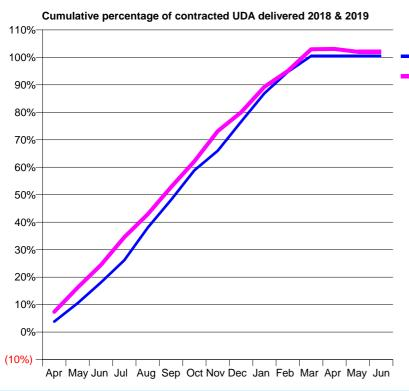




2018

2019

ACTIVITY



	Adjusted Scheduled Activi	ity (UDA)
Month	2018	2019
April	178	341
May	487	749
June	834	1,130
July	1,209	1,597
August	1,756	1,982
September	2,222	2,437
October	2,720	2,873
November	3,050	3,380
December	3,538	3,696
January	4,016	4,125
February	4,375	4,391
March	4,643	4,756
April	4,643	4,762
May	4,643	4,713
June	4,643	4,713

407.						
	Quantity	Base Number	Contract	AT	Region	England
% of FP17s for the same patient ID Re-attending within 3 months - Children		596	7.2%	9.5%	12.3%	11.8%
% of FP17s for the same patient ID Re-attending within 3 months - Adults	131	1,205	10.9%	13.7%	15.9%	15.7%
% of FP17s for the same patient ID Re-attending between 3 & 9 months - Children	295	596	49.5%	60.7%	60.2%	58.9%
% of FP17s for the same patient ID Re-attending between 3 & 9 months - Adults	447	1,205	37.1%	54.1%	53.0%	50.8%
% of FP17s for Band 1 Urgent Courses	185	1,809	10.2%	7.5%	9.1%	9.1%
% of FP17s Relating to Free Repair or Replacements	14	1,809	0.8%	1.2%	1.0%	0.8%
% of FP17s Relating to Continuations	8	1,809	0.4%	1.1%	1.0%	0.9%
% of Patients satisfied with the dentistry they have received	0	0	N/A	94.4%	93.2%	92.5%
% of Patients satisfied with the time they had to wait for an appointment	0	0	N/A	86.1%	88.1%	87.0%

^{*} This is based on patients treated on this contract for their most recent course of treatment.

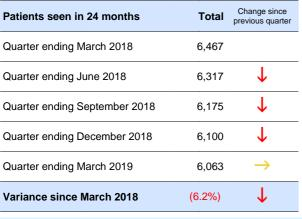


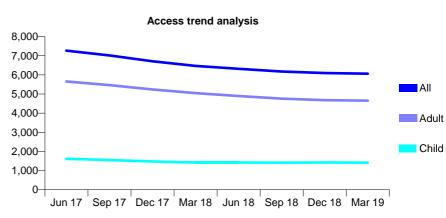
Q51 - Vital Signs At a Glance Contract Report for 125679/0001 - Year end March 2019

Name or company name	Carcroft Dental Practice
Contract type name	GDS Contract
Purpose of contract	General
Contract start date	01/01/2012
Contract end date	

18/19 Contracted general activity (UDA)	21,566
Carry forward general activity (UDA)	0
18/19 Contracted orthodontic activity (UOA)	0
Carry forward orthodontic activity (UOA)	0
Baseline contract value	£627,600.95

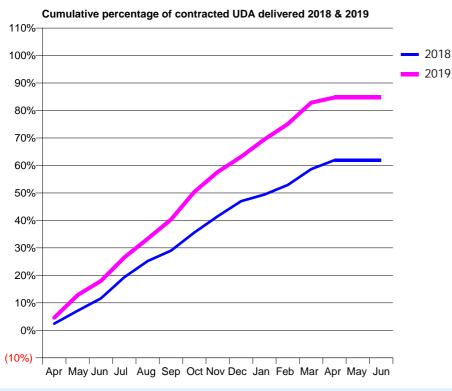
ACCESS*





2019

ACTIVITY



Adjusted Scheduled Activity (UDA)					
Month	2018	2019			
April	528	989			
May	1,533	2,765			
June	2,512	3,878			
July	4,167	5,719			
August	5,437	7,190			
September	6,253	8,694			
October	7,681	10,866			
November	8,951	12,432			
December	10,133	13,620			
January	10,653	14,983			
February	11,405	16,196			
March	12,645	17,863			
April	13,356	18,270			
May	13,352	18,270			
June	13,353	18,270			

	Quantity	Base Number	Contract	AT	Region	England
% of FP17s for the same patient ID Re-attending within 3 months - Children	111	2,054	5.4%	9.5%	12.3%	11.8%
% of FP17s for the same patient ID Re-attending within 3 months - Adults	646	6,075	10.6%	13.7%	15.9%	15.7%
% of FP17s for the same patient ID Re-attending between 3 & 9 months - Children	958	2,054	46.6%	60.7%	60.2%	58.9%
% of FP17s for the same patient ID Re-attending between 3 & 9 months - Adults	2,231	6,075	36.7%	54.1%	53.0%	50.8%
% of FP17s for Band 1 Urgent Courses	520	8,005	6.5%	7.5%	9.1%	9.1%
% of FP17s Relating to Free Repair or Replacements	72	8,005	0.9%	1.2%	1.0%	0.8%
% of FP17s Relating to Continuations	70	8,005	0.9%	1.1%	1.0%	0.9%
% of Patients satisfied with the dentistry they have received	8	8	N/A	94.4%	93.2%	92.5%
% of Patients satisfied with the time they had to wait for an appointment	6	8	N/A	86.1%	88.1%	87.0%

^{*} This is based on patients treated on this contract for their most recent course of treatment.

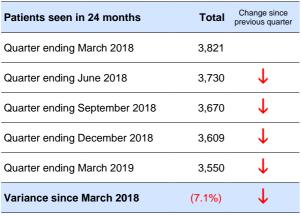


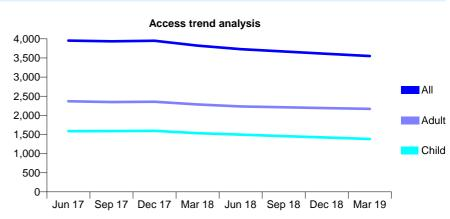
Q51 - Vital Signs At a Glance Contract Report for 127922/0001 - Year end March 2019

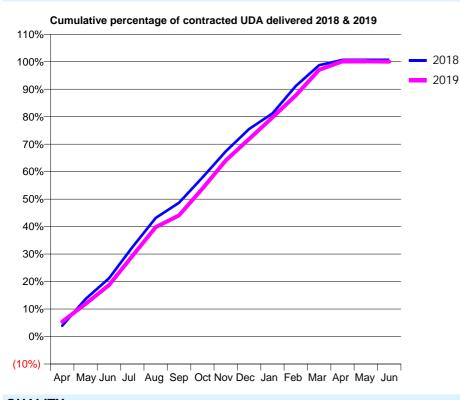
Name or company name	Pitsmoor Dental Health
Contract type name	GDS Contract
Purpose of contract	General
Contract start date	01/07/2011
Contract and date	

18/19 Contracted general activity (UDA)	11,393
Carry forward general activity (UDA)	-78
18/19 Contracted orthodontic activity (UOA)	0
Carry forward orthodontic activity (UOA)	0
Baseline contract value	£376,379.84

ACCESS*







	Adjusted Scheduled Acti	vity (UDA)
Month	2018	2019
April	448	617
May	1,558	1,357
June	2,412	2,131
July	3,700	3,336
August	4,918	4,534
September	5,543	5,021
October	6,590	6,130
November	7,676	7,297
December	8,602	8,187
January	9,250	9,084
February	10,385	9,998
March	11,249	11,057
April	11,469	11,407
May	11,471	11,407
June	11,471	11,395

QUALITY						
	Quantity	Base Number	Contract	AT	Region	England
% of FP17s for the same patient ID Re-attending within 3 months - Children	132	2,097	6.3%	9.5%	12.3%	11.8%
% of FP17s for the same patient ID Re-attending within 3 months - Adults	492	3,335	14.8%	13.7%	15.9%	15.7%
% of FP17s for the same patient ID Re-attending between 3 & 9 months - Children	1,336	2,097	63.7%	60.7%	60.2%	58.9%
% of FP17s for the same patient ID Re-attending between 3 & 9 months - Adults	2,033	3,335	61.0%	54.1%	53.0%	50.8%
% of FP17s for Band 1 Urgent Courses	543	5,471	9.9%	7.5%	9.1%	9.1%
% of FP17s Relating to Free Repair or Replacements		5,471	0.5%	1.2%	1.0%	0.8%
% of FP17s Relating to Continuations	4	5,471	0.1%	1.1%	1.0%	0.9%
% of Patients satisfied with the dentistry they have received	2	2	N/A	94.4%	93.2%	92.5%
% of Patients satisfied with the time they had to wait for an appointment	0	2	N/A	86.1%	88.1%	87.0%

^{*} This is based on patients treated on this contract for their most recent course of treatment.



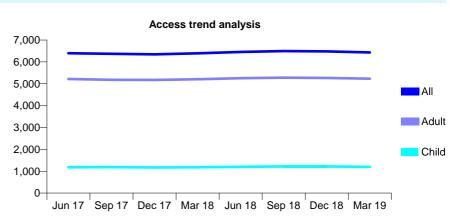
Q51 - Vital Signs At a Glance Contract Report for 128317/0001 - Year end March 2019

Name or company name	Fern Cottage Dental Practice
Contract type name	GDS Contract
Purpose of contract	General
Contract start date	01/05/2015
Contract end date	

18/19 Contracted general activity (UDA)	20,208
Carry forward general activity (UDA)	0
18/19 Contracted orthodontic activity (UOA)	0
Carry forward orthodontic activity (UOA)	0
Baseline contract value	£570,439.51

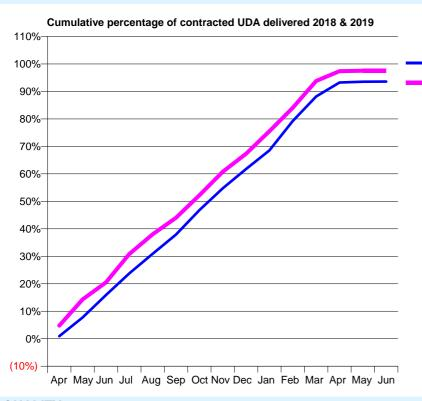
ACCESS*





2018

ACTIVITY



	Adjusted Scheduled Act	ivity (UDA)
Month	2018	2019
April	187	964
May	1,563	2,897
June	3,208	4,141
July	4,804	6,228
August	6,245	7,683
September	7,664	8,898
October	9,454	10,552
November	11,063	12,280
December	12,479	13,600
January	13,852	15,263
February	16,016	16,991
March	17,815	18,951
April	18,839	19,679
May	18,904	19,704
June	18,911	19,704

QUALITY

	Quantity	Base Number	Contract	AT	Region	England
% of FP17s for the same patient ID Re-attending within 3 months - Children	117	1,730	6.8%	9.5%	12.3%	11.8%
% of FP17s for the same patient ID Re-attending within 3 months - Adults	783	7,146	11.0%	13.7%	15.9%	15.7%
% of FP17s for the same patient ID Re-attending between 3 & 9 months - Children	1,013	1,730	58.6%	60.7%	60.2%	58.9%
% of FP17s for the same patient ID Re-attending between 3 & 9 months - Adults	3,885	7,146	54.4%	54.1%	53.0%	50.8%
% of FP17s for Band 1 Urgent Courses	471	8,815	5.3%	7.5%	9.1%	9.1%
% of FP17s Relating to Free Repair or Replacements	89	8,815	1.0%	1.2%	1.0%	0.8%
% of FP17s Relating to Continuations	84	8,815	1.0%	1.1%	1.0%	0.9%
% of Patients satisfied with the dentistry they have received	6	6	N/A	94.4%	93.2%	92.5%
% of Patients satisfied with the time they had to wait for an appointment	4	6	N/A	86.1%	88.1%	87.0%

^{*} This is based on patients treated on this contract for their most recent course of treatment.

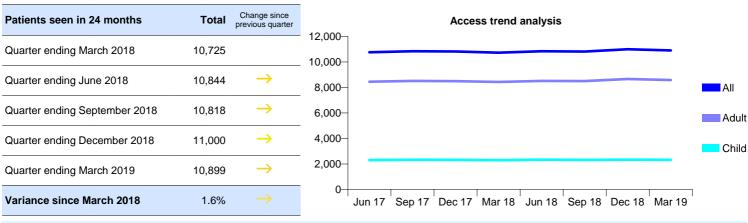


Q51 - Vital Signs At a Glance Contract Report for 129313/0001 - Year end March 2019

Name or company name	Wilthorpe Park Dental Surgery
Contract type name	GDS Contract
Purpose of contract	General
Contract start date	01/02/2014
Contract end date	

18/19 Contracted general activity (UDA)	29,500
Carry forward general activity (UDA)	-590
18/19 Contracted orthodontic activity (UOA)	0
Carry forward orthodontic activity (UOA)	0
Baseline contract value	£855,352.69

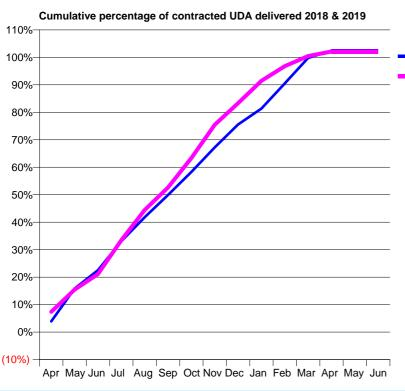
ACCESS*



2018

2019

ACTIVITY



	Adjusted Scheduled Ac	tivity (UDA)
Month	2018	2019
April	1,156	2,176
May	4,676	4,573
June	6,650	6,226
July	9,754	9,871
August	12,329	13,111
September	14,721	15,531
October	17,192	18,690
November	19,831	22,264
December	22,288	24,573
January	24,000	26,979
February	26,705	28,555
March	29,434	29,631
April	30,203	30,119
May	30,206	30,122
June	30,206	30,122

QUALITY

COALIT						
	Quantity	Base Number	Contract	AT	Region	England
% of FP17s for the same patient ID Re-attending within 3 months - Children	176	3,672	4.8%	9.5%	12.3%	11.8%
% of FP17s for the same patient ID Re-attending within 3 months - Adults	1,170	13,387	8.7%	13.7%	15.9%	15.7%
% of FP17s for the same patient ID Re-attending between 3 & 9 months - Children	2,542	3,672	69.2%	60.7%	60.2%	58.9%
% of FP17s for the same patient ID Re-attending between 3 & 9 months - Adults	9,025	13,387	67.4%	54.1%	53.0%	50.8%
% of FP17s for Band 1 Urgent Courses	414	16,911	2.4%	7.5%	9.1%	9.1%
% of FP17s Relating to Free Repair or Replacements	174	16,911	1.0%	1.2%	1.0%	0.8%
% of FP17s Relating to Continuations	43	16,911	0.3%	1.1%	1.0%	0.9%
% of Patients satisfied with the dentistry they have received	6	6	N/A	94.4%	93.2%	92.5%
% of Patients satisfied with the time they had to wait for an appointment	6	6	N/A	86.1%	88.1%	87.0%

^{*} This is based on patients treated on this contract for their most recent course of treatment.

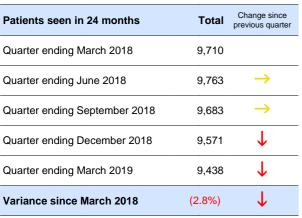


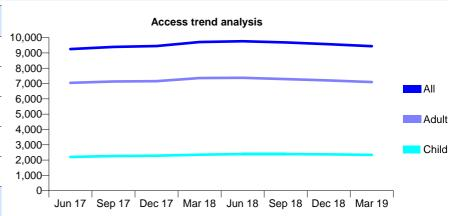
Q51 - Vital Signs At a Glance Contract Report for 129461/0001 - Year end March 2019

Name or company name	IDH 622 Limited
Contract type name	GDS Contract
Purpose of contract	General
Contract start date	01/06/2012
Contract end date	

18/19 Contracted general activity (UDA)	27,284
Carry forward general activity (UDA)	0
18/19 Contracted orthodontic activity (UOA)	0
Carry forward orthodontic activity (UOA)	0
Baseline contract value	£777,914.76

ACCESS*

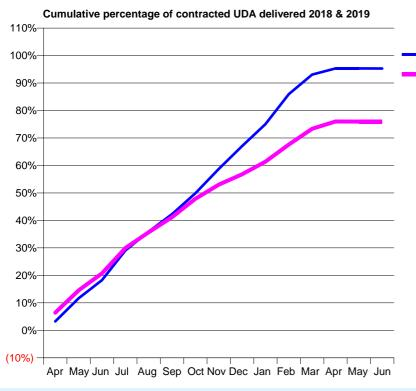




2018

2019

ACTIVITY



	Adjusted Scheduled Activ	vity (UDA)
Month	2018	2019
April	883	1,749
May	3,178	3,968
June	4,980	5,652
July	7,914	8,170
August	9,801	9,739
September	11,540	11,232
October	13,609	13,061
November	16,022	14,461
December	18,285	15,488
January	20,475	16,750
February	23,452	18,447
March	25,389	20,015
April	26,006	20,731
May	26,002	20,728
June	25,999	20,726

	Quantity	Base Number	Contract	AT	Region	England
% of FP17s for the same patient ID Re-attending within 3 months - Children	145	2,778	5.2%	9.5%	12.3%	11.8%
% of FP17s for the same patient ID Re-attending within 3 months - Adults	765	7,667	10.0%	13.7%	15.9%	15.7%
% of FP17s for the same patient ID Re-attending between 3 & 9 months - Children	1,517	2,778	54.6%	60.7%	60.2%	58.9%
% of FP17s for the same patient ID Re-attending between 3 & 9 months - Adults	3,989	7,667	52.0%	54.1%	53.0%	50.8%
% of FP17s for Band 1 Urgent Courses	517	10,489	4.9%	7.5%	9.1%	9.1%
% of FP17s Relating to Free Repair or Replacements	79	10,489	0.8%	1.2%	1.0%	0.8%
% of FP17s Relating to Continuations	144	10,489	1.4%	1.1%	1.0%	0.9%
% of Patients satisfied with the dentistry they have received	7	8	N/A	94.4%	93.2%	92.5%
% of Patients satisfied with the time they had to wait for an appointment	7	8	N/A	86.1%	88.1%	87.0%

^{*} This is based on patients treated on this contract for their most recent course of treatment.

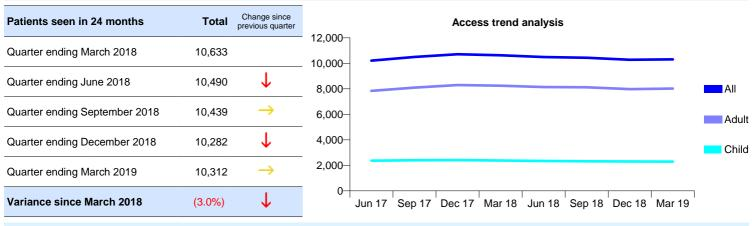


Q51 - Vital Signs At a Glance Contract Report for 129763/0001 - Year end March 2019

Name or company name	Bramley Dental Practice
Contract type name	GDS Contract
Purpose of contract	General
Contract start date	01/01/2016
Contract end date	

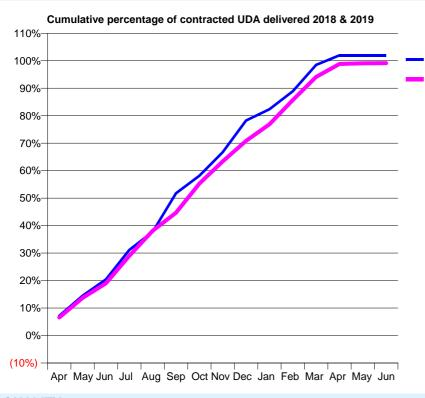
18/19 Contracted general activity (UDA)	28,862
Carry forward general activity (UDA)	-566
18/19 Contracted orthodontic activity (UOA)	0
Carry forward orthodontic activity (UOA)	0
Baseline contract value	£927,959.85

ACCESS*



2018

2019



	Adjusted Scheduled Acti	vity (UDA)
Month	2018	2019
April	2,079	1,892
May	4,187	3,956
June	5,904	5,489
July	8,987	8,370
August	10,897	11,009
September	14,940	12,900
October	16,787	15,959
November	19,259	18,297
December	22,581	20,451
January	23,765	22,185
February	25,656	24,736
March	28,421	27,167
April	29,431	28,521
May	29,426	28,590
June	29,428	28,609

QUALITY						
	Quantity	Base Number	Contract	AT	Region	England
% of FP17s for the same patient ID Re-attending within 3 months - Children	229	3,738	6.1%	9.5%	12.3%	11.8%
% of FP17s for the same patient ID Re-attending within 3 months - Adults	1,135	12,897	8.8%	13.7%	15.9%	15.7%
% of FP17s for the same patient ID Re-attending between 3 $&9$ months - Children	2,598	3,738	69.5%	60.7%	60.2%	58.9%
% of FP17s for the same patient ID Re-attending between 3 $&9$ months - Adults	8,760	12,897	67.9%	54.1%	53.0%	50.8%
% of FP17s for Band 1 Urgent Courses	491	15,720	3.1%	7.5%	9.1%	9.1%
% of FP17s Relating to Free Repair or Replacements	157	15,720	1.0%	1.2%	1.0%	0.8%
% of FP17s Relating to Continuations	78	15,720	0.5%	1.1%	1.0%	0.9%
% of Patients satisfied with the dentistry they have received	8	8	N/A	94.4%	93.2%	92.5%
% of Patients satisfied with the time they had to wait for an appointment	6	8	N/A	86.1%	88.1%	87.0%

^{*} This is based on patients treated on this contract for their most recent course of treatment.

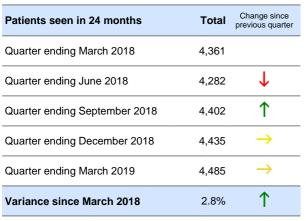


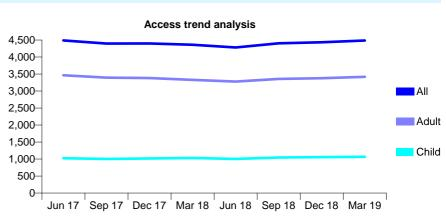
Q51 - Vital Signs At a Glance Contract Report for 131385/0001 - Year end March 2019

Name or company name	HSN Dental Care Ltd
Contract type name	GDS Contract
Purpose of contract	General
Contract start date	01/12/2013
Contract end date	

18/19 Contracted general activity (UDA)	13,641
Carry forward general activity (UDA)	0
18/19 Contracted orthodontic activity (UOA)	0
Carry forward orthodontic activity (UOA)	0
Baseline contract value	£414,536.83

ACCESS*

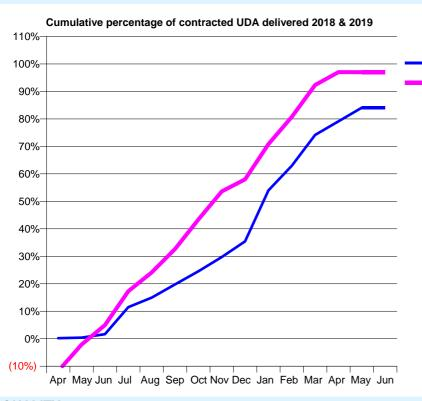




2018

2019

ACTIVITY



	Adjusted Scheduled Acti	vity (UDA)
Month	2018	2019
April	25	-1,600
May	54	-289
June	228	677
July	1,569	2,359
August	2,040	3,291
September	2,697	4,451
October	3,350	5,919
November	4,053	7,310
December	4,830	7,915
January	7,362	9,657
February	8,588	11,016
March	10,119	12,593
April	10,790	13,231
May	11,470	13,230
June	11,470	13,230

QUALITY

	Quantity	Base Number	Contract	AT	Region	England
% of FP17s for the same patient ID Re-attending within 3 months - Children	135	1,751	7.7%	9.5%	12.3%	11.8%
% of FP17s for the same patient ID Re-attending within 3 months - Adults	777	5,328	14.6%	13.7%	15.9%	15.7%
% of FP17s for the same patient ID Re-attending between 3 & 9 months - Children	1,050	1,751	60.0%	60.7%	60.2%	58.9%
% of FP17s for the same patient ID Re-attending between 3 & 9 months - Adults	2,972	5,328	55.8%	54.1%	53.0%	50.8%
% of FP17s for Band 1 Urgent Courses	550	7,027	7.8%	7.5%	9.1%	9.1%
% of FP17s Relating to Free Repair or Replacements	72	7,027	1.0%	1.2%	1.0%	0.8%
% of FP17s Relating to Continuations	122	7,027	1.7%	1.1%	1.0%	0.9%
% of Patients satisfied with the dentistry they have received	1	1	N/A	94.4%	93.2%	92.5%
% of Patients satisfied with the time they had to wait for an appointment	1	1	N/A	86.1%	88.1%	87.0%

^{*} This is based on patients treated on this contract for their most recent course of treatment.

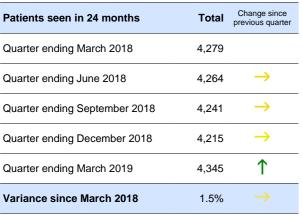


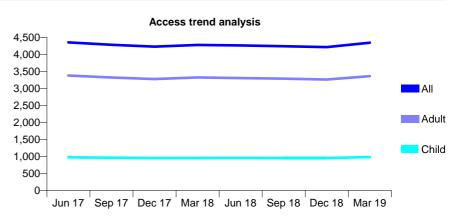
Q51 - Vital Signs At a Glance Contract Report for 131598/0001 - Year end March 2019

Name or company name	Nostell Place Ltd
Contract type name	GDS Contract
Purpose of contract	General
Contract start date	01/12/2010
Contract end date	

18/19 Contracted general activity (UDA)	13,184
Carry forward general activity (UDA)	234
18/19 Contracted orthodontic activity (UOA)	0
Carry forward orthodontic activity (UOA)	0
Baseline contract value	£383,741.26

ACCESS*

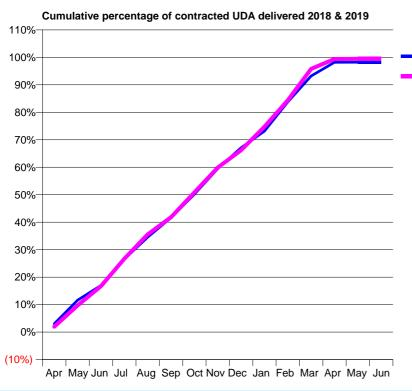




2018

2019

ACTIVITY



Adjusted Scheduled Activity (UDA)				
2018	2019			
402	262			
1,535	1,283			
2,241	2,201			
3,501	3,518			
4,555	4,690			
5,489	5,511			
6,614	6,701			
7,844	7,897			
8,844	8,727			
9,641	9,855			
11,041	11,126			
12,288	12,629			
12,943	13,104			
12,948	13,108			
12,950	13,109			
	2018 402 1,535 2,241 3,501 4,555 5,489 6,614 7,844 8,844 9,641 11,041 12,288 12,943 12,948			

QUALITY

QO/LETT 1						
	Quantity	Base Number	Contract	AT	Region	England
% of FP17s for the same patient ID Re-attending within 3 months - Children		1,631	8.0%	9.5%	12.3%	11.8%
% of FP17s for the same patient ID Re-attending within 3 months - Adults	862	4,941	17.4%	13.7%	15.9%	15.7%
% of FP17s for the same patient ID Re-attending between 3 & 9 months - Children	1,022	1,631	62.7%	60.7%	60.2%	58.9%
% of FP17s for the same patient ID Re-attending between 3 & 9 months - Adults	2,319	4,941	46.9%	54.1%	53.0%	50.8%
% of FP17s for Band 1 Urgent Courses	674	6,524	10.3%	7.5%	9.1%	9.1%
% of FP17s Relating to Free Repair or Replacements	163	6,524	2.5%	1.2%	1.0%	0.8%
% of FP17s Relating to Continuations	114	6,524	1.7%	1.1%	1.0%	0.9%
% of Patients satisfied with the dentistry they have received	6	6	N/A	94.4%	93.2%	92.5%
% of Patients satisfied with the time they had to wait for an appointment	5	6	N/A	86.1%	88.1%	87.0%

^{*} This is based on patients treated on this contract for their most recent course of treatment.

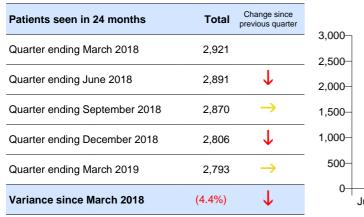


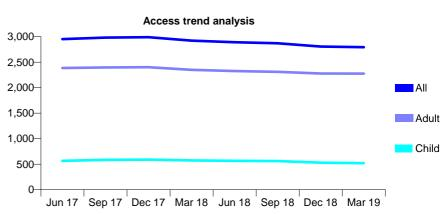
Q51 - Vital Signs At a Glance Contract Report for 132160/0001 - Year end March 2019

Name or company name	LWT Dental Care (Leppings Lane)
Contract type name	GDS Contract
Purpose of contract	General
Contract start date	01/04/2006
Contract end date	

18/19 Contracted general activity (UDA)	8,410
Carry forward general activity (UDA)	329
18/19 Contracted orthodontic activity (UOA)	0
Carry forward orthodontic activity (UOA)	0
Baseline contract value	£191,091.77

ACCESS*

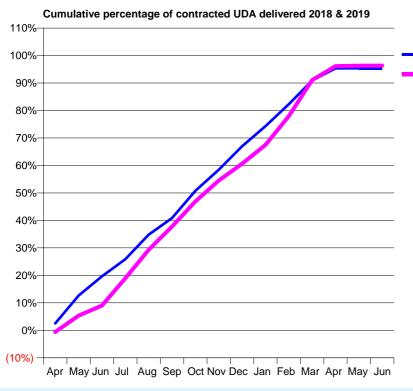




2018

2019

ACTIVITY



Adjusted Scheduled Activity (UDA)				
Month	2018	2019		
April	211	-51		
May	1,064	451		
June	1,652	758		
July	2,177	1,592		
August	2,928	2,464		
September	3,436	3,177		
October	4,270	3,944		
November	4,916	4,584		
December	5,632	5,098		
January	6,246	5,675		
February	6,920	6,557		
March	7,643	7,657		
April	8,017	8,088		
May	8,019	8,099		
June	8,019	8,101		

	Quantity	Base Number	Contract	AT	Region	England
% of FP17s for the same patient ID Re-attending within 3 months - Children	59	834	7.1%	9.5%	12.3%	11.8%
% of FP17s for the same patient ID Re-attending within 3 months - Adults	428	3,416	12.5%	13.7%	15.9%	15.7%
% of FP17s for the same patient ID Re-attending between 3 & 9 months - Children	550	834	65.9%	60.7%	60.2%	58.9%
% of FP17s for the same patient ID Re-attending between 3 & 9 months - Adults	2,088	3,416	61.1%	54.1%	53.0%	50.8%
% of FP17s for Band 1 Urgent Courses	348	4,246	8.2%	7.5%	9.1%	9.1%
% of FP17s Relating to Free Repair or Replacements	34	4,246	0.8%	1.2%	1.0%	0.8%
% of FP17s Relating to Continuations	40	4,246	0.9%	1.1%	1.0%	0.9%
% of Patients satisfied with the dentistry they have received	2	2	N/A	94.4%	93.2%	92.5%
% of Patients satisfied with the time they had to wait for an appointment	1	2	N/A	86.1%	88.1%	87.0%

^{*} This is based on patients treated on this contract for their most recent course of treatment.



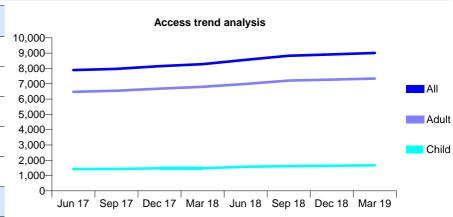
Q51 - Vital Signs At a Glance Contract Report for 132160/0002 - Year end March 2019

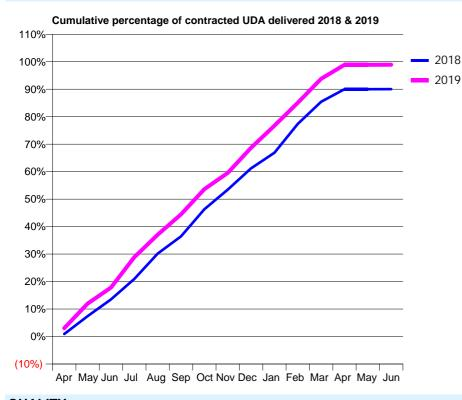
Name or company name	LWT Dental Care (Ecclesall Road)
Contract type name	GDS Contract
Purpose of contract	General
Contract start date	01/04/2006
Contract end date	

18/19 Contracted general activity (UDA)	24,405
Carry forward general activity (UDA)	0
18/19 Contracted orthodontic activity (UOA)	0
Carry forward orthodontic activity (UOA)	0
Baseline contract value	£573,732.84

ACCESS*







	Adjusted Scheduled Acti	ivity (UDA)
Month	2018	2019
April	225	744
May	1,812	2,927
June	3,297	4,342
July	5,116	7,049
August	7,368	9,048
September	8,896	10,854
October	11,302	13,087
November	13,041	14,530
December	14,936	16,762
January	16,328	18,726
February	18,889	20,762
March	20,847	22,884
April	21,962	24,133
May	21,964	24,133
June	21,966	24,134

QUALITY						
	Quantity	Base Number	Contract	AT	Region	England
% of FP17s for the same patient ID Re-attending within 3 months - Children	128	2,715	4.7%	9.5%	12.3%	11.8%
% of FP17s for the same patient ID Re-attending within 3 months - Adults	1,414	11,205	12.6%	13.7%	15.9%	15.7%
% of FP17s for the same patient ID Re-attending between 3 & 9 months - Children	1,894	2,715	69.8%	60.7%	60.2%	58.9%
% of FP17s for the same patient ID Re-attending between 3 $&9$ months - Adults	6,371	11,205	56.9%	54.1%	53.0%	50.8%
% of FP17s for Band 1 Urgent Courses	825	13,417	6.1%	7.5%	9.1%	9.1%
% of FP17s Relating to Free Repair or Replacements	153	13,417	1.1%	1.2%	1.0%	0.8%
% of FP17s Relating to Continuations	148	13,417	1.1%	1.1%	1.0%	0.9%
% of Patients satisfied with the dentistry they have received	7	7	N/A	94.4%	93.2%	92.5%
% of Patients satisfied with the time they had to wait for an appointment	5	7	N/A	86.1%	88.1%	87.0%

^{*} This is based on patients treated on this contract for their most recent course of treatment.

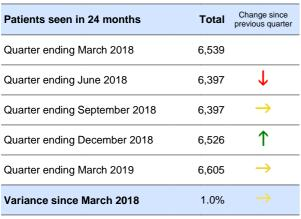


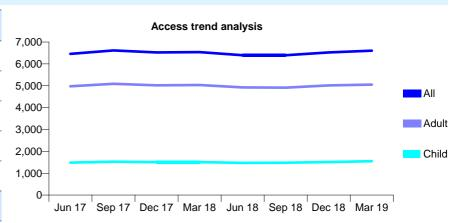
Q51 - Vital Signs At a Glance Contract Report for 132489/0001 - Year end March 2019

Name or company name	Hillcrest Ionian
Contract type name	GDS Contract
Purpose of contract	General
Contract start date	26/04/2010
Contract end date	

18/19 Contracted general activity (UDA)	16,369
Carry forward general activity (UDA)	0
18/19 Contracted orthodontic activity (UOA)	0
Carry forward orthodontic activity (UOA)	0
Baseline contract value	£502,071.90

ACCESS*

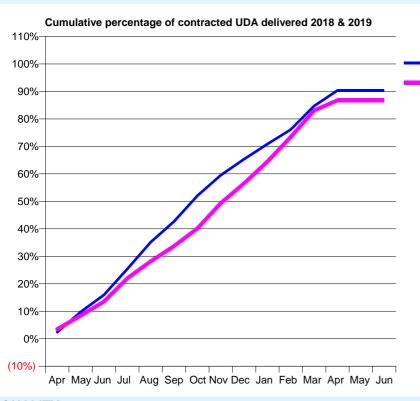




2018

2019

ACTIVITY



	Adjusted Scheduled Activity (UDA)			
Month	2018	2019		
April	386	572		
May	1,596	1,374		
June	2,613	2,210		
July	4,151	3,598		
August	5,752	4,608		
September	6,981	5,517		
October	8,519	6,570		
November	9,742	8,075		
December	10,695	9,249		
January	11,598	10,554		
February	12,463	12,023		
March	13,865	13,594		
April	14,792	14,203		
May	14,792	14,203		
June	14,792	14,203		

QUALITY

	Quantity	Base Number	Contract	AT	Region	England
% of FP17s for the same patient ID Re-attending within 3 months - Children	104	1,979	5.3%	9.5%	12.3%	11.8%
% of FP17s for the same patient ID Re-attending within 3 months - Adults	679	5,869	11.6%	13.7%	15.9%	15.7%
% of FP17s for the same patient ID Re-attending between 3 & 9 months - Children	857	1,979	43.3%	60.7%	60.2%	58.9%
% of FP17s for the same patient ID Re-attending between 3 & 9 months - Adults	1,814	5,869	30.9%	54.1%	53.0%	50.8%
% of FP17s for Band 1 Urgent Courses	508	6,754	7.5%	7.5%	9.1%	9.1%
% of FP17s Relating to Free Repair or Replacements	70	6,754	1.0%	1.2%	1.0%	0.8%
% of FP17s Relating to Continuations	82	6,754	1.2%	1.1%	1.0%	0.9%
% of Patients satisfied with the dentistry they have received	8	9	N/A	94.4%	93.2%	92.5%
% of Patients satisfied with the time they had to wait for an appointment	8	9	N/A	86.1%	88.1%	87.0%

^{*} This is based on patients treated on this contract for their most recent course of treatment.



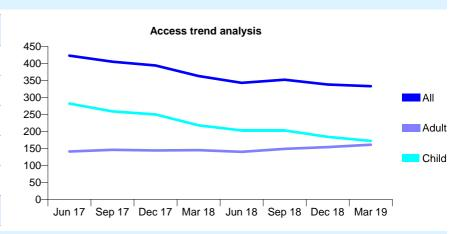
Q51 - Vital Signs At a Glance Contract Report for 133361/0001 - Year end March 2019

Name or company name	D The D Limited
Contract type name	GDS Contract
Purpose of contract	General
Contract start date	01/06/2007
Contract end date	

18/19 Contracted general activity (UDA)	1,286
Carry forward general activity (UDA)	0
18/19 Contracted orthodontic activity (UOA)	0
Carry forward orthodontic activity (UOA)	0
Baseline contract value	£32,156.91

ACCESS*

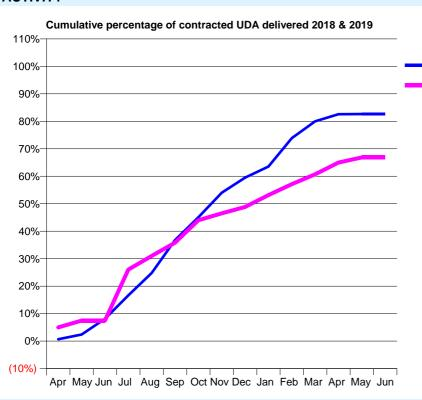
Patients seen in 24 months	Total	Change since previous quarter
Quarter ending March 2018	363	
Quarter ending June 2018	343	\
Quarter ending September 2018	352	1
Quarter ending December 2018	338	1
Quarter ending March 2019	333	1
Variance since March 2018	(8.3%)	Ţ



2018

2019

ACTIVITY



Adjusted Scheduled Activity (UDA		
Month	2018	2019
April	9	64
May	31	96
June	104	96
July	214	335
August	319	399
September	472	461
October	580	566
November	695	598
December	765	628
January	817	683
February	950	734
March	1,029	781
April	1,062	836
May	1,063	860
June	1,063	860

QO/LETT						
	Quantity	Base Number	Contract	AT	Region	England
% of FP17s for the same patient ID Re-attending within 3 months - Children	10	210	4.8%	9.5%	12.3%	11.8%
% of FP17s for the same patient ID Re-attending within 3 months - Adults	15	138	10.9%	13.7%	15.9%	15.7%
% of FP17s for the same patient ID Re-attending between 3 & 9 months - Children	117	210	55.7%	60.7%	60.2%	58.9%
% of FP17s for the same patient ID Re-attending between 3 & 9 months - Adults	39	138	28.3%	54.1%	53.0%	50.8%
% of FP17s for Band 1 Urgent Courses	8	343	2.3%	7.5%	9.1%	9.1%
% of FP17s Relating to Free Repair or Replacements	1	343	0.3%	1.2%	1.0%	0.8%
% of FP17s Relating to Continuations	0	343	0.0%	1.1%	1.0%	0.9%
% of Patients satisfied with the dentistry they have received	0	0	N/A	94.4%	93.2%	92.5%
% of Patients satisfied with the time they had to wait for an appointment	0	0	N/A	86.1%	88.1%	87.0%

^{*} This is based on patients treated on this contract for their most recent course of treatment.

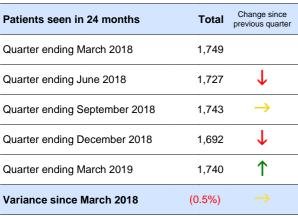


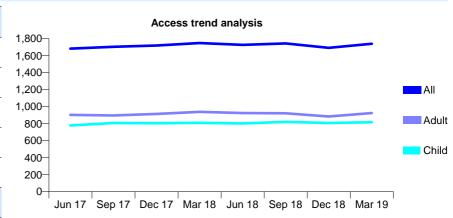
Q51 - Vital Signs At a Glance Contract Report for 133701/0001 - Year end March 2019

Name or company name	The Dental House
Contract type name	GDS Contract
Purpose of contract	General
Contract start date	01/12/2011
Contract end date	

18/19 Contracted general activity (UDA)	6,000
Carry forward general activity (UDA)	0
18/19 Contracted orthodontic activity (UOA)	0
Carry forward orthodontic activity (UOA)	0
Baseline contract value	£159,873.75

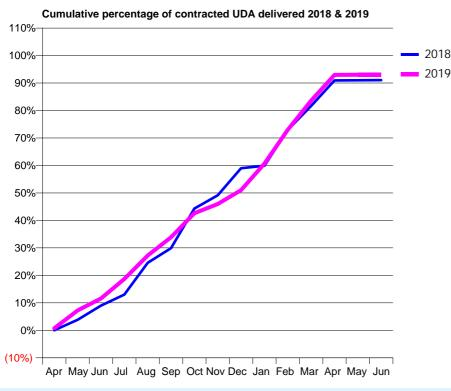
ACCESS*





2019

ACTIVITY



Adjusted Scheduled Activity (UDA			
Month	2018	2019	
April	0	44	
May	230	434	
June	540	695	
July	781	1,121	
August	1,474	1,633	
September	1,794	2,031	
October	2,659	2,558	
November	2,949	2,758	
December	3,539	3,062	
January	3,592	3,640	
February	4,375	4,380	
March	4,899	5,015	
April	5,456	5,576	
May	5,459	5,581	
June	5,463	5,581	

	Quantity	Base Number	Contract	AT	Region	England
% of FP17s for the same patient ID Re-attending within 3 months - Children	131	1,353	9.7%	9.5%	12.3%	11.8%
% of FP17s for the same patient ID Re-attending within 3 months - Adults	322	1,261	25.5%	13.7%	15.9%	15.7%
% of FP17s for the same patient ID Re-attending between 3 & 9 months - Children	852	1,353	63.0%	60.7%	60.2%	58.9%
% of FP17s for the same patient ID Re-attending between 3 & 9 months - Adults	582	1,261	46.2%	54.1%	53.0%	50.8%
% of FP17s for Band 1 Urgent Courses	268	2,615	10.2%	7.5%	9.1%	9.1%
% of FP17s Relating to Free Repair or Replacements	8	2,615	0.3%	1.2%	1.0%	0.8%
% of FP17s Relating to Continuations	2	2,615	0.1%	1.1%	1.0%	0.9%
% of Patients satisfied with the dentistry they have received	1	1	N/A	94.4%	93.2%	92.5%
% of Patients satisfied with the time they had to wait for an appointment	1	1	N/A	86.1%	88.1%	87.0%

^{*} This is based on patients treated on this contract for their most recent course of treatment.



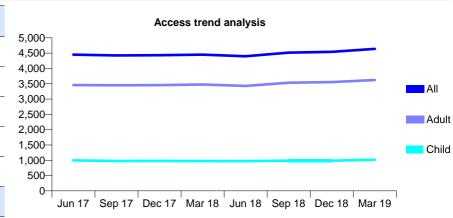
Q51 - Vital Signs At a Glance Contract Report for 134651/0001 - Year end March 2019

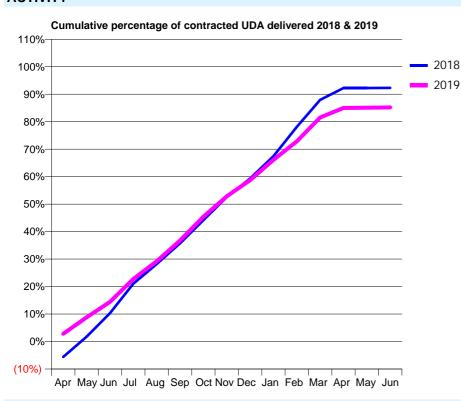
Name or company name	DENTECARE (BARNSLEY) LIMITED
Contract type name	GDS Contract
Purpose of contract	General
Contract start date	01/04/2011
Contract end date	

18/19 Contracted general activity (UDA)	20,316
Carry forward general activity (UDA)	0
18/19 Contracted orthodontic activity (UOA)	0
Carry forward orthodontic activity (UOA)	0
Baseline contract value	£586,426.13

ACCESS*







y (UDA)
2019
567
1,793
2,926
4,628
5,935
7,464
9,225
10,737
11,922
13,429
14,795
16,564
17,270
17,286
17,307

QUALITY						
	Quantity	Base Number	Contract	AT	Region	England
% of FP17s for the same patient ID Re-attending within 3 months - Children	116	1,463	7.9%	9.5%	12.3%	11.8%
% of FP17s for the same patient ID Re-attending within 3 months - Adults	820	5,181	15.8%	13.7%	15.9%	15.7%
% of FP17s for the same patient ID Re-attending between 3 & 9 months - Children	795	1,463	54.3%	60.7%	60.2%	58.9%
% of FP17s for the same patient ID Re-attending between 3 & 9 months - Adults	2,723	5,181	52.6%	54.1%	53.0%	50.8%
% of FP17s for Band 1 Urgent Courses	537	6,632	8.1%	7.5%	9.1%	9.1%
% of FP17s Relating to Free Repair or Replacements	60	6,632	0.9%	1.2%	1.0%	0.8%
% of FP17s Relating to Continuations	33	6,632	0.5%	1.1%	1.0%	0.9%
% of Patients satisfied with the dentistry they have received	2	2	N/A	94.4%	93.2%	92.5%
% of Patients satisfied with the time they had to wait for an appointment	2	2	N/A	86.1%	88.1%	87.0%

^{*} This is based on patients treated on this contract for their most recent course of treatment.



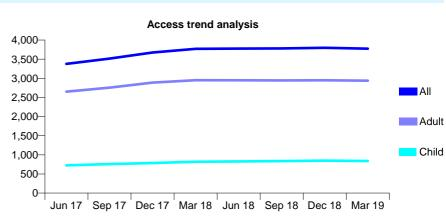
Q51 - Vital Signs At a Glance Contract Report for 138029/0001 - Year end March 2019

Name or company name	Thurcroft Dental Practice
Contract type name	GDS Contract
Purpose of contract	General
Contract start date	01/01/2016
Contract end date	

18/19 Contracted general activity (UDA)	9,388
Carry forward general activity (UDA)	113
18/19 Contracted orthodontic activity (UOA)	0
Carry forward orthodontic activity (UOA)	0
Baseline contract value	£305,819.08

ACCESS*

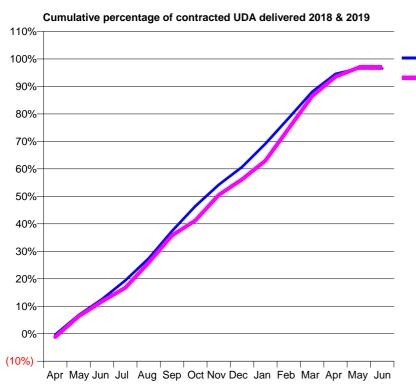




2018

2019

ACTIVITY



	Adjusted Scheduled Activ	vity (UDA)
Month	2018	2019
April	-34	-113
May	636	592
June	1,176	1,104
July	1,820	1,570
August	2,573	2,430
September	3,508	3,356
October	4,360	3,870
November	5,091	4,740
December	5,696	5,272
January	6,491	5,914
February	7,374	7,015
March	8,265	8,115
April	8,874	8,782
May	9,063	9,099
June	9,062	9,099

QUALITY

	Quantity	Base Number	Contract	AT	Region	England
% of FP17s for the same patient ID Re-attending within 3 months - Children	44	1,136	3.9%	9.5%	12.3%	11.8%
% of FP17s for the same patient ID Re-attending within 3 months - Adults	328	3,847	8.5%	13.7%	15.9%	15.7%
% of FP17s for the same patient ID Re-attending between 3 & 9 months - Children	589	1,136	51.8%	60.7%	60.2%	58.9%
% of FP17s for the same patient ID Re-attending between 3 & 9 months - Adults	2,087	3,847	54.3%	54.1%	53.0%	50.8%
% of FP17s for Band 1 Urgent Courses	169	5,035	3.4%	7.5%	9.1%	9.1%
% of FP17s Relating to Free Repair or Replacements	63	5,035	1.3%	1.2%	1.0%	0.8%
% of FP17s Relating to Continuations	22	5,035	0.4%	1.1%	1.0%	0.9%
% of Patients satisfied with the dentistry they have received	0	0	N/A	94.4%	93.2%	92.5%
% of Patients satisfied with the time they had to wait for an appointment	0	0	N/A	86.1%	88.1%	87.0%

^{*} This is based on patients treated on this contract for their most recent course of treatment.

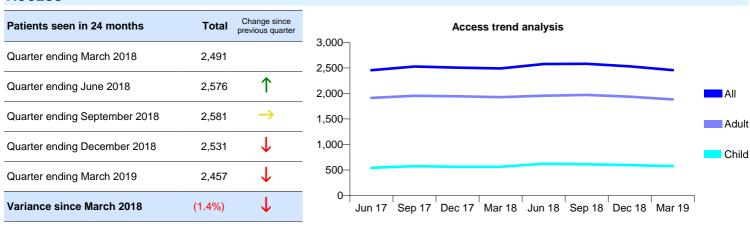


Q51 - Vital Signs At a Glance Contract Report for 140716/0001 - Year end March 2019

Name or company name	Odai Dental Practice
Contract type name	GDS Contract
Purpose of contract	General
Contract start date	01/04/2014
Contract end date	

18/19 Contracted general activity (UDA)	6,249
Carry forward general activity (UDA)	-30
18/19 Contracted orthodontic activity (UOA)	0
Carry forward orthodontic activity (UOA)	0
Baseline contract value	£181,854.33

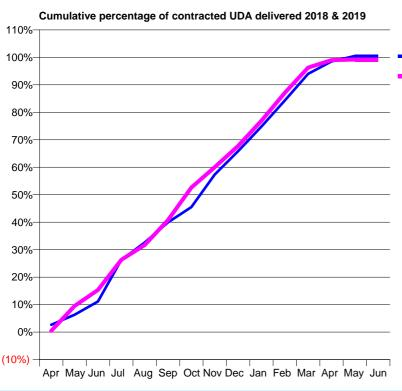
ACCESS*



2018

2019

ACTIVITY



	Adjusted Scheduled Activ	rity (UDA)
Month	2018	2019
April	166	30
May	396	596
June	697	959
July	1,643	1,644
August	2,038	1,981
September	2,497	2,548
October	2,843	3,288
November	3,584	3,753
December	4,114	4,234
January	4,675	4,807
February	5,268	5,442
March	5,873	6,016
April	6,156	6,184
May	6,279	6,200
June	6,279	6,201

QUALITY

407.						
	Quantity	Base Number	Contract	AT	Region	England
% of FP17s for the same patient ID Re-attending within 3 months - Children	79	769	10.3%	9.5%	12.3%	11.8%
% of FP17s for the same patient ID Re-attending within 3 months - Adults	454	2,555	17.8%	13.7%	15.9%	15.7%
% of FP17s for the same patient ID Re-attending between 3 & 9 months - Children	354	769	46.0%	60.7%	60.2%	58.9%
% of FP17s for the same patient ID Re-attending between 3 & 9 months - Adults	1,270	2,555	49.7%	54.1%	53.0%	50.8%
% of FP17s for Band 1 Urgent Courses	362	3,224	11.2%	7.5%	9.1%	9.1%
% of FP17s Relating to Free Repair or Replacements	23	3,224	0.7%	1.2%	1.0%	0.8%
% of FP17s Relating to Continuations	53	3,224	1.6%	1.1%	1.0%	0.9%
% of Patients satisfied with the dentistry they have received	2	2	N/A	94.4%	93.2%	92.5%
% of Patients satisfied with the time they had to wait for an appointment	2	2	N/A	86.1%	88.1%	87.0%

^{*} This is based on patients treated on this contract for their most recent course of treatment.

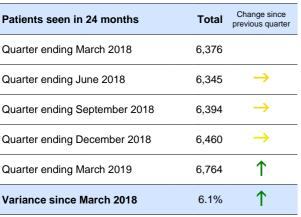


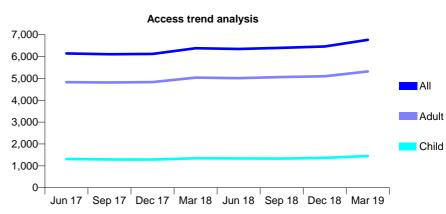
Q51 - Vital Signs At a Glance Contract Report for 142255/0001 - Year end March 2019

Name or company name	Hislop and Wolverson
Contract type name	GDS Contract
Purpose of contract	General and Orthodontic
Contract start date	01/12/2010
Contract end date	

18/19 Contracted general activity (UDA)	22,966
Carry forward general activity (UDA)	637
18/19 Contracted orthodontic activity (UOA)	0
Carry forward orthodontic activity (UOA)	0
Baseline contract value	£675,272.85

ACCESS*

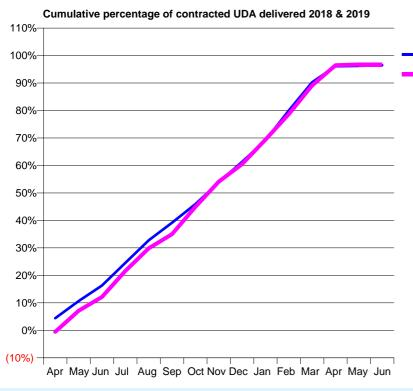




2018

2019

ACTIVITY



Adjusted Scheduled Activity (UD)				
Month	2018	2019		
April	1,000	-131		
May	2,424	1,637		
June	3,707	2,792		
July	5,589	4,966		
August	7,457	6,855		
September	8,914	8,032		
October	10,451	10,321		
November	12,263	12,425		
December	13,954	13,893		
January	15,743	15,936		
February	18,214	18,073		
March	20,551	20,459		
April	21,875	22,154		
May	21,906	22,213		
June	21,966	22,213		

	Quantity	Base Number	Contract	AT	Region	England
% of FP17s for the same patient ID Re-attending within 3 months - Children	273	2,539	10.8%	9.5%	12.3%	11.8%
% of FP17s for the same patient ID Re-attending within 3 months - Adults	1,347	8,022	16.8%	13.7%	15.9%	15.7%
% of FP17s for the same patient ID Re-attending between 3 & 9 months - Children	1,653	2,539	65.1%	60.7%	60.2%	58.9%
% of FP17s for the same patient ID Re-attending between 3 & 9 months - Adults	4,183	8,022	52.1%	54.1%	53.0%	50.8%
% of FP17s for Band 1 Urgent Courses	869	10,519	8.3%	7.5%	9.1%	9.1%
% of FP17s Relating to Free Repair or Replacements	150	10,519	1.4%	1.2%	1.0%	0.8%
% of FP17s Relating to Continuations	138	10,519	1.3%	1.1%	1.0%	0.9%
% of Patients satisfied with the dentistry they have received	8	8	N/A	94.4%	93.2%	92.5%
% of Patients satisfied with the time they had to wait for an appointment	8	8	N/A	86.1%	88.1%	87.0%

^{*} This is based on patients treated on this contract for their most recent course of treatment.

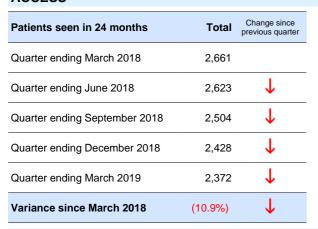


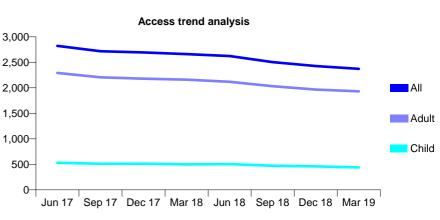
Q51 - Vital Signs At a Glance Contract Report for 142352/0001 - Year end March 2019

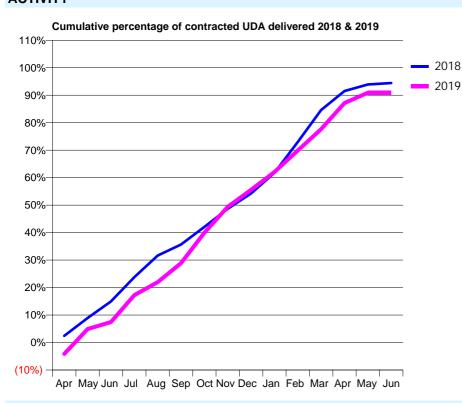
Name or company name	Pawson Dental Partnership
Contract type name	GDS Contract
Purpose of contract	General
Contract start date	01/12/2014
Contract end date	

18/19 Contracted general activity (UDA)	10,000
Carry forward general activity (UDA)	0
18/19 Contracted orthodontic activity (UOA)	0
Carry forward orthodontic activity (UOA)	0
Baseline contract value	£233,272.96

ACCESS*







Adjusted Scheduled Activity (UDA				
Month	2018	2019		
April	245	-416		
May	892	492		
June	1,496	744		
July	2,379	1,722		
August	3,163	2,198		
September	3,566	2,889		
October	4,206	3,996		
November	4,866	4,937		
December	5,424	5,559		
January	6,175	6,204		
February	7,298	6,987		
March	8,461	7,765		
April	9,152	8,714		
May	9,390	9,092		
June	9,443	9,093		

QUALITY						
	Quantity	Base Number	Contract	AT	Region	England
% of FP17s for the same patient ID Re-attending within 3 months - Children	52	674	7.7%	9.5%	12.3%	11.8%
% of FP17s for the same patient ID Re-attending within 3 months - Adults	479	3,109	15.4%	13.7%	15.9%	15.7%
% of FP17s for the same patient ID Re-attending between 3 & 9 months - Children	446	674	66.2%	60.7%	60.2%	58.9%
% of FP17s for the same patient ID Re-attending between 3 & 9 months - Adults	1,939	3,109	62.4%	54.1%	53.0%	50.8%
% of FP17s for Band 1 Urgent Courses	246	3,967	6.2%	7.5%	9.1%	9.1%
% of FP17s Relating to Free Repair or Replacements	185	3,967	4.7%	1.2%	1.0%	0.8%
% of FP17s Relating to Continuations	35	3,967	0.9%	1.1%	1.0%	0.9%
% of Patients satisfied with the dentistry they have received	3	3	N/A	94.4%	93.2%	92.5%
% of Patients satisfied with the time they had to wait for an appointment	3	3	N/A	86.1%	88.1%	87.0%

^{*} This is based on patients treated on this contract for their most recent course of treatment.

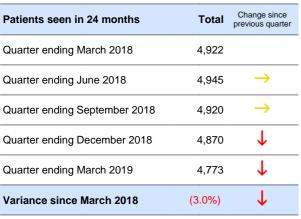


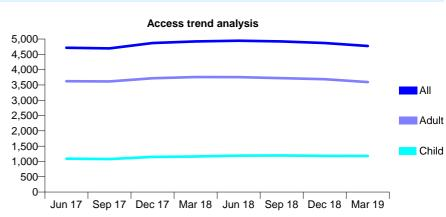
Q51 - Vital Signs At a Glance Contract Report for 143871/0001 - Year end March 2019

Name or company name	Sandygate Dental Practice
Contract type name	GDS Contract
Purpose of contract	General
Contract start date	01/04/2009
Contract end date	

18/19 Contracted general activity (UDA)	12,975
Carry forward general activity (UDA)	518
18/19 Contracted orthodontic activity (UOA)	0
Carry forward orthodontic activity (UOA)	0
Baseline contract value	£299,864.79

ACCESS*

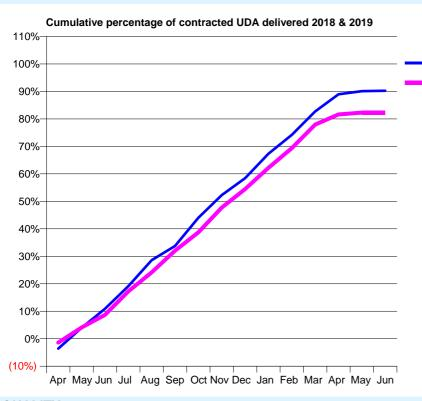




2018

2019

ACTIVITY



Adjusted Scheduled Activity (UDA				
Month	2018	2019		
April	-469	-187		
May	519	531		
June	1,411	1,126		
July	2,483	2,238		
August	3,711	3,133		
September	4,379	4,153		
October	5,713	5,023		
November	6,782	6,191		
December	7,578	7,065		
January	8,735	8,069		
February	9,628	8,998		
March	10,729	10,110		
April	11,541	10,589		
May	11,688	10,676		
June	11,709	10,676		

QUALITY

	Quantity	Base Number	Contract	AT	Region	England
% of FP17s for the same patient ID Re-attending within 3 months - Children	116	2,254	5.1%	9.5%	12.3%	11.8%
% of FP17s for the same patient ID Re-attending within 3 months - Adults	577	5,786	10.0%	13.7%	15.9%	15.7%
% of FP17s for the same patient ID Re-attending between 3 & 9 months - Children	1,690	2,254	75.0%	60.7%	60.2%	58.9%
% of FP17s for the same patient ID Re-attending between 3 & 9 months - Adults	3,461	5,786	59.8%	54.1%	53.0%	50.8%
% of FP17s for Band 1 Urgent Courses	227	6,625	3.4%	7.5%	9.1%	9.1%
% of FP17s Relating to Free Repair or Replacements	50	6,625	0.8%	1.2%	1.0%	0.8%
% of FP17s Relating to Continuations	29	6,625	0.4%	1.1%	1.0%	0.9%
% of Patients satisfied with the dentistry they have received	3	4	N/A	94.4%	93.2%	92.5%
% of Patients satisfied with the time they had to wait for an appointment	4	4	N/A	86.1%	88.1%	87.0%

^{*} This is based on patients treated on this contract for their most recent course of treatment.

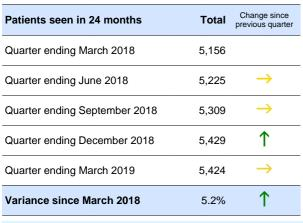


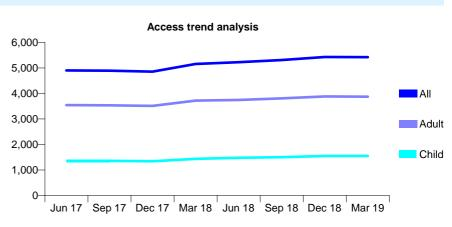
Q51 - Vital Signs At a Glance Contract Report for 144118/0001 - Year end March 2019

Name or company name	Ecclesfield Dental
Contract type name	GDS Contract
Purpose of contract	General
Contract start date	01/04/2010
Contract end date	

18/19 Contracted general activity (UDA)	15,500
Carry forward general activity (UDA)	0
18/19 Contracted orthodontic activity (UOA)	0
Carry forward orthodontic activity (UOA)	0
Baseline contract value	£499,179.65

ACCESS*

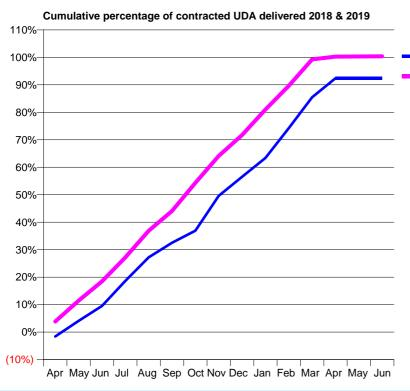




2018

2019

ACTIVITY



	Adjusted Scheduled Activ	ity (UDA)
Month	2018	2019
April	-249	601
May	636	1,778
June	1,471	2,859
July	2,886	4,216
August	4,219	5,715
September	5,043	6,834
October	5,723	8,418
November	7,692	9,942
December	8,759	11,115
January	9,827	12,559
February	11,508	13,897
March	13,246	15,388
April	14,322	15,539
May	14,323	15,548
June	14,323	15,555

QUALITY

QO/LETT 1						
	Quantity	Base Number	Contract	AT	Region	England
% of FP17s for the same patient ID Re-attending within 3 months - Children	262	2,814	9.3%	9.5%	12.3%	11.8%
% of FP17s for the same patient ID Re-attending within 3 months - Adults	1,029	6,416	16.0%	13.7%	15.9%	15.7%
% of FP17s for the same patient ID Re-attending between 3 & 9 months - Children	1,894	2,814	67.3%	60.7%	60.2%	58.9%
% of FP17s for the same patient ID Re-attending between 3 & 9 months - Adults	3,941	6,416	61.4%	54.1%	53.0%	50.8%
% of FP17s for Band 1 Urgent Courses	790	8,908	8.9%	7.5%	9.1%	9.1%
% of FP17s Relating to Free Repair or Replacements	57	8,908	0.6%	1.2%	1.0%	0.8%
% of FP17s Relating to Continuations	51	8,908	0.6%	1.1%	1.0%	0.9%
% of Patients satisfied with the dentistry they have received	2	2	N/A	94.4%	93.2%	92.5%
% of Patients satisfied with the time they had to wait for an appointment	2	2	N/A	86.1%	88.1%	87.0%

^{*} This is based on patients treated on this contract for their most recent course of treatment.

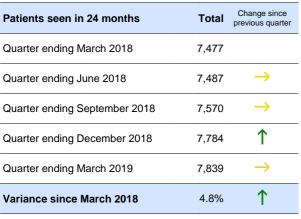


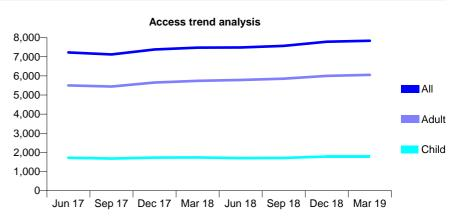
Q51 - Vital Signs At a Glance Contract Report for 144959/0001 - Year end March 2019

Name or company name	Kaye and Rafferty Ltd
Contract type name	GDS Contract
Purpose of contract	General and Orthodontic
Contract start date	01/07/2014
Contract end date	

18/19 Contracted general activity (UDA)	21,500
Carry forward general activity (UDA)	0
18/19 Contracted orthodontic activity (UOA)	2,249
Carry forward orthodontic activity (UOA)	-45
Baseline contract value	£726,315.77

ACCESS*

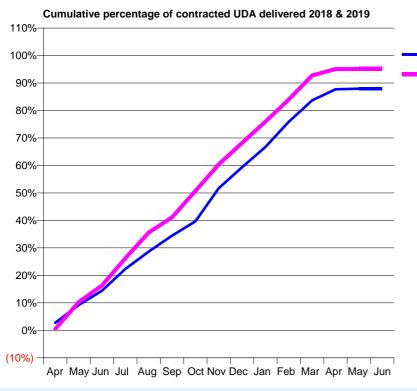




2018

2019

ACTIVITY



	Adjusted Scheduled Ac	tivity (UDA)
Month	2018	2019
April	586	105
May	1,974	2,205
June	3,097	3,502
July	4,803	5,636
August	6,159	7,648
September	7,408	8,842
October	8,529	10,899
November	11,115	12,991
December	12,760	14,659
January	14,351	16,330
February	16,318	18,062
March	17,994	19,937
April	18,856	20,439
May	18,905	20,444
June	18,906	20,445

	Quantity	Base Number	Contract	AT	Region	England
% of FP17s for the same patient ID Re-attending within 3 months - Children	232	3,007	7.7%	9.5%	12.3%	11.8%
% of FP17s for the same patient ID Re-attending within 3 months - Adults	1,055	8,944	11.8%	13.7%	15.9%	15.7%
% of FP17s for the same patient ID Re-attending between 3 & 9 months - Children	1,798	3,007	59.8%	60.7%	60.2%	58.9%
% of FP17s for the same patient ID Re-attending between 3 & 9 months - Adults	4,938	8,944	55.2%	54.1%	53.0%	50.8%
% of FP17s for Band 1 Urgent Courses	691	11,573	6.0%	7.5%	9.1%	9.1%
% of FP17s Relating to Free Repair or Replacements	84	11,573	0.7%	1.2%	1.0%	0.8%
% of FP17s Relating to Continuations	25	11,573	0.2%	1.1%	1.0%	0.9%
% of Patients satisfied with the dentistry they have received	2	3	N/A	94.4%	93.2%	92.5%
% of Patients satisfied with the time they had to wait for an appointment	2	3	N/A	86.1%	88.1%	87.0%

^{*} This is based on patients treated on this contract for their most recent course of treatment.

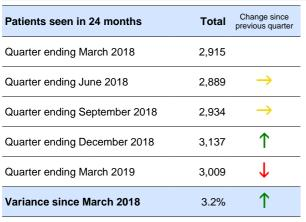


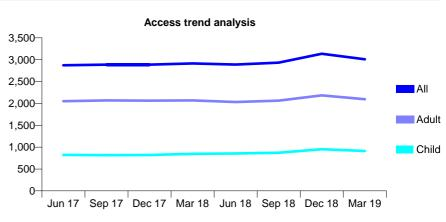
Q51 - Vital Signs At a Glance Contract Report for 145130/0001 - Year end March 2019

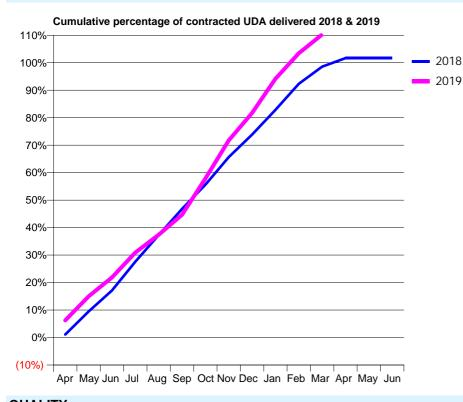
Name or company name	Wensley & Wright
Contract type name	GDS Contract
Purpose of contract	General
Contract start date	01/04/2006
Contract and date	

18/19 Contracted general activity (UDA)	8,147
Carry forward general activity (UDA)	-137
18/19 Contracted orthodontic activity (UOA)	0
Carry forward orthodontic activity (UOA)	0
Baseline contract value	£262,308.65

ACCESS*







	Adjusted Scheduled Activ	ity (UDA)
Month	2018	2019
April	90	508
May	773	1,222
June	1,394	1,781
July	2,249	2,519
August	3,038	3,047
September	3,814	3,638
October	4,529	4,714
November	5,349	5,844
December	6,015	6,656
January	6,749	7,673
February	7,521	8,429
March	8,030	8,985
April	8,284	9,102
May	8,285	9,099
June	8,284	9,100

QUALITY						
	Quantity	Base Number	Contract	AT	Region	England
% of FP17s for the same patient ID Re-attending within 3 months - Children	43	1,105	3.9%	9.5%	12.3%	11.8%
% of FP17s for the same patient ID Re-attending within 3 months - Adults	358	2,709	13.2%	13.7%	15.9%	15.7%
% of FP17s for the same patient ID Re-attending between 3 & 9 months - Children	534	1,105	48.3%	60.7%	60.2%	58.9%
% of FP17s for the same patient ID Re-attending between 3 & 9 months - Adults	1,222	2,709	45.1%	54.1%	53.0%	50.8%
% of FP17s for Band 1 Urgent Courses	245	3,771	6.5%	7.5%	9.1%	9.1%
% of FP17s Relating to Free Repair or Replacements	17	3,771	0.5%	1.2%	1.0%	0.8%
% of FP17s Relating to Continuations	71	3,771	1.9%	1.1%	1.0%	0.9%
% of Patients satisfied with the dentistry they have received	3	3	N/A	94.4%	93.2%	92.5%
% of Patients satisfied with the time they had to wait for an appointment	3	3	N/A	86.1%	88.1%	87.0%

^{*} This is based on patients treated on this contract for their most recent course of treatment.

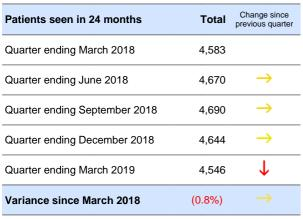


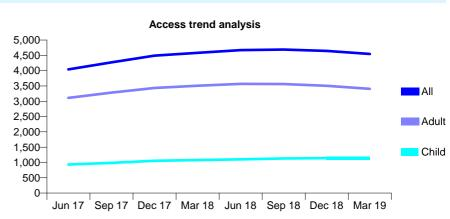
Q51 - Vital Signs At a Glance Contract Report for 146439/0001 - Year end March 2019

Name or company name	Premier Dental Ltd	
Contract type name	GDS Contract	
Purpose of contract	General	
Contract start date	24/02/2011	
Contract end date		

18/19 Contracted general activity (UDA)	15,304
Carry forward general activity (UDA)	-306
18/19 Contracted orthodontic activity (UOA)	0
Carry forward orthodontic activity (UOA)	0
Baseline contract value	£474,566.25

ACCESS*

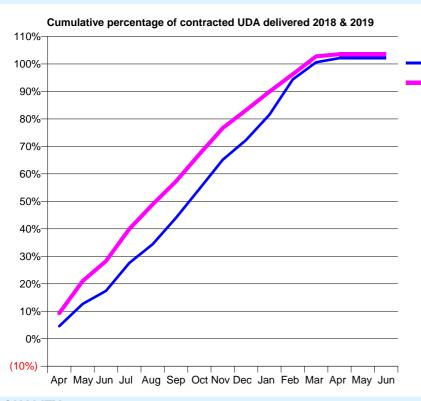




2018

2019

ACTIVITY



	Adjusted Scheduled Activity (UDA)					
Month	2018	2019				
April	699	1,419				
May	1,939	3,210				
June	2,664	4,319				
July	4,219	6,115				
August	5,264	7,481				
September	6,730	8,764				
October	8,341	10,275				
November	9,968	11,733				
December	11,066	12,733				
January	12,478	13,763				
February	14,441	14,731				
March	15,394	15,725				
April	15,629	15,846				
May	15,629	15,846				
June	15,629	15,846				
	-					

QUALITY

	Quantity	Base Number	Contract	AT	Region	England
% of FP17s for the same patient ID Re-attending within 3 months - Children	104	1,492	7.0%	9.5%	12.3%	11.8%
% of FP17s for the same patient ID Re-attending within 3 months - Adults	619	4,474	13.8%	13.7%	15.9%	15.7%
% of FP17s for the same patient ID Re-attending between 3 & 9 months - Children	734	1,492	49.2%	60.7%	60.2%	58.9%
% of FP17s for the same patient ID Re-attending between 3 & 9 months - Adults	2,265	4,474	50.6%	54.1%	53.0%	50.8%
% of FP17s for Band 1 Urgent Courses	268	5,935	4.5%	7.5%	9.1%	9.1%
% of FP17s Relating to Free Repair or Replacements	112	5,935	1.9%	1.2%	1.0%	0.8%
% of FP17s Relating to Continuations	179	5,935	3.0%	1.1%	1.0%	0.9%
% of Patients satisfied with the dentistry they have received	5	5	N/A	94.4%	93.2%	92.5%
% of Patients satisfied with the time they had to wait for an appointment	5	5	N/A	86.1%	88.1%	87.0%

^{*} This is based on patients treated on this contract for their most recent course of treatment.

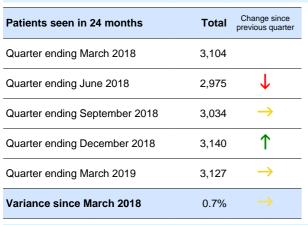


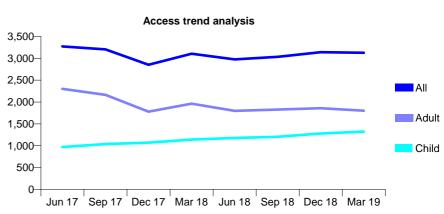
Q51 - Vital Signs At a Glance Contract Report for 147397/0001 - Year end March 2019

Name or company name	Hillsborough Family Dental Centre
Contract type name	GDS Contract
Purpose of contract	General
Contract start date	01/04/2012
Contract end date	

18/19 Contracted general activity (UDA)	8,664
Carry forward general activity (UDA)	162
18/19 Contracted orthodontic activity (UOA)	0
Carry forward orthodontic activity (UOA)	0
Baseline contract value	£241,183.93

ACCESS*

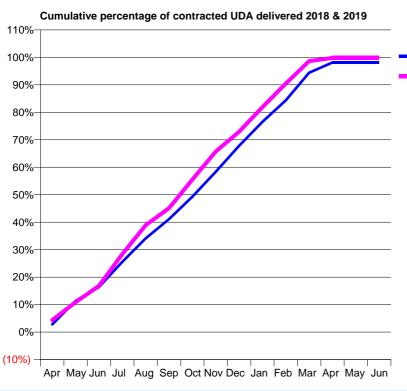




2018

2019

ACTIVITY



	Adjusted Scheduled Activi	ty (UDA)
Month	2018	2019
April	243	381
May	986	944
June	1,420	1,461
July	2,217	2,461
August	2,956	3,370
September	3,561	3,909
October	4,272	4,811
November	5,056	5,696
December	5,874	6,318
January	6,630	7,095
February	7,310	7,838
March	8,178	8,544
April	8,502	8,646
May	8,502	8,646
June	8,502	8,646

407.						
	Quantity	Base Number	Contract	AT	Region	England
% of FP17s for the same patient ID Re-attending within 3 months - Children	91	1,741	5.2%	9.5%	12.3%	11.8%
% of FP17s for the same patient ID Re-attending within 3 months - Adults	259	1,900	13.6%	13.7%	15.9%	15.7%
% of FP17s for the same patient ID Re-attending between 3 & 9 months - Children	890	1,741	51.1%	60.7%	60.2%	58.9%
% of FP17s for the same patient ID Re-attending between 3 & 9 months - Adults	834	1,900	43.9%	54.1%	53.0%	50.8%
% of FP17s for Band 1 Urgent Courses	132	3,588	3.7%	7.5%	9.1%	9.1%
% of FP17s Relating to Free Repair or Replacements	10	3,588	0.3%	1.2%	1.0%	0.8%
% of FP17s Relating to Continuations	69	3,588	1.9%	1.1%	1.0%	0.9%
% of Patients satisfied with the dentistry they have received	0	0	N/A	94.4%	93.2%	92.5%
% of Patients satisfied with the time they had to wait for an appointment	0	0	N/A	86.1%	88.1%	87.0%

^{*} This is based on patients treated on this contract for their most recent course of treatment.

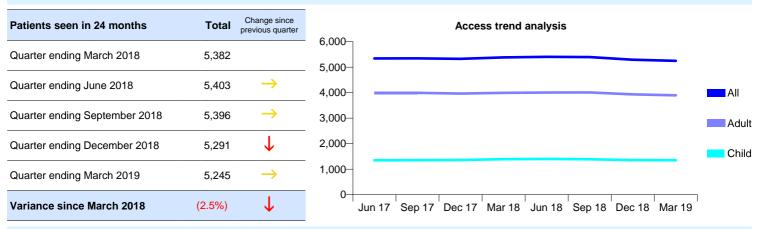


Q51 - Vital Signs At a Glance Contract Report for 147583/0001 - Year end March 2019

Name or company name	Prime Dental Care Limited	
Contract type name	GDS Contract	
Purpose of contract	General	
Contract start date	02/08/2010	
Contract end date		

18/19 Contracted general activity (UDA)	13,805
Carry forward general activity (UDA)	-276
18/19 Contracted orthodontic activity (UOA)	0
Carry forward orthodontic activity (UOA)	0
Baseline contract value	£430,485.75

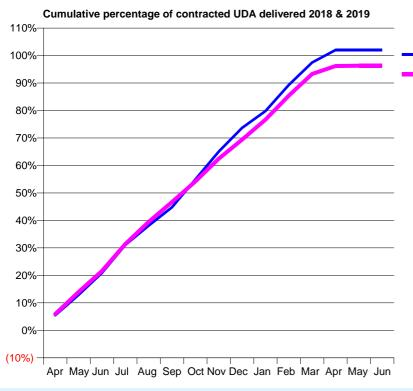
ACCESS*



2018

2019

ACTIVITY



	Adjusted Scheduled Acti	vity (UDA)
Month	2018	2019
April	754	819
May	1,782	1,930
June	2,886	2,983
July	4,286	4,336
August	5,263	5,450
September	6,181	6,447
October	7,580	7,480
November	8,981	8,622
December	10,170	9,579
January	11,013	10,586
February	12,327	11,792
March	13,456	12,879
April	14,080	13,279
May	14,082	13,290
June	14,082	13,291

	Quantity	Base Number	Contract	AT	Region	England
% of FP17s for the same patient ID Re-attending within 3 months - Children	106	1,823	5.8%	9.5%	12.3%	11.8%
% of FP17s for the same patient ID Re-attending within 3 months - Adults	800	5,758	13.9%	13.7%	15.9%	15.7%
% of FP17s for the same patient ID Re-attending between 3 & 9 months - Children	1,022	1,823	56.1%	60.7%	60.2%	58.9%
% of FP17s for the same patient ID Re-attending between 3 & 9 months - Adults	3,268	5,758	56.8%	54.1%	53.0%	50.8%
% of FP17s for Band 1 Urgent Courses	277	6,623	4.2%	7.5%	9.1%	9.1%
% of FP17s Relating to Free Repair or Replacements	106	6,623	1.6%	1.2%	1.0%	0.8%
% of FP17s Relating to Continuations	49	6,623	0.7%	1.1%	1.0%	0.9%
% of Patients satisfied with the dentistry they have received	4	5	N/A	94.4%	93.2%	92.5%
% of Patients satisfied with the time they had to wait for an appointment	4	5	N/A	86.1%	88.1%	87.0%

^{*} This is based on patients treated on this contract for their most recent course of treatment.



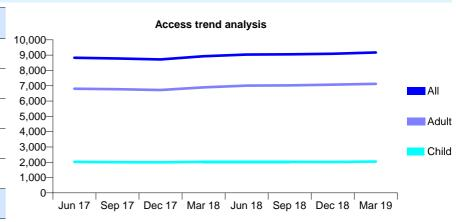
Q51 - Vital Signs At a Glance Contract Report for 149896/0001 - Year end March 2019

Name or company name	Handsworth Dental Care
Contract type name	GDS Contract
Purpose of contract	General
Contract start date	30/10/2009
Contract end date	

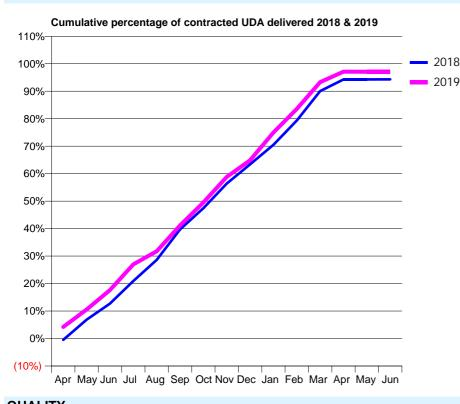
18/19 Contracted general activity (UDA)	25,095
Carry forward general activity (UDA)	0
18/19 Contracted orthodontic activity (UOA)	0
Carry forward orthodontic activity (UOA)	0
Baseline contract value	£610,325.47

ACCESS*





ACTIVITY



	Adjusted Scheduled Acti	vity (UDA)
Month	2018	2019
April	-124	1,054
May	1,723	2,649
June	3,189	4,423
July	5,251	6,768
August	7,183	7,970
September	9,963	10,326
October	11,903	12,423
November	14,155	14,758
December	15,911	16,281
January	17,687	18,817
February	19,909	20,967
March	22,587	23,411
April	23,664	24,368
May	23,664	24,360
June	23,668	24,360

QUALITY Quantity **Base Number** Contract ΑT Region **England** 9.5% 12.3% % of FP17s for the same patient ID Re-attending within 3 months - Children 7.0% 11.8% 244 3,475 % of FP17s for the same patient ID Re-attending within 3 months - Adults 1,526 11,699 13.0% 13.7% 15.9% 15.7% % of FP17s for the same patient ID Re-attending between 3 $\&\,9$ months - Children 2,473 3,475 71.2% 60.7% 60.2% 58.9% 53.0% % of FP17s for the same patient ID Re-attending between 3 & 9 months - Adults 62.6% 54.1% 50.8% 7,322 11,699 % of FP17s for Band 1 Urgent Courses 927 14,291 6.5% 7.5% 9.1% 9.1% % of FP17s Relating to Free Repair or Replacements 397 14,291 2.8% 1.2% 0.8% 1.0% % of FP17s Relating to Continuations 101 14.291 0.7% 1.1% 1.0% 0.9% % of Patients satisfied with the dentistry they have received 4 4 N/A 94.4% 93.2% 92.5% % of Patients satisfied with the time they had to wait for an appointment 4 N/A 86.1% 88.1% 87.0%

^{*} This is based on patients treated on this contract for their most recent course of treatment.

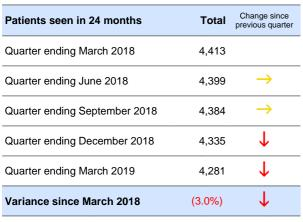


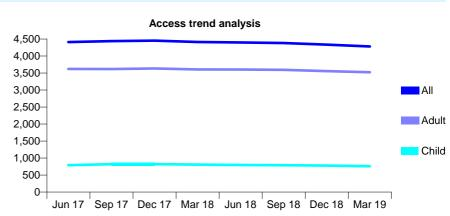
Q51 - Vital Signs At a Glance Contract Report for 150444/0001 - Year end March 2019

Name or company name	Dore Dental Care
Contract type name	GDS Contract
Purpose of contract	General
Contract start date	01/04/2006
Contract end date	

18/19 Contracted general activity (UDA)	12,151
Carry forward general activity (UDA)	-150
18/19 Contracted orthodontic activity (UOA)	0
Carry forward orthodontic activity (UOA)	0
Baseline contract value	£395,322.50

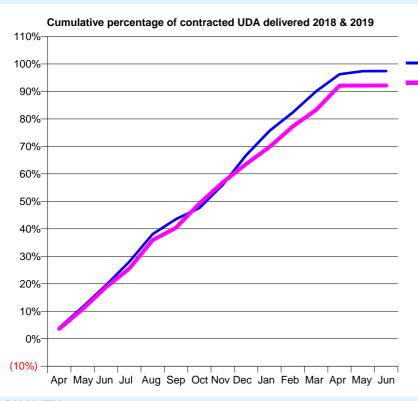
ACCESS*





2018

ACTIVITY



	Adjusted Scheduled Act	ivity (UDA)
Month	2018	2019
April	486	438
May	1,406	1,309
June	2,366	2,276
July	3,401	3,104
August	4,628	4,361
September	5,289	4,905
October	5,780	5,976
November	6,806	6,913
December	8,110	7,724
January	9,187	8,477
February	10,007	9,386
March	10,938	10,118
April	11,692	11,191
May	11,830	11,194
June	11,833	11,197

QUALITY

	Quantity	Base Number	Contract	AT	Region	England
% of FP17s for the same patient ID Re-attending within 3 months - Children	61	1,235	4.9%	9.5%	12.3%	11.8%
% of FP17s for the same patient ID Re-attending within 3 months - Adults	684	5,681	12.0%	13.7%	15.9%	15.7%
% of FP17s for the same patient ID Re-attending between 3 & 9 months - Children	887	1,235	71.8%	60.7%	60.2%	58.9%
% of FP17s for the same patient ID Re-attending between 3 & 9 months - Adults	3,980	5,681	70.1%	54.1%	53.0%	50.8%
% of FP17s for Band 1 Urgent Courses	358	6,963	5.1%	7.5%	9.1%	9.1%
% of FP17s Relating to Free Repair or Replacements	49	6,963	0.7%	1.2%	1.0%	0.8%
% of FP17s Relating to Continuations	126	6,963	1.8%	1.1%	1.0%	0.9%
% of Patients satisfied with the dentistry they have received	1	1	N/A	94.4%	93.2%	92.5%
% of Patients satisfied with the time they had to wait for an appointment	1	1	N/A	86.1%	88.1%	87.0%

^{*} This is based on patients treated on this contract for their most recent course of treatment.

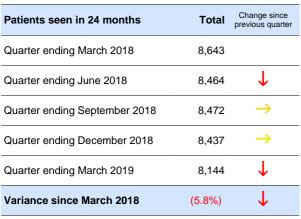


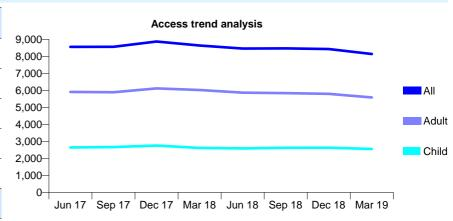
Q51 - Vital Signs At a Glance Contract Report for 151491/0001 - Year end March 2019

Name or company name	A2 Dental Studio
Contract type name	GDS Contract
Purpose of contract	General
Contract start date	06/06/2011
Contract end date	

18/19 Contracted general activity (UDA)	22,823
Carry forward general activity (UDA)	-209
18/19 Contracted orthodontic activity (UOA)	0
Carry forward orthodontic activity (UOA)	0
Baseline contract value	£754,339.28

ACCESS*

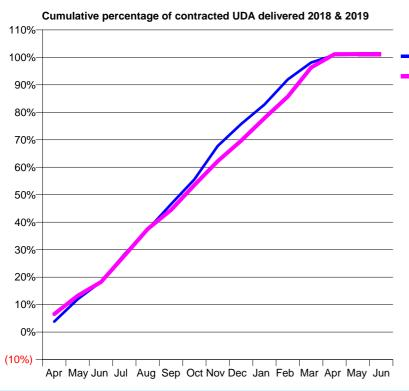




2018

2019

ACTIVITY



	Adjusted Scheduled Activ	rity (UDA)
Month	2018	2019
April	872	1,500
May	2,725	3,022
June	4,175	4,155
July	6,453	6,337
August	8,505	8,567
September	10,623	10,136
October	12,685	12,216
November	15,461	14,203
December	17,278	15,895
January	18,899	17,771
February	20,987	19,562
March	22,390	21,976
April	23,018	23,089
May	23,032	23,095
June	23,032	23,095

QUALITY

QO/LLITT						
	Quantity	Base Number	Contract	AT	Region	England
% of FP17s for the same patient ID Re-attending within 3 months - Children	203	3,305	6.1%	9.5%	12.3%	11.8%
% of FP17s for the same patient ID Re-attending within 3 months - Adults	992	7,004	14.2%	13.7%	15.9%	15.7%
% of FP17s for the same patient ID Re-attending between 3 & 9 months - Children	1,538	3,305	46.5%	60.7%	60.2%	58.9%
% of FP17s for the same patient ID Re-attending between 3 & 9 months - Adults	3,285	7,004	46.9%	54.1%	53.0%	50.8%
% of FP17s for Band 1 Urgent Courses	766	10,024	7.6%	7.5%	9.1%	9.1%
% of FP17s Relating to Free Repair or Replacements	93	10,024	0.9%	1.2%	1.0%	0.8%
% of FP17s Relating to Continuations	197	10,024	2.0%	1.1%	1.0%	0.9%
% of Patients satisfied with the dentistry they have received	5	5	N/A	94.4%	93.2%	92.5%
% of Patients satisfied with the time they had to wait for an appointment	5	5	N/A	86.1%	88.1%	87.0%

^{*} This is based on patients treated on this contract for their most recent course of treatment.



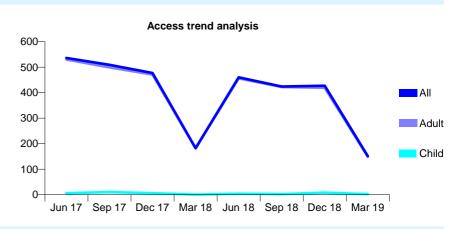
Q51 - Vital Signs At a Glance Contract Report for 151653/0003 - Year end March 2019

Name or company name	The Forum Practice Ltd
Contract type name	PDS Contract
Purpose of contract	General
Contract start date	01/04/2012
Contract end date	31/03/2020

18/19 Contracted general activity (UDA)	1,800
Carry forward general activity (UDA)	54
18/19 Contracted orthodontic activity (UOA)	0
Carry forward orthodontic activity (UOA)	0
Baseline contract value	£67,873.84

ACCESS*

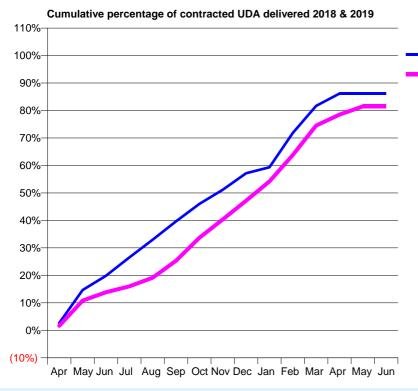
Patients seen in 24 months	Total	Change since previous quarter
Quarter ending March 2018	182	
Quarter ending June 2018	460	1
Quarter ending September 2018	424	↓
Quarter ending December 2018	427	\rightarrow
Quarter ending March 2019	151	\
Variance since March 2018	(17.0%)	↓



2018

2019

ACTIVITY



Adjusted Scheduled Activity (UDA)				
Month	2018	2019		
April	48	30		
May	264	195		
June	357	249		
July	477	288		
August	594	345		
September	714	456		
October	828	606		
November	921	726		
December	1,029	849		
January	1,068	975		
February	1,293	1,149		
March	1,470	1,341		
April	1,551	1,413		
May	1,551	1,467		
June	1,551	1,467		

	Quantity	Base Number	Contract	AT	Region	England
% of FP17s for the same patient ID Re-attending within 3 months - Children	3	14	21.4%	9.5%	12.3%	11.8%
% of FP17s for the same patient ID Re-attending within 3 months - Adults	56	479	11.7%	13.7%	15.9%	15.7%
% of FP17s for the same patient ID Re-attending between 3 & 9 months - Children	0	14	0.0%	60.7%	60.2%	58.9%
% of FP17s for the same patient ID Re-attending between 3 & 9 months - Adults	2	479	0.4%	54.1%	53.0%	50.8%
% of FP17s for Band 1 Urgent Courses	0	508	0.0%	7.5%	9.1%	9.1%
% of FP17s Relating to Free Repair or Replacements	0	508	0.0%	1.2%	1.0%	0.8%
% of FP17s Relating to Continuations	0	508	0.0%	1.1%	1.0%	0.9%
% of Patients satisfied with the dentistry they have received	0	0	N/A	94.4%	93.2%	92.5%
% of Patients satisfied with the time they had to wait for an appointment	0	0	N/A	86.1%	88.1%	87.0%

^{*} This is based on patients treated on this contract for their most recent course of treatment.



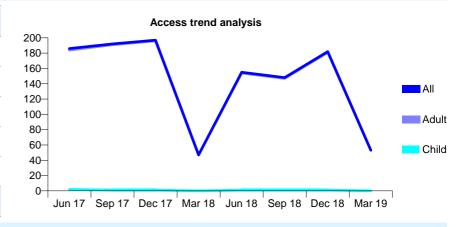
Q51 - Vital Signs At a Glance Contract Report for 151653/0004 - Year end March 2019

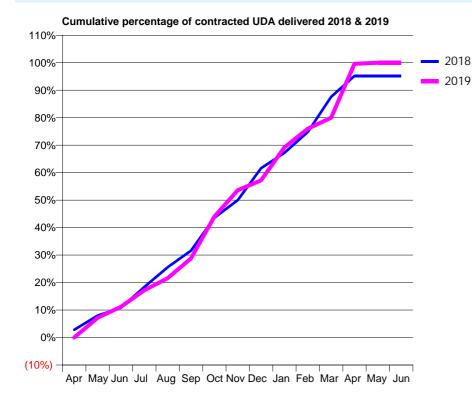
Name or company name	The Forum Practice Ltd
Contract type name	PDS Contract
Purpose of contract	General
Contract start date	01/03/2012
Contract end date	30/04/2020

18/19 Contracted general activity (UDA)	750
Carry forward general activity (UDA)	27
18/19 Contracted orthodontic activity (UOA)	0
Carry forward orthodontic activity (UOA)	0
Baseline contract value	£35,679.26

ACCESS*

Patients seen in 24 months	Total	Change since previous quarter
Quarter ending March 2018	47	
Quarter ending June 2018	155	1
Quarter ending September 2018	148	1
Quarter ending December 2018	182	1
Quarter ending March 2019	53	1
Variance since March 2018	12.8%	1





Adjusted Scheduled Activity (UDA)				
2018	2019			
21	0			
60	54			
81	84			
138	129			
192	162			
237	216			
327	330			
375	402			
462	429			
504	519			
561	570			
657	600			
714	747			
714	750			
714	750			
	2018 21 60 81 138 192 237 327 375 462 504 561 657 714 714			

QUALITY						
	Quantity	Base Number	Contract	AT	Region	England
% of FP17s for the same patient ID Re-attending within 3 months - Children	0	1	0.0%	9.5%	12.3%	11.8%
% of FP17s for the same patient ID Re-attending within 3 months - Adults	26	227	11.5%	13.7%	15.9%	15.7%
% of FP17s for the same patient ID Re-attending between 3 & 9 months - Children	0	1	0.0%	60.7%	60.2%	58.9%
% of FP17s for the same patient ID Re-attending between 3 & 9 months - Adults	0	227	0.0%	54.1%	53.0%	50.8%
% of FP17s for Band 1 Urgent Courses	0	259	0.0%	7.5%	9.1%	9.1%
% of FP17s Relating to Free Repair or Replacements	0	259	0.0%	1.2%	1.0%	0.8%
% of FP17s Relating to Continuations	0	259	0.0%	1.1%	1.0%	0.9%
% of Patients satisfied with the dentistry they have received	0	0	N/A	94.4%	93.2%	92.5%
% of Patients satisfied with the time they had to wait for an appointment	0	0	N/A	86.1%	88.1%	87.0%

^{*} This is based on patients treated on this contract for their most recent course of treatment.

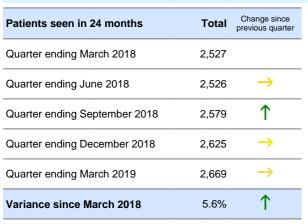


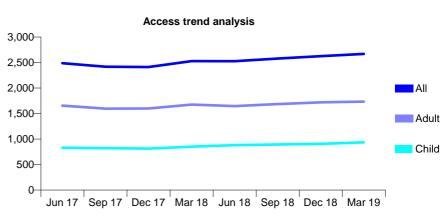
Q51 - Vital Signs At a Glance Contract Report for 152161/0001 - Year end March 2019

Name or company name	Manor Dental Practice
Contract type name	GDS Contract
Purpose of contract	General
Contract start date	01/10/2007
Contract end date	

18/19 Contracted general activity (UDA)	8,728
Carry forward general activity (UDA)	85
18/19 Contracted orthodontic activity (UOA)	0
Carry forward orthodontic activity (UOA)	0
Baseline contract value	£235,457.01

ACCESS*

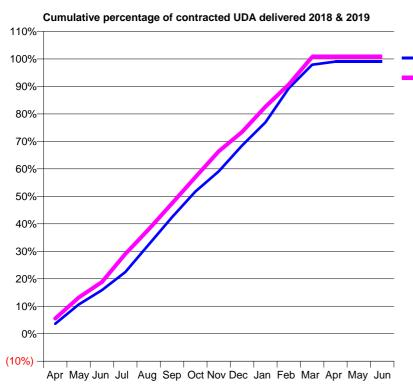




2018

2019

ACTIVITY



	Adjusted Scheduled Activ	ity (UDA)
Month	2018	2019
April	316	484
May	928	1,149
June	1,384	1,645
July	1,959	2,533
August	2,831	3,315
September	3,699	4,139
October	4,516	4,975
November	5,159	5,794
December	5,976	6,411
January	6,713	7,212
February	7,798	7,918
March	8,542	8,791
April	8,643	8,791
May	8,643	8,791
June	8,643	8,791

QUALITY

COALIT						
	Quantity	Base Number	Contract	AT	Region	England
% of FP17s for the same patient ID Re-attending within 3 months - Children	75	1,258	6.0%	9.5%	12.3%	11.8%
% of FP17s for the same patient ID Re-attending within 3 months - Adults	279	1,978	14.1%	13.7%	15.9%	15.7%
% of FP17s for the same patient ID Re-attending between 3 & 9 months - Children	647	1,258	51.4%	60.7%	60.2%	58.9%
% of FP17s for the same patient ID Re-attending between 3 & 9 months - Adults	737	1,978	37.3%	54.1%	53.0%	50.8%
% of FP17s for Band 1 Urgent Courses	309	3,196	9.7%	7.5%	9.1%	9.1%
% of FP17s Relating to Free Repair or Replacements	18	3,196	0.6%	1.2%	1.0%	0.8%
% of FP17s Relating to Continuations	26	3,196	0.8%	1.1%	1.0%	0.9%
% of Patients satisfied with the dentistry they have received	0	0	N/A	94.4%	93.2%	92.5%
% of Patients satisfied with the time they had to wait for an appointment	0	0	N/A	86.1%	88.1%	87.0%

^{*} This is based on patients treated on this contract for their most recent course of treatment.



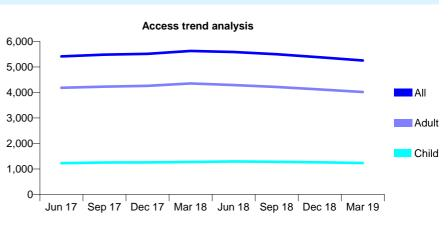
Q51 - Vital Signs At a Glance Contract Report for 152498/0001 - Year end March 2019

Name or company name	Hatfield Dental Care Ltd
Contract type name	GDS Contract
Purpose of contract	General
Contract start date	01/10/2014
Contract end date	

18/19 Contracted general activity (UDA)	14,449
Carry forward general activity (UDA)	5
18/19 Contracted orthodontic activity (UOA)	0
Carry forward orthodontic activity (UOA)	0
Baseline contract value	£420,486.67

ACCESS*

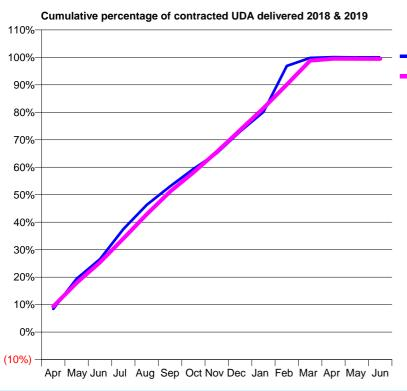




2018

2019

ACTIVITY



Adjusted Scheduled Activ	vity (UDA)
2018	2019
1,218	1,349
2,802	2,590
3,835	3,667
5,417	4,918
6,689	6,195
7,659	7,383
8,579	8,392
9,406	9,477
10,547	10,621
11,581	11,776
13,996	13,018
14,421	14,276
14,457	14,379
14,445	14,370
14,444	14,367
	2018 1,218 2,802 3,835 5,417 6,689 7,659 8,579 9,406 10,547 11,581 13,996 14,421 14,457 14,445

QUALITY

407.						
	Quantity	Base Number	Contract	AT	Region	England
% of FP17s for the same patient ID Re-attending within 3 months - Children	220	2,069	10.6%	9.5%	12.3%	11.8%
% of FP17s for the same patient ID Re-attending within 3 months - Adults	646	5,572	11.6%	13.7%	15.9%	15.7%
% of FP17s for the same patient ID Re-attending between 3 & 9 months - Children	1,288	2,069	62.3%	60.7%	60.2%	58.9%
% of FP17s for the same patient ID Re-attending between 3 & 9 months - Adults	2,874	5,572	51.6%	54.1%	53.0%	50.8%
% of FP17s for Band 1 Urgent Courses	320	7,666	4.2%	7.5%	9.1%	9.1%
% of FP17s Relating to Free Repair or Replacements	83	7,666	1.1%	1.2%	1.0%	0.8%
% of FP17s Relating to Continuations	40	7,666	0.5%	1.1%	1.0%	0.9%
% of Patients satisfied with the dentistry they have received	6	6	N/A	94.4%	93.2%	92.5%
% of Patients satisfied with the time they had to wait for an appointment	5	6	N/A	86.1%	88.1%	87.0%

^{*} This is based on patients treated on this contract for their most recent course of treatment.



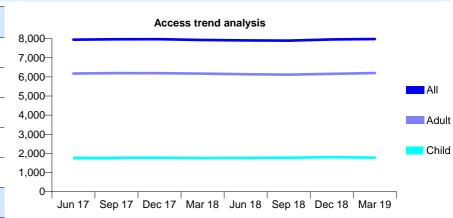
Q51 - Vital Signs At a Glance Contract Report for 153311/0001 - Year end March 2019

Name or company name	Cantley Dental Centre Ltd
Contract type name	GDS Contract
Purpose of contract	General
Contract start date	01/10/2013
Contract end date	

18/19 Contracted general activity (UDA)	20,539
Carry forward general activity (UDA)	0
18/19 Contracted orthodontic activity (UOA)	0
Carry forward orthodontic activity (UOA)	0
Baseline contract value	£597,876.09

ACCESS*

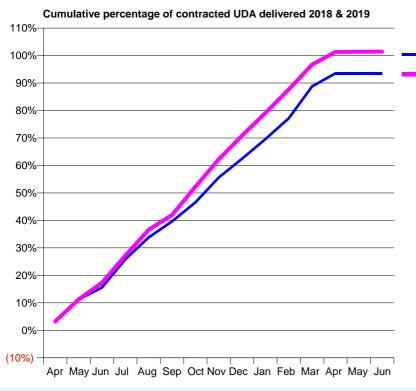
Patients seen in 24 months	Total	Change since previous quarter
Quarter ending March 2018	7,928	
Quarter ending June 2018	7,909	\rightarrow
Quarter ending September 2018	7,892	\rightarrow
Quarter ending December 2018	7,961	\rightarrow
Quarter ending March 2019	7,979	\rightarrow
Variance since March 2018	0.6%	\rightarrow



2018

2019

ACTIVITY



	Adjusted Scheduled Acti	vity (UDA)
Month	2018	2019
April	618	672
May	2,306	2,311
June	3,199	3,556
July	5,306	5,586
August	6,946	7,513
September	8,139	8,623
October	9,562	10,727
November	11,422	12,784
December	12,825	14,554
January	14,290	16,251
February	15,853	18,008
March	18,236	19,861
April	19,209	20,807
May	19,212	20,828
June	19,212	20,829

	Quantity	Base Number	Contract	AT	Region	England
% of FP17s for the same patient ID Re-attending within 3 months - Children	128	2,532	5.1%	9.5%	12.3%	11.8%
% of FP17s for the same patient ID Re-attending within 3 months - Adults	870	7,962	10.9%	13.7%	15.9%	15.7%
% of FP17s for the same patient ID Re-attending between 3 & 9 months - Children	1,455	2,532	57.5%	60.7%	60.2%	58.9%
% of FP17s for the same patient ID Re-attending between 3 & 9 months - Adults	3,962	7,962	49.8%	54.1%	53.0%	50.8%
% of FP17s for Band 1 Urgent Courses	382	10,470	3.6%	7.5%	9.1%	9.1%
% of FP17s Relating to Free Repair or Replacements	78	10,470	0.7%	1.2%	1.0%	0.8%
% of FP17s Relating to Continuations	285	10,470	2.7%	1.1%	1.0%	0.9%
% of Patients satisfied with the dentistry they have received	3	3	N/A	94.4%	93.2%	92.5%
% of Patients satisfied with the time they had to wait for an appointment	3	3	N/A	86.1%	88.1%	87.0%

^{*} This is based on patients treated on this contract for their most recent course of treatment.

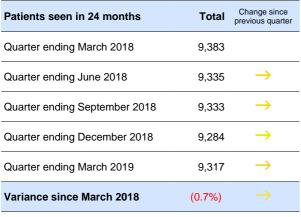


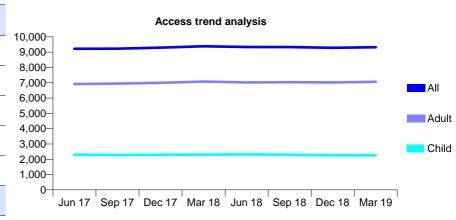
Q51 - Vital Signs At a Glance Contract Report for 153737/0001 - Year end March 2019

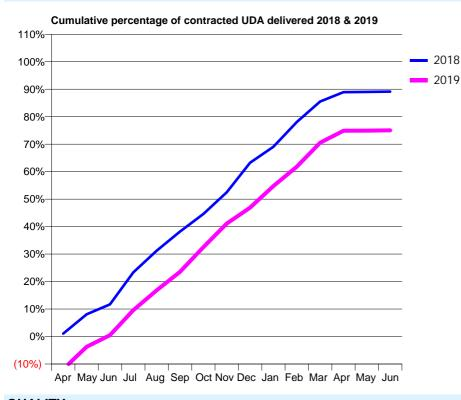
Name or company name	High Green & Dinnington Dental Practices
Contract type name	GDS Contract
Purpose of contract	General
Contract start date	01/04/2006
Contract end date	

18/19 Contracted general activity (UDA)	25,958
Carry forward general activity (UDA)	428
18/19 Contracted orthodontic activity (UOA)	0
Carry forward orthodontic activity (UOA)	0
Baseline contract value	£877,303.44

ACCESS*







	Adjusted Scheduled Act	ivity (UDA)
Month	2018	2019
April	275	-3,087
May	2,103	-975
June	3,035	131
July	6,059	2,494
August	8,111	4,365
September	9,919	6,111
October	11,575	8,438
November	13,626	10,671
December	16,416	12,171
January	17,924	14,214
February	20,259	16,045
March	22,195	18,308
April	23,082	19,444
May	23,112	19,447
June	23,132	19,482

QUALITY						
	Quantity	Base Number	Contract	AT	Region	England
% of FP17s for the same patient ID Re-attending within 3 months - Children	357	4,380	8.2%	9.5%	12.3%	11.8%
% of FP17s for the same patient ID Re-attending within 3 months - Adults	1,574	11,135	14.1%	13.7%	15.9%	15.7%
% of FP17s for the same patient ID Re-attending between 3 $&9$ months - Children	3,168	4,380	72.3%	60.7%	60.2%	58.9%
% of FP17s for the same patient ID Re-attending between 3 $&9$ months - Adults	6,755	11,135	60.7%	54.1%	53.0%	50.8%
% of FP17s for Band 1 Urgent Courses	1,085	14,377	7.5%	7.5%	9.1%	9.1%
% of FP17s Relating to Free Repair or Replacements	402	14,377	2.8%	1.2%	1.0%	0.8%
% of FP17s Relating to Continuations	62	14,377	0.4%	1.1%	1.0%	0.9%
% of Patients satisfied with the dentistry they have received	9	10	90.0%	94.4%	93.2%	92.5%
% of Patients satisfied with the time they had to wait for an appointment	9	10	90.0%	86.1%	88.1%	87.0%

^{*} This is based on patients treated on this contract for their most recent course of treatment.



All

Adult

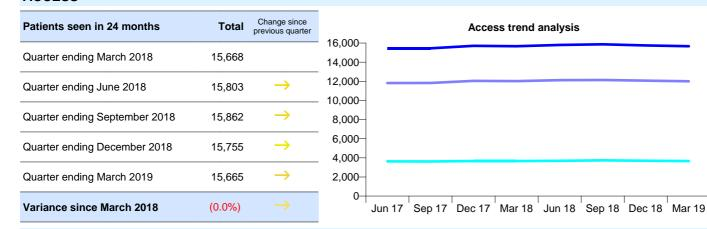
Child

Q51 - Vital Signs At a Glance Contract Report for 153737/0003 - Year end March 2019

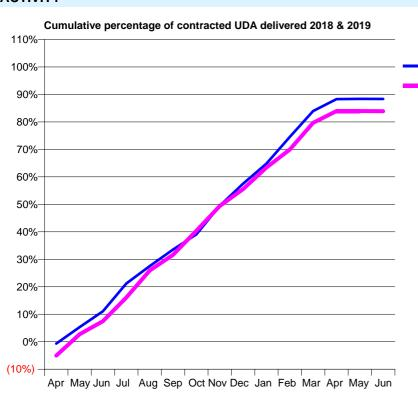
Name or company name	High Green & Dinnington Dental Practices
Contract type name	GDS Contract
Purpose of contract	General
Contract start date	01/12/2013
Contract end date	

18/19 Contracted general activity (UDA)	45,179
Carry forward general activity (UDA)	0
18/19 Contracted orthodontic activity (UOA)	0
Carry forward orthodontic activity (UOA)	0
Baseline contract value	£1,496,710.72

ACCESS*



ACTIVITY



	Adjusted Scheduled Acti	vity (UDA)
Month	2018	2019
April	-310	-2,285
May	2,406	1,238
June	5,010	3,370
July	9,574	7,270
August	12,424	11,704
September	15,155	14,275
October	17,649	18,249
November	22,350	22,305
December	25,980	25,085
January	29,274	28,631
February	33,672	31,602
March	37,927	35,986
April	39,879	37,924
May	39,922	37,924
June	39,910	37,898

QUALITY

	Quantity	Base Number	Contract	AT	Region	England
% of FP17s for the same patient ID Re-attending within 3 months - Children	474	5,931	8.0%	9.5%	12.3%	11.8%
% of FP17s for the same patient ID Re-attending within 3 months - Adults	2,393	17,345	13.8%	13.7%	15.9%	15.7%
% of FP17s for the same patient ID Re-attending between 3 & 9 months - Children	3,761	5,931	63.4%	60.7%	60.2%	58.9%
% of FP17s for the same patient ID Re-attending between 3 & 9 months - Adults	9,807	17,345	56.5%	54.1%	53.0%	50.8%
% of FP17s for Band 1 Urgent Courses	1,846	22,546	8.2%	7.5%	9.1%	9.1%
% of FP17s Relating to Free Repair or Replacements	694	22,546	3.1%	1.2%	1.0%	0.8%
% of FP17s Relating to Continuations	129	22,546	0.6%	1.1%	1.0%	0.9%
% of Patients satisfied with the dentistry they have received	3	3	N/A	94.4%	93.2%	92.5%
% of Patients satisfied with the time they had to wait for an appointment	3	3	N/A	86.1%	88.1%	87.0%

2018

2019

^{*} This is based on patients treated on this contract for their most recent course of treatment.



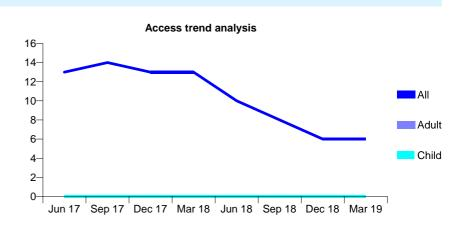
Q51 - Vital Signs At a Glance Contract Report for 153737/0004 - Year end March 2019

Name or company name	High Green & Dinnington Dental Practices
Contract type name	GDS Contract
Purpose of contract	General
Contract start date	01/05/2015
Contract end date	

18/19 Contracted general activity (UDA)	849
Carry forward general activity (UDA)	0
18/19 Contracted orthodontic activity (UOA)	0
Carry forward orthodontic activity (UOA)	0
Baseline contract value	£28,780.82

ACCESS*

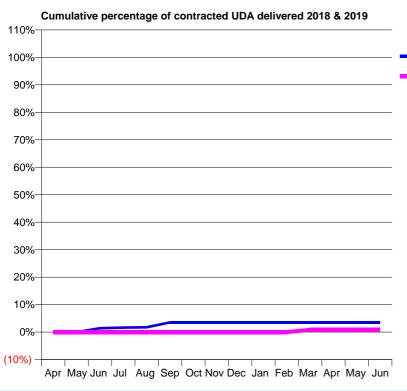
Patients seen in 24 months	Total	Change since previous quarter
Quarter ending March 2018	13	
Quarter ending June 2018	10	1
Quarter ending September 2018	8	1
Quarter ending December 2018	6	1
Quarter ending March 2019	6	\rightarrow
Variance since March 2018	(53.8%)	1



2018

2019

ACTIVITY



	Adjusted Scheduled Activi	ity (UDA)
Month	2018	2019
April	0	0
May	0	0
June	12	0
July	14	0
August	15	0
September	30	0
October	30	0
November	30	0
December	30	0
January	30	0
February	30	0
March	30	7
April	30	7
May	30	7
June	30	7

	Quantity	Base Number	Contract	AT	Region	England
% of FP17s for the same patient ID Re-attending within 3 months - Children	0	0	N/A	9.5%	12.3%	11.8%
% of FP17s for the same patient ID Re-attending within 3 months - Adults	0	4	0.0%	13.7%	15.9%	15.7%
% of FP17s for the same patient ID Re-attending between 3 & 9 months - Children	0	0	N/A	60.7%	60.2%	58.9%
% of FP17s for the same patient ID Re-attending between 3 & 9 months - Adults	0	4	0.0%	54.1%	53.0%	50.8%
% of FP17s for Band 1 Urgent Courses	1	4	25.0%	7.5%	9.1%	9.1%
% of FP17s Relating to Free Repair or Replacements	1	4	25.0%	1.2%	1.0%	0.8%
% of FP17s Relating to Continuations	0	4	0.0%	1.1%	1.0%	0.9%
% of Patients satisfied with the dentistry they have received	0	0	N/A	94.4%	93.2%	92.5%
% of Patients satisfied with the time they had to wait for an appointment	0	0	N/A	86.1%	88.1%	87.0%

^{*} This is based on patients treated on this contract for their most recent course of treatment.



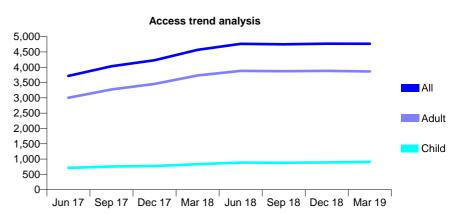
Q51 - Vital Signs At a Glance Contract Report for 153788/0001 - Year end March 2019

Name or company name	Mr R Joseph
Contract type name	GDS Contract
Purpose of contract	General
Contract start date	01/01/2016
Contract end date	

18/19 Contracted general activity (UDA)	15,000
Carry forward general activity (UDA)	0
18/19 Contracted orthodontic activity (UOA)	0
Carry forward orthodontic activity (UOA)	0
Baseline contract value	£495,341.71

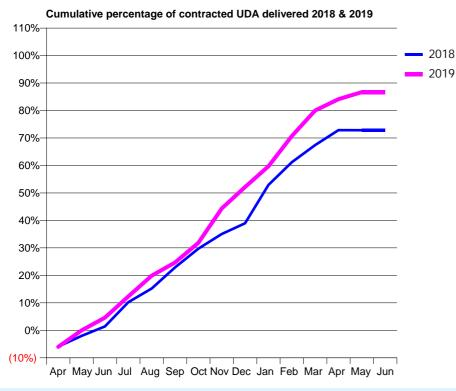
ACCESS*





2019

ACTIVITY



Adjusted Scheduled Activity (UDA)			
Month	2018	2019	
April	-890	-903	
May	-308	-5	
June	213	695	
July	1,537	1,850	
August	2,285	2,981	
September	3,429	3,703	
October	4,458	4,778	
November	5,257	6,651	
December	5,843	7,820	
January	7,937	8,954	
February	9,174	10,607	
March	10,108	12,000	
April	10,930	12,620	
May	10,923	13,000	
June	10,923	13,002	

	Quantity	Base Number	Contract	AT	Region	England
% of FP17s for the same patient ID Re-attending within 3 months - Children	61	1,335	4.6%	9.5%	12.3%	11.8%
% of FP17s for the same patient ID Re-attending within 3 months - Adults	613	5,927	10.3%	13.7%	15.9%	15.7%
% of FP17s for the same patient ID Re-attending between 3 & 9 months - Children	765	1,335	57.3%	60.7%	60.2%	58.9%
% of FP17s for the same patient ID Re-attending between 3 & 9 months - Adults	3,539	5,927	59.7%	54.1%	53.0%	50.8%
% of FP17s for Band 1 Urgent Courses	601	7,042	8.5%	7.5%	9.1%	9.1%
% of FP17s Relating to Free Repair or Replacements	254	7,042	3.6%	1.2%	1.0%	0.8%
% of FP17s Relating to Continuations	50	7,042	0.7%	1.1%	1.0%	0.9%
% of Patients satisfied with the dentistry they have received	0	0	N/A	94.4%	93.2%	92.5%
% of Patients satisfied with the time they had to wait for an appointment	0	0	N/A	86.1%	88.1%	87.0%

^{*} This is based on patients treated on this contract for their most recent course of treatment.

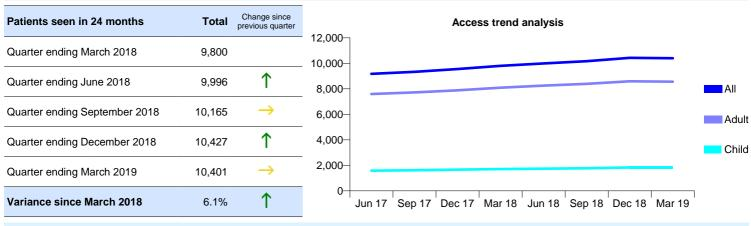


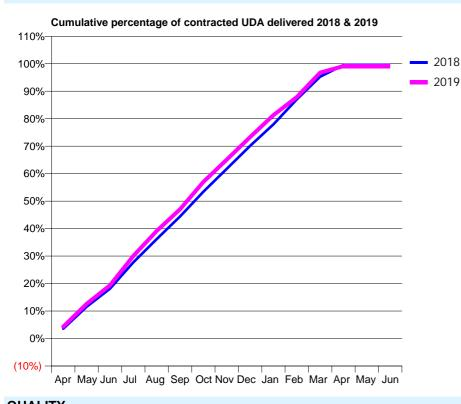
Q51 - Vital Signs At a Glance Contract Report for 153826/0001 - Year end March 2019

Name or company name	School Road Dental Practice
Contract type name	GDS Contract
Purpose of contract	General
Contract start date	01/04/2006
Contract end date	

18/19 Contracted general activity (UDA)	26,832
Carry forward general activity (UDA)	127
18/19 Contracted orthodontic activity (UOA)	0
Carry forward orthodontic activity (UOA)	0
Baseline contract value	£774,389.95

ACCESS*





	Adjusted Scheduled Act	ivity (UDA)
Month	2018	2019
April	957	1,155
May	3,104	3,389
June	4,867	5,192
July	7,436	8,058
August	9,714	10,505
September	11,915	12,615
October	14,332	15,301
November	16,566	17,469
December	18,811	19,665
January	20,908	21,809
February	23,350	23,579
March	25,558	25,966
April	26,707	26,593
May	26,705	26,596
June	26,705	26,598

QUALITY						
	Quantity	Base Number	Contract	AT	Region	England
% of FP17s for the same patient ID Re-attending within 3 months - Children	186	3,025	6.1%	9.5%	12.3%	11.8%
% of FP17s for the same patient ID Re-attending within 3 months - Adults		13,152	12.5%	13.7%	15.9%	15.7%
% of FP17s for the same patient ID Re-attending between 3 & 9 months - Children	2,100	3,025	69.4%	60.7%	60.2%	58.9%
% of FP17s for the same patient ID Re-attending between 3 & 9 months - Adults	7,882	13,152	59.9%	54.1%	53.0%	50.8%
% of FP17s for Band 1 Urgent Courses		15,983	6.0%	7.5%	9.1%	9.1%
% of FP17s Relating to Free Repair or Replacements		15,983	1.2%	1.2%	1.0%	0.8%
% of FP17s Relating to Continuations		15,983	0.4%	1.1%	1.0%	0.9%
% of Patients satisfied with the dentistry they have received		5	N/A	94.4%	93.2%	92.5%
% of Patients satisfied with the time they had to wait for an appointment	3	5	N/A	86.1%	88.1%	87.0%

^{*} This is based on patients treated on this contract for their most recent course of treatment.



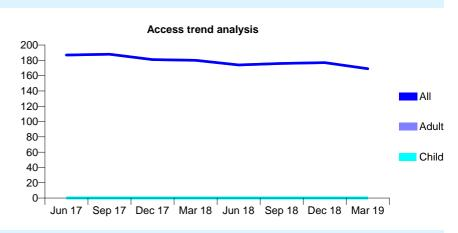
Q51 - Vital Signs At a Glance Contract Report for 153826/0002 - Year end March 2019

Name or company name	School Road Dental Practice	
Contract type name	GDS Contract	
Purpose of contract	General	
Contract start date	01/04/2008	
Contract end date		

18/19 Contracted general activity (UDA)	675
Carry forward general activity (UDA)	0
18/19 Contracted orthodontic activity (UOA)	0
Carry forward orthodontic activity (UOA)	0
Baseline contract value	£39,457.45

ACCESS*

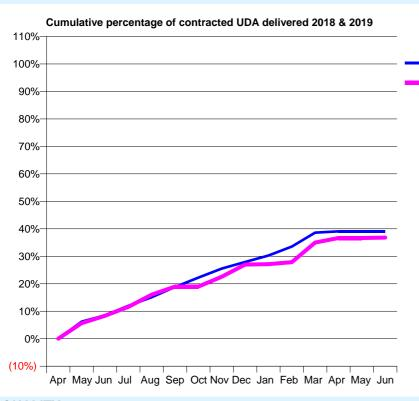
Patients seen in 24 months	Total	Change since previous quarter
Quarter ending March 2018	180	
Quarter ending June 2018	174	\
Quarter ending September 2018	176	\rightarrow
Quarter ending December 2018	177	\rightarrow
Quarter ending March 2019	169	→
Variance since March 2018	(6.1%)	\



2018

2019

ACTIVITY



	Adjusted Scheduled Activ	ity (UDA)
Month	2018	2019
April	0	0
May	42	38
June	57	56
July	81	78
August	102	108
September	127	128
October	150	128
November	172	152
December	188	182
January	204	183
February	226	188
March	261	236
April	264	247
May	264	247
June	264	248

QUALITY

	Quantity	Base Number	Contract	AT	Region	England
% of FP17s for the same patient ID Re-attending within 3 months - Children	0	0	N/A	9.5%	12.3%	11.8%
% of FP17s for the same patient ID Re-attending within 3 months - Adults		133	8.3%	13.7%	15.9%	15.7%
% of FP17s for the same patient ID Re-attending between 3 & 9 months - Children	0	0	N/A	60.7%	60.2%	58.9%
% of FP17s for the same patient ID Re-attending between 3 & 9 months - Adults	32	133	24.1%	54.1%	53.0%	50.8%
% of FP17s for Band 1 Urgent Courses	2	141	1.4%	7.5%	9.1%	9.1%
% of FP17s Relating to Free Repair or Replacements	4	141	2.8%	1.2%	1.0%	0.8%
% of FP17s Relating to Continuations	0	141	0.0%	1.1%	1.0%	0.9%
% of Patients satisfied with the dentistry they have received	0	0	N/A	94.4%	93.2%	92.5%
% of Patients satisfied with the time they had to wait for an appointment	0	0	N/A	86.1%	88.1%	87.0%

^{*} This is based on patients treated on this contract for their most recent course of treatment.

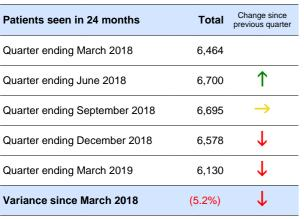


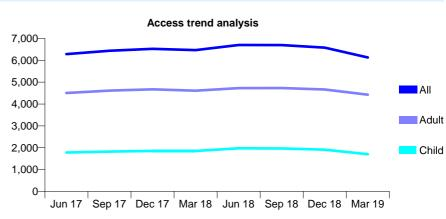
Q51 - Vital Signs At a Glance Contract Report for 155136/0001 - Year end March 2019

Name or company name	Al-Kufaishi and Hanji Partnership
Contract type name	GDS Contract
Purpose of contract	General
Contract start date	01/01/2015
Contract end date	

18/19 Contracted general activity (UDA)	18,547
Carry forward general activity (UDA)	-316
18/19 Contracted orthodontic activity (UOA)	0
Carry forward orthodontic activity (UOA)	0
Baseline contract value	£547,311.43

ACCESS*

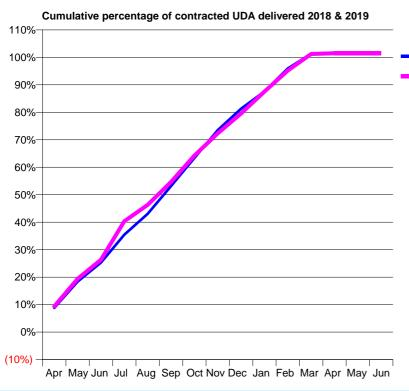




2018

2019

ACTIVITY



	Adjusted Scheduled Activ	ity (UDA)
Month	2018	2019
April	1,634	1,735
May	3,414	3,604
June	4,691	4,885
July	6,577	7,481
August	7,988	8,589
September	9,855	10,139
October	11,750	11,909
November	13,634	13,414
December	15,075	14,752
January	16,248	16,232
February	17,795	17,654
March	18,787	18,770
April	18,863	18,822
May	18,863	18,822
June	18,863	18,822

407.						
	Quantity	Base Number	Contract	AT	Region	England
% of FP17s for the same patient ID Re-attending within 3 months - Children	120	2,269	5.3%	9.5%	12.3%	11.8%
% of FP17s for the same patient ID Re-attending within 3 months - Adults	708	5,300	13.4%	13.7%	15.9%	15.7%
% of FP17s for the same patient ID Re-attending between 3 & 9 months - Children	998	2,269	44.0%	60.7%	60.2%	58.9%
% of FP17s for the same patient ID Re-attending between 3 & 9 months - Adults	2,258	5,300	42.6%	54.1%	53.0%	50.8%
% of FP17s for Band 1 Urgent Courses	413	7,551	5.5%	7.5%	9.1%	9.1%
% of FP17s Relating to Free Repair or Replacements	59	7,551	0.8%	1.2%	1.0%	0.8%
% of FP17s Relating to Continuations	37	7,551	0.5%	1.1%	1.0%	0.9%
% of Patients satisfied with the dentistry they have received	2	3	N/A	94.4%	93.2%	92.5%
% of Patients satisfied with the time they had to wait for an appointment	1	3	N/A	86.1%	88.1%	87.0%

^{*} This is based on patients treated on this contract for their most recent course of treatment.



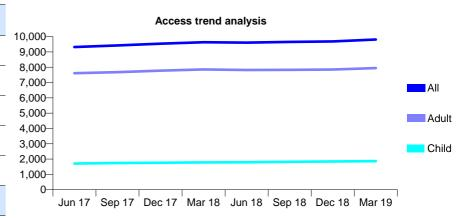
Q51 - Vital Signs At a Glance Contract Report for 157708/0001 - Year end March 2019

Name or company name	Doncaster Dental Centre
Contract type name	GDS Contract
Purpose of contract	General and Orthodontic
Contract start date	01/09/2010
Contract end date	

18/19 Contracted general activity (UDA)	32,715
Carry forward general activity (UDA)	0
18/19 Contracted orthodontic activity (UOA)	630
Carry forward orthodontic activity (UOA)	0
Baseline contract value	£994,060.78

ACCESS*

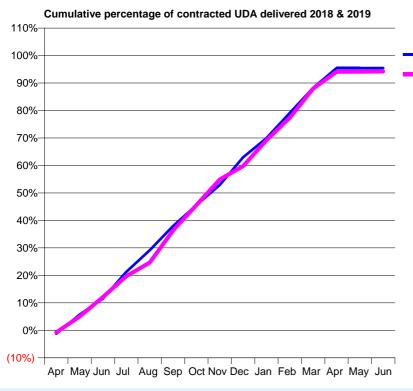




2018

2019

ACTIVITY



	Adjusted Scheduled Act	ivity (LIDA)
	Aujusteu Scheduled Act	ivity (UDA)
Month	2018	2019
April	-417	-259
May	1,880	1,648
June	3,771	3,957
July	6,961	6,448
August	9,531	8,058
September	12,413	11,883
October	14,901	14,903
November	17,310	17,961
December	20,595	19,541
January	22,877	22,619
February	25,895	25,302
March	28,864	28,772
April	31,217	30,773
May	31,221	30,781
June	31,231	30,824

	Quantity	Base Number	Contract	AT	Region	England
% of FP17s for the same patient ID Re-attending within 3 months - Children	250	2,803	8.9%	9.5%	12.3%	11.8%
% of FP17s for the same patient ID Re-attending within 3 months - Adults	1,521	13,152	11.6%	13.7%	15.9%	15.7%
% of FP17s for the same patient ID Re-attending between 3 & 9 months - Children	1,673	2,803	59.7%	60.7%	60.2%	58.9%
% of FP17s for the same patient ID Re-attending between 3 & 9 months - Adults	8,654	13,152	65.8%	54.1%	53.0%	50.8%
% of FP17s for Band 1 Urgent Courses	967	15,843	6.1%	7.5%	9.1%	9.1%
% of FP17s Relating to Free Repair or Replacements	106	15,843	0.7%	1.2%	1.0%	0.8%
% of FP17s Relating to Continuations	270	15,843	1.7%	1.1%	1.0%	0.9%
% of Patients satisfied with the dentistry they have received	4	4	N/A	94.4%	93.2%	92.5%
% of Patients satisfied with the time they had to wait for an appointment	3	4	N/A	86.1%	88.1%	87.0%

^{*} This is based on patients treated on this contract for their most recent course of treatment.



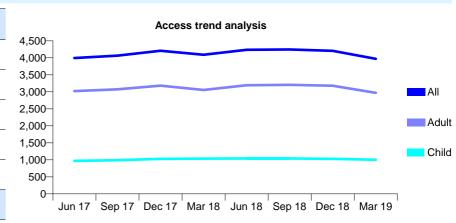
Q51 - Vital Signs At a Glance Contract Report for 158445/0001 - Year end March 2019

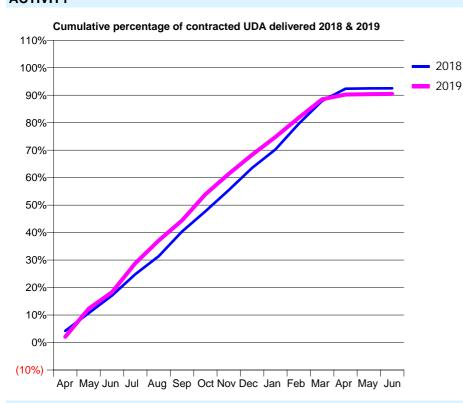
Name or company name	Cudworth Dental Surgery Limited
Contract type name	GDS Contract
Purpose of contract	General
Contract start date	01/04/2014
Contract end date	

18/19 Contracted general activity (UDA)	13,414
Carry forward general activity (UDA)	0
18/19 Contracted orthodontic activity (UOA)	0
Carry forward orthodontic activity (UOA)	0
Baseline contract value	£478,729.43

ACCESS*

Patients seen in 24 months	Total	Change since previous quarter
Quarter ending March 2018	4,091	
Quarter ending June 2018	4,237	1
Quarter ending September 2018	4,247	\rightarrow
Quarter ending December 2018	4,207	\rightarrow
Quarter ending March 2019	3,971	1
Variance since March 2018	(2.9%)	Ţ





Adjusted Scheduled Act	tivity (UDA)
2018	2019
568	278
1,430	1,653
2,293	2,455
3,336	3,868
4,212	4,978
5,417	5,958
6,405	7,231
7,440	8,233
8,520	9,163
9,425	10,035
10,682	10,976
11,796	11,875
12,388	12,104
12,403	12,125
12,406	12,133
	2018 568 1,430 2,293 3,336 4,212 5,417 6,405 7,440 8,520 9,425 10,682 11,796 12,388 12,403

QUALITY						
	Quantity	Base Number	Contract	AT	Region	England
% of FP17s for the same patient ID Re-attending within 3 months - Children	228	1,603	14.2%	9.5%	12.3%	11.8%
% of FP17s for the same patient ID Re-attending within 3 months - Adults	538	4,006	13.4%	13.7%	15.9%	15.7%
% of FP17s for the same patient ID Re-attending between 3 & 9 months - Children	962	1,603	60.0%	60.7%	60.2%	58.9%
% of FP17s for the same patient ID Re-attending between 3 & 9 months - Adults	1,966	4,006	49.1%	54.1%	53.0%	50.8%
% of FP17s for Band 1 Urgent Courses	508	5,448	9.3%	7.5%	9.1%	9.1%
% of FP17s Relating to Free Repair or Replacements	48	5,448	0.9%	1.2%	1.0%	0.8%
% of FP17s Relating to Continuations	20	5,448	0.4%	1.1%	1.0%	0.9%
% of Patients satisfied with the dentistry they have received	2	2	N/A	94.4%	93.2%	92.5%
% of Patients satisfied with the time they had to wait for an appointment	2	2	N/A	86.1%	88.1%	87.0%

^{*} This is based on patients treated on this contract for their most recent course of treatment.

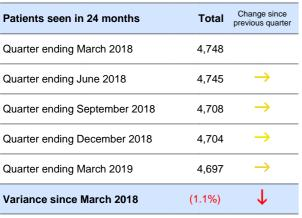


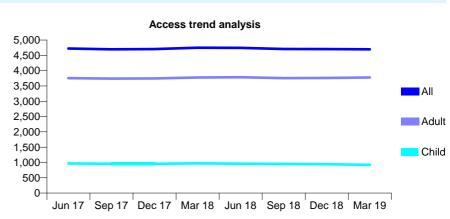
Q51 - Vital Signs At a Glance Contract Report for 158577/0001 - Year end March 2019

Name or company name	Ridgeway Dental Practice
Contract type name	GDS Contract
Purpose of contract	General
Contract start date	01/07/2013
Contract end date	

18/19 Contracted general activity (UDA)	14,089
Carry forward general activity (UDA)	0
18/19 Contracted orthodontic activity (UOA)	0
Carry forward orthodontic activity (UOA)	0
Baseline contract value	£459,236.13

ACCESS*

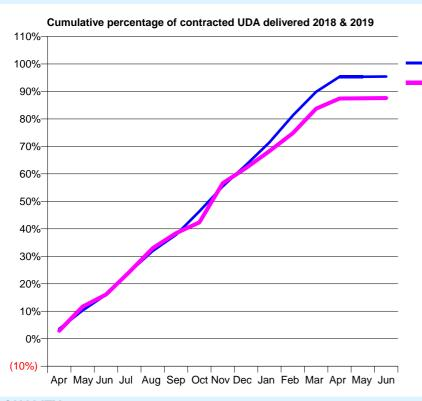




2018

2019

ACTIVITY



	Adjusted Scheduled Acti	vity (UDA)
Month	2018	2019
April	508	410
May	1,453	1,651
June	2,253	2,266
July	3,416	3,421
August	4,502	4,642
September	5,328	5,411
October	6,529	5,964
November	7,814	7,973
December	8,913	8,756
January	10,067	9,620
February	11,446	10,537
March	12,660	11,793
April	13,430	12,312
May	13,432	12,328
June	13,441	12,341

COLLIT						
	Quantity	Base Number	Contract	AT	Region	England
% of FP17s for the same patient ID Re-attending within 3 months - Children	136	1,567	8.7%	9.5%	12.3%	11.8%
% of FP17s for the same patient ID Re-attending within 3 months - Adults	573	5,793	9.9%	13.7%	15.9%	15.7%
% of FP17s for the same patient ID Re-attending between 3 & 9 months - Children	1,097	1,567	70.0%	60.7%	60.2%	58.9%
% of FP17s for the same patient ID Re-attending between 3 & 9 months - Adults	3,985	5,793	68.8%	54.1%	53.0%	50.8%
% of FP17s for Band 1 Urgent Courses	248	7,325	3.4%	7.5%	9.1%	9.1%
% of FP17s Relating to Free Repair or Replacements	54	7,325	0.7%	1.2%	1.0%	0.8%
% of FP17s Relating to Continuations	64	7,325	0.9%	1.1%	1.0%	0.9%
% of Patients satisfied with the dentistry they have received	4	5	N/A	94.4%	93.2%	92.5%
% of Patients satisfied with the time they had to wait for an appointment	3	5	N/A	86.1%	88.1%	87.0%

^{*} This is based on patients treated on this contract for their most recent course of treatment.

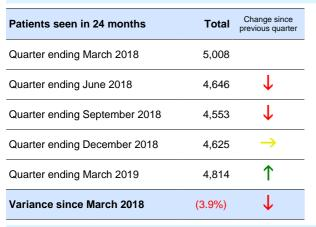


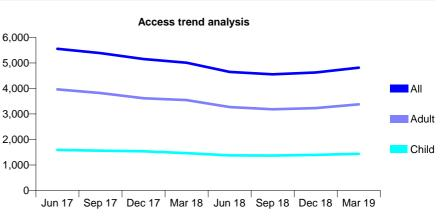
Q51 - Vital Signs At a Glance Contract Report for 159026/0001 - Year end March 2019

Name or company name	SLS DentalCare Ltd
Contract type name	GDS Contract
Purpose of contract	General
Contract start date	01/04/2010
Contract end date	

18/19 Contracted general activity (UDA)	18,400
Carry forward general activity (UDA)	0
18/19 Contracted orthodontic activity (UOA)	0
Carry forward orthodontic activity (UOA)	0
Baseline contract value	£532,946.55

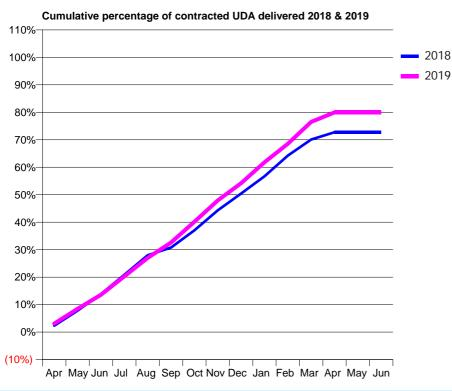
ACCESS*





2018

ACTIVITY



Adjusted Scheduled Activity (UDA)				
Month	2018	2019		
April	429	570		
May	1,441	1,567		
June	2,549	2,499		
July	3,836	3,736		
August	5,147	4,974		
September	5,661	6,000		
October	6,812	7,388		
November	8,153	8,816		
December	9,276	9,970		
January	10,427	11,367		
February	11,816	12,612		
March	12,894	14,071		
April	13,386	14,711		
May	13,386	14,711		
June	13,386	14,711		

407.						
	Quantity	Base Number	Contract	AT	Region	England
% of FP17s for the same patient ID Re-attending within 3 months - Children	124	2,042	6.1%	9.5%	12.3%	11.8%
% of FP17s for the same patient ID Re-attending within 3 months - Adults	539	4,707	11.5%	13.7%	15.9%	15.7%
% of FP17s for the same patient ID Re-attending between 3 & 9 months - Children	1,114	2,042	54.6%	60.7%	60.2%	58.9%
% of FP17s for the same patient ID Re-attending between 3 & 9 months - Adults	2,499	4,707	53.1%	54.1%	53.0%	50.8%
% of FP17s for Band 1 Urgent Courses	338	6,812	5.0%	7.5%	9.1%	9.1%
% of FP17s Relating to Free Repair or Replacements	45	6,812	0.7%	1.2%	1.0%	0.8%
% of FP17s Relating to Continuations	118	6,812	1.7%	1.1%	1.0%	0.9%
% of Patients satisfied with the dentistry they have received	4	4	N/A	94.4%	93.2%	92.5%
% of Patients satisfied with the time they had to wait for an appointment	4	4	N/A	86.1%	88.1%	87.0%

^{*} This is based on patients treated on this contract for their most recent course of treatment.



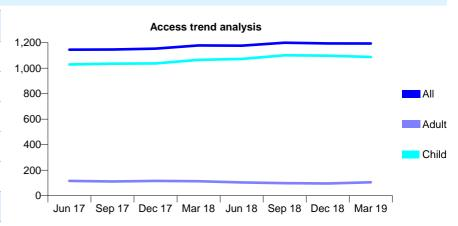
Q51 - Vital Signs At a Glance Contract Report for 159603/0001 - Year end March 2019

Name or company name	GHB
Contract type name	GDS Contract
Purpose of contract	General
Contract start date	01/04/2012
Contract end date	

18/19 Contracted general activity (UDA)	2,915
Carry forward general activity (UDA)	92
18/19 Contracted orthodontic activity (UOA)	0
Carry forward orthodontic activity (UOA)	0
Baseline contract value	£56,548.08

ACCESS*

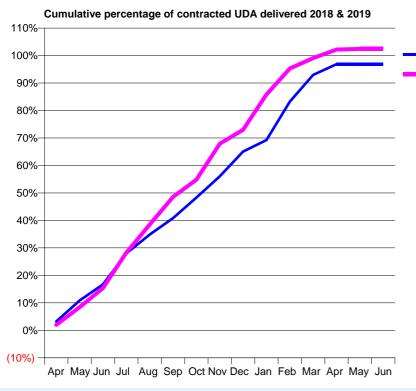
Patients seen in 24 months	Total	Change since previous quarter
Quarter ending March 2018	1,178	
Quarter ending June 2018	1,176	\rightarrow
Quarter ending September 2018	1,199	\rightarrow
Quarter ending December 2018	1,194	\rightarrow
Quarter ending March 2019	1,193	\rightarrow
Variance since March 2018	1.3%	\rightarrow



2018

2019

ACTIVITY



	Adjusted Scheduled Activi	ity (UDA)
Month	2018	2019
April	93	59
May	316	245
June	487	448
July	815	823
August	1,016	1,121
September	1,189	1,414
October	1,408	1,598
November	1,633	1,979
December	1,896	2,127
January	2,019	2,502
February	2,426	2,778
March	2,709	2,888
April	2,823	2,979
May	2,823	2,985
June	2,823	2,986

	Quantity	Base Number	Contract	AT	Region	England
% of FP17s for the same patient ID Re-attending within 3 months - Children	203	1,759	11.5%	9.5%	12.3%	11.8%
% of FP17s for the same patient ID Re-attending within 3 months - Adults	0	0	N/A	13.7%	15.9%	15.7%
% of FP17s for the same patient ID Re-attending between 3 & 9 months - Children	1,085	1,759	61.7%	60.7%	60.2%	58.9%
% of FP17s for the same patient ID Re-attending between 3 & 9 months - Adults	0	0	N/A	54.1%	53.0%	50.8%
% of FP17s for Band 1 Urgent Courses	83	1,780	4.7%	7.5%	9.1%	9.1%
% of FP17s Relating to Free Repair or Replacements	0	1,780	0.0%	1.2%	1.0%	0.8%
% of FP17s Relating to Continuations	40	1,780	2.2%	1.1%	1.0%	0.9%
% of Patients satisfied with the dentistry they have received	1	1	N/A	94.4%	93.2%	92.5%
% of Patients satisfied with the time they had to wait for an appointment	1	1	N/A	86.1%	88.1%	87.0%

^{*} This is based on patients treated on this contract for their most recent course of treatment.

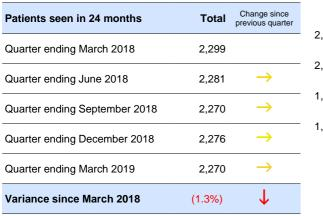


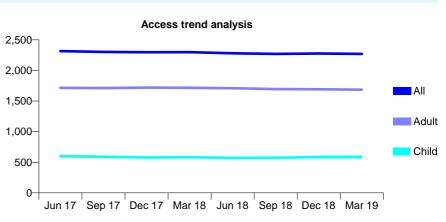
Q51 - Vital Signs At a Glance Contract Report for 160938/0001 - Year end March 2019

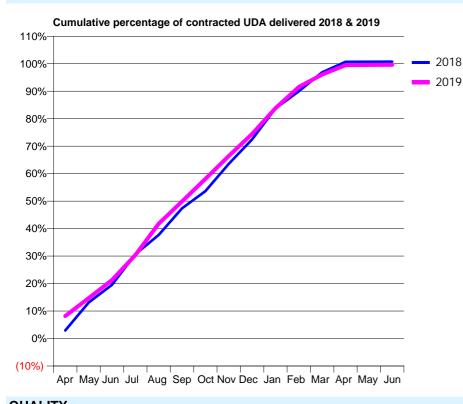
Name or company name	Woodseats Dental Care
Contract type name	GDS Contract
Purpose of contract	General
Contract start date	01/04/2006
Contract end date	

18/19 Contracted general activity (UDA)	6,275
Carry forward general activity (UDA)	0
18/19 Contracted orthodontic activity (UOA)	0
Carry forward orthodontic activity (UOA)	0
Baseline contract value	£154,071.01

ACCESS*







	Adjusted Scheduled Activi	ity (UDA)
Month	2018	2019
April	184	512
May	822	922
June	1,225	1,335
July	1,924	1,906
August	2,365	2,622
September	2,974	3,130
October	3,367	3,644
November	3,989	4,167
December	4,546	4,672
January	5,252	5,259
February	5,646	5,745
March	6,078	6,028
April	6,319	6,244
May	6,321	6,248
June	6,322	6,251

QUALITY						
	Quantity	Base Number	Contract	AT	Region	England
% of FP17s for the same patient ID Re-attending within 3 months - Children	68	964	7.1%	9.5%	12.3%	11.8%
% of FP17s for the same patient ID Re-attending within 3 months - Adults	384	2,705	14.2%	13.7%	15.9%	15.7%
% of FP17s for the same patient ID Re-attending between 3 & 9 months - Children	587	964	60.9%	60.7%	60.2%	58.9%
% of FP17s for the same patient ID Re-attending between 3 & 9 months - Adults	1,804	2,705	66.7%	54.1%	53.0%	50.8%
% of FP17s for Band 1 Urgent Courses	118	3,717	3.2%	7.5%	9.1%	9.1%
% of FP17s Relating to Free Repair or Replacements	9	3,717	0.2%	1.2%	1.0%	0.8%
% of FP17s Relating to Continuations	21	3,717	0.6%	1.1%	1.0%	0.9%
% of Patients satisfied with the dentistry they have received	5	5	N/A	94.4%	93.2%	92.5%
% of Patients satisfied with the time they had to wait for an appointment	5	5	N/A	86.1%	88.1%	87.0%

^{*} This is based on patients treated on this contract for their most recent course of treatment.

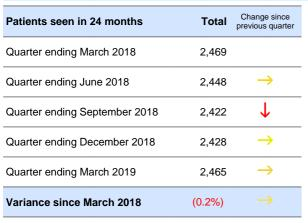


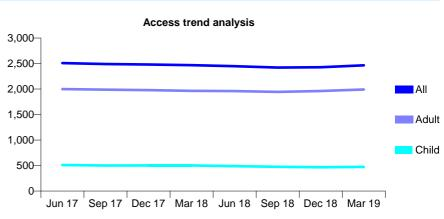
Q51 - Vital Signs At a Glance Contract Report for 161772/0001 - Year end March 2019

Name or company name	J G Lafferty & N C Dalton	
Contract type name	GDS Contract	
Purpose of contract	General	
Contract start date	01/04/2006	
Contract end date		

18/19 Contracted general activity (UDA)	8,857
Carry forward general activity (UDA)	0
18/19 Contracted orthodontic activity (UOA)	0
Carry forward orthodontic activity (UOA)	0
Baseline contract value	£242,217.26

ACCESS*

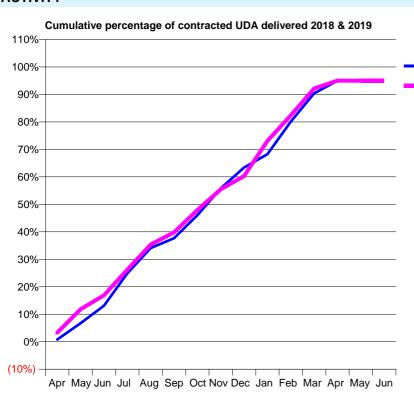




2018

2019

ACTIVITY



	Adjusted Scheduled Activ	ity (UDA)
Month	2018	2019
April	72	293
May	599	1,051
June	1,160	1,495
July	2,205	2,323
August	3,018	3,133
September	3,338	3,523
October	4,075	4,245
November	4,944	4,913
December	5,615	5,341
January	6,045	6,473
February	7,094	7,297
March	8,005	8,162
April	8,411	8,415
May	8,431	8,413
June	8,431	8,413

	Quantity	Base Number	Contract	AT	Region	England
% of FP17s for the same patient ID Re-attending within 3 months - Children	40	913	4.4%	9.5%	12.3%	11.8%
% of FP17s for the same patient ID Re-attending within 3 months - Adults	617	4,463	13.8%	13.7%	15.9%	15.7%
% of FP17s for the same patient ID Re-attending between 3 & 9 months - Children	719	913	78.8%	60.7%	60.2%	58.9%
% of FP17s for the same patient ID Re-attending between 3 & 9 months - Adults	3,458	4,463	77.5%	54.1%	53.0%	50.8%
% of FP17s for Band 1 Urgent Courses	216	5,295	4.1%	7.5%	9.1%	9.1%
% of FP17s Relating to Free Repair or Replacements	56	5,295	1.1%	1.2%	1.0%	0.8%
% of FP17s Relating to Continuations	19	5,295	0.4%	1.1%	1.0%	0.9%
% of Patients satisfied with the dentistry they have received	4	4	N/A	94.4%	93.2%	92.5%
% of Patients satisfied with the time they had to wait for an appointment	4	4	N/A	86.1%	88.1%	87.0%

^{*} This is based on patients treated on this contract for their most recent course of treatment.

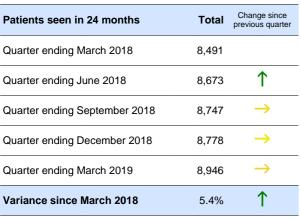


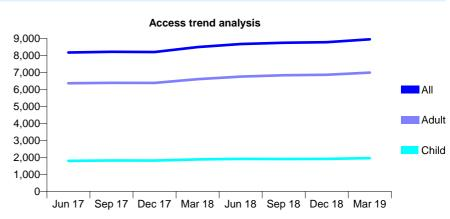
Q51 - Vital Signs At a Glance Contract Report for 162949/0001 - Year end March 2019

Name or company name	Yorkshire and Humberside CDA Ltd t/a Ger
Contract type name	GDS Contract
Purpose of contract	General
Contract start date	01/09/2008
Contract end date	

18/19 Contracted general activity (UDA)	27,279
Carry forward general activity (UDA)	0
18/19 Contracted orthodontic activity (UOA)	0
Carry forward orthodontic activity (UOA)	0
Baseline contract value	£784,953.53

ACCESS*

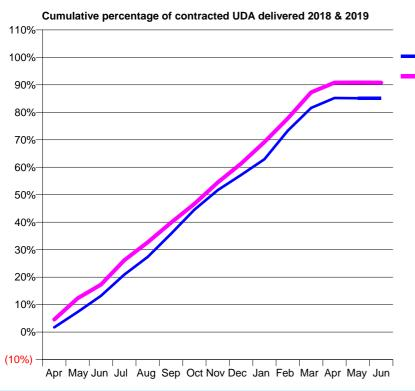




2018

2019

ACTIVITY



	Adjusted Scheduled Activ	vity (UDA)
Month	2018	2019
April	471	1,257
May	1,996	3,363
June	3,605	4,719
July	5,711	7,140
August	7,465	8,920
September	9,760	10,866
October	12,149	12,734
November	14,100	14,856
December	15,599	16,724
January	17,163	18,867
February	19,999	21,213
March	22,253	23,801
April	23,237	24,765
May	23,216	24,782
June	23,218	24,767

	Quantity	Base Number	Contract	AT	Region	England
% of FP17s for the same patient ID Re-attending within 3 months - Children	300	3,287	9.1%	9.5%	12.3%	11.8%
% of FP17s for the same patient ID Re-attending within 3 months - Adults	1,364	10,034	13.6%	13.7%	15.9%	15.7%
% of FP17s for the same patient ID Re-attending between 3 & 9 months - Children	2,145	3,287	65.3%	60.7%	60.2%	58.9%
% of FP17s for the same patient ID Re-attending between 3 & 9 months - Adults	5,696	10,034	56.8%	54.1%	53.0%	50.8%
% of FP17s for Band 1 Urgent Courses	1,224	12,600	9.7%	7.5%	9.1%	9.1%
% of FP17s Relating to Free Repair or Replacements	124	12,600	1.0%	1.2%	1.0%	0.8%
% of FP17s Relating to Continuations	25	12,600	0.2%	1.1%	1.0%	0.9%
% of Patients satisfied with the dentistry they have received	5	5	N/A	94.4%	93.2%	92.5%
% of Patients satisfied with the time they had to wait for an appointment	5	5	N/A	86.1%	88.1%	87.0%

^{*} This is based on patients treated on this contract for their most recent course of treatment.

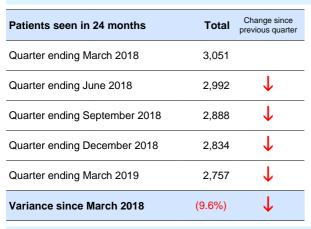


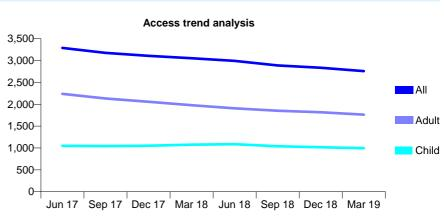
Q51 - Vital Signs At a Glance Contract Report for 162949/0002 - Year end March 2019

Name or company name	Lowedges Dental Care Limited	
Contract type name	GDS Contract	
Purpose of contract	General	
Contract start date	16/12/2008	
Contract end date		

18/19 Contracted general activity (UDA)	11,332
Carry forward general activity (UDA)	-220
18/19 Contracted orthodontic activity (UOA)	0
Carry forward orthodontic activity (UOA)	0
Baseline contract value	£349,525.01

ACCESS*

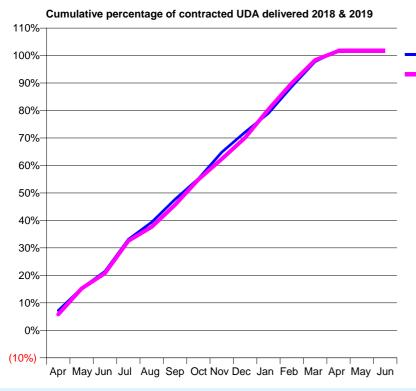




2018

2019

ACTIVITY



	Adjusted Scheduled Activ	ity (UDA)
Month	2018	2019
April	819	659
May	1,733	1,726
June	2,434	2,355
July	3,750	3,690
August	4,462	4,266
September	5,400	5,175
October	6,252	6,220
November	7,344	7,064
December	8,172	7,942
January	8,948	9,110
February	10,055	10,197
March	11,081	11,142
April	11,551	11,521
May	11,552	11,521
June	11,552	11,521

	Quantity	Base Number	Contract	AT	Region	England
% of FP17s for the same patient ID Re-attending within 3 months - Children	131	1,685	7.8%	9.5%	12.3%	11.8%
% of FP17s for the same patient ID Re-attending within 3 months - Adults	443	2,771	16.0%	13.7%	15.9%	15.7%
% of FP17s for the same patient ID Re-attending between 3 & 9 months - Children	1,048	1,685	62.2%	60.7%	60.2%	58.9%
% of FP17s for the same patient ID Re-attending between 3 & 9 months - Adults	1,581	2,771	57.1%	54.1%	53.0%	50.8%
% of FP17s for Band 1 Urgent Courses	281	4,419	6.4%	7.5%	9.1%	9.1%
% of FP17s Relating to Free Repair or Replacements	73	4,419	1.7%	1.2%	1.0%	0.8%
% of FP17s Relating to Continuations	80	4,419	1.8%	1.1%	1.0%	0.9%
% of Patients satisfied with the dentistry they have received	0	0	N/A	94.4%	93.2%	92.5%
% of Patients satisfied with the time they had to wait for an appointment	0	0	N/A	86.1%	88.1%	87.0%

^{*} This is based on patients treated on this contract for their most recent course of treatment.



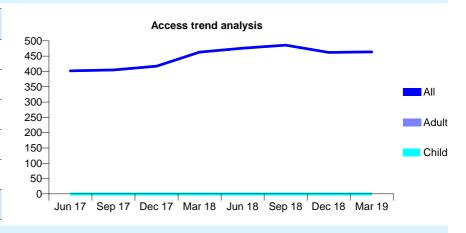
Q51 - Vital Signs At a Glance Contract Report for 162949/0003 - Year end March 2019

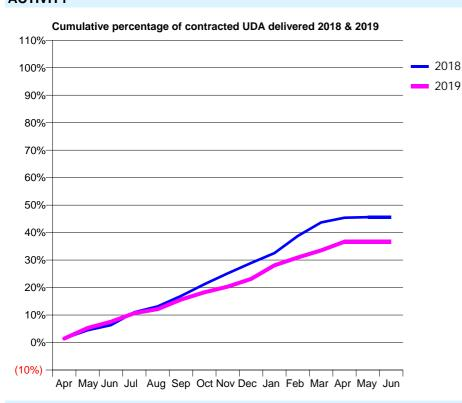
Name or company name	Lowedges Dental Care Limited
Contract type name	GDS Contract
Purpose of contract	General
Contract start date	16/12/2008
Contract and data	

18/19 Contracted general activity (UDA)	1,330
Carry forward general activity (UDA)	0
18/19 Contracted orthodontic activity (UOA)	0
Carry forward orthodontic activity (UOA)	0
Baseline contract value	£71,043.66

ACCESS*

Patients seen in 24 months	Total	Change since previous quarter
Quarter ending March 2018	463	
Quarter ending June 2018	476	1
Quarter ending September 2018	486	1
Quarter ending December 2018	462	1
Quarter ending March 2019	464	\rightarrow
Variance since March 2018	0.2%	\rightarrow





	Adjusted Scheduled Activit	y (UDA)
Month	2018	2019
April	20	19
May	59	70
June	84	100
July	147	142
August	175	162
September	225	208
October	282	243
November	335	271
December	385	308
January	433	374
February	516	412
March	581	446
April	604	488
May	607	488
June	607	488

QUALITY						
	Quantity	Base Number	Contract	AT	Region	England
% of FP17s for the same patient ID Re-attending within 3 months - Children	0	0	N/A	9.5%	12.3%	11.8%
% of FP17s for the same patient ID Re-attending within 3 months - Adults	9	302	3.0%	13.7%	15.9%	15.7%
% of FP17s for the same patient ID Re-attending between 3 & 9 months - Children	0	0	N/A	60.7%	60.2%	58.9%
% of FP17s for the same patient ID Re-attending between 3 & 9 months - Adults	19	302	6.3%	54.1%	53.0%	50.8%
% of FP17s for Band 1 Urgent Courses	9	312	2.9%	7.5%	9.1%	9.1%
% of FP17s Relating to Free Repair or Replacements	0	312	0.0%	1.2%	1.0%	0.8%
% of FP17s Relating to Continuations	5	312	1.6%	1.1%	1.0%	0.9%
% of Patients satisfied with the dentistry they have received	0	0	N/A	94.4%	93.2%	92.5%
% of Patients satisfied with the time they had to wait for an appointment	0	0	N/A	86.1%	88.1%	87.0%

^{*} This is based on patients treated on this contract for their most recent course of treatment.

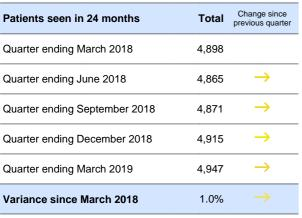


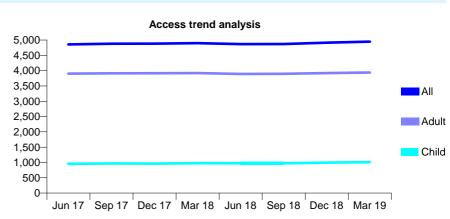
Q51 - Vital Signs At a Glance Contract Report for 163848/0001 - Year end March 2019

Name or company name	Southfield Dental Practice Partnership
Contract type name	GDS Contract
Purpose of contract	General
Contract start date	01/10/2014
Contract end date	

18/19 Contracted general activity (UDA)	13,801
Carry forward general activity (UDA)	-4
18/19 Contracted orthodontic activity (UOA)	0
Carry forward orthodontic activity (UOA)	0
Baseline contract value	£401,636.83

ACCESS*

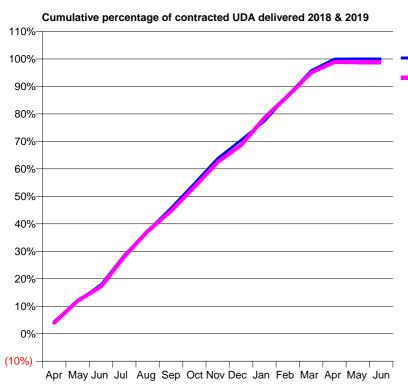




2018

2019

ACTIVITY



	Adjusted Scheduled Acti	vity (UDA)
Month	2018	2019
April	622	555
May	1,639	1,658
June	2,465	2,367
July	3,948	3,879
August	5,159	5,154
September	6,309	6,168
October	7,546	7,375
November	8,808	8,621
December	9,725	9,473
January	10,682	10,837
February	11,969	11,945
March	13,213	13,117
April	13,799	13,645
May	13,805	13,633
June	13,805	13,633

QUALITY

	Quantity	Base Number	Contract	AT	Region	England
% of FP17s for the same patient ID Re-attending within 3 months - Children	159	1,957	8.1%	9.5%	12.3%	11.8%
% of FP17s for the same patient ID Re-attending within 3 months - Adults	886	5,587	15.9%	13.7%	15.9%	15.7%
% of FP17s for the same patient ID Re-attending between 3 & 9 months - Children	1,454	1,957	74.3%	60.7%	60.2%	58.9%
% of FP17s for the same patient ID Re-attending between 3 & 9 months - Adults	2,165	5,587	38.8%	54.1%	53.0%	50.8%
% of FP17s for Band 1 Urgent Courses	383	7,528	5.1%	7.5%	9.1%	9.1%
% of FP17s Relating to Free Repair or Replacements	110	7,528	1.5%	1.2%	1.0%	0.8%
% of FP17s Relating to Continuations	183	7,528	2.4%	1.1%	1.0%	0.9%
% of Patients satisfied with the dentistry they have received	0	0	N/A	94.4%	93.2%	92.5%
% of Patients satisfied with the time they had to wait for an appointment	0	0	N/A	86.1%	88.1%	87.0%

^{*} This is based on patients treated on this contract for their most recent course of treatment.



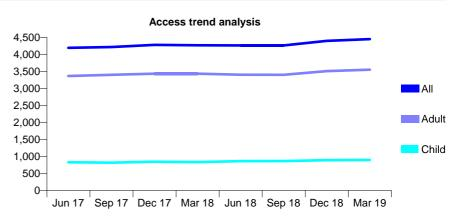
Q51 - Vital Signs At a Glance Contract Report for 166626/0001 - Year end March 2019

Name or company name	Impressions Dental Care Limited
Contract type name	GDS Contract
Purpose of contract	General
Contract start date	01/11/2015
Contract end date	

18/19 Contracted general activity (UDA)	13,344
Carry forward general activity (UDA)	441
18/19 Contracted orthodontic activity (UOA)	0
Carry forward orthodontic activity (UOA)	0
Baseline contract value	£388,328.45

ACCESS*

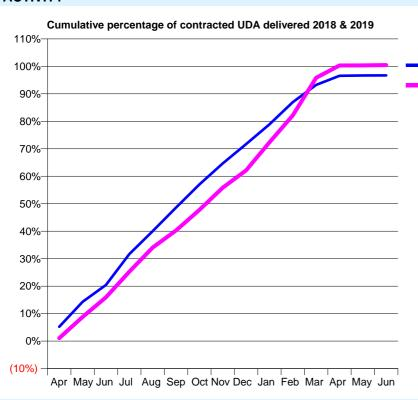




2018

2019

ACTIVITY



Adjusted Scheduled Activity (UDA				
Month	2018	2019		
April	698	149		
May	1,907	1,178		
June	2,727	2,130		
July	4,227	3,373		
August	5,341	4,544		
September	6,486	5,373		
October	7,608	6,372		
November	8,628	7,453		
December	9,569	8,292		
January	10,526	9,653		
February	11,606	10,966		
March	12,442	12,787		
April	12,882	13,384		
May	12,899	13,389		
June	12,903	13,403		

QUALITY

401.211						
	Quantity	Base Number	Contract	AT	Region	England
% of FP17s for the same patient ID Re-attending within 3 months - Children	122	1,501	8.1%	9.5%	12.3%	11.8%
% of FP17s for the same patient ID Re-attending within 3 months - Adults	1,120	6,074	18.4%	13.7%	15.9%	15.7%
% of FP17s for the same patient ID Re-attending between 3 & 9 months - Children	933	1,501	62.2%	60.7%	60.2%	58.9%
% of FP17s for the same patient ID Re-attending between 3 & 9 months - Adults	3,625	6,074	59.7%	54.1%	53.0%	50.8%
% of FP17s for Band 1 Urgent Courses	585	6,810	8.6%	7.5%	9.1%	9.1%
% of FP17s Relating to Free Repair or Replacements	127	6,810	1.9%	1.2%	1.0%	0.8%
% of FP17s Relating to Continuations	75	6,810	1.1%	1.1%	1.0%	0.9%
% of Patients satisfied with the dentistry they have received	2	2	N/A	94.4%	93.2%	92.5%
% of Patients satisfied with the time they had to wait for an appointment	1	2	N/A	86.1%	88.1%	87.0%

^{*} This is based on patients treated on this contract for their most recent course of treatment.



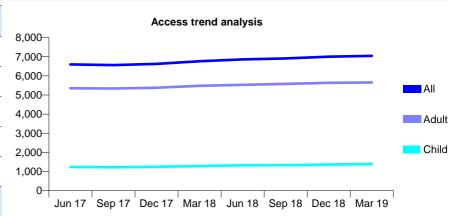
Q51 - Vital Signs At a Glance Contract Report for 166723/0001 - Year end March 2019

Name or company name	Woodhouse Dental Practice	
Contract type name	GDS Contract	
Purpose of contract	General	
Contract start date	01/04/2013	
Contract end date		

18/19 Contracted general activity (UDA)	21,329
Carry forward general activity (UDA)	-39
18/19 Contracted orthodontic activity (UOA)	0
Carry forward orthodontic activity (UOA)	0
Baseline contract value	£623,893.69

ACCESS*

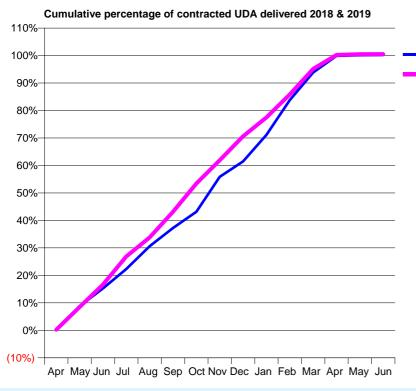




2018

2019

ACTIVITY



	Adjusted Scheduled Acti	ivity (UDA)
Month	2018	2019
April	12	49
May	1,869	1,811
June	3,254	3,547
July	4,760	5,737
August	6,530	7,212
September	7,941	9,204
October	9,204	11,394
November	11,919	13,199
December	13,109	15,059
January	15,171	16,522
February	17,872	18,313
March	20,015	20,293
April	21,304	21,381
May	21,356	21,428
June	21,368	21,437

	Quantity	Base Number	Contract	AT	Region	England
% of FP17s for the same patient ID Re-attending within 3 months - Children	112	2,458	4.6%	9.5%	12.3%	11.8%
% of FP17s for the same patient ID Re-attending within 3 months - Adults	1,023	10,409	9.8%	13.7%	15.9%	15.7%
% of FP17s for the same patient ID Re-attending between 3 & 9 months - Children	1,759	2,458	71.6%	60.7%	60.2%	58.9%
% of FP17s for the same patient ID Re-attending between 3 & 9 months - Adults	7,776	10,409	74.7%	54.1%	53.0%	50.8%
% of FP17s for Band 1 Urgent Courses	427	11,826	3.6%	7.5%	9.1%	9.1%
% of FP17s Relating to Free Repair or Replacements	99	11,826	0.8%	1.2%	1.0%	0.8%
% of FP17s Relating to Continuations	103	11,826	0.9%	1.1%	1.0%	0.9%
% of Patients satisfied with the dentistry they have received	3	3	N/A	94.4%	93.2%	92.5%
% of Patients satisfied with the time they had to wait for an appointment	2	3	N/A	86.1%	88.1%	87.0%

^{*} This is based on patients treated on this contract for their most recent course of treatment.

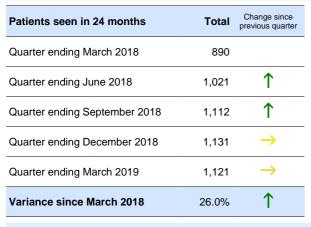


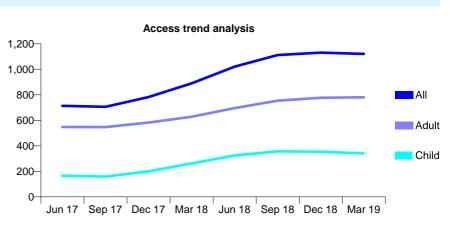
Q51 - Vital Signs At a Glance Contract Report for 166944/0004 - Year end March 2019

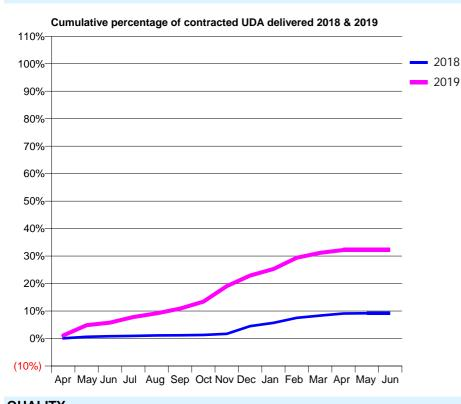
Name or company name	Sheffield SPDCS
Contract type name	PDS Contract
Purpose of contract	General
Contract start date	01/04/2010
Contract end date	30/09/2023

18/19 Contracted general activity (UDA)	3,887
Carry forward general activity (UDA)	0
18/19 Contracted orthodontic activity (UOA)	0
Carry forward orthodontic activity (UOA)	0
Baseline contract value	£497,775.13

ACCESS*







	Adjusted Scheduled Activi	ity (UDA)
Month	2018	2019
April	3	44
May	25	189
June	32	225
July	37	305
August	44	356
September	46	423
October	50	521
November	67	741
December	175	890
January	222	984
February	293	1,142
March	324	1,211
April	354	1,252
May	357	1,252
June	357	1,252

QUALITY						
	Quantity	Base Number	Contract	AT	Region	England
% of FP17s for the same patient ID Re-attending within 3 months - Children	18	449	4.0%	9.5%	12.3%	11.8%
% of FP17s for the same patient ID Re-attending within 3 months - Adults	99	958	10.3%	13.7%	15.9%	15.7%
% of FP17s for the same patient ID Re-attending between 3 & 9 months - Children	159	449	35.4%	60.7%	60.2%	58.9%
% of FP17s for the same patient ID Re-attending between 3 & 9 months - Adults	345	958	36.0%	54.1%	53.0%	50.8%
% of FP17s for Band 1 Urgent Courses	19	592	3.2%	7.5%	9.1%	9.1%
% of FP17s Relating to Free Repair or Replacements	3	592	0.5%	1.2%	1.0%	0.8%
% of FP17s Relating to Continuations	6	592	1.0%	1.1%	1.0%	0.9%
% of Patients satisfied with the dentistry they have received	0	0	N/A	94.4%	93.2%	92.5%
% of Patients satisfied with the time they had to wait for an appointment	0	0	N/A	86.1%	88.1%	87.0%

^{*} This is based on patients treated on this contract for their most recent course of treatment.



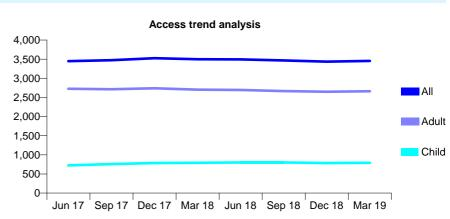
Q51 - Vital Signs At a Glance Contract Report for 166944/0007 - Year end March 2019

	01 (11 11 000000
Name or company name	Sheffield SPDCS
Contract type name	PDS Contract
Purpose of contract	General
Contract start date	01/08/2013
Contract end date	30/09/2023

18/19 Contracted general activity (UDA)	8.544
16/19 Contracted general activity (ODA)	0,344
Carry forward general activity (UDA)	0
18/19 Contracted orthodontic activity (UOA)	0
Carry forward orthodontic activity (UOA)	0
Baseline contract value	£1,600,203.10

ACCESS*

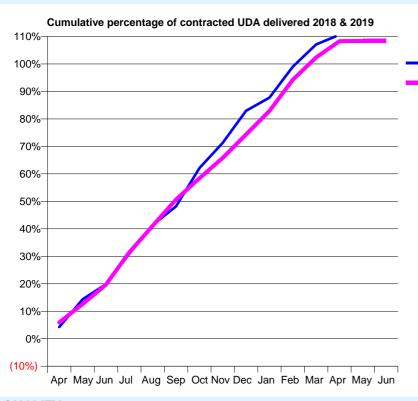




2018

2019

ACTIVITY



	Adjusted Scheduled Activ	vity (UDA)
Month	2018	2019
April	367	506
May	1,226	1,080
June	1,695	1,683
July	2,640	2,686
August	3,537	3,513
September	4,114	4,328
October	5,304	4,987
November	6,092	5,625
December	7,088	6,352
January	7,497	7,083
February	8,459	8,053
March	9,151	8,744
April	9,449	9,253
May	9,492	9,257
June	9,494	9,257

QUALITY

	Quantity	Base Number	Contract	AT	Region	England
% of FP17s for the same patient ID Re-attending within 3 months - Children	393	1,573	25.0%	9.5%	12.3%	11.8%
% of FP17s for the same patient ID Re-attending within 3 months - Adults	329	2,952	11.1%	13.7%	15.9%	15.7%
% of FP17s for the same patient ID Re-attending between 3 & 9 months - Children	722	1,573	45.9%	60.7%	60.2%	58.9%
% of FP17s for the same patient ID Re-attending between 3 & 9 months - Adults	1,185	2,952	40.1%	54.1%	53.0%	50.8%
% of FP17s for Band 1 Urgent Courses	117	4,572	2.6%	7.5%	9.1%	9.1%
% of FP17s Relating to Free Repair or Replacements	7	4,572	0.2%	1.2%	1.0%	0.8%
% of FP17s Relating to Continuations	149	4,572	3.3%	1.1%	1.0%	0.9%
% of Patients satisfied with the dentistry they have received	0	0	N/A	94.4%	93.2%	92.5%
% of Patients satisfied with the time they had to wait for an appointment	0	0	N/A	86.1%	88.1%	87.0%

^{*} This is based on patients treated on this contract for their most recent course of treatment.

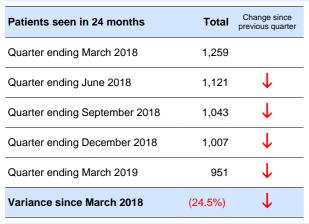


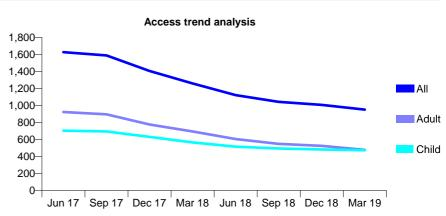
Q51 - Vital Signs At a Glance Contract Report for 166944/0008 - Year end March 2019

Name or company name	Sheffield SPDCS
Contract type name	PDS Contract
Purpose of contract	General
Contract start date	01/08/2013
Contract end date	30/09/2023

18/19 Contracted general activity (UDA)	4,488
Carry forward general activity (UDA)	0
18/19 Contracted orthodontic activity (UOA)	0
Carry forward orthodontic activity (UOA)	0
Baseline contract value	£729,015.17

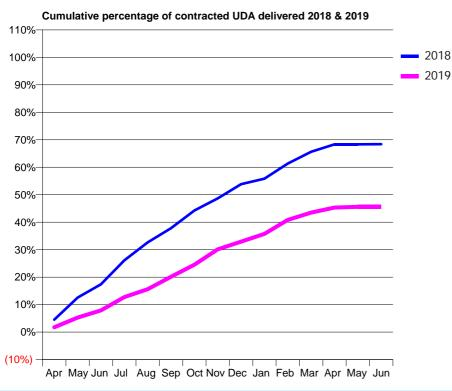
ACCESS*





2018

ACTIVITY



Adjusted Scheduled Activ	ity (UDA)
2018	2019
204	79
564	237
782	356
1,172	573
1,465	702
1,697	903
1,986	1,102
2,184	1,353
2,416	1,478
2,506	1,605
2,754	1,833
2,946	1,952
3,067	2,033
3,067	2,045
3,070	2,045
	204 564 782 1,172 1,465 1,697 1,986 2,184 2,416 2,506 2,754 2,946 3,067 3,067

46.1						
	Quantity	Base Number	Contract	AT	Region	England
% of FP17s for the same patient ID Re-attending within 3 months - Children	37	569	6.5%	9.5%	12.3%	11.8%
% of FP17s for the same patient ID Re-attending within 3 months - Adults	51	537	9.5%	13.7%	15.9%	15.7%
% of FP17s for the same patient ID Re-attending between 3 & 9 months - Children	238	569	41.8%	60.7%	60.2%	58.9%
% of FP17s for the same patient ID Re-attending between 3 & 9 months - Adults	205	537	38.2%	54.1%	53.0%	50.8%
% of FP17s for Band 1 Urgent Courses	17	1,097	1.5%	7.5%	9.1%	9.1%
% of FP17s Relating to Free Repair or Replacements	1	1,097	0.1%	1.2%	1.0%	0.8%
% of FP17s Relating to Continuations	17	1,097	1.5%	1.1%	1.0%	0.9%
% of Patients satisfied with the dentistry they have received	0	0	N/A	94.4%	93.2%	92.5%
% of Patients satisfied with the time they had to wait for an appointment	0	0	N/A	86.1%	88.1%	87.0%

^{*} This is based on patients treated on this contract for their most recent course of treatment.



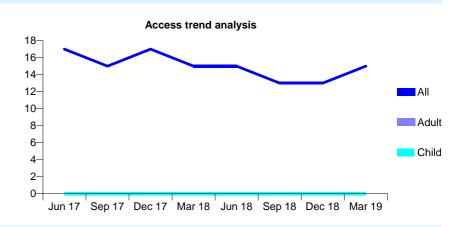
Q51 - Vital Signs At a Glance Contract Report for 166944/0009 - Year end March 2019

Name or company name	Sheffield SPDCS
Contract type name	PDS Contract
Purpose of contract	General
Contract start date	01/08/2013
Contract end date	30/09/2023

18/19 Contracted general activity (UDA)	7
Carry forward general activity (UDA)	0
18/19 Contracted orthodontic activity (UOA)	0
Carry forward orthodontic activity (UOA)	0
Baseline contract value	£72,900.41

ACCESS*

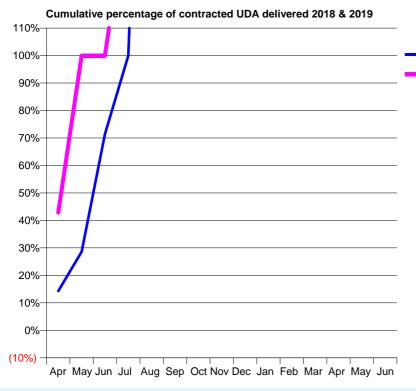
Patients seen in 24 months	Total	Change since previous quarter
Quarter ending March 2018	15	
Quarter ending June 2018	15	\rightarrow
Quarter ending September 2018	13	1
Quarter ending December 2018	13	\rightarrow
Quarter ending March 2019	15	1
Variance since March 2018	0.0%	\rightarrow



2018

2019

ACTIVITY



Adjusted Scheduled Activity (UDA)				
Month	2018	2019		
April	1	3		
May	2	7		
June	5	7		
July	7	11		
August	22	11		
September	23	13		
October	26	13		
November	33	28		
December	34	41		
January	38	46		
February	38	49		
March	38	52		
April	38	64		
May	38	64		
June	38	64		

	Quantity	Base Number	Contract	AT	Region	England
% of FP17s for the same patient ID Re-attending within 3 months - Children	0	0	N/A	9.5%	12.3%	11.8%
% of FP17s for the same patient ID Re-attending within 3 months - Adults	1	16	6.3%	13.7%	15.9%	15.7%
% of FP17s for the same patient ID Re-attending between 3 & 9 months - Children	0	0	N/A	60.7%	60.2%	58.9%
% of FP17s for the same patient ID Re-attending between 3 & 9 months - Adults	4	16	25.0%	54.1%	53.0%	50.8%
% of FP17s for Band 1 Urgent Courses	0	17	0.0%	7.5%	9.1%	9.1%
% of FP17s Relating to Free Repair or Replacements	0	17	0.0%	1.2%	1.0%	0.8%
% of FP17s Relating to Continuations	0	17	0.0%	1.1%	1.0%	0.9%
% of Patients satisfied with the dentistry they have received	0	0	N/A	94.4%	93.2%	92.5%
% of Patients satisfied with the time they had to wait for an appointment	0	0	N/A	86.1%	88.1%	87.0%

^{*} This is based on patients treated on this contract for their most recent course of treatment.

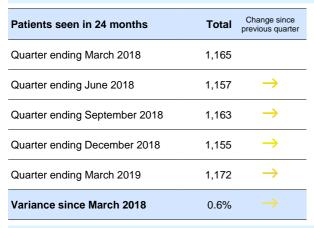


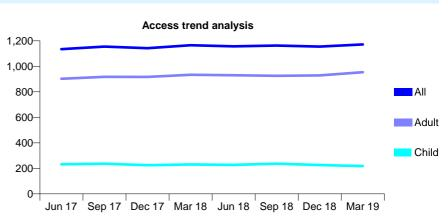
Q51 - Vital Signs At a Glance Contract Report for 167622/0001 - Year end March 2019

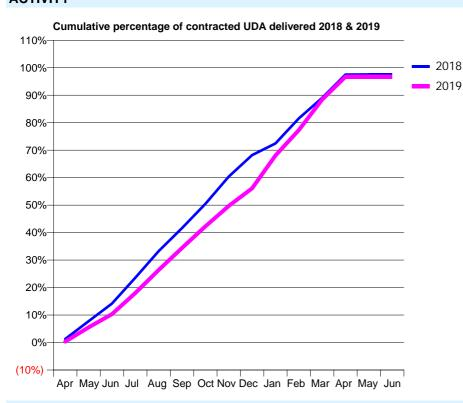
Name or company name	JCS Dental Practice
Contract type name	GDS Contract
Purpose of contract	General
Contract start date	01/12/2010
Contract end date	

18/19 Contracted general activity (UDA)	4,471
Carry forward general activity (UDA)	110
18/19 Contracted orthodontic activity (UOA)	0
Carry forward orthodontic activity (UOA)	0
Baseline contract value	£130,147.71

ACCESS*







	Adjusted Scheduled Activ	ity (UDA)
Month	2018	2019
April	58	14
May	347	247
June	633	461
July	1,054	806
August	1,488	1,181
September	1,861	1,539
October	2,257	1,889
November	2,700	2,221
December	3,049	2,509
January	3,239	3,042
February	3,646	3,456
March	3,979	3,952
April	4,360	4,324
May	4,361	4,325
June	4,361	4,325

QUALITY						
	Quantity	Base Number	Contract	AT	Region	England
% of FP17s for the same patient ID Re-attending within 3 months - Children	28	361	7.8%	9.5%	12.3%	11.8%
% of FP17s for the same patient ID Re-attending within 3 months - Adults	312	1,629	19.2%	13.7%	15.9%	15.7%
% of FP17s for the same patient ID Re-attending between 3 & 9 months - Children	237	361	65.7%	60.7%	60.2%	58.9%
% of FP17s for the same patient ID Re-attending between 3 & 9 months - Adults	902	1,629	55.4%	54.1%	53.0%	50.8%
% of FP17s for Band 1 Urgent Courses	81	1,975	4.1%	7.5%	9.1%	9.1%
% of FP17s Relating to Free Repair or Replacements	28	1,975	1.4%	1.2%	1.0%	0.8%
% of FP17s Relating to Continuations	72	1,975	3.6%	1.1%	1.0%	0.9%
% of Patients satisfied with the dentistry they have received	0	0	N/A	94.4%	93.2%	92.5%
% of Patients satisfied with the time they had to wait for an appointment	0	0	N/A	86.1%	88.1%	87.0%

^{*} This is based on patients treated on this contract for their most recent course of treatment.

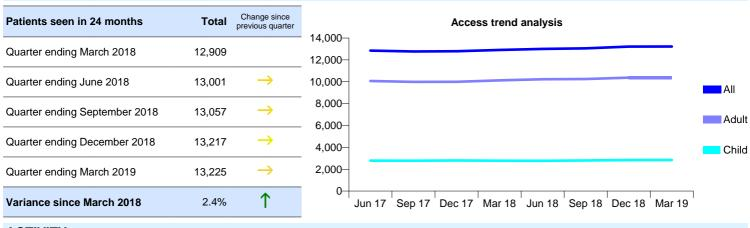


Q51 - Vital Signs At a Glance Contract Report for 167819/0001 - Year end March 2019

Name or company name	Mr Peach and Mr Harper	
Contract type name	GDS Contract	
Purpose of contract	General	
Contract start date	01/04/2015	
Contract end date		

18/19 Contracted general activity (UDA)	29,661
Carry forward general activity (UDA)	-508
18/19 Contracted orthodontic activity (UOA)	0
Carry forward orthodontic activity (UOA)	0
Baseline contract value	£951,142.60

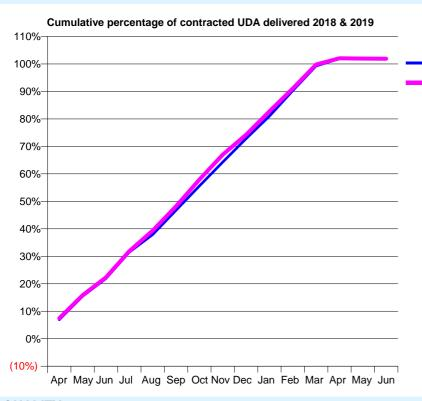
ACCESS*



2018

2019

ACTIVITY



	Adjusted Scheduled Activity (UDA)				
Month	2018	2019			
April	2,055	2,206			
May	4,580	4,695			
June	6,489	6,626			
July	9,341	9,453			
August	11,244	11,681			
September	13,858	14,290			
October	16,487	17,175			
November	19,072	19,869			
December	21,593	22,015			
January	24,033	24,538			
February	26,783	27,015			
March	29,441	29,593			
April	30,224	30,269			
May	30,191	30,235			
June	30,169	30,219			

QUALITY

407.						
	Quantity	Base Number	Contract	AT	Region	England
% of FP17s for the same patient ID Re-attending within 3 months - Children	260	4,767	5.5%	9.5%	12.3%	11.8%
% of FP17s for the same patient ID Re-attending within 3 months - Adults	611	13,086	4.7%	13.7%	15.9%	15.7%
% of FP17s for the same patient ID Re-attending between 3 & 9 months - Children	3,352	4,767	70.3%	60.7%	60.2%	58.9%
% of FP17s for the same patient ID Re-attending between 3 & 9 months - Adults	7,010	13,086	53.6%	54.1%	53.0%	50.8%
% of FP17s for Band 1 Urgent Courses	490	17,757	2.8%	7.5%	9.1%	9.1%
% of FP17s Relating to Free Repair or Replacements	132	17,757	0.7%	1.2%	1.0%	0.8%
% of FP17s Relating to Continuations	25	17,757	0.1%	1.1%	1.0%	0.9%
% of Patients satisfied with the dentistry they have received	8	8	N/A	94.4%	93.2%	92.5%
% of Patients satisfied with the time they had to wait for an appointment	7	8	N/A	86.1%	88.1%	87.0%

^{*} This is based on patients treated on this contract for their most recent course of treatment.

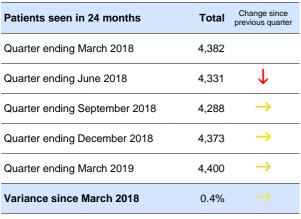


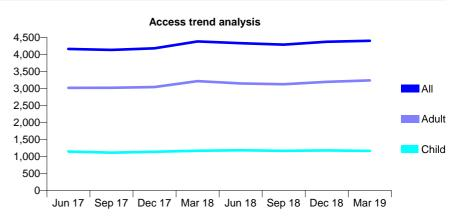
Q51 - Vital Signs At a Glance Contract Report for 174440/0001 - Year end March 2019

Name or company name	IDH 474 Limited
Contract type name	GDS Contract
Purpose of contract	General
Contract start date	01/07/2011
Contract end date	

18/19 Contracted general activity (UDA)	14,895
Carry forward general activity (UDA)	-232
18/19 Contracted orthodontic activity (UOA)	0
Carry forward orthodontic activity (UOA)	0
Baseline contract value	£467,863.07

ACCESS*

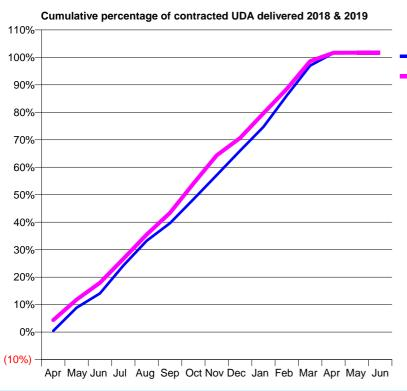




2018

2019

ACTIVITY



	Adjusted Scheduled Acti	vity (UDA)
Month	2018	2019
April	68	653
May	1,323	1,764
June	2,099	2,677
July	3,608	3,972
August	4,955	5,290
September	5,910	6,464
October	7,199	8,046
November	8,516	9,583
December	9,833	10,520
January	11,124	11,862
February	12,821	13,183
March	14,442	14,682
April	15,127	15,139
May	15,127	15,141
June	15,127	15,141

QUALITY

407.						
	Quantity	Base Number	Contract	AT	Region	England
% of FP17s for the same patient ID Re-attending within 3 months - Children	142	1,954	7.3%	9.5%	12.3%	11.8%
% of FP17s for the same patient ID Re-attending within 3 months - Adults	666	4,740	14.1%	13.7%	15.9%	15.7%
% of FP17s for the same patient ID Re-attending between 3 & 9 months - Children	1,301	1,954	66.6%	60.7%	60.2%	58.9%
% of FP17s for the same patient ID Re-attending between 3 & 9 months - Adults	2,667	4,740	56.3%	54.1%	53.0%	50.8%
% of FP17s for Band 1 Urgent Courses	477	6,629	7.2%	7.5%	9.1%	9.1%
% of FP17s Relating to Free Repair or Replacements	68	6,629	1.0%	1.2%	1.0%	0.8%
% of FP17s Relating to Continuations	108	6,629	1.6%	1.1%	1.0%	0.9%
% of Patients satisfied with the dentistry they have received	0	0	N/A	94.4%	93.2%	92.5%
% of Patients satisfied with the time they had to wait for an appointment	0	0	N/A	86.1%	88.1%	87.0%

^{*} This is based on patients treated on this contract for their most recent course of treatment.



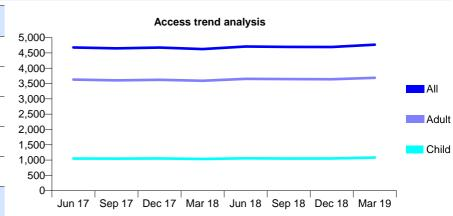
Q51 - Vital Signs At a Glance Contract Report for 175218/0003 - Year end March 2019

Name or company name	Thompson & Thomas
Contract type name	GDS Contract
Purpose of contract	General
Contract start date	01/03/2012
Contract end date	

18/19 Contracted general activity (UDA)	16,553
Carry forward general activity (UDA)	0
18/19 Contracted orthodontic activity (UOA)	0
Carry forward orthodontic activity (UOA)	0
Baseline contract value	£541,792.88

ACCESS*

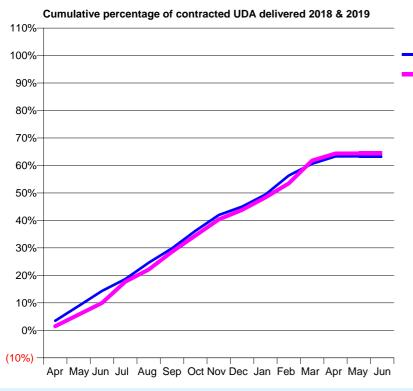




2018

2019

ACTIVITY



	Adjusted Scheduled Act	ivity (UDA)
Month	2018	2019
April	575	253
May	1,469	949
June	2,370	1,648
July	3,087	2,928
August	4,070	3,663
September	4,940	4,735
October	5,990	5,707
November	6,945	6,676
December	7,448	7,252
January	8,182	8,006
February	9,326	8,856
March	10,038	10,228
April	10,479	10,652
May	10,483	10,655
June	10,483	10,654

1						
	Quantity	Base Number	Contract	AT	Region	England
% of FP17s for the same patient ID Re-attending within 3 months - Children	85	1,616	5.3%	9.5%	12.3%	11.8%
% of FP17s for the same patient ID Re-attending within 3 months - Adults	514	5,071	10.1%	13.7%	15.9%	15.7%
% of FP17s for the same patient ID Re-attending between 3 & 9 months - Children	1,024	1,616	63.4%	60.7%	60.2%	58.9%
% of FP17s for the same patient ID Re-attending between 3 & 9 months - Adults	2,928	5,071	57.7%	54.1%	53.0%	50.8%
% of FP17s for Band 1 Urgent Courses	338	6,019	5.6%	7.5%	9.1%	9.1%
% of FP17s Relating to Free Repair or Replacements	94	6,019	1.6%	1.2%	1.0%	0.8%
% of FP17s Relating to Continuations	33	6,019	0.5%	1.1%	1.0%	0.9%
% of Patients satisfied with the dentistry they have received	4	4	N/A	94.4%	93.2%	92.5%
% of Patients satisfied with the time they had to wait for an appointment	4	4	N/A	86.1%	88.1%	87.0%

^{*} This is based on patients treated on this contract for their most recent course of treatment.



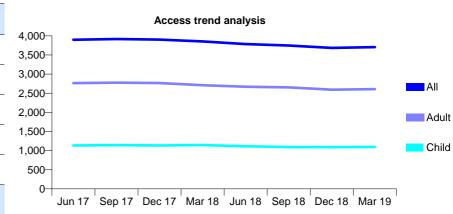
Q51 - Vital Signs At a Glance Contract Report for 175218/0004 - Year end March 2019

Name or company name	Thompson & Thomas
Contract type name	GDS Contract
Purpose of contract	General
Contract start date	01/03/2012
Contract end date	

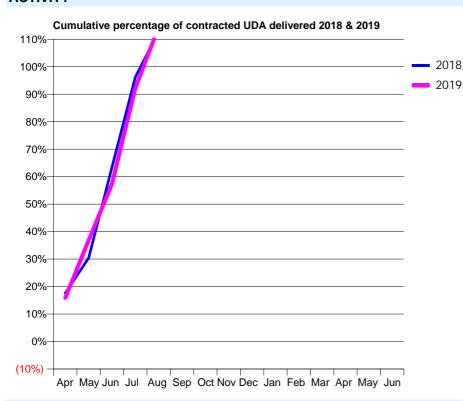
18/19 Contracted general activity (UDA)	2,558
Carry forward general activity (UDA)	-51
18/19 Contracted orthodontic activity (UOA)	0
Carry forward orthodontic activity (UOA)	0
Baseline contract value	£259,735.22

ACCESS*





2019



	Adjusted Scheduled Activ	ity (UDA)
Month	2018	2019
April	450	406
May	777	942
June	1,621	1,466
July	2,461	2,359
August	2,885	2,926
September	3,667	3,368
October	4,335	4,093
November	4,822	4,685
December	5,666	5,421
January	6,059	6,038
February	6,849	6,700
March	7,636	7,572
April	7,968	7,861
May	7,983	7,876
June	8,015	7,877
-		

QUALITY						
	Quantity	Base Number	Contract	AT	Region	England
% of FP17s for the same patient ID Re-attending within 3 months - Children	60	1,539	3.9%	9.5%	12.3%	11.8%
% of FP17s for the same patient ID Re-attending within 3 months - Adults	310	3,639	8.5%	13.7%	15.9%	15.7%
% of FP17s for the same patient ID Re-attending between 3 & 9 months - Children	1,001	1,539	65.0%	60.7%	60.2%	58.9%
% of FP17s for the same patient ID Re-attending between 3 & 9 months - Adults	2,276	3,639	62.5%	54.1%	53.0%	50.8%
% of FP17s for Band 1 Urgent Courses	158	4,194	3.8%	7.5%	9.1%	9.1%
% of FP17s Relating to Free Repair or Replacements	47	4,194	1.1%	1.2%	1.0%	0.8%
% of FP17s Relating to Continuations	31	4,194	0.7%	1.1%	1.0%	0.9%
% of Patients satisfied with the dentistry they have received	3	3	N/A	94.4%	93.2%	92.5%
% of Patients satisfied with the time they had to wait for an appointment	2	3	N/A	86.1%	88.1%	87.0%

^{*} This is based on patients treated on this contract for their most recent course of treatment.

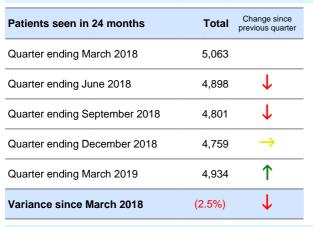


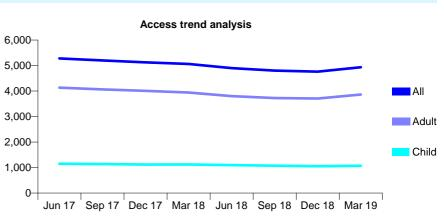
Q51 - Vital Signs At a Glance Contract Report for 175625/0001 - Year end March 2019

Name or company name Swinton Dental Practice				
Contract type name	GDS Contract			
Purpose of contract	General			
Contract start date	30/07/2011			
Contract end date				

18/19 Contracted general activity (UDA)	15,024
Carry forward general activity (UDA)	-256
18/19 Contracted orthodontic activity (UOA)	0
Carry forward orthodontic activity (UOA)	0
Baseline contract value	£425,156.90

ACCESS*

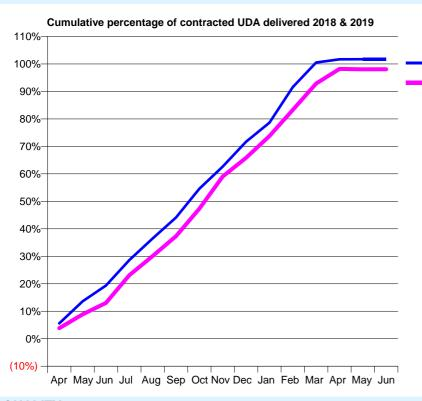




2018

2019

ACTIVITY



	Adjusted Scheduled Activity (UDA)				
Month	2018	2019			
April	837	579			
May	2,046	1,333			
June	2,907	1,960			
July	4,301	3,471			
August	5,485	4,524			
September	6,626	5,609			
October	8,201	7,111			
November	9,413	8,871			
December	10,771	9,889			
January	11,811	11,083			
February	13,756	12,512			
March	15,103	13,950			
April	15,276	14,750			
May	15,280	14,732			
June	15,280	14,733			

QUALITY

	Quantity	Base Number	Contract	AT	Region	England
% of FP17s for the same patient ID Re-attending within 3 months - Children	90	1,832	4.9%	9.5%	12.3%	11.8%
% of FP17s for the same patient ID Re-attending within 3 months - Adults	493	5,261	9.4%	13.7%	15.9%	15.7%
% of FP17s for the same patient ID Re-attending between 3 & 9 months - Children	1,355	1,832	74.0%	60.7%	60.2%	58.9%
% of FP17s for the same patient ID Re-attending between 3 & 9 months - Adults	2,835	5,261	53.9%	54.1%	53.0%	50.8%
% of FP17s for Band 1 Urgent Courses	422	7,267	5.8%	7.5%	9.1%	9.1%
% of FP17s Relating to Free Repair or Replacements	121	7,267	1.7%	1.2%	1.0%	0.8%
% of FP17s Relating to Continuations	40	7,267	0.6%	1.1%	1.0%	0.9%
% of Patients satisfied with the dentistry they have received	1	1	N/A	94.4%	93.2%	92.5%
% of Patients satisfied with the time they had to wait for an appointment	1	1	N/A	86.1%	88.1%	87.0%

^{*} This is based on patients treated on this contract for their most recent course of treatment.

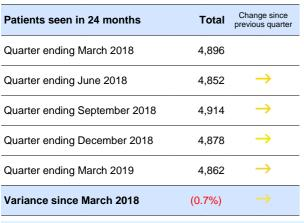


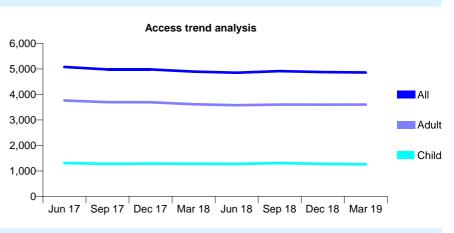
Q51 - Vital Signs At a Glance Contract Report for 177504/0001 - Year end March 2019

Name or company name	Hurlfield Ltd
Contract type name	GDS Contract
Purpose of contract	General
Contract start date	05/10/2009
Contract end date	

18/19 Contracted general activity (UDA)	15,000
Carry forward general activity (UDA)	0
18/19 Contracted orthodontic activity (UOA)	0
Carry forward orthodontic activity (UOA)	0
Baseline contract value	£436,639.64

ACCESS*

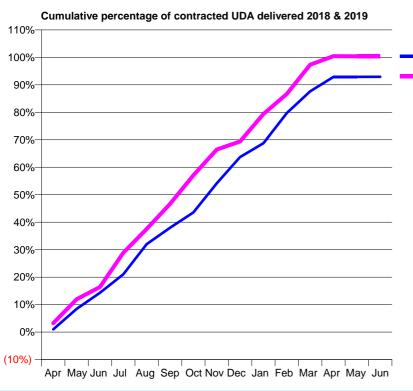




2018

2019

ACTIVITY



	Adjusted Scheduled Activ	ity (UDA)
Month	2018	2019
April	152	486
May	1,267	1,792
June	2,147	2,462
July	3,158	4,331
August	4,805	5,632
September	5,694	7,000
October	6,533	8,561
November	8,123	9,966
December	9,556	10,408
January	10,312	11,904
February	11,959	13,006
March	13,141	14,595
April	13,932	15,064
May	13,933	15,058
June	13,935	15,057

QUALITY

QO/LETT 1						
	Quantity	Base Number	Contract	AT	Region	England
% of FP17s for the same patient ID Re-attending within 3 months - Children	122	2,016	6.1%	9.5%	12.3%	11.8%
% of FP17s for the same patient ID Re-attending within 3 months - Adults	773	5,573	13.9%	13.7%	15.9%	15.7%
% of FP17s for the same patient ID Re-attending between 3 & 9 months - Children	1,287	2,016	63.8%	60.7%	60.2%	58.9%
% of FP17s for the same patient ID Re-attending between 3 & 9 months - Adults	3,095	5,573	55.5%	54.1%	53.0%	50.8%
% of FP17s for Band 1 Urgent Courses	447	7,432	6.0%	7.5%	9.1%	9.1%
% of FP17s Relating to Free Repair or Replacements	167	7,432	2.2%	1.2%	1.0%	0.8%
% of FP17s Relating to Continuations	139	7,432	1.9%	1.1%	1.0%	0.9%
% of Patients satisfied with the dentistry they have received	3	3	N/A	94.4%	93.2%	92.5%
% of Patients satisfied with the time they had to wait for an appointment	3	3	N/A	86.1%	88.1%	87.0%

^{*} This is based on patients treated on this contract for their most recent course of treatment.

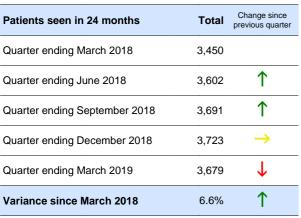


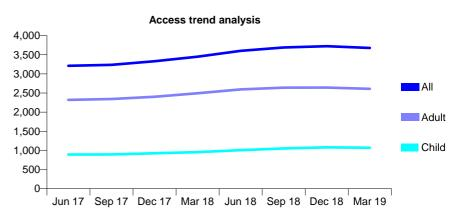
Q51 - Vital Signs At a Glance Contract Report for 180912/0001 - Year end March 2019

Name or company name	Galer Farrer
Contract type name	GDS Contract
Purpose of contract	General
Contract start date	01/09/2009
Contract end date	

18/19 Contracted general activity (UDA)	9,649
Carry forward general activity (UDA)	112
18/19 Contracted orthodontic activity (UOA)	0
Carry forward orthodontic activity (UOA)	0
Baseline contract value	£323,976.88

ACCESS*

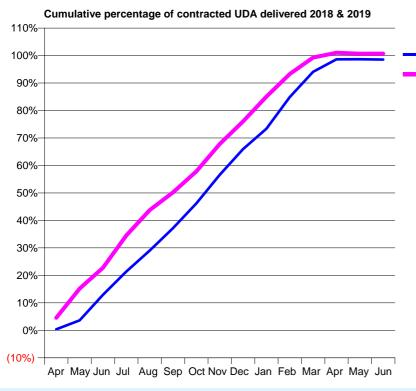




2018

2019

ACTIVITY



	Adjusted Scheduled Activi	ity (UDA)
Month	2018	2019
April	37	438
May	350	1,466
June	1,246	2,195
July	2,065	3,331
August	2,802	4,222
September	3,586	4,843
October	4,460	5,582
November	5,462	6,542
December	6,363	7,336
January	7,080	8,206
February	8,192	9,003
March	9,077	9,577
April	9,518	9,747
May	9,519	9,713
June	9,507	9,715

	Quantity	Base Number	Contract	AT	Region	England
% of FP17s for the same patient ID Re-attending within 3 months - Children	138	1,831	7.5%	9.5%	12.3%	11.8%
% of FP17s for the same patient ID Re-attending within 3 months - Adults	409	3,659	11.2%	13.7%	15.9%	15.7%
% of FP17s for the same patient ID Re-attending between 3 & 9 months - Children	1,214	1,831	66.3%	60.7%	60.2%	58.9%
% of FP17s for the same patient ID Re-attending between 3 & 9 months - Adults	2,148	3,659	58.7%	54.1%	53.0%	50.8%
% of FP17s for Band 1 Urgent Courses	252	5,379	4.7%	7.5%	9.1%	9.1%
% of FP17s Relating to Free Repair or Replacements	67	5,379	1.2%	1.2%	1.0%	0.8%
% of FP17s Relating to Continuations	31	5,379	0.6%	1.1%	1.0%	0.9%
% of Patients satisfied with the dentistry they have received	4	4	N/A	94.4%	93.2%	92.5%
% of Patients satisfied with the time they had to wait for an appointment	2	4	N/A	86.1%	88.1%	87.0%

^{*} This is based on patients treated on this contract for their most recent course of treatment.



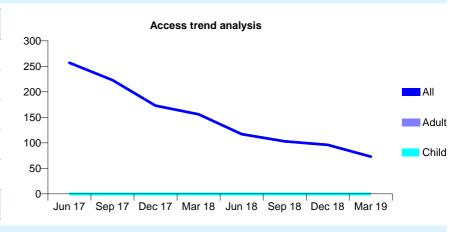
Q51 - Vital Signs At a Glance Contract Report for 180912/0002 - Year end March 2019

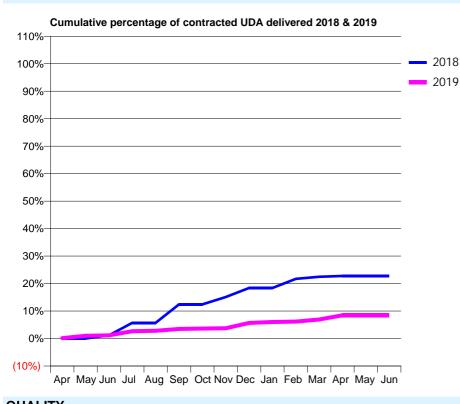
Name or company name	Galer Farrer
Contract type name	GDS Contract
Purpose of contract	General
Contract start date	01/09/2009
Contract end date	

18/19 Contracted general activity (UDA)	788
Carry forward general activity (UDA)	0
18/19 Contracted orthodontic activity (UOA)	0
Carry forward orthodontic activity (UOA)	0
Baseline contract value	£48,741.80

ACCESS*

Patients seen in 24 months	Total	Change since previous quarter
Quarter ending March 2018	156	
Quarter ending June 2018	117	\
Quarter ending September 2018	103	1
Quarter ending December 2018	96	1
Quarter ending March 2019	73	1
Variance since March 2018	(53.2%)	1





	Adjusted Scheduled Activ	ity (UDA)
Month	2018	2019
April	0	1
May	0	8
June	9	9
July	45	21
August	45	22
September	98	27
October	98	29
November	119	30
December	145	45
January	145	48
February	171	49
March	177	55
April	179	67
May	179	67
June	179	67

QUALITY						
	Quantity	Base Number	Contract	AT	Region	England
% of FP17s for the same patient ID Re-attending within 3 months - Children	0	0	N/A	9.5%	12.3%	11.8%
% of FP17s for the same patient ID Re-attending within 3 months - Adults	3	23	13.0%	13.7%	15.9%	15.7%
% of FP17s for the same patient ID Re-attending between 3 & 9 months - Children	0	0	N/A	60.7%	60.2%	58.9%
% of FP17s for the same patient ID Re-attending between 3 & 9 months - Adults	0	23	0.0%	54.1%	53.0%	50.8%
% of FP17s for Band 1 Urgent Courses	3	22	13.6%	7.5%	9.1%	9.1%
% of FP17s Relating to Free Repair or Replacements	0	22	0.0%	1.2%	1.0%	0.8%
% of FP17s Relating to Continuations	0	22	0.0%	1.1%	1.0%	0.9%
% of Patients satisfied with the dentistry they have received	0	0	N/A	94.4%	93.2%	92.5%
% of Patients satisfied with the time they had to wait for an appointment	0	0	N/A	86.1%	88.1%	87.0%

^{*} This is based on patients treated on this contract for their most recent course of treatment.

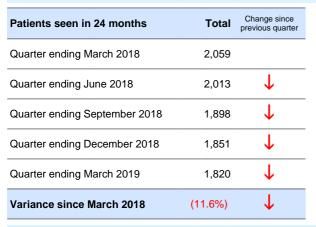


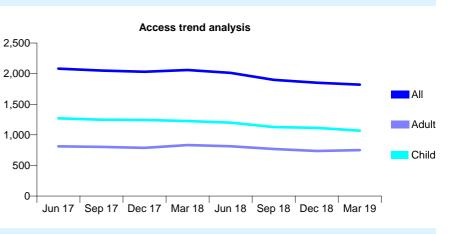
Q51 - Vital Signs At a Glance Contract Report for 181196/0007 - Year end March 2019

Name or company name	Rotherham NHS Foundation Trust
Contract type name	PDS Contract
Purpose of contract	General
Contract start date	01/04/2011
Contract end date	30/09/2023

18/19 Contracted general activity (UDA)	9,000
Carry forward general activity (UDA)	0
18/19 Contracted orthodontic activity (UOA)	0
Carry forward orthodontic activity (UOA)	0
Baseline contract value	£808,367.45

ACCESS*

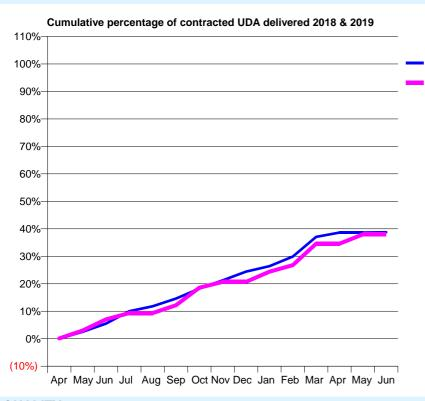




2018

2019

ACTIVITY



	Adjusted Scheduled Act	ivity (UDA)
Month	2018	2019
April	0	9
May	227	270
June	494	635
July	902	840
August	1,063	840
September	1,313	1,097
October	1,641	1,671
November	1,912	1,862
December	2,199	1,862
January	2,377	2,197
February	2,692	2,410
March	3,335	3,114
April	3,477	3,114
May	3,477	3,416
June	3,487	3,416

QUALITY

	Quantity	Base Number	Contract	AT	Region	England
% of FP17s for the same patient ID Re-attending within 3 months - Children	67	1,381	4.9%	9.5%	12.3%	11.8%
% of FP17s for the same patient ID Re-attending within 3 months - Adults	42	792	5.3%	13.7%	15.9%	15.7%
% of FP17s for the same patient ID Re-attending between 3 & 9 months - Children	728	1,381	52.7%	60.7%	60.2%	58.9%
% of FP17s for the same patient ID Re-attending between 3 & 9 months - Adults	409	792	51.6%	54.1%	53.0%	50.8%
% of FP17s for Band 1 Urgent Courses	69	2,267	3.0%	7.5%	9.1%	9.1%
% of FP17s Relating to Free Repair or Replacements	0	2,267	0.0%	1.2%	1.0%	0.8%
% of FP17s Relating to Continuations	0	2,267	0.0%	1.1%	1.0%	0.9%
% of Patients satisfied with the dentistry they have received	0	0	N/A	94.4%	93.2%	92.5%
% of Patients satisfied with the time they had to wait for an appointment	0	0	N/A	86.1%	88.1%	87.0%

^{*} This is based on patients treated on this contract for their most recent course of treatment.



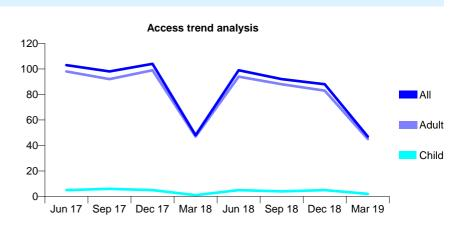
Q51 - Vital Signs At a Glance Contract Report for 181196/0008 - Year end March 2019

Name or company name	Rotherham NHS Foundation Trust
Contract type name	PDS Contract
Purpose of contract	General
Contract start date	01/04/2011
Contract end date	30/09/2023

18/19 Contracted general activity (UDA)	600
Carry forward general activity (UDA)	0
18/19 Contracted orthodontic activity (UOA)	0
Carry forward orthodontic activity (UOA)	0
Baseline contract value	£53,891.16

ACCESS*

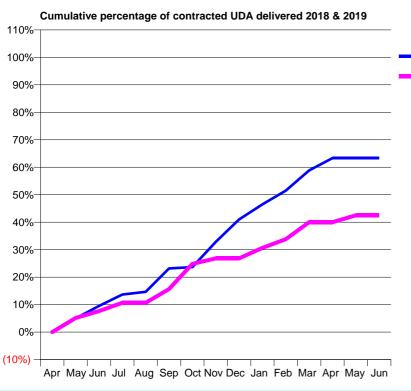
Patients seen in 24 months	Total	Change since previous quarter
Quarter ending March 2018	48	
Quarter ending June 2018	99	1
Quarter ending September 2018	92	$\overline{}$
Quarter ending December 2018	88	$\overline{}$
Quarter ending March 2019	47	\
Variance since March 2018	(2.1%)	\



2018

2019

ACTIVITY



	Adjusted Scheduled Activi	ty (UDA)
Month	2018	2019
April	0	0
May	30	31
June	57	46
July	82	64
August	88	64
September	139	94
October	142	149
November	197	161
December	246	161
January	279	184
February	309	203
March	353	240
April	380	240
May	380	255
June	380	255

40.000						
	Quantity	Base Number	Contract	AT	Region	England
% of FP17s for the same patient ID Re-attending within 3 months - Children	0	11	0.0%	9.5%	12.3%	11.8%
% of FP17s for the same patient ID Re-attending within 3 months - Adults	0	88	0.0%	13.7%	15.9%	15.7%
% of FP17s for the same patient ID Re-attending between 3 & 9 months - Children	0	11	0.0%	60.7%	60.2%	58.9%
% of FP17s for the same patient ID Re-attending between 3 & 9 months - Adults	0	88	0.0%	54.1%	53.0%	50.8%
% of FP17s for Band 1 Urgent Courses	0	96	0.0%	7.5%	9.1%	9.1%
% of FP17s Relating to Free Repair or Replacements	0	96	0.0%	1.2%	1.0%	0.8%
% of FP17s Relating to Continuations	0	96	0.0%	1.1%	1.0%	0.9%
% of Patients satisfied with the dentistry they have received	0	0	N/A	94.4%	93.2%	92.5%
% of Patients satisfied with the time they had to wait for an appointment	0	0	N/A	86.1%	88.1%	87.0%

^{*} This is based on patients treated on this contract for their most recent course of treatment.



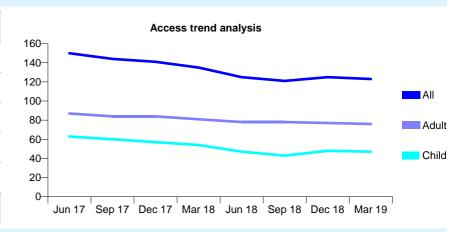
Q51 - Vital Signs At a Glance Contract Report for 181196/0009 - Year end March 2019

Name or company name	Rotherham NHS Foundation Trust
Contract type name	PDS Contract
Purpose of contract	General
Contract start date	01/04/2011
Contract end date	30/09/2023

18/19 Contracted general activity (UDA)	600
Carry forward general activity (UDA)	0
18/19 Contracted orthodontic activity (UOA)	0
Carry forward orthodontic activity (UOA)	0
Baseline contract value	£53,891.16

ACCESS*

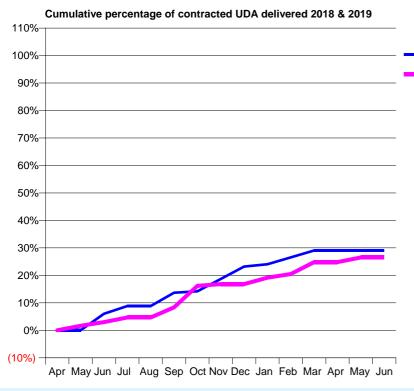
Patients seen in 24 months	Total	Change since previous quarter
Quarter ending March 2018	135	
Quarter ending June 2018	125	1
Quarter ending September 2018	121	1
Quarter ending December 2018	125	1
Quarter ending March 2019	123	1
Variance since March 2018	(8.9%)	1



2018

2019

ACTIVITY



	Adjusted Scheduled Activ	vity (UDA)
Month	2018	2019
April	0	0
May	0	10
June	36	18
July	53	28
August	53	28
September	82	50
October	85	97
November	112	101
December	139	101
January	144	115
February	159	123
March	174	149
April	174	149
May	174	159
June	174	159

	Quantity	Base Number	Contract	AT	Region	England
% of FP17s for the same patient ID Re-attending within 3 months - Children	0	50	0.0%	9.5%	12.3%	11.8%
% of FP17s for the same patient ID Re-attending within 3 months - Adults	0	79	0.0%	13.7%	15.9%	15.7%
% of FP17s for the same patient ID Re-attending between 3 & 9 months - Children	18	50	36.0%	60.7%	60.2%	58.9%
% of FP17s for the same patient ID Re-attending between 3 & 9 months - Adults	38	79	48.1%	54.1%	53.0%	50.8%
% of FP17s for Band 1 Urgent Courses	0	138	0.0%	7.5%	9.1%	9.1%
% of FP17s Relating to Free Repair or Replacements	0	138	0.0%	1.2%	1.0%	0.8%
% of FP17s Relating to Continuations	0	138	0.0%	1.1%	1.0%	0.9%
% of Patients satisfied with the dentistry they have received	0	0	N/A	94.4%	93.2%	92.5%
% of Patients satisfied with the time they had to wait for an appointment	0	0	N/A	86.1%	88.1%	87.0%

^{*} This is based on patients treated on this contract for their most recent course of treatment.



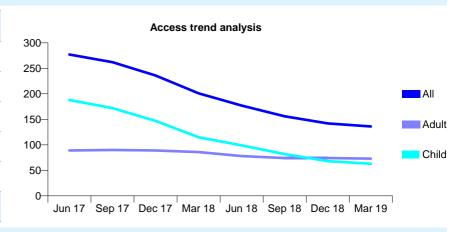
Q51 - Vital Signs At a Glance Contract Report for 181196/0010 - Year end March 2019

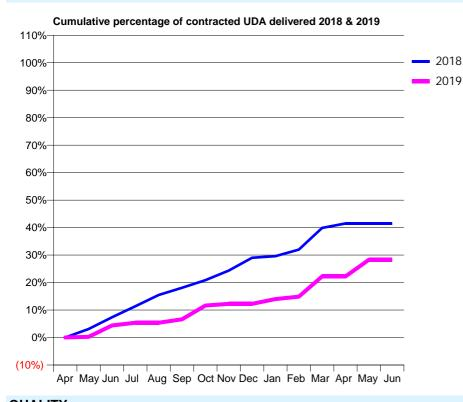
Name or company name	Rotherham NHS Foundation Trust
Contract type name	PDS Contract
Purpose of contract	General
Contract start date	01/04/2011
Contract end date	30/09/2023

18/19 Contracted general activity (UDA)	800
Carry forward general activity (UDA)	0
18/19 Contracted orthodontic activity (UOA)	0
Carry forward orthodontic activity (UOA)	0
Baseline contract value	£71,854.89

ACCESS*

Patients seen in 24 months	Total	Change since previous quarter
Quarter ending March 2018	201	
Quarter ending June 2018	177	1
Quarter ending September 2018	156	1
Quarter ending December 2018	142	1
Quarter ending March 2019	136	1
Variance since March 2018	(32.3%)	\





Adjusted Scheduled Activi	ty (UDA)
2018	2019
0	0
25	2
59	35
91	43
124	43
145	53
167	93
195	98
232	98
237	112
256	119
319	178
332	178
332	226
332	226
	2018 0 25 59 91 124 145 167 195 232 237 256 319 332 332

QUALITY						
	Quantity	Base Number	Contract	AT	Region	England
% of FP17s for the same patient ID Re-attending within 3 months - Children	0	81	0.0%	9.5%	12.3%	11.8%
% of FP17s for the same patient ID Re-attending within 3 months - Adults	1	85	1.2%	13.7%	15.9%	15.7%
% of FP17s for the same patient ID Re-attending between 3 & 9 months - Children	50	81	61.7%	60.7%	60.2%	58.9%
% of FP17s for the same patient ID Re-attending between 3 & 9 months - Adults	58	85	68.2%	54.1%	53.0%	50.8%
% of FP17s for Band 1 Urgent Courses	1	188	0.5%	7.5%	9.1%	9.1%
% of FP17s Relating to Free Repair or Replacements	0	188	0.0%	1.2%	1.0%	0.8%
% of FP17s Relating to Continuations	0	188	0.0%	1.1%	1.0%	0.9%
% of Patients satisfied with the dentistry they have received	0	0	N/A	94.4%	93.2%	92.5%
% of Patients satisfied with the time they had to wait for an appointment	0	0	N/A	86.1%	88.1%	87.0%

^{*} This is based on patients treated on this contract for their most recent course of treatment.



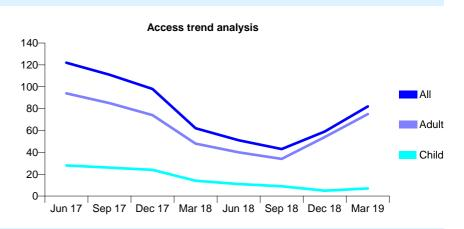
Q51 - Vital Signs At a Glance Contract Report for 181196/0011 - Year end March 2019

Name or company name	Rotherham NHS Foundation Trust
Contract type name	PDS Contract
Purpose of contract	General
Contract start date	01/04/2011
Contract end date	30/09/2023

18/19 Contracted general activity (UDA)	400
Carry forward general activity (UDA)	0
18/19 Contracted orthodontic activity (UOA)	0
Carry forward orthodontic activity (UOA)	0
Baseline contract value	£35,927.45

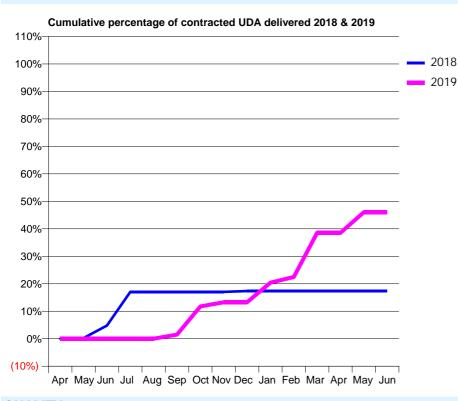
ACCESS*

Patients seen in 24 months	Total	Change since previous quarter
Quarter ending March 2018	62	
Quarter ending June 2018	51	\
Quarter ending September 2018	43	→
Quarter ending December 2018	59	1
Quarter ending March 2019	82	1
Variance since March 2018	32.3%	1



2018

ACTIVITY



	Adjusted Scheduled Act	tivity (UDA)
Month	2018	2019
April	0	0
May	1	0
June	19	0
July	68	0
August	68	0
September	68	6
October	68	47
November	68	53
December	69	53
January	69	82
February	69	90
March	69	154
April	69	154
May	69	184
June	69	184

QUALITY

	Quantity	Base Number	Contract	AT	Region	England
% of FP17s for the same patient ID Re-attending within 3 months - Children	0	7	0.0%	9.5%	12.3%	11.8%
% of FP17s for the same patient ID Re-attending within 3 months - Adults	6	92	6.5%	13.7%	15.9%	15.7%
% of FP17s for the same patient ID Re-attending between 3 & 9 months - Children	1	7	14.3%	60.7%	60.2%	58.9%
% of FP17s for the same patient ID Re-attending between 3 & 9 months - Adults	10	92	10.9%	54.1%	53.0%	50.8%
% of FP17s for Band 1 Urgent Courses	7	129	5.4%	7.5%	9.1%	9.1%
% of FP17s Relating to Free Repair or Replacements	0	129	0.0%	1.2%	1.0%	0.8%
% of FP17s Relating to Continuations	0	129	0.0%	1.1%	1.0%	0.9%
% of Patients satisfied with the dentistry they have received	1	1	N/A	94.4%	93.2%	92.5%
% of Patients satisfied with the time they had to wait for an appointment	1	1	N/A	86.1%	88.1%	87.0%

^{*} This is based on patients treated on this contract for their most recent course of treatment.

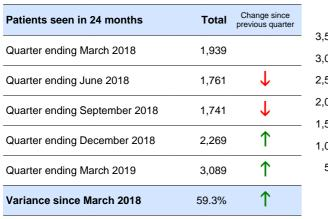


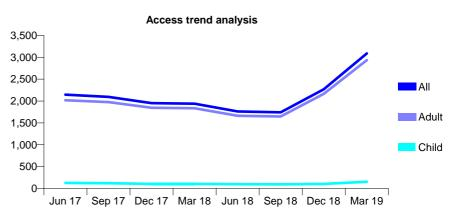
Q51 - Vital Signs At a Glance Contract Report for 181196/0012 - Year end March 2019

Name or company name	Rotherham NHS Foundation Trust
Contract type name	PDS Contract
Purpose of contract	General
Contract start date	01/04/2011
Contract end date	31/03/2019

18/19 Contracted general activity (UDA)	10,160
Carry forward general activity (UDA)	0
18/19 Contracted orthodontic activity (UOA)	0
Carry forward orthodontic activity (UOA)	0
Baseline contract value	£931,496.47

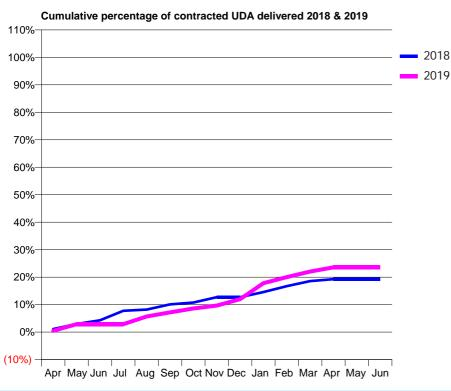
ACCESS*





2018

ACTIVITY



	Adjusted Scheduled Activi	ty (UDA)
Month	2018	2019
April	115	49
May	301	296
June	438	296
July	790	296
August	833	578
September	1,023	731
October	1,092	875
November	1,291	980
December	1,291	1,216
January	1,480	1,811
February	1,701	2,035
March	1,888	2,241
April	1,955	2,395
May	1,955	2,395
June	1,955	2,395

QO/LETT 1						
	Quantity	Base Number	Contract	AT	Region	England
% of FP17s for the same patient ID Re-attending within 3 months - Children	24	491	4.9%	9.5%	12.3%	11.8%
% of FP17s for the same patient ID Re-attending within 3 months - Adults	319	5,992	5.3%	13.7%	15.9%	15.7%
% of FP17s for the same patient ID Re-attending between 3 & 9 months - Children	6	491	1.2%	60.7%	60.2%	58.9%
% of FP17s for the same patient ID Re-attending between 3 & 9 months - Adults	170	5,992	2.8%	54.1%	53.0%	50.8%
% of FP17s for Band 1 Urgent Courses	2,678	2,758	97.1%	7.5%	9.1%	9.1%
% of FP17s Relating to Free Repair or Replacements	0	2,758	0.0%	1.2%	1.0%	0.8%
% of FP17s Relating to Continuations	0	2,758	0.0%	1.1%	1.0%	0.9%
% of Patients satisfied with the dentistry they have received	0	0	N/A	94.4%	93.2%	92.5%
% of Patients satisfied with the time they had to wait for an appointment	0	0	N/A	86.1%	88.1%	87.0%

^{*} This is based on patients treated on this contract for their most recent course of treatment.

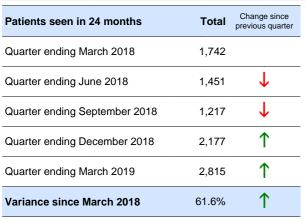


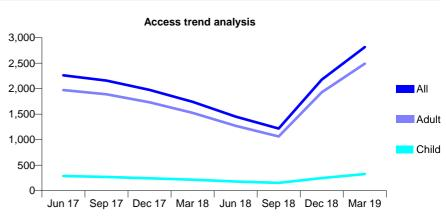
Q51 - Vital Signs At a Glance Contract Report for 181196/0013 - Year end March 2019

Name or company name	Rotherham NHS Foundation Trust
Contract type name	PDS Contract
Purpose of contract	General
Contract start date	01/04/2011
Contract end date	31/03/2019

18/19 Contracted general activity (UDA)	5,900
Carry forward general activity (UDA)	0
18/19 Contracted orthodontic activity (UOA)	0
Carry forward orthodontic activity (UOA)	0
Baseline contract value	£496,589.69

ACCESS*

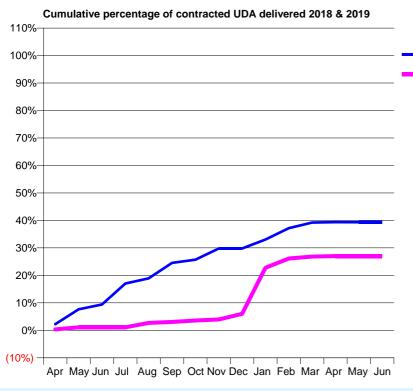




2018

2019

ACTIVITY



	Adjusted Scheduled Activ	ity (UDA)
Month	2018	2019
April	132	20
May	451	65
June	554	65
July	1,004	65
August	1,117	160
September	1,448	179
October	1,517	211
November	1,757	233
December	1,757	353
January	1,949	1,344
February	2,193	1,543
March	2,314	1,584
April	2,322	1,594
May	2,321	1,594
June	2,321	1,594

	Quantity	Base Number	Contract	AT	Region	England
% of FP17s for the same patient ID Re-attending within 3 months - Children	27	1,111	2.4%	9.5%	12.3%	11.8%
% of FP17s for the same patient ID Re-attending within 3 months - Adults	142	5,282	2.7%	13.7%	15.9%	15.7%
% of FP17s for the same patient ID Re-attending between 3 & 9 months - Children	9	1,111	0.8%	60.7%	60.2%	58.9%
% of FP17s for the same patient ID Re-attending between 3 & 9 months - Adults	53	5,282	1.0%	54.1%	53.0%	50.8%
% of FP17s for Band 1 Urgent Courses	3,354	3,379	99.3%	7.5%	9.1%	9.1%
% of FP17s Relating to Free Repair or Replacements	0	3,379	0.0%	1.2%	1.0%	0.8%
% of FP17s Relating to Continuations	0	3,379	0.0%	1.1%	1.0%	0.9%
% of Patients satisfied with the dentistry they have received	0	0	N/A	94.4%	93.2%	92.5%
% of Patients satisfied with the time they had to wait for an appointment	0	0	N/A	86.1%	88.1%	87.0%

^{*} This is based on patients treated on this contract for their most recent course of treatment.



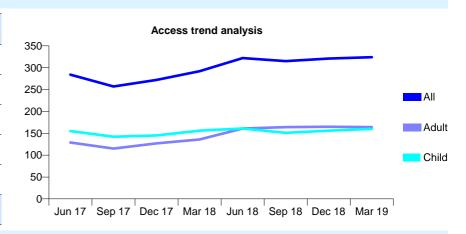
Q51 - Vital Signs At a Glance Contract Report for 181196/0014 - Year end March 2019

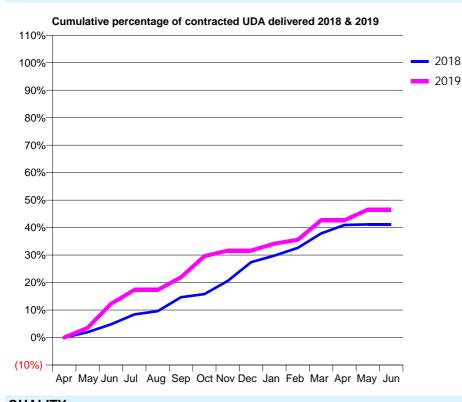
Name or company name	Rotherham NHS Foundation Trust
Contract type name	PDS Contract
Purpose of contract	General
Contract start date	01/04/2011
Contract end date	30/09/2023

18/19 Contracted general activity (UDA)	1,500
Carry forward general activity (UDA)	0
18/19 Contracted orthodontic activity (UOA)	0
Carry forward orthodontic activity (UOA)	0
Baseline contract value	£243,914.75

ACCESS*

Patients seen in 24 months	Total	Change since previous quarter
Quarter ending March 2018	292	
Quarter ending June 2018	322	1
Quarter ending September 2018	315	1
Quarter ending December 2018	321	\rightarrow
Quarter ending March 2019	324	\rightarrow
Variance since March 2018	11.0%	↑





Adjusted Scheduled Activity (UDA)			
2018	2019		
0	0		
29	53		
72	184		
126	260		
144	260		
220	329		
237	444		
309	475		
412	475		
447	513		
489	534		
568	640		
614	640		
617	699		
617	699		
	2018 0 29 72 126 144 220 237 309 412 447 489 568 614 617		

QUALITY						
	Quantity	Base Number	Contract	AT	Region	England
% of FP17s for the same patient ID Re-attending within 3 months - Children	25	267	9.4%	9.5%	12.3%	11.8%
% of FP17s for the same patient ID Re-attending within 3 months - Adults	17	218	7.8%	13.7%	15.9%	15.7%
% of FP17s for the same patient ID Re-attending between 3 & 9 months - Children	125	267	46.8%	60.7%	60.2%	58.9%
% of FP17s for the same patient ID Re-attending between 3 & 9 months - Adults	117	218	53.7%	54.1%	53.0%	50.8%
% of FP17s for Band 1 Urgent Courses	34	502	6.8%	7.5%	9.1%	9.1%
% of FP17s Relating to Free Repair or Replacements	2	502	0.4%	1.2%	1.0%	0.8%
% of FP17s Relating to Continuations	0	502	0.0%	1.1%	1.0%	0.9%
% of Patients satisfied with the dentistry they have received	0	0	N/A	94.4%	93.2%	92.5%
% of Patients satisfied with the time they had to wait for an appointment	0	0	N/A	86.1%	88.1%	87.0%

^{*} This is based on patients treated on this contract for their most recent course of treatment.



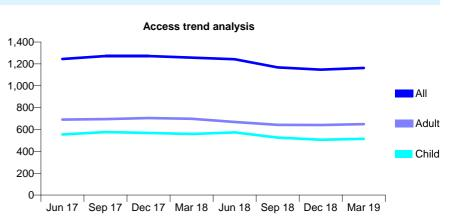
Q51 - Vital Signs At a Glance Contract Report for 181196/0015 - Year end March 2019

Name or company name	Rotherham NHS Foundation Trust
Contract type name	PDS Contract
Purpose of contract	General
Contract start date	01/04/2011
Contract end date	30/09/2023

18/19 Contracted general activity (UDA)	2,500
Carry forward general activity (UDA)	0
18/19 Contracted orthodontic activity (UOA)	0
Carry forward orthodontic activity (UOA)	0
Baseline contract value	£747,198.89

ACCESS*

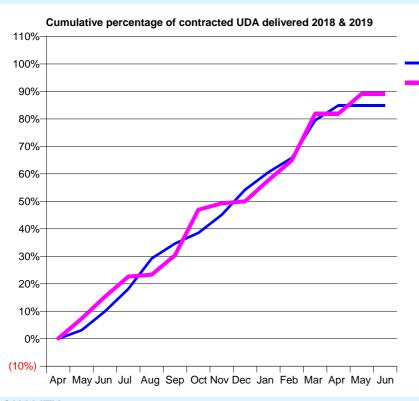




2018

2019

ACTIVITY



Adjusted Scheduled Activity (UDA)				
Month	2018	2019		
April	0	3		
May	78	183		
June	248	383		
July	453	565		
August	730	583		
September	866	759		
October	963	1,173		
November	1,127	1,232		
December	1,356	1,250		
January	1,514	1,443		
February	1,645	1,622		
March	1,986	2,048		
April	2,123	2,048		
May	2,123	2,230		
June	2,123	2,230		

QUALITY

	Quantity	Base Number	Contract	AT	Region	England
% of FP17s for the same patient ID Re-attending within 3 months - Children	78	851	9.2%	9.5%	12.3%	11.8%
% of FP17s for the same patient ID Re-attending within 3 months - Adults	53	685	7.7%	13.7%	15.9%	15.7%
% of FP17s for the same patient ID Re-attending between 3 & 9 months - Children	356	851	41.8%	60.7%	60.2%	58.9%
% of FP17s for the same patient ID Re-attending between 3 & 9 months - Adults	214	685	31.2%	54.1%	53.0%	50.8%
% of FP17s for Band 1 Urgent Courses	92	1,439	6.4%	7.5%	9.1%	9.1%
% of FP17s Relating to Free Repair or Replacements	0	1,439	0.0%	1.2%	1.0%	0.8%
% of FP17s Relating to Continuations	1	1,439	0.1%	1.1%	1.0%	0.9%
% of Patients satisfied with the dentistry they have received	0	0	N/A	94.4%	93.2%	92.5%
% of Patients satisfied with the time they had to wait for an appointment	0	0	N/A	86.1%	88.1%	87.0%

^{*} This is based on patients treated on this contract for their most recent course of treatment.



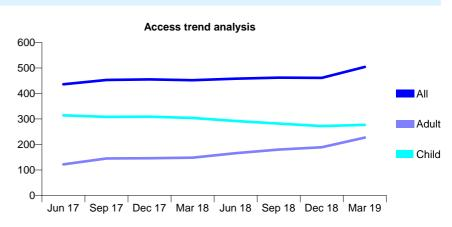
Q51 - Vital Signs At a Glance Contract Report for 181196/0016 - Year end March 2019

Name or company name	Rotherham NHS Foundation Trust
Contract type name	PDS Contract
Purpose of contract	General
Contract start date	01/04/2011
Contract end date	30/09/2023

18/19 Contracted general activity (UDA)	1,200
Carry forward general activity (UDA)	0
18/19 Contracted orthodontic activity (UOA)	0
Carry forward orthodontic activity (UOA)	0
Baseline contract value	£281,286.09

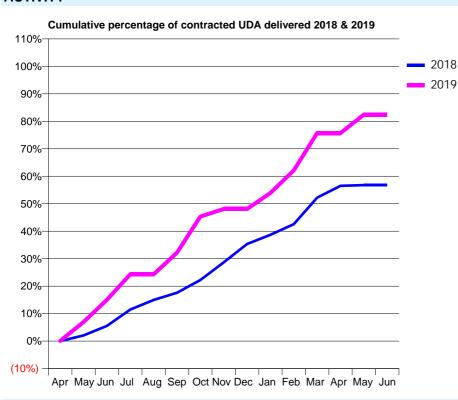
ACCESS*

Patients seen in 24 months	Total	Change since previous quarter
Quarter ending March 2018	452	
Quarter ending June 2018	458	\rightarrow
Quarter ending September 2018	462	\rightarrow
Quarter ending December 2018	461	\rightarrow
Quarter ending March 2019	504	1
Variance since March 2018	11.5%	1



2018

ACTIVITY



	Adjusted Scheduled Activi	ty (UDA)
Month	2018	2019
April	0	1
May	25	84
June	66	181
July	138	292
August	180	292
September	211	386
October	267	544
November	344	577
December	424	577
January	464	647
February	511	746
March	627	908
April	678	908
May	681	989
June	681	989

QUALITY

	Quantity	Base Number	Contract	AT	Region	England
% of FP17s for the same patient ID Re-attending within 3 months - Children	23	371	6.2%	9.5%	12.3%	11.8%
% of FP17s for the same patient ID Re-attending within 3 months - Adults	22	260	8.5%	13.7%	15.9%	15.7%
% of FP17s for the same patient ID Re-attending between 3 & 9 months - Children	126	371	34.0%	60.7%	60.2%	58.9%
% of FP17s for the same patient ID Re-attending between 3 & 9 months - Adults	62	260	23.8%	54.1%	53.0%	50.8%
% of FP17s for Band 1 Urgent Courses	64	656	9.8%	7.5%	9.1%	9.1%
% of FP17s Relating to Free Repair or Replacements	0	656	0.0%	1.2%	1.0%	0.8%
% of FP17s Relating to Continuations	0	656	0.0%	1.1%	1.0%	0.9%
% of Patients satisfied with the dentistry they have received	0	0	N/A	94.4%	93.2%	92.5%
% of Patients satisfied with the time they had to wait for an appointment	0	0	N/A	86.1%	88.1%	87.0%

^{*} This is based on patients treated on this contract for their most recent course of treatment.



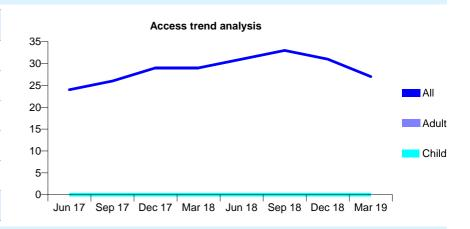
Q51 - Vital Signs At a Glance Contract Report for 181196/0017 - Year end March 2019

Name or company name	Rotherham NHS Foundation Trust
Contract type name	PDS Contract
Purpose of contract	General
Contract start date	01/04/2011
Contract end date	30/09/2023

18/19 Contracted general activity (UDA)	100
Carry forward general activity (UDA)	0
18/19 Contracted orthodontic activity (UOA)	0
Carry forward orthodontic activity (UOA)	0
Baseline contract value	£2,597.41

ACCESS*

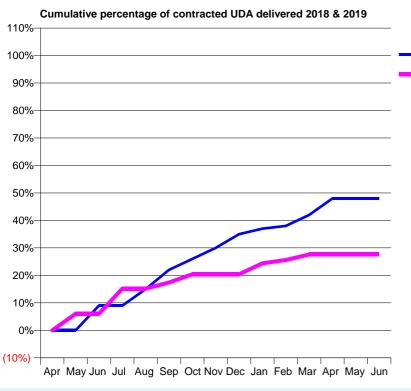
Patients seen in 24 months	Total	Change since previous quarter
Quarter ending March 2018	29	
Quarter ending June 2018	31	1
Quarter ending September 2018	33	1
Quarter ending December 2018	31	1
Quarter ending March 2019	27	1
Variance since March 2018	(6.9%)	1



2018

2019

ACTIVITY



	Adjusted Scheduled Act	ivity (UDA)
Month	2018	2019
April	0	0
May	0	6
June	9	6
July	9	15
August	15	15
September	22	17
October	26	20
November	30	20
December	35	20
January	37	24
February	38	26
March	42	28
April	48	28
May	48	28
June	48	28

	Quantity	Base Number	Contract	AT	Region	England
% of FP17s for the same patient ID Re-attending within 3 months - Children	0	0	N/A	9.5%	12.3%	11.8%
% of FP17s for the same patient ID Re-attending within 3 months - Adults	1	28	3.6%	13.7%	15.9%	15.7%
% of FP17s for the same patient ID Re-attending between 3 & 9 months - Children	0	0	N/A	60.7%	60.2%	58.9%
% of FP17s for the same patient ID Re-attending between 3 & 9 months - Adults	9	28	32.1%	54.1%	53.0%	50.8%
% of FP17s for Band 1 Urgent Courses	3	24	12.5%	7.5%	9.1%	9.1%
% of FP17s Relating to Free Repair or Replacements	0	24	0.0%	1.2%	1.0%	0.8%
% of FP17s Relating to Continuations	0	24	0.0%	1.1%	1.0%	0.9%
% of Patients satisfied with the dentistry they have received	0	0	N/A	94.4%	93.2%	92.5%
% of Patients satisfied with the time they had to wait for an appointment	0	0	N/A	86.1%	88.1%	87.0%

^{*} This is based on patients treated on this contract for their most recent course of treatment.



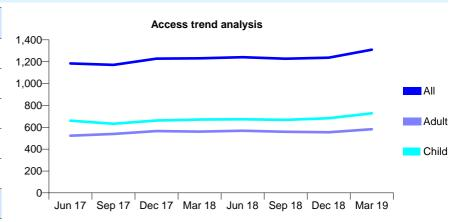
Q51 - Vital Signs At a Glance Contract Report for 181196/0018 - Year end March 2019

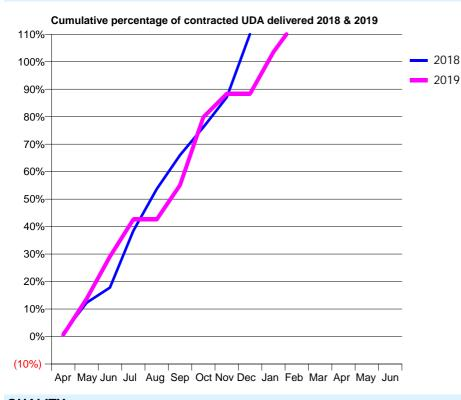
Name or company name	Rotherham NHS Foundation Trust
Contract type name	PDS Contract
Purpose of contract	General
Contract start date	01/04/2011
Contract end date	30/09/2023

18/19 Contracted general activity (UDA)	2,000
Carry forward general activity (UDA)	0
18/19 Contracted orthodontic activity (UOA)	0
Carry forward orthodontic activity (UOA)	0
Baseline contract value	£591,831.97

ACCESS*







	Adjusted Scheduled Activ	ity (UDA)
Month	2018	2019
April	24	12
May	246	275
June	356	582
July	769	852
August	1,073	852
September	1,320	1,102
October	1,523	1,597
November	1,741	1,767
December	2,203	1,767
January	2,317	2,070
February	2,459	2,302
March	2,924	2,927
April	3,017	2,927
May	3,019	3,177
June	3,019	3,177

QUALITY						
	Quantity	Base Number	Contract	AT	Region	England
% of FP17s for the same patient ID Re-attending within 3 months - Children	54	1,132	4.8%	9.5%	12.3%	11.8%
% of FP17s for the same patient ID Re-attending within 3 months - Adults	96	734	13.1%	13.7%	15.9%	15.7%
% of FP17s for the same patient ID Re-attending between 3 & 9 months - Children	537	1,132	47.4%	60.7%	60.2%	58.9%
% of FP17s for the same patient ID Re-attending between 3 & 9 months - Adults	434	734	59.1%	54.1%	53.0%	50.8%
% of FP17s for Band 1 Urgent Courses	32	1,859	1.7%	7.5%	9.1%	9.1%
% of FP17s Relating to Free Repair or Replacements	0	1,859	0.0%	1.2%	1.0%	0.8%
% of FP17s Relating to Continuations	3	1,859	0.2%	1.1%	1.0%	0.9%
% of Patients satisfied with the dentistry they have received	0	0	N/A	94.4%	93.2%	92.5%
% of Patients satisfied with the time they had to wait for an appointment	0	0	N/A	86.1%	88.1%	87.0%

^{*} This is based on patients treated on this contract for their most recent course of treatment.



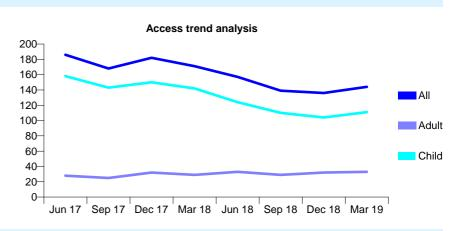
Q51 - Vital Signs At a Glance Contract Report for 181196/0019 - Year end March 2019

Name or company name	Rotherham NHS Foundation Trust
Contract type name	PDS Contract
Purpose of contract	General
Contract start date	01/04/2011
Contract end date	30/09/2023

18/19 Contracted general activity (UDA)	350
Carry forward general activity (UDA)	0
18/19 Contracted orthodontic activity (UOA)	0
Carry forward orthodontic activity (UOA)	0
Baseline contract value	£103,570.60

ACCESS*

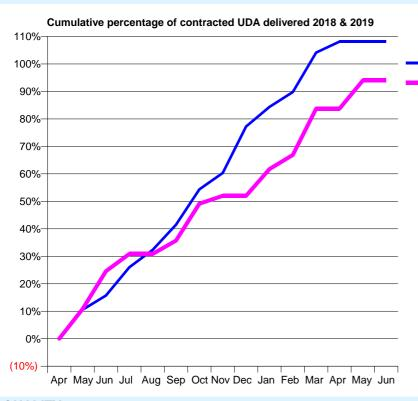
Patients seen in 24 months	Total	Change since previous quarter
Quarter ending March 2018	171	
Quarter ending June 2018	157	1
Quarter ending September 2018	139	1
Quarter ending December 2018	136	
Quarter ending March 2019	144	1
Variance since March 2018	(15.8%)	1



2018

2019

ACTIVITY



	Adjusted Scheduled Activi	ty (UDA)
Month	2018	2019
April	0	0
May	37	38
June	55	86
July	91	108
August	113	108
September	145	125
October	190	172
November	211	182
December	270	182
January	295	216
February	314	234
March	364	293
April	378	293
May	378	329
June	378	329

	Quantity	Base Number	Contract	AT	Region	England
% of FP17s for the same patient ID Re-attending within 3 months - Children	5	156	3.2%	9.5%	12.3%	11.8%
% of FP17s for the same patient ID Re-attending within 3 months - Adults	4	38	10.5%	13.7%	15.9%	15.7%
% of FP17s for the same patient ID Re-attending between 3 & 9 months - Children	67	156	42.9%	60.7%	60.2%	58.9%
% of FP17s for the same patient ID Re-attending between 3 & 9 months - Adults	22	38	57.9%	54.1%	53.0%	50.8%
% of FP17s for Band 1 Urgent Courses	0	206	0.0%	7.5%	9.1%	9.1%
% of FP17s Relating to Free Repair or Replacements	0	206	0.0%	1.2%	1.0%	0.8%
% of FP17s Relating to Continuations	0	206	0.0%	1.1%	1.0%	0.9%
% of Patients satisfied with the dentistry they have received	0	0	N/A	94.4%	93.2%	92.5%
% of Patients satisfied with the time they had to wait for an appointment	0	0	N/A	86.1%	88.1%	87.0%

^{*} This is based on patients treated on this contract for their most recent course of treatment.



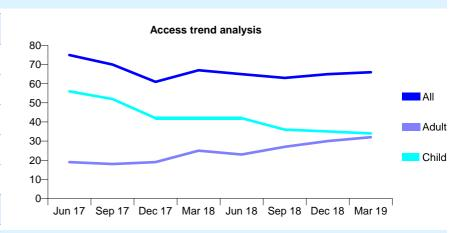
Q51 - Vital Signs At a Glance Contract Report for 181196/0020 - Year end March 2019

Name or company name	Rotherham NHS Foundation Trust
Contract type name	PDS Contract
Purpose of contract	General
Contract start date	01/04/2011
Contract end date	30/09/2023

18/19 Contracted general activity (UDA)	150
Carry forward general activity (UDA)	0
18/19 Contracted orthodontic activity (UOA)	0
Carry forward orthodontic activity (UOA)	0
Baseline contract value	£44.387.41

ACCESS*

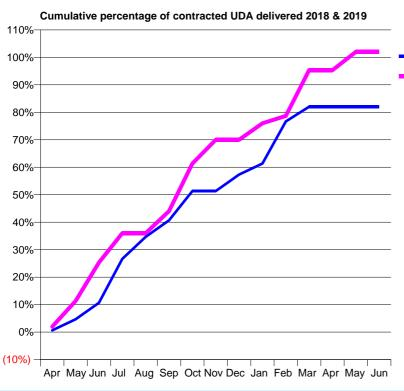
Patients seen in 24 months	Total	Change since previous quarter
Quarter ending March 2018	67	
Quarter ending June 2018	65	1
Quarter ending September 2018	63	1
Quarter ending December 2018	65	1
Quarter ending March 2019	66	\rightarrow
Variance since March 2018	(1.5%)	1



2018

2019

ACTIVITY



Adjusted Scheduled Activity (UDA)			
Month	2018	2019	
April	1	3	
May	7	17	
June	16	38	
July	40	54	
August	52	54	
September	61	66	
October	77	92	
November	77	105	
December	86	105	
January	92	114	
February	115	118	
March	123	143	
April	123	143	
May	123	153	
June	123	153	

46.1						
	Quantity	Base Number	Contract	AT	Region	England
% of FP17s for the same patient ID Re-attending within 3 months - Children	2	49	4.1%	9.5%	12.3%	11.8%
% of FP17s for the same patient ID Re-attending within 3 months - Adults	3	43	7.0%	13.7%	15.9%	15.7%
% of FP17s for the same patient ID Re-attending between 3 & 9 months - Children	9	49	18.4%	60.7%	60.2%	58.9%
% of FP17s for the same patient ID Re-attending between 3 & 9 months - Adults	15	43	34.9%	54.1%	53.0%	50.8%
% of FP17s for Band 1 Urgent Courses	0	100	0.0%	7.5%	9.1%	9.1%
% of FP17s Relating to Free Repair or Replacements	0	100	0.0%	1.2%	1.0%	0.8%
% of FP17s Relating to Continuations	0	100	0.0%	1.1%	1.0%	0.9%
% of Patients satisfied with the dentistry they have received	0	0	N/A	94.4%	93.2%	92.5%
% of Patients satisfied with the time they had to wait for an appointment	0	0	N/A	86.1%	88.1%	87.0%

^{*} This is based on patients treated on this contract for their most recent course of treatment.

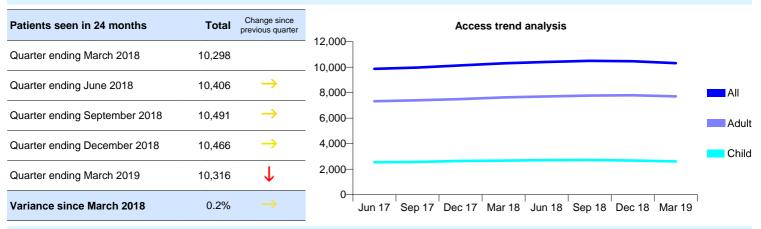


Q51 - Vital Signs At a Glance Contract Report for 181943/0001 - Year end March 2019

Name or company name	Brinsworth Lane Dental Care
Contract type name	GDS Contract
Purpose of contract	General
Contract start date	03/05/2011
Contract end date	

18/19 Contracted general activity (UDA)	25,564
Carry forward general activity (UDA)	47
18/19 Contracted orthodontic activity (UOA)	0
Carry forward orthodontic activity (UOA)	0
Baseline contract value	£829,146.20

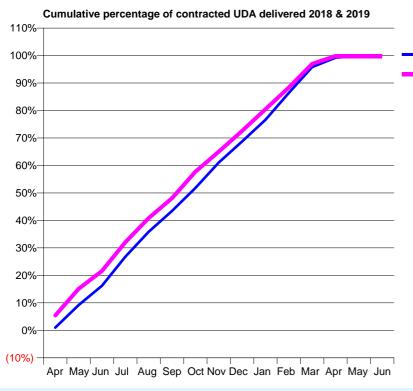
ACCESS*



2018

2019

ACTIVITY



	ivity (UDA)	
Month	2018	2019
April	250	1,383
May	2,345	3,859
June	4,146	5,524
July	6,847	8,191
August	9,175	10,446
September	11,102	12,298
October	13,239	14,747
November	15,604	16,623
December	17,564	18,550
January	19,585	20,565
February	22,090	22,592
March	24,487	24,784
April	25,364	25,519
May	25,517	25,519
June	25,517	25,519

	Quantity	Base Number	Contract	AT	Region	England
% of FP17s for the same patient ID Re-attending within 3 months - Children	195	3,595	5.4%	9.5%	12.3%	11.8%
% of FP17s for the same patient ID Re-attending within 3 months - Adults	962	9,701	9.9%	13.7%	15.9%	15.7%
% of FP17s for the same patient ID Re-attending between 3 & 9 months - Children	2,117	3,595	58.9%	60.7%	60.2%	58.9%
% of FP17s for the same patient ID Re-attending between 3 & 9 months - Adults	4,890	9,701	50.4%	54.1%	53.0%	50.8%
% of FP17s for Band 1 Urgent Courses	512	13,216	3.9%	7.5%	9.1%	9.1%
% of FP17s Relating to Free Repair or Replacements	123	13,216	0.9%	1.2%	1.0%	0.8%
% of FP17s Relating to Continuations	273	13,216	2.1%	1.1%	1.0%	0.9%
% of Patients satisfied with the dentistry they have received	4	4	N/A	94.4%	93.2%	92.5%
% of Patients satisfied with the time they had to wait for an appointment	3	4	N/A	86.1%	88.1%	87.0%

^{*} This is based on patients treated on this contract for their most recent course of treatment.



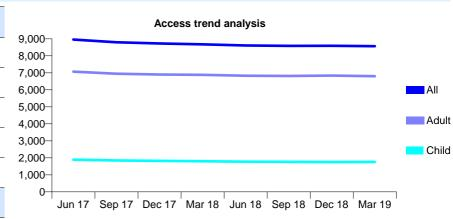
Q51 - Vital Signs At a Glance Contract Report for 182370/0001 - Year end March 2019

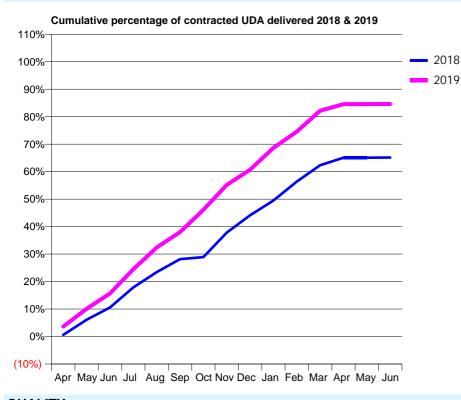
Name or company name	Dental Directions
Contract type name	GDS Contract
Purpose of contract	General
Contract start date	01/04/2006
Contract end date	

18/19 Contracted general activity (UDA)	24,415
Carry forward general activity (UDA)	0
18/19 Contracted orthodontic activity (UOA)	0
Carry forward orthodontic activity (UOA)	0
Baseline contract value	£798,085.02

ACCESS*

Patients seen in 24 months	Total	Change since previous quarter
Quarter ending March 2018	8,678	
Quarter ending June 2018	8,608	\rightarrow
Quarter ending September 2018	8,587	\rightarrow
Quarter ending December 2018	8,591	\rightarrow
Quarter ending March 2019	8,566	\rightarrow
Variance since March 2018	(1.3%)	Ţ





Adjusted Scheduled Activity (UE				
Month	2018	2019		
April	164	883		
May	1,665	2,467		
June	2,882	3,824		
July	4,876	5,975		
August	6,396	7,910		
September	7,680	9,275		
October	7,892	11,259		
November	10,324	13,468		
December	12,038	14,822		
January	13,512	16,764		
February	15,400	18,205		
March	17,011	20,065		
April	17,762	20,645		
May	17,761	20,651		
June	17,774	20,657		

QUALITY						
	Quantity	Base Number	Contract	AT	Region	England
% of FP17s for the same patient ID Re-attending within 3 months - Children	130	2,728	4.8%	9.5%	12.3%	11.8%
% of FP17s for the same patient ID Re-attending within 3 months - Adults	947	9,957	9.5%	13.7%	15.9%	15.7%
% of FP17s for the same patient ID Re-attending between 3 $&9$ months - Children	1,696	2,728	62.2%	60.7%	60.2%	58.9%
% of FP17s for the same patient ID Re-attending between 3 & 9 months - Adults	5,621	9,957	56.5%	54.1%	53.0%	50.8%
% of FP17s for Band 1 Urgent Courses	709	12,068	5.9%	7.5%	9.1%	9.1%
% of FP17s Relating to Free Repair or Replacements	77	12,068	0.6%	1.2%	1.0%	0.8%
% of FP17s Relating to Continuations	7	12,068	0.1%	1.1%	1.0%	0.9%
% of Patients satisfied with the dentistry they have received	7	7	N/A	94.4%	93.2%	92.5%
% of Patients satisfied with the time they had to wait for an appointment	6	7	N/A	86.1%	88.1%	87.0%

^{*} This is based on patients treated on this contract for their most recent course of treatment.

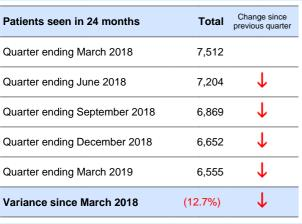


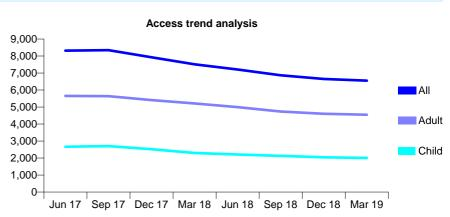
Q51 - Vital Signs At a Glance Contract Report for 182370/0002 - Year end March 2019

Name or company name	Dental Directions
Contract type name	GDS Contract
Purpose of contract	General
Contract start date	01/04/2006
Contract end date	

18/19 Contracted general activity (UDA)	20,670
Carry forward general activity (UDA)	-356
18/19 Contracted orthodontic activity (UOA)	0
Carry forward orthodontic activity (UOA)	0
Baseline contract value	£675,071.37

ACCESS*

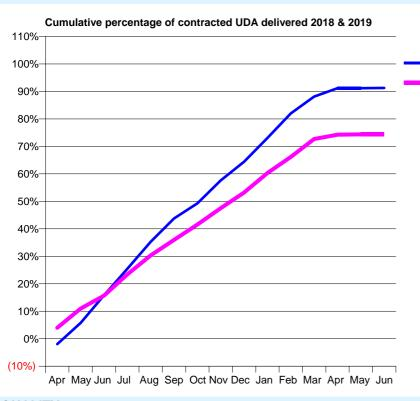




2018

2019

ACTIVITY



Adjusted Scheduled Activity (UD				
Month	2018	2019		
April	-353	819		
May	1,024	2,266		
June	2,809	3,237		
July	4,525	4,840		
August	6,275	6,266		
September	7,786	7,432		
October	8,760	8,587		
November	10,249	9,820		
December	11,453	10,994		
January	12,994	12,460		
February	14,586	13,673		
March	15,671	15,023		
April	16,215	15,345		
May	16,215	15,373		
June	16,234	15,371		

QUALITY

QO/LETT						
	Quantity	Base Number	Contract	AT	Region	England
% of FP17s for the same patient ID Re-attending within 3 months - Children	156	2,987	5.2%	9.5%	12.3%	11.8%
% of FP17s for the same patient ID Re-attending within 3 months - Adults	552	6,082	9.1%	13.7%	15.9%	15.7%
% of FP17s for the same patient ID Re-attending between 3 & 9 months - Children	1,893	2,987	63.4%	60.7%	60.2%	58.9%
% of FP17s for the same patient ID Re-attending between 3 & 9 months - Adults	3,604	6,082	59.3%	54.1%	53.0%	50.8%
% of FP17s for Band 1 Urgent Courses	386	7,487	5.2%	7.5%	9.1%	9.1%
% of FP17s Relating to Free Repair or Replacements	92	7,487	1.2%	1.2%	1.0%	0.8%
% of FP17s Relating to Continuations	28	7,487	0.4%	1.1%	1.0%	0.9%
% of Patients satisfied with the dentistry they have received	2	3	N/A	94.4%	93.2%	92.5%
% of Patients satisfied with the time they had to wait for an appointment	3	3	N/A	86.1%	88.1%	87.0%

^{*} This is based on patients treated on this contract for their most recent course of treatment.

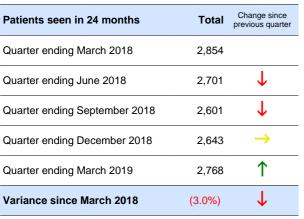


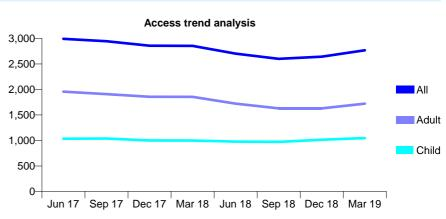
Q51 - Vital Signs At a Glance Contract Report for 186961/0001 - Year end March 2019

Name or company name	Dalton Care Contract Limited Partnership
Contract type name	GDS Contract
Purpose of contract	General
Contract start date	01/09/2010
Contract end date	

18/19 Contracted general activity (UDA)	8,000
Carry forward general activity (UDA)	300
18/19 Contracted orthodontic activity (UOA)	0
Carry forward orthodontic activity (UOA)	0
Baseline contract value	£257,906.83

ACCESS*

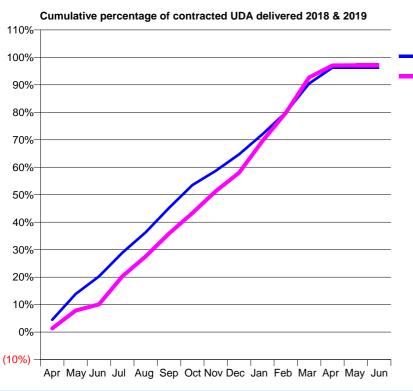




2018

2019

ACTIVITY



Adjusted Scheduled Activ	ity (UDA)
2018	2019
359	109
1,111	628
1,620	809
2,311	1,621
2,907	2,207
3,614	2,871
4,282	3,466
4,695	4,106
5,177	4,640
5,762	5,562
6,394	6,384
7,237	7,416
7,700	7,765
7,700	7,768
7,700	7,768
	2018 359 1,111 1,620 2,311 2,907 3,614 4,282 4,695 5,177 5,762 6,394 7,237 7,700 7,700

QUALITY

40.1E.1						
	Quantity	Base Number	Contract	AT	Region	England
% of FP17s for the same patient ID Re-attending within 3 months - Children	105	1,838	5.7%	9.5%	12.3%	11.8%
% of FP17s for the same patient ID Re-attending within 3 months - Adults	208	2,100	9.9%	13.7%	15.9%	15.7%
% of FP17s for the same patient ID Re-attending between 3 & 9 months - Children	1,135	1,838	61.8%	60.7%	60.2%	58.9%
% of FP17s for the same patient ID Re-attending between 3 & 9 months - Adults	1,002	2,100	47.7%	54.1%	53.0%	50.8%
% of FP17s for Band 1 Urgent Courses	87	3,901	2.2%	7.5%	9.1%	9.1%
% of FP17s Relating to Free Repair or Replacements	2	3,901	0.1%	1.2%	1.0%	0.8%
% of FP17s Relating to Continuations	58	3,901	1.5%	1.1%	1.0%	0.9%
% of Patients satisfied with the dentistry they have received	1	1	N/A	94.4%	93.2%	92.5%
% of Patients satisfied with the time they had to wait for an appointment	1	1	N/A	86.1%	88.1%	87.0%

^{*} This is based on patients treated on this contract for their most recent course of treatment.

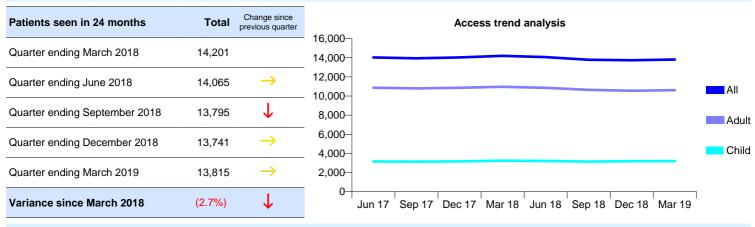


Q51 - Vital Signs At a Glance Contract Report for 190888/0002 - Year end March 2019

Name or company name	Retford Dental Care
Contract type name	GDS Contract
Purpose of contract	General
Contract start date	01/04/2012
Contract end date	

18/19 Contracted general activity (UDA)	35,365
Carry forward general activity (UDA)	0
18/19 Contracted orthodontic activity (UOA)	0
Carry forward orthodontic activity (UOA)	0
Baseline contract value	£1,036,976.49

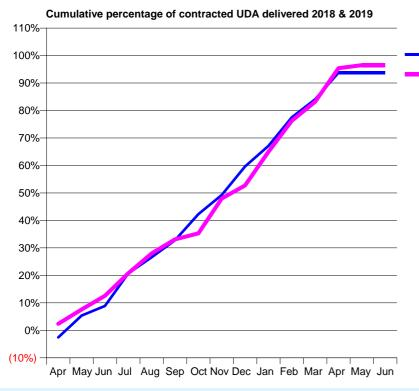
ACCESS*



2018

2019

ACTIVITY



Adjusted Scheduled Activity (UDA)				
Month	2018	2019		
April	-919	845		
May	1,902	2,686		
June	3,140	4,437		
July	7,329	7,353		
August	9,408	9,899		
September	11,592	11,704		
October	14,942	12,479		
November	17,421	16,969		
December	21,094	18,644		
January	23,733	22,974		
February	27,413	26,966		
March	29,732	29,410		
April	33,153	33,729		
May	33,156	34,128		
June	33,156	34,128		

	Quantity	Base Number	Contract	AT	Region	England
% of FP17s for the same patient ID Re-attending within 3 months - Children	180	4,333	4.2%	9.5%	12.3%	11.8%
% of FP17s for the same patient ID Re-attending within 3 months - Adults	1,653	14,003	11.8%	13.7%	15.9%	15.7%
% of FP17s for the same patient ID Re-attending between 3 & 9 months - Children	2,601	4,333	60.0%	60.7%	60.2%	58.9%
% of FP17s for the same patient ID Re-attending between 3 & 9 months - Adults	7,236	14,003	51.7%	54.1%	53.0%	50.8%
% of FP17s for Band 1 Urgent Courses	1,438	17,583	8.2%	7.5%	9.1%	9.1%
% of FP17s Relating to Free Repair or Replacements	348	17,583	2.0%	1.2%	1.0%	0.8%
% of FP17s Relating to Continuations	129	17,583	0.7%	1.1%	1.0%	0.9%
% of Patients satisfied with the dentistry they have received	11	11	100.0%	94.4%	93.2%	92.5%
% of Patients satisfied with the time they had to wait for an appointment	10	11	90.9%	86.1%	88.1%	87.0%

^{*} This is based on patients treated on this contract for their most recent course of treatment.

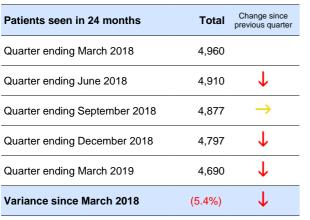


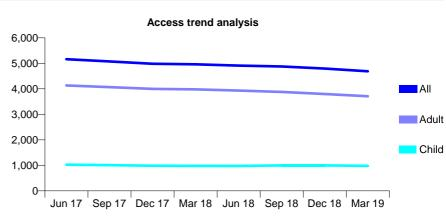
Q51 - Vital Signs At a Glance Contract Report for 191000/0001 - Year end March 2019

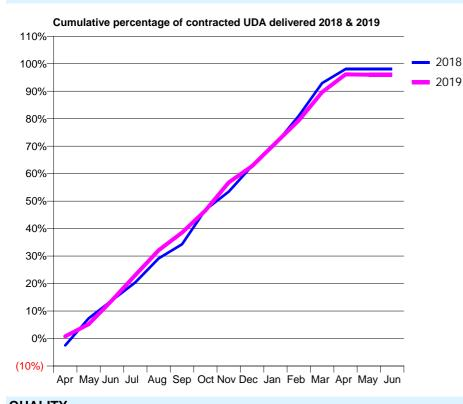
Name or company name	Warren House Dental Practice
Contract type name	GDS Contract
Purpose of contract	General
Contract start date	01/05/2013
Contract end date	

18/19 Contracted general activity (UDA)	19,974
Carry forward general activity (UDA)	394
18/19 Contracted orthodontic activity (UOA)	0
Carry forward orthodontic activity (UOA)	0
Baseline contract value	£569,493.82

ACCESS*







	Adjusted Scheduled Acti	ivity (UDA)
Month	2018	2019
April	-502	163
May	1,462	1,040
June	2,774	2,773
July	4,077	4,610
August	5,831	6,422
September	6,851	7,701
October	9,354	9,304
November	10,677	11,343
December	12,551	12,533
January	14,128	14,203
February	16,190	15,850
March	18,561	17,906
April	19,582	19,199
May	19,580	19,175
June	19,580	19,175

QUALITY						
	Quantity	Base Number	Contract	AT	Region	England
% of FP17s for the same patient ID Re-attending within 3 months - Children	234	1,746	13.4%	9.5%	12.3%	11.8%
% of FP17s for the same patient ID Re-attending within 3 months - Adults	1,006	5,548	18.1%	13.7%	15.9%	15.7%
% of FP17s for the same patient ID Re-attending between 3 & 9 months - Children	1,105	1,746	63.3%	60.7%	60.2%	58.9%
% of FP17s for the same patient ID Re-attending between 3 & 9 months - Adults	3,187	5,548	57.4%	54.1%	53.0%	50.8%
% of FP17s for Band 1 Urgent Courses	650	7,264	8.9%	7.5%	9.1%	9.1%
% of FP17s Relating to Free Repair or Replacements	137	7,264	1.9%	1.2%	1.0%	0.8%
% of FP17s Relating to Continuations	52	7,264	0.7%	1.1%	1.0%	0.9%
% of Patients satisfied with the dentistry they have received	4	4	N/A	94.4%	93.2%	92.5%
% of Patients satisfied with the time they had to wait for an appointment	3	4	N/A	86.1%	88.1%	87.0%

^{*} This is based on patients treated on this contract for their most recent course of treatment.



All

Adult

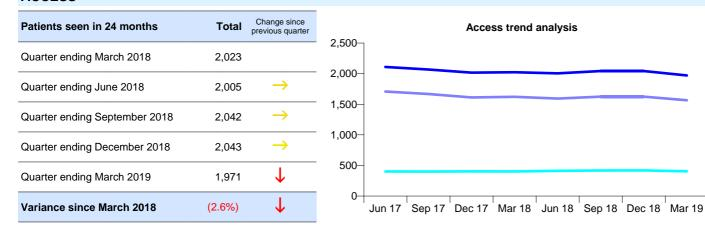
Child

Q51 - Vital Signs At a Glance Contract Report for 192643/0001 - Year end March 2019

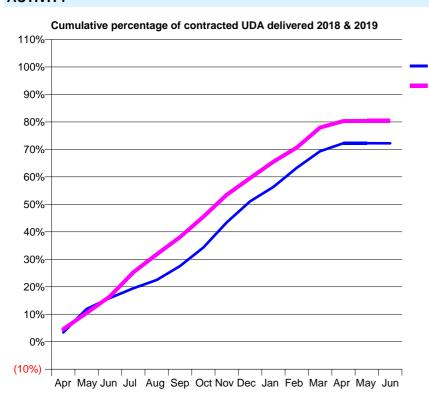
Name or company name	Abbeydale Dental Care
Contract type name	GDS Contract
Purpose of contract	General
Contract start date	01/12/2013
Contract end date	

18/19 Contracted general activity (UDA)	6,699
Carry forward general activity (UDA)	0
18/19 Contracted orthodontic activity (UOA)	0
Carry forward orthodontic activity (UOA)	0
Baseline contract value	£225,888.01

ACCESS*



ACTIVITY



Adjusted Scheduled Activity (UDA)					
Month	2018	2019			
April	225	305			
May	798	702			
June	1,066	1,106			
July	1,303	1,694			
August	1,506	2,129			
September	1,845	2,551			
October	2,297	3,046			
November	2,909	3,584			
December	3,422	3,989			
January	3,774	4,389			
February	4,241	4,733			
March	4,644	5,223			
April	4,839	5,380			
May	4,839	5,381			
June	4,836	5,381			

QUALITY

	Quantity	Base Number	Contract	AT	Region	England
% of FP17s for the same patient ID Re-attending within 3 months - Children		738	10.4%	9.5%	12.3%	11.8%
% of FP17s for the same patient ID Re-attending within 3 months - Adults	406	2,300	17.7%	13.7%	15.9%	15.7%
% of FP17s for the same patient ID Re-attending between 3 & 9 months - Children	484	738	65.6%	60.7%	60.2%	58.9%
% of FP17s for the same patient ID Re-attending between 3 & 9 months - Adults	1,103	2,300	48.0%	54.1%	53.0%	50.8%
% of FP17s for Band 1 Urgent Courses	126	3,033	4.2%	7.5%	9.1%	9.1%
% of FP17s Relating to Free Repair or Replacements	65	3,033	2.1%	1.2%	1.0%	0.8%
% of FP17s Relating to Continuations	25	3,033	0.8%	1.1%	1.0%	0.9%
% of Patients satisfied with the dentistry they have received	1	1	N/A	94.4%	93.2%	92.5%
% of Patients satisfied with the time they had to wait for an appointment	1	1	N/A	86.1%	88.1%	87.0%

2018

2019

^{*} This is based on patients treated on this contract for their most recent course of treatment.



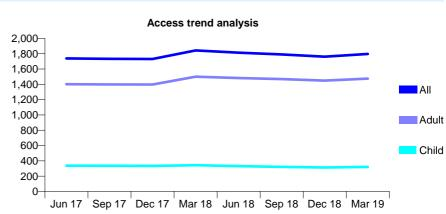
Q51 - Vital Signs At a Glance Contract Report for 193348/0001 - Year end March 2019

Name or company name	Devonshire Quarter Dental Practice
Contract type name	GDS Contract
Purpose of contract	General
Contract start date	01/03/2012
Contract end date	

18/19 Contracted general activity (UDA)	5,177
Carry forward general activity (UDA)	153
18/19 Contracted orthodontic activity (UOA)	0
Carry forward orthodontic activity (UOA)	0
Baseline contract value	£166,831.41

ACCESS*

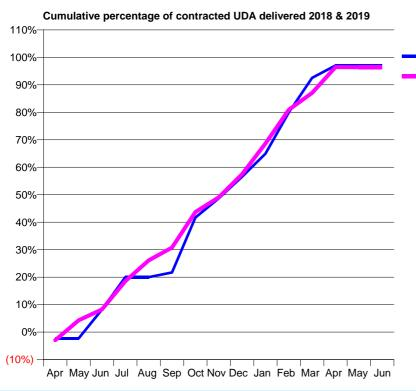
Patients seen in 24 months	Total	Change since previous quarter
Quarter ending March 2018	1,844	
Quarter ending June 2018	1,814	1
Quarter ending September 2018	1,791	1
Quarter ending December 2018	1,762	1
Quarter ending March 2019	1,797	\rightarrow
Variance since March 2018	(2.5%)	↓



2018

2019

ACTIVITY



	Adjusted Scheduled Activity (UDA)						
Month	2018	2019					
April	-120	-153					
May	-120	223					
June	423	428					
July	1,035	960					
August	1,035	1,353					
September	1,123	1,592					
October	2,159	2,261					
November	2,519	2,539					
December	2,928	2,975					
January	3,361	3,553					
February	4,138	4,189					
March	4,790	4,507					
April	5,024	4,993					
May	5,024	4,990					
June	5,024	4,990					

QUALITY

QO/LLITT						
	Quantity	Base Number	Contract	AT	Region	England
% of FP17s for the same patient ID Re-attending within 3 months - Children	98	655	15.0%	9.5%	12.3%	11.8%
% of FP17s for the same patient ID Re-attending within 3 months - Adults	376	2,503	15.0%	13.7%	15.9%	15.7%
% of FP17s for the same patient ID Re-attending between 3 & 9 months - Children	460	655	70.2%	60.7%	60.2%	58.9%
% of FP17s for the same patient ID Re-attending between 3 & 9 months - Adults	1,736	2,503	69.4%	54.1%	53.0%	50.8%
% of FP17s for Band 1 Urgent Courses	197	3,301	6.0%	7.5%	9.1%	9.1%
% of FP17s Relating to Free Repair or Replacements	38	3,301	1.2%	1.2%	1.0%	0.8%
% of FP17s Relating to Continuations	11	3,301	0.3%	1.1%	1.0%	0.9%
% of Patients satisfied with the dentistry they have received	1	1	N/A	94.4%	93.2%	92.5%
% of Patients satisfied with the time they had to wait for an appointment	1	1	N/A	86.1%	88.1%	87.0%

^{*} This is based on patients treated on this contract for their most recent course of treatment.

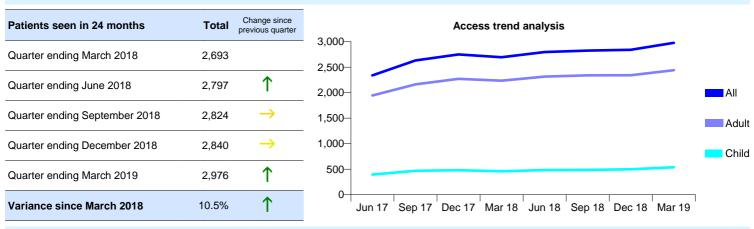


Q51 - Vital Signs At a Glance Contract Report for 194263/0001 - Year end March 2019

Name or company name	R M Denton Ltd
Contract type name	GDS Contract
Purpose of contract	General
Contract start date	01/01/2012
Contract end date	

18/19 Contracted general activity (UDA)	7,200
Carry forward general activity (UDA)	-132
18/19 Contracted orthodontic activity (UOA)	0
Carry forward orthodontic activity (UOA)	0
Baseline contract value	£209,567.42

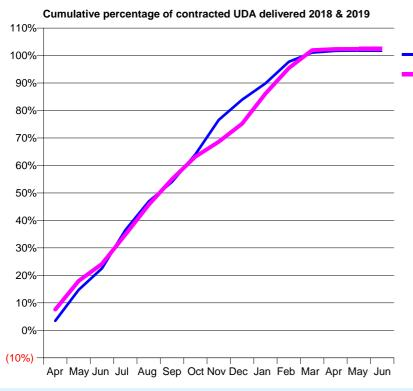
ACCESS*



2018

2019

ACTIVITY



Adjusted Scheduled Activity (UDA)					
Month	2018	2019			
April	249	544			
May	1,059	1,294			
June	1,623	1,742			
July	2,624	2,504			
August	3,375	3,290			
September	3,889	3,960			
October	4,609	4,548			
November	5,514	4,941			
December	6,041	5,412			
January	6,469	6,202			
February	7,035	6,870			
March	7,277	7,339			
April	7,323	7,369			
May	7,330	7,371			
June	7,332	7,371			

	Quantity	Base Number	Contract	AT	Region	England
% of FP17s for the same patient ID Re-attending within 3 months - Children	69	801	8.6%	9.5%	12.3%	11.8%
% of FP17s for the same patient ID Re-attending within 3 months - Adults	313	3,368	9.3%	13.7%	15.9%	15.7%
% of FP17s for the same patient ID Re-attending between 3 & 9 months - Children	410	801	51.2%	60.7%	60.2%	58.9%
% of FP17s for the same patient ID Re-attending between 3 & 9 months - Adults	1,665	3,368	49.4%	54.1%	53.0%	50.8%
% of FP17s for Band 1 Urgent Courses	139	3,975	3.5%	7.5%	9.1%	9.1%
% of FP17s Relating to Free Repair or Replacements	21	3,975	0.5%	1.2%	1.0%	0.8%
% of FP17s Relating to Continuations	30	3,975	0.8%	1.1%	1.0%	0.9%
% of Patients satisfied with the dentistry they have received	1	1	N/A	94.4%	93.2%	92.5%
% of Patients satisfied with the time they had to wait for an appointment	1	1	N/A	86.1%	88.1%	87.0%

^{*} This is based on patients treated on this contract for their most recent course of treatment.

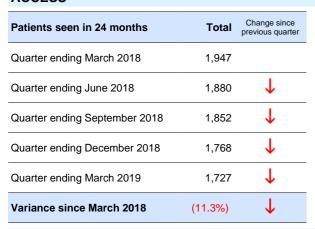


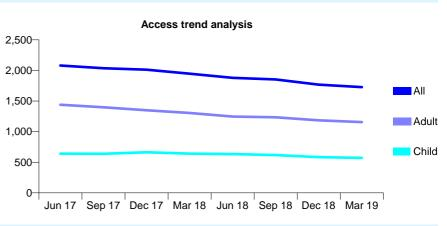
Q51 - Vital Signs At a Glance Contract Report for 196320/0001 - Year end March 2019

Name or company name	Adrian Vasile
Contract type name	GDS Contract
Purpose of contract	General
Contract start date	01/01/2011
Contract end date	

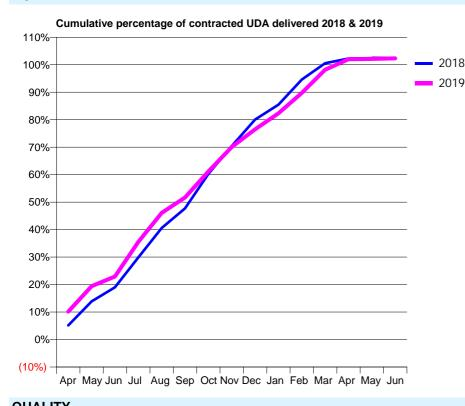
18/19 Contracted general activity (UDA)	7,284
Carry forward general activity (UDA)	-146
18/19 Contracted orthodontic activity (UOA)	0
Carry forward orthodontic activity (UOA)	0
Baseline contract value	£236,273.74

ACCESS*





ACTIVITY



	Adjusted Scheduled Activ	ity (UDA)
Month	2018	2019
April	374	739
May	1,011	1,413
June	1,384	1,671
July	2,175	2,587
August	2,957	3,358
September	3,477	3,765
October	4,390	4,453
November	5,129	5,103
December	5,831	5,570
January	6,225	5,996
February	6,890	6,538
March	7,324	7,151
April	7,447	7,431
May	7,456	7,437
June	7,456	7,453

QUALITY Quantity **Base Number** Contract ΑT Region **England** 9.5% % of FP17s for the same patient ID Re-attending within 3 months - Children 11.7% 12.3% 11.8% 114 976 15.7% % of FP17s for the same patient ID Re-attending within 3 months - Adults 214 1,756 12.2% 13.7% 15.9% % of FP17s for the same patient ID Re-attending between 3 $\&\,9$ months - Children 58.9% 596 976 61.1% 60.7% 60.2% 53.0% % of FP17s for the same patient ID Re-attending between 3 & 9 months - Adults 1,132 64.5% 54.1% 50.8% 1,756 % of FP17s for Band 1 Urgent Courses 89 2,799 3.2% 7.5% 9.1% 9.1% % of FP17s Relating to Free Repair or Replacements 1.2% 0.8% 12 2,799 0.4% 1.0% % of FP17s Relating to Continuations 1 2.799 0.0% 1.1% 1.0% 0.9% % of Patients satisfied with the dentistry they have received 2 2 N/A 94.4% 93.2% 92.5% % of Patients satisfied with the time they had to wait for an appointment N/A 86.1% 88.1% 87.0%

^{*} This is based on patients treated on this contract for their most recent course of treatment.



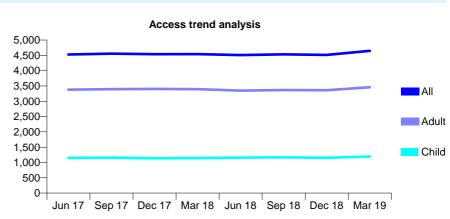
Q51 - Vital Signs At a Glance Contract Report for 196401/0001 - Year end March 2019

Name or company name	M Foster Dental Surgeon Ltd	
Contract type name	GDS Contract	
Purpose of contract	General	
Contract start date	01/12/2010	
Contract end date		

18/19 Contracted general activity (UDA)	13,258
Carry forward general activity (UDA)	89
18/19 Contracted orthodontic activity (UOA)	0
Carry forward orthodontic activity (UOA)	0
Baseline contract value	£362,380.80

ACCESS*

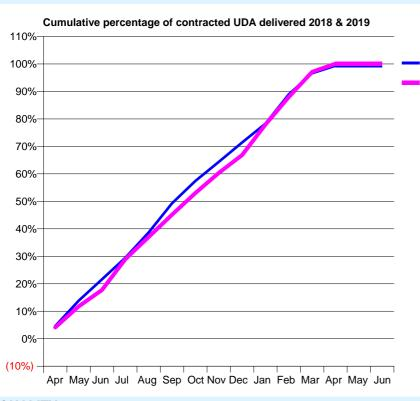




2018

2019

ACTIVITY



	Adjusted Scheduled Activity (UDA				
Month	2018	2019			
April	614	548			
May	1,832	1,560			
June	2,862	2,349			
July	3,904	3,837			
August	5,130	4,911			
September	6,529	5,982			
October	7,615	7,027			
November	8,531	8,001			
December	9,464	8,860			
January	10,377	10,328			
February	11,791	11,662			
March	12,808	12,873			
April	13,170	13,266			
May	13,170	13,266			
June	13,169	13,266			
	-				

QUALITY

	Quantity	Base Number	Contract	AT	Region	England
% of FP17s for the same patient ID Re-attending within 3 months - Children	147	1,629	9.0%	9.5%	12.3%	11.8%
% of FP17s for the same patient ID Re-attending within 3 months - Adults	676	4,712	14.3%	13.7%	15.9%	15.7%
% of FP17s for the same patient ID Re-attending between 3 & 9 months - Children	901	1,629	55.3%	60.7%	60.2%	58.9%
% of FP17s for the same patient ID Re-attending between 3 & 9 months - Adults	2,603	4,712	55.2%	54.1%	53.0%	50.8%
% of FP17s for Band 1 Urgent Courses	241	6,325	3.8%	7.5%	9.1%	9.1%
% of FP17s Relating to Free Repair or Replacements	71	6,325	1.1%	1.2%	1.0%	0.8%
% of FP17s Relating to Continuations	231	6,325	3.7%	1.1%	1.0%	0.9%
% of Patients satisfied with the dentistry they have received	2	2	N/A	94.4%	93.2%	92.5%
% of Patients satisfied with the time they had to wait for an appointment	2	2	N/A	86.1%	88.1%	87.0%

^{*} This is based on patients treated on this contract for their most recent course of treatment.



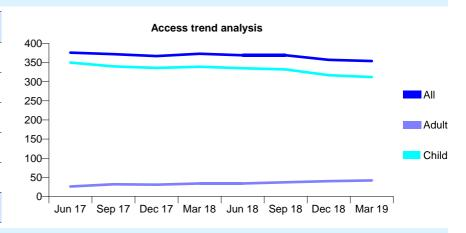
Q51 - Vital Signs At a Glance Contract Report for 196487/0001 - Year end March 2019

Name or company name	Hunt & McGorrigan
Contract type name	GDS Contract
Purpose of contract	General
Contract start date	01/04/2006
Contract end date	

18/19 Contracted general activity (UDA)	720
Carry forward general activity (UDA)	-12
18/19 Contracted orthodontic activity (UOA)	0
Carry forward orthodontic activity (UOA)	0
Baseline contract value	£13,967.27

ACCESS*

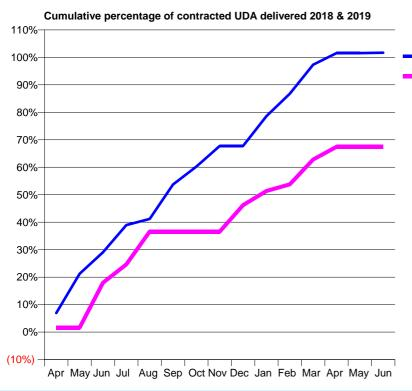
Patients seen in 24 months	Total	Change since previous quarter
Quarter ending March 2018	373	
Quarter ending June 2018	369	1
Quarter ending September 2018	369	\rightarrow
Quarter ending December 2018	357	1
Quarter ending March 2019	354	\rightarrow
Variance since March 2018	(5.1%)	↓



2018

2019

ACTIVITY



Adjusted Scheduled Activity (
Month	2018	2019	
April	50	12	
May	153	12	
June	209	129	
July	281	178	
August	297	264	
September	387	264	
October	434	264	
November	488	264	
December	488	333	
January	566	370	
February	625	387	
March	701	452	
April	731	485	
May	731	485	
June	732	485	

QUALITY

QO/LETT 1						
	Quantity	Base Number	Contract	AT	Region	England
% of FP17s for the same patient ID Re-attending within 3 months - Children	29	434	6.7%	9.5%	12.3%	11.8%
% of FP17s for the same patient ID Re-attending within 3 months - Adults	0	0	N/A	13.7%	15.9%	15.7%
% of FP17s for the same patient ID Re-attending between 3 & 9 months - Children	308	434	71.0%	60.7%	60.2%	58.9%
% of FP17s for the same patient ID Re-attending between 3 & 9 months - Adults	0	0	N/A	54.1%	53.0%	50.8%
% of FP17s for Band 1 Urgent Courses	7	434	1.6%	7.5%	9.1%	9.1%
% of FP17s Relating to Free Repair or Replacements	0	434	0.0%	1.2%	1.0%	0.8%
% of FP17s Relating to Continuations	7	434	1.6%	1.1%	1.0%	0.9%
% of Patients satisfied with the dentistry they have received	0	0	N/A	94.4%	93.2%	92.5%
% of Patients satisfied with the time they had to wait for an appointment	0	0	N/A	86.1%	88.1%	87.0%

^{*} This is based on patients treated on this contract for their most recent course of treatment.



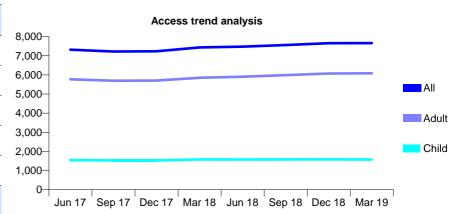
Q51 - Vital Signs At a Glance Contract Report for 197947/0001 - Year end March 2019

Name or company name	Ivy Cottage Dental Care
Contract type name	GDS Contract
Purpose of contract	General
Contract start date	01/12/2013
Contract end date	

18/19 Contracted general activity (UDA)	22,294
Carry forward general activity (UDA)	-228
18/19 Contracted orthodontic activity (UOA)	0
Carry forward orthodontic activity (UOA)	0
Baseline contract value	£721,146.72

ACCESS*

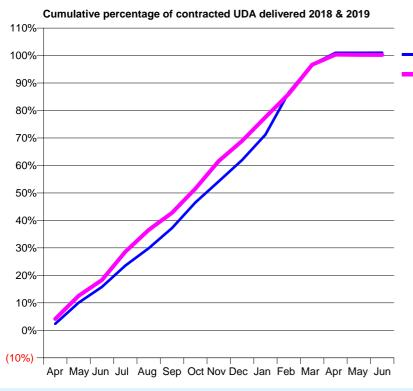




2018

2019

ACTIVITY



	Adjusted Scheduled Act	ivity (UDA)
Month	2018	2019
April	528	926
May	2,242	2,808
June	3,526	4,081
July	5,248	6,370
August	6,658	8,146
September	8,299	9,536
October	10,375	11,492
November	12,088	13,735
December	13,815	15,368
January	15,878	17,296
February	19,306	19,184
March	21,562	21,543
April	22,514	22,370
May	22,516	22,352
June	22,517	22,344

	Quantity	Base Number	Contract	AT	Region	England
% of FP17s for the same patient ID Re-attending within 3 months - Children	139	2,537	5.5%	9.5%	12.3%	11.8%
% of FP17s for the same patient ID Re-attending within 3 months - Adults	1,012	9,006	11.2%	13.7%	15.9%	15.7%
% of FP17s for the same patient ID Re-attending between 3 & 9 months - Children	1,763	2,537	69.5%	60.7%	60.2%	58.9%
% of FP17s for the same patient ID Re-attending between 3 & 9 months - Adults	5,144	9,006	57.1%	54.1%	53.0%	50.8%
% of FP17s for Band 1 Urgent Courses	762	11,456	6.7%	7.5%	9.1%	9.1%
% of FP17s Relating to Free Repair or Replacements	264	11,456	2.3%	1.2%	1.0%	0.8%
% of FP17s Relating to Continuations	96	11,456	0.8%	1.1%	1.0%	0.9%
% of Patients satisfied with the dentistry they have received	13	14	92.9%	94.4%	93.2%	92.5%
% of Patients satisfied with the time they had to wait for an appointment	13	14	92.9%	86.1%	88.1%	87.0%

^{*} This is based on patients treated on this contract for their most recent course of treatment.

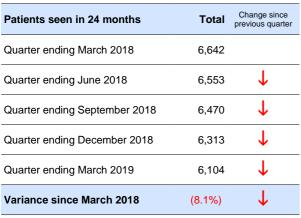


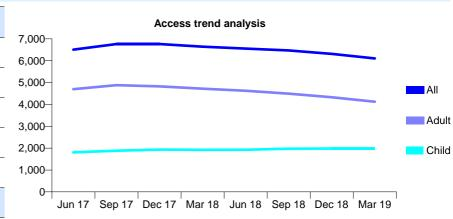
Q51 - Vital Signs At a Glance Contract Report for 198196/0001 - Year end March 2019

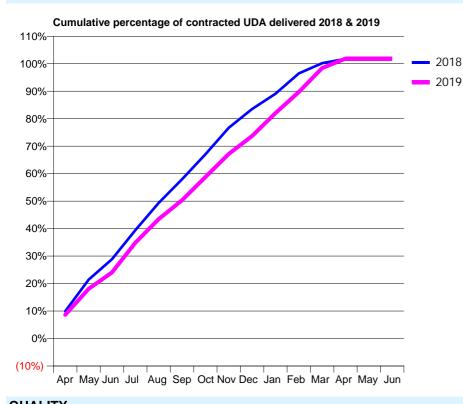
Name or company name	I J Kellam Ltd
Contract type name	GDS Contract
Purpose of contract	General
Contract start date	01/11/2011
Contract end date	

18/19 Contracted general activity (UDA)	18,914
Carry forward general activity (UDA)	-326
18/19 Contracted orthodontic activity (UOA)	0
Carry forward orthodontic activity (UOA)	0
Baseline contract value	£550,424.22

ACCESS*







	Adjusted Scheduled Acti	ivity (UDA)
Month	2018	2019
April	1,873	1,637
May	4,050	3,417
June	5,457	4,544
July	7,456	6,591
August	9,335	8,223
September	10,959	9,516
October	12,678	11,114
November	14,506	12,701
December	15,796	13,938
January	16,848	15,513
February	18,248	16,965
March	18,949	18,612
April	19,250	19,266
May	19,240	19,266
June	19,240	19,266

QUALITY						
	Quantity	Base Number	Contract	AT	Region	England
% of FP17s for the same patient ID Re-attending within 3 months - Children	282	3,162	8.9%	9.5%	12.3%	11.8%
% of FP17s for the same patient ID Re-attending within 3 months - Adults	665	6,000	11.1%	13.7%	15.9%	15.7%
% of FP17s for the same patient ID Re-attending between 3 & 9 months - Children	1,897	3,162	60.0%	60.7%	60.2%	58.9%
% of FP17s for the same patient ID Re-attending between 3 & 9 months - Adults	3,549	6,000	59.2%	54.1%	53.0%	50.8%
% of FP17s for Band 1 Urgent Courses	484	9,327	5.2%	7.5%	9.1%	9.1%
% of FP17s Relating to Free Repair or Replacements	118	9,327	1.3%	1.2%	1.0%	0.8%
% of FP17s Relating to Continuations	64	9,327	0.7%	1.1%	1.0%	0.9%
% of Patients satisfied with the dentistry they have received	5	5	N/A	94.4%	93.2%	92.5%
% of Patients satisfied with the time they had to wait for an appointment	4	5	N/A	86.1%	88.1%	87.0%

^{*} This is based on patients treated on this contract for their most recent course of treatment.



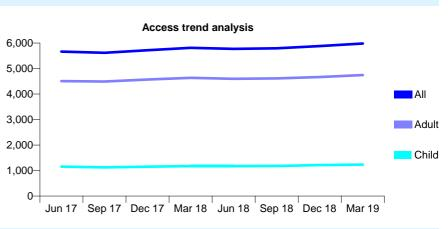
Q51 - Vital Signs At a Glance Contract Report for 198358/0001 - Year end March 2019

Name or company name	Sprotbrough Dental Practice
Contract type name	GDS Contract
Purpose of contract	General
Contract start date	01/06/2015
Contract end date	

18/19 Contracted general activity (UDA)	18,796
Carry forward general activity (UDA)	-371
18/19 Contracted orthodontic activity (UOA)	0
Carry forward orthodontic activity (UOA)	0
Baseline contract value	£546,986.87

ACCESS*

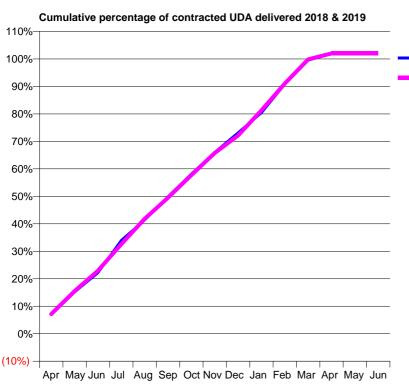




2018

2019

ACTIVITY



	Adjusted Scheduled Activ	vity (UDA)
Month	2018	2019
April	1,307	1,343
May	2,848	2,922
June	4,168	4,311
July	6,392	6,125
August	7,774	7,867
September	9,376	9,301
October	10,931	10,848
November	12,409	12,365
December	13,752	13,559
January	15,108	15,278
February	17,069	17,112
March	18,704	18,767
April	19,167	19,172
May	19,167	19,172
June	19,167	19,172

QUALITY

QO/LETT						
	Quantity	Base Number	Contract	AT	Region	England
% of FP17s for the same patient ID Re-attending within 3 months - Children	80	1,721	4.6%	9.5%	12.3%	11.8%
% of FP17s for the same patient ID Re-attending within 3 months - Adults	1,084	6,941	15.6%	13.7%	15.9%	15.7%
% of FP17s for the same patient ID Re-attending between 3 & 9 months - Children	1,012	1,721	58.8%	60.7%	60.2%	58.9%
% of FP17s for the same patient ID Re-attending between 3 & 9 months - Adults	3,994	6,941	57.5%	54.1%	53.0%	50.8%
% of FP17s for Band 1 Urgent Courses	708	8,673	8.2%	7.5%	9.1%	9.1%
% of FP17s Relating to Free Repair or Replacements	54	8,673	0.6%	1.2%	1.0%	0.8%
% of FP17s Relating to Continuations	160	8,673	1.8%	1.1%	1.0%	0.9%
% of Patients satisfied with the dentistry they have received	3	3	N/A	94.4%	93.2%	92.5%
% of Patients satisfied with the time they had to wait for an appointment	3	3	N/A	86.1%	88.1%	87.0%

^{*} This is based on patients treated on this contract for their most recent course of treatment.

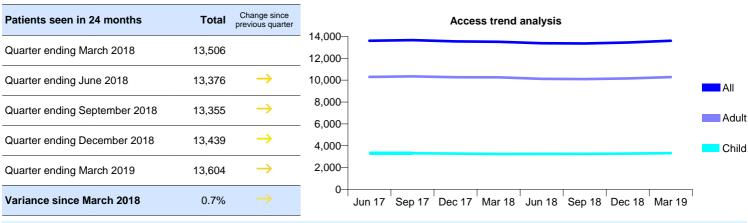


Q51 - Vital Signs At a Glance Contract Report for 198730/0001 - Year end March 2019

NI	Whether we with David Donastine I Confirm
Name or company name	Kimberworth Park Practice Limited
Contract type name	GDS Contract
Purpose of contract	General
Contract start date	01/09/2010
Contract end date	

18/19 Contracted general activity (UDA)	34,621
Carry forward general activity (UDA)	-258
18/19 Contracted orthodontic activity (UOA)	0
Carry forward orthodontic activity (UOA)	0
Baseline contract value	£1,149,901.61

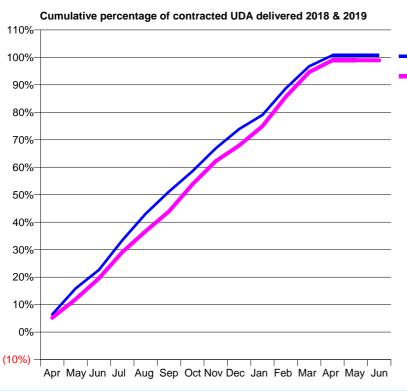
ACCESS*



2018

2019

ACTIVITY



	Adjusted Scheduled Acti	vity (UDA)
Month	2018	2019
April	2,232	1,810
May	5,496	4,145
June	7,845	6,768
July	11,575	10,078
August	14,917	12,718
September	17,704	15,211
October	20,257	18,603
November	23,159	21,544
December	25,577	23,502
January	27,362	25,947
February	30,715	29,640
March	33,490	32,756
April	34,876	34,255
May	34,876	34,254
June	34,879	34,251

QUALITY

QO/LLITT						
	Quantity	Base Number	Contract	AT	Region	England
% of FP17s for the same patient ID Re-attending within 3 months - Children	377	4,447	8.5%	9.5%	12.3%	11.8%
% of FP17s for the same patient ID Re-attending within 3 months - Adults	1,863	12,557	14.8%	13.7%	15.9%	15.7%
% of FP17s for the same patient ID Re-attending between 3 & 9 months - Children	2,256	4,447	50.7%	60.7%	60.2%	58.9%
% of FP17s for the same patient ID Re-attending between 3 & 9 months - Adults	5,206	12,557	41.5%	54.1%	53.0%	50.8%
% of FP17s for Band 1 Urgent Courses	2,017	16,184	12.5%	7.5%	9.1%	9.1%
% of FP17s Relating to Free Repair or Replacements	235	16,184	1.5%	1.2%	1.0%	0.8%
% of FP17s Relating to Continuations	170	16,184	1.1%	1.1%	1.0%	0.9%
% of Patients satisfied with the dentistry they have received	5	6	N/A	94.4%	93.2%	92.5%
% of Patients satisfied with the time they had to wait for an appointment	6	6	N/A	86.1%	88.1%	87.0%

^{*} This is based on patients treated on this contract for their most recent course of treatment.



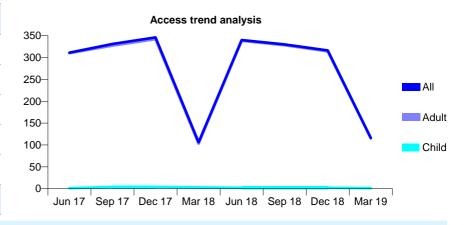
Q51 - Vital Signs At a Glance Contract Report for 198730/0002 - Year end March 2019

Name or company name	Kimberworth Park Practice Limited
Contract type name	PDS Contract
Purpose of contract	General
Contract start date	01/05/2015
Contract end date	30/04/2020

18/19 Contracted general activity (UDA)	1,800
Carry forward general activity (UDA)	-36
18/19 Contracted orthodontic activity (UOA)	0
Carry forward orthodontic activity (UOA)	0
Baseline contract value	£78,710.03

ACCESS*

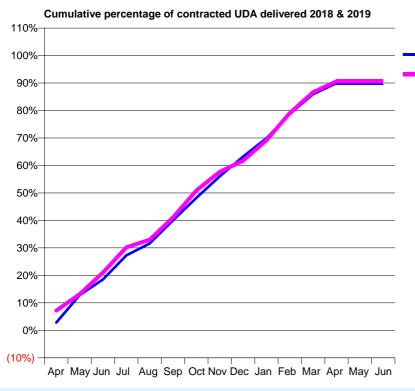
Patients seen in 24 months	Total	Change since previous quarter
Quarter ending March 2018	106	
Quarter ending June 2018	340	1
Quarter ending September 2018	330	1
Quarter ending December 2018	316	1
Quarter ending March 2019	116	1
Variance since March 2018	9.4%	1



2018

2019

ACTIVITY



Adjusted Scheduled Activity (UDA)			
Month	2018	2019	
April	51	129	
May	230	237	
June	333	378	
July	491	543	
August	569	594	
September	721	739	
October	868	916	
November	1,009	1,039	
December	1,138	1,111	
January	1,258	1,245	
February	1,417	1,423	
March	1,547	1,559	
April	1,619	1,631	
May	1,619	1,631	
June	1,619	1,631	

44.						
	Quantity	Base Number	Contract	AT	Region	England
% of FP17s for the same patient ID Re-attending within 3 months - Children	1	3	33.3%	9.5%	12.3%	11.8%
% of FP17s for the same patient ID Re-attending within 3 months - Adults	111	536	20.7%	13.7%	15.9%	15.7%
% of FP17s for the same patient ID Re-attending between 3 & 9 months - Children	0	3	0.0%	60.7%	60.2%	58.9%
% of FP17s for the same patient ID Re-attending between 3 & 9 months - Adults	13	536	2.4%	54.1%	53.0%	50.8%
% of FP17s for Band 1 Urgent Courses	7	539	1.3%	7.5%	9.1%	9.1%
% of FP17s Relating to Free Repair or Replacements	0	539	0.0%	1.2%	1.0%	0.8%
% of FP17s Relating to Continuations	0	539	0.0%	1.1%	1.0%	0.9%
% of Patients satisfied with the dentistry they have received	0	0	N/A	94.4%	93.2%	92.5%
% of Patients satisfied with the time they had to wait for an appointment	0	0	N/A	86.1%	88.1%	87.0%

^{*} This is based on patients treated on this contract for their most recent course of treatment.

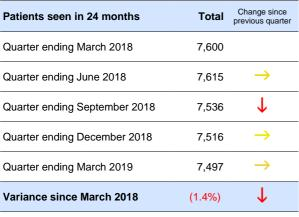


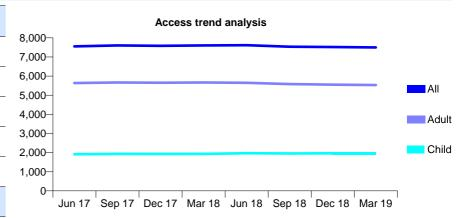
Q51 - Vital Signs At a Glance Contract Report for 198749/0001 - Year end March 2019

Name or company name	RICHMOND DENTAL CARE
Contract type name	Pilot Contract
Purpose of contract	General
Contract start date	01/04/2009
Contract end date	

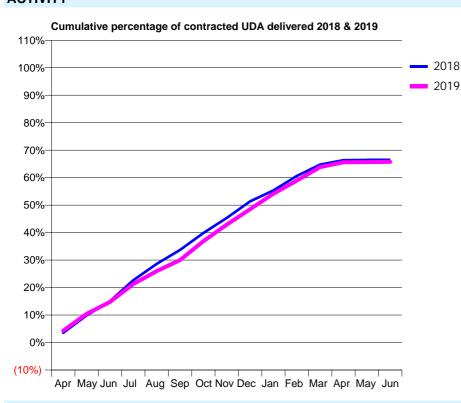
18/19 Contracted general activity (UDA)	25,655
Carry forward general activity (UDA)	0
18/19 Contracted orthodontic activity (UOA)	0
Carry forward orthodontic activity (UOA)	0
Baseline contract value	£801,606.06

ACCESS*





ACTIVITY



Adjusted Scheduled Act	ivity (UDA)
2018	2019
904	1,106
2,530	2,680
3,859	3,781
5,818	5,456
7,341	6,671
8,639	7,694
10,228	9,459
11,630	11,010
13,176	12,440
14,197	13,896
15,557	15,114
16,616	16,385
17,027	16,834
17,040	16,842
17,046	16,868
	2018 904 2,530 3,859 5,818 7,341 8,639 10,228 11,630 13,176 14,197 15,557 16,616 17,027 17,040

QUALITY						
	Quantity	Base Number	Contract	AT	Region	England
% of FP17s for the same patient ID Re-attending within 3 months - Children	206	3,110	6.6%	9.5%	12.3%	11.8%
% of FP17s for the same patient ID Re-attending within 3 months - Adults	928	7,355	12.6%	13.7%	15.9%	15.7%
% of FP17s for the same patient ID Re-attending between 3 & 9 months - Children	2,108	3,110	67.8%	60.7%	60.2%	58.9%
% of FP17s for the same patient ID Re-attending between 3 & 9 months - Adults	3,711	7,355	50.5%	54.1%	53.0%	50.8%
% of FP17s for Band 1 Urgent Courses		9,805	9.7%	7.5%	9.1%	9.1%
% of FP17s Relating to Free Repair or Replacements		9,805	1.5%	1.2%	1.0%	0.8%
% of FP17s Relating to Continuations	39	9,805	0.4%	1.1%	1.0%	0.9%
% of Patients satisfied with the dentistry they have received	6	6	N/A	94.4%	93.2%	92.5%
% of Patients satisfied with the time they had to wait for an appointment	6	6	N/A	86.1%	88.1%	87.0%

^{*} This is based on patients treated on this contract for their most recent course of treatment.

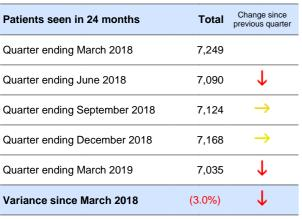


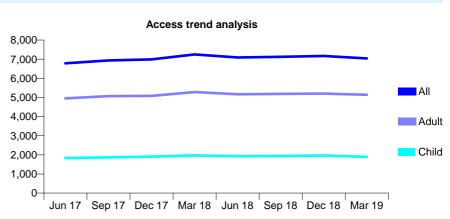
Q51 - Vital Signs At a Glance Contract Report for 202401/0003 - Year end March 2019

Name or company name	MR RS NICHOLSON	
Contract type name	GDS Contract	
Purpose of contract	General	
Contract start date	03/04/2007	
Contract end date		

18/19 Contracted general activity (UDA)	19,000
Carry forward general activity (UDA)	0
18/19 Contracted orthodontic activity (UOA)	0
Carry forward orthodontic activity (UOA)	0
Baseline contract value	£541,723.36

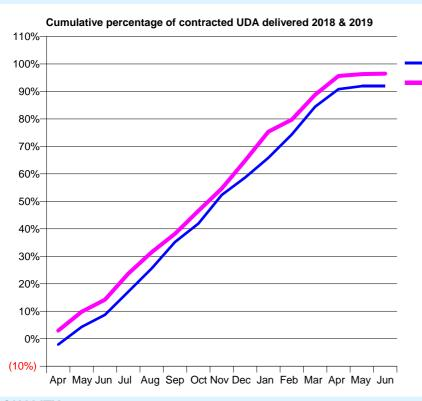
ACCESS*





2018

ACTIVITY



	Adjusted Scheduled Activ	vity (UDA)
Month	2018	2019
April	-404	561
May	818	1,863
June	1,652	2,700
July	3,251	4,504
August	4,860	5,985
September	6,688	7,258
October	7,962	8,839
November	9,939	10,384
December	11,140	12,310
January	12,514	14,317
February	14,127	15,151
March	16,044	16,869
April	17,254	18,169
May	17,465	18,295
June	17,467	18,329

QUALITY

	Quantity	Base Number	Contract	AT	Region	England
% of FP17s for the same patient ID Re-attending within 3 months - Children	183	2,425	7.5%	9.5%	12.3%	11.8%
% of FP17s for the same patient ID Re-attending within 3 months - Adults	561	5,692	9.9%	13.7%	15.9%	15.7%
% of FP17s for the same patient ID Re-attending between 3 & 9 months - Children	1,237	2,425	51.0%	60.7%	60.2%	58.9%
% of FP17s for the same patient ID Re-attending between 3 & 9 months - Adults	2,682	5,692	47.1%	54.1%	53.0%	50.8%
% of FP17s for Band 1 Urgent Courses	277	8,086	3.4%	7.5%	9.1%	9.1%
% of FP17s Relating to Free Repair or Replacements	158	8,086	2.0%	1.2%	1.0%	0.8%
% of FP17s Relating to Continuations	170	8,086	2.1%	1.1%	1.0%	0.9%
% of Patients satisfied with the dentistry they have received	3	3	N/A	94.4%	93.2%	92.5%
% of Patients satisfied with the time they had to wait for an appointment	3	3	N/A	86.1%	88.1%	87.0%

^{*} This is based on patients treated on this contract for their most recent course of treatment.

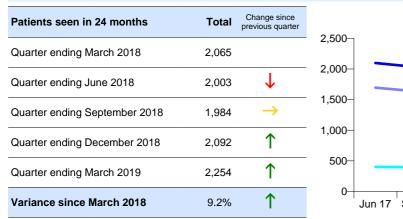


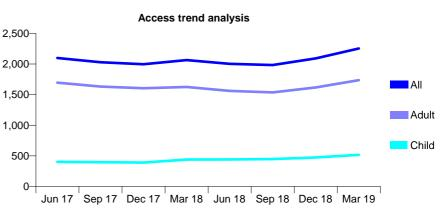
Q51 - Vital Signs At a Glance Contract Report for 214108/0001 - Year end March 2019

Name or company name	MR H McWillian
Contract type name	GDS Contract
Purpose of contract	General
Contract start date	01/04/2006
Contract end date	

18/19 Contracted general activity (UDA)	5,839
Carry forward general activity (UDA)	-117
18/19 Contracted orthodontic activity (UOA)	0
Carry forward orthodontic activity (UOA)	0
Baseline contract value	£169,922.09

ACCESS*

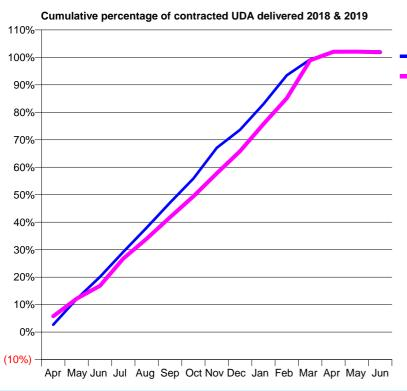




2018

2019

ACTIVITY



	Adjusted Scheduled Activ	ity (UDA)
Month	2018	2019
April	159	339
May	704	711
June	1,173	984
July	1,706	1,564
August	2,219	1,986
September	2,751	2,439
October	3,263	2,884
November	3,915	3,373
December	4,300	3,845
January	4,845	4,421
February	5,457	4,971
March	5,792	5,776
April	5,961	5,957
May	5,961	5,958
June	5,962	5,947

QUALITY

407.						
	Quantity	Base Number	Contract	AT	Region	England
% of FP17s for the same patient ID Re-attending within 3 months - Children		663	5.6%	9.5%	12.3%	11.8%
% of FP17s for the same patient ID Re-attending within 3 months - Adults	238	2,248	10.6%	13.7%	15.9%	15.7%
% of FP17s for the same patient ID Re-attending between 3 & 9 months - Children	292	663	44.0%	60.7%	60.2%	58.9%
% of FP17s for the same patient ID Re-attending between 3 & 9 months - Adults	874	2,248	38.9%	54.1%	53.0%	50.8%
% of FP17s for Band 1 Urgent Courses	323	2,909	11.1%	7.5%	9.1%	9.1%
% of FP17s Relating to Free Repair or Replacements	27	2,909	0.9%	1.2%	1.0%	0.8%
% of FP17s Relating to Continuations	34	2,909	1.2%	1.1%	1.0%	0.9%
% of Patients satisfied with the dentistry they have received	0	0	N/A	94.4%	93.2%	92.5%
% of Patients satisfied with the time they had to wait for an appointment	0	0	N/A	86.1%	88.1%	87.0%

^{*} This is based on patients treated on this contract for their most recent course of treatment.

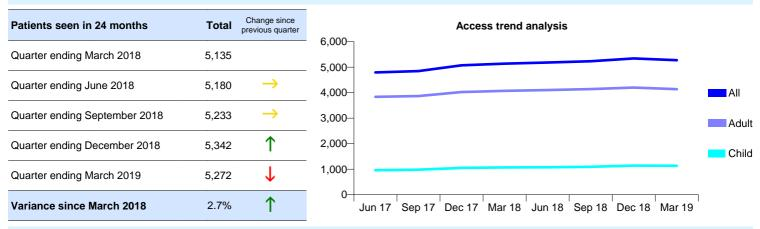


Q51 - Vital Signs At a Glance Contract Report for 214264/0001 - Year end March 2019

Name or company name	J M Nadolinska & M R Nadolinski
Contract type name	GDS Contract
Purpose of contract	General
Contract start date	01/04/2006
Contract end date	

18/19 Contracted general activity (UDA)	13,383
Carry forward general activity (UDA)	-268
18/19 Contracted orthodontic activity (UOA)	0
Carry forward orthodontic activity (UOA)	0
Baseline contract value	£389,463.56

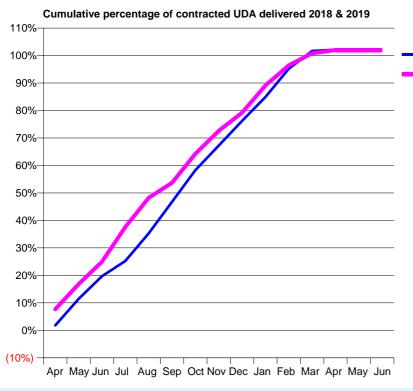
ACCESS*



2018

2019

ACTIVITY



	Adjusted Scheduled Acti	vity (UDA)
Month	2018	2019
April	240	1,027
May	1,531	2,251
June	2,631	3,338
July	3,379	5,028
August	4,725	6,451
September	6,253	7,185
October	7,799	8,594
November	8,999	9,715
December	10,197	10,597
January	11,361	11,924
February	12,742	12,903
March	13,601	13,491
April	13,669	13,653
May	13,670	13,653
June	13,670	13,653

401.						
	Quantity	Base Number	Contract	AT	Region	England
% of FP17s for the same patient ID Re-attending within 3 months - Children	109	1,670	6.5%	9.5%	12.3%	11.8%
% of FP17s for the same patient ID Re-attending within 3 months - Adults	788	5,111	15.4%	13.7%	15.9%	15.7%
% of FP17s for the same patient ID Re-attending between 3 & 9 months - Children	1,057	1,670	63.3%	60.7%	60.2%	58.9%
% of FP17s for the same patient ID Re-attending between 3 & 9 months - Adults	2,551	5,111	49.9%	54.1%	53.0%	50.8%
% of FP17s for Band 1 Urgent Courses	590	6,842	8.6%	7.5%	9.1%	9.1%
% of FP17s Relating to Free Repair or Replacements	35	6,842	0.5%	1.2%	1.0%	0.8%
% of FP17s Relating to Continuations	106	6,842	1.5%	1.1%	1.0%	0.9%
% of Patients satisfied with the dentistry they have received	3	3	N/A	94.4%	93.2%	92.5%
% of Patients satisfied with the time they had to wait for an appointment	3	3	N/A	86.1%	88.1%	87.0%

^{*} This is based on patients treated on this contract for their most recent course of treatment.

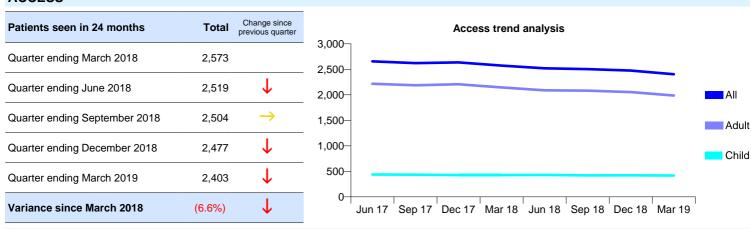


Q51 - Vital Signs At a Glance Contract Report for 215538/0001 - Year end March 2019

Name or company name	Aditya Singh
Contract type name	GDS Contract
Purpose of contract	General
Contract start date	01/04/2006
Contract end date	

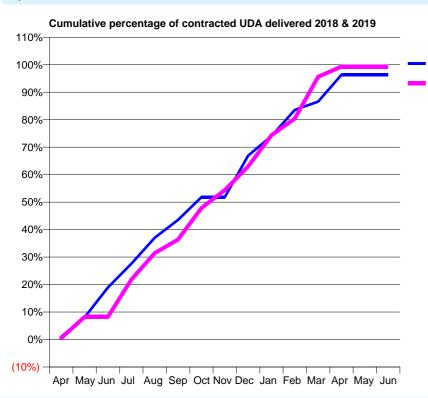
18/19 Contracted general activity (UDA)	7,635
Carry forward general activity (UDA)	278
18/19 Contracted orthodontic activity (UOA)	0
Carry forward orthodontic activity (UOA)	0
Baseline contract value	£184,425.90

ACCESS*



2018

ACTIVITY



	Adjusted Scheduled Activ	ity (UDA)
Month	2018	2019
April	76	41
May	620	631
June	1,446	631
July	2,103	1,665
August	2,828	2,400
September	3,323	2,777
October	3,955	3,654
November	3,955	4,152
December	5,108	4,807
January	5,654	5,676
February	6,381	6,138
March	6,609	7,302
April	7,357	7,582
May	7,357	7,582
June	7,357	7,582

QUALITY						
	Quantity	Base Number	Contract	AT	Region	England
% of FP17s for the same patient ID Re-attending within 3 months - Children	40	715	5.6%	9.5%	12.3%	11.8%
% of FP17s for the same patient ID Re-attending within 3 months - Adults	466	2,980	15.6%	13.7%	15.9%	15.7%
% of FP17s for the same patient ID Re-attending between 3 & 9 months - Children	424	715	59.3%	60.7%	60.2%	58.9%
% of FP17s for the same patient ID Re-attending between 3 & 9 months - Adults	1,463	2,980	49.1%	54.1%	53.0%	50.8%
% of FP17s for Band 1 Urgent Courses	291	3,465	8.4%	7.5%	9.1%	9.1%
% of FP17s Relating to Free Repair or Replacements	57	3,465	1.6%	1.2%	1.0%	0.8%
% of FP17s Relating to Continuations	125	3,465	3.6%	1.1%	1.0%	0.9%
% of Patients satisfied with the dentistry they have received	1	1	N/A	94.4%	93.2%	92.5%
% of Patients satisfied with the time they had to wait for an appointment	1	1	N/A	86.1%	88.1%	87.0%

^{*} This is based on patients treated on this contract for their most recent course of treatment.

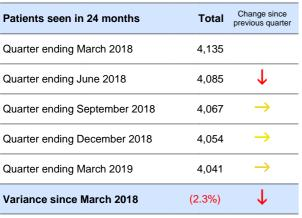


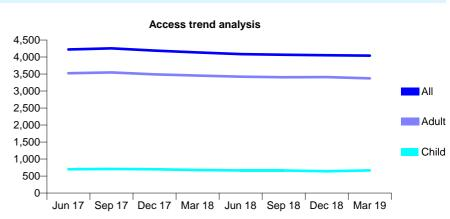
Q51 - Vital Signs At a Glance Contract Report for 219940/0001 - Year end March 2019

Name or company name	MR SD MCCART
Contract type name	Pilot Contract
Purpose of contract	General
Contract start date	01/04/2006
Contract end date	

18/19 Contracted general activity (UDA)	12,365
Carry forward general activity (UDA)	0
18/19 Contracted orthodontic activity (UOA)	0
Carry forward orthodontic activity (UOA)	0
Baseline contract value	£418,542.09

ACCESS*

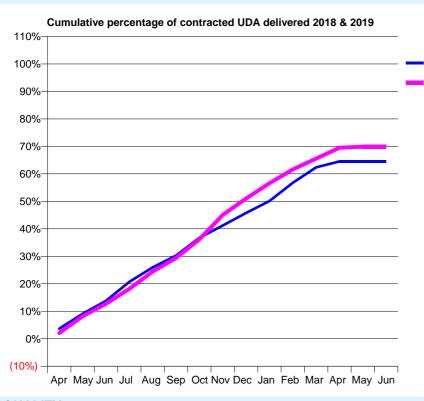




2018

2019

ACTIVITY



	Adjusted Scheduled Activ	rity (UDA)
Month	2018	2019
April	450	258
May	1,120	1,011
June	1,704	1,572
July	2,558	2,244
August	3,213	3,024
September	3,741	3,631
October	4,538	4,470
November	5,093	5,567
December	5,657	6,306
January	6,193	6,997
February	7,016	7,617
March	7,712	8,104
April	7,977	8,594
May	7,977	8,641
June	7,977	8,640

QUALITY

	Quantity	Base Number	Contract	AT	Region	England
% of FP17s for the same patient ID Re-attending within 3 months - Children	28	748	3.7%	9.5%	12.3%	11.8%
% of FP17s for the same patient ID Re-attending within 3 months - Adults	199	3,156	6.3%	13.7%	15.9%	15.7%
% of FP17s for the same patient ID Re-attending between 3 & 9 months - Children	282	748	37.7%	60.7%	60.2%	58.9%
% of FP17s for the same patient ID Re-attending between 3 & 9 months - Adults	836	3,156	26.5%	54.1%	53.0%	50.8%
% of FP17s for Band 1 Urgent Courses	331	3,888	8.5%	7.5%	9.1%	9.1%
% of FP17s Relating to Free Repair or Replacements	4	3,888	0.1%	1.2%	1.0%	0.8%
% of FP17s Relating to Continuations	13	3,888	0.3%	1.1%	1.0%	0.9%
% of Patients satisfied with the dentistry they have received	2	2	N/A	94.4%	93.2%	92.5%
% of Patients satisfied with the time they had to wait for an appointment	2	2	N/A	86.1%	88.1%	87.0%

^{*} This is based on patients treated on this contract for their most recent course of treatment.

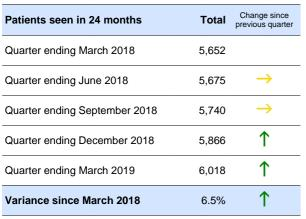


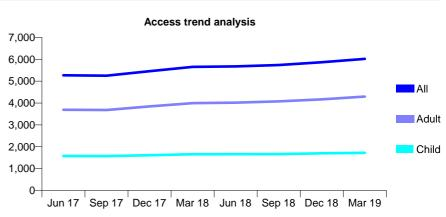
Q51 - Vital Signs At a Glance Contract Report for 230901/0001 - Year end March 2019

Name or company name	Julius Dental
Contract type name	GDS Contract
Purpose of contract	General and Orthodontic
Contract start date	01/04/2006
Contract end date	

18/19 Contracted general activity (UDA)	19,164
Carry forward general activity (UDA)	1,723
18/19 Contracted orthodontic activity (UOA)	1,050
Carry forward orthodontic activity (UOA)	56
Baseline contract value	£627,713.69

ACCESS*

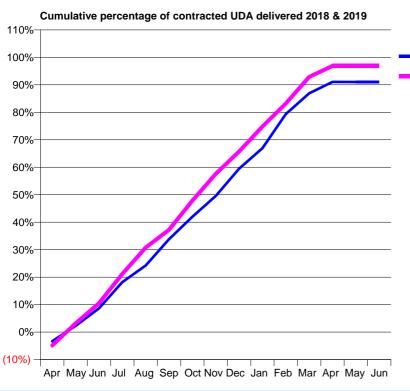




2018

2019

ACTIVITY



Adjusted Scheduled Activity (UDA)			
2018	2019		
-640	-933		
441	612		
1,656	2,013		
3,485	4,054		
4,649	5,901		
6,475	7,134		
8,042	9,171		
9,496	11,038		
11,397	12,596		
12,830	14,334		
15,203	15,944		
16,653	17,797		
17,453	18,565		
17,441	18,562		
17,441	18,562		
	2018 -640 441 1,656 3,485 4,649 6,475 8,042 9,496 11,397 12,830 15,203 16,653 17,453 17,441		

	Quantity	Base Number	Contract	AT	Region	England
% of FP17s for the same patient ID Re-attending within 3 months - Children	232	2,917	8.0%	9.5%	12.3%	11.8%
% of FP17s for the same patient ID Re-attending within 3 months - Adults	709	5,965	11.9%	13.7%	15.9%	15.7%
% of FP17s for the same patient ID Re-attending between 3 & 9 months - Children	1,949	2,917	66.8%	60.7%	60.2%	58.9%
% of FP17s for the same patient ID Re-attending between 3 & 9 months - Adults	3,482	5,965	58.4%	54.1%	53.0%	50.8%
% of FP17s for Band 1 Urgent Courses	291	8,727	3.3%	7.5%	9.1%	9.1%
% of FP17s Relating to Free Repair or Replacements	61	8,727	0.7%	1.2%	1.0%	0.8%
% of FP17s Relating to Continuations	208	8,727	2.4%	1.1%	1.0%	0.9%
% of Patients satisfied with the dentistry they have received	1	1	N/A	94.4%	93.2%	92.5%
% of Patients satisfied with the time they had to wait for an appointment	1	1	N/A	86.1%	88.1%	87.0%

^{*} This is based on patients treated on this contract for their most recent course of treatment.

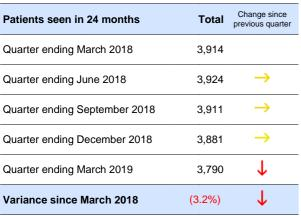


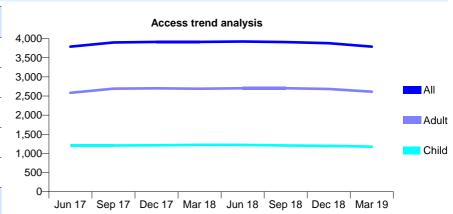
Q51 - Vital Signs At a Glance Contract Report for 233021/0001 - Year end March 2019

Name or company name	MR AJ CADMAN
Contract type name	GDS Contract
Purpose of contract	General
Contract start date	01/04/2006
Contract end date	

18/19 Contracted general activity (UDA)	7,585
Carry forward general activity (UDA)	-105
18/19 Contracted orthodontic activity (UOA)	0
Carry forward orthodontic activity (UOA)	0
Baseline contract value	£251,702.04

ACCESS*

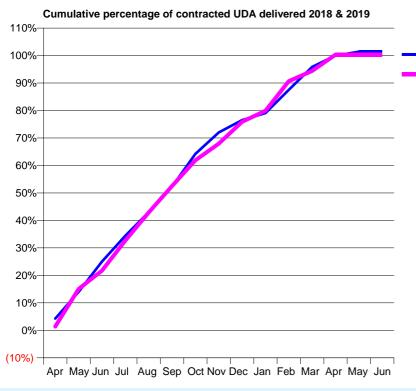




2018

2019

ACTIVITY



	Adjusted Scheduled Activ	ity (UDA)
Month	2018	2019
April	323	105
May	1,062	1,141
June	1,896	1,646
July	2,611	2,479
August	3,263	3,253
September	3,963	3,981
October	4,869	4,694
November	5,462	5,153
December	5,803	5,755
January	5,996	6,061
February	6,638	6,878
March	7,271	7,159
April	7,585	7,608
May	7,690	7,608
June	7,690	7,608

	Quantity	Base Number	Contract	AT	Region	England
% of FP17s for the same patient ID Re-attending within 3 months - Children	86	1,715	5.0%	9.5%	12.3%	11.8%
% of FP17s for the same patient ID Re-attending within 3 months - Adults	356	3,269	10.9%	13.7%	15.9%	15.7%
% of FP17s for the same patient ID Re-attending between 3 & 9 months - Children	1,125	1,715	65.6%	60.7%	60.2%	58.9%
% of FP17s for the same patient ID Re-attending between 3 & 9 months - Adults	1,859	3,269	56.9%	54.1%	53.0%	50.8%
% of FP17s for Band 1 Urgent Courses	214	4,606	4.6%	7.5%	9.1%	9.1%
% of FP17s Relating to Free Repair or Replacements	47	4,606	1.0%	1.2%	1.0%	0.8%
% of FP17s Relating to Continuations	39	4,606	0.8%	1.1%	1.0%	0.9%
% of Patients satisfied with the dentistry they have received	2	2	N/A	94.4%	93.2%	92.5%
% of Patients satisfied with the time they had to wait for an appointment	2	2	N/A	86.1%	88.1%	87.0%

^{*} This is based on patients treated on this contract for their most recent course of treatment.

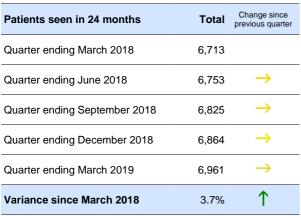


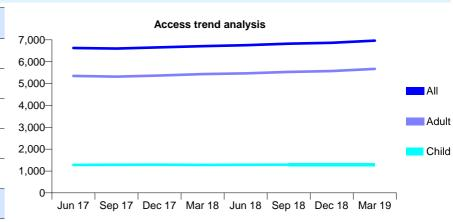
Q51 - Vital Signs At a Glance Contract Report for 234230/0001 - Year end March 2019

Name or company name	MR IA SHELBOURNE
Contract type name	GDS Contract
Purpose of contract	General
Contract start date	01/12/2008
Contract and date	

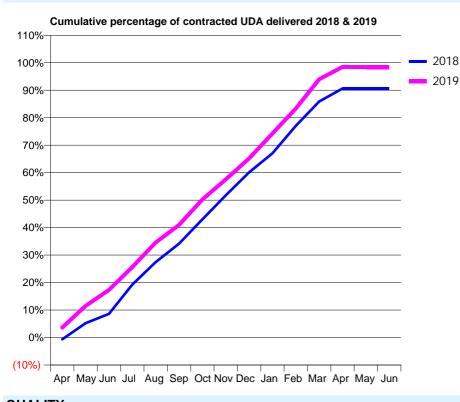
18/19 Contracted general activity (UDA)	20,016
Carry forward general activity (UDA)	0
18/19 Contracted orthodontic activity (UOA)	0
Carry forward orthodontic activity (UOA)	0
Baseline contract value	£570,691.32

ACCESS*





ACTIVITY



	Adjusted Scheduled Activ	vity (UDA)
Month	2018	2019
April	-132	725
May	1,047	2,303
June	1,723	3,468
July	3,858	5,134
August	5,496	6,925
September	6,836	8,203
October	8,605	10,050
November	10,351	11,521
December	12,028	13,046
January	13,413	14,860
February	15,418	16,678
March	17,188	18,809
April	18,140	19,708
Мау	18,140	19,699
June	18,141	19,700
,		

QUALITY						
	Quantity	Base Number	Contract	AT	Region	England
% of FP17s for the same patient ID Re-attending within 3 months - Children	112	2,192	5.1%	9.5%	12.3%	11.8%
% of FP17s for the same patient ID Re-attending within 3 months - Adults	812	8,067	10.1%	13.7%	15.9%	15.7%
% of FP17s for the same patient ID Re-attending between 3 & 9 months - Children	1,509	2,192	68.8%	60.7%	60.2%	58.9%
% of FP17s for the same patient ID Re-attending between 3 & 9 months - Adults	4,167	8,067	51.7%	54.1%	53.0%	50.8%
% of FP17s for Band 1 Urgent Courses	568	10,223	5.6%	7.5%	9.1%	9.1%
% of FP17s Relating to Free Repair or Replacements	108	10,223	1.1%	1.2%	1.0%	0.8%
% of FP17s Relating to Continuations	122	10,223	1.2%	1.1%	1.0%	0.9%
% of Patients satisfied with the dentistry they have received	7	7	N/A	94.4%	93.2%	92.5%
% of Patients satisfied with the time they had to wait for an appointment	7	7	N/A	86.1%	88.1%	87.0%

^{*} This is based on patients treated on this contract for their most recent course of treatment.



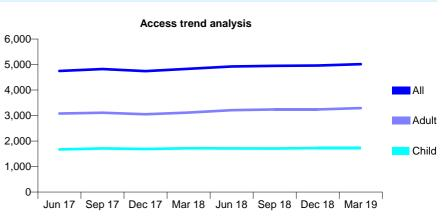
Q51 - Vital Signs At a Glance Contract Report for 253421/0003 - Year end March 2019

Name or company name	MR MA CHOUDHRY
Contract type name	GDS Contract
Purpose of contract	General
Contract start date	01/04/2006
Contract end date	

18/19 Contracted general activity (UDA)	11,573
Carry forward general activity (UDA)	0
18/19 Contracted orthodontic activity (UOA)	0
Carry forward orthodontic activity (UOA)	0
Baseline contract value	£376,419.27

ACCESS*

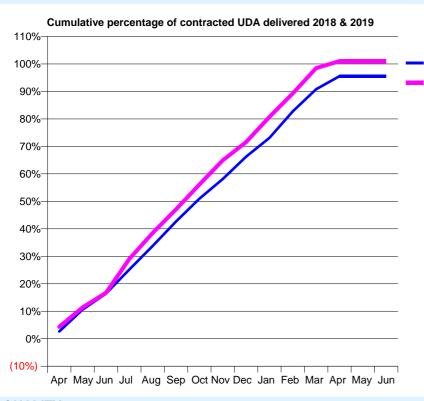




2018

2019

ACTIVITY



	Adjusted Scheduled Acti	vity (UDA)
Month	2018	2019
April	305	502
May	1,228	1,320
June	1,899	1,935
July	2,915	3,360
August	3,909	4,458
September	4,935	5,450
October	5,898	6,491
November	6,725	7,513
December	7,666	8,277
January	8,456	9,338
February	9,577	10,330
March	10,507	11,397
April	11,056	11,690
May	11,056	11,690
June	11,056	11,690

	Quantity	Base Number	Contract	AT	Region	England
% of FP17s for the same patient ID Re-attending within 3 months - Children	181	2,231	8.1%	9.5%	12.3%	11.8%
% of FP17s for the same patient ID Re-attending within 3 months - Adults	896	4,337	20.7%	13.7%	15.9%	15.7%
% of FP17s for the same patient ID Re-attending between 3 & 9 months - Children	1,102	2,231	49.4%	60.7%	60.2%	58.9%
% of FP17s for the same patient ID Re-attending between 3 & 9 months - Adults	1,614	4,337	37.2%	54.1%	53.0%	50.8%
% of FP17s for Band 1 Urgent Courses	976	5,810	16.8%	7.5%	9.1%	9.1%
% of FP17s Relating to Free Repair or Replacements	64	5,810	1.1%	1.2%	1.0%	0.8%
% of FP17s Relating to Continuations	93	5,810	1.6%	1.1%	1.0%	0.9%
% of Patients satisfied with the dentistry they have received	4	4	N/A	94.4%	93.2%	92.5%
% of Patients satisfied with the time they had to wait for an appointment	3	4	N/A	86.1%	88.1%	87.0%

^{*} This is based on patients treated on this contract for their most recent course of treatment.



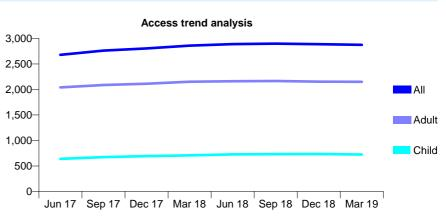
Q51 - Vital Signs At a Glance Contract Report for 263478/0001 - Year end March 2019

Name or company name	Tickhill Dental & Implant Centre Limited
Contract type name	GDS Contract
Purpose of contract	General
Contract start date	01/01/2011
Contract end date	

18/19 Contracted general activity (UDA)	9,040
Carry forward general activity (UDA)	0
18/19 Contracted orthodontic activity (UOA)	0
Carry forward orthodontic activity (UOA)	0
Baseline contract value	£263,076.40

ACCESS*

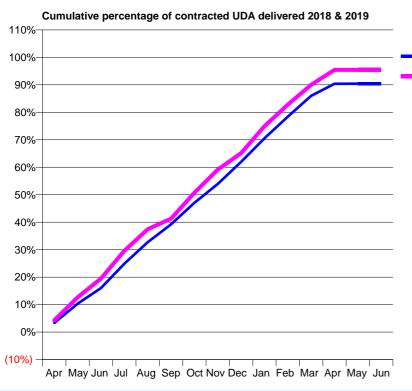




2018

2019

ACTIVITY



Adjusted Scheduled Activity (UDA)			
2018	2019		
302	390		
935	1,146		
1,450	1,762		
2,250	2,676		
2,957	3,385		
3,546	3,733		
4,252	4,587		
4,876	5,345		
5,598	5,887		
6,375	6,773		
7,088	7,485		
7,772	8,135		
8,171	8,628		
8,172	8,626		
8,172	8,626		
	2018 302 935 1,450 2,250 2,957 3,546 4,252 4,876 5,598 6,375 7,088 7,772 8,171 8,172		

QO/LETT 1						
	Quantity	Base Number	Contract	AT	Region	England
% of FP17s for the same patient ID Re-attending within 3 months - Children	73	1,304	5.6%	9.5%	12.3%	11.8%
% of FP17s for the same patient ID Re-attending within 3 months - Adults	539	3,871	13.9%	13.7%	15.9%	15.7%
% of FP17s for the same patient ID Re-attending between 3 & 9 months - Children	965	1,304	74.0%	60.7%	60.2%	58.9%
% of FP17s for the same patient ID Re-attending between 3 & 9 months - Adults	2,784	3,871	71.9%	54.1%	53.0%	50.8%
% of FP17s for Band 1 Urgent Courses	287	5,251	5.5%	7.5%	9.1%	9.1%
% of FP17s Relating to Free Repair or Replacements	18	5,251	0.3%	1.2%	1.0%	0.8%
% of FP17s Relating to Continuations	50	5,251	1.0%	1.1%	1.0%	0.9%
% of Patients satisfied with the dentistry they have received	5	5	N/A	94.4%	93.2%	92.5%
% of Patients satisfied with the time they had to wait for an appointment	5	5	N/A	86.1%	88.1%	87.0%

^{*} This is based on patients treated on this contract for their most recent course of treatment.



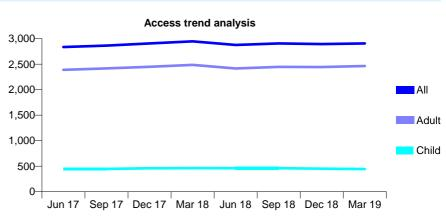
Q51 - Vital Signs At a Glance Contract Report for 320331/0001 - Year end March 2019

Name or company name	MR PR GIBBONS
Contract type name	GDS Contract
Purpose of contract	General
Contract start date	01/04/2006
Contract end date	

10/10/0 1 1 1 1 1 1 1 1 1 1 1 1 1 1	
18/19 Contracted general activity (UDA)	9,483
Carry forward general activity (UDA)	0
18/19 Contracted orthodontic activity (UOA)	0
Carry forward orthodontic activity (UOA)	0
Baseline contract value	£270,398.48

ACCESS*

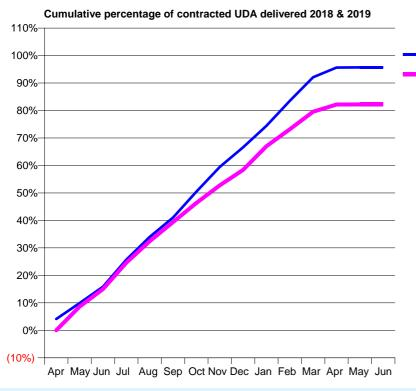




2018

2019

ACTIVITY



Adjusted Scheduled Activity (UDA)			
Month	2018	2019	
April	389	0	
May	940	821	
June	1,505	1,421	
July	2,438	2,332	
August	3,226	3,076	
September	3,890	3,733	
October	4,786	4,396	
November	5,636	5,002	
December	6,315	5,536	
January	7,058	6,353	
February	7,919	6,940	
March	8,735	7,542	
April	9,068	7,792	
May	9,072	7,795	
June	9,072	7,795	

	Quantity	Base Number	Contract	AT	Region	England
% of FP17s for the same patient ID Re-attending within 3 months - Children	81	767	10.6%	9.5%	12.3%	11.8%
% of FP17s for the same patient ID Re-attending within 3 months - Adults	451	3,568	12.6%	13.7%	15.9%	15.7%
% of FP17s for the same patient ID Re-attending between 3 & 9 months - Children	497	767	64.8%	60.7%	60.2%	58.9%
% of FP17s for the same patient ID Re-attending between 3 & 9 months - Adults	2,125	3,568	59.6%	54.1%	53.0%	50.8%
% of FP17s for Band 1 Urgent Courses	21	4,335	0.5%	7.5%	9.1%	9.1%
% of FP17s Relating to Free Repair or Replacements	33	4,335	0.8%	1.2%	1.0%	0.8%
% of FP17s Relating to Continuations	142	4,335	3.3%	1.1%	1.0%	0.9%
% of Patients satisfied with the dentistry they have received	3	4	N/A	94.4%	93.2%	92.5%
% of Patients satisfied with the time they had to wait for an appointment	4	4	N/A	86.1%	88.1%	87.0%

^{*} This is based on patients treated on this contract for their most recent course of treatment.

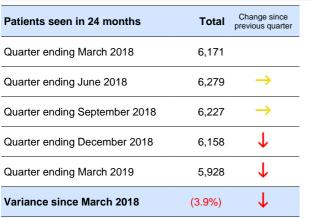


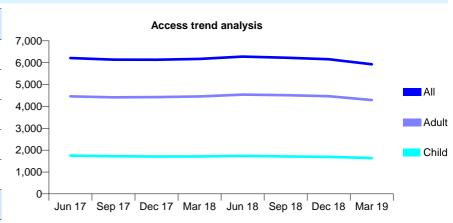
Q51 - Vital Signs At a Glance Contract Report for 325880/0001 - Year end March 2019

Name or company name	Anderson & Broadberry Dental Care
Contract type name	GDS Contract
Purpose of contract	General
Contract start date	01/04/2006
Contract end date	

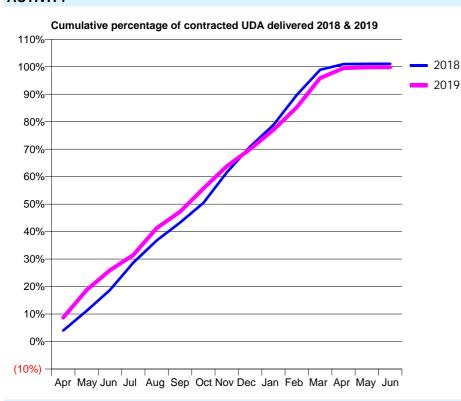
18/19 Contracted general activity (UDA)	16,565
Carry forward general activity (UDA)	-176
18/19 Contracted orthodontic activity (UOA)	0
Carry forward orthodontic activity (UOA)	0
Baseline contract value	£439,618.47

ACCESS*





ACTIVITY



Adjusted Scheduled Act	ivity (UDA)
2018	2019
665	1,444
1,849	3,106
3,106	4,296
4,752	5,214
6,092	6,838
7,165	7,820
8,357	9,222
10,194	10,566
11,745	11,596
13,057	12,758
14,866	14,122
16,381	15,881
16,720	16,484
16,735	16,531
16,741	16,537
	2018 665 1,849 3,106 4,752 6,092 7,165 8,357 10,194 11,745 13,057 14,866 16,381 16,720 16,735

QUALITY						
	Quantity	Base Number	Contract	AT	Region	England
% of FP17s for the same patient ID Re-attending within 3 months - Children	160	2,638	6.1%	9.5%	12.3%	11.8%
% of FP17s for the same patient ID Re-attending within 3 months - Adults	731	6,247	11.7%	13.7%	15.9%	15.7%
% of FP17s for the same patient ID Re-attending between 3 & 9 months - Children	1,798	2,638	68.2%	60.7%	60.2%	58.9%
% of FP17s for the same patient ID Re-attending between 3 & 9 months - Adults	3,678	6,247	58.9%	54.1%	53.0%	50.8%
% of FP17s for Band 1 Urgent Courses	460	9,001	5.1%	7.5%	9.1%	9.1%
% of FP17s Relating to Free Repair or Replacements	173	9,001	1.9%	1.2%	1.0%	0.8%
% of FP17s Relating to Continuations	47	9,001	0.5%	1.1%	1.0%	0.9%
% of Patients satisfied with the dentistry they have received	1	1	N/A	94.4%	93.2%	92.5%
% of Patients satisfied with the time they had to wait for an appointment	1	1	N/A	86.1%	88.1%	87.0%

^{*} This is based on patients treated on this contract for their most recent course of treatment.



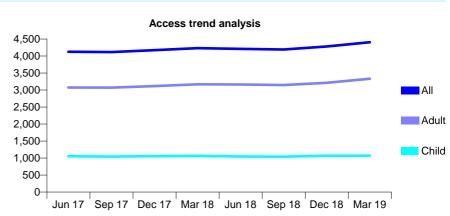
Q51 - Vital Signs At a Glance Contract Report for 327255/0001 - Year end March 2019

Name or company name	High Street Dental Care
Contract type name	GDS Contract
Purpose of contract	General
Contract start date	01/04/2006
Contract end date	

18/19 Contracted general activity (UDA)	12,485
Carry forward general activity (UDA)	37
18/19 Contracted orthodontic activity (UOA)	0
Carry forward orthodontic activity (UOA)	0
Baseline contract value	£406,238.09

ACCESS*

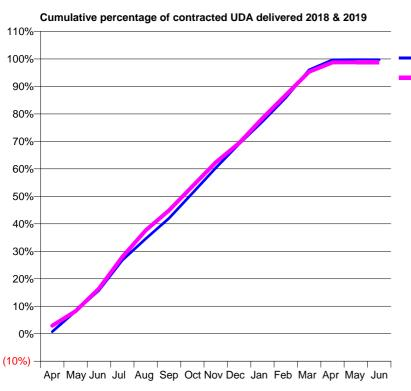




2018

2019

ACTIVITY



	Adjusted Scheduled Acti	vity (UDA)
Month	2018	2019
April	93	366
May	1,025	1,030
June	1,967	2,054
July	3,340	3,489
August	4,316	4,698
September	5,247	5,605
October	6,382	6,693
November	7,531	7,785
December	8,618	8,658
January	9,635	9,789
February	10,724	10,849
March	11,991	11,901
April	12,446	12,325
May	12,452	12,330
June	12,448	12,328
	-	

	Quantity	Base Number	Contract	AT	Region	England
% of FP17s for the same patient ID Re-attending within 3 months - Children	88	1,870	4.7%	9.5%	12.3%	11.8%
% of FP17s for the same patient ID Re-attending within 3 months - Adults	474	5,063	9.4%	13.7%	15.9%	15.7%
% of FP17s for the same patient ID Re-attending between 3 & 9 months - Children	1,385	1,870	74.1%	60.7%	60.2%	58.9%
% of FP17s for the same patient ID Re-attending between 3 & 9 months - Adults	3,313	5,063	65.4%	54.1%	53.0%	50.8%
% of FP17s for Band 1 Urgent Courses	353	6,698	5.3%	7.5%	9.1%	9.1%
% of FP17s Relating to Free Repair or Replacements	94	6,698	1.4%	1.2%	1.0%	0.8%
% of FP17s Relating to Continuations	19	6,698	0.3%	1.1%	1.0%	0.9%
% of Patients satisfied with the dentistry they have received	4	4	N/A	94.4%	93.2%	92.5%
% of Patients satisfied with the time they had to wait for an appointment	4	4	N/A	86.1%	88.1%	87.0%

^{*} This is based on patients treated on this contract for their most recent course of treatment.



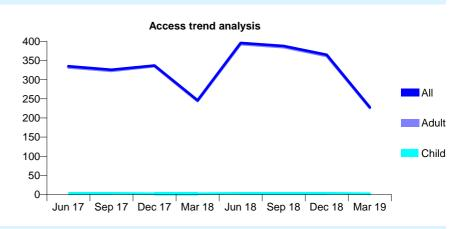
Q51 - Vital Signs At a Glance Contract Report for 327972/0001 - Year end March 2019

Name or company name	MR AP ROSE
Contract type name	PDS Contract
Purpose of contract	General
Contract start date	01/04/2006
Contract end date	31/03/2020

18/19 Contracted general activity (UDA)	1,140
Carry forward general activity (UDA)	-9
18/19 Contracted orthodontic activity (UOA)	0
Carry forward orthodontic activity (UOA)	0
Baseline contract value	£48,862.82

ACCESS*

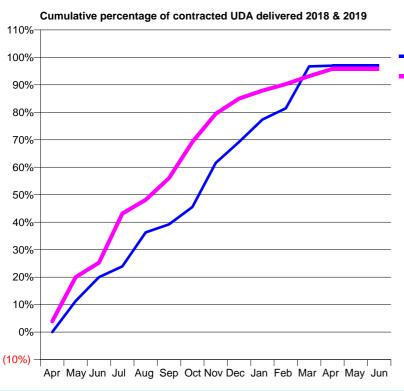
Patients seen in 24 months	Total	Change since previous quarter
Quarter ending March 2018	246	
Quarter ending June 2018	396	1
Quarter ending September 2018	388	1
Quarter ending December 2018	365	1
Quarter ending March 2019	228	1
Variance since March 2018	(7.3%)	1



2018

2019

ACTIVITY



Adjusted Scheduled Activity (UDA)				
Month	2018	2019		
April	0	45		
May	129	228		
June	228	288		
July	273	492		
August	414	549		
September	447	639		
October	519	789		
November	702	906		
December	789	969		
January	882	1,002		
February	928	1,029		
March	1,102	1,062		
April	1,105	1,092		
May	1,105	1,092		
June	1,105	1,092		

QUALITY

QO/LLITT						
	Quantity	Base Number	Contract	AT	Region	England
% of FP17s for the same patient ID Re-attending within 3 months - Children	2	6	33.3%	9.5%	12.3%	11.8%
% of FP17s for the same patient ID Re-attending within 3 months - Adults	57	347	16.4%	13.7%	15.9%	15.7%
% of FP17s for the same patient ID Re-attending between 3 & 9 months - Children	0	6	0.0%	60.7%	60.2%	58.9%
% of FP17s for the same patient ID Re-attending between 3 & 9 months - Adults	3	347	0.9%	54.1%	53.0%	50.8%
% of FP17s for Band 1 Urgent Courses	0	361	0.0%	7.5%	9.1%	9.1%
% of FP17s Relating to Free Repair or Replacements	0	361	0.0%	1.2%	1.0%	0.8%
% of FP17s Relating to Continuations	0	361	0.0%	1.1%	1.0%	0.9%
% of Patients satisfied with the dentistry they have received	0	0	N/A	94.4%	93.2%	92.5%
% of Patients satisfied with the time they had to wait for an appointment	0	0	N/A	86.1%	88.1%	87.0%

^{*} This is based on patients treated on this contract for their most recent course of treatment.

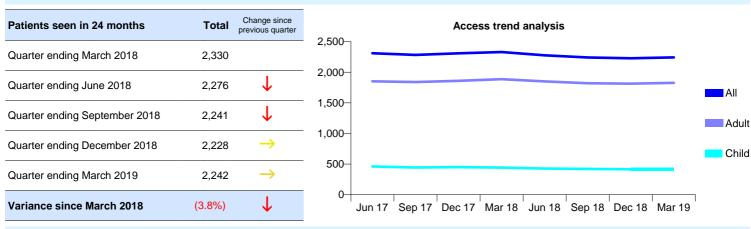


Q51 - Vital Signs At a Glance Contract Report for 352470/0002 - Year end March 2019

Name or company name	MR H CROSSLEY
Contract type name	GDS Contract
Purpose of contract	General
Contract start date	02/09/2012
Contract end date	

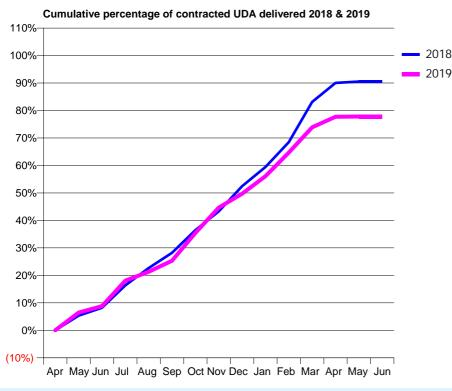
18/19 Contracted general activity (UDA)	7,004
Carry forward general activity (UDA)	0
18/19 Contracted orthodontic activity (UOA)	0
Carry forward orthodontic activity (UOA)	0
Baseline contract value	£199,696.34

ACCESS*



2019

ACTIVITY



	Adjusted Scheduled Activ	vity (UDA)
Month	2018	2019
April	0	0
May	375	453
June	573	616
July	1,147	1,265
August	1,589	1,492
September	1,976	1,773
October	2,552	2,481
November	3,033	3,128
December	3,672	3,481
January	4,162	3,927
February	4,797	4,530
March	5,820	5,175
April	6,304	5,443
May	6,341	5,448
June	6,341	5,449

	Quantity	Base Number	Contract	AT	Region	England
% of FP17s for the same patient ID Re-attending within 3 months - Children	19	514	3.7%	9.5%	12.3%	11.8%
% of FP17s for the same patient ID Re-attending within 3 months - Adults	238	1,965	12.1%	13.7%	15.9%	15.7%
% of FP17s for the same patient ID Re-attending between 3 & 9 months - Children	304	514	59.1%	60.7%	60.2%	58.9%
% of FP17s for the same patient ID Re-attending between 3 & 9 months - Adults	569	1,965	29.0%	54.1%	53.0%	50.8%
% of FP17s for Band 1 Urgent Courses	122	2,429	5.0%	7.5%	9.1%	9.1%
% of FP17s Relating to Free Repair or Replacements	29	2,429	1.2%	1.2%	1.0%	0.8%
% of FP17s Relating to Continuations	62	2,429	2.6%	1.1%	1.0%	0.9%
% of Patients satisfied with the dentistry they have received	1	1	N/A	94.4%	93.2%	92.5%
% of Patients satisfied with the time they had to wait for an appointment	0	1	N/A	86.1%	88.1%	87.0%

^{*} This is based on patients treated on this contract for their most recent course of treatment.



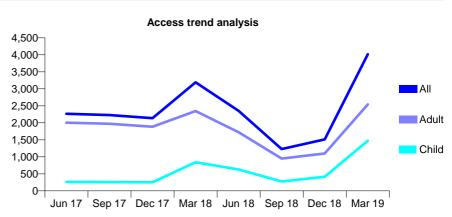
Q51 - Vital Signs At a Glance Contract Report for 563056/0001 - Year end March 2019

Name or company name	MR V ORLIAKLIS
Contract type name	GDS Contract
Purpose of contract	General
Contract start date	01/04/2006
Contract and date	

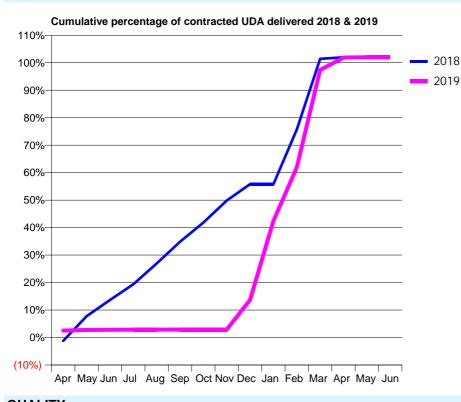
18/19 Contracted general activity (UDA)	7,678
Carry forward general activity (UDA)	-154
18/19 Contracted orthodontic activity (UOA)	0
Carry forward orthodontic activity (UOA)	0
Baseline contract value	£174,459.30

ACCESS*

Patients seen in 24 months	Total	Change since previous quarter
Quarter ending March 2018	3,191	
Quarter ending June 2018	2,352	\
Quarter ending September 2018	1,228	\
Quarter ending December 2018	1,515	1
Quarter ending March 2019	4,016	1
Variance since March 2018	25.9%	1



ACTIVITY



Adjusted Scheduled Activity (UDA)				
Month	2018	2019		
April	-94	193		
May	595	212		
June	1,049	215		
July	1,487	221		
August	2,068	221		
September	2,676	223		
October	3,214	223		
November	3,829	223		
December	4,284	1,050		
January	4,284	3,260		
February	5,813	4,755		
March	7,786	7,474		
April	7,831	7,823		
May	7,832	7,832		
June	7,832	7,832		

QUALITY						
	Quantity	Base Number	Contract	AT	Region	England
% of FP17s for the same patient ID Re-attending within 3 months - Children	42	1,460	2.9%	9.5%	12.3%	11.8%
% of FP17s for the same patient ID Re-attending within 3 months - Adults	84	2,300	3.7%	13.7%	15.9%	15.7%
% of FP17s for the same patient ID Re-attending between 3 & 9 months - Children	17	1,460	1.2%	60.7%	60.2%	58.9%
% of FP17s for the same patient ID Re-attending between 3 & 9 months - Adults	24	2,300	1.0%	54.1%	53.0%	50.8%
% of FP17s for Band 1 Urgent Courses	205	3,914	5.2%	7.5%	9.1%	9.1%
% of FP17s Relating to Free Repair or Replacements	7	3,914	0.2%	1.2%	1.0%	0.8%
% of FP17s Relating to Continuations	0	3,914	0.0%	1.1%	1.0%	0.9%
% of Patients satisfied with the dentistry they have received	2	3	N/A	94.4%	93.2%	92.5%
% of Patients satisfied with the time they had to wait for an appointment	2	3	N/A	86.1%	88.1%	87.0%

^{*} This is based on patients treated on this contract for their most recent course of treatment.



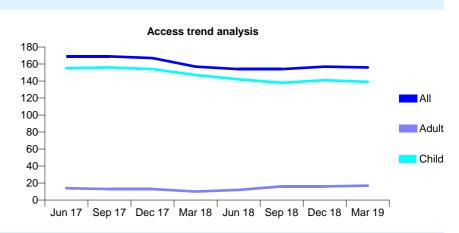
Q51 - Vital Signs At a Glance Contract Report for 567647/0001 - Year end March 2019

Name or company name	MR S HUSSAIN	
Contract type name	GDS Contract	
Purpose of contract	General	
Contract start date	01/04/2006	
Contract end date		

18/19 Contracted general activity (UDA)	400
Carry forward general activity (UDA)	-8
18/19 Contracted orthodontic activity (UOA)	0
Carry forward orthodontic activity (UOA)	0
Baseline contract value	£12,044.82

ACCESS*

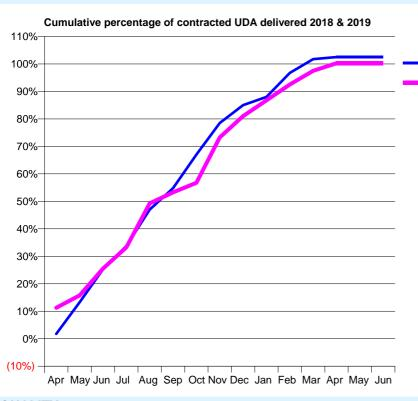
Patients seen in 24 months	Total	Change since previous quarter
Quarter ending March 2018	157	
Quarter ending June 2018	154	1
Quarter ending September 2018	154	\rightarrow
Quarter ending December 2018	157	\rightarrow
Quarter ending March 2019	156	\rightarrow
Variance since March 2018	(0.6%)	\rightarrow



2018

2019

ACTIVITY



	Adjusted Scheduled Activ	ity (UDA)
Month	2018	2019
April	7	45
May	53	63
June	101	102
July	135	133
August	188	197
September	219	213
October	268	227
November	314	293
December	340	324
January	352	347
February	387	370
March	407	390
April	410	401
May	410	401
June	410	401
<u>-</u>		

QUALITY

	Quantity	Base Number	Contract	AT	Region	England
% of FP17s for the same patient ID Re-attending within 3 months - Children	21	259	8.1%	9.5%	12.3%	11.8%
% of FP17s for the same patient ID Re-attending within 3 months - Adults	0	0	N/A	13.7%	15.9%	15.7%
% of FP17s for the same patient ID Re-attending between 3 & 9 months - Children	182	259	70.3%	60.7%	60.2%	58.9%
% of FP17s for the same patient ID Re-attending between 3 & 9 months - Adults	0	0	N/A	54.1%	53.0%	50.8%
% of FP17s for Band 1 Urgent Courses	0	269	0.0%	7.5%	9.1%	9.1%
% of FP17s Relating to Free Repair or Replacements	0	269	0.0%	1.2%	1.0%	0.8%
% of FP17s Relating to Continuations	0	269	0.0%	1.1%	1.0%	0.9%
% of Patients satisfied with the dentistry they have received	0	0	N/A	94.4%	93.2%	92.5%
% of Patients satisfied with the time they had to wait for an appointment	0	0	N/A	86.1%	88.1%	87.0%

^{*} This is based on patients treated on this contract for their most recent course of treatment.

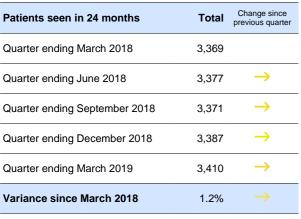


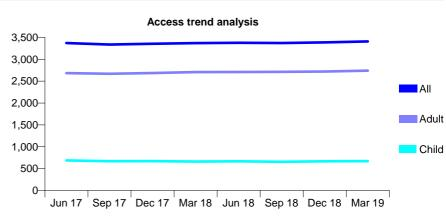
Q51 - Vital Signs At a Glance Contract Report for 568465/0001 - Year end March 2019

Name or company name	MR MB PERCIVAL
Contract type name	GDS Contract
Purpose of contract	General
Contract start date	01/04/2006
Contract end date	

18/19 Contracted general activity (UDA)	9,722
Carry forward general activity (UDA)	0
18/19 Contracted orthodontic activity (UOA)	0
Carry forward orthodontic activity (UOA)	0
Baseline contract value	£300,162.39

ACCESS*

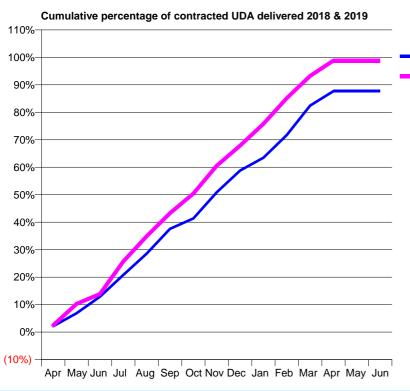




2018

2019

ACTIVITY



	Adjusted Scheduled Activi	ity (UDA)
Month	2018	2019
April	212	245
May	669	1,000
June	1,255	1,351
July	2,022	2,503
August	2,778	3,393
September	3,654	4,208
October	4,021	4,903
November	4,949	5,887
December	5,716	6,597
January	6,171	7,370
February	6,975	8,279
March	8,013	9,063
April	8,526	9,607
May	8,526	9,607
June	8,526	9,607

407.						
	Quantity	Base Number	Contract	AT	Region	England
% of FP17s for the same patient ID Re-attending within 3 months - Children	36	941	3.8%	9.5%	12.3%	11.8%
% of FP17s for the same patient ID Re-attending within 3 months - Adults	532	4,000	13.3%	13.7%	15.9%	15.7%
% of FP17s for the same patient ID Re-attending between 3 & 9 months - Children	523	941	55.6%	60.7%	60.2%	58.9%
% of FP17s for the same patient ID Re-attending between 3 & 9 months - Adults	2,275	4,000	56.9%	54.1%	53.0%	50.8%
% of FP17s for Band 1 Urgent Courses	289	4,944	5.8%	7.5%	9.1%	9.1%
% of FP17s Relating to Free Repair or Replacements	29	4,944	0.6%	1.2%	1.0%	0.8%
% of FP17s Relating to Continuations	55	4,944	1.1%	1.1%	1.0%	0.9%
% of Patients satisfied with the dentistry they have received	2	3	N/A	94.4%	93.2%	92.5%
% of Patients satisfied with the time they had to wait for an appointment	3	3	N/A	86.1%	88.1%	87.0%

^{*} This is based on patients treated on this contract for their most recent course of treatment.

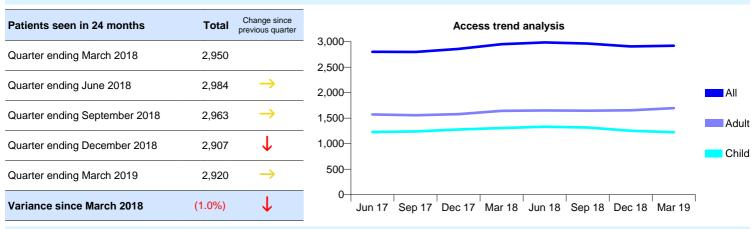


Q51 - Vital Signs At a Glance Contract Report for 572950/0001 - Year end March 2019

Name or company name	Mr Yusuf Hanif Patel
Contract type name	GDS Contract
Purpose of contract	General
Contract start date	01/04/2006
Contract end date	

18/19 Contracted general activity (UDA)	9,012
Carry forward general activity (UDA)	0
18/19 Contracted orthodontic activity (UOA)	0
Carry forward orthodontic activity (UOA)	0
Baseline contract value	£288,757.71

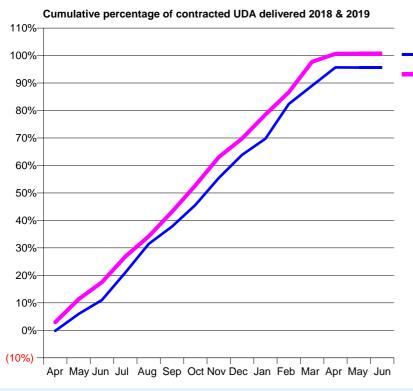
ACCESS*



2018

2019

ACTIVITY



	Adjusted Scheduled Acti	vity (UDA)
Month	2018	2019
April	-18	267
May	538	1,021
June	994	1,579
July	1,893	2,419
August	2,834	3,083
September	3,402	3,886
October	4,111	4,752
November	4,997	5,678
December	5,755	6,290
January	6,285	7,076
February	7,424	7,809
March	8,026	8,808
April	8,622	9,068
May	8,617	9,074
June	8,617	9,074

	Quantity	Base Number	Contract	AT	Region	England
% of FP17s for the same patient ID Re-attending within 3 months - Children	142	1,654	8.6%	9.5%	12.3%	11.8%
% of FP17s for the same patient ID Re-attending within 3 months - Adults	328	2,289	14.3%	13.7%	15.9%	15.7%
% of FP17s for the same patient ID Re-attending between 3 & 9 months - Children	777	1,654	47.0%	60.7%	60.2%	58.9%
% of FP17s for the same patient ID Re-attending between 3 & 9 months - Adults	1,073	2,289	46.9%	54.1%	53.0%	50.8%
% of FP17s for Band 1 Urgent Courses	307	3,830	8.0%	7.5%	9.1%	9.1%
% of FP17s Relating to Free Repair or Replacements	56	3,830	1.5%	1.2%	1.0%	0.8%
% of FP17s Relating to Continuations	15	3,830	0.4%	1.1%	1.0%	0.9%
% of Patients satisfied with the dentistry they have received	0	0	N/A	94.4%	93.2%	92.5%
% of Patients satisfied with the time they had to wait for an appointment	0	0	N/A	86.1%	88.1%	87.0%

^{*} This is based on patients treated on this contract for their most recent course of treatment.



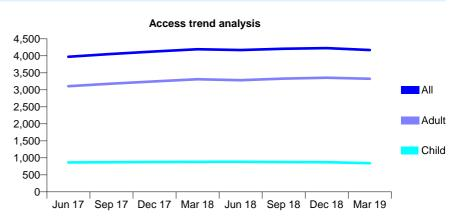
Q51 - Vital Signs At a Glance Contract Report for 572950/0002 - Year end March 2019

Name or company name	Brinsworth Dental Surgery
Contract type name	GDS Contract
Purpose of contract	General
Contract start date	01/04/2006
Contract end date	

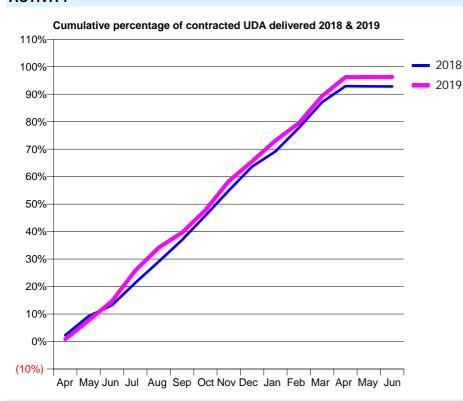
18/19 Contracted general activity (UDA)	12,000
Carry forward general activity (UDA)	0
18/19 Contracted orthodontic activity (UOA)	0
Carry forward orthodontic activity (UOA)	0
Baseline contract value	£404,954.96

ACCESS*

Patients seen in 24 months	Total	Change since previous quarter
Quarter ending March 2018	4,194	
Quarter ending June 2018	4,170	\rightarrow
Quarter ending September 2018	4,209	\rightarrow
Quarter ending December 2018	4,227	\rightarrow
Quarter ending March 2019	4,170	1
Variance since March 2018	(0.6%)	\rightarrow



ACTIVITY



	Adjusted Scheduled Acti	vity (UDA)
Month	2018	2019
April	277	105
May	1,112	923
June	1,586	1,764
July	2,565	3,105
August	3,491	4,100
September	4,433	4,758
October	5,499	5,737
November	6,594	7,009
December	7,637	7,866
January	8,301	8,778
February	9,329	9,538
March	10,456	10,723
April	11,151	11,547
May	11,142	11,550
June	11,139	11,556

QUALITY						
	Quantity	Base Number	Contract	AT	Region	England
% of FP17s for the same patient ID Re-attending within 3 months - Children	102	1,272	8.0%	9.5%	12.3%	11.8%
% of FP17s for the same patient ID Re-attending within 3 months - Adults	678	4,659	14.6%	13.7%	15.9%	15.7%
% of FP17s for the same patient ID Re-attending between 3 & 9 months - Children	762	1,272	59.9%	60.7%	60.2%	58.9%
% of FP17s for the same patient ID Re-attending between 3 & 9 months - Adults	2,429	4,659	52.1%	54.1%	53.0%	50.8%
% of FP17s for Band 1 Urgent Courses	490	5,807	8.4%	7.5%	9.1%	9.1%
% of FP17s Relating to Free Repair or Replacements	159	5,807	2.7%	1.2%	1.0%	0.8%
% of FP17s Relating to Continuations	45	5,807	0.8%	1.1%	1.0%	0.9%
% of Patients satisfied with the dentistry they have received	1	1	N/A	94.4%	93.2%	92.5%
% of Patients satisfied with the time they had to wait for an appointment	1	1	N/A	86.1%	88.1%	87.0%

^{*} This is based on patients treated on this contract for their most recent course of treatment.

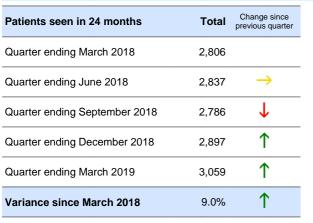


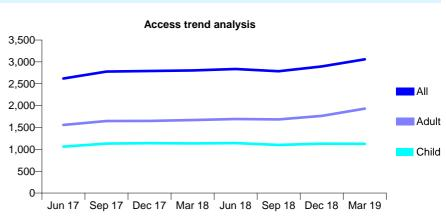
Q51 - Vital Signs At a Glance Contract Report for 572950/0004 - Year end March 2019

Name or company name	Mr Taofik Oyedele	
Contract type name	GDS Contract	
Purpose of contract	General	
Contract start date	01/04/2006	
Contract end date		

18/19 Contracted general activity (UDA)	9,500
Carry forward general activity (UDA)	0
18/19 Contracted orthodontic activity (UOA)	0
Carry forward orthodontic activity (UOA)	0
Baseline contract value	£338,037.85

ACCESS*

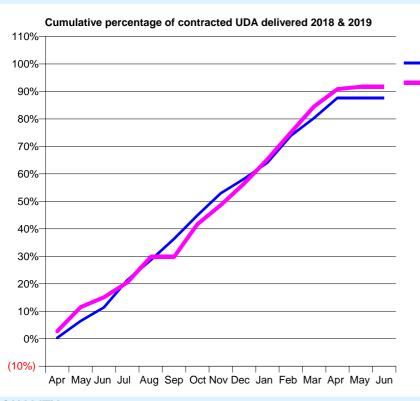




2018

2019

ACTIVITY



	Adjusted Scheduled Activi	ity (UDA)
Month	2018	2019
April	32	260
May	613	1,091
June	1,086	1,433
July	2,028	1,947
August	2,717	2,828
September	3,453	2,828
October	4,264	3,956
November	5,028	4,619
December	5,528	5,364
January	6,086	6,206
February	7,017	7,127
March	7,633	8,031
April	8,328	8,630
May	8,329	8,711
June	8,329	8,711

QUALITY

	Quantity	Base Number	Contract	AT	Region	England
% of FP17s for the same patient ID Re-attending within 3 months - Children	133	1,548	8.6%	9.5%	12.3%	11.8%
% of FP17s for the same patient ID Re-attending within 3 months - Adults	324	2,262	14.3%	13.7%	15.9%	15.7%
% of FP17s for the same patient ID Re-attending between 3 & 9 months - Children	796	1,548	51.4%	60.7%	60.2%	58.9%
% of FP17s for the same patient ID Re-attending between 3 & 9 months - Adults	818	2,262	36.2%	54.1%	53.0%	50.8%
% of FP17s for Band 1 Urgent Courses	611	3,702	16.5%	7.5%	9.1%	9.1%
% of FP17s Relating to Free Repair or Replacements	26	3,702	0.7%	1.2%	1.0%	0.8%
% of FP17s Relating to Continuations	6	3,702	0.2%	1.1%	1.0%	0.9%
% of Patients satisfied with the dentistry they have received	0	1	N/A	94.4%	93.2%	92.5%
% of Patients satisfied with the time they had to wait for an appointment	0	1	N/A	86.1%	88.1%	87.0%

^{*} This is based on patients treated on this contract for their most recent course of treatment.



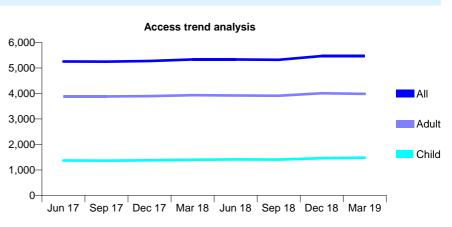
Q51 - Vital Signs At a Glance Contract Report for 572950/0005 - Year end March 2019

Name or company name	MR R JOSEPH
Contract type name	GDS Contract
Purpose of contract	General
Contract start date	01/04/2007
Contract end date	

18/19 Contracted general activity (UDA)	17,802
Carry forward general activity (UDA)	0
18/19 Contracted orthodontic activity (UOA)	0
Carry forward orthodontic activity (UOA)	0
Baseline contract value	£513,302.29

ACCESS*

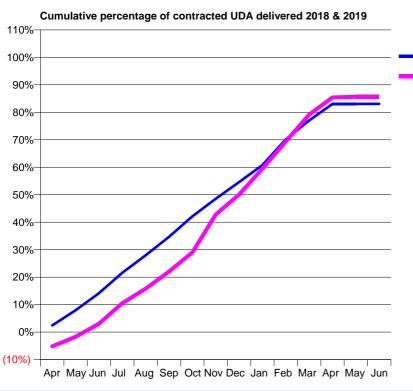




2018

2019

ACTIVITY



	Adjusted Scheduled Activ	ity (UDA)
Month	2018	2019
April	433	-921
May	1,418	-309
June	2,520	543
July	3,846	1,875
August	4,979	2,812
September	6,173	3,926
October	7,497	5,161
November	8,641	7,617
December	9,717	8,912
January	10,825	10,582
February	12,487	12,345
March	13,711	14,089
April	14,784	15,206
May	14,784	15,243
June	14,790	15,244

	Quantity	Base Number	Contract	AT	Region	England
% of FP17s for the same patient ID Re-attending within 3 months - Children	230	2,533	9.1%	9.5%	12.3%	11.8%
% of FP17s for the same patient ID Re-attending within 3 months - Adults	777	6,093	12.8%	13.7%	15.9%	15.7%
% of FP17s for the same patient ID Re-attending between 3 & 9 months - Children	1,595	2,533	63.0%	60.7%	60.2%	58.9%
% of FP17s for the same patient ID Re-attending between 3 & 9 months - Adults	3,617	6,093	59.4%	54.1%	53.0%	50.8%
% of FP17s for Band 1 Urgent Courses	647	8,368	7.7%	7.5%	9.1%	9.1%
% of FP17s Relating to Free Repair or Replacements	115	8,368	1.4%	1.2%	1.0%	0.8%
% of FP17s Relating to Continuations	37	8,368	0.4%	1.1%	1.0%	0.9%
% of Patients satisfied with the dentistry they have received	5	5	N/A	94.4%	93.2%	92.5%
% of Patients satisfied with the time they had to wait for an appointment	5	5	N/A	86.1%	88.1%	87.0%

^{*} This is based on patients treated on this contract for their most recent course of treatment.

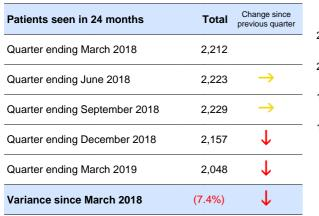


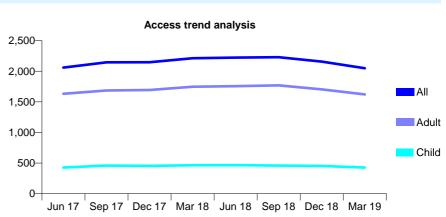
Q51 - Vital Signs At a Glance Contract Report for 620637/0001 - Year end March 2019

Name or company name	MR H McWilliam
Contract type name	GDS Contract
Purpose of contract	General
Contract start date	01/04/2006
Contract end date	

18/19 Contracted general activity (UDA)	5,337
Carry forward general activity (UDA)	-98
18/19 Contracted orthodontic activity (UOA)	0
Carry forward orthodontic activity (UOA)	0
Baseline contract value	£155,313.92

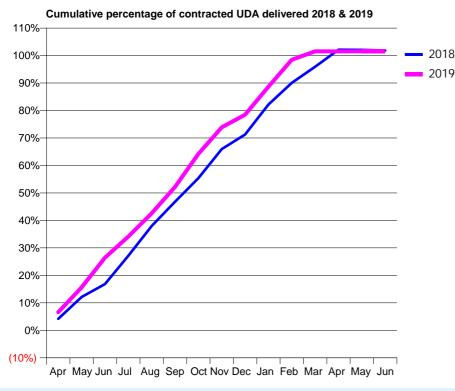
ACCESS*





2019

ACTIVITY



	Adjusted Scheduled Activ	ity (UDA)
Month	2018	2019
April	224	353
May	648	836
June	898	1,411
July	1,447	1,821
August	2,027	2,274
September	2,496	2,784
October	2,955	3,427
November	3,520	3,943
December	3,801	4,187
January	4,386	4,732
February	4,807	5,256
March	5,120	5,418
April	5,450	5,417
May	5,447	5,418
June	5,435	5,418

	Quantity	Base Number	Contract	AT	Region	England
% of FP17s for the same patient ID Re-attending within 3 months - Children	46	739	6.2%	9.5%	12.3%	11.8%
% of FP17s for the same patient ID Re-attending within 3 months - Adults	189	2,258	8.4%	13.7%	15.9%	15.7%
% of FP17s for the same patient ID Re-attending between 3 & 9 months - Children	410	739	55.5%	60.7%	60.2%	58.9%
% of FP17s for the same patient ID Re-attending between 3 & 9 months - Adults	1,069	2,258	47.3%	54.1%	53.0%	50.8%
% of FP17s for Band 1 Urgent Courses	121	2,800	4.3%	7.5%	9.1%	9.1%
% of FP17s Relating to Free Repair or Replacements	16	2,800	0.6%	1.2%	1.0%	0.8%
% of FP17s Relating to Continuations	31	2,800	1.1%	1.1%	1.0%	0.9%
% of Patients satisfied with the dentistry they have received	0	0	N/A	94.4%	93.2%	92.5%
% of Patients satisfied with the time they had to wait for an appointment	0	0	N/A	86.1%	88.1%	87.0%

^{*} This is based on patients treated on this contract for their most recent course of treatment.



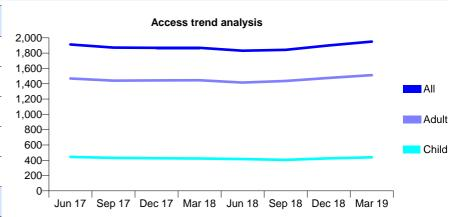
Q51 - Vital Signs At a Glance Contract Report for 638714/0001 - Year end March 2019

Name or company name	MR JA STOREY
Contract type name	GDS Contract
Purpose of contract	General
Contract start date	01/04/2006
Contract end date	

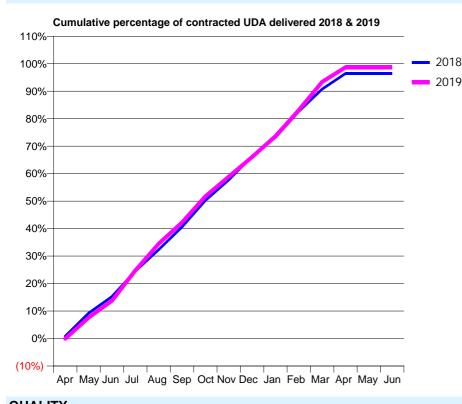
18/19 Contracted general activity (UDA)	7,500
Carry forward general activity (UDA)	266
18/19 Contracted orthodontic activity (UOA)	0
Carry forward orthodontic activity (UOA)	0
Baseline contract value	£218,276.10

ACCESS*





ACTIVITY



	Adjusted Scheduled Activ	ity (UDA)
Month	2018	2019
April	65	-6
May	694	572
June	1,146	1,034
July	1,838	1,857
August	2,425	2,588
September	3,047	3,167
October	3,768	3,879
November	4,331	4,419
December	4,975	4,953
January	5,491	5,523
February	6,200	6,234
March	6,808	7,003
April	7,234	7,403
May	7,234	7,403
June	7,234	7,403

QUALITY Quantity **Base Number** Contract ΑT Region **England** 9.5% % of FP17s for the same patient ID Re-attending within 3 months - Children 5.9% 11.8% 50 852 12.3% % of FP17s for the same patient ID Re-attending within 3 months - Adults 349 2,663 13.1% 13.7% 15.9% 15.7% % of FP17s for the same patient ID Re-attending between 3 $\&\,9$ months - Children 653 852 76.6% 60.7% 60.2% 58.9% 53.0% % of FP17s for the same patient ID Re-attending between 3 & 9 months - Adults 68.4% 54.1% 50.8% 1,822 2,663 % of FP17s for Band 1 Urgent Courses 138 3,498 3.9% 7.5% 9.1% 9.1% % of FP17s Relating to Free Repair or Replacements 1.2% 40 3,498 1.1% 1.0% 0.8% % of FP17s Relating to Continuations 89 3.498 2.5% 1.1% 1.0% 0.9% % of Patients satisfied with the dentistry they have received N/A 94.4% 93.2% 92.5% 0 % of Patients satisfied with the time they had to wait for an appointment 0 N/A 86.1% 88.1% 87.0%

^{*} This is based on patients treated on this contract for their most recent course of treatment.



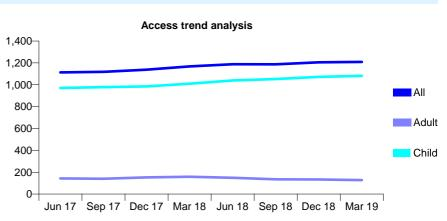
Q51 - Vital Signs At a Glance Contract Report for 643300/0001 - Year end March 2019

Name or company name	MR DM HILTON
Contract type name	GDS Contract
Purpose of contract	General
Contract start date	01/04/2006
Contract end date	

18/19 Contracted general activity (UDA)	2,650
Carry forward general activity (UDA)	46
18/19 Contracted orthodontic activity (UOA)	0
Carry forward orthodontic activity (UOA)	0
Baseline contract value	£75,166.80

ACCESS*

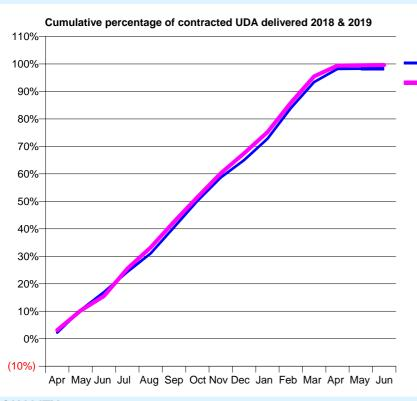




2018

2019

ACTIVITY



	Adjusted Scheduled Activity (UDA)			
Month	2018	2019		
April	59	83		
May	276	271		
June	450	411		
July	644	676		
August	823	881		
September	1,075	1,128		
October	1,328	1,365		
November	1,555	1,596		
December	1,722	1,788		
January	1,928	1,992		
February	2,224	2,276		
March	2,475	2,530		
April	2,601	2,634		
May	2,604	2,637		
June	2,604	2,639		

QUALITY

	Quantity	Base Number	Contract	AT	Region	England
% of FP17s for the same patient ID Re-attending within 3 months - Children	169	1,941	8.7%	9.5%	12.3%	11.8%
% of FP17s for the same patient ID Re-attending within 3 months - Adults	8	100	8.0%	13.7%	15.9%	15.7%
% of FP17s for the same patient ID Re-attending between 3 & 9 months - Children	1,379	1,941	71.0%	60.7%	60.2%	58.9%
% of FP17s for the same patient ID Re-attending between 3 & 9 months - Adults	63	100	63.0%	54.1%	53.0%	50.8%
% of FP17s for Band 1 Urgent Courses	7	2,017	0.3%	7.5%	9.1%	9.1%
% of FP17s Relating to Free Repair or Replacements	0	2,017	0.0%	1.2%	1.0%	0.8%
% of FP17s Relating to Continuations	0	2,017	0.0%	1.1%	1.0%	0.9%
% of Patients satisfied with the dentistry they have received	1	1	N/A	94.4%	93.2%	92.5%
% of Patients satisfied with the time they had to wait for an appointment	1	1	N/A	86.1%	88.1%	87.0%

^{*} This is based on patients treated on this contract for their most recent course of treatment.

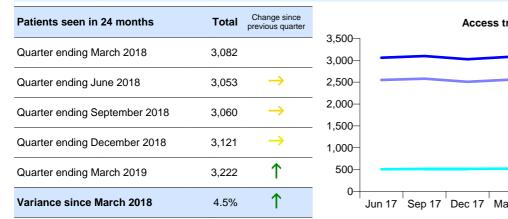


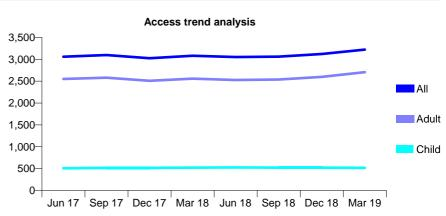
Q51 - Vital Signs At a Glance Contract Report for 648566/0001 - Year end March 2019

Name or company name	MR MM HOOPER
Contract type name	GDS Contract
Purpose of contract	General
Contract start date	01/04/2006
Contract end date	

18/19 Contracted general activity (UDA)	7,935
Carry forward general activity (UDA)	0
18/19 Contracted orthodontic activity (UOA)	0
Carry forward orthodontic activity (UOA)	0
Baseline contract value	£230,894.21

ACCESS*

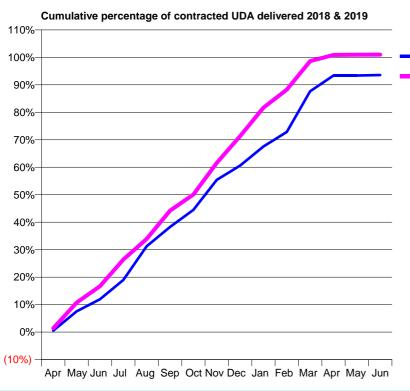




2018

2019

ACTIVITY



Adjusted Scheduled Activ	ity (UDA)
2018	2019
43	113
599	851
948	1,326
1,504	2,094
2,482	2,694
3,037	3,507
3,531	3,974
4,397	4,885
4,806	5,659
5,360	6,481
5,782	7,002
6,954	7,826
7,410	8,004
7,410	8,009
7,425	8,013
	2018 43 599 948 1,504 2,482 3,037 3,531 4,397 4,806 5,360 5,782 6,954 7,410 7,410

Quantity	Base Number	Contract	AT	Region	England
73	810	9.0%	9.5%	12.3%	11.8%
423	3,875	10.9%	13.7%	15.9%	15.7%
461	810	56.9%	60.7%	60.2%	58.9%
1,467	3,875	37.9%	54.1%	53.0%	50.8%
1,296	4,541	28.5%	7.5%	9.1%	9.1%
11	4,541	0.2%	1.2%	1.0%	0.8%
33	4,541	0.7%	1.1%	1.0%	0.9%
1	2	N/A	94.4%	93.2%	92.5%
2	2	N/A	86.1%	88.1%	87.0%
	73 423 461 1,467 1,296 11 33	73 810 423 3,875 461 810 1,467 3,875 1,296 4,541 11 4,541 33 4,541 1 2	73 810 9.0% 423 3,875 10.9% 461 810 56.9% 1,467 3,875 37.9% 1,296 4,541 28.5% 11 4,541 0.2% 33 4,541 0.7% 1 2 N/A	73 810 9.0% 9.5% 423 3,875 10.9% 13.7% 461 810 56.9% 60.7% 1,467 3,875 37.9% 54.1% 1,296 4,541 28.5% 7.5% 11 4,541 0.2% 1.2% 33 4,541 0.7% 1.1% 1 2 N/A 94.4%	73 810 9.0% 9.5% 12.3% 423 3,875 10.9% 13.7% 15.9% 461 810 56.9% 60.7% 60.2% 1,467 3,875 37.9% 54.1% 53.0% 1,296 4,541 28.5% 7.5% 9.1% 11 4,541 0.2% 1.2% 1.0% 33 4,541 0.7% 1.1% 1.0% 1 2 N/A 94.4% 93.2%

^{*} This is based on patients treated on this contract for their most recent course of treatment.

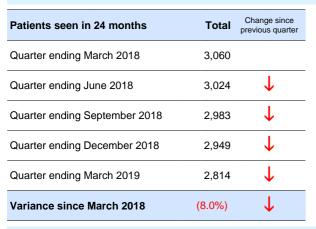


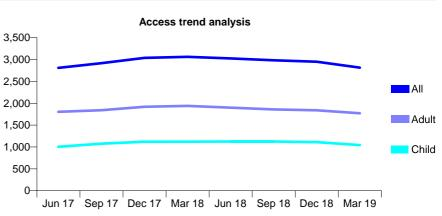
Q51 - Vital Signs At a Glance Contract Report for 648655/0004 - Year end March 2019

Name or company name	MR JA GATUS
Contract type name	GDS Contract
Purpose of contract	General
Contract start date	01/04/2006
Contract end date	

18/19 Contracted general activity (UDA)	8,192
Carry forward general activity (UDA)	-81
18/19 Contracted orthodontic activity (UOA)	0
Carry forward orthodontic activity (UOA)	0
Baseline contract value	£238,398.25

ACCESS*

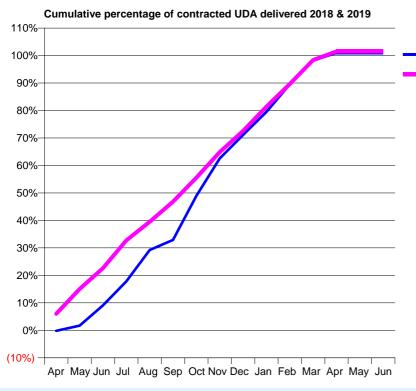




2018

2019

ACTIVITY



	Adjusted Scheduled Activ	vity (UDA)
Month	2018	2019
April	-17	494
May	141	1,234
June	742	1,851
July	1,461	2,681
August	2,395	3,238
September	2,696	3,835
October	4,009	4,551
November	5,127	5,314
December	5,824	5,944
January	6,512	6,668
February	7,334	7,344
March	8,040	8,058
April	8,273	8,314
May	8,273	8,314
June	8,273	8,314

401.						
	Quantity	Base Number	Contract	AT	Region	England
% of FP17s for the same patient ID Re-attending within 3 months - Children	131	1,782	7.4%	9.5%	12.3%	11.8%
% of FP17s for the same patient ID Re-attending within 3 months - Adults	444	2,941	15.1%	13.7%	15.9%	15.7%
% of FP17s for the same patient ID Re-attending between 3 & 9 months - Children	1,335	1,782	74.9%	60.7%	60.2%	58.9%
% of FP17s for the same patient ID Re-attending between 3 & 9 months - Adults	1,942	2,941	66.0%	54.1%	53.0%	50.8%
% of FP17s for Band 1 Urgent Courses	400	4,718	8.5%	7.5%	9.1%	9.1%
% of FP17s Relating to Free Repair or Replacements	11	4,718	0.2%	1.2%	1.0%	0.8%
% of FP17s Relating to Continuations	29	4,718	0.6%	1.1%	1.0%	0.9%
% of Patients satisfied with the dentistry they have received	0	0	N/A	94.4%	93.2%	92.5%
% of Patients satisfied with the time they had to wait for an appointment	0	0	N/A	86.1%	88.1%	87.0%

^{*} This is based on patients treated on this contract for their most recent course of treatment.

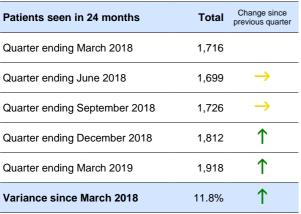


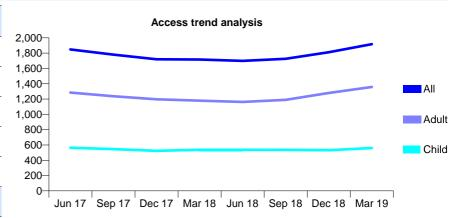
Q51 - Vital Signs At a Glance Contract Report for 657271/0001 - Year end March 2019

Name or company name	MR A BAGGA
Contract type name	GDS Contract
Purpose of contract	General
Contract start date	01/04/2006
Contract and date	

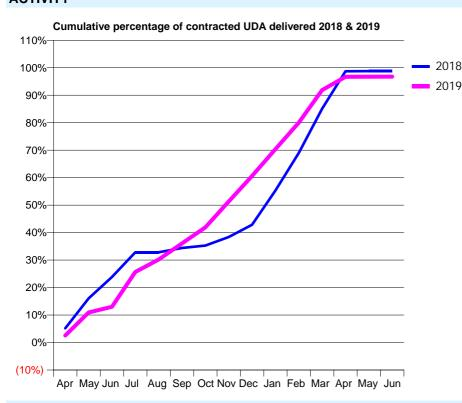
18/19 Contracted general activity (UDA)	5,584
Carry forward general activity (UDA)	68
18/19 Contracted orthodontic activity (UOA)	0
Carry forward orthodontic activity (UOA)	0
Baseline contract value	£172,248.88

ACCESS*





ACTIVITY



	Adjusted Scheduled Activ	ity (UDA)
Month	2018	2019
April	290	143
May	896	610
June	1,332	726
July	1,834	1,432
August	1,834	1,688
September	1,923	2,014
October	1,971	2,340
November	2,144	2,867
December	2,392	3,384
January	3,088	3,931
February	3,853	4,470
March	4,752	5,130
April	5,512	5,399
May	5,515	5,400
June	5,516	5,403

QUALITY						
	Quantity	Base Number	Contract	AT	Region	England
% of FP17s for the same patient ID Re-attending within 3 months - Children	25	692	3.6%	9.5%	12.3%	11.8%
% of FP17s for the same patient ID Re-attending within 3 months - Adults	237	1,794	13.2%	13.7%	15.9%	15.7%
% of FP17s for the same patient ID Re-attending between 3 & 9 months - Children	329	692	47.5%	60.7%	60.2%	58.9%
% of FP17s for the same patient ID Re-attending between 3 & 9 months - Adults	717	1,794	40.0%	54.1%	53.0%	50.8%
% of FP17s for Band 1 Urgent Courses	217	2,375	9.1%	7.5%	9.1%	9.1%
% of FP17s Relating to Free Repair or Replacements	16	2,375	0.7%	1.2%	1.0%	0.8%
% of FP17s Relating to Continuations	2	2,375	0.1%	1.1%	1.0%	0.9%
% of Patients satisfied with the dentistry they have received	0	0	N/A	94.4%	93.2%	92.5%
% of Patients satisfied with the time they had to wait for an appointment	0	0	N/A	86.1%	88.1%	87.0%

^{*} This is based on patients treated on this contract for their most recent course of treatment.

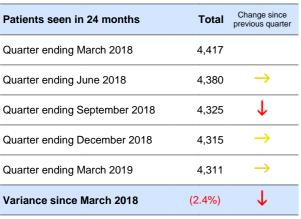


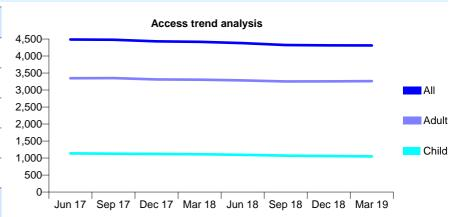
Q51 - Vital Signs At a Glance Contract Report for 661325/0001 - Year end March 2019

Name or company name	MR S KHAZENIFAR
Contract type name	GDS Contract
Purpose of contract	General
Contract start date	01/04/2006
Contract end date	

18/19 Contracted general activity (UDA)	16,254
Carry forward general activity (UDA)	601
18/19 Contracted orthodontic activity (UOA)	0
Carry forward orthodontic activity (UOA)	0
Baseline contract value	£492,911.71

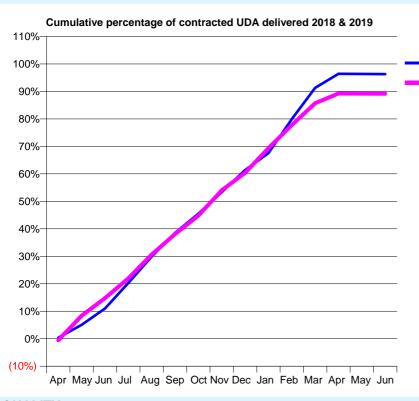
ACCESS*





2018

ACTIVITY



	Adjusted Scheduled Activity (UDA)				
Month	2018	2019			
April	62	-91			
May	821	1,362			
June	1,784	2,398			
July	3,296	3,570			
August	4,860	4,981			
September	6,258	6,190			
October	7,396	7,283			
November	8,674	8,779			
December	9,973	9,811			
January	10,979	11,271			
February	12,989	12,636			
March	14,838	13,928			
April	15,667	14,504			
May	15,662	14,497			
June	15,653	14,493			

QUALITY

~~·						
	Quantity	Base Number	Contract	AT	Region	England
% of FP17s for the same patient ID Re-attending within 3 months - Children	203	1,781	11.4%	9.5%	12.3%	11.8%
% of FP17s for the same patient ID Re-attending within 3 months - Adults	1,000	5,124	19.5%	13.7%	15.9%	15.7%
% of FP17s for the same patient ID Re-attending between 3 & 9 months - Children	1,121	1,781	62.9%	60.7%	60.2%	58.9%
% of FP17s for the same patient ID Re-attending between 3 & 9 months - Adults	2,891	5,124	56.4%	54.1%	53.0%	50.8%
% of FP17s for Band 1 Urgent Courses	704	6,852	10.3%	7.5%	9.1%	9.1%
% of FP17s Relating to Free Repair or Replacements	123	6,852	1.8%	1.2%	1.0%	0.8%
% of FP17s Relating to Continuations	36	6,852	0.5%	1.1%	1.0%	0.9%
% of Patients satisfied with the dentistry they have received	3	3	N/A	94.4%	93.2%	92.5%
% of Patients satisfied with the time they had to wait for an appointment	3	3	N/A	86.1%	88.1%	87.0%

^{*} This is based on patients treated on this contract for their most recent course of treatment.

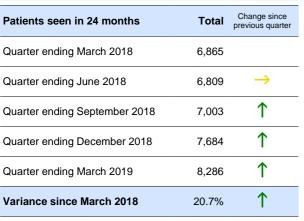


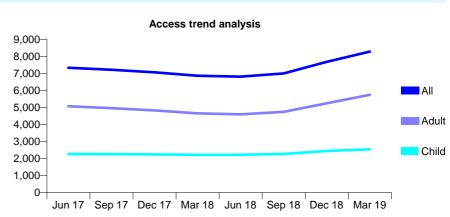
Q51 - Vital Signs At a Glance Contract Report for 682721/0002 - Year end March 2019

Name or company name	Broadfield Dental Practice
Contract type name	GDS Contract
Purpose of contract	General
Contract start date	01/10/2008
Contract end date	

18/19 Contracted general activity (UDA)	18,750
Carry forward general activity (UDA)	0
18/19 Contracted orthodontic activity (UOA)	0
Carry forward orthodontic activity (UOA)	0
Baseline contract value	£578,378.68

ACCESS*

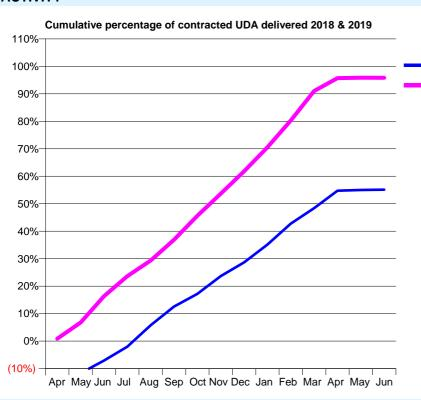




2018

2019

ACTIVITY



	Adjusted Scheduled Activ	vity (UDA)
Month	2018	2019
April	-2,665	166
May	-2,188	1,270
June	-1,332	3,058
July	-386	4,432
August	1,083	5,501
September	2,360	6,915
October	3,224	8,557
November	4,440	10,062
December	5,372	11,581
January	6,585	13,230
February	8,019	15,057
March	9,075	17,067
April	10,263	17,945
May	10,314	17,969
June	10,334	17,966

407.						
	Quantity	Base Number	Contract	AT	Region	England
% of FP17s for the same patient ID Re-attending within 3 months - Children	189	3,664	5.2%	9.5%	12.3%	11.8%
% of FP17s for the same patient ID Re-attending within 3 months - Adults	949	7,856	12.1%	13.7%	15.9%	15.7%
% of FP17s for the same patient ID Re-attending between 3 & 9 months - Children	1,803	3,664	49.2%	60.7%	60.2%	58.9%
% of FP17s for the same patient ID Re-attending between 3 & 9 months - Adults	3,180	7,856	40.5%	54.1%	53.0%	50.8%
% of FP17s for Band 1 Urgent Courses	498	10,113	4.9%	7.5%	9.1%	9.1%
% of FP17s Relating to Free Repair or Replacements	73	10,113	0.7%	1.2%	1.0%	0.8%
% of FP17s Relating to Continuations	197	10,113	1.9%	1.1%	1.0%	0.9%
% of Patients satisfied with the dentistry they have received	5	5	N/A	94.4%	93.2%	92.5%
% of Patients satisfied with the time they had to wait for an appointment	3	5	N/A	86.1%	88.1%	87.0%

^{*} This is based on patients treated on this contract for their most recent course of treatment.

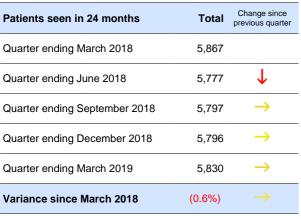


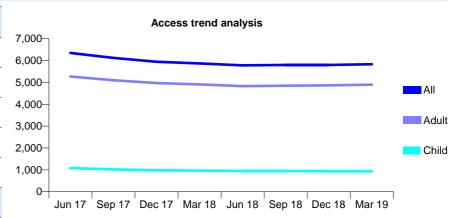
Q51 - Vital Signs At a Glance Contract Report for 725005/0002 - Year end March 2019

Name or company name	A J Cale Limited
Contract type name	GDS Contract
Purpose of contract	General
Contract start date	01/06/2015
Contract end date	

18/19 Contracted general activity (UDA)	20,350
Carry forward general activity (UDA)	0
18/19 Contracted orthodontic activity (UOA)	0
Carry forward orthodontic activity (UOA)	0
Baseline contract value	£580,214.23

ACCESS*

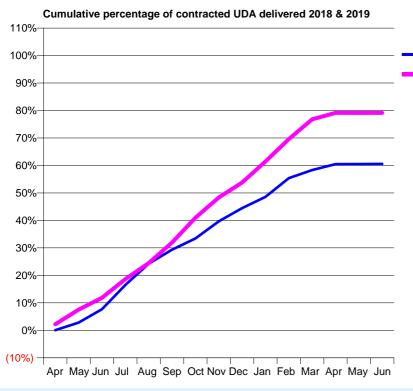




2018

2019

ACTIVITY



	Adjusted Scheduled Act	tivity (UDA)
Month	2018	2019
April	7	446
May	709	1,534
June	1,949	2,410
July	4,187	3,789
August	6,149	4,981
September	7,438	6,500
October	8,474	8,336
November	10,047	9,835
December	11,271	10,948
January	12,310	12,502
February	14,037	14,160
March	14,788	15,630
April	15,326	16,105
May	15,341	16,102
June	15,350	16,105

	Quantity	Base Number	Contract	AT	Region	England
% of FP17s for the same patient ID Re-attending within 3 months - Children	64	1,269	5.0%	9.5%	12.3%	11.8%
% of FP17s for the same patient ID Re-attending within 3 months - Adults	855	6,415	13.3%	13.7%	15.9%	15.7%
% of FP17s for the same patient ID Re-attending between 3 & 9 months - Children	588	1,269	46.3%	60.7%	60.2%	58.9%
% of FP17s for the same patient ID Re-attending between 3 & 9 months - Adults	2,326	6,415	36.3%	54.1%	53.0%	50.8%
% of FP17s for Band 1 Urgent Courses	575	7,652	7.5%	7.5%	9.1%	9.1%
% of FP17s Relating to Free Repair or Replacements	104	7,652	1.4%	1.2%	1.0%	0.8%
% of FP17s Relating to Continuations	76	7,652	1.0%	1.1%	1.0%	0.9%
% of Patients satisfied with the dentistry they have received	2	2	N/A	94.4%	93.2%	92.5%
% of Patients satisfied with the time they had to wait for an appointment	2	2	N/A	86.1%	88.1%	87.0%

^{*} This is based on patients treated on this contract for their most recent course of treatment.

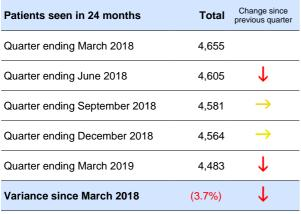


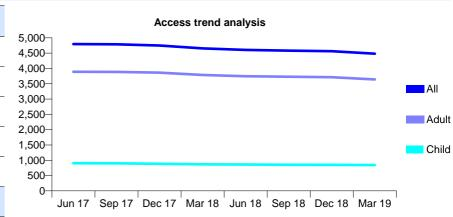
Q51 - Vital Signs At a Glance Contract Report for 725900/0001 - Year end March 2019

Name or company name	F P Dental
Contract type name	GDS Contract
Purpose of contract	General
Contract start date	01/04/2009
Contract end date	

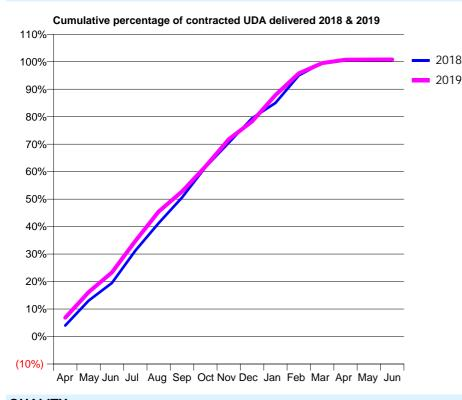
18/19 Contracted general activity (UDA)	13,301
Carry forward general activity (UDA)	-120
18/19 Contracted orthodontic activity (UOA)	0
Carry forward orthodontic activity (UOA)	0
Baseline contract value	£379,236.51

ACCESS*





ACTIVITY



	Adjusted Scheduled Activ	vity (UDA)
Month	2018	2019
April	534	912
May	1,737	2,149
June	2,595	3,107
July	4,155	4,623
August	5,491	6,051
September	6,725	7,021
October	8,192	8,226
November	9,383	9,545
December	10,567	10,412
January	11,304	11,683
February	12,637	12,737
March	13,244	13,235
April	13,407	13,397
May	13,416	13,402
June	13,421	13,405

QUALITY Quantity **Base Number** Contract ΑT Region **England** 9.5% 12.3% % of FP17s for the same patient ID Re-attending within 3 months - Children 6.7% 11.8% 101 1,504 % of FP17s for the same patient ID Re-attending within 3 months - Adults 519 5,568 9.3% 13.7% 15.9% 15.7% % of FP17s for the same patient ID Re-attending between 3 $\&\,9$ months - Children 1,017 1,504 67.6% 60.7% 60.2% 58.9% 66.1% 53.0% % of FP17s for the same patient ID Re-attending between 3 & 9 months - Adults 54.1% 50.8% 3,680 5,568 % of FP17s for Band 1 Urgent Courses 221 7,054 3.1% 7.5% 9.1% 9.1% % of FP17s Relating to Free Repair or Replacements 7,054 1.2% 0.8% 24 0.3% 1.0% % of FP17s Relating to Continuations 19 7.054 0.3% 1.1% 1.0% 0.9% % of Patients satisfied with the dentistry they have received 3 N/A 94.4% 93.2% 92.5% 3 % of Patients satisfied with the time they had to wait for an appointment 2 N/A 86.1% 88.1% 87.0%

^{*} This is based on patients treated on this contract for their most recent course of treatment.

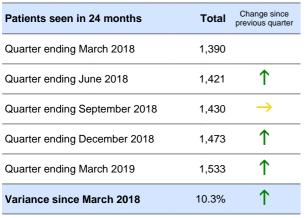


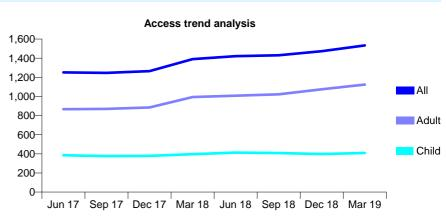
Q51 - Vital Signs At a Glance Contract Report for 725943/0001 - Year end March 2019

Name or company name	Mr D Leung
Contract type name	GDS Contract
Purpose of contract	General
Contract start date	01/04/2006
Contract end date	

18/19 Contracted general activity (UDA)	4,996
Carry forward general activity (UDA)	106
18/19 Contracted orthodontic activity (UOA)	0
Carry forward orthodontic activity (UOA)	0
Baseline contract value	£163,139.94

ACCESS*

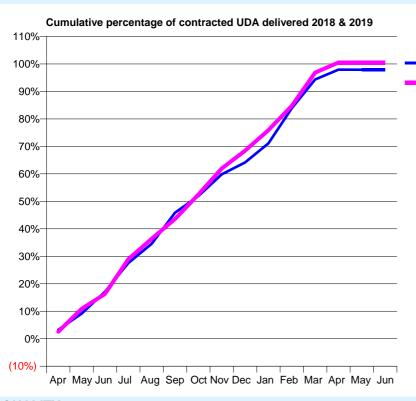




2018

2019

ACTIVITY



	Adjusted Scheduled Activity (UDA)						
Month	2018	2019					
April	163	127					
May	456	544					
June	853	814					
July	1,376	1,446					
August	1,726	1,818					
September	2,291	2,176					
October	2,594	2,621					
November	2,989	3,096					
December	3,205	3,418					
January	3,553	3,792					
February	4,191	4,235					
March	4,713	4,837					
April	4,892	5,021					
May	4,891	5,021					
June	4,890	5,021					

QUALITY

	Quantity	Base Number	Contract	AT	Region	England
% of FP17s for the same patient ID Re-attending within 3 months - Children	58	893	6.5%	9.5%	12.3%	11.8%
% of FP17s for the same patient ID Re-attending within 3 months - Adults	198	1,892	10.5%	13.7%	15.9%	15.7%
% of FP17s for the same patient ID Re-attending between 3 & 9 months - Children	691	893	77.4%	60.7%	60.2%	58.9%
% of FP17s for the same patient ID Re-attending between 3 & 9 months - Adults	1,287	1,892	68.0%	54.1%	53.0%	50.8%
% of FP17s for Band 1 Urgent Courses	137	2,772	4.9%	7.5%	9.1%	9.1%
% of FP17s Relating to Free Repair or Replacements	26	2,772	0.9%	1.2%	1.0%	0.8%
% of FP17s Relating to Continuations	21	2,772	0.8%	1.1%	1.0%	0.9%
% of Patients satisfied with the dentistry they have received	3	3	N/A	94.4%	93.2%	92.5%
% of Patients satisfied with the time they had to wait for an appointment	3	3	N/A	86.1%	88.1%	87.0%

^{*} This is based on patients treated on this contract for their most recent course of treatment.

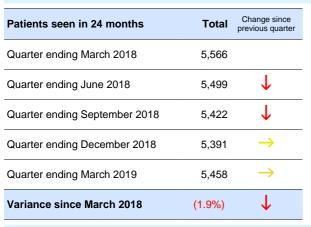


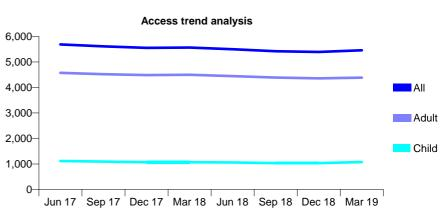
Q51 - Vital Signs At a Glance Contract Report for 730718/0001 - Year end March 2019

Name or company name	Shelswell Dental Practice Limited
Contract type name	GDS Contract
Purpose of contract	General
Contract start date	01/04/2006
Contract end date	

18/19 Contracted general activity (UDA)	19,806
Carry forward general activity (UDA)	645
18/19 Contracted orthodontic activity (UOA)	0
Carry forward orthodontic activity (UOA)	0
Baseline contract value	£576,485.05

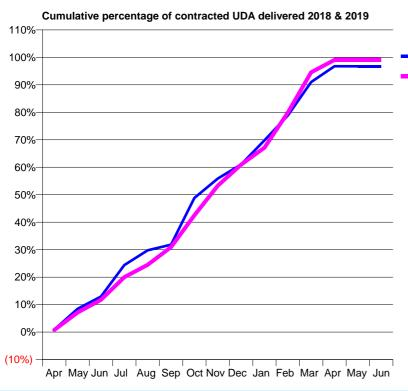
ACCESS*





2019

ACTIVITY



Adjusted Scheduled Activity (UDA)		
Month	2018	2019
April	181	149
May	1,687	1,418
June	2,563	2,328
July	4,831	3,960
August	5,900	4,857
September	6,302	6,126
October	9,668	8,419
November	11,067	10,553
December	12,081	12,071
January	13,822	13,290
February	15,609	15,823
March	18,019	18,727
April	19,164	19,622
May	19,160	19,620
June	19,161	19,616

40.000						
	Quantity	Base Number	Contract	AT	Region	England
% of FP17s for the same patient ID Re-attending within 3 months - Children	140	1,753	8.0%	9.5%	12.3%	11.8%
% of FP17s for the same patient ID Re-attending within 3 months - Adults	1,444	7,492	19.3%	13.7%	15.9%	15.7%
% of FP17s for the same patient ID Re-attending between 3 & 9 months - Children	1,032	1,753	58.9%	60.7%	60.2%	58.9%
% of FP17s for the same patient ID Re-attending between 3 & 9 months - Adults	3,879	7,492	51.8%	54.1%	53.0%	50.8%
% of FP17s for Band 1 Urgent Courses	434	9,144	4.7%	7.5%	9.1%	9.1%
% of FP17s Relating to Free Repair or Replacements	446	9,144	4.9%	1.2%	1.0%	0.8%
% of FP17s Relating to Continuations	363	9,144	4.0%	1.1%	1.0%	0.9%
% of Patients satisfied with the dentistry they have received	6	7	N/A	94.4%	93.2%	92.5%
% of Patients satisfied with the time they had to wait for an appointment	6	7	N/A	86.1%	88.1%	87.0%

^{*} This is based on patients treated on this contract for their most recent course of treatment.

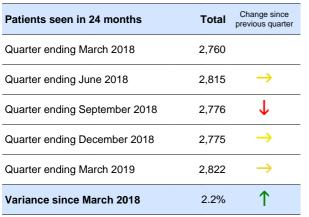


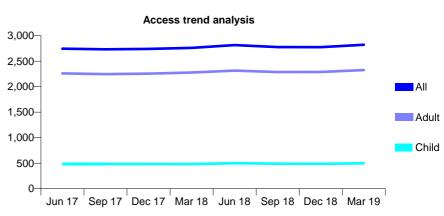
Q51 - Vital Signs At a Glance Contract Report for 740497/0001 - Year end March 2019

Name or company name	MR JM BURNHAM
Contract type name	GDS Contract
Purpose of contract	General
Contract start date	01/04/2006
Contract end date	

18/19 Contracted general activity (UDA)	8,232
Carry forward general activity (UDA)	0
18/19 Contracted orthodontic activity (UOA)	0
Carry forward orthodontic activity (UOA)	0
Baseline contract value	£212,127.73

ACCESS*

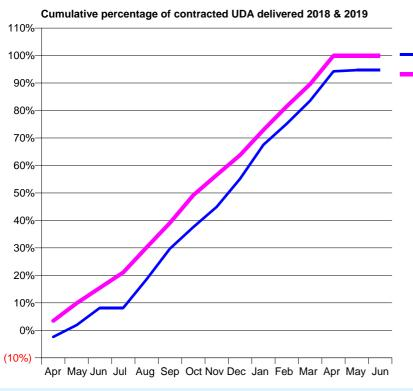




2018

2019

ACTIVITY



Adjusted Scheduled Activity (UDA)			
Month	2018	2019	
April	-199	284	
May	158	812	
June	676	1,275	
July	676	1,737	
August	1,533	2,489	
September	2,450	3,222	
October	3,093	4,049	
November	3,700	4,655	
December	4,540	5,250	
January	5,558	6,002	
February	6,192	6,711	
March	6,878	7,377	
April	7,758	8,226	
May	7,795	8,226	
June	7,795	8,226	

	Quantity	Base Number	Contract	AT	Region	England
% of FP17s for the same patient ID Re-attending within 3 months - Children	40	708	5.6%	9.5%	12.3%	11.8%
% of FP17s for the same patient ID Re-attending within 3 months - Adults	558	3,452	16.2%	13.7%	15.9%	15.7%
% of FP17s for the same patient ID Re-attending between 3 & 9 months - Children	385	708	54.4%	60.7%	60.2%	58.9%
% of FP17s for the same patient ID Re-attending between 3 & 9 months - Adults	1,813	3,452	52.5%	54.1%	53.0%	50.8%
% of FP17s for Band 1 Urgent Courses	372	4,123	9.0%	7.5%	9.1%	9.1%
% of FP17s Relating to Free Repair or Replacements	32	4,123	0.8%	1.2%	1.0%	0.8%
% of FP17s Relating to Continuations	32	4,123	0.8%	1.1%	1.0%	0.9%
% of Patients satisfied with the dentistry they have received	0	0	N/A	94.4%	93.2%	92.5%
% of Patients satisfied with the time they had to wait for an appointment	0	0	N/A	86.1%	88.1%	87.0%

^{*} This is based on patients treated on this contract for their most recent course of treatment.



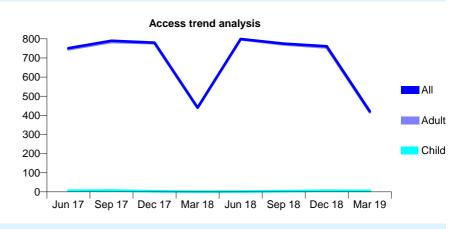
Q51 - Vital Signs At a Glance Contract Report for 748803/0001 - Year end March 2019

Name or company name	MR TA DYER
Contract type name	PDS Contract
Purpose of contract	General
Contract start date	01/04/2007
Contract end date	31/03/2020

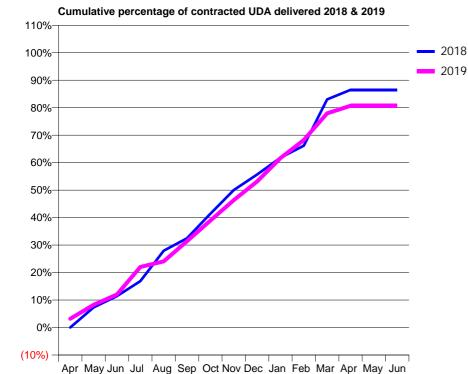
18/19 Contracted general activity (UDA)	3,963
Carry forward general activity (UDA)	-18
18/19 Contracted orthodontic activity (UOA)	0
Carry forward orthodontic activity (UOA)	0
Baseline contract value	£171,051.60

ACCESS*

Patients seen in 24 months	Total	Change since previous quarter
Quarter ending March 2018	440	
Quarter ending June 2018	799	1
Quarter ending September 2018	775	1
Quarter ending December 2018	761	1
Quarter ending March 2019	421	1
Variance since March 2018	(4.3%)	1



ACTIVITY



Adjusted Scheduled Activity (UDA)		
Month	2018	2019
April	0	126
May	291	327
June	453	477
July	669	873
August	1,107	954
September	1,287	1,245
October	1,641	1,542
November	1,982	1,836
December	2,205	2,106
January	2,449	2,443
February	2,623	2,705
March	3,289	3,089
April	3,427	3,197
May	3,427	3,197
June	3,427	3,197

QUALITY						
	Quantity	Base Number	Contract	AT	Region	England
% of FP17s for the same patient ID Re-attending within 3 months - Children	1	15	6.7%	9.5%	12.3%	11.8%
% of FP17s for the same patient ID Re-attending within 3 months - Adults	248	1,058	23.4%	13.7%	15.9%	15.7%
% of FP17s for the same patient ID Re-attending between 3 $&9$ months - Children	0	15	0.0%	60.7%	60.2%	58.9%
% of FP17s for the same patient ID Re-attending between 3 $&9$ months - Adults	33	1,058	3.1%	54.1%	53.0%	50.8%
% of FP17s for Band 1 Urgent Courses	0	1,061	0.0%	7.5%	9.1%	9.1%
% of FP17s Relating to Free Repair or Replacements	0	1,061	0.0%	1.2%	1.0%	0.8%
% of FP17s Relating to Continuations	0	1,061	0.0%	1.1%	1.0%	0.9%
% of Patients satisfied with the dentistry they have received	0	0	N/A	94.4%	93.2%	92.5%
% of Patients satisfied with the time they had to wait for an appointment	0	0	N/A	86.1%	88.1%	87.0%

^{*} This is based on patients treated on this contract for their most recent course of treatment.

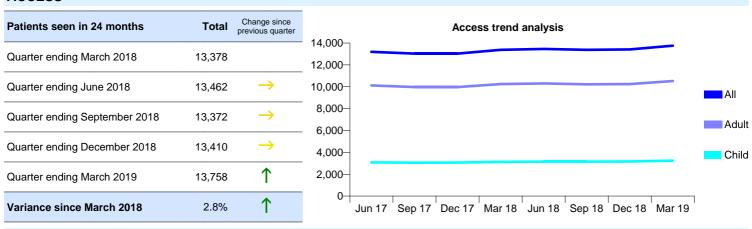


Q51 - Vital Signs At a Glance Contract Report for 749338/0001 - Year end March 2019

Name or company name	Taptonville House Limited
Contract type name	GDS Contract
Purpose of contract	General
Contract start date	01/04/2006
Contract end date	

18/19 Contracted general activity (UDA)	42,313
Carry forward general activity (UDA)	325
18/19 Contracted orthodontic activity (UOA)	0
Carry forward orthodontic activity (UOA)	0
Baseline contract value	£1,301,667.17

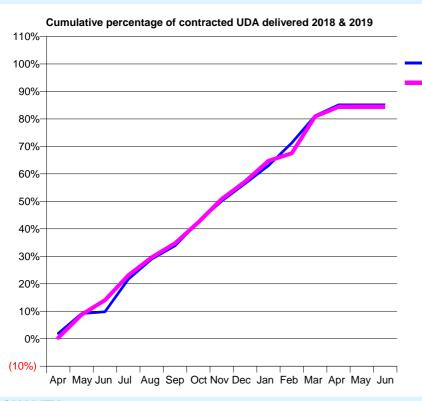
ACCESS*



2018

2019

ACTIVITY



	Adjusted Scheduled Ac	tivity (UDA)
Month	2018	2019
April	819	138
May	3,874	3,717
June	4,143	5,945
July	9,160	9,772
August	12,264	12,532
September	14,305	14,701
October	18,016	17,934
November	21,198	21,530
December	23,884	24,189
January	26,650	27,394
February	30,163	28,558
March	34,332	34,230
April	36,004	35,699
May	35,995	35,693
June	35,998	35,692

QUALITY

	Quantity	Base Number	Contract	AT	Region	England
% of FP17s for the same patient ID Re-attending within 3 months - Children	306	5,595	5.5%	9.5%	12.3%	11.8%
% of FP17s for the same patient ID Re-attending within 3 months - Adults	2,665	17,408	15.3%	13.7%	15.9%	15.7%
% of FP17s for the same patient ID Re-attending between 3 & 9 months - Children	4,027	5,595	72.0%	60.7%	60.2%	58.9%
% of FP17s for the same patient ID Re-attending between 3 & 9 months - Adults	10,659	17,408	61.2%	54.1%	53.0%	50.8%
% of FP17s for Band 1 Urgent Courses	2,018	21,801	9.3%	7.5%	9.1%	9.1%
% of FP17s Relating to Free Repair or Replacements	200	21,801	0.9%	1.2%	1.0%	0.8%
% of FP17s Relating to Continuations	131	21,801	0.6%	1.1%	1.0%	0.9%
% of Patients satisfied with the dentistry they have received	13	14	92.9%	94.4%	93.2%	92.5%
% of Patients satisfied with the time they had to wait for an appointment	10	14	71.4%	86.1%	88.1%	87.0%

^{*} This is based on patients treated on this contract for their most recent course of treatment.



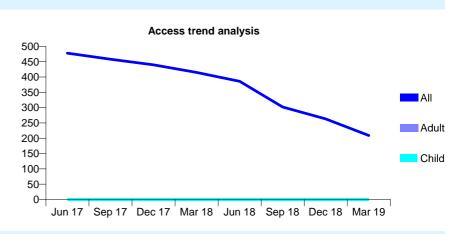
Q51 - Vital Signs At a Glance Contract Report for 749338/0002 - Year end March 2019

Name or company name	Taptonville House Limited
Contract type name	GDS Contract
Purpose of contract	General
Contract start date	01/02/2008
Contract end date	

18/19 Contracted general activity (UDA)	1,322
Carry forward general activity (UDA)	0
18/19 Contracted orthodontic activity (UOA)	0
Carry forward orthodontic activity (UOA)	0
Baseline contract value	£56,168.98

ACCESS*

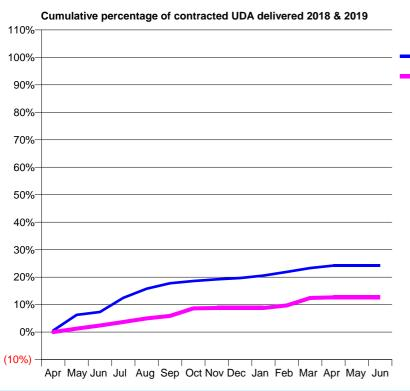
Patients seen in 24 months	Total	Change since previous quarter
Quarter ending March 2018	415	
Quarter ending June 2018	386	→
Quarter ending September 2018	302	→
Quarter ending December 2018	263	1
Quarter ending March 2019	209	1
Variance since March 2018	(49.6%)	1



2018

2019

ACTIVITY



Adjusted Scheduled Activity (UDA)					
2018	2019				
8	0				
83	17				
97	32				
165	49				
209	66				
235	78				
246	114				
254	116				
260	116				
272	116				
290	128				
308	164				
320	167				
320	167				
320	167				
	2018 8 83 97 165 209 235 246 254 260 272 290 308 320				

QUALITY

	Quantity	Base Number	Contract	AT	Region	England
% of FP17s for the same patient ID Re-attending within 3 months - Children	0	0	N/A	9.5%	12.3%	11.8%
% of FP17s for the same patient ID Re-attending within 3 months - Adults	2	43	4.7%	13.7%	15.9%	15.7%
% of FP17s for the same patient ID Re-attending between 3 & 9 months - Children	0	0	N/A	60.7%	60.2%	58.9%
% of FP17s for the same patient ID Re-attending between 3 & 9 months - Adults	1	43	2.3%	54.1%	53.0%	50.8%
% of FP17s for Band 1 Urgent Courses	2	43	4.7%	7.5%	9.1%	9.1%
% of FP17s Relating to Free Repair or Replacements	0	43	0.0%	1.2%	1.0%	0.8%
% of FP17s Relating to Continuations	0	43	0.0%	1.1%	1.0%	0.9%
% of Patients satisfied with the dentistry they have received	0	0	N/A	94.4%	93.2%	92.5%
% of Patients satisfied with the time they had to wait for an appointment	0	0	N/A	86.1%	88.1%	87.0%

^{*} This is based on patients treated on this contract for their most recent course of treatment.

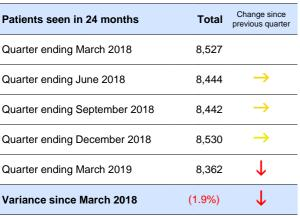


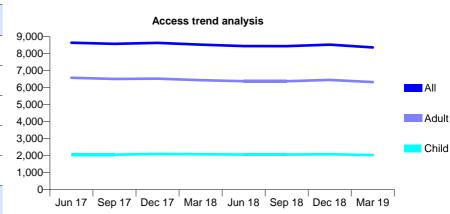
Q51 - Vital Signs At a Glance Contract Report for 803987/0001 - Year end March 2019

Name or company name	MR JM SUMMERFIELD
Contract type name	GDS Contract
Purpose of contract	General
Contract start date	01/04/2006
Contract end date	

18/19 Contracted general activity (UDA)	19,605
Carry forward general activity (UDA)	646
18/19 Contracted orthodontic activity (UOA)	0
Carry forward orthodontic activity (UOA)	0
Baseline contract value	£445,463.67

ACCESS*

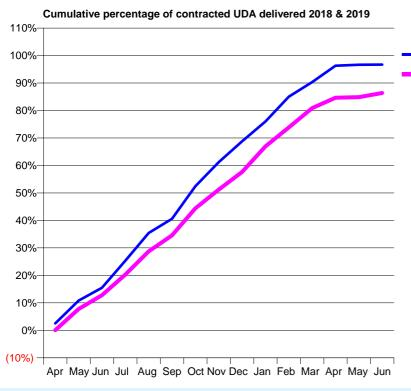




2018

2019

ACTIVITY



	Adjusted Scheduled Activi	ty (UDA)
Month	2018	2019
April	497	11
May	2,121	1,521
June	3,035	2,505
July	4,964	3,979
August	6,951	5,635
September	7,955	6,779
October	10,281	8,706
November	11,999	10,040
December	13,481	11,295
January	14,900	13,123
February	16,666	14,477
March	17,707	15,854
April	18,876	16,590
May	18,949	16,634
June	18,959	16,929

	Quantity	Base Number	Contract	AT	Region	England
% of FP17s for the same patient ID Re-attending within 3 months - Children	136	2,032	6.7%	9.5%	12.3%	11.8%
% of FP17s for the same patient ID Re-attending within 3 months - Adults	1,088	6,583	16.5%	13.7%	15.9%	15.7%
% of FP17s for the same patient ID Re-attending between 3 & 9 months - Children	684	2,032	33.7%	60.7%	60.2%	58.9%
% of FP17s for the same patient ID Re-attending between 3 & 9 months - Adults	2,116	6,583	32.1%	54.1%	53.0%	50.8%
% of FP17s for Band 1 Urgent Courses	3,038	8,457	35.9%	7.5%	9.1%	9.1%
% of FP17s Relating to Free Repair or Replacements	73	8,457	0.9%	1.2%	1.0%	0.8%
% of FP17s Relating to Continuations	23	8,457	0.3%	1.1%	1.0%	0.9%
% of Patients satisfied with the dentistry they have received	14	15	93.3%	94.4%	93.2%	92.5%
% of Patients satisfied with the time they had to wait for an appointment	13	15	86.7%	86.1%	88.1%	87.0%

^{*} This is based on patients treated on this contract for their most recent course of treatment.

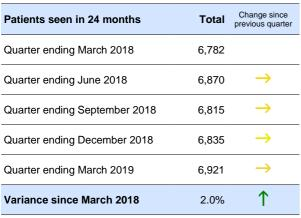


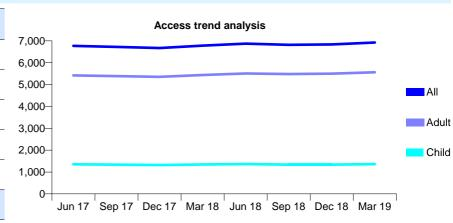
Q51 - Vital Signs At a Glance Contract Report for 813192/0001 - Year end March 2019

Name or company name	MR WM AZAM
Contract type name	GDS Contract
Purpose of contract	General
Contract start date	01/04/2006
Contract end date	

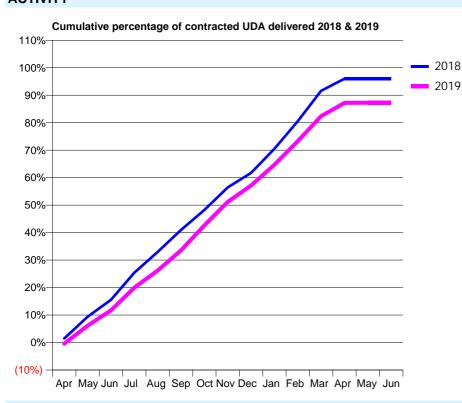
18/19 Contracted general activity (UDA)	20,808
Carry forward general activity (UDA)	836
18/19 Contracted orthodontic activity (UOA)	0
Carry forward orthodontic activity (UOA)	0
Baseline contract value	£691,631.58

ACCESS*





ACTIVITY



Adjusted Scheduled Activity (UDA)				
Month	2018	2019		
April	306	-92		
May	1,957	1,273		
June	3,235	2,436		
July	5,291	4,154		
August	6,865	5,451		
September	8,526	6,974		
October	10,040	8,868		
November	11,748	10,650		
December	12,843	11,883		
January	14,674	13,457		
February	16,765	15,251		
March	19,058	17,141		
April	19,971	18,146		
May	19,971	18,162		
June	19,972	18,162		

QUALITY						
	Quantity	Base Number	Contract	AT	Region	England
% of FP17s for the same patient ID Re-attending within 3 months - Children	92	1,861	4.9%	9.5%	12.3%	11.8%
% of FP17s for the same patient ID Re-attending within 3 months - Adults	798	7,567	10.5%	13.7%	15.9%	15.7%
% of FP17s for the same patient ID Re-attending between 3 & 9 months - Children	1,035	1,861	55.6%	60.7%	60.2%	58.9%
% of FP17s for the same patient ID Re-attending between 3 & 9 months - Adults	4,070	7,567	53.8%	54.1%	53.0%	50.8%
% of FP17s for Band 1 Urgent Courses	698	9,495	7.4%	7.5%	9.1%	9.1%
% of FP17s Relating to Free Repair or Replacements	78	9,495	0.8%	1.2%	1.0%	0.8%
% of FP17s Relating to Continuations	124	9,495	1.3%	1.1%	1.0%	0.9%
% of Patients satisfied with the dentistry they have received	6	6	N/A	94.4%	93.2%	92.5%
% of Patients satisfied with the time they had to wait for an appointment	5	6	N/A	86.1%	88.1%	87.0%

^{*} This is based on patients treated on this contract for their most recent course of treatment.



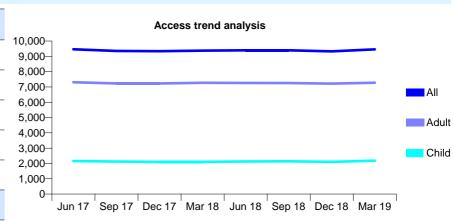
Q51 - Vital Signs At a Glance Contract Report for 813737/0001 - Year end March 2019

Name or company name	MR KO DAVIES	
Contract type name	GDS Contract	
Purpose of contract	General	
Contract start date	05/05/2006	
Contract end date		

19/10 Contracted general activity (LIDA)	20.000
18/19 Contracted general activity (UDA)	29,000
Carry forward general activity (UDA)	0
18/19 Contracted orthodontic activity (UOA)	0
Carry forward orthodontic activity (UOA)	0
Baseline contract value	£825,136.36

ACCESS*

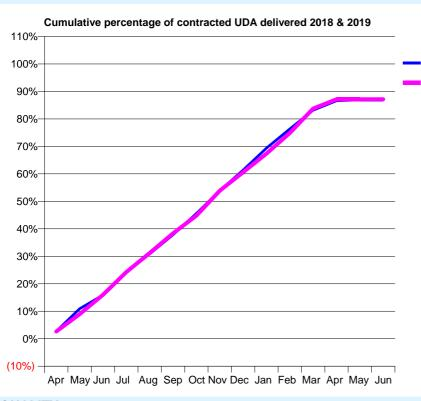




2018

2019

ACTIVITY



	Adjusted Scheduled A	Activity (UDA)
Month	2018	2019
April	785	767
May	3,163	2,585
June	4,608	4,632
July	7,038	7,032
August	8,950	9,046
September	10,970	11,114
October	13,213	12,989
November	15,623	15,622
December	17,790	17,560
January	20,108	19,535
February	22,145	21,710
March	24,112	24,285
April	25,113	25,260
May	25,194	25,267
June	25,199	25,274

QUALITY

	Quantity	Base Number	Contract	AT	Region	England
% of FP17s for the same patient ID Re-attending within 3 months - Children	275	3,264	8.4%	9.5%	12.3%	11.8%
% of FP17s for the same patient ID Re-attending within 3 months - Adults	1,557	10,669	14.6%	13.7%	15.9%	15.7%
% of FP17s for the same patient ID Re-attending between 3 & 9 months - Children	1,965	3,264	60.2%	60.7%	60.2%	58.9%
% of FP17s for the same patient ID Re-attending between 3 & 9 months - Adults	6,287	10,669	58.9%	54.1%	53.0%	50.8%
% of FP17s for Band 1 Urgent Courses	722	12,978	5.6%	7.5%	9.1%	9.1%
% of FP17s Relating to Free Repair or Replacements	397	12,978	3.1%	1.2%	1.0%	0.8%
% of FP17s Relating to Continuations	184	12,978	1.4%	1.1%	1.0%	0.9%
% of Patients satisfied with the dentistry they have received	4	4	N/A	94.4%	93.2%	92.5%
% of Patients satisfied with the time they had to wait for an appointment	3	4	N/A	86.1%	88.1%	87.0%

^{*} This is based on patients treated on this contract for their most recent course of treatment.

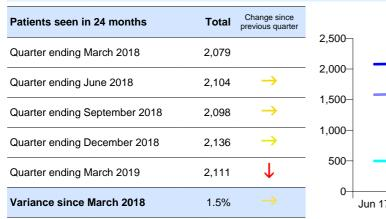


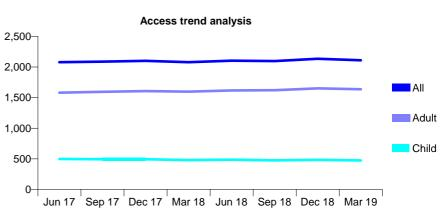
Q51 - Vital Signs At a Glance Contract Report for 822280/0001 - Year end March 2019

Name or company name	MR RN KYNMAN
Contract type name	GDS Contract
Purpose of contract	General
Contract start date	01/04/2006
Contract end date	

18/19 Contracted general activity (UDA)	5,711
Carry forward general activity (UDA)	-85
18/19 Contracted orthodontic activity (UOA)	0
Carry forward orthodontic activity (UOA)	0
Baseline contract value	£143,643.24

ACCESS*

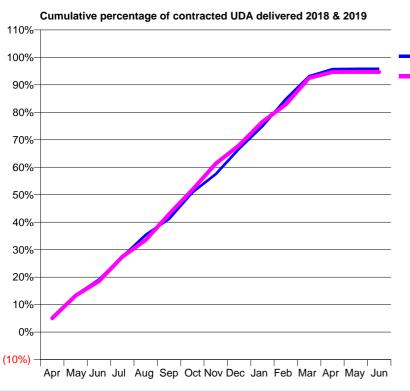




2018

2019

ACTIVITY



	Adjusted Scheduled Activity (UDA)			
Month	2018	2019		
April	273	292		
May	770	759		
June	1,091	1,060		
July	1,565	1,566		
August	2,022	1,913		
September	2,351	2,452		
October	2,902	2,958		
November	3,284	3,502		
December	3,811	3,884		
January	4,280	4,372		
February	4,841	4,732		
March	5,318	5,283		
April	5,467	5,406		
May	5,471	5,407		
June	5,471	5,406		

QUALITY

QO/LLITT						
	Quantity	Base Number	Contract	AT	Region	England
% of FP17s for the same patient ID Re-attending within 3 months - Children	30	721	4.2%	9.5%	12.3%	11.8%
% of FP17s for the same patient ID Re-attending within 3 months - Adults	236	2,335	10.1%	13.7%	15.9%	15.7%
% of FP17s for the same patient ID Re-attending between 3 & 9 months - Children	529	721	73.4%	60.7%	60.2%	58.9%
% of FP17s for the same patient ID Re-attending between 3 & 9 months - Adults	1,251	2,335	53.6%	54.1%	53.0%	50.8%
% of FP17s for Band 1 Urgent Courses	194	3,062	6.3%	7.5%	9.1%	9.1%
% of FP17s Relating to Free Repair or Replacements	36	3,062	1.2%	1.2%	1.0%	0.8%
% of FP17s Relating to Continuations	11	3,062	0.4%	1.1%	1.0%	0.9%
% of Patients satisfied with the dentistry they have received	1	1	N/A	94.4%	93.2%	92.5%
% of Patients satisfied with the time they had to wait for an appointment	1	1	N/A	86.1%	88.1%	87.0%

^{*} This is based on patients treated on this contract for their most recent course of treatment.

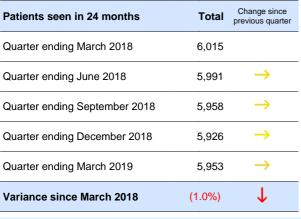


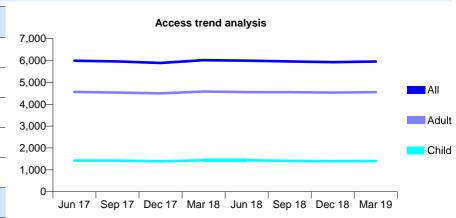
Q51 - Vital Signs At a Glance Contract Report for 822280/0002 - Year end March 2019

Name or company name	MR RN KYNMAN
Contract type name	GDS Contract
Purpose of contract	General
Contract start date	01/04/2006
Contract end date	

18/19 Contracted general activity (UDA)	18,470
Carry forward general activity (UDA)	0
18/19 Contracted orthodontic activity (UOA)	0
Carry forward orthodontic activity (UOA)	0
Baseline contract value	£435,067.89

ACCESS*

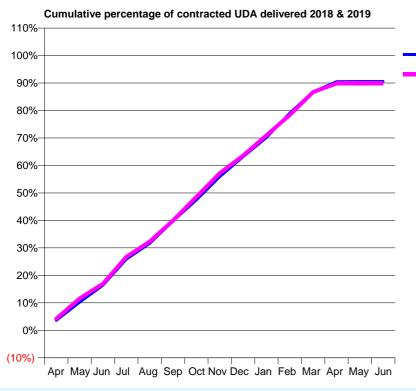




2018

2019

ACTIVITY



	Adjusted Scheduled Activ	vity (UDA)
Month	2018	2019
April	661	780
May	1,882	2,139
June	3,018	3,128
July	4,774	4,935
August	5,834	5,963
September	7,333	7,378
October	8,755	8,963
November	10,321	10,557
December	11,657	11,740
January	12,951	13,109
February	14,615	14,477
March	16,040	16,019
April	16,722	16,589
May	16,731	16,591
June	16,733	16,591

	Quantity	Base Number	Contract	AT	Region	England
% of FP17s for the same patient ID Re-attending within 3 months - Children	155	2,311	6.7%	9.5%	12.3%	11.8%
% of FP17s for the same patient ID Re-attending within 3 months - Adults	1,598	8,103	19.7%	13.7%	15.9%	15.7%
% of FP17s for the same patient ID Re-attending between 3 & 9 months - Children	1,642	2,311	71.1%	60.7%	60.2%	58.9%
% of FP17s for the same patient ID Re-attending between 3 & 9 months - Adults	4,840	8,103	59.7%	54.1%	53.0%	50.8%
% of FP17s for Band 1 Urgent Courses	1,321	10,390	12.7%	7.5%	9.1%	9.1%
% of FP17s Relating to Free Repair or Replacements	93	10,390	0.9%	1.2%	1.0%	0.8%
% of FP17s Relating to Continuations	90	10,390	0.9%	1.1%	1.0%	0.9%
% of Patients satisfied with the dentistry they have received	1	1	N/A	94.4%	93.2%	92.5%
% of Patients satisfied with the time they had to wait for an appointment	1	1	N/A	86.1%	88.1%	87.0%

^{*} This is based on patients treated on this contract for their most recent course of treatment.

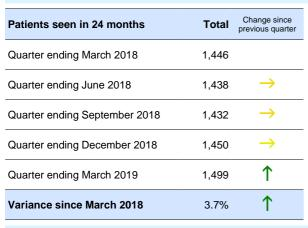


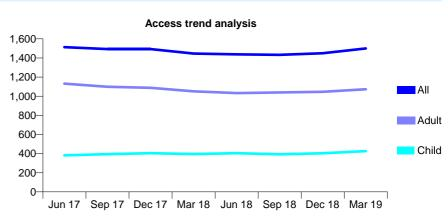
Q51 - Vital Signs At a Glance Contract Report for 835498/0001 - Year end March 2019

Name or company name	MR JA WARDY
Contract type name	GDS Contract
Purpose of contract	General
Contract start date	01/04/2006
Contract and data	

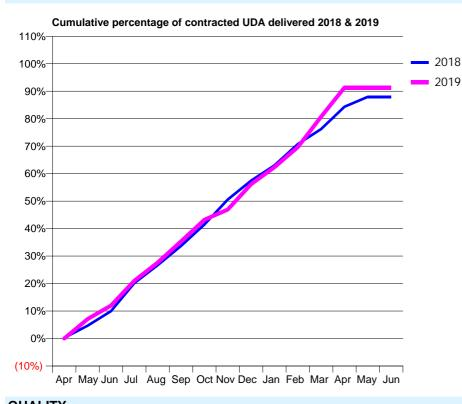
18/19 Contracted general activity (UDA)	6,500
Carry forward general activity (UDA)	0
18/19 Contracted orthodontic activity (UOA)	0
Carry forward orthodontic activity (UOA)	0
Baseline contract value	£181,642.78

ACCESS*





ACTIVITY



	Adjusted Scheduled Activity (UDA)				
Month	2018	2019			
April	16	0			
May	303	461			
June	645	779			
July	1,312	1,366			
August	1,734	1,798			
September	2,189	2,298			
October	2,697	2,809			
November	3,287	3,050			
December	3,734	3,651			
January	4,096	4,051			
February	4,599	4,526			
March	4,956	5,245			
April	5,481	5,936			
May	5,717	5,936			
June	5,717	5,936			

QUALITY						
	Quantity	Base Number	Contract	AT	Region	England
% of FP17s for the same patient ID Re-attending within 3 months - Children	238	893	26.7%	9.5%	12.3%	11.8%
% of FP17s for the same patient ID Re-attending within 3 months - Adults	298	1,586	18.8%	13.7%	15.9%	15.7%
% of FP17s for the same patient ID Re-attending between 3 & 9 months - Children	475	893	53.2%	60.7%	60.2%	58.9%
% of FP17s for the same patient ID Re-attending between 3 & 9 months - Adults	788	1,586	49.7%	54.1%	53.0%	50.8%
% of FP17s for Band 1 Urgent Courses	183	2,501	7.3%	7.5%	9.1%	9.1%
% of FP17s Relating to Free Repair or Replacements	41	2,501	1.6%	1.2%	1.0%	0.8%
% of FP17s Relating to Continuations	45	2,501	1.8%	1.1%	1.0%	0.9%
% of Patients satisfied with the dentistry they have received	0	0	N/A	94.4%	93.2%	92.5%
% of Patients satisfied with the time they had to wait for an appointment	0	0	N/A	86.1%	88.1%	87.0%

^{*} This is based on patients treated on this contract for their most recent course of treatment.



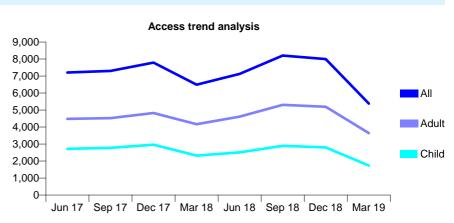
Q51 - Vital Signs At a Glance Contract Report for 848131/0001 - Year end March 2019

Name or company name	V. Orliaklis Limited	
Contract type name	GDS Contract	
Purpose of contract	General	
Contract start date	01/04/2006	
Contract end date		

18/19 Contracted general activity (UDA)	19,582
Carry forward general activity (UDA)	-392
18/19 Contracted orthodontic activity (UOA)	0
Carry forward orthodontic activity (UOA)	0
Baseline contract value	£603,978.51

ACCESS*

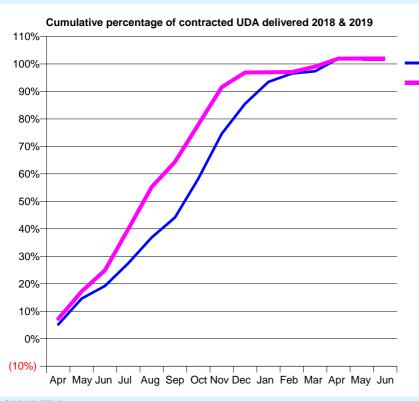
Patients seen in 24 months	Total	Change since previous quarter
Quarter ending March 2018	6,491	
Quarter ending June 2018	7,127	1
Quarter ending September 2018	8,206	1
Quarter ending December 2018	7,998	1
Quarter ending March 2019	5,381	1
Variance since March 2018	(17.1%)	↓



2018

2019

ACTIVITY



	Adjusted Scheduled Acti	vity (UDA)
Month	2018	2019
April	1,016	1,417
May	2,864	3,369
June	3,761	4,880
July	5,382	7,819
August	7,218	10,820
September	8,640	12,604
October	11,417	15,262
November	14,607	17,926
December	16,745	18,971
January	18,303	18,987
February	18,896	19,004
March	19,062	19,390
April	19,966	19,960
May	19,961	19,966
June	19,961	19,966

QUALITY

	Quantity	Base Number	Contract	AT	Region	England
% of FP17s for the same patient ID Re-attending within 3 months - Children	237	3,810	6.2%	9.5%	12.3%	11.8%
% of FP17s for the same patient ID Re-attending within 3 months - Adults	715	6,621	10.8%	13.7%	15.9%	15.7%
% of FP17s for the same patient ID Re-attending between 3 & 9 months - Children	1,932	3,810	50.7%	60.7%	60.2%	58.9%
% of FP17s for the same patient ID Re-attending between 3 & 9 months - Adults	2,927	6,621	44.2%	54.1%	53.0%	50.8%
% of FP17s for Band 1 Urgent Courses	535	9,536	5.6%	7.5%	9.1%	9.1%
% of FP17s Relating to Free Repair or Replacements	42	9,536	0.4%	1.2%	1.0%	0.8%
% of FP17s Relating to Continuations	24	9,536	0.3%	1.1%	1.0%	0.9%
% of Patients satisfied with the dentistry they have received	0	0	N/A	94.4%	93.2%	92.5%
% of Patients satisfied with the time they had to wait for an appointment	0	0	N/A	86.1%	88.1%	87.0%

^{*} This is based on patients treated on this contract for their most recent course of treatment.



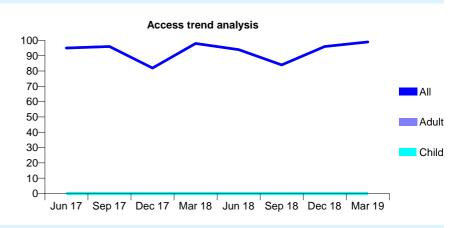
Q51 - Vital Signs At a Glance Contract Report for 848131/0002 - Year end March 2019

Name or company name	V. Orliaklis Limited
Contract type name	GDS Contract
Purpose of contract	General
Contract start date	01/04/2008
Contract end date	

18/19 Contracted general activity (UDA)	450
Carry forward general activity (UDA)	0
18/19 Contracted orthodontic activity (UOA)	0
Carry forward orthodontic activity (UOA)	0
Baseline contract value	£27,852.46

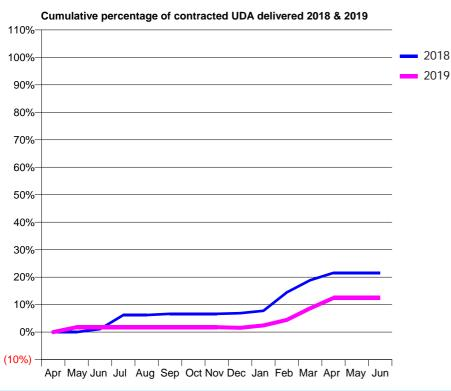
ACCESS*

Patients seen in 24 months	Total	Change since previous quarter
Quarter ending March 2018	98	
Quarter ending June 2018	94	\
Quarter ending September 2018	84	\
Quarter ending December 2018	96	1
Quarter ending March 2019	99	1
Variance since March 2018	1.0%	\rightarrow



2018

ACTIVITY



Adjusted Scheduled Activity (UDA		
Month	2018	2019
April	0	0
May	0	8
June	5	8
July	28	8
August	28	8
September	30	8
October	30	8
November	30	8
December	31	7
January	35	11
February	65	20
March	85	39
April	97	56
May	97	56
June	97	56

QUALITY

	Quantity	Base Number	Contract	AT	Region	England
% of FP17s for the same patient ID Re-attending within 3 months - Children	0	0	N/A	9.5%	12.3%	11.8%
% of FP17s for the same patient ID Re-attending within 3 months - Adults	1	73	1.4%	13.7%	15.9%	15.7%
% of FP17s for the same patient ID Re-attending between 3 & 9 months - Children	0	0	N/A	60.7%	60.2%	58.9%
% of FP17s for the same patient ID Re-attending between 3 & 9 months - Adults	4	73	5.5%	54.1%	53.0%	50.8%
% of FP17s for Band 1 Urgent Courses	0	77	0.0%	7.5%	9.1%	9.1%
% of FP17s Relating to Free Repair or Replacements	0	77	0.0%	1.2%	1.0%	0.8%
% of FP17s Relating to Continuations	0	77	0.0%	1.1%	1.0%	0.9%
% of Patients satisfied with the dentistry they have received	0	0	N/A	94.4%	93.2%	92.5%
% of Patients satisfied with the time they had to wait for an appointment	0	0	N/A	86.1%	88.1%	87.0%

^{*} This is based on patients treated on this contract for their most recent course of treatment.



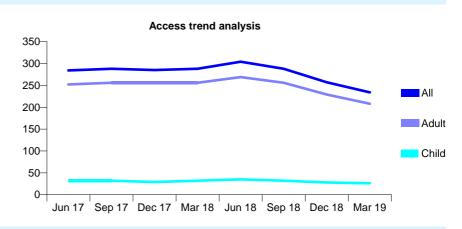
Q51 - Vital Signs At a Glance Contract Report for 848131/0004 - Year end March 2019

Name or company name	V Orliaklis and S Giannetopoulos
Contract type name	PDS Plus Contract
Purpose of contract	General
Contract start date	01/02/2011
Contract end date	30/09/2023

18/19 Contracted general activity (UDA)	2,000
Carry forward general activity (UDA)	0
18/19 Contracted orthodontic activity (UOA)	0
Carry forward orthodontic activity (UOA)	0
Baseline contract value	£138,117.63

ACCESS*

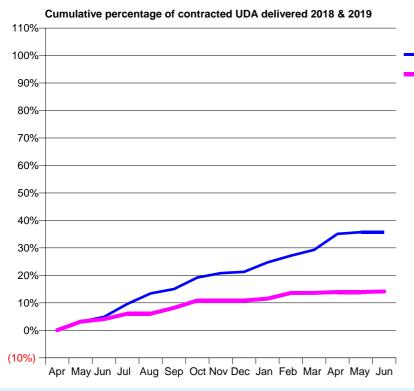
Patients seen in 24 months	Total	Change since previous quarter
Quarter ending March 2018	288	
Quarter ending June 2018	304	1
Quarter ending September 2018	288	1
Quarter ending December 2018	257	1
Quarter ending March 2019	234	1
Variance since March 2018	(18.8%)	Ţ



2018

2019

ACTIVITY



Adjusted Scheduled Activity (UDA)		
2018	2019	
7	0	
62	63	
98	81	
192	121	
269	121	
300	163	
384	217	
416	217	
425	217	
494	230	
543	271	
586	272	
702	279	
715	279	
715	283	
	7 62 98 192 269 300 384 416 425 494 543 586 702 715	

	Quantity	Base Number	Contract	AT	Region	England
% of FP17s for the same patient ID Re-attending within 3 months - Children	4	37	10.8%	9.5%	12.3%	11.8%
% of FP17s for the same patient ID Re-attending within 3 months - Adults	13	181	7.2%	13.7%	15.9%	15.7%
% of FP17s for the same patient ID Re-attending between 3 & 9 months - Children	13	37	35.1%	60.7%	60.2%	58.9%
% of FP17s for the same patient ID Re-attending between 3 & 9 months - Adults	89	181	49.2%	54.1%	53.0%	50.8%
% of FP17s for Band 1 Urgent Courses	4	180	2.2%	7.5%	9.1%	9.1%
% of FP17s Relating to Free Repair or Replacements	0	180	0.0%	1.2%	1.0%	0.8%
% of FP17s Relating to Continuations	0	180	0.0%	1.1%	1.0%	0.9%
% of Patients satisfied with the dentistry they have received	0	0	N/A	94.4%	93.2%	92.5%
% of Patients satisfied with the time they had to wait for an appointment	0	0	N/A	86.1%	88.1%	87.0%

^{*} This is based on patients treated on this contract for their most recent course of treatment.



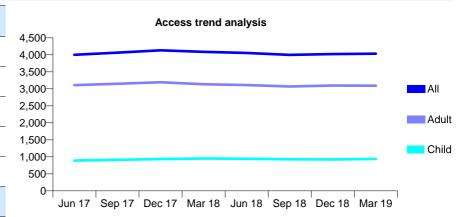
Q51 - Vital Signs At a Glance Contract Report for 855650/0003 - Year end March 2019

Name or company name	MISS F ARDABILI
Contract type name	GDS Contract
Purpose of contract	General
Contract start date	01/01/2012
Contract end date	

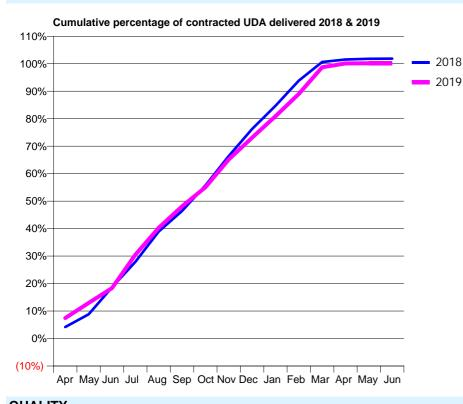
18/19 Contracted general activity (UDA)	11,500
Carry forward general activity (UDA)	-213
18/19 Contracted orthodontic activity (UOA)	0
Carry forward orthodontic activity (UOA)	0
Baseline contract value	£305,198.47

ACCESS*

Patients seen in 24 months	Total	Change since previous quarter
Quarter ending March 2018	4,088	
Quarter ending June 2018	4,055	\rightarrow
Quarter ending September 2018	3,999	1
Quarter ending December 2018	4,022	\rightarrow
Quarter ending March 2019	4,034	\rightarrow
Variance since March 2018	(1.3%)	↓



ACTIVITY



	Adjusted Scheduled Acti	vity (UDA)
Month	2018	2019
April	481	855
May	1,013	1,488
June	2,140	2,109
July	3,207	3,506
August	4,475	4,635
September	5,337	5,529
October	6,405	6,327
November	7,638	7,493
December	8,768	8,405
January	9,738	9,304
February	10,794	10,237
March	11,573	11,351
April	11,679	11,514
May	11,706	11,518
June	11,713	11,518

QUALITY Quantity **Base Number** Contract ΑT Region **England** 9.5% % of FP17s for the same patient ID Re-attending within 3 months - Children 8.0% 12.3% 11.8% 99 1,231 15.7% % of FP17s for the same patient ID Re-attending within 3 months - Adults 501 4,033 12.4% 13.7% 15.9% % of FP17s for the same patient ID Re-attending between 3 $\&\,9$ months - Children 47.7% 60.2% 58.9% 587 1,231 60.7% 53.0% % of FP17s for the same patient ID Re-attending between 3 & 9 months - Adults 2,009 49.8% 54.1% 50.8% 4,033 % of FP17s for Band 1 Urgent Courses 309 5,253 5.9% 7.5% 9.1% 9.1% % of FP17s Relating to Free Repair or Replacements 101 1.9% 1.2% 1.0% 0.8% 5,253 % of FP17s Relating to Continuations 40 5.253 0.8% 1.1% 1.0% 0.9% % of Patients satisfied with the dentistry they have received 1 N/A 94.4% 93.2% 92.5% 1 % of Patients satisfied with the time they had to wait for an appointment 1 N/A 86.1% 88.1% 87.0%

^{*} This is based on patients treated on this contract for their most recent course of treatment.



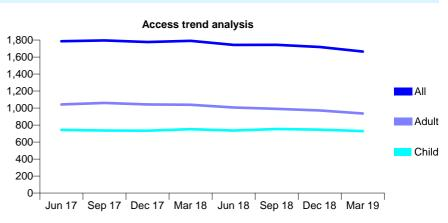
Q51 - Vital Signs At a Glance Contract Report for 855650/0004 - Year end March 2019

Name or company name	MISS F ARDABILI	
Contract type name	GDS Contract	
Purpose of contract	General	
Contract start date	01/10/2014	
Contract end date		

18/19 Contracted general activity (UDA)	2,042
Carry forward general activity (UDA)	-27
18/19 Contracted orthodontic activity (UOA)	0
Carry forward orthodontic activity (UOA)	0
Baseline contract value	£54,192.62

ACCESS*

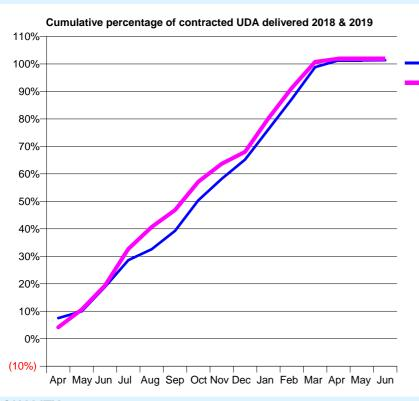




2018

2019

ACTIVITY



	Adjusted Scheduled Activ	ity (UDA)
Month	2018	2019
April	153	85
May	204	216
June	385	395
July	584	667
August	665	831
September	802	956
October	1,029	1,167
November	1,189	1,301
December	1,331	1,389
January	1,556	1,638
February	1,781	1,864
March	2,018	2,057
April	2,068	2,081
May	2,068	2,081
June	2,069	2,081

QUALITY

	Quantity	Base Number	Contract	AT	Region	England
% of FP17s for the same patient ID Re-attending within 3 months - Children	29	1,019	2.8%	9.5%	12.3%	11.8%
% of FP17s for the same patient ID Re-attending within 3 months - Adults	59	1,039	5.7%	13.7%	15.9%	15.7%
% of FP17s for the same patient ID Re-attending between 3 & 9 months - Children	627	1,019	61.5%	60.7%	60.2%	58.9%
% of FP17s for the same patient ID Re-attending between 3 & 9 months - Adults	564	1,039	54.3%	54.1%	53.0%	50.8%
% of FP17s for Band 1 Urgent Courses	41	1,245	3.3%	7.5%	9.1%	9.1%
% of FP17s Relating to Free Repair or Replacements	3	1,245	0.2%	1.2%	1.0%	0.8%
% of FP17s Relating to Continuations	11	1,245	0.9%	1.1%	1.0%	0.9%
% of Patients satisfied with the dentistry they have received	1	1	N/A	94.4%	93.2%	92.5%
% of Patients satisfied with the time they had to wait for an appointment	1	1	N/A	86.1%	88.1%	87.0%

^{*} This is based on patients treated on this contract for their most recent course of treatment.



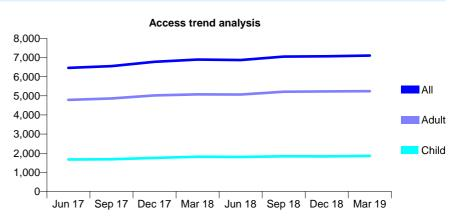
Q51 - Vital Signs At a Glance Contract Report for 916889/0001 - Year end March 2019

Name or company name	MR SG EMMS
Contract type name	GDS Contract
Purpose of contract	General and Orthodontic
Contract start date	01/04/2006
Contract end date	

18/19 Contracted general activity (UDA)	16,671
Carry forward general activity (UDA)	33
18/19 Contracted orthodontic activity (UOA)	525
Carry forward orthodontic activity (UOA)	-11
Baseline contract value	£520,155.61

ACCESS*

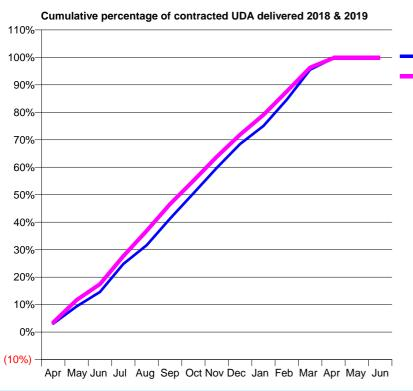




2018

2019

ACTIVITY



	Adjusted Scheduled Acti	vity (UDA)
Month	2018	2019
April	522	592
May	1,564	1,946
June	2,437	2,913
July	4,131	4,612
August	5,274	6,145
September	6,883	7,764
October	8,416	9,182
November	9,965	10,636
December	11,409	11,981
January	12,505	13,178
February	14,106	14,608
March	15,923	16,055
April	16,619	16,628
May	16,632	16,630
June	16,638	16,628

407.						
	Quantity	Base Number	Contract	AT	Region	England
% of FP17s for the same patient ID Re-attending within 3 months - Children	307	2,642	11.6%	9.5%	12.3%	11.8%
% of FP17s for the same patient ID Re-attending within 3 months - Adults	1,112	7,041	15.8%	13.7%	15.9%	15.7%
% of FP17s for the same patient ID Re-attending between 3 & 9 months - Children	1,412	2,642	53.4%	60.7%	60.2%	58.9%
% of FP17s for the same patient ID Re-attending between 3 & 9 months - Adults	3,338	7,041	47.4%	54.1%	53.0%	50.8%
% of FP17s for Band 1 Urgent Courses	691	8,842	7.8%	7.5%	9.1%	9.1%
% of FP17s Relating to Free Repair or Replacements	62	8,842	0.7%	1.2%	1.0%	0.8%
% of FP17s Relating to Continuations	30	8,842	0.3%	1.1%	1.0%	0.9%
% of Patients satisfied with the dentistry they have received	3	3	N/A	94.4%	93.2%	92.5%
% of Patients satisfied with the time they had to wait for an appointment	2	3	N/A	86.1%	88.1%	87.0%

^{*} This is based on patients treated on this contract for their most recent course of treatment.

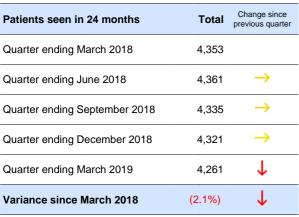


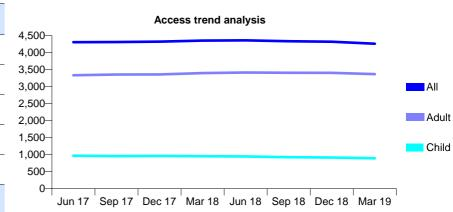
Q51 - Vital Signs At a Glance Contract Report for 927554/0001 - Year end March 2019

Name or company name	MR SI HODGSON
Contract type name	GDS Contract
Purpose of contract	General
Contract start date	01/06/2010
Contract end date	

18/19 Contracted general activity (UDA)	11,298
Carry forward general activity (UDA)	-93
18/19 Contracted orthodontic activity (UOA)	0
Carry forward orthodontic activity (UOA)	0
Baseline contract value	£367,032.15

ACCESS*

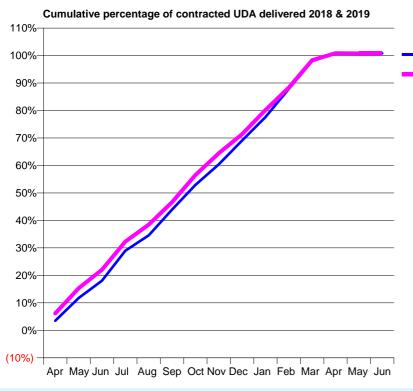




2018

2019

ACTIVITY



Adjusted Scheduled Activity (UDA)				
Month	2018	2019		
April	393	698		
May	1,328	1,728		
June	2,038	2,489		
July	3,271	3,647		
August	3,907	4,343		
September	4,960	5,266		
October	5,976	6,380		
November	6,823	7,281		
December	7,805	8,061		
January	8,765	9,058		
February	9,923	9,981		
March	11,068	11,106		
April	11,394	11,393		
May	11,392	11,383		
June	11,391	11,382		

	Quantity	Base Number	Contract	AT	Region	England
% of FP17s for the same patient ID Re-attending within 3 months - Children	144	1,694	8.5%	9.5%	12.3%	11.8%
% of FP17s for the same patient ID Re-attending within 3 months - Adults	395	4,561	8.7%	13.7%	15.9%	15.7%
% of FP17s for the same patient ID Re-attending between 3 & 9 months - Children	1,268	1,694	74.9%	60.7%	60.2%	58.9%
% of FP17s for the same patient ID Re-attending between 3 & 9 months - Adults	2,665	4,561	58.4%	54.1%	53.0%	50.8%
% of FP17s for Band 1 Urgent Courses	475	6,235	7.6%	7.5%	9.1%	9.1%
% of FP17s Relating to Free Repair or Replacements	120	6,235	1.9%	1.2%	1.0%	0.8%
% of FP17s Relating to Continuations	10	6,235	0.2%	1.1%	1.0%	0.9%
% of Patients satisfied with the dentistry they have received	1	1	N/A	94.4%	93.2%	92.5%
% of Patients satisfied with the time they had to wait for an appointment	1	1	N/A	86.1%	88.1%	87.0%

^{*} This is based on patients treated on this contract for their most recent course of treatment.

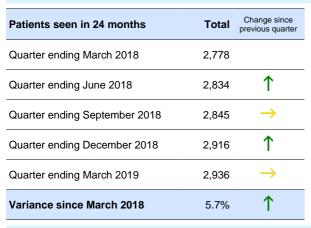


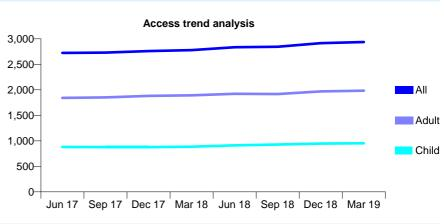
Q51 - Vital Signs At a Glance Contract Report for 933333/0001 - Year end March 2019

Name or company name	Totley Rise Dental Practice
Contract type name	GDS Contract
Purpose of contract	General
Contract start date	01/04/2006
Contract and data	

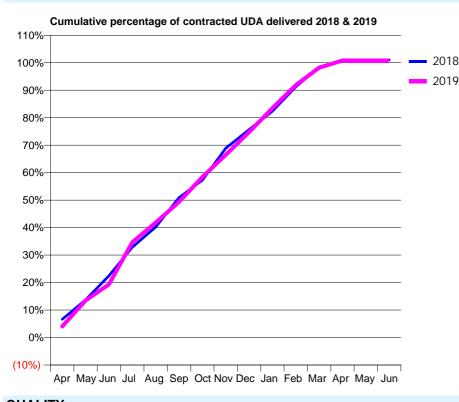
18/19 Contracted general activity (UDA)	7,226
Carry forward general activity (UDA)	-76
18/19 Contracted orthodontic activity (UOA)	0
Carry forward orthodontic activity (UOA)	0
Baseline contract value	£184,458.27

ACCESS*





ACTIVITY



8 2019 0 291 2 976 3 1,397 5 2,505 5 3,024
2 976 3 1,397 5 2,505
3 1,397 5 2,505
5 2,505
5 3,024
9 3,564
9 4,221
7 4,804
6 5,398
2 6,032
3 6,639
1 7,094
2 7,283
0 7,284
2 7,284

QUALITY Quantity **Base Number** Contract ΑT Region **England** 9.5% % of FP17s for the same patient ID Re-attending within 3 months - Children 8.1% 12.3% 11.8% 127 1,561 15.7% % of FP17s for the same patient ID Re-attending within 3 months - Adults 310 2,731 11.4% 13.7% 15.9% % of FP17s for the same patient ID Re-attending between 3 $\&\,9$ months - Children 60.2% 58.9% 967 1,561 61.9% 60.7% 53.0% % of FP17s for the same patient ID Re-attending between 3 & 9 months - Adults 58.3% 54.1% 50.8% 1,592 2,731 % of FP17s for Band 1 Urgent Courses 230 4,320 5.3% 7.5% 9.1% 9.1% % of FP17s Relating to Free Repair or Replacements 4,320 1.2% 0.8% 49 1.1% 1.0% % of FP17s Relating to Continuations 21 4.320 0.5% 1.1% 1.0% 0.9% % of Patients satisfied with the dentistry they have received 4 4 N/A 94.4% 93.2% 92.5% % of Patients satisfied with the time they had to wait for an appointment 4 N/A 86.1% 88.1% 87.0%

^{*} This is based on patients treated on this contract for their most recent course of treatment.

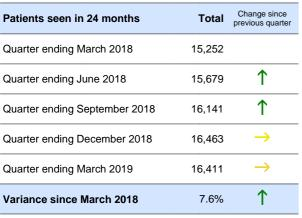


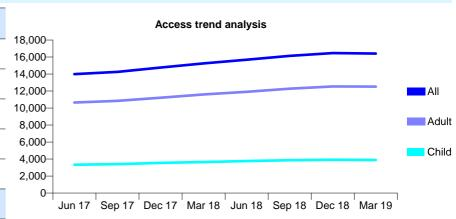
Q51 - Vital Signs At a Glance Contract Report for 934801/0001 - Year end March 2019

Name or company name	Hurlfield Ltd
Contract type name	GDS Contract
Purpose of contract	General
Contract start date	01/04/2006
Contract end date	

18/19 Contracted general activity (UDA)	48,909
Carry forward general activity (UDA)	0
18/19 Contracted orthodontic activity (UOA)	0
Carry forward orthodontic activity (UOA)	0
Baseline contract value	£1,470,616.72

ACCESS*

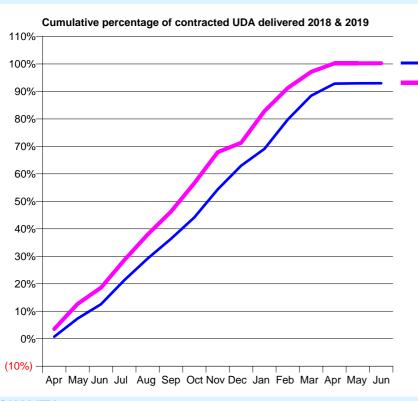




2018

2019

ACTIVITY



Adjusted Scheduled Activity (UDA)				
Month	2018	2019		
April	363	1,738		
May	3,596	6,198		
June	6,127	9,083		
July	10,432	13,994		
August	14,285	18,556		
September	17,782	22,624		
October	21,610	27,700		
November	26,597	33,207		
December	30,789	34,869		
January	33,793	40,507		
February	39,015	44,636		
March	43,260	47,487		
April	45,401	49,026		
May	45,463	49,024		
June	45,478	49,033		

QUALITY

	Quantity	Base Number	Contract	AT	Region	England
% of FP17s for the same patient ID Re-attending within 3 months - Children	440	5,951	7.4%	9.5%	12.3%	11.8%
% of FP17s for the same patient ID Re-attending within 3 months - Adults	2,708	19,175	14.1%	13.7%	15.9%	15.7%
% of FP17s for the same patient ID Re-attending between 3 & 9 months - Children	3,765	5,951	63.3%	60.7%	60.2%	58.9%
% of FP17s for the same patient ID Re-attending between 3 & 9 months - Adults	11,132	19,175	58.1%	54.1%	53.0%	50.8%
% of FP17s for Band 1 Urgent Courses	1,881	23,856	7.9%	7.5%	9.1%	9.1%
% of FP17s Relating to Free Repair or Replacements	267	23,856	1.1%	1.2%	1.0%	0.8%
% of FP17s Relating to Continuations	366	23,856	1.5%	1.1%	1.0%	0.9%
% of Patients satisfied with the dentistry they have received	8	8	N/A	94.4%	93.2%	92.5%
% of Patients satisfied with the time they had to wait for an appointment	7	8	N/A	86.1%	88.1%	87.0%

^{*} This is based on patients treated on this contract for their most recent course of treatment.

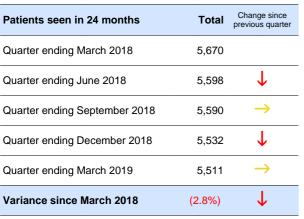


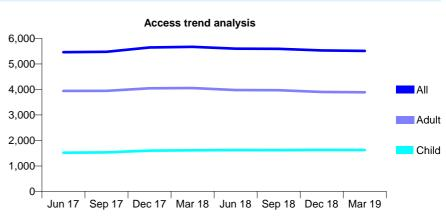
Q51 - Vital Signs At a Glance Contract Report for 934801/0002 - Year end March 2019

Name or company name	Hurlfield Ltd
Contract type name	GDS Contract
Purpose of contract	General
Contract start date	17/08/2009
Contract end date	

18/19 Contracted general activity (UDA)	14,000
Carry forward general activity (UDA)	0
18/19 Contracted orthodontic activity (UOA)	0
Carry forward orthodontic activity (UOA)	0
Baseline contract value	£448,734.45

ACCESS*

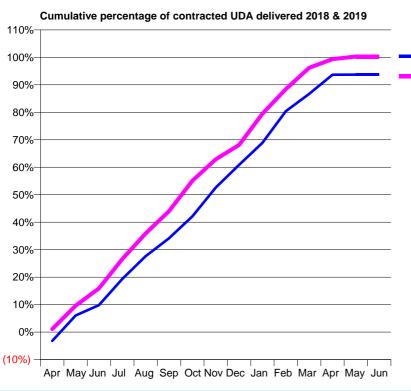




2018

2019

ACTIVITY



	Adjusted Scheduled Activ	ity (UDA)
Month	2018	2019
April	-452	157
May	848	1,349
June	1,379	2,226
July	2,709	3,724
August	3,871	5,030
September	4,782	6,160
October	5,900	7,712
November	7,368	8,803
December	8,519	9,535
January	9,643	11,129
February	11,252	12,379
March	12,133	13,467
April	13,116	13,908
May	13,120	14,038
June	13,120	14,039

	Quantity	Base Number	Contract	AT	Region	England
% of FP17s for the same patient ID Re-attending within 3 months - Children	180	2,443	7.4%	9.5%	12.3%	11.8%
% of FP17s for the same patient ID Re-attending within 3 months - Adults	918	5,639	16.3%	13.7%	15.9%	15.7%
% of FP17s for the same patient ID Re-attending between 3 & 9 months - Children	1,475	2,443	60.4%	60.7%	60.2%	58.9%
% of FP17s for the same patient ID Re-attending between 3 & 9 months - Adults	2,934	5,639	52.0%	54.1%	53.0%	50.8%
% of FP17s for Band 1 Urgent Courses	641	7,275	8.8%	7.5%	9.1%	9.1%
% of FP17s Relating to Free Repair or Replacements	57	7,275	0.8%	1.2%	1.0%	0.8%
% of FP17s Relating to Continuations	64	7,275	0.9%	1.1%	1.0%	0.9%
% of Patients satisfied with the dentistry they have received	3	3	N/A	94.4%	93.2%	92.5%
% of Patients satisfied with the time they had to wait for an appointment	3	3	N/A	86.1%	88.1%	87.0%

^{*} This is based on patients treated on this contract for their most recent course of treatment.

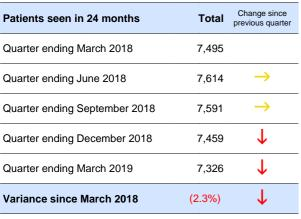


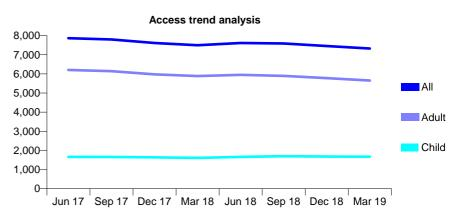
Q51 - Vital Signs At a Glance Contract Report for 942987/0002 - Year end March 2019

Name or company name	MR CA GODFREY
Contract type name	GDS Contract
Purpose of contract	General
Contract start date	26/12/2011
Contract end date	

18/19 Contracted general activity (UDA)	22,459
Carry forward general activity (UDA)	0
18/19 Contracted orthodontic activity (UOA)	0
Carry forward orthodontic activity (UOA)	0
Baseline contract value	£594,276.68

ACCESS*

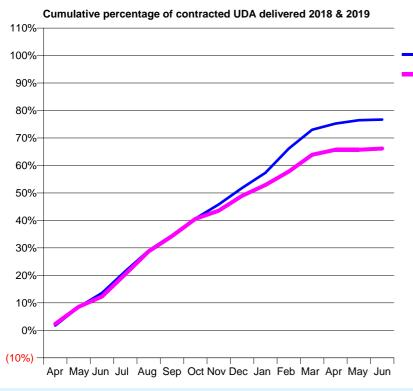




2018

2019

ACTIVITY



	Adjusted Scheduled Activ	ity (UDA)
Month	2018	2019
April	389	526
May	1,899	1,922
June	3,048	2,759
July	4,833	4,586
August	6,518	6,454
September	7,772	7,691
October	9,138	9,109
November	10,294	9,783
December	11,635	10,988
January	12,877	11,887
February	14,860	12,978
March	16,390	14,348
April	16,898	14,760
May	17,170	14,761
June	17,223	14,855

	Quantity	Base Number	Contract	AT	Region	England
% of FP17s for the same patient ID Re-attending within 3 months - Children	141	2,161	6.5%	9.5%	12.3%	11.8%
% of FP17s for the same patient ID Re-attending within 3 months - Adults	1,205	6,984	17.3%	13.7%	15.9%	15.7%
% of FP17s for the same patient ID Re-attending between 3 & 9 months - Children	1,001	2,161	46.3%	60.7%	60.2%	58.9%
% of FP17s for the same patient ID Re-attending between 3 & 9 months - Adults	3,240	6,984	46.4%	54.1%	53.0%	50.8%
% of FP17s for Band 1 Urgent Courses	714	8,144	8.8%	7.5%	9.1%	9.1%
% of FP17s Relating to Free Repair or Replacements	135	8,144	1.7%	1.2%	1.0%	0.8%
% of FP17s Relating to Continuations	232	8,144	2.8%	1.1%	1.0%	0.9%
% of Patients satisfied with the dentistry they have received	4	5	N/A	94.4%	93.2%	92.5%
% of Patients satisfied with the time they had to wait for an appointment	5	5	N/A	86.1%	88.1%	87.0%

^{*} This is based on patients treated on this contract for their most recent course of treatment.

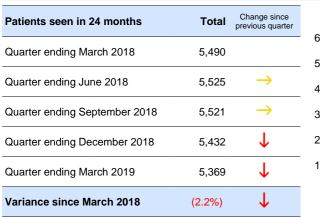


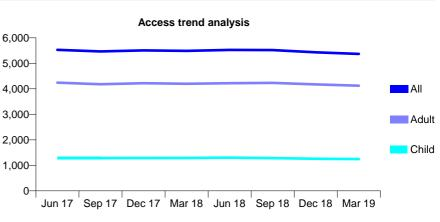
Q51 - Vital Signs At a Glance Contract Report for 951412/0001 - Year end March 2019

Name or company name	MR ML MILBOURN
Contract type name	GDS Contract
Purpose of contract	General
Contract start date	05/01/2009
Contract and data	

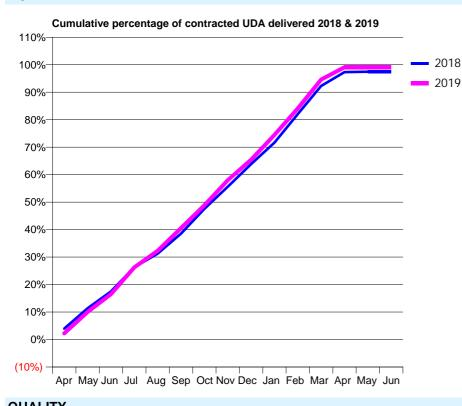
18/19 Contracted general activity (UDA)	12,278
Carry forward general activity (UDA)	310
18/19 Contracted orthodontic activity (UOA)	0
Carry forward orthodontic activity (UOA)	0
Baseline contract value	£325,845.80

ACCESS*





ACTIVITY



	Adjusted Scheduled Act	duled Activity (UDA)			
Month	2018	2019			
April	487	274			
May	1,396	1,232			
June	2,147	2,027			
July	3,230	3,221			
August	3,840	3,967			
September	4,732	4,979			
October	5,839	6,000			
November	6,828	7,118			
December	7,835	8,030			
January	8,796	9,142			
February	10,075	10,328			
March	11,328	11,615			
April	11,945	12,167			
May	11,968	12,166			
June	11,968	12,166			

QUALITY						
	Quantity	Base Number	Contract	AT	Region	England
% of FP17s for the same patient ID Re-attending within 3 months - Children	114	1,651	6.9%	9.5%	12.3%	11.8%
% of FP17s for the same patient ID Re-attending within 3 months - Adults	763	5,695	13.4%	13.7%	15.9%	15.7%
% of FP17s for the same patient ID Re-attending between 3 & 9 months - Children	875	1,651	53.0%	60.7%	60.2%	58.9%
% of FP17s for the same patient ID Re-attending between 3 & 9 months - Adults	3,008	5,695	52.8%	54.1%	53.0%	50.8%
% of FP17s for Band 1 Urgent Courses	394	6,891	5.7%	7.5%	9.1%	9.1%
% of FP17s Relating to Free Repair or Replacements	61	6,891	0.9%	1.2%	1.0%	0.8%
% of FP17s Relating to Continuations	99	6,891	1.4%	1.1%	1.0%	0.9%
% of Patients satisfied with the dentistry they have received	1	1	N/A	94.4%	93.2%	92.5%
% of Patients satisfied with the time they had to wait for an appointment	1	1	N/A	86.1%	88.1%	87.0%

^{*} This is based on patients treated on this contract for their most recent course of treatment.



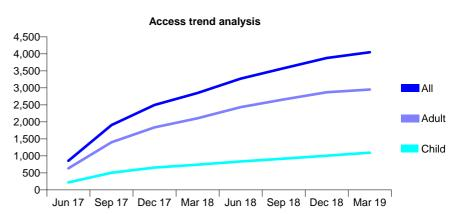
Q52 - Vital Signs At a Glance Contract Report for 100432/0000 - Year end March 2019

Name or company name	Great Horton DentCare Limited
Contract type name	PDS Contract
Purpose of contract	General
Contract start date	01/05/2017
Contract end date	30/04/2020

18/19 Contracted general activity (UDA)	14,166
Carry forward general activity (UDA)	0
18/19 Contracted orthodontic activity (UOA)	0
Carry forward orthodontic activity (UOA)	0
Baseline contract value	£395,021.82

ACCESS*

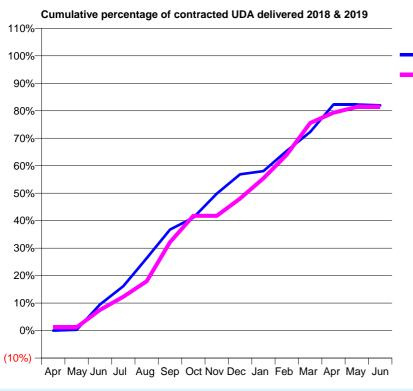
Patients seen in 24 months	Total	Change since previous quarter
Quarter ending March 2018	2,852	
Quarter ending June 2018	3,274	1
Quarter ending September 2018	3,578	1
Quarter ending December 2018	3,880	1
Quarter ending March 2019	4,048	1
Variance since March 2018	41.9%	1



2018

2019

ACTIVITY



	Adjusted Scheduled Act	ivity (UDA)
Month	2018	2019
April	0	172
May	37	172
June	1,284	1,064
July	2,183	1,746
August	3,559	2,544
September	4,965	4,555
October	5,555	5,916
November	6,732	5,914
December	7,680	6,806
January	7,840	7,850
February	8,840	9,072
March	9,760	10,700
April	11,112	11,232
May	11,112	11,532
June	11,071	11,532

	Quantity	Base Number	Contract	AT	Region	England
% of FP17s for the same patient ID Re-attending within 3 months - Children	181	1,806	10.0%	10.2%	12.3%	11.8%
% of FP17s for the same patient ID Re-attending within 3 months - Adults	520	4,136	12.6%	13.9%	15.9%	15.7%
% of FP17s for the same patient ID Re-attending between 3 & 9 months - Children	781	1,806	43.2%	61.4%	60.2%	58.9%
% of FP17s for the same patient ID Re-attending between 3 & 9 months - Adults	2,045	4,136	49.4%	54.9%	53.0%	50.8%
% of FP17s for Band 1 Urgent Courses	309	5,763	5.4%	8.3%	9.1%	9.1%
% of FP17s Relating to Free Repair or Replacements	86	5,763	1.5%	0.9%	1.0%	0.8%
% of FP17s Relating to Continuations	129	5,763	2.2%	0.9%	1.0%	0.9%
% of Patients satisfied with the dentistry they have received	1	1	N/A	92.1%	93.2%	92.5%
% of Patients satisfied with the time they had to wait for an appointment	1	1	N/A	86.9%	88.1%	87.0%

^{*} This is based on patients treated on this contract for their most recent course of treatment.



All

Adult

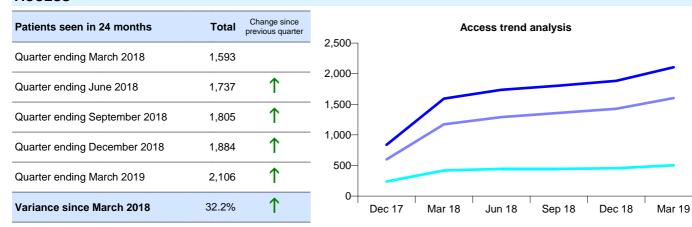
Child

Q52 - Vital Signs At a Glance Contract Report for 100490/0000 - Year end March 2019

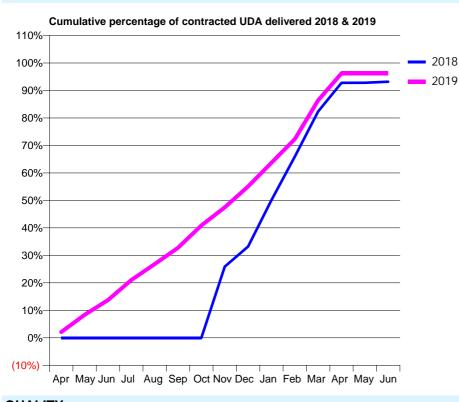
Name or company name	Mr Imtiaz Khajwal
Contract type name	GDS Contract
Purpose of contract	General
Contract start date	01/09/2017
Contract and data	

18/19 Contracted general activity (UDA)	6,899
Carry forward general activity (UDA)	0
18/19 Contracted orthodontic activity (UOA)	0
Carry forward orthodontic activity (UOA)	0
Baseline contract value	£200,929.87

ACCESS*



ACTIVITY



	Adjusted Scheduled Ad	tivity (UDA)
Month	2018	2019
April	0	145
May	0	577
June	0	946
July	0	1,451
August	0	1,850
September	0	2,262
October	0	2,820
November	1,042	3,275
December	1,337	3,799
January	2,016	4,395
February	2,652	4,987
March	3,314	5,962
April	3,734	6,639
May	3,735	6,639
June	3,749	6,640

QUALITY						
	Quantity	Base Number	Contract	AT	Region	England
% of FP17s for the same patient ID Re-attending within 3 months - Children	56	889	6.3%	10.2%	12.3%	11.8%
% of FP17s for the same patient ID Re-attending within 3 months - Adults	244	2,492	9.8%	13.9%	15.9%	15.7%
% of FP17s for the same patient ID Re-attending between 3 & 9 months - Children	580	889	65.2%	61.4%	60.2%	58.9%
% of FP17s for the same patient ID Re-attending between 3 & 9 months - Adults	1,464	2,492	58.7%	54.9%	53.0%	50.8%
% of FP17s for Band 1 Urgent Courses	145	3,454	4.2%	8.3%	9.1%	9.1%
% of FP17s Relating to Free Repair or Replacements	19	3,454	0.6%	0.9%	1.0%	0.8%
% of FP17s Relating to Continuations	22	3,454	0.6%	0.9%	1.0%	0.9%
% of Patients satisfied with the dentistry they have received	10	10	100.0%	92.1%	93.2%	92.5%
% of Patients satisfied with the time they had to wait for an appointment	10	10	100.0%	86.9%	88.1%	87.0%

2019

responses is less than 10 during the period. % is calculated as Quantity/Base number*100

^{*} This is based on patients treated on this contract for their most recent course of treatment. Figures in italics indicate the base number of FP17s or Patient Questionnaire responses are less than 100. N/A is shown where the base number of



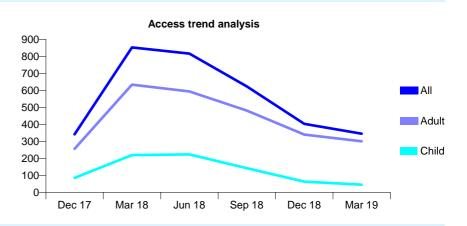
Q52 - Vital Signs At a Glance Contract Report for 100529/0000 - Year end March 2019

Name or company name	MRS M HAMER
Contract type name	GDS Contract
Purpose of contract	General
Contract start date	01/10/2017
Contract end date	31/03/2019

18/19 Contracted general activity (UDA)	400
Carry forward general activity (UDA)	0
18/19 Contracted orthodontic activity (UOA)	0
Carry forward orthodontic activity (UOA)	0
Baseline contract value	£11,511.03

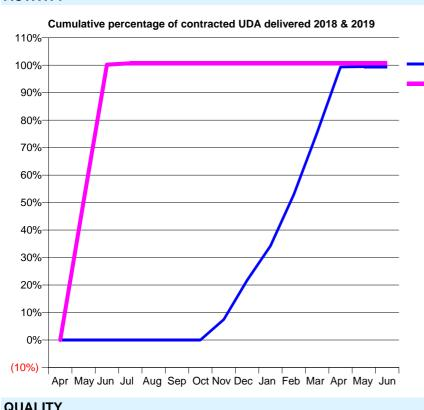
ACCESS*

Patients seen in 24 months	Total	Change since previous quarter
Quarter ending March 2018	852	
Quarter ending June 2018	816	\
Quarter ending September 2018	623	1
Quarter ending December 2018	403	1
Quarter ending March 2019	345	1
Variance since March 2018	(59.5%)	1



20182019

ACTIVITY



	Adjusted Scheduled Activity (UDA)			
Month	2018	2019		
April	0	0		
May	0	202		
June	0	401		
July	0	403		
August	0	403		
September	0	403		
October	0	403		
November	186	403		
December	543	403		
January	855	403		
February	1,323	403		
March	1,886	403		
April	2,484	403		
May	2,486	403		
June	2,487	403		

N/A

86.9%

88.1%

87.0%

QUALITY						
	Quantity	Base Number	Contract	AT	Region	England
% of FP17s for the same patient ID Re-attending within 3 months - Children	6	121	5.0%	10.2%	12.3%	11.8%
% of FP17s for the same patient ID Re-attending within 3 months - Adults	33	311	10.6%	13.9%	15.9%	15.7%
% of FP17s for the same patient ID Re-attending between 3 & 9 months - Children	39	121	32.2%	61.4%	60.2%	58.9%
% of FP17s for the same patient ID Re-attending between 3 & 9 months - Adults	100	311	32.2%	54.9%	53.0%	50.8%
% of FP17s for Band 1 Urgent Courses	14	203	6.9%	8.3%	9.1%	9.1%
% of FP17s Relating to Free Repair or Replacements	0	203	0.0%	0.9%	1.0%	0.8%
% of FP17s Relating to Continuations	1	203	0.5%	0.9%	1.0%	0.9%
% of Patients satisfied with the dentistry they have received	0	0	N/A	92.1%	93.2%	92.5%

^{*} This is based on patients treated on this contract for their most recent course of treatment.

% of Patients satisfied with the time they had to wait for an appointment



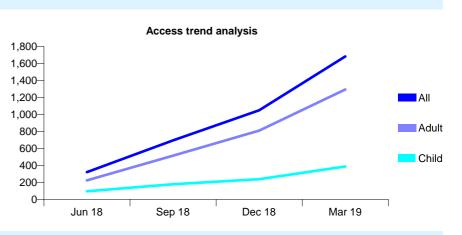
Q52 - Vital Signs At a Glance Contract Report for 100612/0000 - Year end March 2019

Name or company name	C.J. Harker & Associates Ltd
Contract type name	PDS Contract
Purpose of contract	General
Contract start date	01/04/2018
Contract end date	31/03/2022

18/19 Contracted general activity (UDA)	6,000
Carry forward general activity (UDA)	0
18/19 Contracted orthodontic activity (UOA)	0
Carry forward orthodontic activity (UOA)	0
Baseline contract value	£172,652.64

ACCESS*

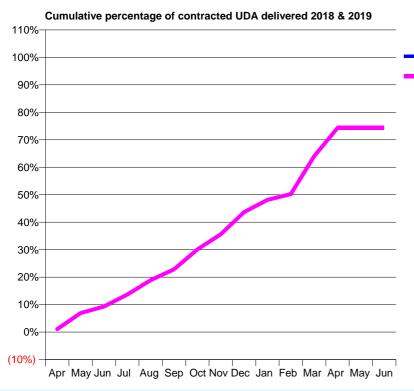
Patients seen in 24 months	Total	Change since previous quarter
Quarter ending March 2018	0	
Quarter ending June 2018	321	1
Quarter ending September 2018	695	1
Quarter ending December 2018	1,049	1
Quarter ending March 2019	1,682	1
Variance since March 2018	N/A	



2018

2019

ACTIVITY



	Adjusted Scheduled Activi	ity (UDA)
Month	2018	2019
April	0	66
May	0	418
June	0	559
July	0	820
August	0	1,135
September	0	1,371
October	0	1,806
November	0	2,136
December	0	2,620
January	0	2,888
February	0	3,014
March	0	3,837
April	0	4,459
May	0	4,460
June	0	4,460

	Quantity	Base Number	Contract	AT	Region	England
% of FP17s for the same patient ID Re-attending within 3 months - Children	4	487	0.8%	10.2%	12.3%	11.8%
% of FP17s for the same patient ID Re-attending within 3 months - Adults	22	1,396	1.6%	13.9%	15.9%	15.7%
% of FP17s for the same patient ID Re-attending between 3 & 9 months - Children	30	487	6.2%	61.4%	60.2%	58.9%
% of FP17s for the same patient ID Re-attending between 3 & 9 months - Adults	66	1,396	4.7%	54.9%	53.0%	50.8%
% of FP17s for Band 1 Urgent Courses	73	2,244	3.3%	8.3%	9.1%	9.1%
% of FP17s Relating to Free Repair or Replacements	5	2,244	0.2%	0.9%	1.0%	0.8%
% of FP17s Relating to Continuations	13	2,244	0.6%	0.9%	1.0%	0.9%
% of Patients satisfied with the dentistry they have received	1	1	N/A	92.1%	93.2%	92.5%
% of Patients satisfied with the time they had to wait for an appointment	1	1	N/A	86.9%	88.1%	87.0%

^{*} This is based on patients treated on this contract for their most recent course of treatment.



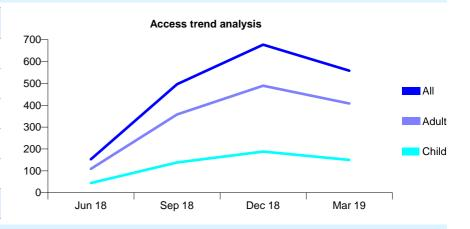
Q52 - Vital Signs At a Glance Contract Report for 100613/0000 - Year end March 2019

Name or company name	C.J. Harker & Associates Ltd
Contract type name	PDS Contract
Purpose of contract	General
Contract start date	01/04/2018
Contract end date	31/03/2022

18/19 Contracted general activity (UDA)	2,000
Carry forward general activity (UDA)	0
18/19 Contracted orthodontic activity (UOA)	0
Carry forward orthodontic activity (UOA)	0
Baseline contract value	£57,550.88

ACCESS*

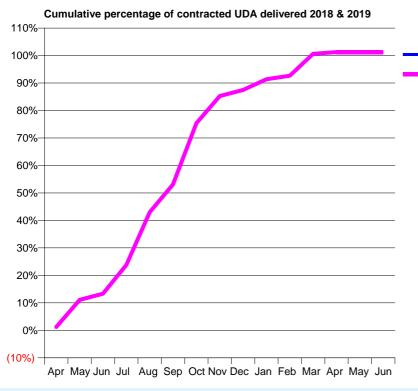
Patients seen in 24 months	Total	Change since previous quarter
Quarter ending March 2018	0	
Quarter ending June 2018	153	1
Quarter ending September 2018	496	1
Quarter ending December 2018	677	1
Quarter ending March 2019	558	1
Variance since March 2018	N/A	



2018

2019

ACTIVITY



	Adjusted Scheduled Activ	vity (UDA)
Month	2018	2019
April	0	24
May	0	221
June	0	267
July	0	476
August	0	859
September	0	1,062
October	0	1,507
November	0	1,705
December	0	1,749
January	0	1,827
February	0	1,853
March	0	2,012
April	0	2,024
May	0	2,024
June	0	2,024

	Quantity	Base Number	Contract	AT	Region	England
% of FP17s for the same patient ID Re-attending within 3 months - Children	4	251	1.6%	10.2%	12.3%	11.8%
% of FP17s for the same patient ID Re-attending within 3 months - Adults	9	664	1.4%	13.9%	15.9%	15.7%
% of FP17s for the same patient ID Re-attending between 3 & 9 months - Children	18	251	7.2%	61.4%	60.2%	58.9%
% of FP17s for the same patient ID Re-attending between 3 & 9 months - Adults	31	664	4.7%	54.9%	53.0%	50.8%
% of FP17s for Band 1 Urgent Courses	27	916	2.9%	8.3%	9.1%	9.1%
% of FP17s Relating to Free Repair or Replacements	5	916	0.5%	0.9%	1.0%	0.8%
% of FP17s Relating to Continuations	7	916	0.8%	0.9%	1.0%	0.9%
% of Patients satisfied with the dentistry they have received	0	0	N/A	92.1%	93.2%	92.5%
% of Patients satisfied with the time they had to wait for an appointment	0	0	N/A	86.9%	88.1%	87.0%

^{*} This is based on patients treated on this contract for their most recent course of treatment.



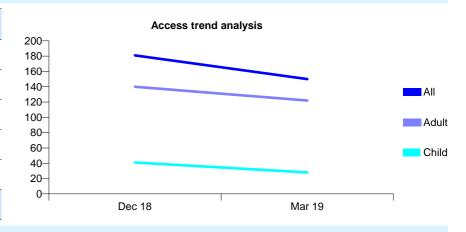
Q52 - Vital Signs At a Glance Contract Report for 100756/0000 - Year end March 2019

Name or company name	Great Horton DentCare Limited
Contract type name	PDS Contract
Purpose of contract	General
Contract start date	01/07/2018
Contract end date	31/03/2021

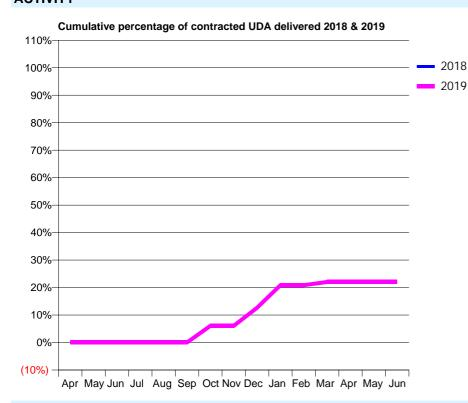
18/19 Contracted general activity (UDA)	2,189
Carry forward general activity (UDA)	0
18/19 Contracted orthodontic activity (UOA)	0
Carry forward orthodontic activity (UOA)	0
Baseline contract value	£61,948.70

ACCESS*

Patients seen in 24 months	Total	Change since previous quarter
Quarter ending March 2018	0	
Quarter ending June 2018	0	
Quarter ending September 2018	0	
Quarter ending December 2018	181	1
Quarter ending March 2019	150	1
Variance since March 2018	N/A	



ACTIVITY



Adjusted Scheduled Activity (UDA)				
Month	2018	2019		
April	0	0		
May	0	0		
June	0	0		
July	0	0		
August	0	0		
September	0	0		
October	0	133		
November	0	133		
December	0	277		
January	0	457		
February	0	457		
March	0	482		
April	0	482		
May	0	482		
June	0	482		

QUALITY						
	Quantity	Base Number	Contract	AT	Region	England
% of FP17s for the same patient ID Re-attending within 3 months - Children	0	47	0.0%	10.2%	12.3%	11.8%
% of FP17s for the same patient ID Re-attending within 3 months - Adults	0	151	0.0%	13.9%	15.9%	15.7%
% of FP17s for the same patient ID Re-attending between 3 & 9 months - Children		47	0.0%	61.4%	60.2%	58.9%
% of FP17s for the same patient ID Re-attending between 3 & 9 months - Adults		151	0.0%	54.9%	53.0%	50.8%
% of FP17s for Band 1 Urgent Courses	5	198	2.5%	8.3%	9.1%	9.1%
% of FP17s Relating to Free Repair or Replacements		198	0.5%	0.9%	1.0%	0.8%
% of FP17s Relating to Continuations	0	198	0.0%	0.9%	1.0%	0.9%
% of Patients satisfied with the dentistry they have received	0	0	N/A	92.1%	93.2%	92.5%
% of Patients satisfied with the time they had to wait for an appointment	0	0	N/A	86.9%	88.1%	87.0%

^{*} This is based on patients treated on this contract for their most recent course of treatment.



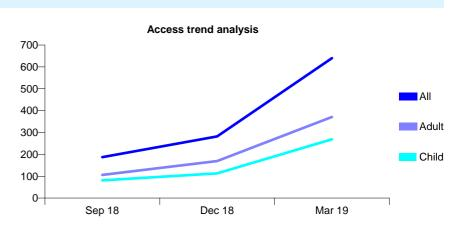
Q52 - Vital Signs At a Glance Contract Report for 100757/0000 - Year end March 2019

Name or company name	Dentistry@ltd
Contract type name	GDS Contract
Purpose of contract	General
Contract start date	01/07/2018
Contract end date	31/03/2021

18/19 Contracted general activity (UDA)	6,778
Carry forward general activity (UDA)	0
18/19 Contracted orthodontic activity (UOA)	0
Carry forward orthodontic activity (UOA)	0
Baseline contract value	£191,817.40

ACCESS*

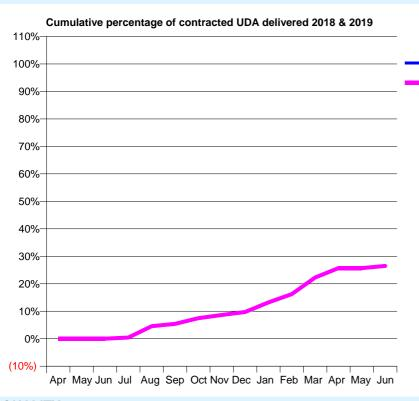
Patients seen in 24 months	Total	Change since previous quarter
Quarter ending March 2018	0	
Quarter ending June 2018	0	
Quarter ending September 2018	187	1
Quarter ending December 2018	282	1
Quarter ending March 2019	640	1
Variance since March 2018	N/A	



2018

2019

ACTIVITY



	Adjusted Scheduled Activity (UDA)			
Month	2018	2019		
April	0	0		
May	0	0		
June	0	0		
July	0	29		
August	0	308		
September	0	366		
October	0	505		
November	0	585		
December	0	659		
January	0	896		
February	0	1,101		
March	0	1,509		
April	0	1,743		
May	0	1,743		
June	0	1,795		

QUALITY

	Quantity	Base Number	Contract	AT	Region	England
% of FP17s for the same patient ID Re-attending within 3 months - Children	2	346	0.6%	10.2%	12.3%	11.8%
% of FP17s for the same patient ID Re-attending within 3 months - Adults	8	430	1.9%	13.9%	15.9%	15.7%
% of FP17s for the same patient ID Re-attending between 3 & 9 months - Children	12	346	3.5%	61.4%	60.2%	58.9%
% of FP17s for the same patient ID Re-attending between 3 & 9 months - Adults	4	430	0.9%	54.9%	53.0%	50.8%
% of FP17s for Band 1 Urgent Courses	66	905	7.3%	8.3%	9.1%	9.1%
% of FP17s Relating to Free Repair or Replacements	5	905	0.6%	0.9%	1.0%	0.8%
% of FP17s Relating to Continuations	1	905	0.1%	0.9%	1.0%	0.9%
% of Patients satisfied with the dentistry they have received	0	0	N/A	92.1%	93.2%	92.5%
% of Patients satisfied with the time they had to wait for an appointment	0	0	N/A	86.9%	88.1%	87.0%

^{*} This is based on patients treated on this contract for their most recent course of treatment.



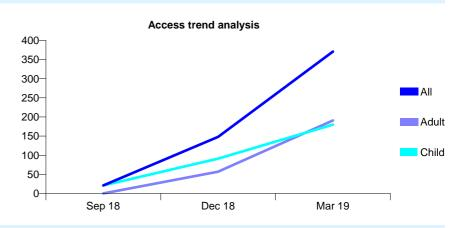
Q52 - Vital Signs At a Glance Contract Report for 100758/0000 - Year end March 2019

Name or company name	MR O FAROOQ
Contract type name	PDS Contract
Purpose of contract	General
Contract start date	01/07/2018
Contract end date	31/03/2021

18/19 Contracted general activity (UDA)	1,069
Carry forward general activity (UDA)	0
18/19 Contracted orthodontic activity (UOA)	0
Carry forward orthodontic activity (UOA)	0
Baseline contract value	£30,252.70

ACCESS*

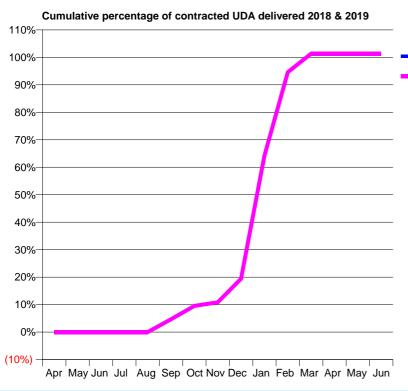
Patients seen in 24 months	Total	Change since previous quarter
Quarter ending March 2018	0	
Quarter ending June 2018	0	
Quarter ending September 2018	21	<u> </u>
Quarter ending December 2018	148	1
Quarter ending March 2019	371	1
Variance since March 2018	N/A	



2018

2019

ACTIVITY



Adjusted Scheduled Activity (UDA)			
Month	2018	2019	
April	0	0	
May	0	0	
June	0	0	
July	0	0	
August	0	0	
September	0	50	
October	0	102	
November	0	116	
December	0	208	
January	0	686	
February	0	1,011	
March	0	1,083	
April	0	1,083	
May	0	1,083	
June	0	1,083	

QUALITY

QO/LETT						
	Quantity	Base Number	Contract	AT	Region	England
% of FP17s for the same patient ID Re-attending within 3 months - Children	0	200	0.0%	10.2%	12.3%	11.8%
% of FP17s for the same patient ID Re-attending within 3 months - Adults	0	195	0.0%	13.9%	15.9%	15.7%
% of FP17s for the same patient ID Re-attending between 3 & 9 months - Children	0	200	0.0%	61.4%	60.2%	58.9%
% of FP17s for the same patient ID Re-attending between 3 & 9 months - Adults	0	195	0.0%	54.9%	53.0%	50.8%
% of FP17s for Band 1 Urgent Courses	1	395	0.3%	8.3%	9.1%	9.1%
% of FP17s Relating to Free Repair or Replacements	0	395	0.0%	0.9%	1.0%	0.8%
% of FP17s Relating to Continuations	0	395	0.0%	0.9%	1.0%	0.9%
% of Patients satisfied with the dentistry they have received	0	0	N/A	92.1%	93.2%	92.5%
% of Patients satisfied with the time they had to wait for an appointment	0	0	N/A	86.9%	88.1%	87.0%

^{*} This is based on patients treated on this contract for their most recent course of treatment.



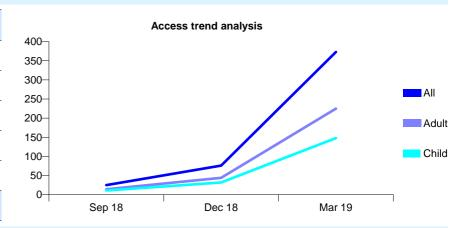
Q52 - Vital Signs At a Glance Contract Report for 100761/0000 - Year end March 2019

Name or company name	Wakefield Road Surgery Partnership
Contract type name	GDS Contract
Purpose of contract	General
Contract start date	01/07/2018
Contract end date	31/03/2021

18/19 Contracted general activity (UDA)	904
Carry forward general activity (UDA)	0
18/19 Contracted orthodontic activity (UOA)	0
Carry forward orthodontic activity (UOA)	0
Baseline contract value	£25,583.20

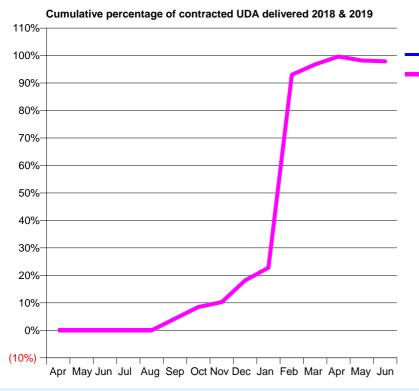
ACCESS*

Patients seen in 24 months	Total	Change since previous quarter
Quarter ending March 2018	0	
Quarter ending June 2018	0	
Quarter ending September 2018	25	1
Quarter ending December 2018	76	1
Quarter ending March 2019	373	1
Variance since March 2018	N/A	



2019

ACTIVITY



Adjusted Scheduled Activity (UDA)			
Month	2018	2019	
April	0	0	
May	0	0	
June	0	0	
July	0	0	
August	0	0	
September	0	38	
October	0	77	
November	0	93	
December	0	164	
January	0	206	
February	0	841	
March	0	875	
April	0	901	
May	0	888	
June	0	885	

	Quantity	Base Number	Contract	AT	Region	England
% of FP17s for the same patient ID Re-attending within 3 months - Children	1	144	0.7%	10.2%	12.3%	11.8%
% of FP17s for the same patient ID Re-attending within 3 months - Adults	1	246	0.4%	13.9%	15.9%	15.7%
% of FP17s for the same patient ID Re-attending between 3 & 9 months - Children	0	144	0.0%	61.4%	60.2%	58.9%
% of FP17s for the same patient ID Re-attending between 3 & 9 months - Adults	3	246	1.2%	54.9%	53.0%	50.8%
% of FP17s for Band 1 Urgent Courses	19	409	4.6%	8.3%	9.1%	9.1%
% of FP17s Relating to Free Repair or Replacements	1	409	0.2%	0.9%	1.0%	0.8%
% of FP17s Relating to Continuations	0	409	0.0%	0.9%	1.0%	0.9%
% of Patients satisfied with the dentistry they have received	0	0	N/A	92.1%	93.2%	92.5%
% of Patients satisfied with the time they had to wait for an appointment	0	0	N/A	86.9%	88.1%	87.0%

^{*} This is based on patients treated on this contract for their most recent course of treatment.



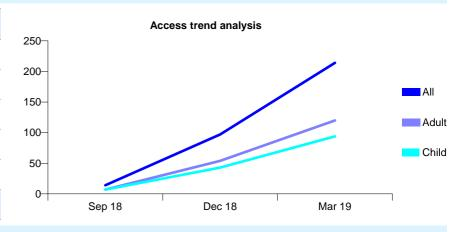
Q52 - Vital Signs At a Glance Contract Report for 100762/0000 - Year end March 2019

Name or company name	Mistry & Powar
Contract type name	GDS Contract
Purpose of contract	General
Contract start date	01/07/2018
Contract end date	31/03/2021

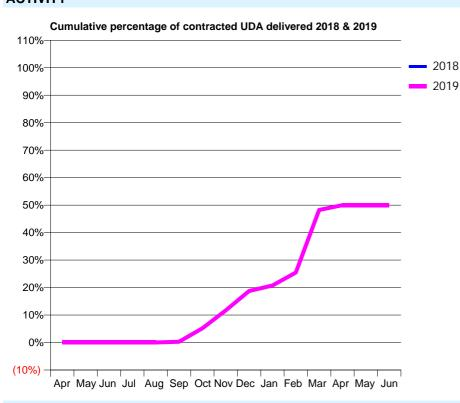
18/19 Contracted general activity (UDA)	1,063
Carry forward general activity (UDA)	0
18/19 Contracted orthodontic activity (UOA)	0
Carry forward orthodontic activity (UOA)	0
Baseline contract value	£30,082.90

ACCESS*

Patients seen in 24 months	Total	Change since previous quarter
Quarter ending March 2018	0	
Quarter ending June 2018	0	
Quarter ending September 2018	14	1
Quarter ending December 2018	97	1
Quarter ending March 2019	214	1
Variance since March 2018	N/A	



ACTIVITY



Adjusted Scheduled Activity (UDA)		
Month	2018	2019
April	0	0
May	0	0
June	0	0
July	0	0
August	0	0
September	0	3
October	0	55
November	0	124
December	0	199
January	0	221
February	0	271
March	0	513
April	0	532
May	0	532
June	0	532

QUALITY Quantity **Base Number** Contract ΑT Region **England** 10.2% % of FP17s for the same patient ID Re-attending within 3 months - Children 104 0.0% 12.3% 11.8% 0 0 15.7% % of FP17s for the same patient ID Re-attending within 3 months - Adults 131 0.0% 13.9% 15.9% % of FP17s for the same patient ID Re-attending between 3 $\&\,9$ months - Children 60.2% 58.9% 0 104 0.0% 61.4% 53.0% % of FP17s for the same patient ID Re-attending between 3 & 9 months - Adults 1 131 0.8% 54.9% 50.8% % of FP17s for Band 1 Urgent Courses 3 244 1.2% 8.3% 9.1% 9.1% % of FP17s Relating to Free Repair or Replacements 0 244 0.9% 1.0% 0.8% 0.0% % of FP17s Relating to Continuations 0 244 0.0% 0.9% 1.0% 0.9% % of Patients satisfied with the dentistry they have received 0 N/A 92.1% 93.2% 92.5% % of Patients satisfied with the time they had to wait for an appointment 0 N/A 86.9% 88.1% 87.0%

^{*} This is based on patients treated on this contract for their most recent course of treatment.



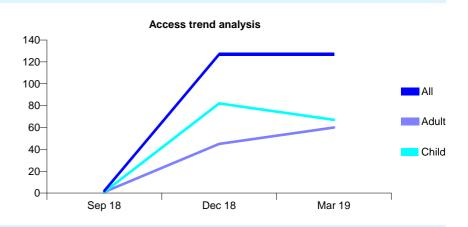
Q52 - Vital Signs At a Glance Contract Report for 100763/0000 - Year end March 2019

Name or company name	MR A HUSSAIN
Contract type name	GDS Contract
Purpose of contract	General
Contract start date	01/07/2018
Contract end date	31/03/2021

18/19 Contracted general activity (UDA)	430
Carry forward general activity (UDA)	0
18/19 Contracted orthodontic activity (UOA)	0
Carry forward orthodontic activity (UOA)	0
Baseline contract value	£12,169.00

ACCESS*

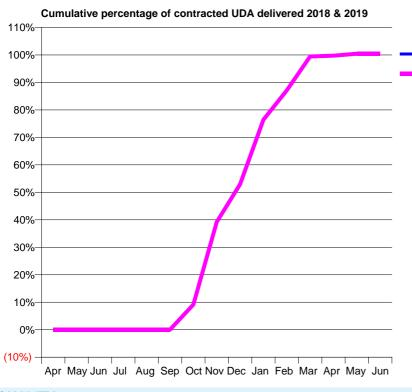
Patients seen in 24 months	Total	Change since previous quarter
Quarter ending March 2018	0	
Quarter ending June 2018	0	
Quarter ending September 2018	2	1
Quarter ending December 2018	127	1
Quarter ending March 2019	127	\rightarrow
Variance since March 2018	N/A	



2018

2019

ACTIVITY



Adjusted Scheduled Activity (UDA)				
Month	2018	2019		
April	0	0		
May	0	0		
June	0	0		
July	0	0		
August	0	0		
September	0	0		
October	0	39		
November	0	169		
December	0	228		
January	0	329		
February	0	375		
March	0	428		
April	0	429		
May	0	432		
June	0	432		

QUALITY

	Quantity	Base Number	Contract	AT	Region	England
% of FP17s for the same patient ID Re-attending within 3 months - Children	4	93	4.3%	10.2%	12.3%	11.8%
% of FP17s for the same patient ID Re-attending within 3 months - Adults	1	70	1.4%	13.9%	15.9%	15.7%
% of FP17s for the same patient ID Re-attending between 3 & 9 months - Children	0	93	0.0%	61.4%	60.2%	58.9%
% of FP17s for the same patient ID Re-attending between 3 & 9 months - Adults	1	70	1.4%	54.9%	53.0%	50.8%
% of FP17s for Band 1 Urgent Courses	4	165	2.4%	8.3%	9.1%	9.1%
% of FP17s Relating to Free Repair or Replacements	0	165	0.0%	0.9%	1.0%	0.8%
% of FP17s Relating to Continuations	1	165	0.6%	0.9%	1.0%	0.9%
% of Patients satisfied with the dentistry they have received	0	0	N/A	92.1%	93.2%	92.5%
% of Patients satisfied with the time they had to wait for an appointment	0	0	N/A	86.9%	88.1%	87.0%

^{*} This is based on patients treated on this contract for their most recent course of treatment.



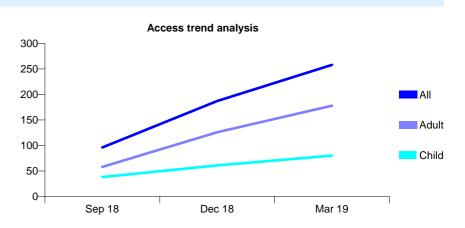
Q52 - Vital Signs At a Glance Contract Report for 100764/0000 - Year end March 2019

Name or company name	MR RB LAD
Contract type name	GDS Contract
Purpose of contract	General
Contract start date	07/07/2018
Contract end date	31/03/2021

18/19 Contracted general activity (UDA)	1,041
Carry forward general activity (UDA)	0
18/19 Contracted orthodontic activity (UOA)	0
Carry forward orthodontic activity (UOA)	0
Baseline contract value	£29,460.30

ACCESS*

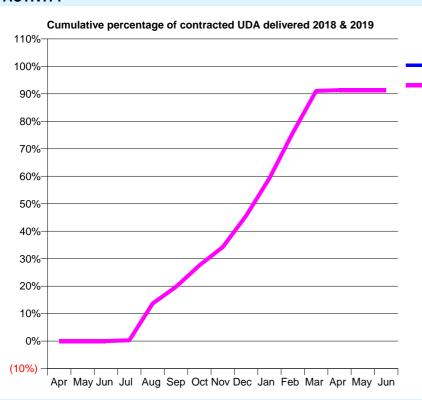
Patients seen in 24 months	Total	Change since previous quarter
Quarter ending March 2018	0	
Quarter ending June 2018	0	
Quarter ending September 2018	96	1
Quarter ending December 2018	187	1
Quarter ending March 2019	258	1
Variance since March 2018	N/A	



2018

2019

ACTIVITY



Adjusted Scheduled Activity (UDA)			
Month		2018	2019
April		0	0
May		0	0
June		0	0
July		0	3
August		0	143
September		0	206
October		0	287
November		0	356
December		0	475
January		0	617
February		0	789
March		0	948
April		0	951
May		0	951
June		0	951

QUALITY

46.1						
	Quantity	Base Number	Contract	AT	Region	England
% of FP17s for the same patient ID Re-attending within 3 months - Children		115	1.7%	10.2%	12.3%	11.8%
% of FP17s for the same patient ID Re-attending within 3 months - Adults	3	245	1.2%	13.9%	15.9%	15.7%
% of FP17s for the same patient ID Re-attending between 3 & 9 months - Children	3	115	2.6%	61.4%	60.2%	58.9%
% of FP17s for the same patient ID Re-attending between 3 & 9 months - Adults	8	245	3.3%	54.9%	53.0%	50.8%
% of FP17s for Band 1 Urgent Courses	14	361	3.9%	8.3%	9.1%	9.1%
% of FP17s Relating to Free Repair or Replacements	0	361	0.0%	0.9%	1.0%	0.8%
% of FP17s Relating to Continuations	1	361	0.3%	0.9%	1.0%	0.9%
% of Patients satisfied with the dentistry they have received		0	N/A	92.1%	93.2%	92.5%
% of Patients satisfied with the time they had to wait for an appointment	0	0	N/A	86.9%	88.1%	87.0%

^{*} This is based on patients treated on this contract for their most recent course of treatment.



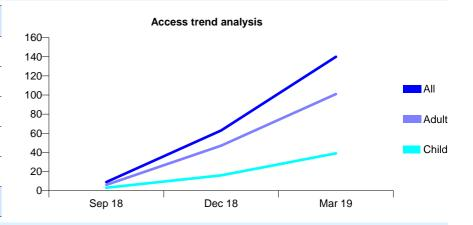
Q52 - Vital Signs At a Glance Contract Report for 100765/0000 - Year end March 2019

Name or company name	Wood Dental Ltd
Contract type name	GDS Contract
Purpose of contract	General
Contract start date	01/07/2018
Contract end date	31/03/2021

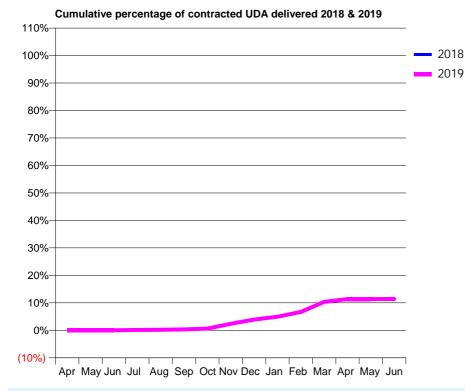
18/19 Contracted general activity (UDA)	2,495
Carry forward general activity (UDA)	0
18/19 Contracted orthodontic activity (UOA)	0
Carry forward orthodontic activity (UOA)	0
Baseline contract value	£70,608.50

ACCESS*

Patients seen in 24 months	Total	Change since previous quarter	
Quarter ending March 2018	0		
Quarter ending June 2018	0	·	
Quarter ending September 2018	9	1	
Quarter ending December 2018	63	1	
Quarter ending March 2019	140	1	
Variance since March 2018	N/A		



ACTIVITY



Adjusted Scheduled Activity (UDA)					
Month	2018	2019			
April	0	0			
May	0	0			
June	0	0			
July	0	3			
August	0	5			
September	0	9			
October	0	16			
November	0	59			
December	0	98			
January	0	123			
February	0	167			
March	0	258			
April	0	283			
May	0	283			
June	0	284			

1 1						
	Quantity	Base Number	Contract	AT	Region	England
% of FP17s for the same patient ID Re-attending within 3 months - Children	0	41	0.0%	10.2%	12.3%	11.8%
% of FP17s for the same patient ID Re-attending within 3 months - Adults	0	102	0.0%	13.9%	15.9%	15.7%
% of FP17s for the same patient ID Re-attending between 3 & 9 months - Children	0	41	0.0%	61.4%	60.2%	58.9%
% of FP17s for the same patient ID Re-attending between 3 & 9 months - Adults	0	102	0.0%	54.9%	53.0%	50.8%
% of FP17s for Band 1 Urgent Courses	7	154	4.5%	8.3%	9.1%	9.1%
% of FP17s Relating to Free Repair or Replacements	0	154	0.0%	0.9%	1.0%	0.8%
% of FP17s Relating to Continuations	0	154	0.0%	0.9%	1.0%	0.9%
% of Patients satisfied with the dentistry they have received	0	0	N/A	92.1%	93.2%	92.5%
% of Patients satisfied with the time they had to wait for an appointment	0	0	N/A	86.9%	88.1%	87.0%

^{*} This is based on patients treated on this contract for their most recent course of treatment.



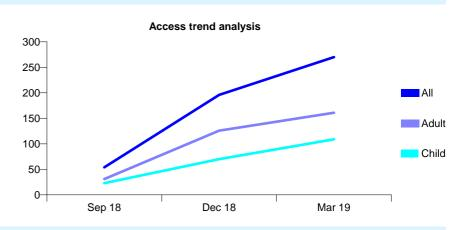
Q52 - Vital Signs At a Glance Contract Report for 100766/0000 - Year end March 2019

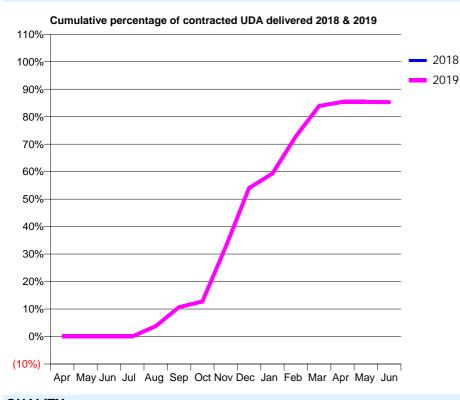
Name or company name	Majid, Elia & O'Donovan
Contract type name	GDS Contract
Purpose of contract	General
Contract start date	01/08/2018
Contract end date	31/03/2021

18/19 Contracted general activity (UDA)	1,091
Carry forward general activity (UDA)	0
18/19 Contracted orthodontic activity (UOA)	0
Carry forward orthodontic activity (UOA)	0
Baseline contract value	£30,875.30

ACCESS*

Patients seen in 24 months	Total	Change since previous quarter
Quarter ending March 2018	0	
Quarter ending June 2018	0	
Quarter ending September 2018	54	1
Quarter ending December 2018	196	1
Quarter ending March 2019	270	1
Variance since March 2018	N/A	





	Adjusted Scheduled Activ	ity (UDA)
Month	2018	2019
April	0	0
May	0	0
June	0	0
July	0	0
August	0	41
September	0	117
October	0	139
November	0	356
December	0	589
January	0	647
February	0	794
March	0	916
April	0	932
May	0	932
June	0	931

QUALITY						
	Quantity	Base Number	Contract	AT	Region	England
% of FP17s for the same patient ID Re-attending within 3 months - Children	5	147	3.4%	10.2%	12.3%	11.8%
% of FP17s for the same patient ID Re-attending within 3 months - Adults	14	230	6.1%	13.9%	15.9%	15.7%
% of FP17s for the same patient ID Re-attending between 3 & 9 months - Children		147	4.8%	61.4%	60.2%	58.9%
% of FP17s for the same patient ID Re-attending between 3 & 9 months - Adults		230	8.3%	54.9%	53.0%	50.8%
% of FP17s for Band 1 Urgent Courses		384	6.0%	8.3%	9.1%	9.1%
% of FP17s Relating to Free Repair or Replacements		384	0.0%	0.9%	1.0%	0.8%
% of FP17s Relating to Continuations		384	0.8%	0.9%	1.0%	0.9%
% of Patients satisfied with the dentistry they have received		1	N/A	92.1%	93.2%	92.5%
% of Patients satisfied with the time they had to wait for an appointment	1	1	N/A	86.9%	88.1%	87.0%

^{*} This is based on patients treated on this contract for their most recent course of treatment.



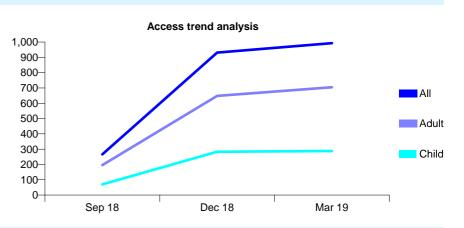
Q52 - Vital Signs At a Glance Contract Report for 100768/0000 - Year end March 2019

Name or company name	Genix Healthcare Ltd
Contract type name	GDS Contract
Purpose of contract	General
Contract start date	01/07/2018
Contract end date	31/03/2021

18/19 Contracted general activity (UDA)	9,660
Carry forward general activity (UDA)	0
18/19 Contracted orthodontic activity (UOA)	0
Carry forward orthodontic activity (UOA)	0
Baseline contract value	£273,378.00

ACCESS*

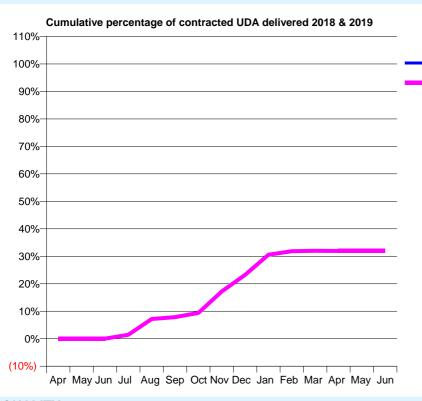
Patients seen in 24 months	Total	Change since previous quarter
Quarter ending March 2018	0	
Quarter ending June 2018	0	
Quarter ending September 2018	266	1
Quarter ending December 2018	931	1
Quarter ending March 2019	993	1
Variance since March 2018	N/A	



2018

2019

ACTIVITY



	Adjusted Scheduled Activity (UDA)			
Month	2018	2019		
April	0	0		
May	0	0		
June	0	0		
July	0	139		
August	0	692		
September	0	759		
October	0	909		
November	0	1,660		
December	0	2,245		
January	0	2,953		
February	0	3,077		
March	0	3,091		
April	0	3,085		
May	0	3,085		
June	0	3,084		

QUALITY

	Quantity	Base Number	Contract	AT	Region	England
% of FP17s for the same patient ID Re-attending within 3 months - Children	9	375	2.4%	10.2%	12.3%	11.8%
% of FP17s for the same patient ID Re-attending within 3 months - Adults	50	956	5.2%	13.9%	15.9%	15.7%
% of FP17s for the same patient ID Re-attending between 3 & 9 months - Children	6	375	1.6%	61.4%	60.2%	58.9%
% of FP17s for the same patient ID Re-attending between 3 & 9 months - Adults	8	956	0.8%	54.9%	53.0%	50.8%
% of FP17s for Band 1 Urgent Courses	111	1,328	8.4%	8.3%	9.1%	9.1%
% of FP17s Relating to Free Repair or Replacements	5	1,328	0.4%	0.9%	1.0%	0.8%
% of FP17s Relating to Continuations	2	1,328	0.2%	0.9%	1.0%	0.9%
% of Patients satisfied with the dentistry they have received	1	1	N/A	92.1%	93.2%	92.5%
% of Patients satisfied with the time they had to wait for an appointment	1	1	N/A	86.9%	88.1%	87.0%

^{*} This is based on patients treated on this contract for their most recent course of treatment.



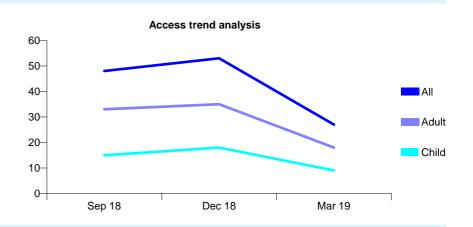
Q52 - Vital Signs At a Glance Contract Report for 100771/0000 - Year end March 2019

Name or company name	Shaw & Associates Dental Surgeons Ltd
Contract type name	GDS Contract
Purpose of contract	General
Contract start date	01/07/2018
Contract end date	31/03/2021

18/19 Contracted general activity (UDA)	5,801
Carry forward general activity (UDA)	0
18/19 Contracted orthodontic activity (UOA)	0
Carry forward orthodontic activity (UOA)	0
Baseline contract value	£164,168.30

ACCESS*

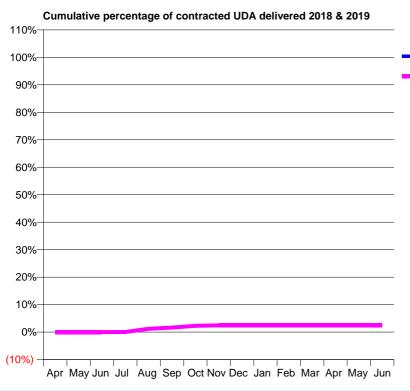
Patients seen in 24 months	Total	Change since previous quarter
Quarter ending March 2018	0	
Quarter ending June 2018	0	
Quarter ending September 2018	48	1
Quarter ending December 2018	53	1
Quarter ending March 2019	27	1
Variance since March 2018	N/A	



2018

2019

ACTIVITY



Adjusted Scheduled Activity (UDA)		
Month	2018	2019
April	0	0
May	0	0
June	0	0
July	0	4
August	0	71
September	0	96
October	0	133
November	0	143
December	0	143
January	0	143
February	0	143
March	0	143
April	0	143
May	0	143
June	0	143

QO/LETT						
	Quantity	Base Number	Contract	AT	Region	England
% of FP17s for the same patient ID Re-attending within 3 months - Children		22	0.0%	10.2%	12.3%	11.8%
% of FP17s for the same patient ID Re-attending within 3 months - Adults	0	42	0.0%	13.9%	15.9%	15.7%
% of FP17s for the same patient ID Re-attending between 3 & 9 months - Children	0	22	0.0%	61.4%	60.2%	58.9%
% of FP17s for the same patient ID Re-attending between 3 & 9 months - Adults	0	42	0.0%	54.9%	53.0%	50.8%
% of FP17s for Band 1 Urgent Courses	3	64	4.7%	8.3%	9.1%	9.1%
% of FP17s Relating to Free Repair or Replacements	0	64	0.0%	0.9%	1.0%	0.8%
% of FP17s Relating to Continuations		64	0.0%	0.9%	1.0%	0.9%
% of Patients satisfied with the dentistry they have received		0	N/A	92.1%	93.2%	92.5%
% of Patients satisfied with the time they had to wait for an appointment	0	0	N/A	86.9%	88.1%	87.0%

^{*} This is based on patients treated on this contract for their most recent course of treatment.



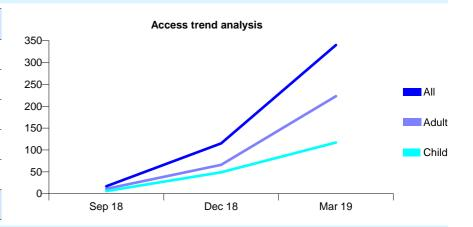
Q52 - Vital Signs At a Glance Contract Report for 100773/0000 - Year end March 2019

Name and an arms	Dinnerales Dentel Core Ltd	
Name or company name	Ripponden Dental Care Ltd	
Contract type name	GDS Contract	
Purpose of contract	General	
Contract start date	01/07/2018	
Contract end date	31/03/2021	

18/19 Contracted general activity (UDA)	1,093
Carry forward general activity (UDA)	0
18/19 Contracted orthodontic activity (UOA)	0
Carry forward orthodontic activity (UOA)	0
Baseline contract value	£30,931.90

ACCESS*

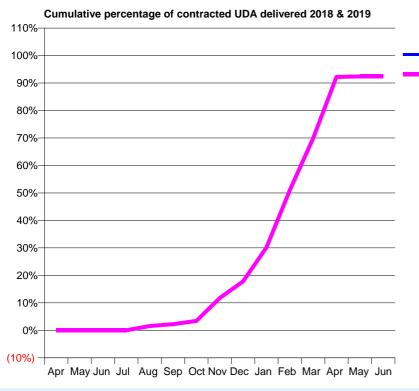
Patients seen in 24 months	Total	Change since previous quarter
Quarter ending March 2018	0	
Quarter ending June 2018	0	·
Quarter ending September 2018	17	1
Quarter ending December 2018	115	1
Quarter ending March 2019	340	1
Variance since March 2018	N/A	



2018

2019

ACTIVITY



Adjusted Scheduled Activity (UDA)		
Month	2018	2019
April	0	0
May	0	0
June	0	0
July	0	0
August	0	17
September	0	24
October	0	37
November	0	128
December	0	195
January	0	329
February	0	557
March	0	764
April	0	1,008
May	0	1,010
June	0	1,010

	Quantity	Base Number	Contract	AT	Region	England
% of FP17s for the same patient ID Re-attending within 3 months - Children		116	0.9%	10.2%	12.3%	11.8%
% of FP17s for the same patient ID Re-attending within 3 months - Adults	4	215	1.9%	13.9%	15.9%	15.7%
% of FP17s for the same patient ID Re-attending between 3 & 9 months - Children	1	116	0.9%	61.4%	60.2%	58.9%
% of FP17s for the same patient ID Re-attending between 3 & 9 months - Adults	2	215	0.9%	54.9%	53.0%	50.8%
% of FP17s for Band 1 Urgent Courses	14	373	3.8%	8.3%	9.1%	9.1%
% of FP17s Relating to Free Repair or Replacements	3	373	0.8%	0.9%	1.0%	0.8%
% of FP17s Relating to Continuations		373	0.0%	0.9%	1.0%	0.9%
% of Patients satisfied with the dentistry they have received	0	0	N/A	92.1%	93.2%	92.5%
% of Patients satisfied with the time they had to wait for an appointment	0	0	N/A	86.9%	88.1%	87.0%

^{*} This is based on patients treated on this contract for their most recent course of treatment.



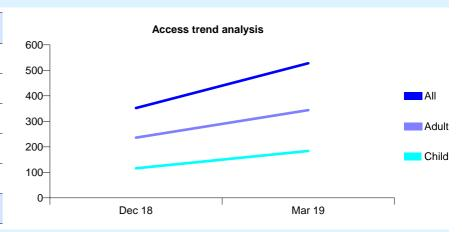
Q52 - Vital Signs At a Glance Contract Report for 100774/0000 - Year end March 2019

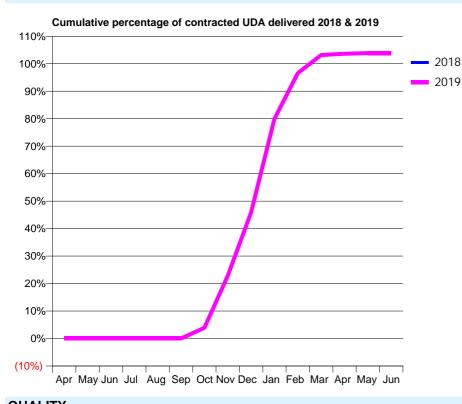
Name or company name	MR NT SALEEM
Contract type name	PDS Contract
Purpose of contract	General
Contract start date	01/07/2018
Contract end date	31/03/2021

18/19 Contracted general activity (UDA)	1,303
Carry forward general activity (UDA)	0
18/19 Contracted orthodontic activity (UOA)	0
Carry forward orthodontic activity (UOA)	0
Baseline contract value	£36,874.90

ACCESS*

Patients seen in 24 months	Total	Change since previous quarter
Quarter ending March 2018	0	
Quarter ending June 2018	0	
Quarter ending September 2018	0	
Quarter ending December 2018	352	1
Quarter ending March 2019	528	1
Variance since March 2018	N/A	





	Adjusted Scheduled Activ	ity (UDA)
Month	2018	2019
April	0	0
May	0	0
June	0	0
July	0	0
August	0	0
September	0	0
October	0	51
November	0	297
December	0	598
January	0	1,041
February	0	1,258
March	0	1,344
April	0	1,350
May	0	1,353
June	0	1,353

QUALITY						
	Quantity	Base Number	Contract	AT	Region	England
% of FP17s for the same patient ID Re-attending within 3 months - Children	6	203	3.0%	10.2%	12.3%	11.8%
% of FP17s for the same patient ID Re-attending within 3 months - Adults	9	378	2.4%	13.9%	15.9%	15.7%
% of FP17s for the same patient ID Re-attending between 3 & 9 months - Children	0	203	0.0%	61.4%	60.2%	58.9%
% of FP17s for the same patient ID Re-attending between 3 & 9 months - Adults	0	378	0.0%	54.9%	53.0%	50.8%
% of FP17s for Band 1 Urgent Courses	17	584	2.9%	8.3%	9.1%	9.1%
% of FP17s Relating to Free Repair or Replacements	1	584	0.2%	0.9%	1.0%	0.8%
% of FP17s Relating to Continuations	3	584	0.5%	0.9%	1.0%	0.9%
% of Patients satisfied with the dentistry they have received	0	0	N/A	92.1%	93.2%	92.5%
% of Patients satisfied with the time they had to wait for an appointment	0	0	N/A	86.9%	88.1%	87.0%

^{*} This is based on patients treated on this contract for their most recent course of treatment.



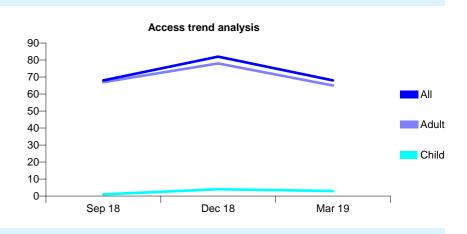
Q52 - Vital Signs At a Glance Contract Report for 100775/0000 - Year end March 2019

Name or company name	MRS GI AUSTIN
Contract type name	GDS Contract
Purpose of contract	General
Contract start date	01/07/2018
Contract end date	31/03/2021

18/19 Contracted general activity (UDA)	449
Carry forward general activity (UDA)	0
18/19 Contracted orthodontic activity (UOA)	0
Carry forward orthodontic activity (UOA)	0
Baseline contract value	£12,706.70

ACCESS*

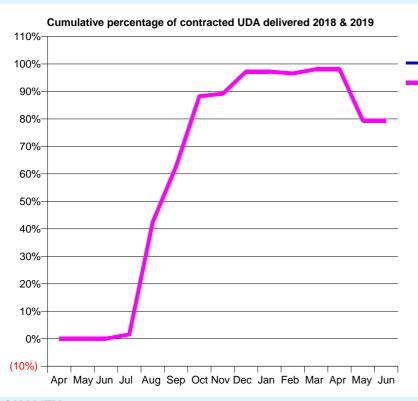
Patients seen in 24 months	Total	Change since previous quarter
Quarter ending March 2018	0	
Quarter ending June 2018	0	
Quarter ending September 2018	68	1
Quarter ending December 2018	82	1
Quarter ending March 2019	68	1
Variance since March 2018	N/A	



2018

2019

ACTIVITY



Adjusted Scheduled Activity (UDA)			
Month	2018	2019	
April	0	0	
May	0	0	
June	0	0	
July	0	7	
August	0	190	
September	0	281	
October	0	396	
November	0	400	
December	0	436	
January	0	436	
February	0	433	
March	0	440	
April	0	440	
May	0	356	
June	0	356	

QUALITY

	Quantity	Base Number	Contract	AT	Region	England
% of FP17s for the same patient ID Re-attending within 3 months - Children	0	5	0.0%	10.2%	12.3%	11.8%
% of FP17s for the same patient ID Re-attending within 3 months - Adults	14	121	11.6%	13.9%	15.9%	15.7%
% of FP17s for the same patient ID Re-attending between 3 & 9 months - Children	0	5	0.0%	61.4%	60.2%	58.9%
% of FP17s for the same patient ID Re-attending between 3 & 9 months - Adults	1	121	0.8%	54.9%	53.0%	50.8%
% of FP17s for Band 1 Urgent Courses	7	119	5.9%	8.3%	9.1%	9.1%
% of FP17s Relating to Free Repair or Replacements	4	119	3.4%	0.9%	1.0%	0.8%
% of FP17s Relating to Continuations	10	119	8.4%	0.9%	1.0%	0.9%
% of Patients satisfied with the dentistry they have received	0	0	N/A	92.1%	93.2%	92.5%
% of Patients satisfied with the time they had to wait for an appointment	0	0	N/A	86.9%	88.1%	87.0%

^{*} This is based on patients treated on this contract for their most recent course of treatment.



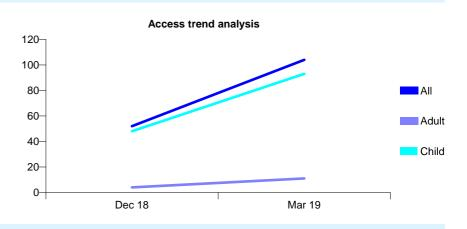
Q52 - Vital Signs At a Glance Contract Report for 100776/0000 - Year end March 2019

Name or company name	MRS PK GREWAL
Contract type name	GDS Contract
Purpose of contract	General
Contract start date	01/07/2018
Contract end date	31/03/2021

18/19 Contracted general activity (UDA)	152
Carry forward general activity (UDA)	0
18/19 Contracted orthodontic activity (UOA)	0
Carry forward orthodontic activity (UOA)	0
Baseline contract value	£4.301.60

ACCESS*

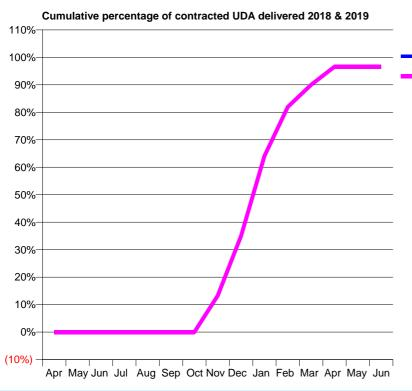
Patients seen in 24 months	Total	Change since previous quarter
Quarter ending March 2018	0	
Quarter ending June 2018	0	
Quarter ending September 2018	0	
Quarter ending December 2018	52	1
Quarter ending March 2019	104	1
Variance since March 2018	N/A	



2018

2019

ACTIVITY



	Adjusted Scheduled Activity (UDA)			
Month	2018	2019		
April	0	0		
May	0	0		
June	0	0		
July	0	0		
August	0	0		
September	0	0		
October	0	0		
November	0	20		
December	0	53		
January	0	97		
February	0	125		
March	0	137		
April	0	147		
May	0	147		
June	0	147		

QO/LETT						
	Quantity	Base Number	Contract	AT	Region	England
% of FP17s for the same patient ID Re-attending within 3 months - Children	3	101	3.0%	10.2%	12.3%	11.8%
% of FP17s for the same patient ID Re-attending within 3 months - Adults	0	5	0.0%	13.9%	15.9%	15.7%
% of FP17s for the same patient ID Re-attending between 3 & 9 months - Children	0	101	0.0%	61.4%	60.2%	58.9%
% of FP17s for the same patient ID Re-attending between 3 & 9 months - Adults	0	5	0.0%	54.9%	53.0%	50.8%
% of FP17s for Band 1 Urgent Courses	4	114	3.5%	8.3%	9.1%	9.1%
% of FP17s Relating to Free Repair or Replacements	0	114	0.0%	0.9%	1.0%	0.8%
% of FP17s Relating to Continuations	0	114	0.0%	0.9%	1.0%	0.9%
% of Patients satisfied with the dentistry they have received	0	0	N/A	92.1%	93.2%	92.5%
% of Patients satisfied with the time they had to wait for an appointment	0	0	N/A	86.9%	88.1%	87.0%

^{*} This is based on patients treated on this contract for their most recent course of treatment.



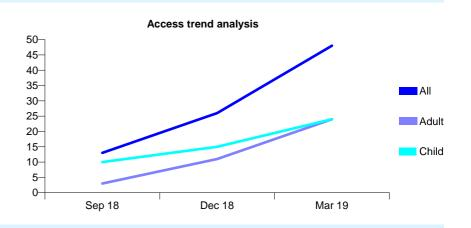
Q52 - Vital Signs At a Glance Contract Report for 100777/0000 - Year end March 2019

Name and an arrangement	Marrahal O Marrahal
Name or company name	Kaushal & Kaushal
Contract type name	GDS Contract
Purpose of contract	General
Contract start date	01/07/2018
Contract end date	31/03/2021

18/19 Contracted general activity (UDA)	126
Carry forward general activity (UDA)	0
18/19 Contracted orthodontic activity (UOA)	0
Carry forward orthodontic activity (UOA)	0
Baseline contract value	£3,565.80

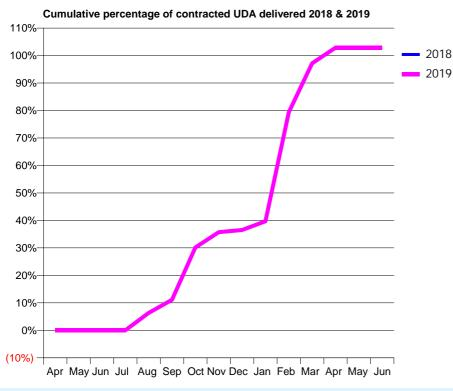
ACCESS*

Patients seen in 24 months	Total	Change since previous quarter
Quarter ending March 2018	0	
Quarter ending June 2018	0	
Quarter ending September 2018	13	1
Quarter ending December 2018	26	1
Quarter ending March 2019	48	1
Variance since March 2018	N/A	



2019

ACTIVITY



Adjusted Scheduled Activity (UDA)		
Month	2018	2019
April	0	0
May	0	0
June	0	0
July	0	0
August	0	8
September	0	14
October	0	38
November	0	45
December	0	46
January	0	50
February	0	100
March	0	122
April	0	130
May	0	130
June	0	130

	Quantity	Base Number	Contract	AT	Region	England
% of FP17s for the same patient ID Re-attending within 3 months - Children	0	31	0.0%	10.2%	12.3%	11.8%
% of FP17s for the same patient ID Re-attending within 3 months - Adults	0	24	0.0%	13.9%	15.9%	15.7%
% of FP17s for the same patient ID Re-attending between 3 & 9 months - Children	0	31	0.0%	61.4%	60.2%	58.9%
% of FP17s for the same patient ID Re-attending between 3 & 9 months - Adults	1	24	4.2%	54.9%	53.0%	50.8%
% of FP17s for Band 1 Urgent Courses	3	60	5.0%	8.3%	9.1%	9.1%
% of FP17s Relating to Free Repair or Replacements	0	60	0.0%	0.9%	1.0%	0.8%
% of FP17s Relating to Continuations	0	60	0.0%	0.9%	1.0%	0.9%
% of Patients satisfied with the dentistry they have received	0	0	N/A	92.1%	93.2%	92.5%
% of Patients satisfied with the time they had to wait for an appointment	0	0	N/A	86.9%	88.1%	87.0%

^{*} This is based on patients treated on this contract for their most recent course of treatment.



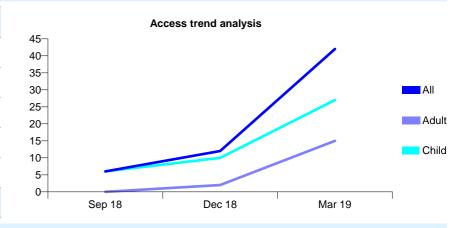
Q52 - Vital Signs At a Glance Contract Report for 100778/0000 - Year end March 2019

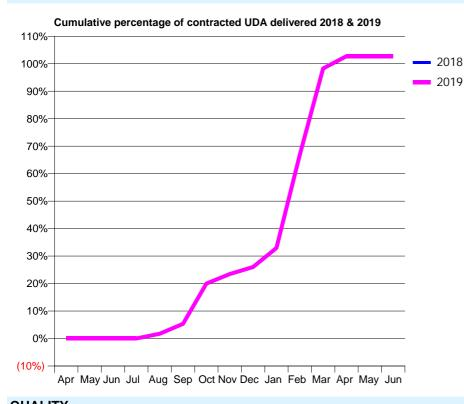
Name or company name	Kaushal & Kaushal
Contract type name	GDS Contract
Purpose of contract	General
Contract start date	01/07/2018
Contract end date	31/03/2021

18/19 Contracted general activity (UDA)	116
Carry forward general activity (UDA)	0
18/19 Contracted orthodontic activity (UOA)	0
Carry forward orthodontic activity (UOA)	0
Baseline contract value	£3,282.80

ACCESS*

Patients seen in 24 months	Total	Change since previous quarter
Quarter ending March 2018	0	
Quarter ending June 2018	0	
Quarter ending September 2018	6	1
Quarter ending December 2018	12	1
Quarter ending March 2019	42	1
Variance since March 2018	N/A	





Adjusted Scheduled Activity (UDA)		
Month	2018	2019
April	0	0
May	0	0
June	0	0
July	0	0
August	0	2
September	0	6
October	0	23
November	0	27
December	0	30
January	0	38
February	0	78
March	0	114
April	0	119
May	0	119
June	0	119

QUALITY						
	Quantity	Base Number	Contract	AT	Region	England
% of FP17s for the same patient ID Re-attending within 3 months - Children	0	31	0.0%	10.2%	12.3%	11.8%
% of FP17s for the same patient ID Re-attending within 3 months - Adults	0	19	0.0%	13.9%	15.9%	15.7%
% of FP17s for the same patient ID Re-attending between 3 & 9 months - Children	0	31	0.0%	61.4%	60.2%	58.9%
% of FP17s for the same patient ID Re-attending between 3 & 9 months - Adults	0	19	0.0%	54.9%	53.0%	50.8%
% of FP17s for Band 1 Urgent Courses	6	53	11.3%	8.3%	9.1%	9.1%
% of FP17s Relating to Free Repair or Replacements	0	53	0.0%	0.9%	1.0%	0.8%
% of FP17s Relating to Continuations	1	53	1.9%	0.9%	1.0%	0.9%
% of Patients satisfied with the dentistry they have received	0	0	N/A	92.1%	93.2%	92.5%
% of Patients satisfied with the time they had to wait for an appointment	0	0	N/A	86.9%	88.1%	87.0%

^{*} This is based on patients treated on this contract for their most recent course of treatment.



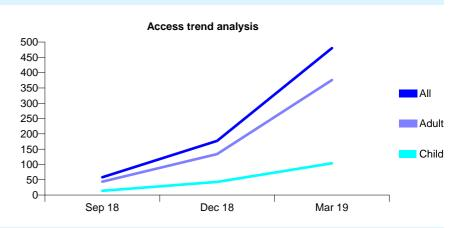
Q52 - Vital Signs At a Glance Contract Report for 100779/0000 - Year end March 2019

Name or company name	MR A HUSSAIN
Contract type name	GDS Contract
Purpose of contract	General
Contract start date	01/07/2018
Contract end date	31/03/2021

18/19 Contracted general activity (UDA)	2,079
Carry forward general activity (UDA)	0
18/19 Contracted orthodontic activity (UOA)	0
Carry forward orthodontic activity (UOA)	0
Baseline contract value	£58,835.70

ACCESS*

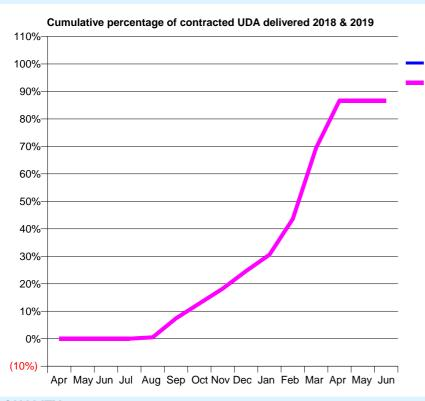
Patients seen in 24 months	Total	Change since previous quarter
Quarter ending March 2018	0	
Quarter ending June 2018	0	
Quarter ending September 2018	58	1
Quarter ending December 2018	177	1
Quarter ending March 2019	480	1
Variance since March 2018	N/A	



2018

2019

ACTIVITY



	Adjusted Scheduled Activity (UDA)				
Month	2018	2019			
April	0	0			
May	0	0			
June	0	0			
July	0	0			
August	0	11			
September	0	154			
October	0	267			
November	0	380			
December	0	512			
January	0	636			
February	0	907			
March	0	1,444			
April	0	1,802			
May	0	1,802			
June	0	1,802			

QUALITY

	Quantity	Base Number	Contract	AT	Region	England
% of FP17s for the same patient ID Re-attending within 3 months - Children	2	105	1.9%	10.2%	12.3%	11.8%
% of FP17s for the same patient ID Re-attending within 3 months - Adults	5	331	1.5%	13.9%	15.9%	15.7%
% of FP17s for the same patient ID Re-attending between 3 & 9 months - Children	0	105	0.0%	61.4%	60.2%	58.9%
% of FP17s for the same patient ID Re-attending between 3 & 9 months - Adults	0	331	0.0%	54.9%	53.0%	50.8%
% of FP17s for Band 1 Urgent Courses	12	568	2.1%	8.3%	9.1%	9.1%
% of FP17s Relating to Free Repair or Replacements	4	568	0.7%	0.9%	1.0%	0.8%
% of FP17s Relating to Continuations	1	568	0.2%	0.9%	1.0%	0.9%
% of Patients satisfied with the dentistry they have received	0	0	N/A	92.1%	93.2%	92.5%
% of Patients satisfied with the time they had to wait for an appointment	0	0	N/A	86.9%	88.1%	87.0%

^{*} This is based on patients treated on this contract for their most recent course of treatment.



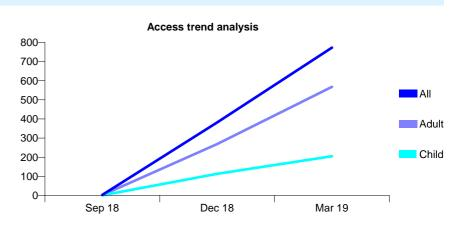
Q52 - Vital Signs At a Glance Contract Report for 100780/0000 - Year end March 2019

Name or company name	Carnegie Dental Clinic Ltd
Contract type name	GDS Contract
Purpose of contract	General
Contract start date	01/07/2018
Contract end date	31/03/2021

18/19 Contracted general activity (UDA)	3,012
Carry forward general activity (UDA)	0
18/19 Contracted orthodontic activity (UOA)	0
Carry forward orthodontic activity (UOA)	0
Baseline contract value	£86,671.63

ACCESS*

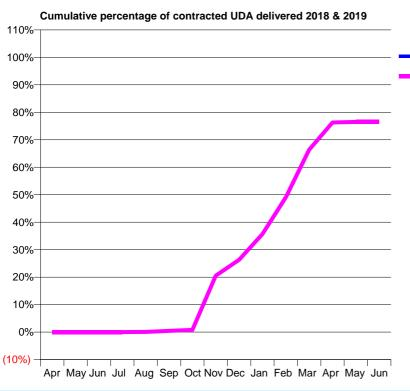
Patients seen in 24 months	Total	Change since previous quarter
Quarter ending March 2018	0	
Quarter ending June 2018	0	
Quarter ending September 2018	3	1
Quarter ending December 2018	382	1
Quarter ending March 2019	773	1
Variance since March 2018	N/A	



2018

2019

ACTIVITY



Adjusted Scheduled Activity (UDA)			
Month	2018	2019	
April	0	0	
May	0	0	
June	0	0	
July	0	0	
August	0	3	
September	0	18	
October	0	33	
November	0	825	
December	0	1,057	
January	0	1,433	
February	0	1,970	
March	0	2,665	
April	0	3,063	
May	0	3,071	
June	0	3,071	

QUALITY

407.						
	Quantity	Base Number	Contract	AT	Region	England
% of FP17s for the same patient ID Re-attending within 3 months - Children	11	246	4.5%	10.2%	12.3%	11.8%
% of FP17s for the same patient ID Re-attending within 3 months - Adults	87	680	12.8%	13.9%	15.9%	15.7%
% of FP17s for the same patient ID Re-attending between 3 & 9 months - Children	34	246	13.8%	61.4%	60.2%	58.9%
% of FP17s for the same patient ID Re-attending between 3 & 9 months - Adults	50	680	7.4%	54.9%	53.0%	50.8%
% of FP17s for Band 1 Urgent Courses	61	1,051	5.8%	8.3%	9.1%	9.1%
% of FP17s Relating to Free Repair or Replacements	4	1,051	0.4%	0.9%	1.0%	0.8%
% of FP17s Relating to Continuations	11	1,051	1.0%	0.9%	1.0%	0.9%
% of Patients satisfied with the dentistry they have received	0	0	N/A	92.1%	93.2%	92.5%
% of Patients satisfied with the time they had to wait for an appointment	0	0	N/A	86.9%	88.1%	87.0%

^{*} This is based on patients treated on this contract for their most recent course of treatment.



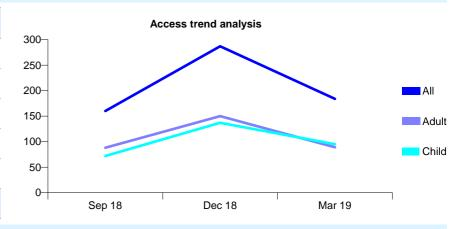
Q52 - Vital Signs At a Glance Contract Report for 100783/0000 - Year end March 2019

Name or company name	Shaw & Associates Dental Surgeons Ltd
Contract type name	GDS Contract
Purpose of contract	General
Contract start date	01/07/2018
Contract end date	31/03/2021

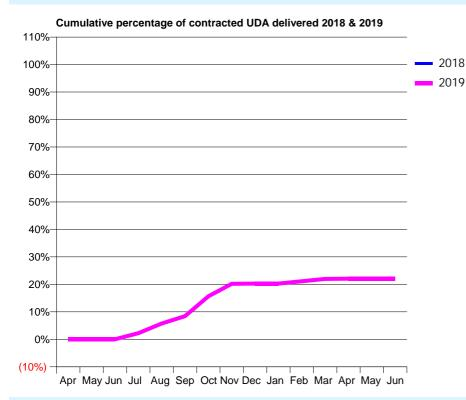
18/19 Contracted general activity (UDA)	2,660
Carry forward general activity (UDA)	0
18/19 Contracted orthodontic activity (UOA)	0
Carry forward orthodontic activity (UOA)	0
Baseline contract value	£75,278.00

ACCESS*

Patients seen in 24 months	Total	Change since previous quarter
Quarter ending March 2018	0	
Quarter ending June 2018	0	
Quarter ending September 2018	160	1
Quarter ending December 2018	287	1
Quarter ending March 2019	184	1
Variance since March 2018	N/A	



ACTIVITY



	Adjusted Scheduled Activity (UDA)			
Month	2018	2019		
April	0	0		
May	0	0		
June	0	0		
July	0	59		
August	0	153		
September	0	224		
October	0	417		
November	0	537		
December	0	539		
January	0	539		
February	0	562		
March	0	584		
April	0	587		
May	0	587		
June	0	587		

	Quantity	Base Number	Contract	AT	Region	England
% of FP17s for the same patient ID Re-attending within 3 months - Children	0	166	0.0%	10.2%	12.3%	11.8%
% of FP17s for the same patient ID Re-attending within 3 months - Adults	0	171	0.0%	13.9%	15.9%	15.7%
% of FP17s for the same patient ID Re-attending between 3 & 9 months - Children	0	166	0.0%	61.4%	60.2%	58.9%
% of FP17s for the same patient ID Re-attending between 3 & 9 months - Adults	0	171	0.0%	54.9%	53.0%	50.8%
% of FP17s for Band 1 Urgent Courses	6	340	1.8%	8.3%	9.1%	9.1%
% of FP17s Relating to Free Repair or Replacements	1	340	0.3%	0.9%	1.0%	0.8%
% of FP17s Relating to Continuations	0	340	0.0%	0.9%	1.0%	0.9%
% of Patients satisfied with the dentistry they have received	0	0	N/A	92.1%	93.2%	92.5%
% of Patients satisfied with the time they had to wait for an appointment	0	0	N/A	86.9%	88.1%	87.0%

^{*} This is based on patients treated on this contract for their most recent course of treatment.



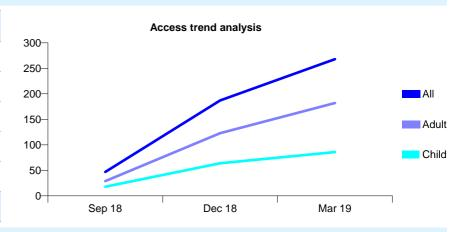
Q52 - Vital Signs At a Glance Contract Report for 100784/0000 - Year end March 2019

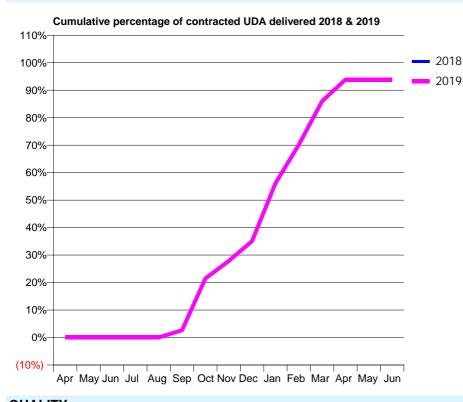
Name or company name	Dhinsa Dental Limited
Contract type name	GDS Contract
Purpose of contract	General
Contract start date	01/07/2018
Contract end date	31/03/2021

18/19 Contracted general activity (UDA)	991
Carry forward general activity (UDA)	0
18/19 Contracted orthodontic activity (UOA)	0
Carry forward orthodontic activity (UOA)	0
Baseline contract value	£28,045.30

ACCESS*

Patients seen in 24 months	Total	Change since previous quarter
Quarter ending March 2018	0	
Quarter ending June 2018	0	
Quarter ending September 2018	47	1
Quarter ending December 2018	187	1
Quarter ending March 2019	268	1
Variance since March 2018	N/A	





justed Scheduled Acti	vity (UDA)
2018	2019
0	0
0	0
0	0
0	0
0	0
0	26
0	213
0	276
0	348
0	556
0	695
0	852
0	930
0	930
0	930
	2018 0 0 0 0 0 0 0 0 0 0 0 0 0 0 0 0 0 0

QUALITY						
	Quantity	Base Number	Contract	AT	Region	England
% of FP17s for the same patient ID Re-attending within 3 months - Children	2	105	1.9%	10.2%	12.3%	11.8%
% of FP17s for the same patient ID Re-attending within 3 months - Adults	12	232	5.2%	13.9%	15.9%	15.7%
% of FP17s for the same patient ID Re-attending between 3 & 9 months - Children	3	105	2.9%	61.4%	60.2%	58.9%
% of FP17s for the same patient ID Re-attending between 3 & 9 months - Adults		232	2.6%	54.9%	53.0%	50.8%
% of FP17s for Band 1 Urgent Courses	12	360	3.3%	8.3%	9.1%	9.1%
% of FP17s Relating to Free Repair or Replacements	0	360	0.0%	0.9%	1.0%	0.8%
% of FP17s Relating to Continuations	7	360	1.9%	0.9%	1.0%	0.9%
% of Patients satisfied with the dentistry they have received	0	0	N/A	92.1%	93.2%	92.5%
% of Patients satisfied with the time they had to wait for an appointment	0	0	N/A	86.9%	88.1%	87.0%

^{*} This is based on patients treated on this contract for their most recent course of treatment.



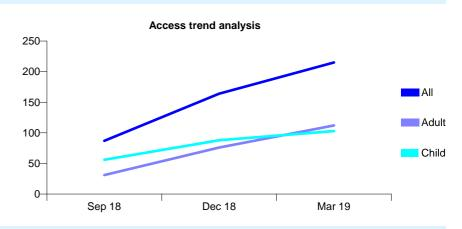
Q52 - Vital Signs At a Glance Contract Report for 100785/0000 - Year end March 2019

Name or company name	MRS SJ WEBSTER
Contract type name	GDS Contract
Purpose of contract	General
Contract start date	01/07/2018
Contract end date	31/03/2021

18/19 Contracted general activity (UDA)	572
Carry forward general activity (UDA)	0
18/19 Contracted orthodontic activity (UOA)	0
Carry forward orthodontic activity (UOA)	0
Baseline contract value	£16,187.60

ACCESS*

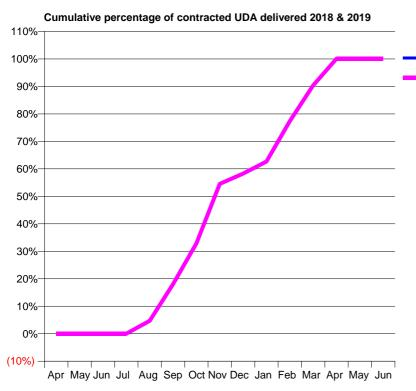
Patients seen in 24 months	Total	Change since previous quarter
Quarter ending March 2018	0	
Quarter ending June 2018	0	
Quarter ending September 2018	87	1
Quarter ending December 2018	164	1
Quarter ending March 2019	215	1
Variance since March 2018	N/A	



2018

2019

ACTIVITY



	Adjusted Scheduled Activi	ty (UDA)
Month	2018	2019
April	0	0
May	0	0
June	0	0
July	0	0
August	0	27
September	0	103
October	0	188
November	0	312
December	0	333
January	0	358
February	0	443
March	0	517
April	0	572
May	0	572
June	0	572

QUALITY

	Quantity	Base Number	Contract	AT	Region	England
% of FP17s for the same patient ID Re-attending within 3 months - Children	3	146	2.1%	10.2%	12.3%	11.8%
% of FP17s for the same patient ID Re-attending within 3 months - Adults	6	137	4.4%	13.9%	15.9%	15.7%
% of FP17s for the same patient ID Re-attending between 3 & 9 months - Children	24	146	16.4%	61.4%	60.2%	58.9%
% of FP17s for the same patient ID Re-attending between 3 & 9 months - Adults	5	137	3.6%	54.9%	53.0%	50.8%
% of FP17s for Band 1 Urgent Courses	7	315	2.2%	8.3%	9.1%	9.1%
% of FP17s Relating to Free Repair or Replacements	0	315	0.0%	0.9%	1.0%	0.8%
% of FP17s Relating to Continuations	0	315	0.0%	0.9%	1.0%	0.9%
% of Patients satisfied with the dentistry they have received	0	0	N/A	92.1%	93.2%	92.5%
% of Patients satisfied with the time they had to wait for an appointment	0	0	N/A	86.9%	88.1%	87.0%

^{*} This is based on patients treated on this contract for their most recent course of treatment.



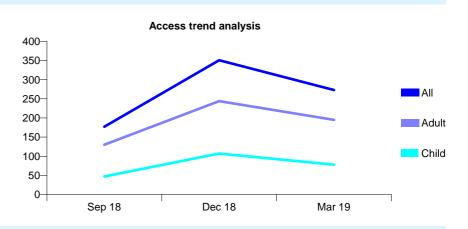
Q52 - Vital Signs At a Glance Contract Report for 100811/0000 - Year end March 2019

Name or company name	MR SH BASHIR
Contract type name	GDS Contract
Purpose of contract	General
Contract start date	01/07/2018
Contract end date	31/03/2021

18/19 Contracted general activity (UDA)	706
Carry forward general activity (UDA)	0
18/19 Contracted orthodontic activity (UOA)	0
Carry forward orthodontic activity (UOA)	0
Baseline contract value	£19,979.80

ACCESS*

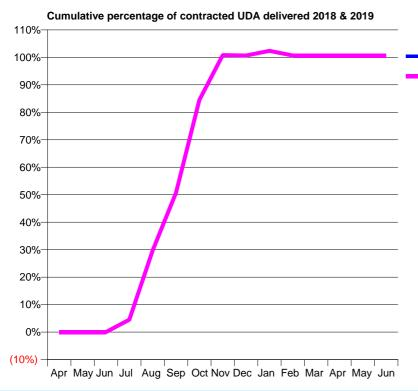
Patients seen in 24 months	Total	Change since previous quarter
Quarter ending March 2018	0	
Quarter ending June 2018	0	
Quarter ending September 2018	177	1
Quarter ending December 2018	351	1
Quarter ending March 2019	273	1
Variance since March 2018	N/A	



2018

2019

ACTIVITY



	Adjusted Scheduled Activ	ity (UDA)
Month	2018	2019
April	0	0
May	0	0
June	0	0
July	0	32
August	0	210
September	0	358
October	0	596
November	0	712
December	0	711
January	0	723
February	0	711
March	0	711
April	0	711
May	0	711
June	0	711

QUALITY

COALIT						
	Quantity	Base Number	Contract	AT	Region	England
% of FP17s for the same patient ID Re-attending within 3 months - Children	0	118	0.0%	10.2%	12.3%	11.8%
% of FP17s for the same patient ID Re-attending within 3 months - Adults	4	273	1.5%	13.9%	15.9%	15.7%
% of FP17s for the same patient ID Re-attending between 3 & 9 months - Children	0	118	0.0%	61.4%	60.2%	58.9%
% of FP17s for the same patient ID Re-attending between 3 & 9 months - Adults		273	0.0%	54.9%	53.0%	50.8%
% of FP17s for Band 1 Urgent Courses	3	391	0.8%	8.3%	9.1%	9.1%
% of FP17s Relating to Free Repair or Replacements	0	391	0.0%	0.9%	1.0%	0.8%
% of FP17s Relating to Continuations		391	0.0%	0.9%	1.0%	0.9%
% of Patients satisfied with the dentistry they have received		0	N/A	92.1%	93.2%	92.5%
% of Patients satisfied with the time they had to wait for an appointment		0	N/A	86.9%	88.1%	87.0%

^{*} This is based on patients treated on this contract for their most recent course of treatment.



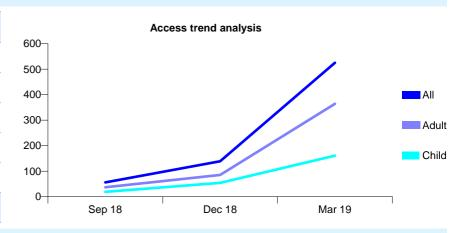
Q52 - Vital Signs At a Glance Contract Report for 100812/0000 - Year end March 2019

Name or company name	MISS NK KHROUD
Contract type name	GDS Contract
Purpose of contract	General
Contract start date	01/07/2018
Contract end date	31/03/2021

18/19 Contracted general activity (UDA)	1,650
Carry forward general activity (UDA)	0
18/19 Contracted orthodontic activity (UOA)	0
Carry forward orthodontic activity (UOA)	0
Baseline contract value	£46,695.00

ACCESS*

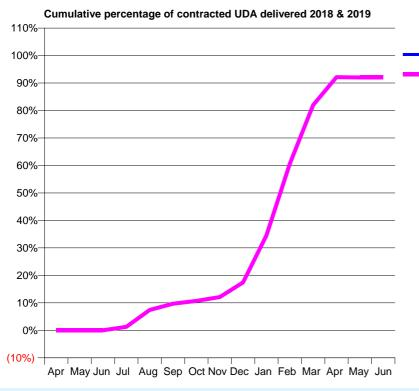
Patients seen in 24 months	Total	Change since previous quarter
Quarter ending March 2018	0	
Quarter ending June 2018	0	
Quarter ending September 2018	56	1
Quarter ending December 2018	139	1
Quarter ending March 2019	525	1
Variance since March 2018	N/A	



2018

2019

ACTIVITY



Adjusted Scheduled Activity (UDA)		
Month	2018	2019
April	0	0
May	0	0
June	0	0
July	0	21
August	0	122
September	0	160
October	0	177
November	0	200
December	0	288
January	0	570
February	0	1,000
March	0	1,352
April	0	1,520
May	0	1,518
June	0	1,518

	Quantity	Base Number	Contract	AT	Region	England
% of FP17s for the same patient ID Re-attending within 3 months - Children	3	184	1.6%	10.2%	12.3%	11.8%
% of FP17s for the same patient ID Re-attending within 3 months - Adults	6	361	1.7%	13.9%	15.9%	15.7%
% of FP17s for the same patient ID Re-attending between 3 & 9 months - Children	3	184	1.6%	61.4%	60.2%	58.9%
% of FP17s for the same patient ID Re-attending between 3 & 9 months - Adults		361	0.0%	54.9%	53.0%	50.8%
% of FP17s for Band 1 Urgent Courses		607	1.6%	8.3%	9.1%	9.1%
% of FP17s Relating to Free Repair or Replacements		607	0.0%	0.9%	1.0%	0.8%
% of FP17s Relating to Continuations		607	0.7%	0.9%	1.0%	0.9%
% of Patients satisfied with the dentistry they have received		0	N/A	92.1%	93.2%	92.5%
% of Patients satisfied with the time they had to wait for an appointment		0	N/A	86.9%	88.1%	87.0%

^{*} This is based on patients treated on this contract for their most recent course of treatment.



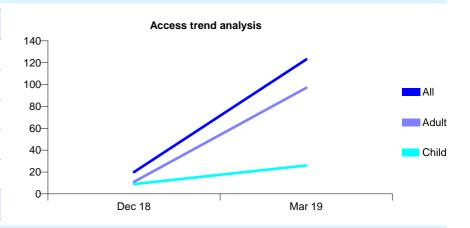
Q52 - Vital Signs At a Glance Contract Report for 100814/0000 - Year end March 2019

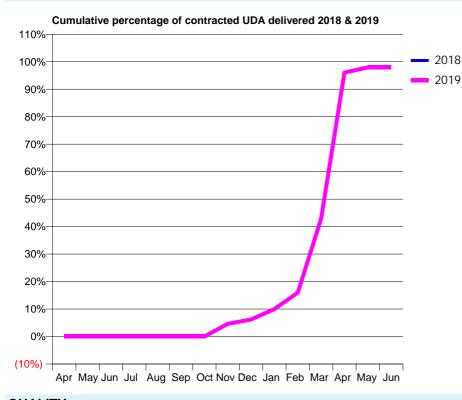
Name or company name	MR K RISHI
Contract type name	GDS Contract
Purpose of contract	General
Contract start date	01/07/2018
Contract end date	31/03/2021

18/19 Contracted general activity (UDA)	799
Carry forward general activity (UDA)	0
18/19 Contracted orthodontic activity (UOA)	0
Carry forward orthodontic activity (UOA)	0
Baseline contract value	£22,611.70

ACCESS*

Patients seen in 24 months	Total	Change since previous quarter
Quarter ending March 2018	0	
Quarter ending June 2018	0	
Quarter ending September 2018	0	
Quarter ending December 2018	20	1
Quarter ending March 2019	123	1
Variance since March 2018	N/A	





Adjusted Scheduled Activity (UDA		
Month	2018	2019
April	0	0
May	0	0
June	0	0
July	0	0
August	0	0
September	0	0
October	0	0
November	0	37
December	0	50
January	0	80
February	0	128
March	0	343
April	0	768
May	0	783
June	0	783

QUALITY						
	Quantity	Base Number	Contract	AT	Region	England
% of FP17s for the same patient ID Re-attending within 3 months - Children	0	24	0.0%	10.2%	12.3%	11.8%
% of FP17s for the same patient ID Re-attending within 3 months - Adults	1	73	1.4%	13.9%	15.9%	15.7%
% of FP17s for the same patient ID Re-attending between 3 & 9 months - Children	0	24	0.0%	61.4%	60.2%	58.9%
% of FP17s for the same patient ID Re-attending between 3 & 9 months - Adults	0	73	0.0%	54.9%	53.0%	50.8%
% of FP17s for Band 1 Urgent Courses	28	184	15.2%	8.3%	9.1%	9.1%
% of FP17s Relating to Free Repair or Replacements	3	184	1.6%	0.9%	1.0%	0.8%
% of FP17s Relating to Continuations	0	184	0.0%	0.9%	1.0%	0.9%
% of Patients satisfied with the dentistry they have received	0	0	N/A	92.1%	93.2%	92.5%
% of Patients satisfied with the time they had to wait for an appointment	0	0	N/A	86.9%	88.1%	87.0%

^{*} This is based on patients treated on this contract for their most recent course of treatment.



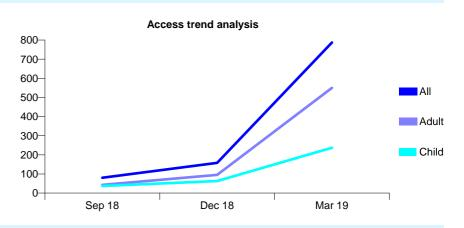
Q52 - Vital Signs At a Glance Contract Report for 100815/0000 - Year end March 2019

Name or company name	BANV Aesthetics Limited
Contract type name	GDS Contract
Purpose of contract	General
Contract start date	01/07/2018
Contract end date	31/03/2021

18/19 Contracted general activity (UDA)	3,754
Carry forward general activity (UDA)	0
18/19 Contracted orthodontic activity (UOA)	0
Carry forward orthodontic activity (UOA)	0
Baseline contract value	£106,238.20

ACCESS*

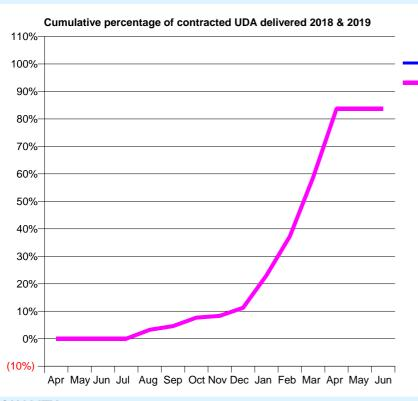
Patients seen in 24 months	Total	Change since previous quarter
Quarter ending March 2018	0	
Quarter ending June 2018	0	
Quarter ending September 2018	80	1
Quarter ending December 2018	158	1
Quarter ending March 2019	787	1
Variance since March 2018	N/A	



2018

2019

ACTIVITY



Adjusted Scheduled Activity (UDA			
Month	2018	2019	
April	0	0	
May	0	0	
June	0	0	
July	0	0	
August	0	122	
September	0	172	
October	0	288	
November	0	312	
December	0	423	
January	0	865	
February	0	1,398	
March	0	2,203	
April	0	3,139	
May	0	3,139	
June	0	3,139	

QUALITY

	Quantity	Base Number	Contract	AT	Region	England
% of FP17s for the same patient ID Re-attending within 3 months - Children	2	231	0.9%	10.2%	12.3%	11.8%
% of FP17s for the same patient ID Re-attending within 3 months - Adults	19	511	3.7%	13.9%	15.9%	15.7%
% of FP17s for the same patient ID Re-attending between 3 & 9 months - Children	6	231	2.6%	61.4%	60.2%	58.9%
% of FP17s for the same patient ID Re-attending between 3 & 9 months - Adults	1	511	0.2%	54.9%	53.0%	50.8%
% of FP17s for Band 1 Urgent Courses	152	976	15.6%	8.3%	9.1%	9.1%
% of FP17s Relating to Free Repair or Replacements	1	976	0.1%	0.9%	1.0%	0.8%
% of FP17s Relating to Continuations	2	976	0.2%	0.9%	1.0%	0.9%
% of Patients satisfied with the dentistry they have received	0	0	N/A	92.1%	93.2%	92.5%
% of Patients satisfied with the time they had to wait for an appointment	0	0	N/A	86.9%	88.1%	87.0%

^{*} This is based on patients treated on this contract for their most recent course of treatment.



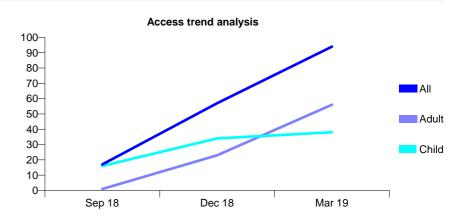
Q52 - Vital Signs At a Glance Contract Report for 100816/0000 - Year end March 2019

Name or company name	MRS FY MARTIN
Contract type name	GDS Contract
Purpose of contract	General
Contract start date	01/07/2018
Contract end date	31/03/2021

18/19 Contracted general activity (UDA)	1,300
Carry forward general activity (UDA)	0
18/19 Contracted orthodontic activity (UOA)	0
Carry forward orthodontic activity (UOA)	0
Baseline contract value	£36,790.00

ACCESS*

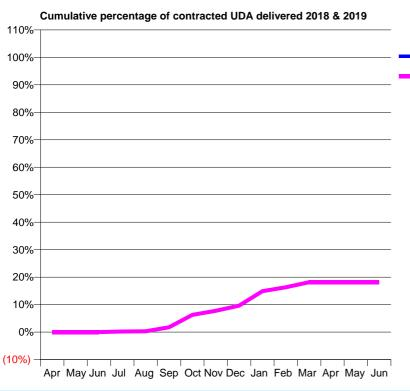
Patients seen in 24 months	Total	Change since previous quarter
Quarter ending March 2018	0	
Quarter ending June 2018	0	
Quarter ending September 2018	17	1
Quarter ending December 2018	57	1
Quarter ending March 2019	94	1
Variance since March 2018	N/A	



2018

2019

ACTIVITY



Adjusted Scheduled Activity (UDA)		
Month	2018	2019
April	0	0
May	0	0
June	0	0
July	0	3
August	0	4
September	0	23
October	0	81
November	0	101
December	0	125
January	0	194
February	0	212
March	0	236
April	0	236
May	0	236
June	0	236

46.1						
	Quantity	Base Number	Contract	AT	Region	England
% of FP17s for the same patient ID Re-attending within 3 months - Children	0	52	0.0%	10.2%	12.3%	11.8%
% of FP17s for the same patient ID Re-attending within 3 months - Adults	1	64	1.6%	13.9%	15.9%	15.7%
% of FP17s for the same patient ID Re-attending between 3 & 9 months - Children	0	52	0.0%	61.4%	60.2%	58.9%
% of FP17s for the same patient ID Re-attending between 3 & 9 months - Adults	0	64	0.0%	54.9%	53.0%	50.8%
% of FP17s for Band 1 Urgent Courses	10	116	8.6%	8.3%	9.1%	9.1%
% of FP17s Relating to Free Repair or Replacements	0	116	0.0%	0.9%	1.0%	0.8%
% of FP17s Relating to Continuations	0	116	0.0%	0.9%	1.0%	0.9%
% of Patients satisfied with the dentistry they have received	0	0	N/A	92.1%	93.2%	92.5%
% of Patients satisfied with the time they had to wait for an appointment	0	0	N/A	86.9%	88.1%	87.0%

^{*} This is based on patients treated on this contract for their most recent course of treatment.



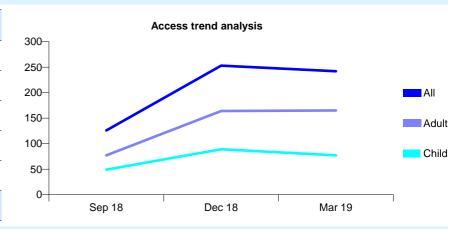
Q52 - Vital Signs At a Glance Contract Report for 100817/0000 - Year end March 2019

Name or company name	MR RS NICHOLSON
Contract type name	GDS Contract
Purpose of contract	General
Contract start date	01/07/2018
Contract end date	31/03/2021

18/19 Contracted general activity (UDA)	1,217
Carry forward general activity (UDA)	0
18/19 Contracted orthodontic activity (UOA)	0
Carry forward orthodontic activity (UOA)	0
Baseline contract value	£34,441.10

ACCESS*

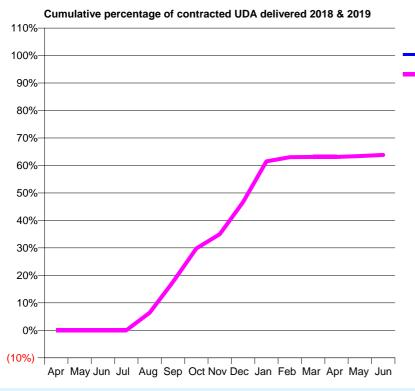
Patients seen in 24 months	Total	Change since previous quarter
Quarter ending March 2018	0	
Quarter ending June 2018	0	
Quarter ending September 2018	126	1
Quarter ending December 2018	253	1
Quarter ending March 2019	242	1
Variance since March 2018	N/A	



2018

2019

ACTIVITY



Adjusted Scheduled Activity (UDA)				
Month	2018	2019		
April	0	0		
May	0	0		
June	0	0		
July	0	0		
August	0	78		
September	0	215		
October	0	363		
November	0	426		
December	0	568		
January	0	749		
February	0	767		
March	0	768		
April	0	768		
May	0	772		
June	0	777		

	Quantity	Base Number	Contract	AT	Region	England
% of FP17s for the same patient ID Re-attending within 3 months - Children	4	126	3.2%	10.2%	12.3%	11.8%
% of FP17s for the same patient ID Re-attending within 3 months - Adults	12	222	5.4%	13.9%	15.9%	15.7%
% of FP17s for the same patient ID Re-attending between 3 & 9 months - Children	12	126	9.5%	61.4%	60.2%	58.9%
% of FP17s for the same patient ID Re-attending between 3 & 9 months - Adults	10	222	4.5%	54.9%	53.0%	50.8%
% of FP17s for Band 1 Urgent Courses	9	355	2.5%	8.3%	9.1%	9.1%
% of FP17s Relating to Free Repair or Replacements	0	355	0.0%	0.9%	1.0%	0.8%
% of FP17s Relating to Continuations	3	355	0.8%	0.9%	1.0%	0.9%
% of Patients satisfied with the dentistry they have received	0	0	N/A	92.1%	93.2%	92.5%
% of Patients satisfied with the time they had to wait for an appointment	0	0	N/A	86.9%	88.1%	87.0%

^{*} This is based on patients treated on this contract for their most recent course of treatment.



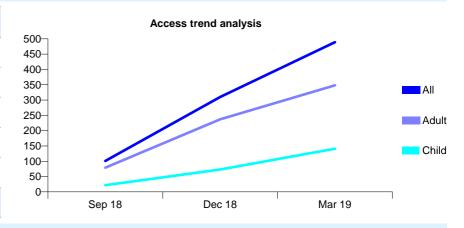
Q52 - Vital Signs At a Glance Contract Report for 100819/0000 - Year end March 2019

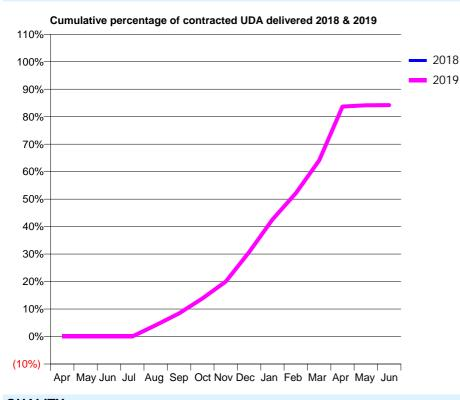
Name or company name	Thornhill Dental Surgery Ltd
Contract type name	GDS Contract
Purpose of contract	General
Contract start date	01/07/2018
Contract end date	31/03/2021

18/19 Contracted general activity (UDA)	1,910
Carry forward general activity (UDA)	0
18/19 Contracted orthodontic activity (UOA)	0
Carry forward orthodontic activity (UOA)	0
Baseline contract value	£54,053.00

ACCESS*

Patients seen in 24 months	Total	Change since previous quarter
Quarter ending March 2018	0	
Quarter ending June 2018	0	
Quarter ending September 2018	101	1
Quarter ending December 2018	310	1
Quarter ending March 2019	489	1
Variance since March 2018	N/A	





Adjusted Scheduled Activity (UDA)			
Month	2018	2019	
April	0	0	
May	0	0	
June	0	0	
July	0	0	
August	0	79	
September	0	160	
October	0	264	
November	0	382	
December	0	586	
January	0	813	
February	0	996	
March	0	1,223	
April	0	1,598	
May	0	1,607	
June	0	1,608	

QUALITY						
	Quantity	Base Number	Contract	AT	Region	England
% of FP17s for the same patient ID Re-attending within 3 months - Children	4	155	2.6%	10.2%	12.3%	11.8%
% of FP17s for the same patient ID Re-attending within 3 months - Adults	17	401	4.2%	13.9%	15.9%	15.7%
% of FP17s for the same patient ID Re-attending between 3 $&9$ months - Children	19	155	12.3%	61.4%	60.2%	58.9%
% of FP17s for the same patient ID Re-attending between 3 & 9 months - Adults	40	401	10.0%	54.9%	53.0%	50.8%
% of FP17s for Band 1 Urgent Courses	51	698	7.3%	8.3%	9.1%	9.1%
% of FP17s Relating to Free Repair or Replacements	4	698	0.6%	0.9%	1.0%	0.8%
% of FP17s Relating to Continuations	9	698	1.3%	0.9%	1.0%	0.9%
% of Patients satisfied with the dentistry they have received	0	0	N/A	92.1%	93.2%	92.5%
% of Patients satisfied with the time they had to wait for an appointment	0	0	N/A	86.9%	88.1%	87.0%

^{*} This is based on patients treated on this contract for their most recent course of treatment.



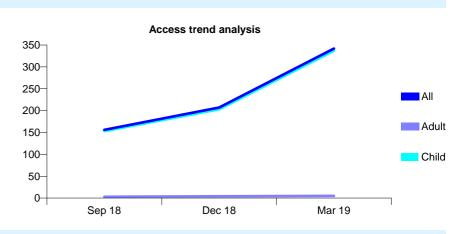
Q52 - Vital Signs At a Glance Contract Report for 100820/0000 - Year end March 2019

Name or company name	Whitehall Dental Care
Contract type name	GDS Contract
Purpose of contract	General
Contract start date	01/07/2018
Contract end date	31/03/2021

18/19 Contracted general activity (UDA)	1,197
Carry forward general activity (UDA)	0
18/19 Contracted orthodontic activity (UOA)	0
Carry forward orthodontic activity (UOA)	0
Baseline contract value	£33,875.10

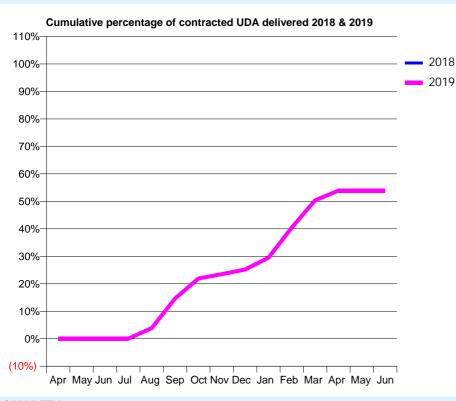
ACCESS*

Patients seen in 24 months	Total	Change since previous quarter
Quarter ending March 2018	0	
Quarter ending June 2018	0	
Quarter ending September 2018	156	1
Quarter ending December 2018	207	1
Quarter ending March 2019	342	1
Variance since March 2018	N/A	



2018

ACTIVITY



	Adjusted Scheduled Activity (UDA)			
Month		2018	2019	
April		0	0	
May		0	0	
June		0	0	
July		0	0	
August		0	46	
September		0	175	
October		0	262	
November		0	281	
December		0	301	
January		0	352	
February		0	484	
March		0	603	
April		0	645	
May		0	645	
June		0	645	

QUALITY

	Quantity	Base Number	Contract	AT	Region	England
% of FP17s for the same patient ID Re-attending within 3 months - Children	25	487	5.1%	10.2%	12.3%	11.8%
% of FP17s for the same patient ID Re-attending within 3 months - Adults	0	5	0.0%	13.9%	15.9%	15.7%
% of FP17s for the same patient ID Re-attending between 3 & 9 months - Children	79	487	16.2%	61.4%	60.2%	58.9%
% of FP17s for the same patient ID Re-attending between 3 & 9 months - Adults	0	5	0.0%	54.9%	53.0%	50.8%
% of FP17s for Band 1 Urgent Courses	10	522	1.9%	8.3%	9.1%	9.1%
% of FP17s Relating to Free Repair or Replacements	0	522	0.0%	0.9%	1.0%	0.8%
% of FP17s Relating to Continuations	0	522	0.0%	0.9%	1.0%	0.9%
% of Patients satisfied with the dentistry they have received	0	0	N/A	92.1%	93.2%	92.5%
% of Patients satisfied with the time they had to wait for an appointment	0	0	N/A	86.9%	88.1%	87.0%

^{*} This is based on patients treated on this contract for their most recent course of treatment.



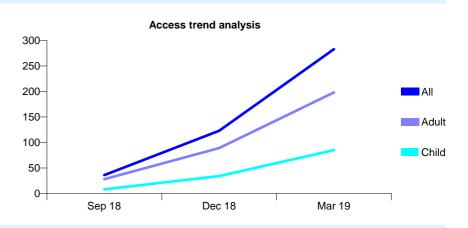
Q52 - Vital Signs At a Glance Contract Report for 100821/0000 - Year end March 2019

Name or company name	Elland Practice Ltd
Contract type name	GDS Contract
Purpose of contract	General
Contract start date	01/07/2018
Contract end date	31/03/2021

18/19 Contracted general activity (UDA)	1,839
Carry forward general activity (UDA)	0
18/19 Contracted orthodontic activity (UOA)	0
Carry forward orthodontic activity (UOA)	0
Baseline contract value	£52,043.70

ACCESS*

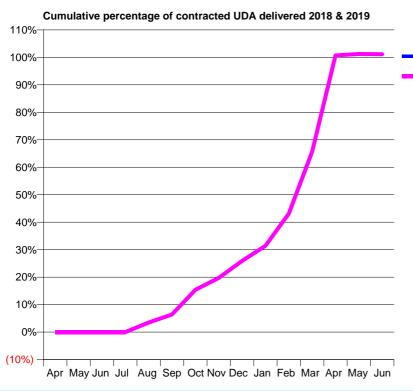
Patients seen in 24 months	Total	Change since previous quarter
Quarter ending March 2018	0	
Quarter ending June 2018	0	
Quarter ending September 2018	36	1
Quarter ending December 2018	123	1
Quarter ending March 2019	283	1
Variance since March 2018	N/A	



2018

2019

ACTIVITY



	Adjusted Scheduled Activity (UDA)			
Month	2018	2019		
April	0	0		
May	0	0		
June	0	0		
July	0	0		
August	0	64		
September	0	118		
October	0	283		
November	0	363		
December	0	477		
January	0	578		
February	0	793		
March	0	1,207		
April	0	1,852		
May	0	1,861		
June	0	1,860		

QUALITY

	Quantity	Base Number	Contract	AT	Region	England
% of FP17s for the same patient ID Re-attending within 3 months - Children	0	89	0.0%	10.2%	12.3%	11.8%
% of FP17s for the same patient ID Re-attending within 3 months - Adults	4	239	1.7%	13.9%	15.9%	15.7%
% of FP17s for the same patient ID Re-attending between 3 & 9 months - Children	0	89	0.0%	61.4%	60.2%	58.9%
% of FP17s for the same patient ID Re-attending between 3 & 9 months - Adults	0	239	0.0%	54.9%	53.0%	50.8%
% of FP17s for Band 1 Urgent Courses	5	569	0.9%	8.3%	9.1%	9.1%
% of FP17s Relating to Free Repair or Replacements	0	569	0.0%	0.9%	1.0%	0.8%
% of FP17s Relating to Continuations	2	569	0.4%	0.9%	1.0%	0.9%
% of Patients satisfied with the dentistry they have received	0	0	N/A	92.1%	93.2%	92.5%
% of Patients satisfied with the time they had to wait for an appointment	0	0	N/A	86.9%	88.1%	87.0%

^{*} This is based on patients treated on this contract for their most recent course of treatment.



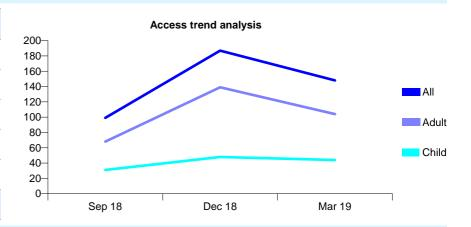
Q52 - Vital Signs At a Glance Contract Report for 100822/0000 - Year end March 2019

Name or company name	Brighouse Dental Team Ltd
Contract type name	GDS Contract
Purpose of contract	General
Contract start date	01/07/2018
Contract end date	31/03/2021

18/19 Contracted general activity (UDA)	1,010
Carry forward general activity (UDA)	0
18/19 Contracted orthodontic activity (UOA)	0
Carry forward orthodontic activity (UOA)	0
Baseline contract value	£28,583.00

ACCESS*

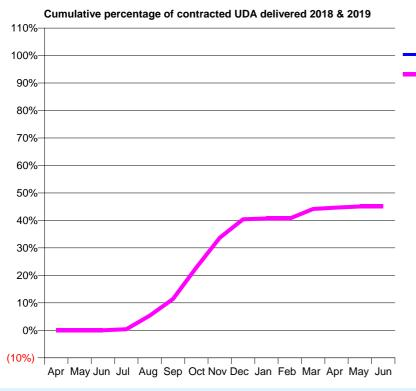
Patients seen in 24 months	Total	Change since previous quarter
Quarter ending March 2018	0	
Quarter ending June 2018	0	
Quarter ending September 2018	99	1
Quarter ending December 2018	187	1
Quarter ending March 2019	148	1
Variance since March 2018	N/A	



2018

2019

ACTIVITY



	Adjusted Scheduled Activ	vity (UDA)
Month	2018	2019
April	0	0
May	0	0
June	0	0
July	0	4
August	0	54
September	0	115
October	0	231
November	0	340
December	0	408
January	0	411
February	0	411
March	0	446
April	0	451
May	0	455
June	0	455

	Quantity	Base Number	Contract	AT	Region	England
% of FP17s for the same patient ID Re-attending within 3 months - Children	2	59	3.4%	10.2%	12.3%	11.8%
% of FP17s for the same patient ID Re-attending within 3 months - Adults	12	181	6.6%	13.9%	15.9%	15.7%
% of FP17s for the same patient ID Re-attending between 3 & 9 months - Children	0	59	0.0%	61.4%	60.2%	58.9%
% of FP17s for the same patient ID Re-attending between 3 & 9 months - Adults	4	181	2.2%	54.9%	53.0%	50.8%
% of FP17s for Band 1 Urgent Courses	11	249	4.4%	8.3%	9.1%	9.1%
% of FP17s Relating to Free Repair or Replacements	0	249	0.0%	0.9%	1.0%	0.8%
% of FP17s Relating to Continuations	0	249	0.0%	0.9%	1.0%	0.9%
% of Patients satisfied with the dentistry they have received	0	0	N/A	92.1%	93.2%	92.5%
% of Patients satisfied with the time they had to wait for an appointment	0	0	N/A	86.9%	88.1%	87.0%

^{*} This is based on patients treated on this contract for their most recent course of treatment.



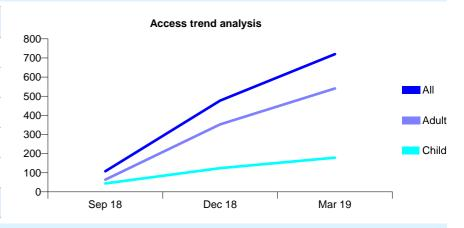
Q52 - Vital Signs At a Glance Contract Report for 100823/0000 - Year end March 2019

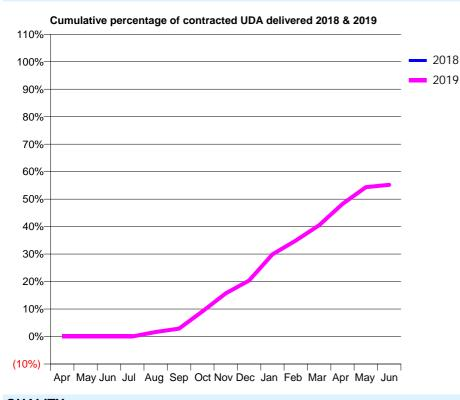
Name or company name	S K Exel Dental Limited
Contract type name	GDS Contract
Purpose of contract	General
Contract start date	01/07/2018
Contract end date	31/03/2021

18/19 Contracted general activity (UDA)	5,780
Carry forward general activity (UDA)	0
18/19 Contracted orthodontic activity (UOA)	0
Carry forward orthodontic activity (UOA)	0
Baseline contract value	£163,574.00

ACCESS*

Patients seen in 24 months	Total	Change since previous quarter
Quarter ending March 2018	0	
Quarter ending June 2018	0	
Quarter ending September 2018	108	1
Quarter ending December 2018	477	1
Quarter ending March 2019	720	1
Variance since March 2018	N/A	





Adjusted Scheduled Activity (UDA)				
Month	2018	2019		
April	0	0		
May	0	0		
June	0	0		
July	0	0		
August	0	94		
September	0	166		
October	0	528		
November	0	908		
December	0	1,178		
January	0	1,727		
February	0	2,019		
March	0	2,340		
April	0	2,789		
May	0	3,142		
June	0	3,190		

QUALITY						
	Quantity	Base Number	Contract	AT	Region	England
% of FP17s for the same patient ID Re-attending within 3 months - Children	10	270	3.7%	10.2%	12.3%	11.8%
% of FP17s for the same patient ID Re-attending within 3 months - Adults	49	669	7.3%	13.9%	15.9%	15.7%
% of FP17s for the same patient ID Re-attending between 3 & 9 months - Children	47	270	17.4%	61.4%	60.2%	58.9%
% of FP17s for the same patient ID Re-attending between 3 & 9 months - Adults		669	3.9%	54.9%	53.0%	50.8%
% of FP17s for Band 1 Urgent Courses	180	1,217	14.8%	8.3%	9.1%	9.1%
% of FP17s Relating to Free Repair or Replacements	2	1,217	0.2%	0.9%	1.0%	0.8%
% of FP17s Relating to Continuations	3	1,217	0.2%	0.9%	1.0%	0.9%
% of Patients satisfied with the dentistry they have received	0	0	N/A	92.1%	93.2%	92.5%
% of Patients satisfied with the time they had to wait for an appointment	0	0	N/A	86.9%	88.1%	87.0%

^{*} This is based on patients treated on this contract for their most recent course of treatment.



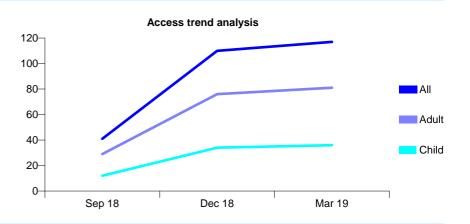
Q52 - Vital Signs At a Glance Contract Report for 100824/0000 - Year end March 2019

Name or company name	Perfect Smile Clinic (UK) Itd	
Contract type name	GDS Contract	
Purpose of contract	General	
Contract start date	01/07/2018	
Contract end date	31/03/2021	

18/19 Contracted general activity (UDA)	685
Carry forward general activity (UDA)	0
18/19 Contracted orthodontic activity (UOA)	0
Carry forward orthodontic activity (UOA)	0
Baseline contract value	£19,385.50

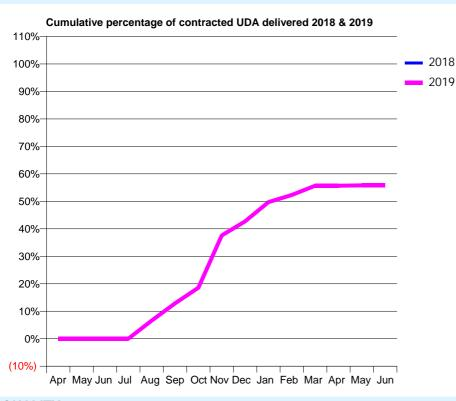
ACCESS*

Patients seen in 24 months	Total	Change since previous quarter
Quarter ending March 2018	0	
Quarter ending June 2018	0	
Quarter ending September 2018	41	1
Quarter ending December 2018	110	1
Quarter ending March 2019	117	1
Variance since March 2018	N/A	



2018

ACTIVITY



	Adjusted	Scheduled Ac	tivity (UDA)
Month		2018	2019
April		0	0
May		0	0
June		0	0
July		0	0
August		0	45
September		0	88
October		0	127
November		0	257
December		0	292
January		0	340
February		0	358
March		0	381
April		0	381
May		0	382
June		0	382
Julie		U	302

QUALITY

	Quantity	Base Number	Contract	AT	Region	England
% of FP17s for the same patient ID Re-attending within 3 months - Children	0	47	0.0%	10.2%	12.3%	11.8%
% of FP17s for the same patient ID Re-attending within 3 months - Adults	0	103	0.0%	13.9%	15.9%	15.7%
% of FP17s for the same patient ID Re-attending between 3 & 9 months - Children	0	47	0.0%	61.4%	60.2%	58.9%
% of FP17s for the same patient ID Re-attending between 3 & 9 months - Adults	0	103	0.0%	54.9%	53.0%	50.8%
% of FP17s for Band 1 Urgent Courses	2	151	1.3%	8.3%	9.1%	9.1%
% of FP17s Relating to Free Repair or Replacements	0	151	0.0%	0.9%	1.0%	0.8%
% of FP17s Relating to Continuations	0	151	0.0%	0.9%	1.0%	0.9%
% of Patients satisfied with the dentistry they have received	0	0	N/A	92.1%	93.2%	92.5%
% of Patients satisfied with the time they had to wait for an appointment	0	0	N/A	86.9%	88.1%	87.0%

^{*} This is based on patients treated on this contract for their most recent course of treatment.



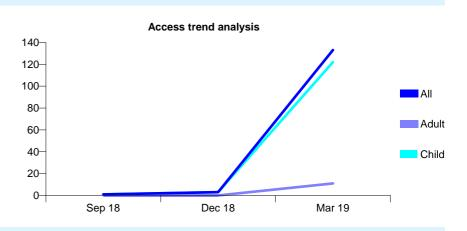
Q52 - Vital Signs At a Glance Contract Report for 100825/0000 - Year end March 2019

Name or company name	MR MP BROWN
Contract type name	GDS Contract
Purpose of contract	General
Contract start date	01/07/2018
Contract end date	31/03/2021

18/19 Contracted general activity (UDA)	669
Carry forward general activity (UDA)	0
18/19 Contracted orthodontic activity (UOA)	0
Carry forward orthodontic activity (UOA)	0
Baseline contract value	£18,932.70

ACCESS*

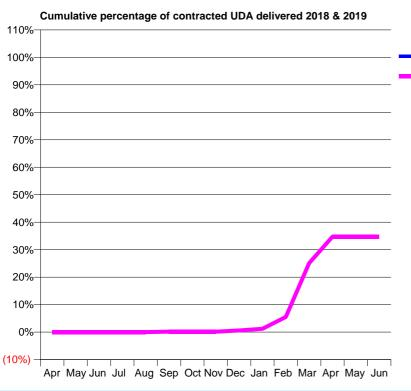
Patients seen in 24 months	Total	Change since previous quarter
Quarter ending March 2018	0	
Quarter ending June 2018	0	
Quarter ending September 2018	1	1
Quarter ending December 2018	3	1
Quarter ending March 2019	133	1
Variance since March 2018	N/A	



2018

2019

ACTIVITY



	Adjusted Scheduled Activit	y (UDA)
Month	2018	2019
April	0	0
May	0	0
June	0	0
July	0	0
August	0	0
September	0	1
October	0	1
November	0	1
December	0	4
January	0	8
February	0	37
March	0	168
April	0	232
May	0	232
June	0	232

QUALITY

46.1						
	Quantity	Base Number	Contract	AT	Region	England
% of FP17s for the same patient ID Re-attending within 3 months - Children		107	0.0%	10.2%	12.3%	11.8%
% of FP17s for the same patient ID Re-attending within 3 months - Adults	0	10	0.0%	13.9%	15.9%	15.7%
% of FP17s for the same patient ID Re-attending between 3 & 9 months - Children	1	107	0.9%	61.4%	60.2%	58.9%
% of FP17s for the same patient ID Re-attending between 3 & 9 months - Adults	0	10	0.0%	54.9%	53.0%	50.8%
% of FP17s for Band 1 Urgent Courses	2	158	1.3%	8.3%	9.1%	9.1%
% of FP17s Relating to Free Repair or Replacements	0	158	0.0%	0.9%	1.0%	0.8%
% of FP17s Relating to Continuations	0	158	0.0%	0.9%	1.0%	0.9%
% of Patients satisfied with the dentistry they have received		0	N/A	92.1%	93.2%	92.5%
% of Patients satisfied with the time they had to wait for an appointment	0	0	N/A	86.9%	88.1%	87.0%

^{*} This is based on patients treated on this contract for their most recent course of treatment.



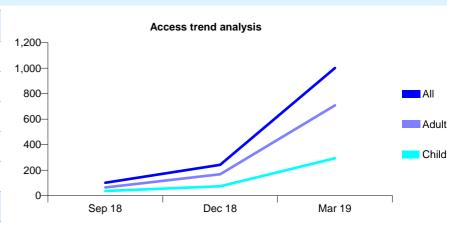
Q52 - Vital Signs At a Glance Contract Report for 100826/0000 - Year end March 2019

Name or company name	MR JS DEU
Contract type name	GDS Contract
Purpose of contract	General
Contract start date	01/07/2018
Contract end date	31/03/2021

18/19 Contracted general activity (UDA)	2,188
Carry forward general activity (UDA)	0
18/19 Contracted orthodontic activity (UOA)	0
Carry forward orthodontic activity (UOA)	0
Baseline contract value	£61,920.40

ACCESS*

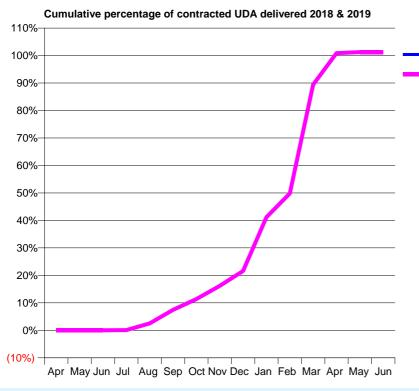
Patients seen in 24 months	Total	Change since previous quarter
Quarter ending March 2018	0	
Quarter ending June 2018	0	
Quarter ending September 2018	101	1
Quarter ending December 2018	242	1
Quarter ending March 2019	1,001	1
Variance since March 2018	N/A	



2018

2019

ACTIVITY



Adjusted Scheduled Activity (UDA)			
Month	2018	2019	
April	0	0	
May	0	0	
June	0	0	
July	0	2	
August	0	55	
September	0	163	
October	0	249	
November	0	354	
December	0	473	
January	0	901	
February	0	1,090	
March	0	1,956	
April	0	2,207	
May	0	2,215	
June	0	2,215	

	Quantity	Base Number	Contract	AT	Region	England
% of FP17s for the same patient ID Re-attending within 3 months - Children	2	308	0.6%	10.2%	12.3%	11.8%
% of FP17s for the same patient ID Re-attending within 3 months - Adults	12	696	1.7%	13.9%	15.9%	15.7%
% of FP17s for the same patient ID Re-attending between 3 & 9 months - Children	8	308	2.6%	61.4%	60.2%	58.9%
% of FP17s for the same patient ID Re-attending between 3 & 9 months - Adults	8	696	1.1%	54.9%	53.0%	50.8%
% of FP17s for Band 1 Urgent Courses	41	1,141	3.6%	8.3%	9.1%	9.1%
% of FP17s Relating to Free Repair or Replacements	4	1,141	0.4%	0.9%	1.0%	0.8%
% of FP17s Relating to Continuations	2	1,141	0.2%	0.9%	1.0%	0.9%
% of Patients satisfied with the dentistry they have received	0	0	N/A	92.1%	93.2%	92.5%
% of Patients satisfied with the time they had to wait for an appointment	0	0	N/A	86.9%	88.1%	87.0%

^{*} This is based on patients treated on this contract for their most recent course of treatment.



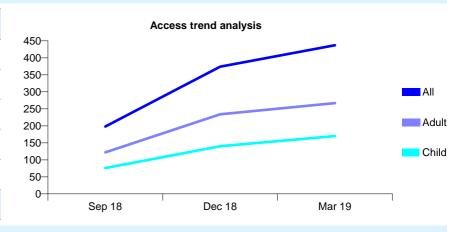
Q52 - Vital Signs At a Glance Contract Report for 100827/0000 - Year end March 2019

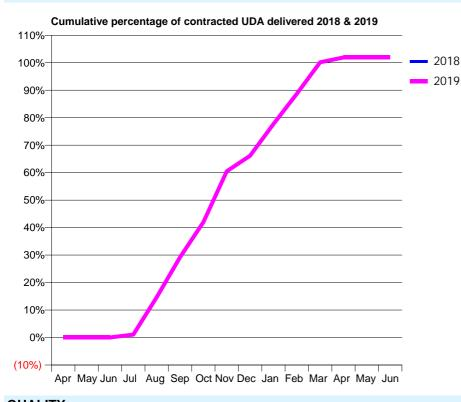
Name or company name	MR PR ELLUL
Contract type name	GDS Contract
Purpose of contract	General
Contract start date	01/07/2018
Contract end date	31/03/2021

18/19 Contracted general activity (UDA)	1,030
Carry forward general activity (UDA)	0
18/19 Contracted orthodontic activity (UOA)	0
Carry forward orthodontic activity (UOA)	0
Baseline contract value	£29,149.00

ACCESS*

Patients seen in 24 months	Total	Change since previous quarter
Quarter ending March 2018	0	
Quarter ending June 2018	0	
Quarter ending September 2018	198	1
Quarter ending December 2018	374	1
Quarter ending March 2019	437	1
Variance since March 2018	N/A	





Adjusted Scheduled Activity (UDA)			
Month	2018	2019	
April	0	0	
May	0	0	
June	0	0	
July	0	11	
August	0	151	
September	0	301	
October	0	432	
November	0	623	
December	0	682	
January	0	800	
February	0	913	
March	0	1,032	
April	0	1,050	
May	0	1,050	
June	0	1,050	

QUALITY						
	Quantity	Base Number	Contract	AT	Region	England
% of FP17s for the same patient ID Re-attending within 3 months - Children	5	214	2.3%	10.2%	12.3%	11.8%
% of FP17s for the same patient ID Re-attending within 3 months - Adults	12	349	3.4%	13.9%	15.9%	15.7%
% of FP17s for the same patient ID Re-attending between 3 & 9 months - Children		214	5.1%	61.4%	60.2%	58.9%
% of FP17s for the same patient ID Re-attending between 3 & 9 months - Adults		349	6.0%	54.9%	53.0%	50.8%
% of FP17s for Band 1 Urgent Courses		574	3.1%	8.3%	9.1%	9.1%
% of FP17s Relating to Free Repair or Replacements		574	0.2%	0.9%	1.0%	0.8%
% of FP17s Relating to Continuations		574	0.5%	0.9%	1.0%	0.9%
% of Patients satisfied with the dentistry they have received		0	N/A	92.1%	93.2%	92.5%
% of Patients satisfied with the time they had to wait for an appointment	0	0	N/A	86.9%	88.1%	87.0%

^{*} This is based on patients treated on this contract for their most recent course of treatment.



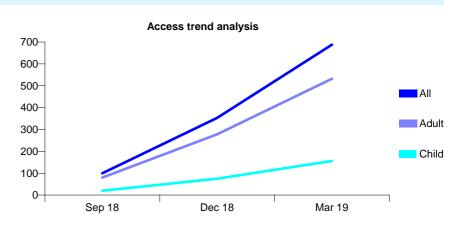
Q52 - Vital Signs At a Glance Contract Report for 100828/0000 - Year end March 2019

Name or company name	Bingley Dental Practice
Contract type name	GDS Contract
Purpose of contract	General
Contract start date	01/07/2018
Contract end date	31/03/2021

18/19 Contracted general activity (UDA)	2,947
Carry forward general activity (UDA)	0
18/19 Contracted orthodontic activity (UOA)	0
Carry forward orthodontic activity (UOA)	0
Baseline contract value	£83,400.10

ACCESS*

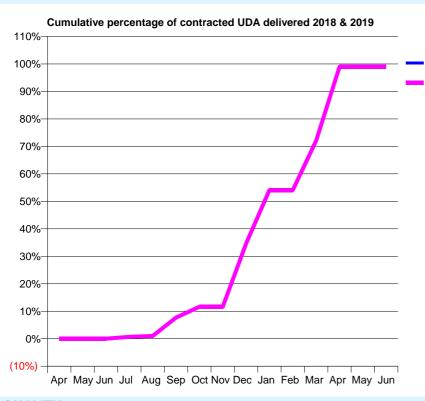
Patients seen in 24 months	Total	Change since previous quarter
Quarter ending March 2018	0	
Quarter ending June 2018	0	
Quarter ending September 2018	100	1
Quarter ending December 2018	353	1
Quarter ending March 2019	688	1
Variance since March 2018	N/A	



2018

2019

ACTIVITY



	Adjusted Scheduled Activity (UDA)		
Month	2018	2019	
April	0	0	
May	0	0	
June	0	0	
July	0	21	
August	0	30	
September	0	227	
October	0	343	
November	0	343	
December	0	1,019	
January	0	1,594	
February	0	1,594	
March	0	2,123	
April	0	2,915	
May	0	2,915	
June	0	2,915	

QUALITY

407.11.1						
	Quantity	Base Number	Contract	AT	Region	England
% of FP17s for the same patient ID Re-attending within 3 months - Children	19	149	12.8%	10.2%	12.3%	11.8%
% of FP17s for the same patient ID Re-attending within 3 months - Adults	51	492	10.4%	13.9%	15.9%	15.7%
% of FP17s for the same patient ID Re-attending between 3 & 9 months - Children	10	149	6.7%	61.4%	60.2%	58.9%
% of FP17s for the same patient ID Re-attending between 3 & 9 months - Adults	12	492	2.4%	54.9%	53.0%	50.8%
% of FP17s for Band 1 Urgent Courses	82	885	9.3%	8.3%	9.1%	9.1%
% of FP17s Relating to Free Repair or Replacements	7	885	0.8%	0.9%	1.0%	0.8%
% of FP17s Relating to Continuations	2	885	0.2%	0.9%	1.0%	0.9%
% of Patients satisfied with the dentistry they have received	1	1	N/A	92.1%	93.2%	92.5%
% of Patients satisfied with the time they had to wait for an appointment	1	1	N/A	86.9%	88.1%	87.0%

^{*} This is based on patients treated on this contract for their most recent course of treatment.



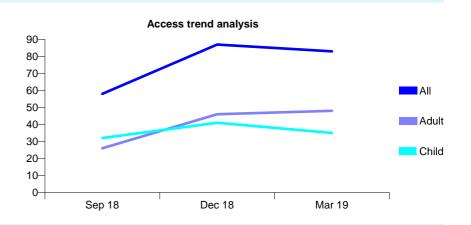
Q52 - Vital Signs At a Glance Contract Report for 100830/0000 - Year end March 2019

Name or company name	MISS F SHAKOOR
Contract type name	GDS Contract
Purpose of contract	General
Contract start date	01/07/2018
Contract end date	31/03/2021

18/19 Contracted general activity (UDA)	334
Carry forward general activity (UDA)	0
18/19 Contracted orthodontic activity (UOA)	0
Carry forward orthodontic activity (UOA)	0
Baseline contract value	£9,452.20

ACCESS*

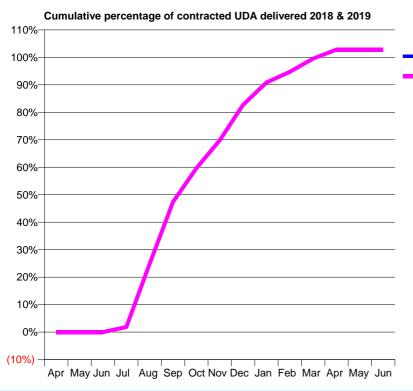
Patients seen in 24 months	Total	Change since previous quarter
Quarter ending March 2018	0	
Quarter ending June 2018	0	
Quarter ending September 2018	58	<u> </u>
Quarter ending December 2018	87	1
Quarter ending March 2019	83	1
Variance since March 2018	N/A	



2018

2019

ACTIVITY



	Adjusted Scheduled Activity (UDA)		
Month	2018	2019	
April	0	0	
May	0	0	
June	0	0	
July	0	6	
August	0	83	
September	0	158	
October	0	199	
November	0	233	
December	0	276	
January	0	303	
February	0	316	
March	0	332	
April	0	343	
May	0	343	
June	0	343	

QUALITY

	Quantity	Base Number	Contract	AT	Region	England
% of FP17s for the same patient ID Re-attending within 3 months - Children	0	60	0.0%	10.2%	12.3%	11.8%
% of FP17s for the same patient ID Re-attending within 3 months - Adults	1	68	1.5%	13.9%	15.9%	15.7%
% of FP17s for the same patient ID Re-attending between 3 & 9 months - Children	1	60	1.7%	61.4%	60.2%	58.9%
% of FP17s for the same patient ID Re-attending between 3 & 9 months - Adults	0	68	0.0%	54.9%	53.0%	50.8%
% of FP17s for Band 1 Urgent Courses	2	133	1.5%	8.3%	9.1%	9.1%
% of FP17s Relating to Free Repair or Replacements	0	133	0.0%	0.9%	1.0%	0.8%
% of FP17s Relating to Continuations	0	133	0.0%	0.9%	1.0%	0.9%
% of Patients satisfied with the dentistry they have received		0	N/A	92.1%	93.2%	92.5%
% of Patients satisfied with the time they had to wait for an appointment	0	0	N/A	86.9%	88.1%	87.0%

^{*} This is based on patients treated on this contract for their most recent course of treatment.



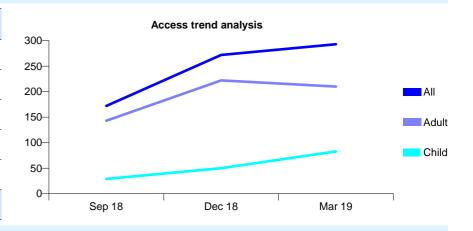
Q52 - Vital Signs At a Glance Contract Report for 100832/0000 - Year end March 2019

Name or company name	MR MA SPEIGHT
Contract type name	GDS Contract
Purpose of contract	General
Contract start date	01/07/2018
Contract end date	31/03/2021

18/19 Contracted general activity (UDA)	670
Carry forward general activity (UDA)	0
18/19 Contracted orthodontic activity (UOA)	0
Carry forward orthodontic activity (UOA)	0
Baseline contract value	£18,961.00

ACCESS*

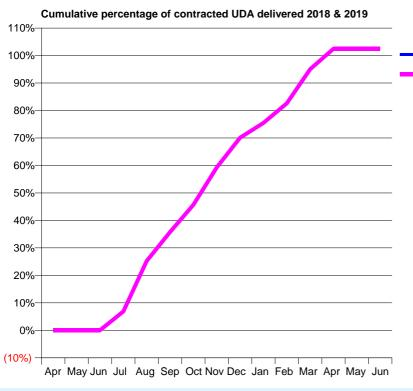
Patients seen in 24 months	Total	Change since previous quarter
Quarter ending March 2018	0	
Quarter ending June 2018	0	·
Quarter ending September 2018	172	1
Quarter ending December 2018	272	1
Quarter ending March 2019	293	1
Variance since March 2018	N/A	



2018

2019

ACTIVITY



Adjusted Scheduled Activity (UDA)		
Month	2018	2019
April	0	0
May	0	0
June	0	0
July	0	46
August	0	169
September	0	240
October	0	306
November	0	397
December	0	469
January	0	506
February	0	554
March	0	637
April	0	687
May	0	687
June	0	687

	Quantity	Base Number	Contract	AT	Region	England
% of FP17s for the same patient ID Re-attending within 3 months - Children	0	90	0.0%	10.2%	12.3%	11.8%
% of FP17s for the same patient ID Re-attending within 3 months - Adults	2	290	0.7%	13.9%	15.9%	15.7%
% of FP17s for the same patient ID Re-attending between 3 & 9 months - Children	0	90	0.0%	61.4%	60.2%	58.9%
% of FP17s for the same patient ID Re-attending between 3 & 9 months - Adults	1	290	0.3%	54.9%	53.0%	50.8%
% of FP17s for Band 1 Urgent Courses	13	407	3.2%	8.3%	9.1%	9.1%
% of FP17s Relating to Free Repair or Replacements	0	407	0.0%	0.9%	1.0%	0.8%
% of FP17s Relating to Continuations	1	407	0.2%	0.9%	1.0%	0.9%
% of Patients satisfied with the dentistry they have received	0	0	N/A	92.1%	93.2%	92.5%
% of Patients satisfied with the time they had to wait for an appointment	0	0	N/A	86.9%	88.1%	87.0%

^{*} This is based on patients treated on this contract for their most recent course of treatment.



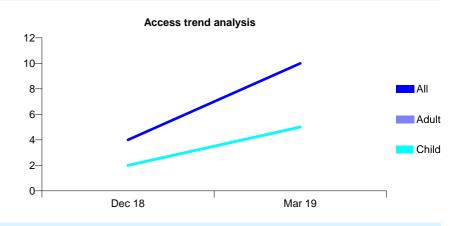
Q52 - Vital Signs At a Glance Contract Report for 100833/0000 - Year end March 2019

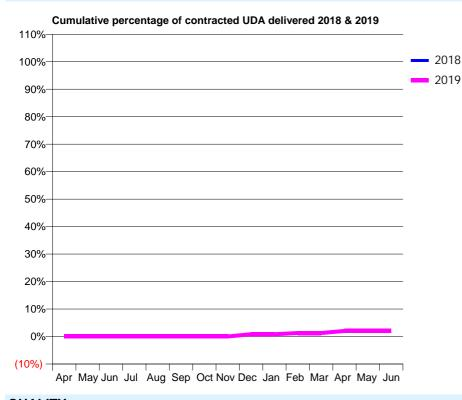
Name or company name	Church Street Dental Partnership
Contract type name	GDS Contract
Purpose of contract	General
Contract start date	01/07/2018
Contract end date	31/03/2021

18/19 Contracted general activity (UDA)	1,424
Carry forward general activity (UDA)	0
18/19 Contracted orthodontic activity (UOA)	0
Carry forward orthodontic activity (UOA)	0
Baseline contract value	£40,299.20

ACCESS*

Patients seen in 24 months	Total	Change since previous quarter
Quarter ending March 2018	0	
Quarter ending June 2018	0	
Quarter ending September 2018	0	
Quarter ending December 2018	4	1
Quarter ending March 2019	10	1
Variance since March 2018	N/A	





Adjusted Scheduled Activity (UDA)		
Month	2018	2019
April	0	0
May	0	0
June	0	0
July	0	0
August	0	0
September	0	0
October	0	0
November	0	0
December	0	12
January	0	12
February	0	18
March	0	18
April	0	29
May	0	29
June	0	29

QUALITY						
	Quantity	Base Number	Contract	AT	Region	England
% of FP17s for the same patient ID Re-attending within 3 months - Children	0	3	0.0%	10.2%	12.3%	11.8%
% of FP17s for the same patient ID Re-attending within 3 months - Adults	0	3	0.0%	13.9%	15.9%	15.7%
% of FP17s for the same patient ID Re-attending between 3 & 9 months - Children	0	3	0.0%	61.4%	60.2%	58.9%
% of FP17s for the same patient ID Re-attending between 3 & 9 months - Adults	0	3	0.0%	54.9%	53.0%	50.8%
% of FP17s for Band 1 Urgent Courses	0	12	0.0%	8.3%	9.1%	9.1%
% of FP17s Relating to Free Repair or Replacements	0	12	0.0%	0.9%	1.0%	0.8%
% of FP17s Relating to Continuations	0	12	0.0%	0.9%	1.0%	0.9%
% of Patients satisfied with the dentistry they have received	0	0	N/A	92.1%	93.2%	92.5%
% of Patients satisfied with the time they had to wait for an appointment	0	0	N/A	86.9%	88.1%	87.0%

^{*} This is based on patients treated on this contract for their most recent course of treatment.



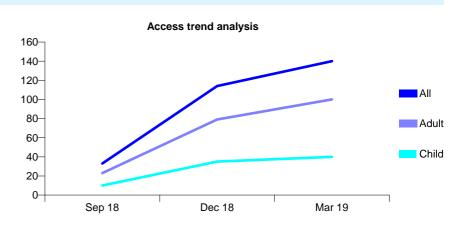
Q52 - Vital Signs At a Glance Contract Report for 100834/0000 - Year end March 2019

Name or company name	Mr Imtiaz Khajwal
Contract type name	GDS Contract
Purpose of contract	General
Contract start date	01/08/2018
Contract end date	31/03/2021

18/19 Contracted general activity (UDA)	405
Carry forward general activity (UDA)	0
18/19 Contracted orthodontic activity (UOA)	0
Carry forward orthodontic activity (UOA)	0
Baseline contract value	£11,461.50

ACCESS*

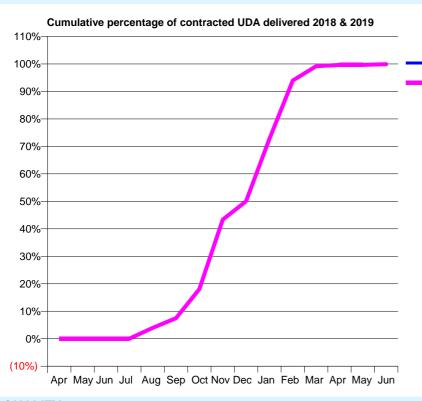
Patients seen in 24 months	Total	Change since previous quarter
Quarter ending March 2018	0	
Quarter ending June 2018	0	
Quarter ending September 2018	33	1
Quarter ending December 2018	114	1
Quarter ending March 2019	140	1
Variance since March 2018	N/A	



2018

2019

ACTIVITY



	Adjusted Scheduled Activity (UDA)			
Month	2018	2019		
April	0	0		
May	0	0		
June	0	0		
July	0	0		
August	0	16		
September	0	30		
October	0	73		
November	0	176		
December	0	203		
January	0	295		
February	0	381		
March	0	402		
April	0	404		
May	0	404		
June	0	405		
		-		

QUALITY

	Quantity	Base Number	Contract	AT	Region	England
% of FP17s for the same patient ID Re-attending within 3 months - Children	0	51	0.0%	10.2%	12.3%	11.8%
% of FP17s for the same patient ID Re-attending within 3 months - Adults	4	135	3.0%	13.9%	15.9%	15.7%
% of FP17s for the same patient ID Re-attending between 3 & 9 months - Children	0	51	0.0%	61.4%	60.2%	58.9%
% of FP17s for the same patient ID Re-attending between 3 & 9 months - Adults	0	135	0.0%	54.9%	53.0%	50.8%
% of FP17s for Band 1 Urgent Courses	3	189	1.6%	8.3%	9.1%	9.1%
% of FP17s Relating to Free Repair or Replacements	0	189	0.0%	0.9%	1.0%	0.8%
% of FP17s Relating to Continuations	1	189	0.5%	0.9%	1.0%	0.9%
% of Patients satisfied with the dentistry they have received	0	0	N/A	92.1%	93.2%	92.5%
% of Patients satisfied with the time they had to wait for an appointment	0	0	N/A	86.9%	88.1%	87.0%

^{*} This is based on patients treated on this contract for their most recent course of treatment.



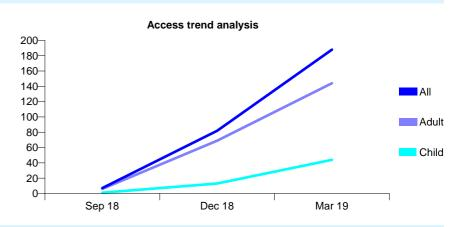
Q52 - Vital Signs At a Glance Contract Report for 100836/0000 - Year end March 2019

Name or company name	Chris Anderson Dental Surgeon Limited
Contract type name	GDS Contract
Purpose of contract	General
Contract start date	01/09/2018
Contract end date	31/03/2021

18/19 Contracted general activity (UDA)	625
Carry forward general activity (UDA)	0
18/19 Contracted orthodontic activity (UOA)	0
Carry forward orthodontic activity (UOA)	0
Baseline contract value	£17,687.50

ACCESS*

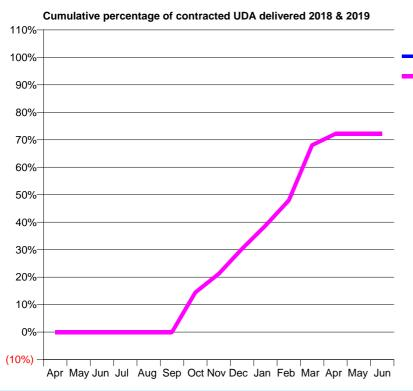
Patients seen in 24 months	Total	Change since previous quarter
Quarter ending March 2018	0	
Quarter ending June 2018	0	
Quarter ending September 2018	7	1
Quarter ending December 2018	82	1
Quarter ending March 2019	188	1
Variance since March 2018	N/A	



2018

2019

ACTIVITY



Adjusted Scheduled Activity (UDA)			
Month	2018	2019	
April	0	0	
May	0	0	
June	0	0	
July	0	0	
August	0	0	
September	0	0	
October	0	90	
November	0	133	
December	0	190	
January	0	242	
February	0	300	
March	0	425	
April	0	451	
May	0	451	
June	0	451	

	Quantity	Base Number	Contract	AT	Region	England
% of FP17s for the same patient ID Re-attending within 3 months - Children	1	48	2.1%	10.2%	12.3%	11.8%
% of FP17s for the same patient ID Re-attending within 3 months - Adults	8	162	4.9%	13.9%	15.9%	15.7%
% of FP17s for the same patient ID Re-attending between 3 & 9 months - Children	0	48	0.0%	61.4%	60.2%	58.9%
% of FP17s for the same patient ID Re-attending between 3 & 9 months - Adults	5	162	3.1%	54.9%	53.0%	50.8%
% of FP17s for Band 1 Urgent Courses	11	224	4.9%	8.3%	9.1%	9.1%
% of FP17s Relating to Free Repair or Replacements	1	224	0.4%	0.9%	1.0%	0.8%
% of FP17s Relating to Continuations	0	224	0.0%	0.9%	1.0%	0.9%
% of Patients satisfied with the dentistry they have received	0	0	N/A	92.1%	93.2%	92.5%
% of Patients satisfied with the time they had to wait for an appointment	0	0	N/A	86.9%	88.1%	87.0%

^{*} This is based on patients treated on this contract for their most recent course of treatment.



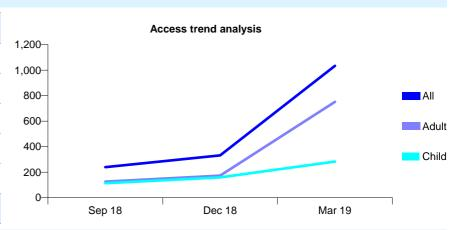
Q52 - Vital Signs At a Glance Contract Report for 100837/0000 - Year end March 2019

Name or company name	Bailiff Bridge Dental Practice
Contract type name	GDS Contract
Purpose of contract	General
Contract start date	01/07/2018
Contract end date	31/03/2021

18/19 Contracted general activity (UDA)	2,400
Carry forward general activity (UDA)	0
18/19 Contracted orthodontic activity (UOA)	0
Carry forward orthodontic activity (UOA)	0
Baseline contract value	£67,920.00

ACCESS*

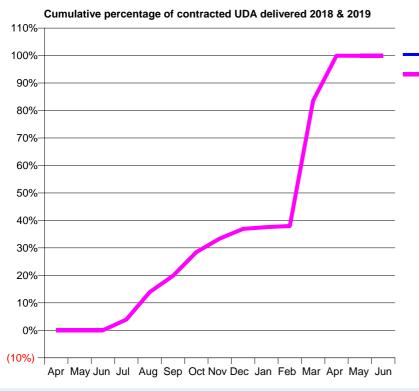
Patients seen in 24 months	Total	Change since previous quarter
Quarter ending March 2018	0	
Quarter ending June 2018	0	
Quarter ending September 2018	239	1
Quarter ending December 2018	332	1
Quarter ending March 2019	1,034	1
Variance since March 2018	N/A	



2018

2019

ACTIVITY



	Adjusted Scheduled Activity (UDA)			
Month	2018	2019		
April	0	0		
May	0	0		
June	0	0		
July	0	94		
August	0	334		
September	0	477		
October	0	683		
November	0	801		
December	0	886		
January	0	901		
February	0	911		
March	0	2,006		
April	0	2,398		
May	0	2,397		
June	0	2,397		

	Quantity	Base Number	Contract	AT	Region	England
% of FP17s for the same patient ID Re-attending within 3 months - Children	7	354	2.0%	10.2%	12.3%	11.8%
% of FP17s for the same patient ID Re-attending within 3 months - Adults	13	721	1.8%	13.9%	15.9%	15.7%
% of FP17s for the same patient ID Re-attending between 3 & 9 months - Children	22	354	6.2%	61.4%	60.2%	58.9%
% of FP17s for the same patient ID Re-attending between 3 & 9 months - Adults	21	721	2.9%	54.9%	53.0%	50.8%
% of FP17s for Band 1 Urgent Courses	56	1,295	4.3%	8.3%	9.1%	9.1%
% of FP17s Relating to Free Repair or Replacements	6	1,295	0.5%	0.9%	1.0%	0.8%
% of FP17s Relating to Continuations	5	1,295	0.4%	0.9%	1.0%	0.9%
% of Patients satisfied with the dentistry they have received	0	0	N/A	92.1%	93.2%	92.5%
% of Patients satisfied with the time they had to wait for an appointment	0	0	N/A	86.9%	88.1%	87.0%

^{*} This is based on patients treated on this contract for their most recent course of treatment.




Q52 - Vital Signs At a Glance Contract Report for 100838/0000 - Year end March 2019

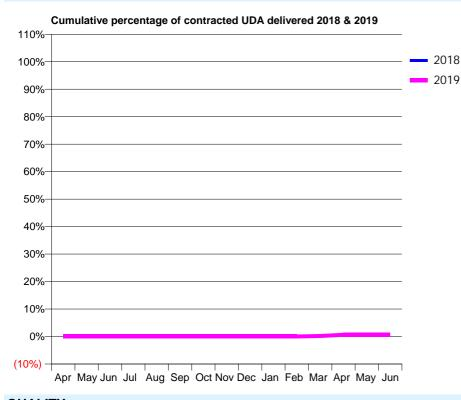
Name or company name	Holt Park Dental Practice
Contract type name	GDS Contract
Purpose of contract	General
Contract start date	01/10/2018
Contract end date	31/03/2021

18/19 Contracted general activity (UDA)	5,560
Carry forward general activity (UDA)	0
18/19 Contracted orthodontic activity (UOA)	0
Carry forward orthodontic activity (UOA)	0
Baseline contract value	£157,348.00

ACCESS*

Patients seen in 24 months	Total	Change since previous quarter
Quarter ending March 2018	0	
Quarter ending June 2018	0	
Quarter ending September 2018	0	
Quarter ending December 2018	0	
Quarter ending March 2019	16	
Variance since March 2018	N/A	





Adjusted Scheduled Activity (UDA)				
Month	2018	2019		
April	0	0		
May	0	0		
June	0	0		
July	0	0		
August	0	0		
September	0	0		
October	0	0		
November	0	0		
December	0	0		
January	0	1		
February	0	1		
March	0	10		
April	0	34		
May	0	34		
June	0	34		

QUALITY						
	Quantity	Base Number	Contract	AT	Region	England
% of FP17s for the same patient ID Re-attending within 3 months - Children	0	1	0.0%	10.2%	12.3%	11.8%
% of FP17s for the same patient ID Re-attending within 3 months - Adults	0	5	0.0%	13.9%	15.9%	15.7%
% of FP17s for the same patient ID Re-attending between 3 & 9 months - Children		1	0.0%	61.4%	60.2%	58.9%
% of FP17s for the same patient ID Re-attending between 3 & 9 months - Adults		5	0.0%	54.9%	53.0%	50.8%
% of FP17s for Band 1 Urgent Courses	1	18	5.6%	8.3%	9.1%	9.1%
% of FP17s Relating to Free Repair or Replacements	0	18	0.0%	0.9%	1.0%	0.8%
% of FP17s Relating to Continuations	0	18	0.0%	0.9%	1.0%	0.9%
% of Patients satisfied with the dentistry they have received	0	0	N/A	92.1%	93.2%	92.5%
% of Patients satisfied with the time they had to wait for an appointment	0	0	N/A	86.9%	88.1%	87.0%

^{*} This is based on patients treated on this contract for their most recent course of treatment.



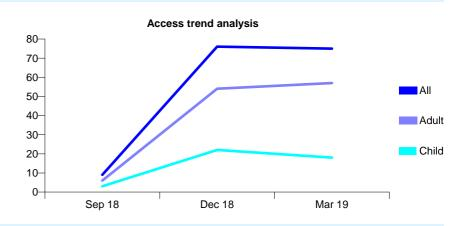
Q52 - Vital Signs At a Glance Contract Report for 100839/0000 - Year end March 2019

Name or company name	Royd House Dental Practice Limited
Contract type name	GDS Contract
Purpose of contract	General
Contract start date	01/09/2018
Contract end date	31/03/2021

18/19 Contracted general activity (UDA)	245
Carry forward general activity (UDA)	0
18/19 Contracted orthodontic activity (UOA)	0
Carry forward orthodontic activity (UOA)	0
Baseline contract value	£6,933.50

ACCESS*

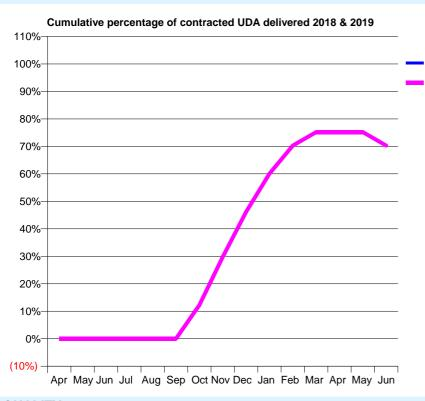
Patients seen in 24 months	Total	Change since previous quarter
Quarter ending March 2018	0	
Quarter ending June 2018	0	
Quarter ending September 2018	9	1
Quarter ending December 2018	76	1
Quarter ending March 2019	75	1
Variance since March 2018	N/A	



2018

2019

ACTIVITY



	Adjusted Scheduled Act	ivity (UDA)
Month	2018	2019
April	0	0
May	0	0
June	0	0
July	0	0
August	0	0
September	0	0
October	0	30
November	0	73
December	0	113
January	0	147
February	0	172
March	0	184
April	0	184
May	0	184
June	0	172

QUALITY

	Quantity	Base Number	Contract	AT	Region	England
% of FP17s for the same patient ID Re-attending within 3 months - Children	0	24	0.0%	10.2%	12.3%	11.8%
% of FP17s for the same patient ID Re-attending within 3 months - Adults	0	65	0.0%	13.9%	15.9%	15.7%
% of FP17s for the same patient ID Re-attending between 3 & 9 months - Children	0	24	0.0%	61.4%	60.2%	58.9%
% of FP17s for the same patient ID Re-attending between 3 & 9 months - Adults	0	65	0.0%	54.9%	53.0%	50.8%
% of FP17s for Band 1 Urgent Courses	1	88	1.1%	8.3%	9.1%	9.1%
% of FP17s Relating to Free Repair or Replacements	0	88	0.0%	0.9%	1.0%	0.8%
% of FP17s Relating to Continuations	0	88	0.0%	0.9%	1.0%	0.9%
% of Patients satisfied with the dentistry they have received	0	0	N/A	92.1%	93.2%	92.5%
% of Patients satisfied with the time they had to wait for an appointment	0	0	N/A	86.9%	88.1%	87.0%

^{*} This is based on patients treated on this contract for their most recent course of treatment.



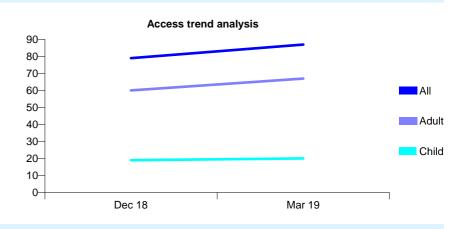
Q52 - Vital Signs At a Glance Contract Report for 100840/0000 - Year end March 2019

Name or company name	Meltham Dental Care Ltd
Contract type name	GDS Contract
Purpose of contract	General
Contract start date	01/09/2018
Contract end date	31/03/2021

18/19 Contracted general activity (UDA)	300
Carry forward general activity (UDA)	0
18/19 Contracted orthodontic activity (UOA)	0
Carry forward orthodontic activity (UOA)	0
Baseline contract value	£8,490.00

ACCESS*

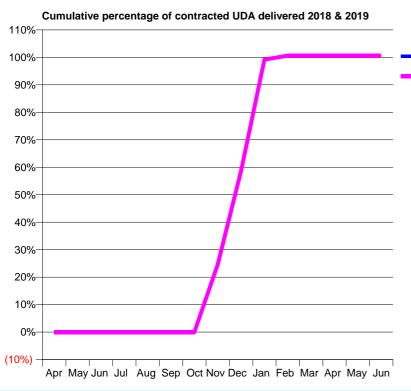
Patients seen in 24 months	Total	Change since previous quarter
Quarter ending March 2018	0	
Quarter ending June 2018	0	
Quarter ending September 2018	0	
Quarter ending December 2018	79	<u> </u>
Quarter ending March 2019	87	1
Variance since March 2018	N/A	



2018

2019

ACTIVITY



Adjusted Scheduled Activity (UDA)		
Month	2018	2019
April	0	0
May	0	0
June	0	0
July	0	0
August	0	0
September	0	0
October	0	0
November	0	74
December	0	176
January	0	298
February	0	302
March	0	302
April	0	302
May	0	302
June	0	302

QO/LETT						
	Quantity	Base Number	Contract	AT	Region	England
% of FP17s for the same patient ID Re-attending within 3 months - Children	0	20	0.0%	10.2%	12.3%	11.8%
% of FP17s for the same patient ID Re-attending within 3 months - Adults	4	75	5.3%	13.9%	15.9%	15.7%
% of FP17s for the same patient ID Re-attending between 3 & 9 months - Children	0	20	0.0%	61.4%	60.2%	58.9%
% of FP17s for the same patient ID Re-attending between 3 & 9 months - Adults	0	75	0.0%	54.9%	53.0%	50.8%
% of FP17s for Band 1 Urgent Courses	4	95	4.2%	8.3%	9.1%	9.1%
% of FP17s Relating to Free Repair or Replacements	0	95	0.0%	0.9%	1.0%	0.8%
% of FP17s Relating to Continuations	0	95	0.0%	0.9%	1.0%	0.9%
% of Patients satisfied with the dentistry they have received	0	0	N/A	92.1%	93.2%	92.5%
% of Patients satisfied with the time they had to wait for an appointment	0	0	N/A	86.9%	88.1%	87.0%

^{*} This is based on patients treated on this contract for their most recent course of treatment.



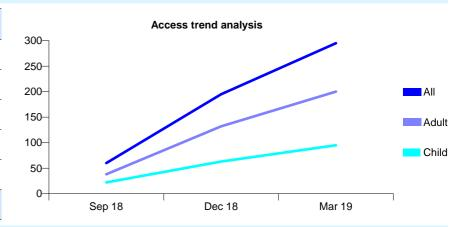
Q52 - Vital Signs At a Glance Contract Report for 100841/0000 - Year end March 2019

Name or company name	Bedford & Associates Limited	
Contract type name	GDS Contract	
Purpose of contract	General	
Contract start date	01/07/2018	
Contract end date	31/03/2021	

18/19 Contracted general activity (UDA)	1,496
Carry forward general activity (UDA)	0
18/19 Contracted orthodontic activity (UOA)	0
Carry forward orthodontic activity (UOA)	0
Baseline contract value	£42,336.80

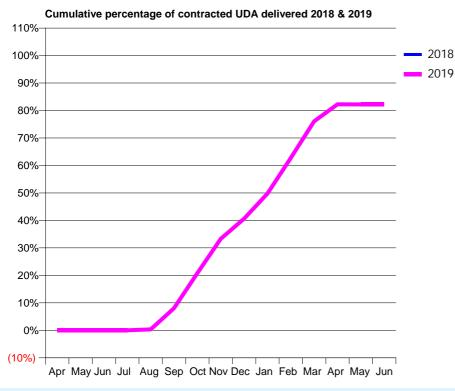
ACCESS*

Patients seen in 24 months	Total	Change since previous quarter
Quarter ending March 2018	0	
Quarter ending June 2018	0	·
Quarter ending September 2018	60	1
Quarter ending December 2018	195	1
Quarter ending March 2019	295	1
Variance since March 2018	N/A	



2019

ACTIVITY



	Adjusted Scheduled Activ	ity (UDA)
Month	2018	2019
April	0	0
May	0	0
June	0	0
July	0	0
August	0	5
September	0	120
October	0	311
November	0	498
December	0	607
January	0	744
February	0	939
March	0	1,138
April	0	1,231
May	0	1,230
June	0	1,230

	Quantity	Base Number	Contract	AT	Region	England
% of FP17s for the same patient ID Re-attending within 3 months - Children	0	99	0.0%	10.2%	12.3%	11.8%
% of FP17s for the same patient ID Re-attending within 3 months - Adults	11	233	4.7%	13.9%	15.9%	15.7%
% of FP17s for the same patient ID Re-attending between 3 & 9 months - Children	1	99	1.0%	61.4%	60.2%	58.9%
% of FP17s for the same patient ID Re-attending between 3 & 9 months - Adults	4	233	1.7%	54.9%	53.0%	50.8%
% of FP17s for Band 1 Urgent Courses	3	358	0.8%	8.3%	9.1%	9.1%
% of FP17s Relating to Free Repair or Replacements	5	358	1.4%	0.9%	1.0%	0.8%
% of FP17s Relating to Continuations	6	358	1.7%	0.9%	1.0%	0.9%
% of Patients satisfied with the dentistry they have received	0	0	N/A	92.1%	93.2%	92.5%
% of Patients satisfied with the time they had to wait for an appointment	0	0	N/A	86.9%	88.1%	87.0%

^{*} This is based on patients treated on this contract for their most recent course of treatment.



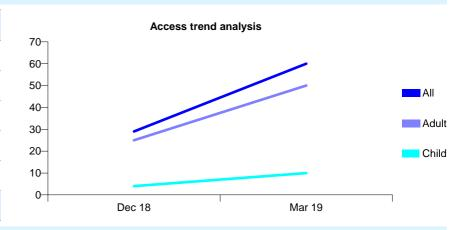
Q52 - Vital Signs At a Glance Contract Report for 100869/0000 - Year end March 2019

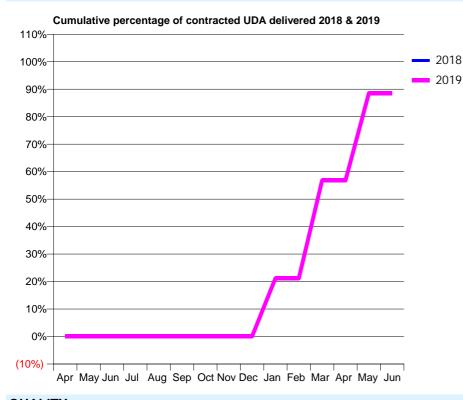
Name or company name	Great Horton DentCare Limited
Contract type name	PDS Contract
Purpose of contract	General
Contract start date	01/10/2018
Contract end date	31/03/2019

18/19 Contracted general activity (UDA)	840
Carry forward general activity (UDA)	0
18/19 Contracted orthodontic activity (UOA)	0
Carry forward orthodontic activity (UOA)	0
Baseline contract value	£23,772.00

ACCESS*

Patients seen in 24 months	Total	Change since previous quarter
Quarter ending March 2018	0	
Quarter ending June 2018	0	
Quarter ending September 2018	0	
Quarter ending December 2018	29	1
Quarter ending March 2019	60	1
Variance since March 2018	N/A	





	Adjusted Scheduled Activit	y (UDA)
Month	2018	2019
April	0	0
May	0	0
June	0	0
July	0	0
August	0	0
September	0	0
October	0	0
November	0	0
December	0	0
January	0	178
February	0	178
March	0	477
April	0	477
May	0	744
June	0	744

QUALITY						
	Quantity	Base Number	Contract	AT	Region	England
% of FP17s for the same patient ID Re-attending within 3 months - Children	0	11	0.0%	10.2%	12.3%	11.8%
% of FP17s for the same patient ID Re-attending within 3 months - Adults	0	53	0.0%	13.9%	15.9%	15.7%
% of FP17s for the same patient ID Re-attending between 3 & 9 months - Children	0	11	0.0%	61.4%	60.2%	58.9%
% of FP17s for the same patient ID Re-attending between 3 & 9 months - Adults	0	53	0.0%	54.9%	53.0%	50.8%
% of FP17s for Band 1 Urgent Courses	9	192	4.7%	8.3%	9.1%	9.1%
% of FP17s Relating to Free Repair or Replacements	2	192	1.0%	0.9%	1.0%	0.8%
% of FP17s Relating to Continuations	1	192	0.5%	0.9%	1.0%	0.9%
% of Patients satisfied with the dentistry they have received	0	0	N/A	92.1%	93.2%	92.5%
% of Patients satisfied with the time they had to wait for an appointment	0	0	N/A	86.9%	88.1%	87.0%

^{*} This is based on patients treated on this contract for their most recent course of treatment.



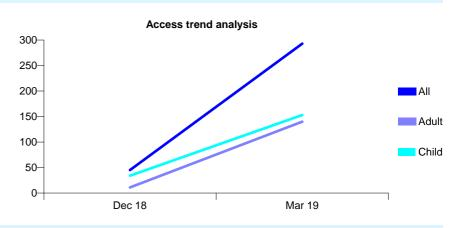
Q52 - Vital Signs At a Glance Contract Report for 100870/0000 - Year end March 2019

Name or company name	MR A HUSSAIN
Contract type name	GDS Contract
Purpose of contract	General
Contract start date	01/10/2018
Contract end date	31/03/2019

18/19 Contracted general activity (UDA)	840
Carry forward general activity (UDA)	0
18/19 Contracted orthodontic activity (UOA)	0
Carry forward orthodontic activity (UOA)	0
Baseline contract value	£23,772.00

ACCESS*

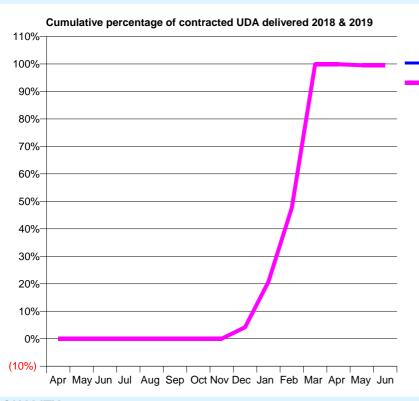
Patients seen in 24 months	Total	Change since previous quarter
Quarter ending March 2018	0	
Quarter ending June 2018	0	·
Quarter ending September 2018	0	
Quarter ending December 2018	45	1
Quarter ending March 2019	293	1
Variance since March 2018	N/A	



2018

2019

ACTIVITY



	Adjusted Scheduled Activity (UDA)			
Month	2018	2019		
April	0	0		
May	0	0		
June	0	0		
July	0	0		
August	0	0		
September	0	0		
October	0	0		
November	0	0		
December	0	35		
January	0	174		
February	0	400		
March	0	839		
April	0	839		
May	0	836		
June	0	836		

QUALITY

	Quantity	Base Number	Contract	AT	Region	England
% of FP17s for the same patient ID Re-attending within 3 months - Children	5	161	3.1%	10.2%	12.3%	11.8%
% of FP17s for the same patient ID Re-attending within 3 months - Adults	1	150	0.7%	13.9%	15.9%	15.7%
% of FP17s for the same patient ID Re-attending between 3 & 9 months - Children	0	161	0.0%	61.4%	60.2%	58.9%
% of FP17s for the same patient ID Re-attending between 3 & 9 months - Adults	0	150	0.0%	54.9%	53.0%	50.8%
% of FP17s for Band 1 Urgent Courses	10	310	3.2%	8.3%	9.1%	9.1%
% of FP17s Relating to Free Repair or Replacements	0	310	0.0%	0.9%	1.0%	0.8%
% of FP17s Relating to Continuations	0	310	0.0%	0.9%	1.0%	0.9%
% of Patients satisfied with the dentistry they have received	0	0	N/A	92.1%	93.2%	92.5%
% of Patients satisfied with the time they had to wait for an appointment	0	0	N/A	86.9%	88.1%	87.0%

^{*} This is based on patients treated on this contract for their most recent course of treatment.



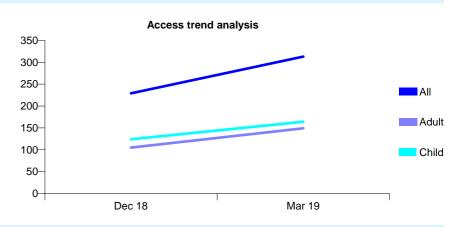
Q52 - Vital Signs At a Glance Contract Report for 100872/0000 - Year end March 2019

Name or company name	Summerville Road Dental Practice
Contract type name	GDS Contract
Purpose of contract	General
Contract start date	01/10/2018
Contract end date	31/03/2019

18/19 Contracted general activity (UDA)	840
Carry forward general activity (UDA)	0
18/19 Contracted orthodontic activity (UOA)	0
Carry forward orthodontic activity (UOA)	0
Baseline contract value	£23,772.00

ACCESS*

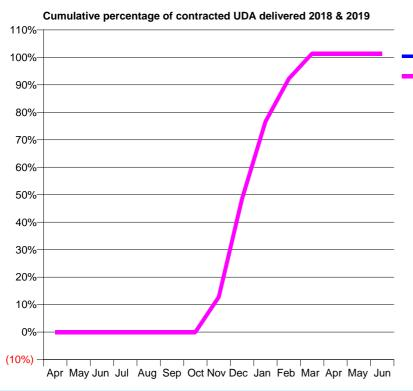
Patients seen in 24 months	Total	Change since previous quarter
Quarter ending March 2018	0	
Quarter ending June 2018	0	
Quarter ending September 2018	0	
Quarter ending December 2018	229	1
Quarter ending March 2019	313	1
Variance since March 2018	N/A	



2018

2019

ACTIVITY



Adjusted Scheduled Activity (UDA)			
Month	2018	2019	
April	0	0	
May	0	0	
June	0	0	
July	0	0	
August	0	0	
September	0	0	
October	0	0	
November	0	107	
December	0	408	
January	0	643	
February	0	775	
March	0	852	
April	0	852	
May	0	852	
June	0	852	

QO/LETT						
	Quantity	Base Number	Contract	AT	Region	England
% of FP17s for the same patient ID Re-attending within 3 months - Children	0	198	0.0%	10.2%	12.3%	11.8%
% of FP17s for the same patient ID Re-attending within 3 months - Adults	3	179	1.7%	13.9%	15.9%	15.7%
% of FP17s for the same patient ID Re-attending between 3 & 9 months - Children	0	198	0.0%	61.4%	60.2%	58.9%
% of FP17s for the same patient ID Re-attending between 3 & 9 months - Adults	0	179	0.0%	54.9%	53.0%	50.8%
% of FP17s for Band 1 Urgent Courses	8	377	2.1%	8.3%	9.1%	9.1%
% of FP17s Relating to Free Repair or Replacements	0	377	0.0%	0.9%	1.0%	0.8%
% of FP17s Relating to Continuations	0	377	0.0%	0.9%	1.0%	0.9%
% of Patients satisfied with the dentistry they have received	0	0	N/A	92.1%	93.2%	92.5%
% of Patients satisfied with the time they had to wait for an appointment	0	0	N/A	86.9%	88.1%	87.0%

^{*} This is based on patients treated on this contract for their most recent course of treatment.



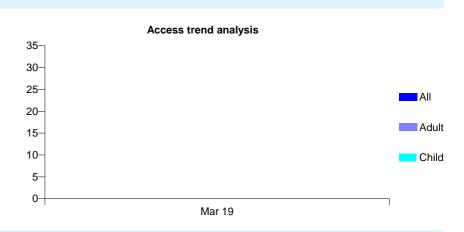
Q52 - Vital Signs At a Glance Contract Report for 100873/0000 - Year end March 2019

Name or company name	MR Z HUSSAIN
Contract type name	GDS Contract
Purpose of contract	General
Contract start date	01/10/2018
Contract end date	31/03/2019

18/19 Contracted general activity (UDA)	840
Carry forward general activity (UDA)	0
18/19 Contracted orthodontic activity (UOA)	0
Carry forward orthodontic activity (UOA)	0
Baseline contract value	£23,772.00

ACCESS*

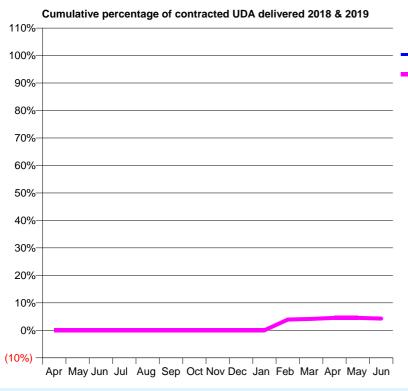
Patients seen in 24 months	Total	Change since previous quarter
Quarter ending March 2018	0	
Quarter ending June 2018	0	
Quarter ending September 2018	0	
Quarter ending December 2018	0	
Quarter ending March 2019	32	
Variance since March 2018	N/A	



2018

2019

ACTIVITY



	Adjusted Scheduled Activity	ty (UDA)
Month	2018	2019
April	0	0
May	0	0
June	0	0
July	0	0
August	0	0
September	0	0
October	0	0
November	0	0
December	0	0
January	0	0
February	0	33
March	0	35
April	0	38
May	0	38
June	0	36

	Quantity	Base Number	Contract	AT	Region	England
% of FP17s for the same patient ID Re-attending within 3 months - Children	0	31	0.0%	10.2%	12.3%	11.8%
% of FP17s for the same patient ID Re-attending within 3 months - Adults	0	0	N/A	13.9%	15.9%	15.7%
% of FP17s for the same patient ID Re-attending between 3 & 9 months - Children	0	31	0.0%	61.4%	60.2%	58.9%
% of FP17s for the same patient ID Re-attending between 3 & 9 months - Adults	0	0	N/A	54.9%	53.0%	50.8%
% of FP17s for Band 1 Urgent Courses	0	32	0.0%	8.3%	9.1%	9.1%
% of FP17s Relating to Free Repair or Replacements	0	32	0.0%	0.9%	1.0%	0.8%
% of FP17s Relating to Continuations	0	32	0.0%	0.9%	1.0%	0.9%
% of Patients satisfied with the dentistry they have received	0	0	N/A	92.1%	93.2%	92.5%
% of Patients satisfied with the time they had to wait for an appointment	0	0	N/A	86.9%	88.1%	87.0%

^{*} This is based on patients treated on this contract for their most recent course of treatment.



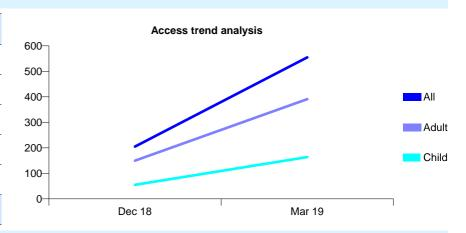
Q52 - Vital Signs At a Glance Contract Report for 100912/0000 - Year end March 2019

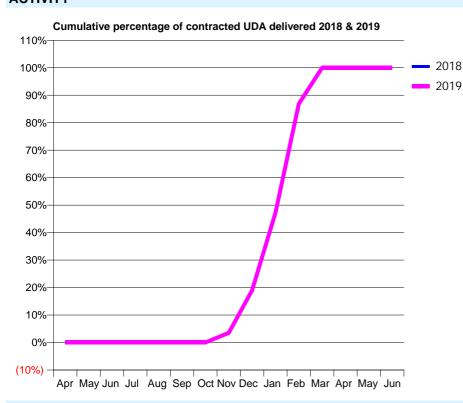
Name or company name	Glen Lea Dental Suite
Contract type name	GDS Contract
Purpose of contract	General
Contract start date	01/11/2018
Contract end date	31/03/2019

18/19 Contracted general activity (UDA)	1,182
Carry forward general activity (UDA)	0
18/19 Contracted orthodontic activity (UOA)	0
Carry forward orthodontic activity (UOA)	0
Baseline contract value	£33,450.60

ACCESS*

Patients seen in 24 months	Total	Change since previous quarter
Quarter ending March 2018	0	
Quarter ending June 2018	0	
Quarter ending September 2018	0	
Quarter ending December 2018	205	1
Quarter ending March 2019	555	1
Variance since March 2018	N/A	





Adjusted Scheduled Activity (UDA)			
Month	2018	2019	
April	0	0	
May	0	0	
June	0	0	
July	0	0	
August	0	0	
September	0	0	
October	0	0	
November	0	41	
December	0	224	
January	0	557	
February	0	1,027	
March	0	1,182	
April	0	1,182	
May	0	1,182	
June	0	1,182	

QUALITY						
	Quantity	Base Number	Contract	AT	Region	England
% of FP17s for the same patient ID Re-attending within 3 months - Children	1	173	0.6%	10.2%	12.3%	11.8%
% of FP17s for the same patient ID Re-attending within 3 months - Adults	15	447	3.4%	13.9%	15.9%	15.7%
% of FP17s for the same patient ID Re-attending between 3 & 9 months - Children	1	173	0.6%	61.4%	60.2%	58.9%
% of FP17s for the same patient ID Re-attending between 3 & 9 months - Adults	0	447	0.0%	54.9%	53.0%	50.8%
% of FP17s for Band 1 Urgent Courses	45	620	7.3%	8.3%	9.1%	9.1%
% of FP17s Relating to Free Repair or Replacements	1	620	0.2%	0.9%	1.0%	0.8%
% of FP17s Relating to Continuations	5	620	0.8%	0.9%	1.0%	0.9%
% of Patients satisfied with the dentistry they have received	0	0	N/A	92.1%	93.2%	92.5%
% of Patients satisfied with the time they had to wait for an appointment	0	0	N/A	86.9%	88.1%	87.0%

^{*} This is based on patients treated on this contract for their most recent course of treatment.



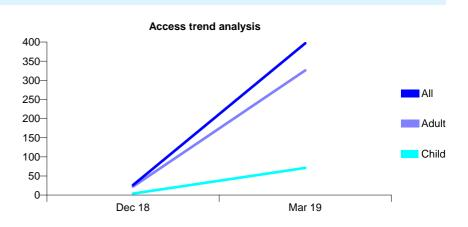
Q52 - Vital Signs At a Glance Contract Report for 100954/0000 - Year end March 2019

Name or company name	OASIS DENTAL CARE LTD
Contract type name	GDS Contract
Purpose of contract	General
Contract start date	01/09/2018
Contract end date	

18/19 Contracted general activity (UDA)	3,208
Carry forward general activity (UDA)	0
18/19 Contracted orthodontic activity (UOA)	0
Carry forward orthodontic activity (UOA)	0
Baseline contract value	£98,513.22

ACCESS*

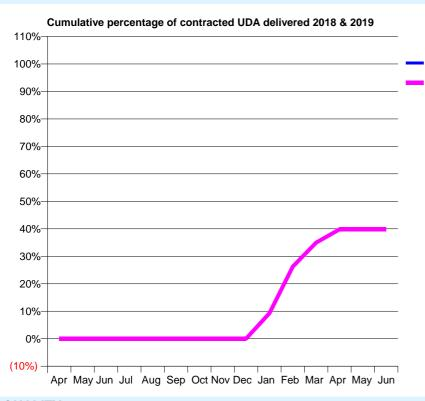
Patients seen in 24 months	Total	Change since previous quarter
Quarter ending March 2018	0	
Quarter ending June 2018	0	
Quarter ending September 2018	0	
Quarter ending December 2018	26	1
Quarter ending March 2019	397	1
Variance since March 2018	N/A	



2018

2019

ACTIVITY



	Adjusted Scheduled Activity (UDA)			
Month	2018	2019		
April	0	0		
May	0	0		
June	0	0		
July	0	0		
August	0	0		
September	0	0		
October	0	0		
November	0	0		
December	0	0		
January	0	298		
February	0	842		
March	0	1,121		
April	0	1,276		
May	0	1,276		
June	0	1,276		

	Quantity	Base Number	Contract	AT	Region	England
% of FP17s for the same patient ID Re-attending within 3 months - Children	1	74	1.4%	10.2%	12.3%	11.8%
% of FP17s for the same patient ID Re-attending within 3 months - Adults	17	351	4.8%	13.9%	15.9%	15.7%
% of FP17s for the same patient ID Re-attending between 3 & 9 months - Children	0	74	0.0%	61.4%	60.2%	58.9%
% of FP17s for the same patient ID Re-attending between 3 & 9 months - Adults	0	351	0.0%	54.9%	53.0%	50.8%
% of FP17s for Band 1 Urgent Courses	21	443	4.7%	8.3%	9.1%	9.1%
% of FP17s Relating to Free Repair or Replacements	3	443	0.7%	0.9%	1.0%	0.8%
% of FP17s Relating to Continuations	4	443	0.9%	0.9%	1.0%	0.9%
% of Patients satisfied with the dentistry they have received	1	1	N/A	92.1%	93.2%	92.5%
% of Patients satisfied with the time they had to wait for an appointment	1	1	N/A	86.9%	88.1%	87.0%

^{*} This is based on patients treated on this contract for their most recent course of treatment.



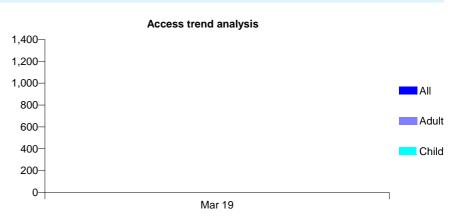
Q52 - Vital Signs At a Glance Contract Report for 100959/0000 - Year end March 2019

Name or company name	Outwood Dental Practice
Contract type name	GDS Contract
Purpose of contract	General
Contract start date	01/01/2019
Contract end date	

18/19 Contracted general activity (UDA)	2,799
Carry forward general activity (UDA)	0
18/19 Contracted orthodontic activity (UOA)	0
Carry forward orthodontic activity (UOA)	0
Baseline contract value	£80,549.65

ACCESS*

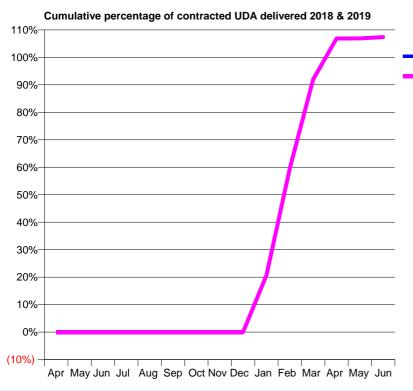
Patients seen in 24 months	Total	Change since previous quarter
Quarter ending March 2018	0	
Quarter ending June 2018	0	
Quarter ending September 2018	0	
Quarter ending December 2018	0	
Quarter ending March 2019	1,329	
Variance since March 2018	N/A	



2018

2019

ACTIVITY



	Adjusted Scheduled Activity (UDA)				
Month	:	2018	2019		
April		0	0		
May		0	0		
June		0	0		
July		0	0		
August		0	0		
September		0	0		
October		0	0		
November		0	0		
December		0	0		
January		0	579		
February		0	1,668		
March		0	2,574		
April		0	2,990		
May		0	2,992		
June		0	3,005		

QUALITY

	Quantity	Base Number	Contract	AT	Region	England
% of FP17s for the same patient ID Re-attending within 3 months - Children	18	837	2.2%	10.2%	12.3%	11.8%
% of FP17s for the same patient ID Re-attending within 3 months - Adults	28	434	6.5%	13.9%	15.9%	15.7%
% of FP17s for the same patient ID Re-attending between 3 & 9 months - Children	0	837	0.0%	61.4%	60.2%	58.9%
% of FP17s for the same patient ID Re-attending between 3 & 9 months - Adults	0	434	0.0%	54.9%	53.0%	50.8%
% of FP17s for Band 1 Urgent Courses	110	1,469	7.5%	8.3%	9.1%	9.1%
% of FP17s Relating to Free Repair or Replacements	0	1,469	0.0%	0.9%	1.0%	0.8%
% of FP17s Relating to Continuations	1	1,469	0.1%	0.9%	1.0%	0.9%
% of Patients satisfied with the dentistry they have received	1	1	N/A	92.1%	93.2%	92.5%
% of Patients satisfied with the time they had to wait for an appointment	1	1	N/A	86.9%	88.1%	87.0%

^{*} This is based on patients treated on this contract for their most recent course of treatment.

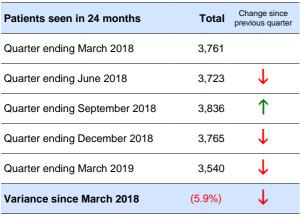


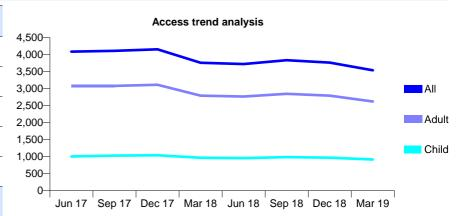
Q52 - Vital Signs At a Glance Contract Report for 101281/0009 - Year end March 2019

Name or company name	OASIS DENTAL CARE LTD
Contract type name	GDS Contract
Purpose of contract	General
Contract start date	01/04/2006
Contract end date	

18/19 Contracted general activity (UDA)	15,000
Carry forward general activity (UDA)	0
18/19 Contracted orthodontic activity (UOA)	0
Carry forward orthodontic activity (UOA)	0
Baseline contract value	£363,731.26

ACCESS*

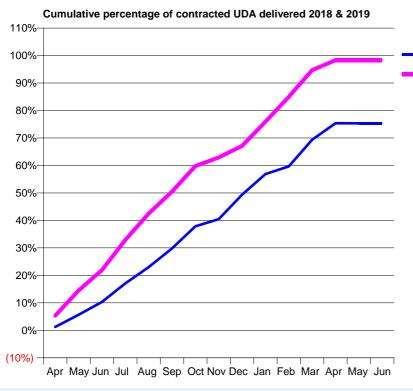




2018

2019

ACTIVITY



Adjusted Scheduled Activity (UDA				
Month	2018	2019		
April	188	802		
May	849	2,177		
June	1,548	3,289		
July	2,564	4,934		
August	3,451	6,374		
September	4,472	7,574		
October	5,677	8,967		
November	6,068	9,439		
December	7,401	10,065		
January	8,532	11,386		
February	8,949	12,751		
March	10,403	14,206		
April	11,305	14,744		
May	11,302	14,744		
June	11,302	14,744		

	Quantity	Base Number	Contract	AT	Region	England
% of FP17s for the same patient ID Re-attending within 3 months - Children	82	1,307	6.3%	10.2%	12.3%	11.8%
% of FP17s for the same patient ID Re-attending within 3 months - Adults	329	3,660	9.0%	13.9%	15.9%	15.7%
% of FP17s for the same patient ID Re-attending between 3 & 9 months - Children	693	1,307	53.0%	61.4%	60.2%	58.9%
% of FP17s for the same patient ID Re-attending between 3 & 9 months - Adults	1,945	3,660	53.1%	54.9%	53.0%	50.8%
% of FP17s for Band 1 Urgent Courses	140	4,877	2.9%	8.3%	9.1%	9.1%
% of FP17s Relating to Free Repair or Replacements	101	4,877	2.1%	0.9%	1.0%	0.8%
% of FP17s Relating to Continuations	101	4,877	2.1%	0.9%	1.0%	0.9%
% of Patients satisfied with the dentistry they have received	0	1	N/A	92.1%	93.2%	92.5%
% of Patients satisfied with the time they had to wait for an appointment	1	1	N/A	86.9%	88.1%	87.0%

^{*} This is based on patients treated on this contract for their most recent course of treatment.

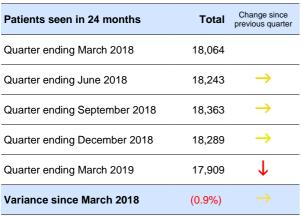


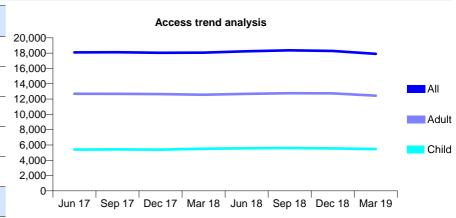
Q52 - Vital Signs At a Glance Contract Report for 101281/0012 - Year end March 2019

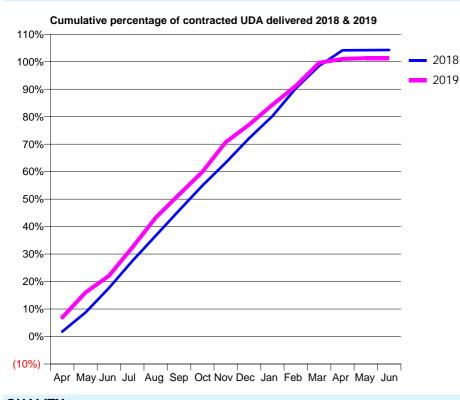
Name or company name	OASIS DENTAL CARE LTD
Contract type name	GDS Contract
Purpose of contract	General
Contract start date	01/04/2006
Contract and date	

18/19 Contracted general activity (UDA)	49,069
Carry forward general activity (UDA)	-984
18/19 Contracted orthodontic activity (UOA)	0
Carry forward orthodontic activity (UOA)	0
Baseline contract value	£1,437,680.02

ACCESS*







Adjusted Scheduled Act	ivity (UDA)
2018	2019
890	3,409
4,317	7,878
8,685	10,838
13,532	15,898
18,057	21,224
22,575	25,345
27,028	29,407
31,148	34,704
35,499	37,815
39,480	41,397
44,464	44,742
48,468	48,879
51,272	49,568
51,296	49,706
51,320	49,703
	2018 890 4,317 8,685 13,532 18,057 22,575 27,028 31,148 35,499 39,480 44,464 48,468 51,272 51,296

QUALITY						
	Quantity	Base Number	Contract	AT	Region	England
% of FP17s for the same patient ID Re-attending within 3 months - Children	790	9,459	8.4%	10.2%	12.3%	11.8%
% of FP17s for the same patient ID Re-attending within 3 months - Adults	2,345	18,927	12.4%	13.9%	15.9%	15.7%
% of FP17s for the same patient ID Re-attending between 3 & 9 months - Children	6,362	9,459	67.3%	61.4%	60.2%	58.9%
% of FP17s for the same patient ID Re-attending between 3 & 9 months - Adults	11,685	18,927	61.7%	54.9%	53.0%	50.8%
% of FP17s for Band 1 Urgent Courses	1,625	26,880	6.0%	8.3%	9.1%	9.1%
% of FP17s Relating to Free Repair or Replacements	148	26,880	0.6%	0.9%	1.0%	0.8%
% of FP17s Relating to Continuations	84	26,880	0.3%	0.9%	1.0%	0.9%
% of Patients satisfied with the dentistry they have received	1	2	N/A	92.1%	93.2%	92.5%
% of Patients satisfied with the time they had to wait for an appointment	1	2	N/A	86.9%	88.1%	87.0%

^{*} This is based on patients treated on this contract for their most recent course of treatment.



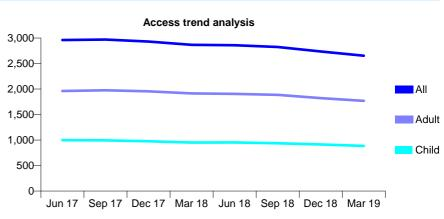
Q52 - Vital Signs At a Glance Contract Report for 101281/0013 - Year end March 2019

Name or company name	OASIS DENTAL CARE LTD
Contract type name	GDS Contract
Purpose of contract	General
Contract start date	01/04/2006
Contract end date	

18/19 Contracted general activity (UDA)	8,210
Carry forward general activity (UDA)	0
18/19 Contracted orthodontic activity (UOA)	0
Carry forward orthodontic activity (UOA)	0
Baseline contract value	£228,732.78

ACCESS*

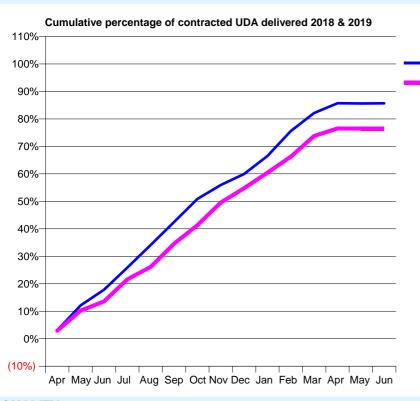




2018

2019

ACTIVITY



	Adjusted Scheduled Activi	ty (UDA)
Month	2018	2019
April	252	240
May	994	839
June	1,463	1,112
July	2,125	1,774
August	2,799	2,147
September	3,485	2,839
October	4,178	3,392
November	4,592	4,067
December	4,922	4,495
January	5,459	4,961
February	6,205	5,439
March	6,743	6,058
April	7,036	6,284
May	7,028	6,278
June	7,031	6,278

QUALITY

	Quantity	Base Number	Contract	AT	Region	England
% of FP17s for the same patient ID Re-attending within 3 months - Children	56	1,503	3.7%	10.2%	12.3%	11.8%
% of FP17s for the same patient ID Re-attending within 3 months - Adults	187	2,480	7.5%	13.9%	15.9%	15.7%
% of FP17s for the same patient ID Re-attending between 3 & 9 months - Children	1,113	1,503	74.1%	61.4%	60.2%	58.9%
% of FP17s for the same patient ID Re-attending between 3 & 9 months - Adults	1,690	2,480	68.1%	54.9%	53.0%	50.8%
% of FP17s for Band 1 Urgent Courses	141	3,902	3.6%	8.3%	9.1%	9.1%
% of FP17s Relating to Free Repair or Replacements	16	3,902	0.4%	0.9%	1.0%	0.8%
% of FP17s Relating to Continuations	2	3,902	0.1%	0.9%	1.0%	0.9%
% of Patients satisfied with the dentistry they have received	0	0	N/A	92.1%	93.2%	92.5%
% of Patients satisfied with the time they had to wait for an appointment	0	0	N/A	86.9%	88.1%	87.0%

^{*} This is based on patients treated on this contract for their most recent course of treatment.

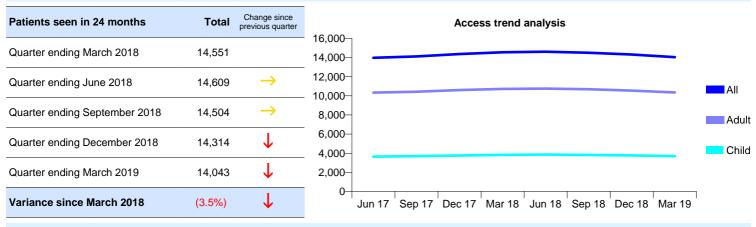


Q52 - Vital Signs At a Glance Contract Report for 101281/0016 - Year end March 2019

Name or company name	OASIS DENTAL CARE LTD
Contract type name	PDS Contract
Purpose of contract	General
Contract start date	01/04/2006
Contract end date	31/03/2021

18/19 Contracted general activity (UDA)	44,534
Carry forward general activity (UDA)	0
18/19 Contracted orthodontic activity (UOA)	0
Carry forward orthodontic activity (UOA)	0
Baseline contract value	£1,290,516.90

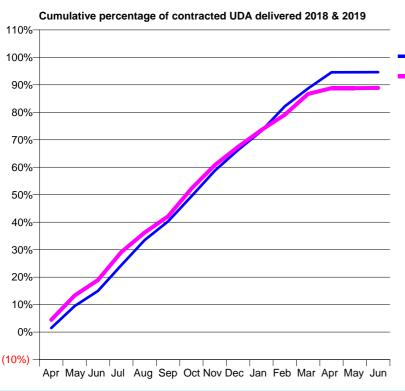
ACCESS*



2018

2019

ACTIVITY



	Adjusted Scheduled Ac	tivity (UDA)
Month	2018	2019
April	680	1,995
May	4,219	5,942
June	6,675	8,434
July	10,857	12,978
August	14,918	16,143
September	17,935	18,754
October	21,998	23,252
November	26,157	27,065
December	29,510	30,027
January	32,598	32,750
February	36,600	35,239
March	39,491	38,595
April	42,114	39,536
May	42,120	39,540
June	42,135	39,572

QO/LETT 1						
	Quantity	Base Number	Contract	AT	Region	England
% of FP17s for the same patient ID Re-attending within 3 months - Children	490	6,216	7.9%	10.2%	12.3%	11.8%
% of FP17s for the same patient ID Re-attending within 3 months - Adults	2,242	16,680	13.4%	13.9%	15.9%	15.7%
% of FP17s for the same patient ID Re-attending between 3 & 9 months - Children	4,179	6,216	67.2%	61.4%	60.2%	58.9%
% of FP17s for the same patient ID Re-attending between 3 & 9 months - Adults	11,023	16,680	66.1%	54.9%	53.0%	50.8%
% of FP17s for Band 1 Urgent Courses	1,104	22,239	5.0%	8.3%	9.1%	9.1%
% of FP17s Relating to Free Repair or Replacements	209	22,239	0.9%	0.9%	1.0%	0.8%
% of FP17s Relating to Continuations	277	22,239	1.2%	0.9%	1.0%	0.9%
% of Patients satisfied with the dentistry they have received	4	4	N/A	92.1%	93.2%	92.5%
% of Patients satisfied with the time they had to wait for an appointment	3	4	N/A	86.9%	88.1%	87.0%

^{*} This is based on patients treated on this contract for their most recent course of treatment.

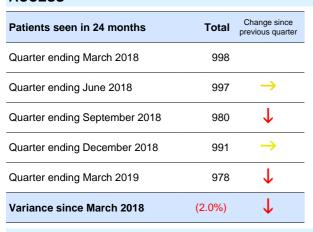


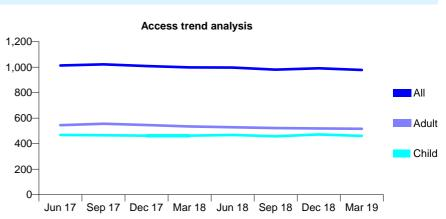
Q52 - Vital Signs At a Glance Contract Report for 101281/0024 - Year end March 2019

Name or company name	OASIS DENTAL CARE LTD
Contract type name	GDS Contract
Purpose of contract	General
Contract start date	01/04/2006
Contract end date	

18/19 Contracted general activity (UDA)	2,579
Carry forward general activity (UDA)	46
18/19 Contracted orthodontic activity (UOA)	0
Carry forward orthodontic activity (UOA)	0
Baseline contract value	£64,289.50

ACCESS*

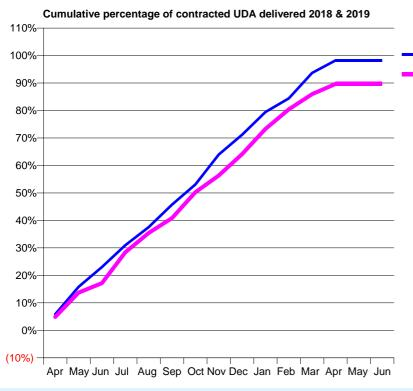




2018

2019

ACTIVITY



Adjusted Scheduled Activity (UDA)				
Month	2018	2019		
April	151	126		
May	408	355		
June	593	443		
July	799	732		
August	968	914		
September	1,180	1,054		
October	1,369	1,296		
November	1,649	1,453		
December	1,836	1,654		
January	2,049	1,890		
February	2,177	2,074		
March	2,415	2,216		
April	2,533	2,312		
May	2,533	2,312		
June	2,533	2,312		

	Quantity	Base Number	Contract	AT	Region	England
% of FP17s for the same patient ID Re-attending within 3 months - Children	32	795	4.0%	10.2%	12.3%	11.8%
% of FP17s for the same patient ID Re-attending within 3 months - Adults	76	799	9.5%	13.9%	15.9%	15.7%
% of FP17s for the same patient ID Re-attending between 3 & 9 months - Children	616	795	77.5%	61.4%	60.2%	58.9%
% of FP17s for the same patient ID Re-attending between 3 & 9 months - Adults	575	799	72.0%	54.9%	53.0%	50.8%
% of FP17s for Band 1 Urgent Courses	52	1,595	3.3%	8.3%	9.1%	9.1%
% of FP17s Relating to Free Repair or Replacements	6	1,595	0.4%	0.9%	1.0%	0.8%
% of FP17s Relating to Continuations	2	1,595	0.1%	0.9%	1.0%	0.9%
% of Patients satisfied with the dentistry they have received	0	0	N/A	92.1%	93.2%	92.5%
% of Patients satisfied with the time they had to wait for an appointment	0	0	N/A	86.9%	88.1%	87.0%

^{*} This is based on patients treated on this contract for their most recent course of treatment.

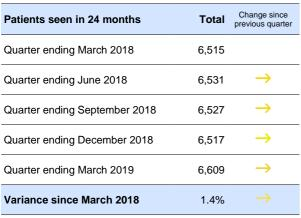


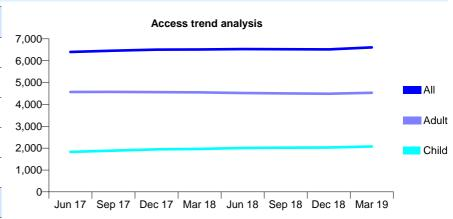
Q52 - Vital Signs At a Glance Contract Report for 101281/0030 - Year end March 2019

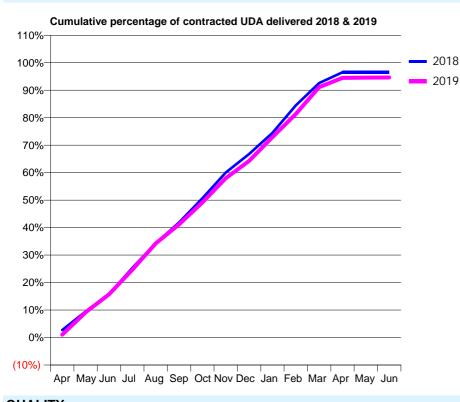
Name or company name	OASIS DENTAL CARE LTD
Contract type name	GDS Contract
Purpose of contract	General
Contract start date	01/04/2006
Contract end date	

18/19 Contracted general activity (UDA)	20,500
Carry forward general activity (UDA)	711
18/19 Contracted orthodontic activity (UOA)	0
Carry forward orthodontic activity (UOA)	0
Baseline contract value	£603,204.14

ACCESS*







	Adjusted Scheduled Activ	vity (UDA)
Month	2018	2019
April	558	211
May	1,942	1,884
June	3,228	3,215
July	5,191	5,053
August	7,030	7,018
September	8,572	8,433
October	10,385	10,077
November	12,308	11,882
December	13,688	13,171
January	15,268	14,953
February	17,312	16,677
March	18,983	18,676
April	19,787	19,368
May	19,787	19,389
June	19,789	19,398

QUALITY						
	Quantity	Base Number	Contract	AT	Region	England
% of FP17s for the same patient ID Re-attending within 3 months - Children	271	3,600	7.5%	10.2%	12.3%	11.8%
% of FP17s for the same patient ID Re-attending within 3 months - Adults	1,015	7,883	12.9%	13.9%	15.9%	15.7%
% of FP17s for the same patient ID Re-attending between 3 & 9 months - Children	2,491	3,600	69.2%	61.4%	60.2%	58.9%
% of FP17s for the same patient ID Re-attending between 3 & 9 months - Adults	5,589	7,883	70.9%	54.9%	53.0%	50.8%
% of FP17s for Band 1 Urgent Courses	483	11,448	4.2%	8.3%	9.1%	9.1%
% of FP17s Relating to Free Repair or Replacements	54	11,448	0.5%	0.9%	1.0%	0.8%
% of FP17s Relating to Continuations	67	11,448	0.6%	0.9%	1.0%	0.9%
% of Patients satisfied with the dentistry they have received	0	0	N/A	92.1%	93.2%	92.5%
% of Patients satisfied with the time they had to wait for an appointment	0	0	N/A	86.9%	88.1%	87.0%

^{*} This is based on patients treated on this contract for their most recent course of treatment.



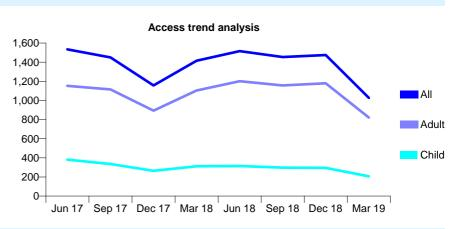
Q52 - Vital Signs At a Glance Contract Report for 101281/0184 - Year end March 2019

OASIS DENTAL CARE LTD
PDS Contract
General
22/09/2008
31/08/2018

18/19 Contracted general activity (UDA)	2,292
Carry forward general activity (UDA)	-58
18/19 Contracted orthodontic activity (UOA)	0
Carry forward orthodontic activity (UOA)	0
Baseline contract value	£73,683.74

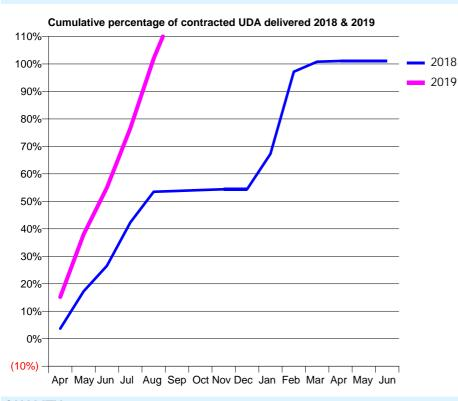
ACCESS*

Patients seen in 24 months	Total	Change since previous quarter
Quarter ending March 2018	1,415	
Quarter ending June 2018	1,515	1
Quarter ending September 2018	1,454	1
Quarter ending December 2018	1,474	\rightarrow
Quarter ending March 2019	1,027	1
Variance since March 2018	(27.4%)	1



2018

ACTIVITY



2018 202 950	2019 349 871
950	
	871
1 460	
1,460	1,261
2,327	1,755
2,941	2,337
2,958	2,804
2,976	3,277
2,991	3,763
2,991	4,155
3,700	4,204
5,344	4,203
5,545	4,203
5,558	4,203
5,558	4,203
5,558	4,203
	2,941 2,958 2,976 2,991 2,991 3,700 5,344 5,545 5,558 5,558

QUALITY

	Quantity	Base Number	Contract	AT	Region	England
% of FP17s for the same patient ID Re-attending within 3 months - Children	14	266	5.3%	10.2%	12.3%	11.8%
% of FP17s for the same patient ID Re-attending within 3 months - Adults	135	1,297	10.4%	13.9%	15.9%	15.7%
% of FP17s for the same patient ID Re-attending between 3 & 9 months - Children	78	266	29.3%	61.4%	60.2%	58.9%
% of FP17s for the same patient ID Re-attending between 3 & 9 months - Adults	452	1,297	34.8%	54.9%	53.0%	50.8%
% of FP17s for Band 1 Urgent Courses	107	1,561	6.9%	8.3%	9.1%	9.1%
% of FP17s Relating to Free Repair or Replacements	11	1,561	0.7%	0.9%	1.0%	0.8%
% of FP17s Relating to Continuations	24	1,561	1.5%	0.9%	1.0%	0.9%
% of Patients satisfied with the dentistry they have received	0	0	N/A	92.1%	93.2%	92.5%
% of Patients satisfied with the time they had to wait for an appointment	0	0	N/A	86.9%	88.1%	87.0%

^{*} This is based on patients treated on this contract for their most recent course of treatment.

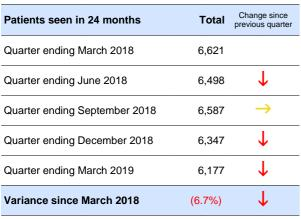


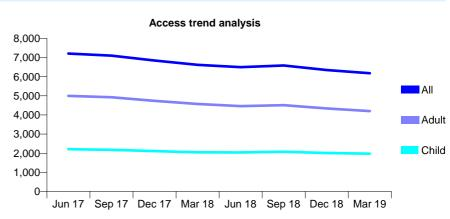
Q52 - Vital Signs At a Glance Contract Report for 101338/0051 - Year end March 2019

Name or company name	Whitecross Dental Care Limited
Contract type name	GDS Contract
Purpose of contract	General
Contract start date	02/07/2007
Contract end date	

18/19 Contracted general activity (UDA)	22,200
Carry forward general activity (UDA)	0
18/19 Contracted orthodontic activity (UOA)	0
Carry forward orthodontic activity (UOA)	0
Baseline contract value	£611,258.00

ACCESS*

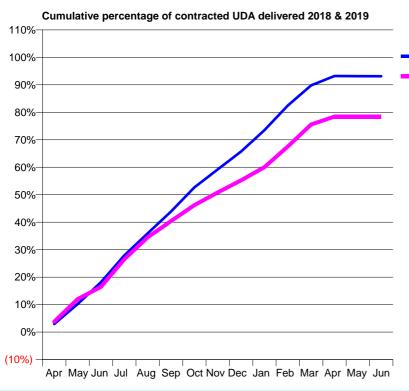




2018

2019

ACTIVITY



	Adjusted Scheduled Activ	rity (UDA)
Month	2018	2019
April	653	841
May	2,266	2,670
June	4,031	3,654
July	6,201	5,888
August	7,979	7,660
September	9,736	8,970
October	11,693	10,260
November	13,150	11,285
December	14,590	12,258
January	16,316	13,325
February	18,309	14,997
March	19,937	16,774
April	20,689	17,415
May	20,680	17,415
June	20,676	17,412

QUALITY

QO/LETT 1						
	Quantity	Base Number	Contract	AT	Region	England
% of FP17s for the same patient ID Re-attending within 3 months - Children	157	2,411	6.5%	10.2%	12.3%	11.8%
% of FP17s for the same patient ID Re-attending within 3 months - Adults	511	4,823	10.6%	13.9%	15.9%	15.7%
% of FP17s for the same patient ID Re-attending between 3 & 9 months - Children	1,134	2,411	47.0%	61.4%	60.2%	58.9%
% of FP17s for the same patient ID Re-attending between 3 & 9 months - Adults	2,434	4,823	50.5%	54.9%	53.0%	50.8%
% of FP17s for Band 1 Urgent Courses	620	7,258	8.5%	8.3%	9.1%	9.1%
% of FP17s Relating to Free Repair or Replacements	37	7,258	0.5%	0.9%	1.0%	0.8%
% of FP17s Relating to Continuations	67	7,258	0.9%	0.9%	1.0%	0.9%
% of Patients satisfied with the dentistry they have received	2	2	N/A	92.1%	93.2%	92.5%
% of Patients satisfied with the time they had to wait for an appointment	1	2	N/A	86.9%	88.1%	87.0%

^{*} This is based on patients treated on this contract for their most recent course of treatment.



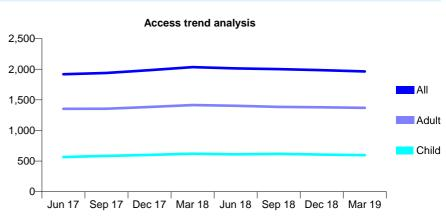
Q52 - Vital Signs At a Glance Contract Report for 101338/0052 - Year end March 2019

Name or company name	Whitecross Dental Care Limited	
Contract type name	GDS Contract	
Purpose of contract	General	
Contract start date	02/07/2007	
Contract end date		

18/19 Contracted general activity (UDA)	7,500
Carry forward general activity (UDA)	-18
18/19 Contracted orthodontic activity (UOA)	0
Carry forward orthodontic activity (UOA)	0
Baseline contract value	£206,506.08

ACCESS*

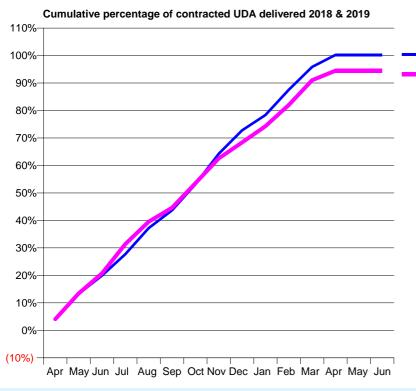




2018

2019

ACTIVITY



	Adjusted Scheduled Acti	vity (UDA)
Month	2018	2019
April	300	305
May	995	1,005
June	1,493	1,555
July	2,080	2,355
August	2,790	2,966
September	3,275	3,346
October	3,985	4,015
November	4,819	4,693
December	5,457	5,128
January	5,877	5,571
February	6,565	6,152
March	7,190	6,827
April	7,518	7,086
May	7,518	7,086
June	7,518	7,086

	Quantity	Base Number	Contract	AT	Region	England
% of FP17s for the same patient ID Re-attending within 3 months - Children	55	974	5.6%	10.2%	12.3%	11.8%
% of FP17s for the same patient ID Re-attending within 3 months - Adults	196	2,009	9.8%	13.9%	15.9%	15.7%
% of FP17s for the same patient ID Re-attending between 3 & 9 months - Children	644	974	66.1%	61.4%	60.2%	58.9%
% of FP17s for the same patient ID Re-attending between 3 & 9 months - Adults	1,289	2,009	64.2%	54.9%	53.0%	50.8%
% of FP17s for Band 1 Urgent Courses	114	2,969	3.8%	8.3%	9.1%	9.1%
% of FP17s Relating to Free Repair or Replacements	2	2,969	0.1%	0.9%	1.0%	0.8%
% of FP17s Relating to Continuations	14	2,969	0.5%	0.9%	1.0%	0.9%
% of Patients satisfied with the dentistry they have received	0	0	N/A	92.1%	93.2%	92.5%
% of Patients satisfied with the time they had to wait for an appointment	0	0	N/A	86.9%	88.1%	87.0%

^{*} This is based on patients treated on this contract for their most recent course of treatment.

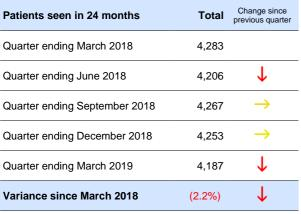


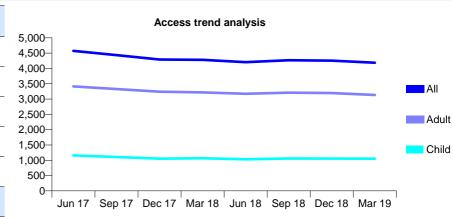
Q52 - Vital Signs At a Glance Contract Report for 101338/0053 - Year end March 2019

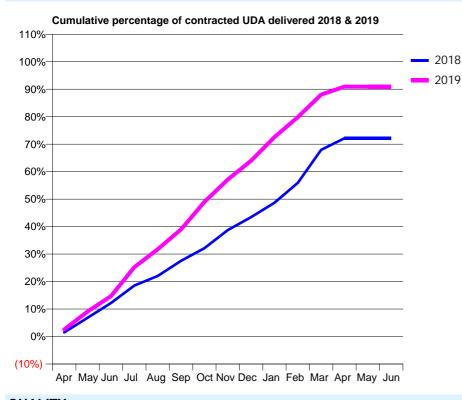
Name or company name	Whitecross Dental Care Limited
Contract type name	GDS Contract
Purpose of contract	General
Contract start date	02/07/2007
Contract end date	

18/19 Contracted general activity (UDA)	15,300
Carry forward general activity (UDA)	0
18/19 Contracted orthodontic activity (UOA)	0
Carry forward orthodontic activity (UOA)	0
Baseline contract value	£426,021.83

ACCESS*







	Adjusted Scheduled Acti	vity (UDA)
Month	2018	2019
April	231	394
May	1,045	1,395
June	1,865	2,248
July	2,839	3,862
August	3,371	4,858
September	4,212	5,964
October	4,917	7,491
November	5,922	8,740
December	6,647	9,788
January	7,450	11,103
February	8,558	12,218
March	10,395	13,470
April	11,040	13,914
May	11,039	13,912
June	11,038	13,911

QUALITY						
	Quantity	Base Number	Contract	AT	Region	England
% of FP17s for the same patient ID Re-attending within 3 months - Children	113	1,566	7.2%	10.2%	12.3%	11.8%
% of FP17s for the same patient ID Re-attending within 3 months - Adults	524	4,419	11.9%	13.9%	15.9%	15.7%
% of FP17s for the same patient ID Re-attending between 3 & 9 months - Children	826	1,566	52.7%	61.4%	60.2%	58.9%
% of FP17s for the same patient ID Re-attending between 3 & 9 months - Adults	2,401	4,419	54.3%	54.9%	53.0%	50.8%
% of FP17s for Band 1 Urgent Courses	350	5,970	5.9%	8.3%	9.1%	9.1%
% of FP17s Relating to Free Repair or Replacements	36	5,970	0.6%	0.9%	1.0%	0.8%
% of FP17s Relating to Continuations	102	5,970	1.7%	0.9%	1.0%	0.9%
% of Patients satisfied with the dentistry they have received	0	0	N/A	92.1%	93.2%	92.5%
% of Patients satisfied with the time they had to wait for an appointment	0	0	N/A	86.9%	88.1%	87.0%

^{*} This is based on patients treated on this contract for their most recent course of treatment.

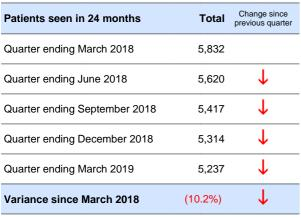


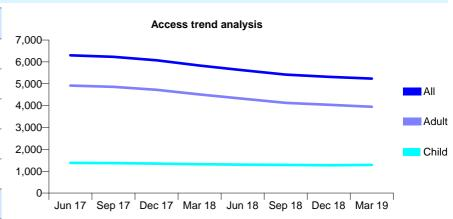
Q52 - Vital Signs At a Glance Contract Report for 101338/0054 - Year end March 2019

Name or company name	Whitecross Dental Care Limited	
Contract type name	GDS Contract	
Purpose of contract	General	
Contract start date	02/07/2007	
Contract end date		

18/19 Contracted general activity (UDA)	20,000
Carry forward general activity (UDA)	0
18/19 Contracted orthodontic activity (UOA)	0
Carry forward orthodontic activity (UOA)	0
Baseline contract value	£550,682.88

ACCESS*

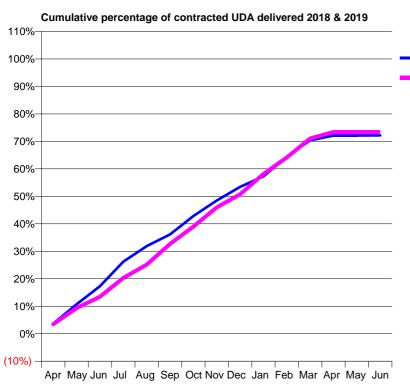




2018

2019

ACTIVITY



	Adjusted Scheduled Activity (UDA)				
Month	2018	2019			
April	730	699			
May	2,150	1,868			
June	3,457	2,697			
July	5,244	4,058			
August	6,375	5,028			
September	7,226	6,535			
October	8,563	7,799			
November	9,696	9,194			
December	10,684	10,147			
January	11,457	11,622			
February	12,876	12,831			
March	14,079	14,208			
April	14,427	14,680			
May	14,428	14,679			
June	14,436	14,681			

QUALITY

QO/LETT						
	Quantity	Base Number	Contract	AT	Region	England
% of FP17s for the same patient ID Re-attending within 3 months - Children	100	1,840	5.4%	10.2%	12.3%	11.8%
% of FP17s for the same patient ID Re-attending within 3 months - Adults	639	5,169	12.4%	13.9%	15.9%	15.7%
% of FP17s for the same patient ID Re-attending between 3 & 9 months - Children	1,031	1,840	56.0%	61.4%	60.2%	58.9%
% of FP17s for the same patient ID Re-attending between 3 & 9 months - Adults	2,655	5,169	51.4%	54.9%	53.0%	50.8%
% of FP17s for Band 1 Urgent Courses	397	7,055	5.6%	8.3%	9.1%	9.1%
% of FP17s Relating to Free Repair or Replacements	51	7,055	0.7%	0.9%	1.0%	0.8%
% of FP17s Relating to Continuations	111	7,055	1.6%	0.9%	1.0%	0.9%
% of Patients satisfied with the dentistry they have received	0	0	N/A	92.1%	93.2%	92.5%
% of Patients satisfied with the time they had to wait for an appointment	0	0	N/A	86.9%	88.1%	87.0%

^{*} This is based on patients treated on this contract for their most recent course of treatment.

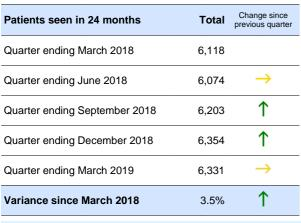


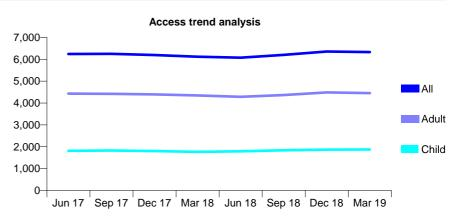
Q52 - Vital Signs At a Glance Contract Report for 101338/0055 - Year end March 2019

Name or company name	Whitecross Dental Care Limited
Contract type name	GDS Contract
Purpose of contract	General
Contract start date	02/07/2007
Contract end date	

18/19 Contracted general activity (UDA)	19,000
Carry forward general activity (UDA)	0
18/19 Contracted orthodontic activity (UOA)	0
Carry forward orthodontic activity (UOA)	0
Baseline contract value	£523,148.73

ACCESS*

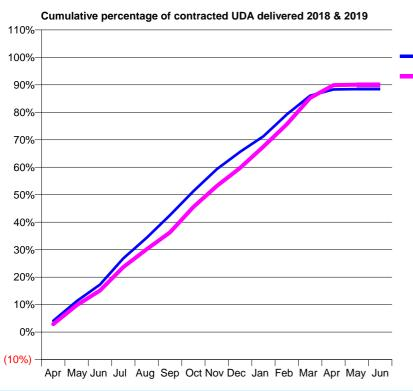




2018

2019

ACTIVITY



Adjusted Scheduled Activity (UDA					
Month	2018	2019			
April	788	550			
May	2,143	1,856			
June	3,285	2,873			
July	5,102	4,497			
August	6,526	5,729			
September	8,091	6,897			
October	9,742	8,654			
November	11,261	10,099			
December	12,464	11,351			
January	13,546	12,830			
February	15,051	14,372			
March	16,346	16,194			
April	16,779	17,081			
May	16,806	17,108			
June	16,806	17,110			

46.1						
	Quantity	Base Number	Contract	AT	Region	England
% of FP17s for the same patient ID Re-attending within 3 months - Children	131	2,489	5.3%	10.2%	12.3%	11.8%
% of FP17s for the same patient ID Re-attending within 3 months - Adults	594	5,523	10.8%	13.9%	15.9%	15.7%
% of FP17s for the same patient ID Re-attending between 3 & 9 months - Children	1,268	2,489	50.9%	61.4%	60.2%	58.9%
% of FP17s for the same patient ID Re-attending between 3 & 9 months - Adults	2,644	5,523	47.9%	54.9%	53.0%	50.8%
% of FP17s for Band 1 Urgent Courses	541	8,148	6.6%	8.3%	9.1%	9.1%
% of FP17s Relating to Free Repair or Replacements	51	8,148	0.6%	0.9%	1.0%	0.8%
% of FP17s Relating to Continuations	56	8,148	0.7%	0.9%	1.0%	0.9%
% of Patients satisfied with the dentistry they have received	4	4	N/A	92.1%	93.2%	92.5%
% of Patients satisfied with the time they had to wait for an appointment	4	4	N/A	86.9%	88.1%	87.0%

^{*} This is based on patients treated on this contract for their most recent course of treatment.

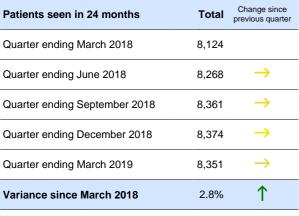


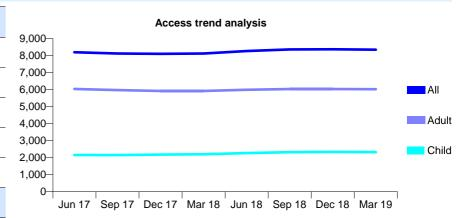
Q52 - Vital Signs At a Glance Contract Report for 101338/0056 - Year end March 2019

Name or company name	Whitecross Dental Care Limited
Contract type name	GDS Contract
Purpose of contract	General
Contract start date	02/07/2007
Contract end date	

18/19 Contracted general activity (UDA)	25,300
Carry forward general activity (UDA)	0
18/19 Contracted orthodontic activity (UOA)	0
Carry forward orthodontic activity (UOA)	0
Baseline contract value	£696,613.83

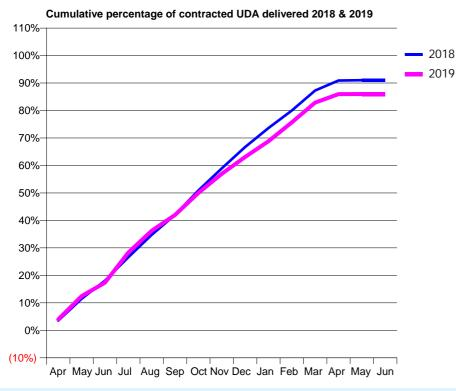
ACCESS*





2019

ACTIVITY



	Adjusted Scheduled Activ	ity (UDA)
Month	2018	2019
April	896	1,012
May	2,906	3,153
June	4,563	4,389
July	6,734	7,155
August	8,795	9,169
September	10,623	10,618
October	12,880	12,649
November	14,907	14,407
December	16,868	15,952
January	18,624	17,408
February	20,241	19,149
March	22,083	20,962
April	23,003	21,748
May	23,028	21,757
June	23,028	21,756

	Quantity	Base Number	Contract	AT	Region	England
% of FP17s for the same patient ID Re-attending within 3 months - Children	153	2,773	5.5%	10.2%	12.3%	11.8%
% of FP17s for the same patient ID Re-attending within 3 months - Adults	665	7,046	9.4%	13.9%	15.9%	15.7%
% of FP17s for the same patient ID Re-attending between 3 & 9 months - Children	1,394	2,773	50.3%	61.4%	60.2%	58.9%
% of FP17s for the same patient ID Re-attending between 3 & 9 months - Adults	3,438	7,046	48.8%	54.9%	53.0%	50.8%
% of FP17s for Band 1 Urgent Courses	361	9,723	3.7%	8.3%	9.1%	9.1%
% of FP17s Relating to Free Repair or Replacements	76	9,723	0.8%	0.9%	1.0%	0.8%
% of FP17s Relating to Continuations	160	9,723	1.6%	0.9%	1.0%	0.9%
% of Patients satisfied with the dentistry they have received	5	5	N/A	92.1%	93.2%	92.5%
% of Patients satisfied with the time they had to wait for an appointment	4	5	N/A	86.9%	88.1%	87.0%

^{*} This is based on patients treated on this contract for their most recent course of treatment.

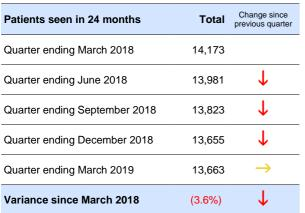


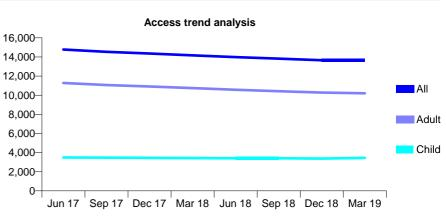
Q52 - Vital Signs At a Glance Contract Report for 101338/0067 - Year end March 2019

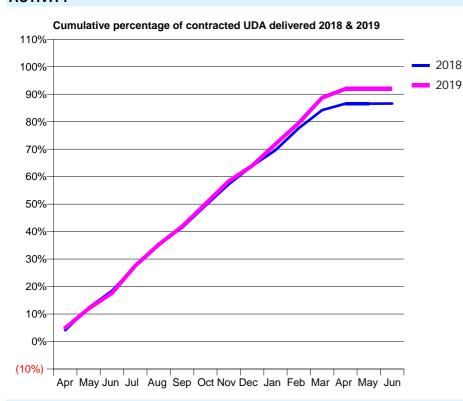
Name or company name	Whitecross Dental Care Limited
Contract type name	GDS Contract
Purpose of contract	General
Contract start date	01/07/2008
Contract end date	

18/19 Contracted general activity (UDA)	40,509
Carry forward general activity (UDA)	0
18/19 Contracted orthodontic activity (UOA)	0
Carry forward orthodontic activity (UOA)	0
Baseline contract value	£1,115,380.63

ACCESS*







	Adjusted Scheduled Act	ivity (UDA)
Month	2018	2019
April	1,658	1,996
May	4,986	4,861
June	7,479	7,140
July	11,076	11,184
August	14,394	14,275
September	16,755	16,955
October	20,012	20,278
November	23,187	23,636
December	25,879	25,897
January	28,202	29,106
February	31,457	32,228
March	34,110	35,930
April	35,073	37,253
May	35,071	37,252
June	35,076	37,254

QUALITY						
	Quantity	Base Number	Contract	AT	Region	England
% of FP17s for the same patient ID Re-attending within 3 months - Children	227	5,348	4.2%	10.2%	12.3%	11.8%
% of FP17s for the same patient ID Re-attending within 3 months - Adults	1,491	15,404	9.7%	13.9%	15.9%	15.7%
% of FP17s for the same patient ID Re-attending between 3 & 9 months - Children	3,336	5,348	62.4%	61.4%	60.2%	58.9%
% of FP17s for the same patient ID Re-attending between 3 & 9 months - Adults	10,142	15,404	65.8%	54.9%	53.0%	50.8%
% of FP17s for Band 1 Urgent Courses	1,255	20,890	6.0%	8.3%	9.1%	9.1%
% of FP17s Relating to Free Repair or Replacements	112	20,890	0.5%	0.9%	1.0%	0.8%
% of FP17s Relating to Continuations	223	20,890	1.1%	0.9%	1.0%	0.9%
% of Patients satisfied with the dentistry they have received	6	7	N/A	92.1%	93.2%	92.5%
% of Patients satisfied with the time they had to wait for an appointment	4	7	N/A	86.9%	88.1%	87.0%

^{*} This is based on patients treated on this contract for their most recent course of treatment.

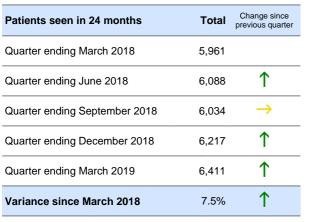


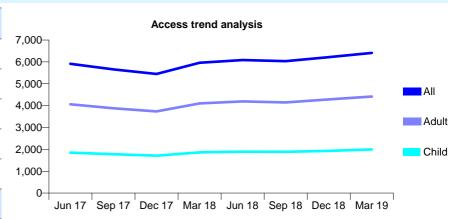
Q52 - Vital Signs At a Glance Contract Report for 101338/0074 - Year end March 2019

Name or company name	Whitecross Dental Care Limited
Contract type name	GDS Contract
Purpose of contract	General
Contract start date	09/12/2008
Contract end date	

18/19 Contracted general activity (UDA)	18,433
Carry forward general activity (UDA)	0
18/19 Contracted orthodontic activity (UOA)	0
Carry forward orthodontic activity (UOA)	0
Baseline contract value	£552,628.11

ACCESS*

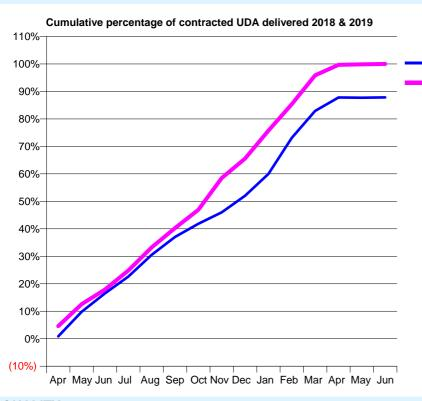




2018

2019

ACTIVITY



	Adjusted Scheduled Acti	vity (UDA)
Month	2018	2019
April	158	846
May	1,806	2,319
June	3,040	3,298
July	4,172	4,578
August	5,628	6,128
September	6,824	7,423
October	7,715	8,655
November	8,480	10,782
December	9,590	12,084
January	11,053	13,958
February	13,476	15,733
March	15,285	17,673
April	16,180	18,374
May	16,170	18,405
June	16,187	18,429

QUALITY

	Quantity	Base Number	Contract	AT	Region	England
% of FP17s for the same patient ID Re-attending within 3 months - Children	178	2,895	6.1%	10.2%	12.3%	11.8%
% of FP17s for the same patient ID Re-attending within 3 months - Adults	591	5,579	10.6%	13.9%	15.9%	15.7%
% of FP17s for the same patient ID Re-attending between 3 & 9 months - Children	1,613	2,895	55.7%	61.4%	60.2%	58.9%
% of FP17s for the same patient ID Re-attending between 3 & 9 months - Adults	2,792	5,579	50.0%	54.9%	53.0%	50.8%
% of FP17s for Band 1 Urgent Courses	592	8,419	7.0%	8.3%	9.1%	9.1%
% of FP17s Relating to Free Repair or Replacements	39	8,419	0.5%	0.9%	1.0%	0.8%
% of FP17s Relating to Continuations	104	8,419	1.2%	0.9%	1.0%	0.9%
% of Patients satisfied with the dentistry they have received	0	0	N/A	92.1%	93.2%	92.5%
% of Patients satisfied with the time they had to wait for an appointment	0	0	N/A	86.9%	88.1%	87.0%

^{*} This is based on patients treated on this contract for their most recent course of treatment.

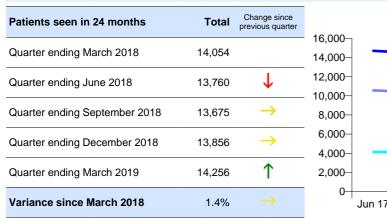


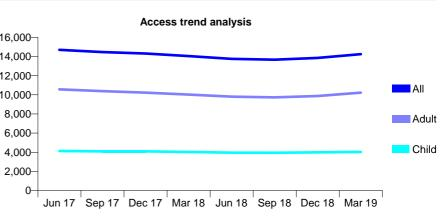
Q52 - Vital Signs At a Glance Contract Report for 101338/0079 - Year end March 2019

Name or company name	Whitecross Dental Care Limited
Contract type name	GDS Contract
Purpose of contract	General
Contract start date	01/04/2009
Contract end date	

18/19 Contracted general activity (UDA)	44,400
Carry forward general activity (UDA)	0
18/19 Contracted orthodontic activity (UOA)	0
Carry forward orthodontic activity (UOA)	0
Baseline contract value	£1,222,515.99

ACCESS*

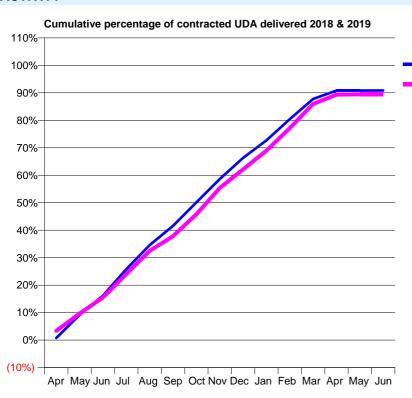




2018

2019

ACTIVITY



	Adjusted Scheduled Act	ivity (UDA)
Month	2018	2019
April	342	1,496
May	4,083	4,306
June	7,178	6,895
July	11,457	10,696
August	15,357	14,418
September	18,460	16,795
October	22,265	20,336
November	26,026	24,569
December	29,428	27,581
January	32,289	30,617
February	35,717	34,257
March	38,969	38,151
April	40,320	39,671
May	40,327	39,709
June	40,330	39,717

	Quantity	Base Number	Contract	AT	Region	England
% of FP17s for the same patient ID Re-attending within 3 months - Children	215	4,900	4.4%	10.2%	12.3%	11.8%
% of FP17s for the same patient ID Re-attending within 3 months - Adults	1,035	11,817	8.8%	13.9%	15.9%	15.7%
% of FP17s for the same patient ID Re-attending between 3 & 9 months - Children	2,286	4,900	46.7%	61.4%	60.2%	58.9%
% of FP17s for the same patient ID Re-attending between 3 & 9 months - Adults	4,878	11,817	41.3%	54.9%	53.0%	50.8%
% of FP17s for Band 1 Urgent Courses	1,008	16,727	6.0%	8.3%	9.1%	9.1%
% of FP17s Relating to Free Repair or Replacements	97	16,727	0.6%	0.9%	1.0%	0.8%
% of FP17s Relating to Continuations	190	16,727	1.1%	0.9%	1.0%	0.9%
% of Patients satisfied with the dentistry they have received	5	6	N/A	92.1%	93.2%	92.5%
% of Patients satisfied with the time they had to wait for an appointment	5	6	N/A	86.9%	88.1%	87.0%

^{*} This is based on patients treated on this contract for their most recent course of treatment.

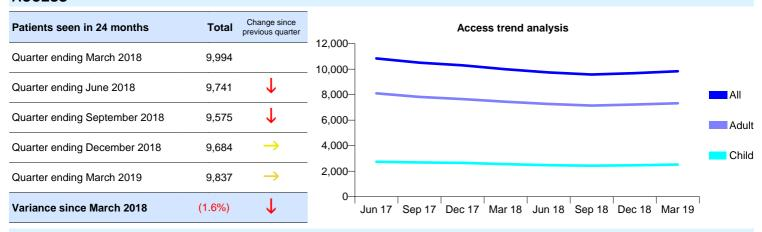


Q52 - Vital Signs At a Glance Contract Report for 101338/0080 - Year end March 2019

Name or company name	Whitecross Dental Care Limited	
Contract type name	GDS Contract	
Purpose of contract	General	
Contract start date	01/04/2009	
Contract end date		

18/19 Contracted general activity (UDA)	30,442
Carry forward general activity (UDA)	0
18/19 Contracted orthodontic activity (UOA)	0
Carry forward orthodontic activity (UOA)	0
Baseline contract value	£833,601.84

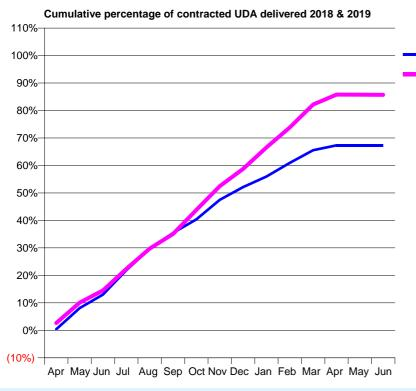
ACCESS*



2018

2019

ACTIVITY



	Adjusted Scheduled Act	ivity (UDA)
Month	2018	2019
April	118	812
May	2,465	3,063
June	3,967	4,419
July	6,655	6,808
August	9,038	9,054
September	10,780	10,670
October	12,290	13,338
November	14,452	15,978
December	15,863	17,878
January	17,040	20,258
February	18,556	22,477
March	19,953	25,011
April	20,491	26,111
May	20,494	26,100
June	20,494	26,088

	Quantity	Base Number	Contract	AT	Region	England
% of FP17s for the same patient ID Re-attending within 3 months - Children	164	3,573	4.6%	10.2%	12.3%	11.8%
% of FP17s for the same patient ID Re-attending within 3 months - Adults	837	9,668	8.7%	13.9%	15.9%	15.7%
% of FP17s for the same patient ID Re-attending between 3 & 9 months - Children	1,527	3,573	42.7%	61.4%	60.2%	58.9%
% of FP17s for the same patient ID Re-attending between 3 & 9 months - Adults	4,116	9,668	42.6%	54.9%	53.0%	50.8%
% of FP17s for Band 1 Urgent Courses	343	13,431	2.6%	8.3%	9.1%	9.1%
% of FP17s Relating to Free Repair or Replacements	143	13,431	1.1%	0.9%	1.0%	0.8%
% of FP17s Relating to Continuations	268	13,431	2.0%	0.9%	1.0%	0.9%
% of Patients satisfied with the dentistry they have received	2	3	N/A	92.1%	93.2%	92.5%
% of Patients satisfied with the time they had to wait for an appointment	0	3	N/A	86.9%	88.1%	87.0%

^{*} This is based on patients treated on this contract for their most recent course of treatment.

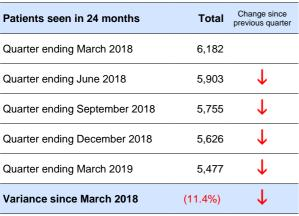


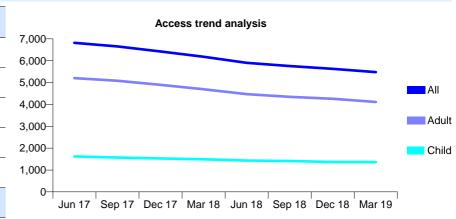
Q52 - Vital Signs At a Glance Contract Report for 101338/0081 - Year end March 2019

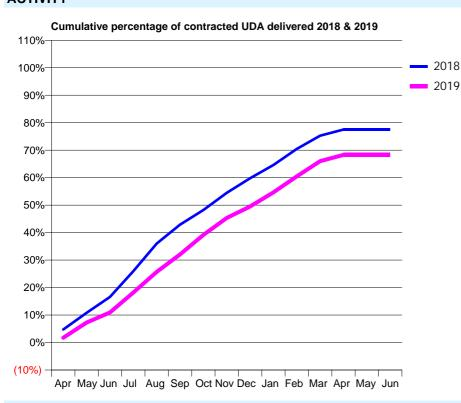
Name or company name	Petrie Tucker & Partners Ltd
Contract type name	GDS Contract
Purpose of contract	General
Contract start date	01/04/2009
Contract end date	

18/19 Contracted general activity (UDA)	16,300
Carry forward general activity (UDA)	0
18/19 Contracted orthodontic activity (UOA)	0
Carry forward orthodontic activity (UOA)	0
Baseline contract value	£448,806.54

ACCESS*







	Adjusted Scheduled Act	ivity (UDA)
Month	2018	2019
April	772	283
May	1,765	1,184
June	2,705	1,783
July	4,233	2,964
August	5,870	4,191
September	6,992	5,224
October	7,859	6,381
November	8,878	7,390
December	9,743	8,066
January	10,530	8,912
February	11,483	9,858
March	12,269	10,762
April	12,633	11,130
May	12,632	11,129
June	12,632	11,129

QUALITY						
	Quantity	Base Number	Contract	AT	Region	England
% of FP17s for the same patient ID Re-attending within 3 months - Children	73	1,669	4.4%	10.2%	12.3%	11.8%
% of FP17s for the same patient ID Re-attending within 3 months - Adults	374	4,606	8.1%	13.9%	15.9%	15.7%
% of FP17s for the same patient ID Re-attending between 3 & 9 months - Children	767	1,669	46.0%	61.4%	60.2%	58.9%
% of FP17s for the same patient ID Re-attending between 3 & 9 months - Adults	1,930	4,606	41.9%	54.9%	53.0%	50.8%
% of FP17s for Band 1 Urgent Courses	316	6,253	5.1%	8.3%	9.1%	9.1%
% of FP17s Relating to Free Repair or Replacements	22	6,253	0.4%	0.9%	1.0%	0.8%
% of FP17s Relating to Continuations	68	6,253	1.1%	0.9%	1.0%	0.9%
% of Patients satisfied with the dentistry they have received	2	2	N/A	92.1%	93.2%	92.5%
% of Patients satisfied with the time they had to wait for an appointment	1	2	N/A	86.9%	88.1%	87.0%

^{*} This is based on patients treated on this contract for their most recent course of treatment.

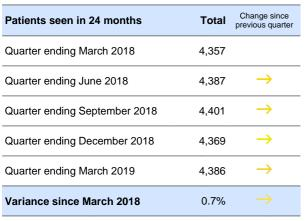


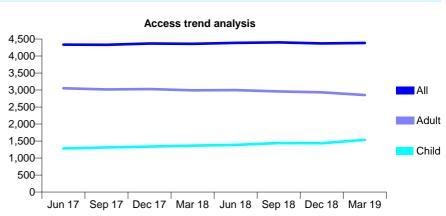
Q52 - Vital Signs At a Glance Contract Report for 101338/0098 - Year end March 2019

Name or company name	Whitecross Dental Care Limited	
Contract type name	GDS Contract	
Purpose of contract	General	
Contract start date	01/09/2009	
Contract end date		

18/19 Contracted general activity (UDA)	16,371
Carry forward general activity (UDA)	0
18/19 Contracted orthodontic activity (UOA)	0
Carry forward orthodontic activity (UOA)	0
Baseline contract value	£421,993.71

ACCESS*

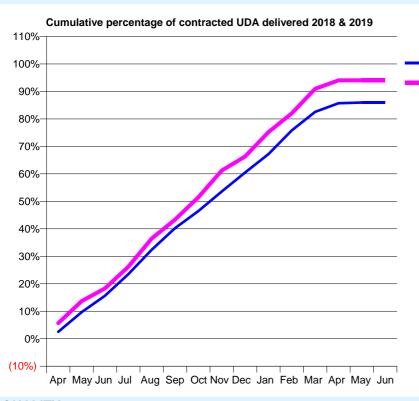




2018

2019

ACTIVITY



	Adjusted Scheduled Activity (UDA)			
Month	2018	2019		
April	412	928		
May	1,585	2,240		
June	2,560	2,998		
July	3,848	4,289		
August	5,303	5,969		
September	6,583	7,095		
October	7,608	8,429		
November	8,768	10,023		
December	9,900	10,852		
January	10,996	12,311		
February	12,412	13,428		
March	13,513	14,889		
April	14,030	15,393		
May	14,075	15,396		
June	14,075	15,397		

QUALITY

QO/LETT						
	Quantity	Base Number	Contract	AT	Region	England
% of FP17s for the same patient ID Re-attending within 3 months - Children	135	2,370	5.7%	10.2%	12.3%	11.8%
% of FP17s for the same patient ID Re-attending within 3 months - Adults	540	4,337	12.5%	13.9%	15.9%	15.7%
% of FP17s for the same patient ID Re-attending between 3 & 9 months - Children	1,356	2,370	57.2%	61.4%	60.2%	58.9%
% of FP17s for the same patient ID Re-attending between 3 & 9 months - Adults	2,585	4,337	59.6%	54.9%	53.0%	50.8%
% of FP17s for Band 1 Urgent Courses	515	6,713	7.7%	8.3%	9.1%	9.1%
% of FP17s Relating to Free Repair or Replacements	52	6,713	0.8%	0.9%	1.0%	0.8%
% of FP17s Relating to Continuations	74	6,713	1.1%	0.9%	1.0%	0.9%
% of Patients satisfied with the dentistry they have received	2	2	N/A	92.1%	93.2%	92.5%
% of Patients satisfied with the time they had to wait for an appointment	2	2	N/A	86.9%	88.1%	87.0%

^{*} This is based on patients treated on this contract for their most recent course of treatment.

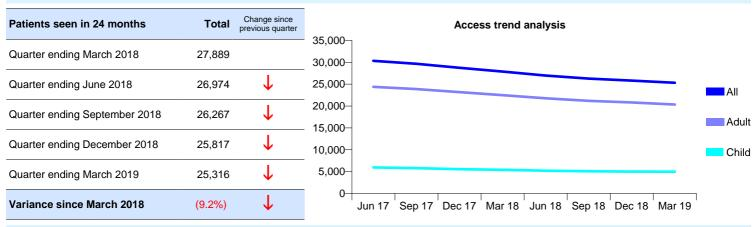


Q52 - Vital Signs At a Glance Contract Report for 101338/0104 - Year end March 2019

Name or company name	Whitecross Dental Care Limited
Contract type name	GDS Contract
Purpose of contract	General
Contract start date	01/10/2009
Contract end date	

18/19 Contracted general activity (UDA)	85,709
Carry forward general activity (UDA)	0
18/19 Contracted orthodontic activity (UOA)	0
Carry forward orthodontic activity (UOA)	0
Baseline contract value	£2,432,827.77

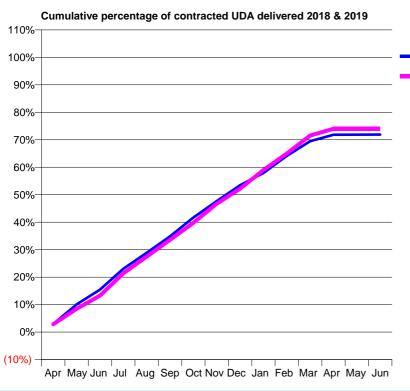
ACCESS*



2018

2019

ACTIVITY



	Adjusted Scheduled Acti	vity (UDA)
Month	2018	2019
April	2,534	2,458
May	8,650	7,281
June	13,248	11,369
July	19,759	18,329
August	24,771	23,558
September	29,860	28,771
October	35,713	34,071
November	40,889	40,041
December	45,812	44,722
January	49,642	50,554
February	54,988	55,708
March	59,528	61,317
April	61,552	63,398
May	61,606	63,410
June	61,616	63,414

QO/LLITT						
	Quantity	Base Number	Contract	AT	Region	England
% of FP17s for the same patient ID Re-attending within 3 months - Children	312	6,504	4.8%	10.2%	12.3%	11.8%
% of FP17s for the same patient ID Re-attending within 3 months - Adults	2,882	26,238	11.0%	13.9%	15.9%	15.7%
% of FP17s for the same patient ID Re-attending between 3 & 9 months - Children	2,271	6,504	34.9%	61.4%	60.2%	58.9%
% of FP17s for the same patient ID Re-attending between 3 & 9 months - Adults	9,879	26,238	37.7%	54.9%	53.0%	50.8%
% of FP17s for Band 1 Urgent Courses	3,066	32,696	9.4%	8.3%	9.1%	9.1%
% of FP17s Relating to Free Repair or Replacements	200	32,696	0.6%	0.9%	1.0%	0.8%
% of FP17s Relating to Continuations	405	32,696	1.2%	0.9%	1.0%	0.9%
% of Patients satisfied with the dentistry they have received	6	7	N/A	92.1%	93.2%	92.5%
% of Patients satisfied with the time they had to wait for an appointment	4	7	N/A	86.9%	88.1%	87.0%

^{*} This is based on patients treated on this contract for their most recent course of treatment.

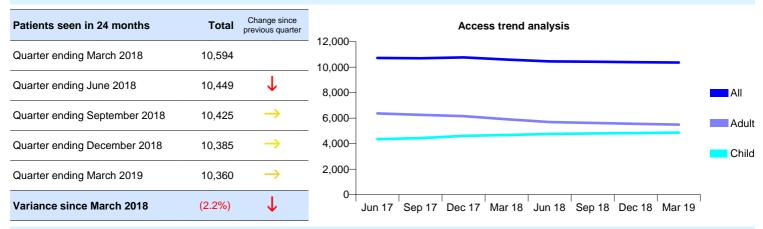


Q52 - Vital Signs At a Glance Contract Report for 101338/0138 - Year end March 2019

Name or company name	Whitecross Dental Care Limited
Contract type name	GDS Contract
Purpose of contract	General
Contract start date	01/06/2012
Contract end date	

18/19 Contracted general activity (UDA)	28,509
Carry forward general activity (UDA)	0
18/19 Contracted orthodontic activity (UOA)	0
Carry forward orthodontic activity (UOA)	0
Baseline contract value	£967,731.35

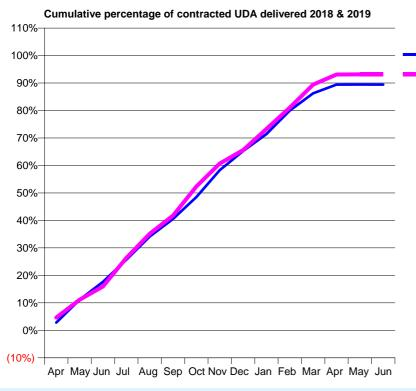
ACCESS*



2018

2019

ACTIVITY



	Adjusted Scheduled Acti	vity (UDA)
Month	2018	2019
April	797	1,324
May	3,182	3,181
June	5,029	4,548
July	7,321	7,512
August	9,720	10,020
September	11,556	11,904
October	13,824	14,926
November	16,615	17,307
December	18,593	18,694
January	20,364	20,895
February	22,803	23,111
March	24,593	25,488
April	25,492	26,533
May	25,494	26,556
June	25,493	26,555

	Quantity	Base Number	Contract	AT	Region	England
% of FP17s for the same patient ID Re-attending within 3 months - Children	337	6,413	5.3%	10.2%	12.3%	11.8%
% of FP17s for the same patient ID Re-attending within 3 months - Adults	795	6,788	11.7%	13.9%	15.9%	15.7%
% of FP17s for the same patient ID Re-attending between 3 & 9 months - Children	2,843	6,413	44.3%	61.4%	60.2%	58.9%
% of FP17s for the same patient ID Re-attending between 3 & 9 months - Adults	3,091	6,788	45.5%	54.9%	53.0%	50.8%
% of FP17s for Band 1 Urgent Courses	951	13,203	7.2%	8.3%	9.1%	9.1%
% of FP17s Relating to Free Repair or Replacements	34	13,203	0.3%	0.9%	1.0%	0.8%
% of FP17s Relating to Continuations	112	13,203	0.8%	0.9%	1.0%	0.9%
% of Patients satisfied with the dentistry they have received	1	1	N/A	92.1%	93.2%	92.5%
% of Patients satisfied with the time they had to wait for an appointment	0	1	N/A	86.9%	88.1%	87.0%

^{*} This is based on patients treated on this contract for their most recent course of treatment.

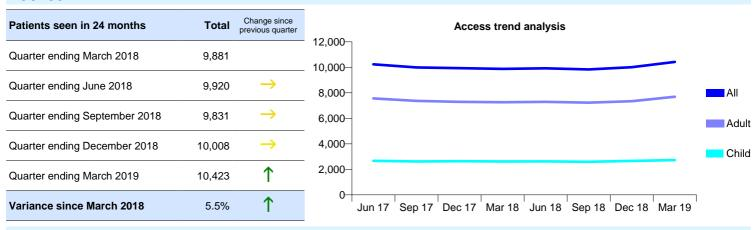


Q52 - Vital Signs At a Glance Contract Report for 101338/0139 - Year end March 2019

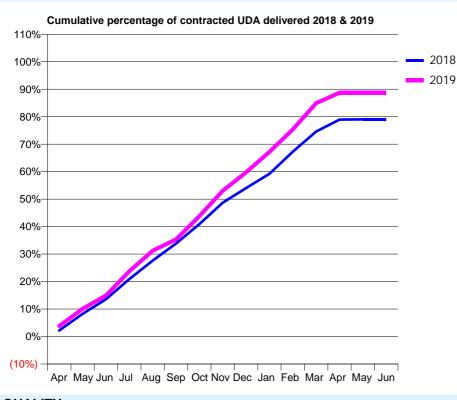
Name or company name	Whitecross Dental Care Limited
Contract type name	GDS Contract
Purpose of contract	General
Contract start date	01/06/2012
Contract end date	

18/19 Contracted general activity (UDA)	28,439
Carry forward general activity (UDA)	0
18/19 Contracted orthodontic activity (UOA)	0
Carry forward orthodontic activity (UOA)	0
Baseline contract value	£838,710.57

ACCESS*



2019



	Adjusted Scheduled Activ	vity (UDA)
Month	2018	2019
April	626	1,087
May	2,349	2,874
June	3,855	4,244
July	5,947	6,750
August	7,859	8,888
September	9,626	10,051
October	11,634	12,463
November	13,852	15,089
December	15,360	16,995
January	16,843	19,110
February	19,124	21,439
March	21,211	24,144
April	22,445	25,226
May	22,473	25,230
June	22,473	25,230

QUALITY						
	Quantity	Base Number	Contract	AT	Region	England
% of FP17s for the same patient ID Re-attending within 3 months - Children	211	3,905	5.4%	10.2%	12.3%	11.8%
% of FP17s for the same patient ID Re-attending within 3 months - Adults	815	9,772	8.3%	13.9%	15.9%	15.7%
% of FP17s for the same patient ID Re-attending between 3 & 9 months - Children	2,179	3,905	55.8%	61.4%	60.2%	58.9%
% of FP17s for the same patient ID Re-attending between 3 & 9 months - Adults		9,772	49.0%	54.9%	53.0%	50.8%
% of FP17s for Band 1 Urgent Courses	669	13,443	5.0%	8.3%	9.1%	9.1%
% of FP17s Relating to Free Repair or Replacements	59	13,443	0.4%	0.9%	1.0%	0.8%
% of FP17s Relating to Continuations	139	13,443	1.0%	0.9%	1.0%	0.9%
% of Patients satisfied with the dentistry they have received	1	1	N/A	92.1%	93.2%	92.5%
% of Patients satisfied with the time they had to wait for an appointment	1	1	N/A	86.9%	88.1%	87.0%

^{*} This is based on patients treated on this contract for their most recent course of treatment.

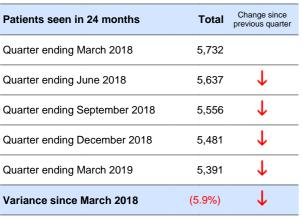


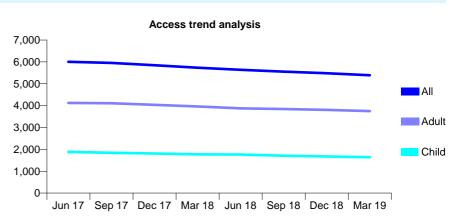
Q52 - Vital Signs At a Glance Contract Report for 101338/0140 - Year end March 2019

Name or company name	Whitecross Dental Care Limited
Contract type name	GDS Contract
Purpose of contract	General
Contract start date	01/06/2012
Contract end date	

18/19 Contracted general activity (UDA)	16,508
Carry forward general activity (UDA)	0
18/19 Contracted orthodontic activity (UOA)	0
Carry forward orthodontic activity (UOA)	0
Baseline contract value	£487,747.31

ACCESS*

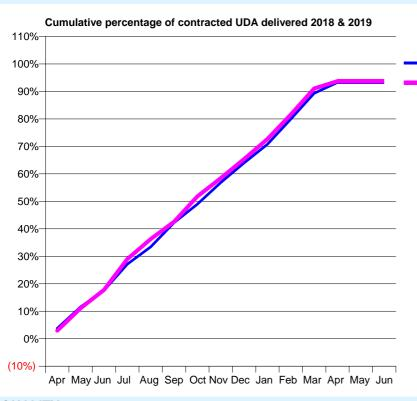




2018

2019

ACTIVITY



Adjusted Scheduled Activity (UDA)			
2018	2019		
623	482		
1,918	1,835		
2,892	2,930		
4,481	4,784		
5,518	5,987		
6,969	7,024		
8,084	8,550		
9,383	9,649		
10,558	10,790		
11,681	11,997		
13,193	13,468		
14,742	15,028		
15,397	15,472		
15,398	15,472		
15,398	15,472		
	2018 623 1,918 2,892 4,481 5,518 6,969 8,084 9,383 10,558 11,681 13,193 14,742 15,397 15,398		

QUALITY

QO/LETT						
	Quantity	Base Number	Contract	AT	Region	England
% of FP17s for the same patient ID Re-attending within 3 months - Children	186	2,729	6.8%	10.2%	12.3%	11.8%
% of FP17s for the same patient ID Re-attending within 3 months - Adults	690	5,587	12.4%	13.9%	15.9%	15.7%
% of FP17s for the same patient ID Re-attending between 3 & 9 months - Children	1,802	2,729	66.0%	61.4%	60.2%	58.9%
% of FP17s for the same patient ID Re-attending between 3 & 9 months - Adults	3,000	5,587	53.7%	54.9%	53.0%	50.8%
% of FP17s for Band 1 Urgent Courses	511	8,256	6.2%	8.3%	9.1%	9.1%
% of FP17s Relating to Free Repair or Replacements	46	8,256	0.6%	0.9%	1.0%	0.8%
% of FP17s Relating to Continuations	111	8,256	1.3%	0.9%	1.0%	0.9%
% of Patients satisfied with the dentistry they have received	1	1	N/A	92.1%	93.2%	92.5%
% of Patients satisfied with the time they had to wait for an appointment	1	1	N/A	86.9%	88.1%	87.0%

^{*} This is based on patients treated on this contract for their most recent course of treatment.



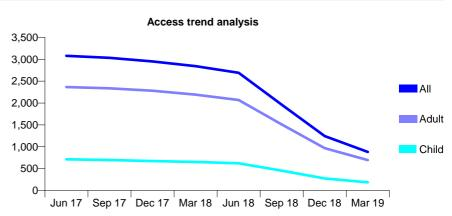
Q52 - Vital Signs At a Glance Contract Report for 101338/0141 - Year end March 2019

Name or company name	Whitecross Dental Care Limited
Contract type name	GDS Contract
Purpose of contract	General
Contract start date	01/06/2012
Contract end date	30/09/2018

18/19 Contracted general activity (UDA)	5,250
Carry forward general activity (UDA)	0
18/19 Contracted orthodontic activity (UOA)	0
Carry forward orthodontic activity (UOA)	0
Baseline contract value	£146,164.17

ACCESS*

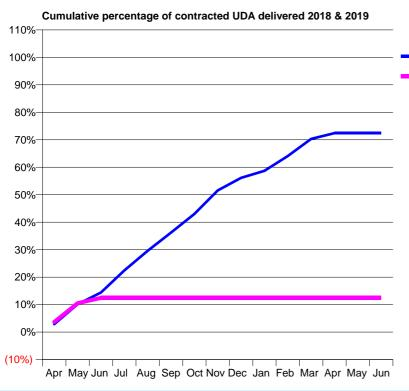
Patients seen in 24 months		Change since previous quarter
Quarter ending March 2018	2,843	
Quarter ending June 2018	2,691	\
Quarter ending September 2018	1,963	\
Quarter ending December 2018	1,244	\
Quarter ending March 2019	881	\
Variance since March 2018	(69.0%)	\



2018

2019

ACTIVITY



Adjusted Scheduled Activity (UDA)			
2018	2019		
304	194		
1,067	552		
1,513	654		
2,355	654		
3,111	654		
3,802	654		
4,515	654		
5,413	654		
5,895	654		
6,161	654		
6,727	654		
7,382	654		
7,605	654		
7,605	654		
7,605	654		
	2018 304 1,067 1,513 2,355 3,111 3,802 4,515 5,413 5,895 6,161 6,727 7,382 7,605 7,605		

	Quantity	Base Number	Contract	AT	Region	England
% of FP17s for the same patient ID Re-attending within 3 months - Children		124	7.3%	10.2%	12.3%	11.8%
% of FP17s for the same patient ID Re-attending within 3 months - Adults	50	365	13.7%	13.9%	15.9%	15.7%
% of FP17s for the same patient ID Re-attending between 3 & 9 months - Children	51	124	41.1%	61.4%	60.2%	58.9%
% of FP17s for the same patient ID Re-attending between 3 & 9 months - Adults	185	365	50.7%	54.9%	53.0%	50.8%
% of FP17s for Band 1 Urgent Courses	36	389	9.3%	8.3%	9.1%	9.1%
% of FP17s Relating to Free Repair or Replacements	2	389	0.5%	0.9%	1.0%	0.8%
% of FP17s Relating to Continuations	7	389	1.8%	0.9%	1.0%	0.9%
% of Patients satisfied with the dentistry they have received	1	1	N/A	92.1%	93.2%	92.5%
% of Patients satisfied with the time they had to wait for an appointment	0	1	N/A	86.9%	88.1%	87.0%

^{*} This is based on patients treated on this contract for their most recent course of treatment.

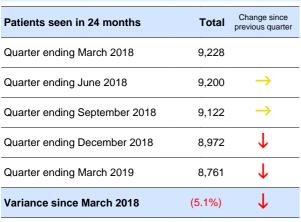


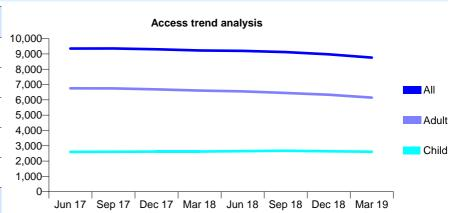
Q52 - Vital Signs At a Glance Contract Report for 101338/0142 - Year end March 2019

Name or company name	Whitecross Dental Care Limited	
Contract type name	GDS Contract	
Purpose of contract	General	
Contract start date	01/06/2012	
Contract end date		

18/19 Contracted general activity (UDA)	27,824
Carry forward general activity (UDA)	607
18/19 Contracted orthodontic activity (UOA)	0
Carry forward orthodontic activity (UOA)	0
Baseline contract value	£789,940.91

ACCESS*

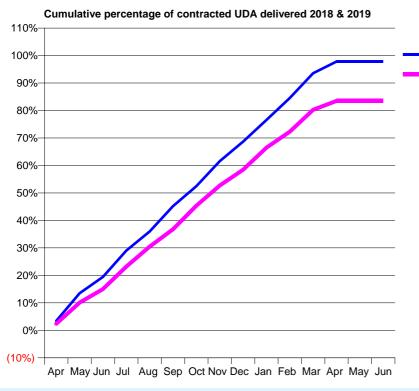




2018

2019

ACTIVITY



Adjusted Scheduled Activity (UDA)		
Month	2018	2019
April	957	665
May	3,756	2,813
June	5,411	4,175
July	8,071	6,457
August	10,010	8,477
September	12,569	10,236
October	14,592	12,621
November	17,125	14,663
December	19,108	16,252
January	21,298	18,495
February	23,524	20,120
March	26,030	22,326
April	27,216	23,229
May	27,217	23,230
June	27,217	23,227

	Quantity	Base Number	Contract	AT	Region	England
% of FP17s for the same patient ID Re-attending within 3 months - Children	197	4,240	4.6%	10.2%	12.3%	11.8%
% of FP17s for the same patient ID Re-attending within 3 months - Adults	845	8,684	9.7%	13.9%	15.9%	15.7%
% of FP17s for the same patient ID Re-attending between 3 & 9 months - Children	2,952	4,240	69.6%	61.4%	60.2%	58.9%
% of FP17s for the same patient ID Re-attending between 3 & 9 months - Adults	4,991	8,684	57.5%	54.9%	53.0%	50.8%
% of FP17s for Band 1 Urgent Courses	526	12,794	4.1%	8.3%	9.1%	9.1%
% of FP17s Relating to Free Repair or Replacements	92	12,794	0.7%	0.9%	1.0%	0.8%
% of FP17s Relating to Continuations	202	12,794	1.6%	0.9%	1.0%	0.9%
% of Patients satisfied with the dentistry they have received	4	4	N/A	92.1%	93.2%	92.5%
% of Patients satisfied with the time they had to wait for an appointment	4	4	N/A	86.9%	88.1%	87.0%

^{*} This is based on patients treated on this contract for their most recent course of treatment.

Figures in italics indicate the base number of FP17s or Patient Questionnaire responses are less than 100. N/A is shown where the base number of responses is less than 10 during the period. % is calculated as Quantity/Base number*100

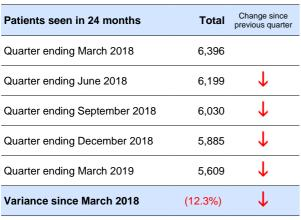


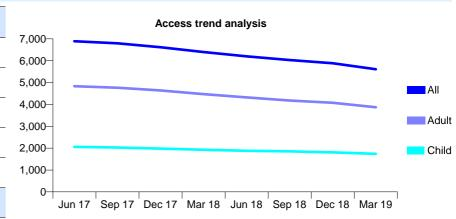
Q52 - Vital Signs At a Glance Contract Report for 101338/0143 - Year end March 2019

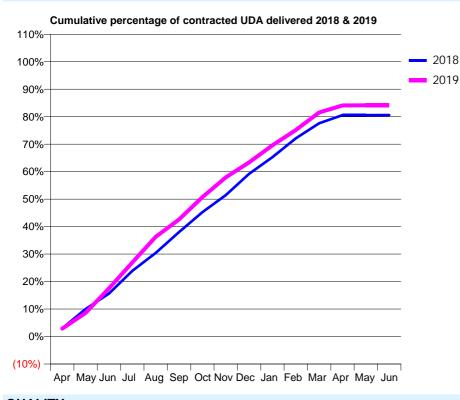
Name or company name	Whitecross Dental Care Limited
Contract type name	GDS Contract
Purpose of contract	General
Contract start date	01/07/2012
Contract and date	

18/19 Contracted general activity (UDA)	20,788
Carry forward general activity (UDA)	0
18/19 Contracted orthodontic activity (UOA)	0
Carry forward orthodontic activity (UOA)	0
Baseline contract value	£749,438.15

ACCESS*







	Adjusted Scheduled Act	ivity (UDA)
Month	2018	2019
April	625	600
May	2,079	1,790
June	3,246	3,640
July	4,967	5,603
August	6,322	7,541
September	7,895	8,855
October	9,406	10,541
November	10,698	12,038
December	12,308	13,171
January	13,572	14,466
February	14,988	15,622
March	16,129	16,945
April	16,747	17,481
May	16,750	17,494
June	16,755	17,492

QUALITY						
	Quantity	Base Number	Contract	AT	Region	England
% of FP17s for the same patient ID Re-attending within 3 months - Children	150	2,549	5.9%	10.2%	12.3%	11.8%
% of FP17s for the same patient ID Re-attending within 3 months - Adults	523	4,908	10.7%	13.9%	15.9%	15.7%
% of FP17s for the same patient ID Re-attending between 3 & 9 months - Children	1,276	2,549	50.1%	61.4%	60.2%	58.9%
% of FP17s for the same patient ID Re-attending between 3 & 9 months - Adults		4,908	48.6%	54.9%	53.0%	50.8%
% of FP17s for Band 1 Urgent Courses		7,452	4.9%	8.3%	9.1%	9.1%
% of FP17s Relating to Free Repair or Replacements	23	7,452	0.3%	0.9%	1.0%	0.8%
% of FP17s Relating to Continuations	106	7,452	1.4%	0.9%	1.0%	0.9%
% of Patients satisfied with the dentistry they have received	3	3	N/A	92.1%	93.2%	92.5%
% of Patients satisfied with the time they had to wait for an appointment	3	3	N/A	86.9%	88.1%	87.0%

^{*} This is based on patients treated on this contract for their most recent course of treatment.



All

Adult

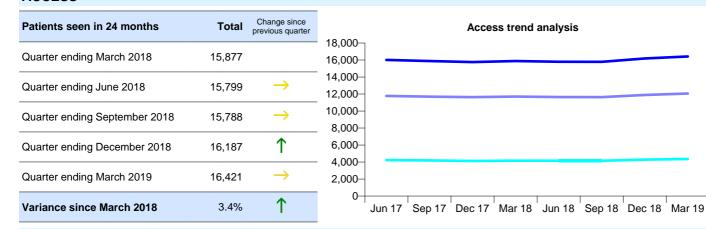
Child

Q52 - Vital Signs At a Glance Contract Report for 101370/0081 - Year end March 2019

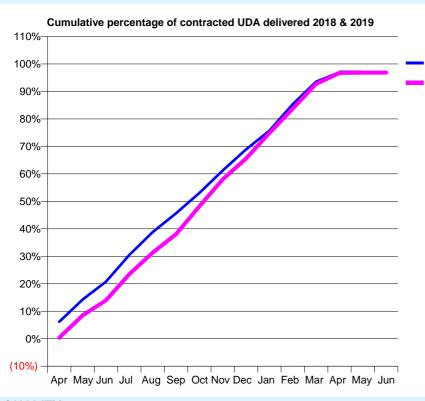
Name or company name	Petrie Tucker & Partners Ltd
Contract type name	GDS Contract
Purpose of contract	General
Contract start date	01/04/2007
Contract end date	

18/19 Contracted general activity (UDA)	48,026
Carry forward general activity (UDA)	1,450
18/19 Contracted orthodontic activity (UOA)	0
Carry forward orthodontic activity (UOA)	0
Baseline contract value	£1,463,211.73

ACCESS*



ACTIVITY



	Adjusted Scheduled Act	ivity (UDA)
Month	2018	2019
April	2,958	181
May	6,848	4,077
June	9,976	6,705
July	14,628	11,284
August	18,644	15,040
September	21,911	18,259
October	25,482	23,140
November	29,412	27,855
December	33,078	31,479
January	36,358	35,939
February	41,005	40,213
March	44,907	44,533
April	46,560	46,457
May	46,571	46,490
June	46,576	46,505

QUALITY

	Quantity	Base Number	Contract	AT	Region	England
% of FP17s for the same patient ID Re-attending within 3 months - Children	556	7,385	7.5%	10.2%	12.3%	11.8%
% of FP17s for the same patient ID Re-attending within 3 months - Adults	2,158	17,515	12.3%	13.9%	15.9%	15.7%
% of FP17s for the same patient ID Re-attending between 3 & 9 months - Children	4,833	7,385	65.4%	61.4%	60.2%	58.9%
% of FP17s for the same patient ID Re-attending between 3 & 9 months - Adults	9,217	17,515	52.6%	54.9%	53.0%	50.8%
% of FP17s for Band 1 Urgent Courses	1,675	24,945	6.7%	8.3%	9.1%	9.1%
% of FP17s Relating to Free Repair or Replacements	257	24,945	1.0%	0.9%	1.0%	0.8%
% of FP17s Relating to Continuations	399	24,945	1.6%	0.9%	1.0%	0.9%
% of Patients satisfied with the dentistry they have received	3	4	N/A	92.1%	93.2%	92.5%
% of Patients satisfied with the time they had to wait for an appointment	4	4	N/A	86.9%	88.1%	87.0%

2018

2019

^{*} This is based on patients treated on this contract for their most recent course of treatment.

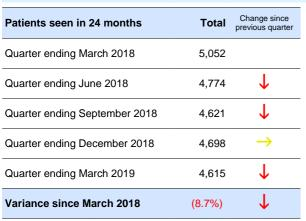


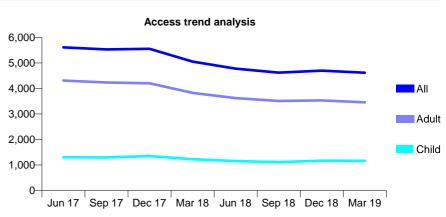
Q52 - Vital Signs At a Glance Contract Report for 101435/0095 - Year end March 2019

Name or company name	IDH Limited
Contract type name	GDS Contract
Purpose of contract	General
Contract start date	01/04/2008
Contract end date	

18/19 Contracted general activity (UDA)	17,548
Carry forward general activity (UDA)	0
18/19 Contracted orthodontic activity (UOA)	0
Carry forward orthodontic activity (UOA)	0
Baseline contract value	£465,044.62

ACCESS*

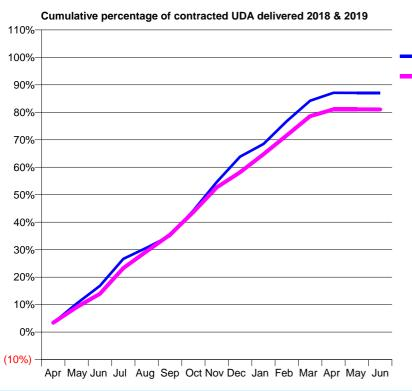




2018

2019

ACTIVITY



	Adjusted Scheduled Activ	ity (UDA)
Month	2018	2019
April	588	603
May	1,825	1,591
June	2,957	2,451
July	4,677	4,087
August	5,390	5,164
September	6,150	6,219
October	7,765	7,668
November	9,582	9,244
December	11,207	10,211
January	12,010	11,360
February	13,477	12,567
March	14,774	13,790
April	15,280	14,223
May	15,279	14,223
June	15,279	14,221

46.1						
	Quantity	Base Number	Contract	AT	Region	England
% of FP17s for the same patient ID Re-attending within 3 months - Children	81	1,432	5.7%	10.2%	12.3%	11.8%
% of FP17s for the same patient ID Re-attending within 3 months - Adults	523	4,457	11.7%	13.9%	15.9%	15.7%
% of FP17s for the same patient ID Re-attending between 3 & 9 months - Children	726	1,432	50.7%	61.4%	60.2%	58.9%
% of FP17s for the same patient ID Re-attending between 3 & 9 months - Adults	2,170	4,457	48.7%	54.9%	53.0%	50.8%
% of FP17s for Band 1 Urgent Courses	420	5,866	7.2%	8.3%	9.1%	9.1%
% of FP17s Relating to Free Repair or Replacements	44	5,866	0.8%	0.9%	1.0%	0.8%
% of FP17s Relating to Continuations	97	5,866	1.7%	0.9%	1.0%	0.9%
% of Patients satisfied with the dentistry they have received	3	3	N/A	92.1%	93.2%	92.5%
% of Patients satisfied with the time they had to wait for an appointment	3	3	N/A	86.9%	88.1%	87.0%

^{*} This is based on patients treated on this contract for their most recent course of treatment.

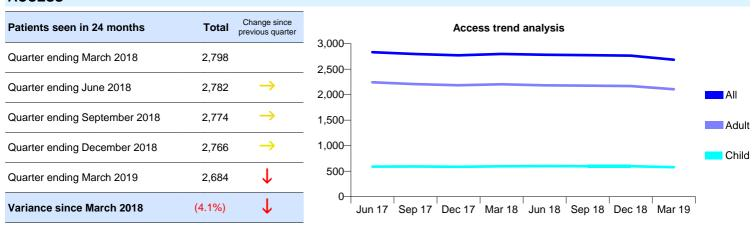


Q52 - Vital Signs At a Glance Contract Report for 103462/0001 - Year end March 2019

Name or company name	Xen Smiles Ltd
Contract type name	GDS Contract
Purpose of contract	General
Contract start date	03/05/2011
Contract end date	

18/19 Contracted general activity (UDA)	11,000
Carry forward general activity (UDA)	0
18/19 Contracted orthodontic activity (UOA)	0
Carry forward orthodontic activity (UOA)	0
Baseline contract value	£255,392.37

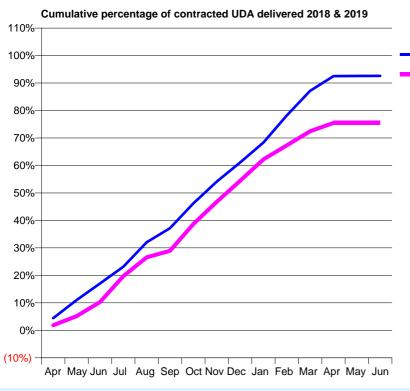
ACCESS*



2018

2019

ACTIVITY



	Adjusted Scheduled Acti	vity (UDA)
Month	2018	2019
April	490	204
May	1,214	571
June	1,874	1,132
July	2,545	2,168
August	3,524	2,925
September	4,091	3,183
October	5,085	4,258
November	5,953	5,143
December	6,717	5,983
January	7,517	6,843
February	8,603	7,407
March	9,586	7,969
April	10,177	8,301
May	10,183	8,304
June	10,184	8,304

	Quantity	Base Number	Contract	AT	Region	England
% of FP17s for the same patient ID Re-attending within 3 months - Children	35	761	4.6%	10.2%	12.3%	11.8%
% of FP17s for the same patient ID Re-attending within 3 months - Adults	458	3,150	14.5%	13.9%	15.9%	15.7%
% of FP17s for the same patient ID Re-attending between 3 & 9 months - Children	436	761	57.3%	61.4%	60.2%	58.9%
% of FP17s for the same patient ID Re-attending between 3 & 9 months - Adults	1,971	3,150	62.6%	54.9%	53.0%	50.8%
% of FP17s for Band 1 Urgent Courses	180	3,911	4.6%	8.3%	9.1%	9.1%
% of FP17s Relating to Free Repair or Replacements	68	3,911	1.7%	0.9%	1.0%	0.8%
% of FP17s Relating to Continuations	103	3,911	2.6%	0.9%	1.0%	0.9%
% of Patients satisfied with the dentistry they have received	1	1	N/A	92.1%	93.2%	92.5%
% of Patients satisfied with the time they had to wait for an appointment	1	1	N/A	86.9%	88.1%	87.0%

^{*} This is based on patients treated on this contract for their most recent course of treatment.

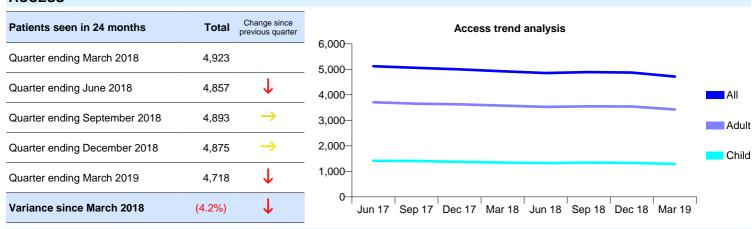


Q52 - Vital Signs At a Glance Contract Report for 106771/0001 - Year end March 2019

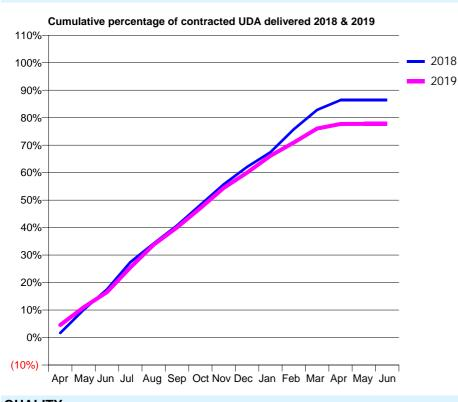
Name or company name	Shelldrake Drive Dental Practice Partnershi
Contract type name	GDS Contract
Purpose of contract	General
Contract start date	29/04/2011
Contract end date	

18/19 Contracted general activity (UDA)	16,400
Carry forward general activity (UDA)	0
18/19 Contracted orthodontic activity (UOA)	0
Carry forward orthodontic activity (UOA)	0
Baseline contract value	£451,022.99

ACCESS*



2019



	Adjusted Scheduled Act	ivity (UDA)
Month	2018	2019
April	273	749
May	1,653	1,805
June	2,866	2,705
July	4,499	4,177
August	5,615	5,539
September	6,683	6,567
October	7,916	7,724
November	9,144	8,927
December	10,180	9,839
January	11,059	10,843
February	12,430	11,638
March	13,586	12,474
April	14,165	12,744
May	14,166	12,748
June	14,166	12,749
-		

QUALITY						
	Quantity	Base Number	Contract	AT	Region	England
% of FP17s for the same patient ID Re-attending within 3 months - Children	103	1,807	5.7%	10.2%	12.3%	11.8%
% of FP17s for the same patient ID Re-attending within 3 months - Adults	467	4,803	9.7%	13.9%	15.9%	15.7%
% of FP17s for the same patient ID Re-attending between 3 & 9 months - Children	1,266	1,807	70.1%	61.4%	60.2%	58.9%
% of FP17s for the same patient ID Re-attending between 3 & 9 months - Adults	3,266	4,803	68.0%	54.9%	53.0%	50.8%
% of FP17s for Band 1 Urgent Courses	286	6,492	4.4%	8.3%	9.1%	9.1%
% of FP17s Relating to Free Repair or Replacements	47	6,492	0.7%	0.9%	1.0%	0.8%
% of FP17s Relating to Continuations	98	6,492	1.5%	0.9%	1.0%	0.9%
% of Patients satisfied with the dentistry they have received	1	1	N/A	92.1%	93.2%	92.5%
% of Patients satisfied with the time they had to wait for an appointment	1	1	N/A	86.9%	88.1%	87.0%

^{*} This is based on patients treated on this contract for their most recent course of treatment.

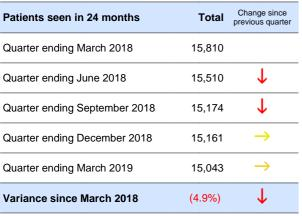


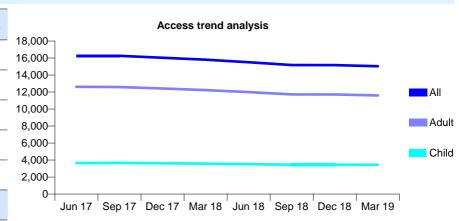
Q52 - Vital Signs At a Glance Contract Report for 107840/0001 - Year end March 2019

Name or company name	The Avondale Dental Practice Partnership
Contract type name	GDS Contract
Purpose of contract	General
Contract start date	01/07/2015
Contract end date	

18/19 Contracted general activity (UDA)	45,480
Carry forward general activity (UDA)	0
18/19 Contracted orthodontic activity (UOA)	0
Carry forward orthodontic activity (UOA)	0
Baseline contract value	£1,506,249.43

ACCESS*

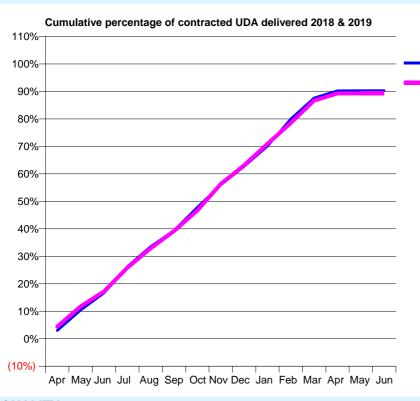




2018

2019

ACTIVITY



	Adjusted Scheduled Activity (UI				
Month	2018	2019			
April	1,368	2,006			
May	4,744	5,351			
June	7,577	7,806			
July	11,923	11,734			
August	15,246	14,972			
September	17,906	17,817			
October	21,741	21,233			
November	25,468	25,612			
December	28,518	28,695			
January	31,871	32,240			
February	36,365	35,717			
March	39,850	39,427			
April	41,036	40,595			
May	41,046	40,607			
June	41,057	40,616			

QUALITY

QO/LETT						
	Quantity	Base Number	Contract	AT	Region	England
% of FP17s for the same patient ID Re-attending within 3 months - Children	193	5,016	3.8%	10.2%	12.3%	11.8%
% of FP17s for the same patient ID Re-attending within 3 months - Adults	1,601	15,435	10.4%	13.9%	15.9%	15.7%
% of FP17s for the same patient ID Re-attending between 3 & 9 months - Children	2,995	5,016	59.7%	61.4%	60.2%	58.9%
% of FP17s for the same patient ID Re-attending between 3 & 9 months - Adults	7,933	15,435	51.4%	54.9%	53.0%	50.8%
% of FP17s for Band 1 Urgent Courses	1,292	19,852	6.5%	8.3%	9.1%	9.1%
% of FP17s Relating to Free Repair or Replacements	75	19,852	0.4%	0.9%	1.0%	0.8%
% of FP17s Relating to Continuations	244	19,852	1.2%	0.9%	1.0%	0.9%
% of Patients satisfied with the dentistry they have received	4	5	N/A	92.1%	93.2%	92.5%
% of Patients satisfied with the time they had to wait for an appointment	4	5	N/A	86.9%	88.1%	87.0%

^{*} This is based on patients treated on this contract for their most recent course of treatment.

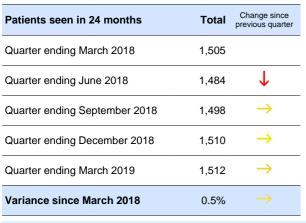


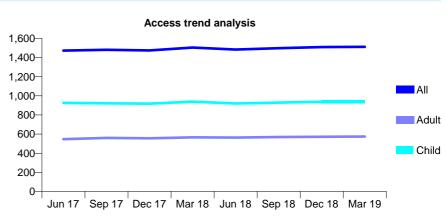
Q52 - Vital Signs At a Glance Contract Report for 112003/0001 - Year end March 2019

Name or company name	King Lane Dental Care
Contract type name	GDS Contract
Purpose of contract	General
Contract start date	12/10/2006
Contract end date	

18/19 Contracted general activity (UDA)	3,725
Carry forward general activity (UDA)	52
18/19 Contracted orthodontic activity (UOA)	0
Carry forward orthodontic activity (UOA)	0
Baseline contract value	£130,447.50

ACCESS*

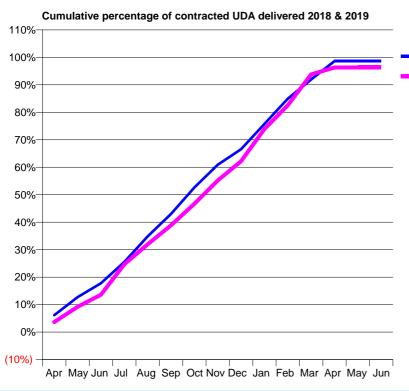




2018

2019

ACTIVITY



Adjusted Scheduled Activity (UDA)		
Month	2018	2019
April	230	136
May	475	343
June	662	508
July	951	920
August	1,297	1,191
September	1,602	1,448
October	1,961	1,740
November	2,268	2,055
December	2,479	2,317
January	2,821	2,753
February	3,165	3,075
March	3,425	3,494
April	3,673	3,587
May	3,673	3,589
June	3,673	3,589

407.						
	Quantity	Base Number	Contract	AT	Region	England
% of FP17s for the same patient ID Re-attending within 3 months - Children	185	1,695	10.9%	10.2%	12.3%	11.8%
% of FP17s for the same patient ID Re-attending within 3 months - Adults	93	739	12.6%	13.9%	15.9%	15.7%
% of FP17s for the same patient ID Re-attending between 3 & 9 months - Children	1,124	1,695	66.3%	61.4%	60.2%	58.9%
% of FP17s for the same patient ID Re-attending between 3 & 9 months - Adults	420	739	56.8%	54.9%	53.0%	50.8%
% of FP17s for Band 1 Urgent Courses	130	2,378	5.5%	8.3%	9.1%	9.1%
% of FP17s Relating to Free Repair or Replacements	2	2,378	0.1%	0.9%	1.0%	0.8%
% of FP17s Relating to Continuations	2	2,378	0.1%	0.9%	1.0%	0.9%
% of Patients satisfied with the dentistry they have received	0	0	N/A	92.1%	93.2%	92.5%
% of Patients satisfied with the time they had to wait for an appointment	0	0	N/A	86.9%	88.1%	87.0%

^{*} This is based on patients treated on this contract for their most recent course of treatment.

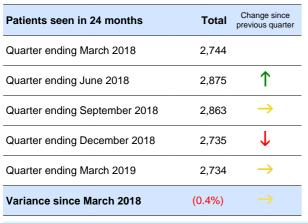


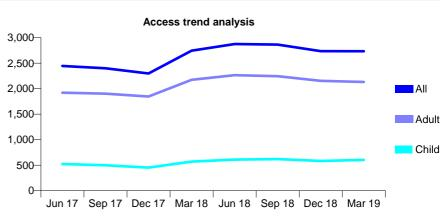
Q52 - Vital Signs At a Glance Contract Report for 112941/0001 - Year end March 2019

Name or company name	The Caulfield Dental Surgery Partnership
Contract type name	GDS Contract
Purpose of contract	General
Contract start date	01/10/2015
Contract end date	

18/19 Contracted general activity (UDA)	8,000
Carry forward general activity (UDA)	0
18/19 Contracted orthodontic activity (UOA)	0
Carry forward orthodontic activity (UOA)	0
Baseline contract value	£236,858.15

ACCESS*

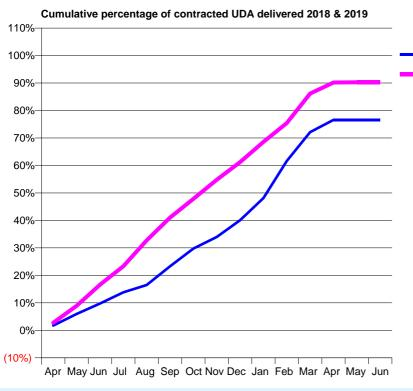




2018

2019

ACTIVITY



Adjusted Scheduled Activity (UDA)			
Month	2018	2019	
April	139	220	
May	476	716	
June	779	1,327	
July	1,106	1,865	
August	1,319	2,620	
September	1,863	3,282	
October	2,381	3,828	
November	2,718	4,385	
December	3,205	4,897	
January	3,851	5,486	
February	4,930	6,035	
March	5,770	6,893	
April	6,126	7,216	
May	6,126	7,221	
June	6,126	7,221	

	Quantity	Base Number	Contract	AT	Region	England
% of FP17s for the same patient ID Re-attending within 3 months - Children	33	837	3.9%	10.2%	12.3%	11.8%
% of FP17s for the same patient ID Re-attending within 3 months - Adults	251	2,694	9.3%	13.9%	15.9%	15.7%
% of FP17s for the same patient ID Re-attending between 3 & 9 months - Children	381	837	45.5%	61.4%	60.2%	58.9%
% of FP17s for the same patient ID Re-attending between 3 & 9 months - Adults	1,139	2,694	42.3%	54.9%	53.0%	50.8%
% of FP17s for Band 1 Urgent Courses	243	3,481	7.0%	8.3%	9.1%	9.1%
% of FP17s Relating to Free Repair or Replacements	23	3,481	0.7%	0.9%	1.0%	0.8%
% of FP17s Relating to Continuations	32	3,481	0.9%	0.9%	1.0%	0.9%
% of Patients satisfied with the dentistry they have received	1	1	N/A	92.1%	93.2%	92.5%
% of Patients satisfied with the time they had to wait for an appointment	1	1	N/A	86.9%	88.1%	87.0%

^{*} This is based on patients treated on this contract for their most recent course of treatment.



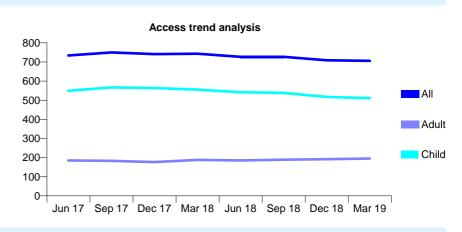
Q52 - Vital Signs At a Glance Contract Report for 117161/0001 - Year end March 2019

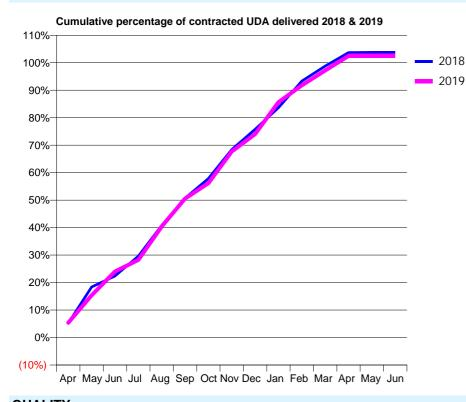
Name or company name	Wells Road Dental Surgery Ltd
Contract type name	GDS Contract
Purpose of contract	General
Contract start date	01/09/2008
Contract end date	

18/19 Contracted general activity (UDA)	1,300
Carry forward general activity (UDA)	-26
18/19 Contracted orthodontic activity (UOA)	0
Carry forward orthodontic activity (UOA)	0
Baseline contract value	£36,102.14

ACCESS*

Patients seen in 24 months	Total	Change since previous quarter
Quarter ending March 2018	743	
Quarter ending June 2018	727	\
Quarter ending September 2018	727	\rightarrow
Quarter ending December 2018	709	1
Quarter ending March 2019	706	\rightarrow
Variance since March 2018	(5.0%)	Ţ





Adjusted Scheduled Activity (UDA)		
Month	2018	2019
April	68	70
May	239	200
June	291	312
July	385	367
August	530	525
September	659	657
October	752	730
November	889	880
December	985	962
January	1,087	1,113
February	1,213	1,193
March	1,284	1,263
April	1,348	1,332
May	1,349	1,332
June	1,349	1,332

QUALITY						
	Quantity	Base Number	Contract	AT	Region	England
% of FP17s for the same patient ID Re-attending within 3 months - Children	36	814	4.4%	10.2%	12.3%	11.8%
% of FP17s for the same patient ID Re-attending within 3 months - Adults	4	171	2.3%	13.9%	15.9%	15.7%
% of FP17s for the same patient ID Re-attending between 3 & 9 months - Children		814	71.0%	61.4%	60.2%	58.9%
% of FP17s for the same patient ID Re-attending between 3 & 9 months - Adults	121	171	70.8%	54.9%	53.0%	50.8%
% of FP17s for Band 1 Urgent Courses		990	0.1%	8.3%	9.1%	9.1%
% of FP17s Relating to Free Repair or Replacements		990	0.0%	0.9%	1.0%	0.8%
% of FP17s Relating to Continuations		990	0.0%	0.9%	1.0%	0.9%
% of Patients satisfied with the dentistry they have received	2	2	N/A	92.1%	93.2%	92.5%
% of Patients satisfied with the time they had to wait for an appointment	1	2	N/A	86.9%	88.1%	87.0%

^{*} This is based on patients treated on this contract for their most recent course of treatment.

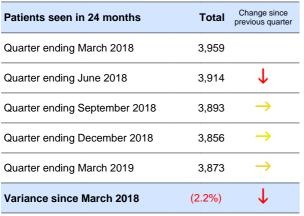


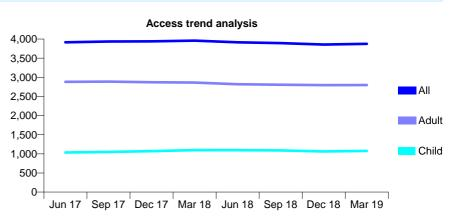
Q52 - Vital Signs At a Glance Contract Report for 117358/0001 - Year end March 2019

Name or company name	Kirkburton Dental Care Ltd	
Contract type name	GDS Contract	
Purpose of contract	General	
Contract start date	01/04/2009	
Contract end date		

18/19 Contracted general activity (UDA)	12,000
Carry forward general activity (UDA)	101
18/19 Contracted orthodontic activity (UOA)	0
Carry forward orthodontic activity (UOA)	0
Baseline contract value	£369,714.89

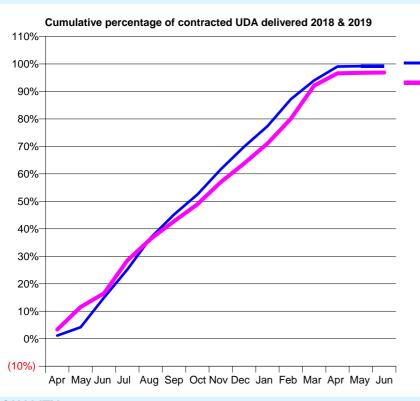
ACCESS*





2018

ACTIVITY



Adjusted Scheduled Activity (UDA)				
Month	2018	2019		
April	139	401		
May	502	1,386		
June	1,792	1,982		
July	3,020	3,418		
August	4,410	4,362		
September	5,421	5,129		
October	6,294	5,870		
November	7,395	6,836		
December	8,381	7,652		
January	9,280	8,523		
February	10,458	9,606		
March	11,281	11,052		
April	11,887	11,592		
May	11,899	11,611		
June	11,899	11,623		

QUALITY

	Quantity	Base Number	Contract	AT	Region	England
% of FP17s for the same patient ID Re-attending within 3 months - Children	112	1,756	6.4%	10.2%	12.3%	11.8%
% of FP17s for the same patient ID Re-attending within 3 months - Adults	621	4,408	14.1%	13.9%	15.9%	15.7%
% of FP17s for the same patient ID Re-attending between 3 & 9 months - Children	1,248	1,756	71.1%	61.4%	60.2%	58.9%
% of FP17s for the same patient ID Re-attending between 3 & 9 months - Adults	2,892	4,408	65.6%	54.9%	53.0%	50.8%
% of FP17s for Band 1 Urgent Courses	366	6,107	6.0%	8.3%	9.1%	9.1%
% of FP17s Relating to Free Repair or Replacements	168	6,107	2.8%	0.9%	1.0%	0.8%
% of FP17s Relating to Continuations	90	6,107	1.5%	0.9%	1.0%	0.9%
% of Patients satisfied with the dentistry they have received	2	2	N/A	92.1%	93.2%	92.5%
% of Patients satisfied with the time they had to wait for an appointment	2	2	N/A	86.9%	88.1%	87.0%

^{*} This is based on patients treated on this contract for their most recent course of treatment.



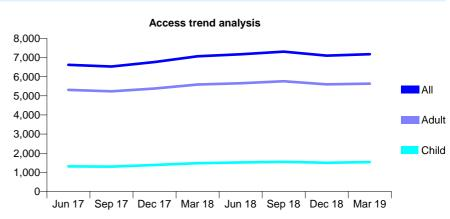
Q52 - Vital Signs At a Glance Contract Report for 118060/0004 - Year end March 2019

Name or company name	Genix Healthcare Ltd
Contract type name	GDS Contract
Purpose of contract	General
Contract start date	01/10/2006
Contract end date	

18/19 Contracted general activity (UDA)	18,700
Carry forward general activity (UDA)	0
18/19 Contracted orthodontic activity (UOA)	0
Carry forward orthodontic activity (UOA)	0
Baseline contract value	£561,259.22

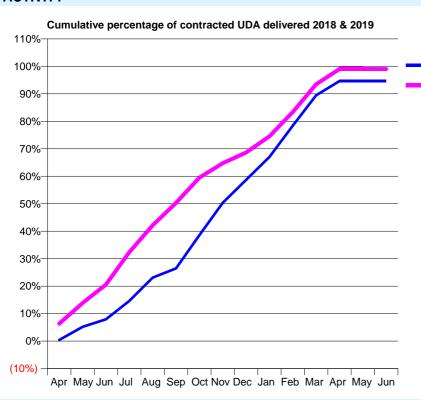
ACCESS*





2019

ACTIVITY



	Adjusted Scheduled Activity (UDA)				
Month	2018	2019			
April	81	1,190			
May	974	2,592			
June	1,486	3,844			
July	2,738	6,054			
August	4,323	7,885			
September	4,949	9,410			
October	7,208	11,123			
November	9,416	12,111			
December	10,972	12,835			
January	12,529	13,937			
February	14,664	15,595			
March	16,731	17,476			
April	17,696	18,515			
May	17,696	18,517			
June	17,696	18,514			

	Quantity	Base Number	Contract	AT	Region	England
% of FP17s for the same patient ID Re-attending within 3 months - Children		2,321	7.5%	10.2%	12.3%	11.8%
% of FP17s for the same patient ID Re-attending within 3 months - Adults	1,041	8,090	12.9%	13.9%	15.9%	15.7%
% of FP17s for the same patient ID Re-attending between 3 & 9 months - Children	1,406	2,321	60.6%	61.4%	60.2%	58.9%
% of FP17s for the same patient ID Re-attending between 3 & 9 months - Adults	4,591	8,090	56.7%	54.9%	53.0%	50.8%
% of FP17s for Band 1 Urgent Courses	772	10,463	7.4%	8.3%	9.1%	9.1%
% of FP17s Relating to Free Repair or Replacements	185	10,463	1.8%	0.9%	1.0%	0.8%
% of FP17s Relating to Continuations	31	10,463	0.3%	0.9%	1.0%	0.9%
% of Patients satisfied with the dentistry they have received	1	1	N/A	92.1%	93.2%	92.5%
% of Patients satisfied with the time they had to wait for an appointment	1	1	N/A	86.9%	88.1%	87.0%

^{*} This is based on patients treated on this contract for their most recent course of treatment.

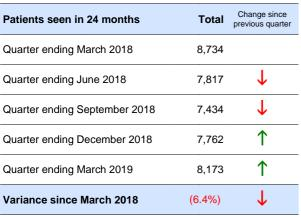


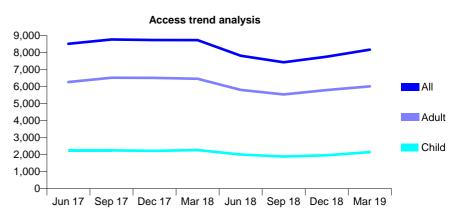
Q52 - Vital Signs At a Glance Contract Report for 118060/0009 - Year end March 2019

Name or company name	Genix Healthcare Ltd
Contract type name	GDS Contract
Purpose of contract	General
Contract start date	01/01/2007
	01/01/2007
Contract end date	

18/19 Contracted general activity (UDA)	23,667
Carry forward general activity (UDA)	858
18/19 Contracted orthodontic activity (UOA)	0
Carry forward orthodontic activity (UOA)	0
Baseline contract value	£588,058.21

ACCESS*

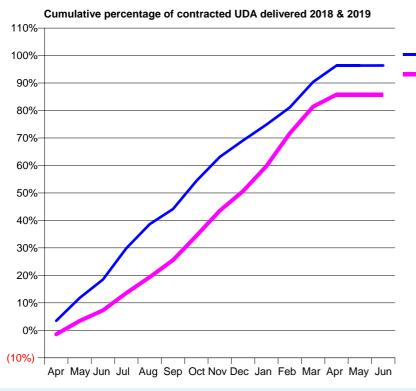




2018

2019

ACTIVITY



Adjusted Scheduled Activity (UDA)				
Month	2018	2019		
April	822	-350		
May	2,786	810		
June	4,375	1,719		
July	7,068	3,213		
August	9,144	4,580		
September	10,443	6,049		
October	12,862	8,144		
November	14,938	10,300		
December	16,353	11,989		
January	17,715	14,146		
February	19,199	16,963		
March	21,389	19,263		
April	22,801	20,297		
May	22,801	20,298		
June	22,809	20,298		

	Quantity	Base Number	Contract	AT	Region	England
% of FP17s for the same patient ID Re-attending within 3 months - Children	209	3,223	6.5%	10.2%	12.3%	11.8%
% of FP17s for the same patient ID Re-attending within 3 months - Adults	757	8,568	8.8%	13.9%	15.9%	15.7%
% of FP17s for the same patient ID Re-attending between 3 & 9 months - Children	1,603	3,223	49.7%	61.4%	60.2%	58.9%
% of FP17s for the same patient ID Re-attending between 3 & 9 months - Adults	4,623	8,568	54.0%	54.9%	53.0%	50.8%
% of FP17s for Band 1 Urgent Courses	775	11,580	6.7%	8.3%	9.1%	9.1%
% of FP17s Relating to Free Repair or Replacements	172	11,580	1.5%	0.9%	1.0%	0.8%
% of FP17s Relating to Continuations	40	11,580	0.3%	0.9%	1.0%	0.9%
% of Patients satisfied with the dentistry they have received	0	1	N/A	92.1%	93.2%	92.5%
% of Patients satisfied with the time they had to wait for an appointment	0	1	N/A	86.9%	88.1%	87.0%

^{*} This is based on patients treated on this contract for their most recent course of treatment.



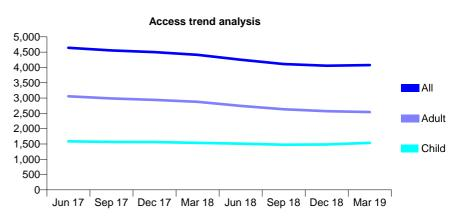
Q52 - Vital Signs At a Glance Contract Report for 118060/0012 - Year end March 2019

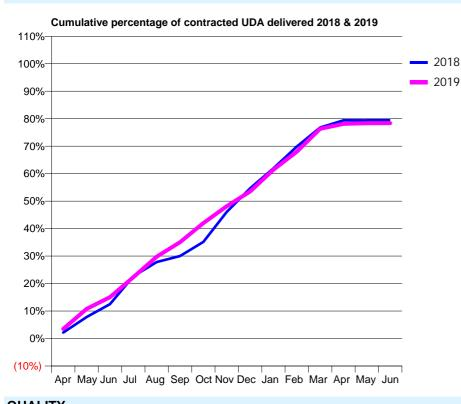
Name or company name	Genix Healthcare Ltd
Contract type name	GDS Contract
Purpose of contract	General
Contract start date	01/04/2007
Contract end date	

18/19 Contracted general activity (UDA)	14,018
Carry forward general activity (UDA)	0
18/19 Contracted orthodontic activity (UOA)	0
Carry forward orthodontic activity (UOA)	0
Baseline contract value	£356,382.12

ACCESS*







	Adjusted Scheduled Activ	vity (UDA)
Month	2018	2019
April	305	491
May	1,097	1,511
June	1,754	2,111
July	3,171	3,130
August	3,900	4,175
September	4,206	4,913
October	4,932	5,889
November	6,462	6,750
December	7,661	7,495
January	8,683	8,611
February	9,791	9,530
March	10,762	10,697
April	11,127	10,954
May	11,126	10,984
June	11,127	10,985

QUALITY						
	Quantity	Base Number	Contract	AT	Region	England
% of FP17s for the same patient ID Re-attending within 3 months - Children	136	1,866	7.3%	10.2%	12.3%	11.8%
% of FP17s for the same patient ID Re-attending within 3 months - Adults	502	3,133	16.0%	13.9%	15.9%	15.7%
% of FP17s for the same patient ID Re-attending between 3 & 9 months - Children	861	1,866	46.1%	61.4%	60.2%	58.9%
% of FP17s for the same patient ID Re-attending between 3 & 9 months - Adults	1,518	3,133	48.5%	54.9%	53.0%	50.8%
% of FP17s for Band 1 Urgent Courses	305	4,998	6.1%	8.3%	9.1%	9.1%
% of FP17s Relating to Free Repair or Replacements	26	4,998	0.5%	0.9%	1.0%	0.8%
% of FP17s Relating to Continuations	28	4,998	0.6%	0.9%	1.0%	0.9%
% of Patients satisfied with the dentistry they have received	0	0	N/A	92.1%	93.2%	92.5%
% of Patients satisfied with the time they had to wait for an appointment	0	0	N/A	86.9%	88.1%	87.0%

^{*} This is based on patients treated on this contract for their most recent course of treatment.

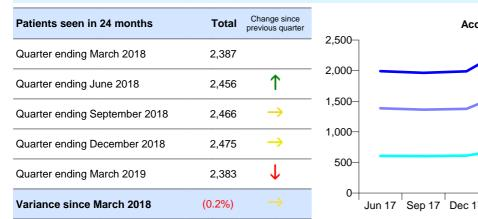


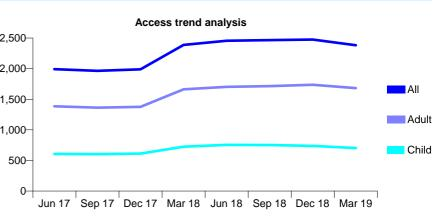
Q52 - Vital Signs At a Glance Contract Report for 118060/0015 - Year end March 2019

Name or company name	Genix Healthcare Ltd
Contract type name	GDS Contract
Purpose of contract	General
Contract start date	01/04/2008
Contract end date	

18/19 Contracted general activity (UDA)	6,000
Carry forward general activity (UDA)	0
18/19 Contracted orthodontic activity (UOA)	0
Carry forward orthodontic activity (UOA)	0
Baseline contract value	£160,810.37

ACCESS*

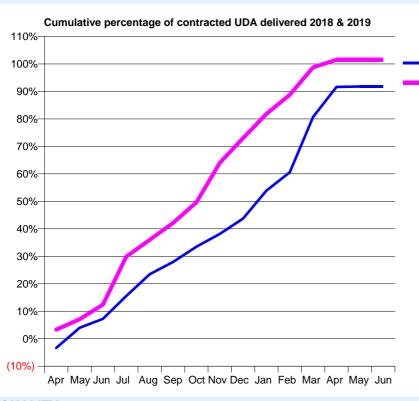




2018

2019

ACTIVITY



	Adjusted Scheduled Activ	vity (UDA)
Month	2018	2019
April	-201	199
May	238	425
June	435	746
July	933	1,793
August	1,408	2,159
September	1,675	2,527
October	2,009	2,977
November	2,289	3,838
December	2,623	4,381
January	3,233	4,908
February	3,634	5,326
March	4,843	5,925
April	5,499	6,090
May	5,508	6,090
June	5,508	6,090

QUALITY

	Quantity	Base Number	Contract	AT	Region	England
% of FP17s for the same patient ID Re-attending within 3 months - Children	66	971	6.8%	10.2%	12.3%	11.8%
% of FP17s for the same patient ID Re-attending within 3 months - Adults	379	2,316	16.4%	13.9%	15.9%	15.7%
% of FP17s for the same patient ID Re-attending between 3 & 9 months - Children	521	971	53.7%	61.4%	60.2%	58.9%
% of FP17s for the same patient ID Re-attending between 3 & 9 months - Adults	1,169	2,316	50.5%	54.9%	53.0%	50.8%
% of FP17s for Band 1 Urgent Courses	224	3,062	7.3%	8.3%	9.1%	9.1%
% of FP17s Relating to Free Repair or Replacements	10	3,062	0.3%	0.9%	1.0%	0.8%
% of FP17s Relating to Continuations	7	3,062	0.2%	0.9%	1.0%	0.9%
% of Patients satisfied with the dentistry they have received	1	1	N/A	92.1%	93.2%	92.5%
% of Patients satisfied with the time they had to wait for an appointment	0	1	N/A	86.9%	88.1%	87.0%

^{*} This is based on patients treated on this contract for their most recent course of treatment.



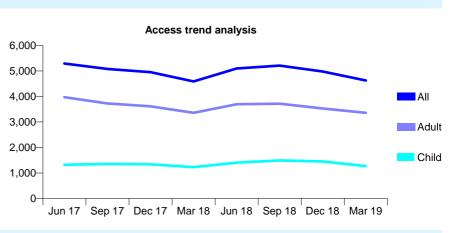
Q52 - Vital Signs At a Glance Contract Report for 118060/0018 - Year end March 2019

Name or company name	Genix Healthcare Ltd
Contract type name	GDS Contract
Purpose of contract	General
Contract start date	01/11/2009
Contract end date	

18/19 Contracted general activity (UDA)	14,000
Carry forward general activity (UDA)	514
18/19 Contracted orthodontic activity (UOA)	0
Carry forward orthodontic activity (UOA)	0
Baseline contract value	£355,146.69

ACCESS*

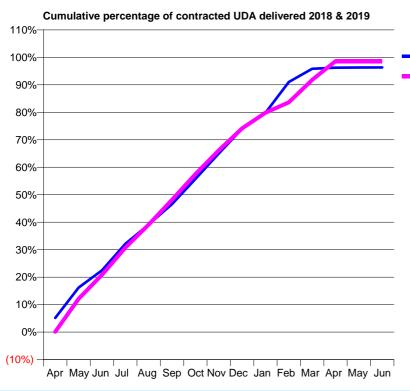




2018

2019

ACTIVITY



	Adjusted Scheduled Activ	ity (UDA)
Month	2018	2019
April	724	17
May	2,270	1,702
June	3,144	2,917
July	4,496	4,300
August	5,483	5,477
September	6,522	6,743
October	7,803	8,046
November	9,097	9,262
December	10,356	10,377
January	11,171	11,177
February	12,742	11,711
March	13,414	12,849
April	13,472	13,802
May	13,479	13,801
June	13,486	13,801

QUALITY

	Quantity	Base Number	Contract	AT	Region	England
% of FP17s for the same patient ID Re-attending within 3 months - Children	108	2,124	5.1%	10.2%	12.3%	11.8%
% of FP17s for the same patient ID Re-attending within 3 months - Adults	513	5,429	9.4%	13.9%	15.9%	15.7%
% of FP17s for the same patient ID Re-attending between 3 & 9 months - Children	1,094	2,124	51.5%	61.4%	60.2%	58.9%
% of FP17s for the same patient ID Re-attending between 3 & 9 months - Adults	2,891	5,429	53.3%	54.9%	53.0%	50.8%
% of FP17s for Band 1 Urgent Courses	1,035	8,018	12.9%	8.3%	9.1%	9.1%
% of FP17s Relating to Free Repair or Replacements	428	8,018	5.3%	0.9%	1.0%	0.8%
% of FP17s Relating to Continuations	24	8,018	0.3%	0.9%	1.0%	0.9%
% of Patients satisfied with the dentistry they have received	3	3	N/A	92.1%	93.2%	92.5%
% of Patients satisfied with the time they had to wait for an appointment	3	3	N/A	86.9%	88.1%	87.0%

^{*} This is based on patients treated on this contract for their most recent course of treatment.



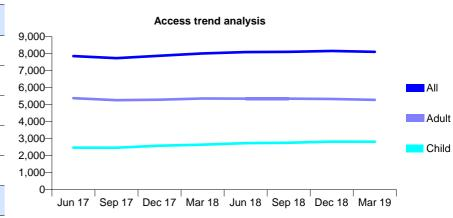
Q52 - Vital Signs At a Glance Contract Report for 118060/0031 - Year end March 2019

Name or company name	Genix Healthcare Ltd
Contract type name	GDS Contract
Purpose of contract	General
Contract start date	01/07/2012
Contract end date	

18/19 Contracted general activity (UDA)	26,800
Carry forward general activity (UDA)	0
18/19 Contracted orthodontic activity (UOA)	0
Carry forward orthodontic activity (UOA)	0
Baseline contract value	£757,030.84

ACCESS*

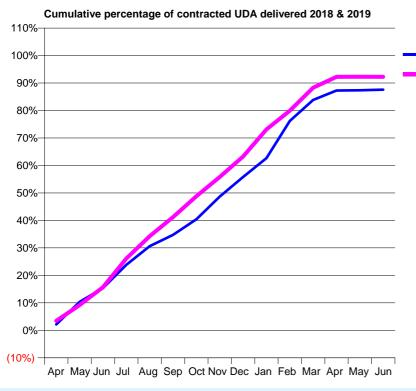




2018

2019

ACTIVITY



	Adjusted Scheduled Activ	vity (UDA)
Month	2018	2019
April	573	925
May	2,773	2,464
June	4,122	4,203
July	6,391	7,006
August	8,210	9,185
September	9,312	11,038
October	10,829	13,074
November	13,053	14,963
December	14,946	16,946
January	16,791	19,592
February	20,424	21,419
March	22,465	23,654
April	23,383	24,725
May	23,410	24,727
June	23,474	24,726

	Quantity	Base Number	Contract	AT	Region	England
% of FP17s for the same patient ID Re-attending within 3 months - Children	490	4,142	11.8%	10.2%	12.3%	11.8%
% of FP17s for the same patient ID Re-attending within 3 months - Adults	1,387	7,177	19.3%	13.9%	15.9%	15.7%
% of FP17s for the same patient ID Re-attending between 3 & 9 months - Children	2,222	4,142	53.6%	61.4%	60.2%	58.9%
% of FP17s for the same patient ID Re-attending between 3 & 9 months - Adults	3,451	7,177	48.1%	54.9%	53.0%	50.8%
% of FP17s for Band 1 Urgent Courses	1,070	11,283	9.5%	8.3%	9.1%	9.1%
% of FP17s Relating to Free Repair or Replacements	58	11,283	0.5%	0.9%	1.0%	0.8%
% of FP17s Relating to Continuations	43	11,283	0.4%	0.9%	1.0%	0.9%
% of Patients satisfied with the dentistry they have received	2	2	N/A	92.1%	93.2%	92.5%
% of Patients satisfied with the time they had to wait for an appointment	2	2	N/A	86.9%	88.1%	87.0%

^{*} This is based on patients treated on this contract for their most recent course of treatment.

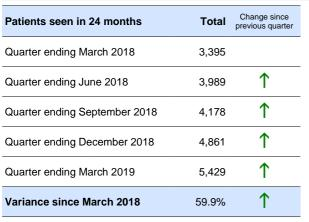


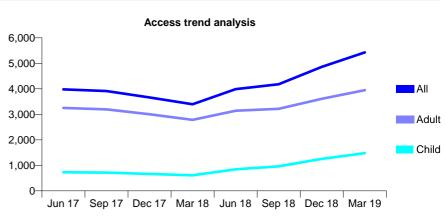
Q52 - Vital Signs At a Glance Contract Report for 121487/0001 - Year end March 2019

Name or company name	Greengates Dental Care
Contract type name	GDS Contract
Purpose of contract	General
Contract start date	01/11/2013
Contract and date	

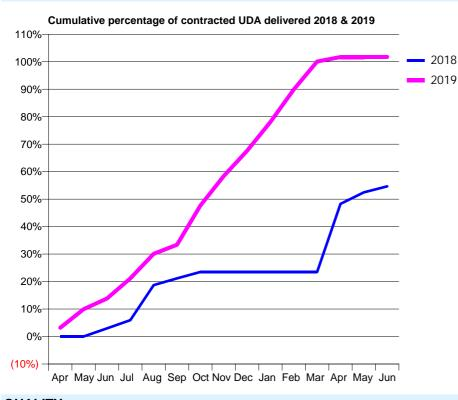
18/19 Contracted general activity (UDA)	15,000
Carry forward general activity (UDA)	0
18/19 Contracted orthodontic activity (UOA)	0
Carry forward orthodontic activity (UOA)	0
Baseline contract value	£383,534.09

ACCESS*





2019



Adjusted Scheduled Acti	vity (UDA)
2018	2019
0	477
0	1,495
442	2,075
892	3,176
2,808	4,516
3,173	5,012
3,524	7,148
3,524	8,761
3,524	10,136
3,524	11,711
3,524	13,489
3,524	15,009
7,242	15,257
7,870	15,259
8,199	15,261
	2018 0 0 442 892 2,808 3,173 3,524 3,524 3,524 3,524 3,524 3,524 7,242 7,870

QUALITY						
	Quantity	Base Number	Contract	AT	Region	England
% of FP17s for the same patient ID Re-attending within 3 months - Children	208	2,680	7.8%	10.2%	12.3%	11.8%
% of FP17s for the same patient ID Re-attending within 3 months - Adults	1,070	7,779	13.8%	13.9%	15.9%	15.7%
% of FP17s for the same patient ID Re-attending between 3 & 9 months - Children	899	2,680	33.5%	61.4%	60.2%	58.9%
% of FP17s for the same patient ID Re-attending between 3 & 9 months - Adults	3,208	7,779	41.2%	54.9%	53.0%	50.8%
% of FP17s for Band 1 Urgent Courses	608	7,853	7.7%	8.3%	9.1%	9.1%
% of FP17s Relating to Free Repair or Replacements	105	7,853	1.3%	0.9%	1.0%	0.8%
% of FP17s Relating to Continuations	31	7,853	0.4%	0.9%	1.0%	0.9%
% of Patients satisfied with the dentistry they have received	4	4	N/A	92.1%	93.2%	92.5%
% of Patients satisfied with the time they had to wait for an appointment	4	4	N/A	86.9%	88.1%	87.0%

^{*} This is based on patients treated on this contract for their most recent course of treatment.

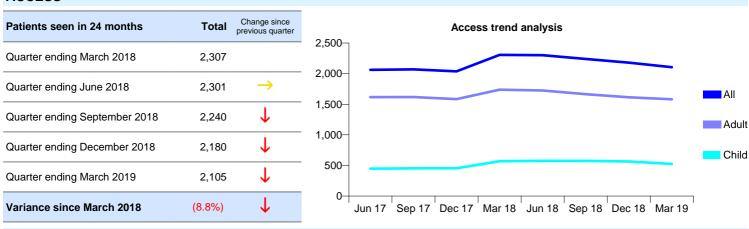


Q52 - Vital Signs At a Glance Contract Report for 122432/0001 - Year end March 2019

Name or company name	BANV Aesthetics Limited
Contract type name	GDS Contract
Purpose of contract	General
Contract start date	09/02/2012
Contract end date	

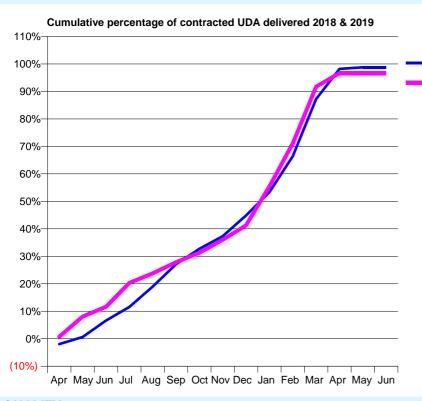
18/19 Contracted general activity (UDA)	7,559
Carry forward general activity (UDA)	92
18/19 Contracted orthodontic activity (UOA)	0
Carry forward orthodontic activity (UOA)	0
Baseline contract value	£204,429.12

ACCESS*



2018

ACTIVITY



	Adjusted Scheduled Acti	vity (UDA)
Month	2018	2019
April	-150	57
May	47	609
June	498	877
July	873	1,536
August	1,436	1,798
September	2,048	2,103
October	2,474	2,365
November	2,822	2,723
December	3,390	3,119
January	4,032	4,190
February	5,024	5,374
March	6,594	6,935
April	7,422	7,307
May	7,467	7,307
June	7,467	7,307

QUALITY

	Quantity	Base Number	Contract	AT	Region	England
% of FP17s for the same patient ID Re-attending within 3 months - Children	58	766	7.6%	10.2%	12.3%	11.8%
% of FP17s for the same patient ID Re-attending within 3 months - Adults	193	1,783	10.8%	13.9%	15.9%	15.7%
% of FP17s for the same patient ID Re-attending between 3 & 9 months - Children	335	766	43.7%	61.4%	60.2%	58.9%
% of FP17s for the same patient ID Re-attending between 3 & 9 months - Adults	553	1,783	31.0%	54.9%	53.0%	50.8%
% of FP17s for Band 1 Urgent Courses	145	2,354	6.2%	8.3%	9.1%	9.1%
% of FP17s Relating to Free Repair or Replacements	4	2,354	0.2%	0.9%	1.0%	0.8%
% of FP17s Relating to Continuations	8	2,354	0.3%	0.9%	1.0%	0.9%
% of Patients satisfied with the dentistry they have received	1	1	N/A	92.1%	93.2%	92.5%
% of Patients satisfied with the time they had to wait for an appointment	1	1	N/A	86.9%	88.1%	87.0%

^{*} This is based on patients treated on this contract for their most recent course of treatment.



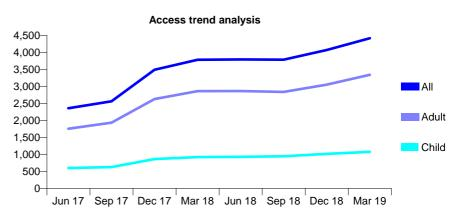
Q52 - Vital Signs At a Glance Contract Report for 122742/0001 - Year end March 2019

Name or company name	Indigo Dental Ltd
Contract type name	GDS Contract
Purpose of contract	General
Contract start date	01/10/2013
Contract end date	

18/19 Contracted general activity (UDA)	10,020
Carry forward general activity (UDA)	256
18/19 Contracted orthodontic activity (UOA)	0
Carry forward orthodontic activity (UOA)	0
Baseline contract value	£268,054.17

ACCESS*

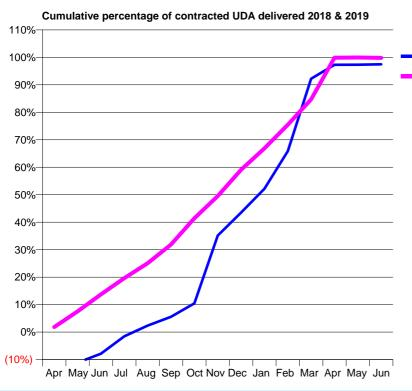




2018

2019

ACTIVITY



	Adjusted Scheduled Activ	ity (UDA)
Month	2018	2019
April	-1,655	187
May	-1,113	757
June	-790	1,374
July	-155	1,968
August	240	2,514
September	560	3,194
October	1,050	4,152
November	3,521	4,963
December	4,359	5,921
January	5,229	6,701
February	6,600	7,562
March	9,241	8,486
April	9,746	10,006
May	9,752	10,012
June	9,764	9,999

	Quantity	Base Number	Contract	AT	Region	England
% of FP17s for the same patient ID Re-attending within 3 months - Children	65	1,373	4.7%	10.2%	12.3%	11.8%
% of FP17s for the same patient ID Re-attending within 3 months - Adults	264	3,492	7.6%	13.9%	15.9%	15.7%
% of FP17s for the same patient ID Re-attending between 3 & 9 months - Children	854	1,373	62.2%	61.4%	60.2%	58.9%
% of FP17s for the same patient ID Re-attending between 3 & 9 months - Adults	1,984	3,492	56.8%	54.9%	53.0%	50.8%
% of FP17s for Band 1 Urgent Courses	194	5,006	3.9%	8.3%	9.1%	9.1%
% of FP17s Relating to Free Repair or Replacements	23	5,006	0.5%	0.9%	1.0%	0.8%
% of FP17s Relating to Continuations	14	5,006	0.3%	0.9%	1.0%	0.9%
% of Patients satisfied with the dentistry they have received	1	1	N/A	92.1%	93.2%	92.5%
% of Patients satisfied with the time they had to wait for an appointment	1	1	N/A	86.9%	88.1%	87.0%

^{*} This is based on patients treated on this contract for their most recent course of treatment.



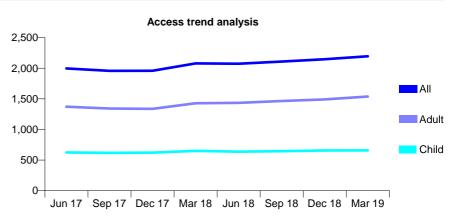
Q52 - Vital Signs At a Glance Contract Report for 123811/0001 - Year end March 2019

Name or company name	Carnegie Dental Clinic Ltd	
Contract type name	GDS Contract	
Purpose of contract	General	
Contract start date	02/07/2007	
Contract end date		

18/19 Contracted general activity (UDA)	8,152
Carry forward general activity (UDA)	24
18/19 Contracted orthodontic activity (UOA)	0
Carry forward orthodontic activity (UOA)	0
Baseline contract value	£222,872.86

ACCESS*

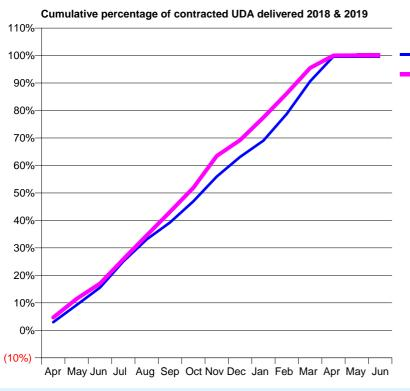




2018

2019

ACTIVITY



	Adjusted Scheduled Activ	vity (UDA)
Month	2018	2019
April	241	381
May	751	934
June	1,266	1,387
July	2,042	2,110
August	2,699	2,815
September	3,200	3,515
October	3,829	4,230
November	4,562	5,174
December	5,144	5,644
January	5,627	6,313
February	6,423	7,028
March	7,387	7,784
April	8,127	8,154
May	8,127	8,157
June	8,128	8,158

	Quantity	Base Number	Contract	AT	Region	England
% of FP17s for the same patient ID Re-attending within 3 months - Children	115	1,376	8.4%	10.2%	12.3%	11.8%
% of FP17s for the same patient ID Re-attending within 3 months - Adults	395	2,563	15.4%	13.9%	15.9%	15.7%
% of FP17s for the same patient ID Re-attending between 3 & 9 months - Children	1,053	1,376	76.5%	61.4%	60.2%	58.9%
% of FP17s for the same patient ID Re-attending between 3 & 9 months - Adults	1,597	2,563	62.3%	54.9%	53.0%	50.8%
% of FP17s for Band 1 Urgent Courses	350	3,878	9.0%	8.3%	9.1%	9.1%
% of FP17s Relating to Free Repair or Replacements	25	3,878	0.6%	0.9%	1.0%	0.8%
% of FP17s Relating to Continuations	29	3,878	0.7%	0.9%	1.0%	0.9%
% of Patients satisfied with the dentistry they have received	1	1	N/A	92.1%	93.2%	92.5%
% of Patients satisfied with the time they had to wait for an appointment	1	1	N/A	86.9%	88.1%	87.0%

^{*} This is based on patients treated on this contract for their most recent course of treatment.

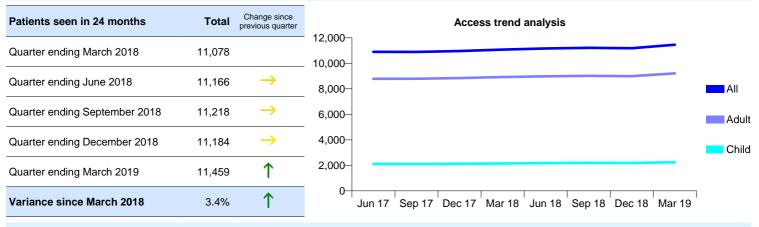


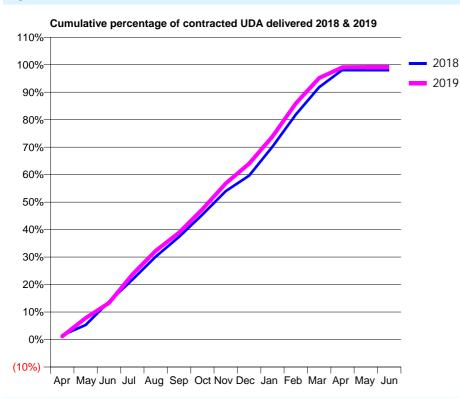
Q52 - Vital Signs At a Glance Contract Report for 125237/0001 - Year end March 2019

Name or company name	Horbury Dental Care Limited
Contract type name	GDS Contract
Purpose of contract	General
Contract start date	01/04/2011
Contract and date	

18/19 Contracted general activity (UDA)	30,037
Carry forward general activity (UDA)	554
18/19 Contracted orthodontic activity (UOA)	0
Carry forward orthodontic activity (UOA)	0
Baseline contract value	£1,160,937.08

ACCESS*





2018	2040
	2019
469	350
1,584	2,349
4,137	3,994
6,536	7,099
9,060	9,699
11,220	11,680
13,648	14,241
16,219	17,062
17,910	19,228
21,080	22,195
24,587	25,810
27,576	28,584
29,484	29,764
29,483	29,780
29,483	29,779
	1,584 4,137 6,536 9,060 11,220 13,648 16,219 17,910 21,080 24,587 27,576 29,484 29,483

QUALITY						
	Quantity	Base Number	Contract	AT	Region	England
% of FP17s for the same patient ID Re-attending within 3 months - Children	260	3,743	6.9%	10.2%	12.3%	11.8%
% of FP17s for the same patient ID Re-attending within 3 months - Adults	1,424	12,593	11.3%	13.9%	15.9%	15.7%
% of FP17s for the same patient ID Re-attending between 3 & 9 months - Children	2,611	3,743	69.8%	61.4%	60.2%	58.9%
% of FP17s for the same patient ID Re-attending between 3 & 9 months - Adults	5,895	12,593	46.8%	54.9%	53.0%	50.8%
% of FP17s for Band 1 Urgent Courses	775	14,961	5.2%	8.3%	9.1%	9.1%
% of FP17s Relating to Free Repair or Replacements	140	14,961	0.9%	0.9%	1.0%	0.8%
% of FP17s Relating to Continuations	245	14,961	1.6%	0.9%	1.0%	0.9%
% of Patients satisfied with the dentistry they have received	6	6	N/A	92.1%	93.2%	92.5%
% of Patients satisfied with the time they had to wait for an appointment	6	6	N/A	86.9%	88.1%	87.0%

^{*} This is based on patients treated on this contract for their most recent course of treatment.



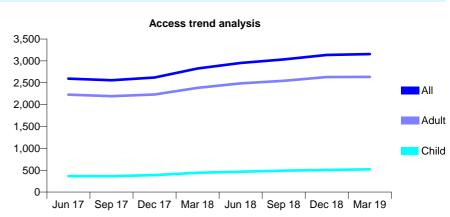
Q52 - Vital Signs At a Glance Contract Report for 128031/0001 - Year end March 2019

Name or company name	JIGL Ltd
Contract type name	GDS Contract
Purpose of contract	General
Contract start date	01/01/2011
Contract end date	

18/19 Contracted general activity (UDA)	8,000
Carry forward general activity (UDA)	0
18/19 Contracted orthodontic activity (UOA)	0
Carry forward orthodontic activity (UOA)	0
Baseline contract value	£261,611.17

ACCESS*

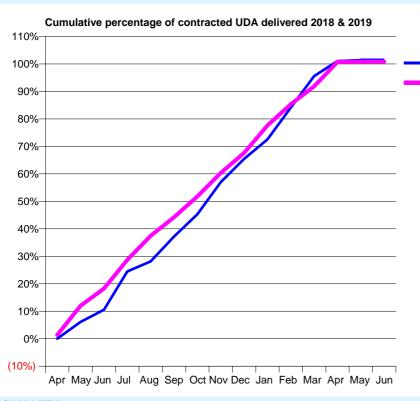




2018

2019

ACTIVITY



	Adjusted Scheduled Activ	rity (UDA)
Month	2018	2019
April	0	112
May	490	962
June	844	1,460
July	1,959	2,295
August	2,251	2,999
September	2,975	3,537
October	3,624	4,143
November	4,559	4,826
December	5,233	5,407
January	5,801	6,208
February	6,730	6,827
March	7,646	7,347
April	8,083	8,057
May	8,111	8,065
June	8,112	8,067

QUALITY

	Quantity	Base Number	Contract	AT	Region	England
% of FP17s for the same patient ID Re-attending within 3 months - Children	28	719	3.9%	10.2%	12.3%	11.8%
% of FP17s for the same patient ID Re-attending within 3 months - Adults	301	3,536	8.5%	13.9%	15.9%	15.7%
% of FP17s for the same patient ID Re-attending between 3 & 9 months - Children	442	719	61.5%	61.4%	60.2%	58.9%
% of FP17s for the same patient ID Re-attending between 3 & 9 months - Adults	2,148	3,536	60.7%	54.9%	53.0%	50.8%
% of FP17s for Band 1 Urgent Courses	367	4,365	8.4%	8.3%	9.1%	9.1%
% of FP17s Relating to Free Repair or Replacements	27	4,365	0.6%	0.9%	1.0%	0.8%
% of FP17s Relating to Continuations	25	4,365	0.6%	0.9%	1.0%	0.9%
% of Patients satisfied with the dentistry they have received	1	2	N/A	92.1%	93.2%	92.5%
% of Patients satisfied with the time they had to wait for an appointment	1	2	N/A	86.9%	88.1%	87.0%

^{*} This is based on patients treated on this contract for their most recent course of treatment.



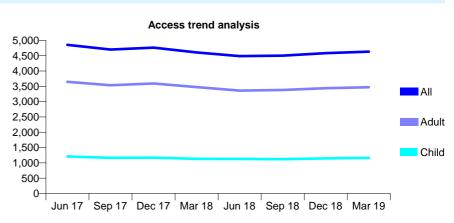
Q52 - Vital Signs At a Glance Contract Report for 128260/0001 - Year end March 2019

Name or company name	Elland Practice Ltd
Contract type name	GDS Contract
Purpose of contract	General
Contract start date	01/08/2008
Contract end date	

18/19 Contracted general activity (UDA)	16,466
Carry forward general activity (UDA)	-315
18/19 Contracted orthodontic activity (UOA)	0
Carry forward orthodontic activity (UOA)	0
Baseline contract value	£474,051.84

ACCESS*

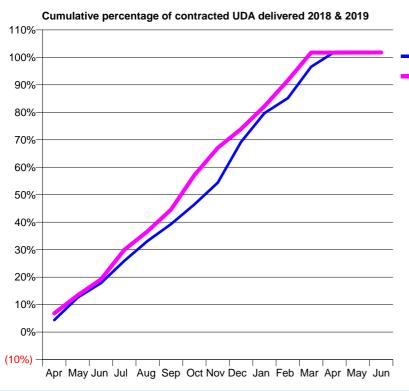
Patients seen in 24 months	Total	Change since previous quarter
Quarter ending March 2018	4,607	
Quarter ending June 2018	4,488	1
Quarter ending September 2018	4,504	\rightarrow
Quarter ending December 2018	4,585	\rightarrow
Quarter ending March 2019	4,633	\rightarrow
Variance since March 2018	0.6%	\rightarrow



2018

2019

ACTIVITY



	Adjusted Scheduled Activ	vity (UDA)
Month	2018	2019
April	723	1,125
May	2,071	2,207
June	2,939	3,163
July	4,270	4,932
August	5,467	6,051
September	6,470	7,344
October	7,651	9,403
November	8,956	11,043
December	11,398	12,171
January	13,122	13,536
February	14,021	15,083
March	15,898	16,750
April	16,786	16,742
May	16,793	16,750
June	16,781	16,754

	Quantity	Base Number	Contract	AT	Region	England
% of FP17s for the same patient ID Re-attending within 3 months - Children	241	2,219	10.9%	10.2%	12.3%	11.8%
% of FP17s for the same patient ID Re-attending within 3 months - Adults	984	6,315	15.6%	13.9%	15.9%	15.7%
% of FP17s for the same patient ID Re-attending between 3 & 9 months - Children	1,530	2,219	68.9%	61.4%	60.2%	58.9%
% of FP17s for the same patient ID Re-attending between 3 & 9 months - Adults	4,089	6,315	64.8%	54.9%	53.0%	50.8%
% of FP17s for Band 1 Urgent Courses	354	8,117	4.4%	8.3%	9.1%	9.1%
% of FP17s Relating to Free Repair or Replacements	65	8,117	0.8%	0.9%	1.0%	0.8%
% of FP17s Relating to Continuations	79	8,117	1.0%	0.9%	1.0%	0.9%
% of Patients satisfied with the dentistry they have received	2	2	N/A	92.1%	93.2%	92.5%
% of Patients satisfied with the time they had to wait for an appointment	2	2	N/A	86.9%	88.1%	87.0%

^{*} This is based on patients treated on this contract for their most recent course of treatment.

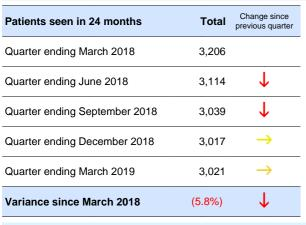


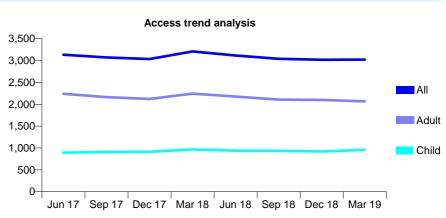
Q52 - Vital Signs At a Glance Contract Report for 129542/0001 - Year end March 2019

Name or company name	Dental Care Centre Ltd
Contract type name	PDS Contract
	PD3 Contract
Purpose of contract	General
Contract start date	01/07/2007
Contract end date	31/03/2019

18/19 Contracted general activity (UDA)	9,341
Carry forward general activity (UDA)	563
18/19 Contracted orthodontic activity (UOA)	0
Carry forward orthodontic activity (UOA)	0
Baseline contract value	£356,956.13

ACCESS*

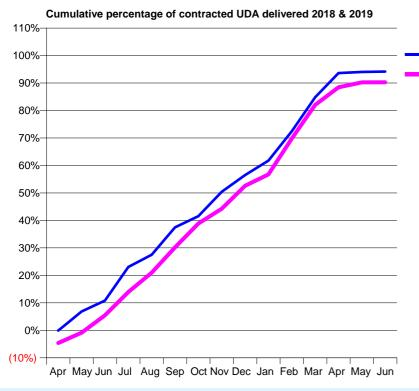




2018

2019

ACTIVITY



Adjusted Scheduled Activity (UDA)				
Month	2018	2019		
April	-13	-433		
May	663	-84		
June	1,045	510		
July	2,226	1,301		
August	2,657	1,959		
September	3,619	2,821		
October	4,012	3,631		
November	4,871	4,134		
December	5,456	4,910		
January	5,965	5,301		
February	7,000	6,519		
March	8,190	7,660		
April	9,043	8,260		
May	9,085	8,430		
June	9,098	8,432		

	Quantity	Base Number	Contract	AT	Region	England
% of FP17s for the same patient ID Re-attending within 3 months - Children		1,589	10.2%	10.2%	12.3%	11.8%
% of FP17s for the same patient ID Re-attending within 3 months - Adults	600	3,240	18.5%	13.9%	15.9%	15.7%
% of FP17s for the same patient ID Re-attending between 3 & 9 months - Children	1,040	1,589	65.4%	61.4%	60.2%	58.9%
% of FP17s for the same patient ID Re-attending between 3 & 9 months - Adults	1,735	3,240	53.5%	54.9%	53.0%	50.8%
% of FP17s for Band 1 Urgent Courses	554	4,788	11.6%	8.3%	9.1%	9.1%
% of FP17s Relating to Free Repair or Replacements	47	4,788	1.0%	0.9%	1.0%	0.8%
% of FP17s Relating to Continuations	51	4,788	1.1%	0.9%	1.0%	0.9%
% of Patients satisfied with the dentistry they have received	1	1	N/A	92.1%	93.2%	92.5%
% of Patients satisfied with the time they had to wait for an appointment	1	1	N/A	86.9%	88.1%	87.0%

^{*} This is based on patients treated on this contract for their most recent course of treatment.

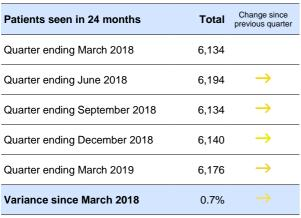


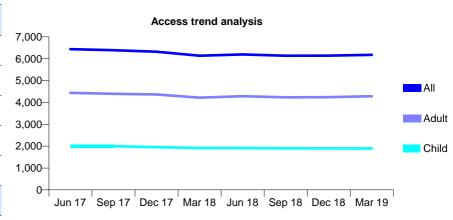
Q52 - Vital Signs At a Glance Contract Report for 129941/0001 - Year end March 2019

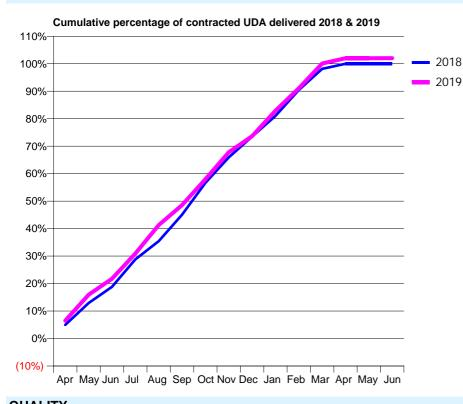
Name or company name	Eclipse (Batley) Ltd
Contract type name	GDS Contract
Purpose of contract	General
Contract start date	06/04/2013
Contract and date	

18/19 Contracted general activity (UDA)	19,148
Carry forward general activity (UDA)	2
18/19 Contracted orthodontic activity (UOA)	0
Carry forward orthodontic activity (UOA)	0
Baseline contract value	£622,824.57

ACCESS*







	Adjusted Scheduled Activ	vity (UDA)
Month	2018	2019
April	950	1,248
May	2,474	3,055
June	3,597	4,165
July	5,512	5,924
August	6,780	7,908
September	8,625	9,292
October	10,844	11,100
November	12,623	12,980
December	14,070	14,101
January	15,512	15,875
February	17,316	17,440
March	18,788	19,167
April	19,144	19,531
May	19,146	19,532
June	19,146	19,535

QUALITY						
	Quantity	Base Number	Contract	AT	Region	England
% of FP17s for the same patient ID Re-attending within 3 months - Children	422	3,550	11.9%	10.2%	12.3%	11.8%
% of FP17s for the same patient ID Re-attending within 3 months - Adults	897	6,373	14.1%	13.9%	15.9%	15.7%
% of FP17s for the same patient ID Re-attending between 3 & 9 months - Children	2,256	3,550	63.5%	61.4%	60.2%	58.9%
% of FP17s for the same patient ID Re-attending between 3 & 9 months - Adults	3,811	6,373	59.8%	54.9%	53.0%	50.8%
% of FP17s for Band 1 Urgent Courses	646	9,581	6.7%	8.3%	9.1%	9.1%
% of FP17s Relating to Free Repair or Replacements	42	9,581	0.4%	0.9%	1.0%	0.8%
% of FP17s Relating to Continuations	24	9,581	0.3%	0.9%	1.0%	0.9%
% of Patients satisfied with the dentistry they have received	5	5	N/A	92.1%	93.2%	92.5%
% of Patients satisfied with the time they had to wait for an appointment	4	5	N/A	86.9%	88.1%	87.0%

^{*} This is based on patients treated on this contract for their most recent course of treatment.

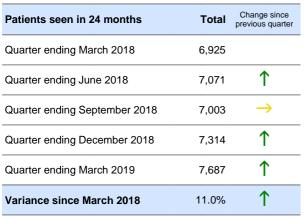


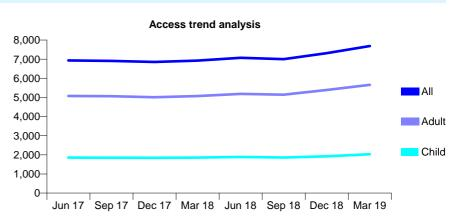
Q52 - Vital Signs At a Glance Contract Report for 131105/0001 - Year end March 2019

Name or company name	Stable Court Dental Surgery Limited
Contract type name	GDS Contract
Purpose of contract	General
Contract start date	12/11/2012
Contract end date	

18/19 Contracted general activity (UDA)	18,488
Carry forward general activity (UDA)	0
18/19 Contracted orthodontic activity (UOA)	0
Carry forward orthodontic activity (UOA)	0
Baseline contract value	£656,471.29

ACCESS*

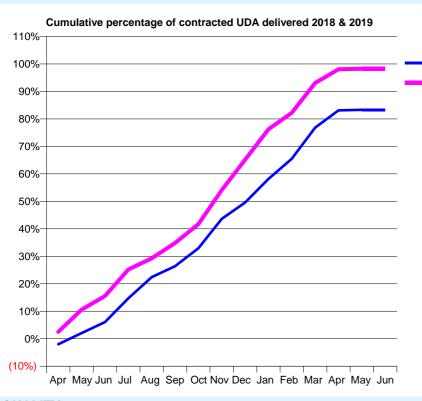




2018

2019

ACTIVITY



	Adjusted Scheduled Acti	vity (UDA)
Month	2018	2019
April	-381	462
May	381	1,958
June	1,118	2,872
July	2,717	4,653
August	4,144	5,407
September	4,875	6,436
October	6,087	7,711
November	8,067	10,004
December	9,159	12,039
January	10,752	14,088
February	12,111	15,201
March	14,200	17,206
April	15,362	18,131
May	15,398	18,162
June	15,401	18,165

QUALITY

	Quantity	Base Number	Contract	AT	Region	England
% of FP17s for the same patient ID Re-attending within 3 months - Children	334	3,452	9.7%	10.2%	12.3%	11.8%
% of FP17s for the same patient ID Re-attending within 3 months - Adults	1,443	9,139	15.8%	13.9%	15.9%	15.7%
% of FP17s for the same patient ID Re-attending between 3 & 9 months - Children	2,221	3,452	64.3%	61.4%	60.2%	58.9%
% of FP17s for the same patient ID Re-attending between 3 & 9 months - Adults	5,195	9,139	56.8%	54.9%	53.0%	50.8%
% of FP17s for Band 1 Urgent Courses	978	11,296	8.7%	8.3%	9.1%	9.1%
% of FP17s Relating to Free Repair or Replacements	52	11,296	0.5%	0.9%	1.0%	0.8%
% of FP17s Relating to Continuations	29	11,296	0.3%	0.9%	1.0%	0.9%
% of Patients satisfied with the dentistry they have received	3	3	N/A	92.1%	93.2%	92.5%
% of Patients satisfied with the time they had to wait for an appointment	2	3	N/A	86.9%	88.1%	87.0%

^{*} This is based on patients treated on this contract for their most recent course of treatment.



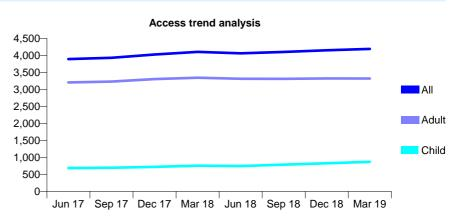
Q52 - Vital Signs At a Glance Contract Report for 131687/0001 - Year end March 2019

Name or company name	Ellis Dental Practice Limited
Contract type name	GDS Contract
Purpose of contract	General
Contract start date	07/04/2010
Contract end date	

18/19 Contracted general activity (UDA)	12,327
Carry forward general activity (UDA)	-167
18/19 Contracted orthodontic activity (UOA)	0
Carry forward orthodontic activity (UOA)	0
Baseline contract value	£371,936.83

ACCESS*

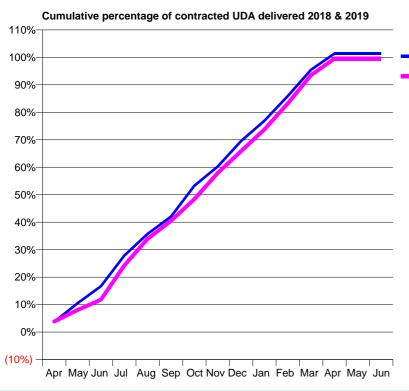




2018

2019

ACTIVITY



Adjusted Scheduled Activity (UD				
Month	2018	2019		
April	463	478		
May	1,301	992		
June	2,058	1,456		
July	3,437	2,991		
August	4,410	4,189		
September	5,182	4,991		
October	6,568	5,965		
November	7,429	7,140		
December	8,571	8,113		
January	9,485	9,092		
February	10,590	10,260		
March	11,773	11,527		
April	12,493	12,268		
May	12,493	12,268		
June	12,494	12,269		

QUALITY

QO/LLITT						
	Quantity	Base Number	Contract	AT	Region	England
% of FP17s for the same patient ID Re-attending within 3 months - Children	92	1,373	6.7%	10.2%	12.3%	11.8%
% of FP17s for the same patient ID Re-attending within 3 months - Adults	801	5,109	15.7%	13.9%	15.9%	15.7%
% of FP17s for the same patient ID Re-attending between 3 & 9 months - Children	869	1,373	63.3%	61.4%	60.2%	58.9%
% of FP17s for the same patient ID Re-attending between 3 & 9 months - Adults	2,943	5,109	57.6%	54.9%	53.0%	50.8%
% of FP17s for Band 1 Urgent Courses	375	6,443	5.8%	8.3%	9.1%	9.1%
% of FP17s Relating to Free Repair or Replacements	74	6,443	1.1%	0.9%	1.0%	0.8%
% of FP17s Relating to Continuations	151	6,443	2.3%	0.9%	1.0%	0.9%
% of Patients satisfied with the dentistry they have received	2	2	N/A	92.1%	93.2%	92.5%
% of Patients satisfied with the time they had to wait for an appointment	2	2	N/A	86.9%	88.1%	87.0%

^{*} This is based on patients treated on this contract for their most recent course of treatment.



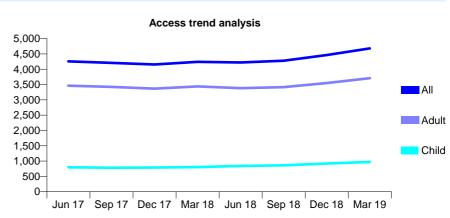
Q52 - Vital Signs At a Glance Contract Report for 132926/0001 - Year end March 2019

Name or company name	The Leeds Dental Team Limited
Contract type name	GDS Contract
Purpose of contract	General
Contract start date	01/12/2007
Contract end date	

18/19 Contracted general activity (UDA)	11,617
Carry forward general activity (UDA)	-147
18/19 Contracted orthodontic activity (UOA)	0
Carry forward orthodontic activity (UOA)	0
Baseline contract value	£347,650.22

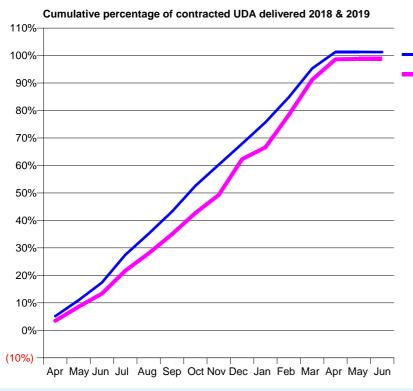
ACCESS*

Patients seen in 24 months	Total	Change since previous quarter
Quarter ending March 2018	4,242	
Quarter ending June 2018	4,222	\rightarrow
Quarter ending September 2018	4,278	\rightarrow
Quarter ending December 2018	4,466	1
Quarter ending March 2019	4,680	1
Variance since March 2018	10.3%	1



2019

ACTIVITY



Adjusted Scheduled Activity (UDA				
Month	2018	2019		
April	596	401		
May	1,276	996		
June	2,016	1,551		
July	3,194	2,518		
August	4,086	3,251		
September	5,020	4,060		
October	6,106	4,957		
November	7,001	5,725		
December	7,885	7,235		
January	8,795	7,734		
February	9,855	9,106		
March	11,069	10,591		
April	11,767	11,458		
May	11,767	11,473		
June	11,764	11,475		

	Quantity	Base Number	Contract	AT	Region	England
% of FP17s for the same patient ID Re-attending within 3 months - Children	109	1,473	7.4%	10.2%	12.3%	11.8%
% of FP17s for the same patient ID Re-attending within 3 months - Adults	972	4,535	21.4%	13.9%	15.9%	15.7%
% of FP17s for the same patient ID Re-attending between 3 & 9 months - Children	883	1,473	59.9%	61.4%	60.2%	58.9%
% of FP17s for the same patient ID Re-attending between 3 & 9 months - Adults	1,991	4,535	43.9%	54.9%	53.0%	50.8%
% of FP17s for Band 1 Urgent Courses	543	5,471	9.9%	8.3%	9.1%	9.1%
% of FP17s Relating to Free Repair or Replacements	51	5,471	0.9%	0.9%	1.0%	0.8%
% of FP17s Relating to Continuations	49	5,471	0.9%	0.9%	1.0%	0.9%
% of Patients satisfied with the dentistry they have received	2	2	N/A	92.1%	93.2%	92.5%
% of Patients satisfied with the time they had to wait for an appointment	2	2	N/A	86.9%	88.1%	87.0%

^{*} This is based on patients treated on this contract for their most recent course of treatment.



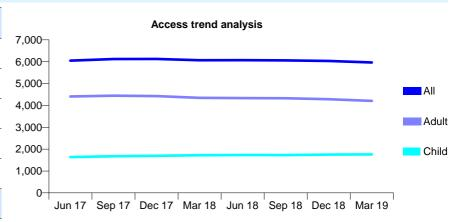
Q52 - Vital Signs At a Glance Contract Report for 133981/0001 - Year end March 2019

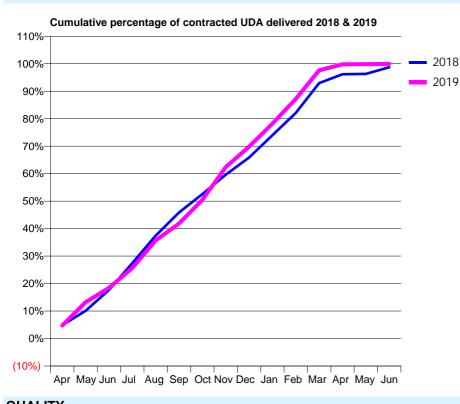
Name or company name	Farsley Dental Practice Limited	
Contract type name	GDS Contract	
Purpose of contract	General	
Contract start date	01/04/2008	
Contract end date		

18/19 Contracted general activity (UDA)	17,651
Carry forward general activity (UDA)	227
18/19 Contracted orthodontic activity (UOA)	0
Carry forward orthodontic activity (UOA)	0
Baseline contract value	£547,278.65

ACCESS*







	Adjusted Scheduled Activ	vity (UDA)
Month	2018	2019
April	853	837
May	1,779	2,336
June	3,118	3,253
July	4,847	4,526
August	6,609	6,299
September	8,092	7,384
October	9,276	8,907
November	10,528	11,015
December	11,622	12,324
January	13,056	13,804
February	14,491	15,391
March	16,408	17,227
April	16,978	17,617
May	16,995	17,625
June	17,424	17,635

QUALITY						
	Quantity	Base Number	Contract	AT	Region	England
% of FP17s for the same patient ID Re-attending within 3 months - Children	176	2,768	6.4%	10.2%	12.3%	11.8%
% of FP17s for the same patient ID Re-attending within 3 months - Adults	826	6,767	12.2%	13.9%	15.9%	15.7%
% of FP17s for the same patient ID Re-attending between 3 & 9 months - Children	1,745	2,768	63.0%	61.4%	60.2%	58.9%
% of FP17s for the same patient ID Re-attending between 3 & 9 months - Adults	4,430	6,767	65.5%	54.9%	53.0%	50.8%
% of FP17s for Band 1 Urgent Courses	652	9,166	7.1%	8.3%	9.1%	9.1%
% of FP17s Relating to Free Repair or Replacements	65	9,166	0.7%	0.9%	1.0%	0.8%
% of FP17s Relating to Continuations	17	9,166	0.2%	0.9%	1.0%	0.9%
% of Patients satisfied with the dentistry they have received	4	5	N/A	92.1%	93.2%	92.5%
% of Patients satisfied with the time they had to wait for an appointment	4	5	N/A	86.9%	88.1%	87.0%

^{*} This is based on patients treated on this contract for their most recent course of treatment.

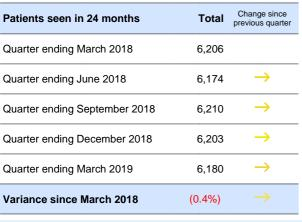


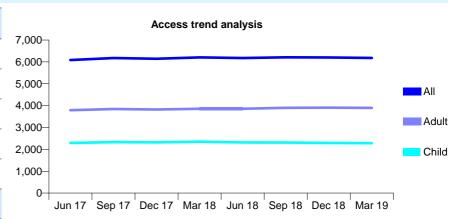
Q52 - Vital Signs At a Glance Contract Report for 135658/0001 - Year end March 2019

Name or company name	Fartown Limited
Contract type name	GDS Contract
Purpose of contract	General
Contract start date	01/05/2013
Contract end date	

18/19 Contracted general activity (UDA)	21,000
Carry forward general activity (UDA)	551
18/19 Contracted orthodontic activity (UOA)	0
Carry forward orthodontic activity (UOA)	0
Baseline contract value	£598,183.93

ACCESS*

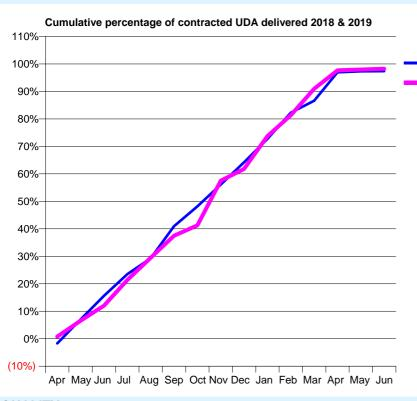




2018

2019

ACTIVITY



Adjusted Scheduled Activity (UDA)					
Month	2018	2019			
April	-367	164			
May	1,477	1,381			
June	3,275	2,524			
July	4,938	4,485			
August	6,150	6,187			
September	8,592	7,868			
October	10,115	8,667			
November	11,783	12,078			
December	13,481	12,974			
January	15,273	15,478			
February	17,275	17,084			
March	18,188	19,096			
April	20,363	20,507			
May	20,430	20,568			
June	20,449	20,630			

	Quantity	Base Number	Contract	AT	Region	England
% of FP17s for the same patient ID Re-attending within 3 months - Children	271	3,515	7.7%	10.2%	12.3%	11.8%
% of FP17s for the same patient ID Re-attending within 3 months - Adults	1,263	6,058	20.8%	13.9%	15.9%	15.7%
% of FP17s for the same patient ID Re-attending between 3 & 9 months - Children	1,927	3,515	54.8%	61.4%	60.2%	58.9%
% of FP17s for the same patient ID Re-attending between 3 & 9 months - Adults	2,988	6,058	49.3%	54.9%	53.0%	50.8%
% of FP17s for Band 1 Urgent Courses	1,196	9,244	12.9%	8.3%	9.1%	9.1%
% of FP17s Relating to Free Repair or Replacements	16	9,244	0.2%	0.9%	1.0%	0.8%
% of FP17s Relating to Continuations	30	9,244	0.3%	0.9%	1.0%	0.9%
% of Patients satisfied with the dentistry they have received	2	2	N/A	92.1%	93.2%	92.5%
% of Patients satisfied with the time they had to wait for an appointment	2	2	N/A	86.9%	88.1%	87.0%

^{*} This is based on patients treated on this contract for their most recent course of treatment.



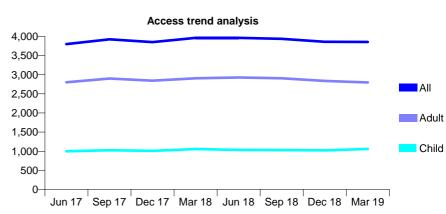
Q52 - Vital Signs At a Glance Contract Report for 138401/0001 - Year end March 2019

Name or company name	Beechwood Dental Practice Ltd
Contract type name	GDS Contract
Purpose of contract	General
Contract start date	01/01/2011
Contract end date	

18/19 Contracted general activity (UDA)	12,770
Carry forward general activity (UDA)	0
18/19 Contracted orthodontic activity (UOA)	0
Carry forward orthodontic activity (UOA)	0
Baseline contract value	£385,623.82

ACCESS*

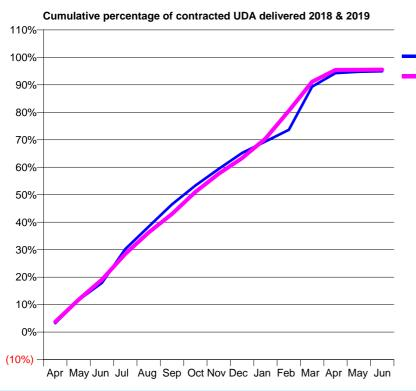




2018

2019

ACTIVITY



	Adjusted Scheduled Activ	rity (UDA)
Month	2018	2019
April	417	479
May	1,494	1,509
June	2,289	2,442
July	3,861	3,638
August	4,904	4,632
September	5,939	5,488
October	6,810	6,515
November	7,585	7,360
December	8,324	8,084
January	8,861	8,995
February	9,400	10,280
March	11,409	11,634
April	12,034	12,183
May	12,100	12,189
June	12,121	12,200

QUALITY

	Quantity	Base Number	Contract	AT	Region	England
% of FP17s for the same patient ID Re-attending within 3 months - Children	155	1,307	11.9%	10.2%	12.3%	11.8%
% of FP17s for the same patient ID Re-attending within 3 months - Adults	927	3,603	25.7%	13.9%	15.9%	15.7%
% of FP17s for the same patient ID Re-attending between 3 & 9 months - Children	518	1,307	39.6%	61.4%	60.2%	58.9%
% of FP17s for the same patient ID Re-attending between 3 & 9 months - Adults	1,259	3,603	34.9%	54.9%	53.0%	50.8%
% of FP17s for Band 1 Urgent Courses	678	4,902	13.8%	8.3%	9.1%	9.1%
% of FP17s Relating to Free Repair or Replacements	243	4,902	5.0%	0.9%	1.0%	0.8%
% of FP17s Relating to Continuations	65	4,902	1.3%	0.9%	1.0%	0.9%
% of Patients satisfied with the dentistry they have received	0	0	N/A	92.1%	93.2%	92.5%
% of Patients satisfied with the time they had to wait for an appointment	0	0	N/A	86.9%	88.1%	87.0%

^{*} This is based on patients treated on this contract for their most recent course of treatment.



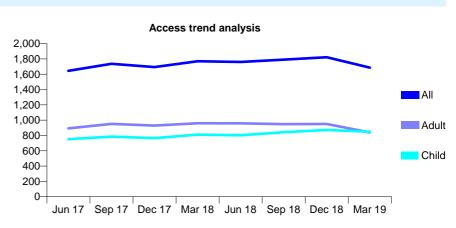
Q52 - Vital Signs At a Glance Contract Report for 138509/0002 - Year end March 2019

Name or company name	Marlborough Road Dental Practice
Contract type name	GDS Contract
Purpose of contract	General
Contract start date	07/09/2010
Contract end date	

18/19 Contracted general activity (UDA)	6,000
Carry forward general activity (UDA)	0
18/19 Contracted orthodontic activity (UOA)	0
Carry forward orthodontic activity (UOA)	0
Baseline contract value	£176,568.57

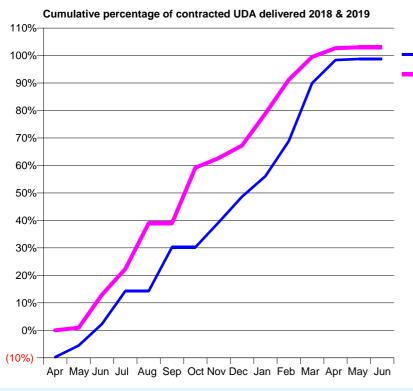
ACCESS*

Patients seen in 24 months	Total	Change since previous quarter
Quarter ending March 2018	1,770	
Quarter ending June 2018	1,761	\rightarrow
Quarter ending September 2018	1,790	\rightarrow
Quarter ending December 2018	1,822	\rightarrow
Quarter ending March 2019	1,687	1
Variance since March 2018	(4.7%)	↓



2019

ACTIVITY



	Adjusted Scheduled Activity (UDA)				
Month	2018	2019			
April	-663	0			
May	-378	55			
June	155	777			
July	968	1,340			
August	968	2,339			
September	2,051	2,339			
October	2,051	3,549			
November	2,666	3,762			
December	3,298	4,035			
January	3,804	4,734			
February	4,671	5,471			
March	6,100	5,970			
April	6,670	6,160			
May	6,695	6,178			
June	6,695	6,178			

	Quantity	Base Number	Contract	AT	Region	England
% of FP17s for the same patient ID Re-attending within 3 months - Children	136	1,891	7.2%	10.2%	12.3%	11.8%
% of FP17s for the same patient ID Re-attending within 3 months - Adults	149	1,316	11.3%	13.9%	15.9%	15.7%
% of FP17s for the same patient ID Re-attending between 3 & 9 months - Children	1,420	1,891	75.1%	61.4%	60.2%	58.9%
% of FP17s for the same patient ID Re-attending between 3 & 9 months - Adults	986	1,316	74.9%	54.9%	53.0%	50.8%
% of FP17s for Band 1 Urgent Courses	155	3,060	5.1%	8.3%	9.1%	9.1%
% of FP17s Relating to Free Repair or Replacements	9	3,060	0.3%	0.9%	1.0%	0.8%
% of FP17s Relating to Continuations	22	3,060	0.7%	0.9%	1.0%	0.9%
% of Patients satisfied with the dentistry they have received	0	0	N/A	92.1%	93.2%	92.5%
% of Patients satisfied with the time they had to wait for an appointment	0	0	N/A	86.9%	88.1%	87.0%

^{*} This is based on patients treated on this contract for their most recent course of treatment.



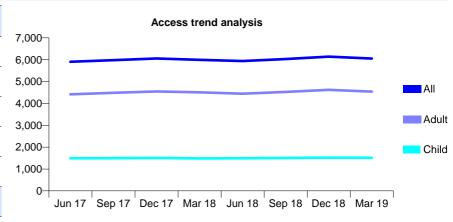
Q52 - Vital Signs At a Glance Contract Report for 138924/0001 - Year end March 2019

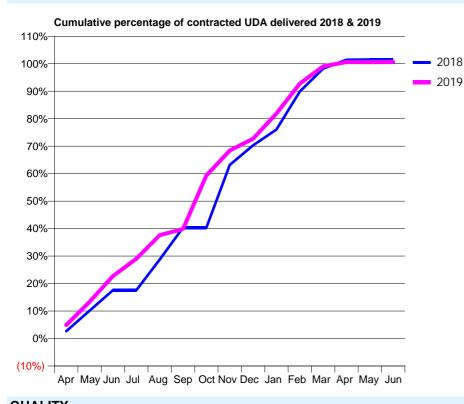
Name or company name	Clayton Dental Practice Ltd
Contract type name	PDS Contract
Purpose of contract	General
Contract start date	01/01/2012
Contract end date	31/12/2021

18/19 Contracted general activity (UDA)	15,103
Carry forward general activity (UDA)	-233
18/19 Contracted orthodontic activity (UOA)	0
Carry forward orthodontic activity (UOA)	0
Baseline contract value	£484,611.18

ACCESS*







	Adjusted Scheduled Acti	vity (UDA)
Month	2018	2019
April	402	743
May	1,534	2,021
June	2,656	3,433
July	2,656	4,380
August	4,338	5,680
September	6,092	6,022
October	6,092	8,964
November	9,542	10,333
December	10,615	10,978
January	11,486	12,369
February	13,573	14,011
March	14,835	14,958
April	15,321	15,193
May	15,337	15,191
June	15,336	15,192

QUALITY						
	Quantity	Base Number	Contract	AT	Region	England
% of FP17s for the same patient ID Re-attending within 3 months - Children	169	2,158	7.8%	10.2%	12.3%	11.8%
% of FP17s for the same patient ID Re-attending within 3 months - Adults	664	5,404	12.3%	13.9%	15.9%	15.7%
% of FP17s for the same patient ID Re-attending between 3 & 9 months - Children	1,206	2,158	55.9%	61.4%	60.2%	58.9%
% of FP17s for the same patient ID Re-attending between 3 & 9 months - Adults	2,332	5,404	43.2%	54.9%	53.0%	50.8%
% of FP17s for Band 1 Urgent Courses	292	7,413	3.9%	8.3%	9.1%	9.1%
% of FP17s Relating to Free Repair or Replacements	110	7,413	1.5%	0.9%	1.0%	0.8%
% of FP17s Relating to Continuations	38	7,413	0.5%	0.9%	1.0%	0.9%
% of Patients satisfied with the dentistry they have received	1	1	N/A	92.1%	93.2%	92.5%
% of Patients satisfied with the time they had to wait for an appointment	1	1	N/A	86.9%	88.1%	87.0%

^{*} This is based on patients treated on this contract for their most recent course of treatment.

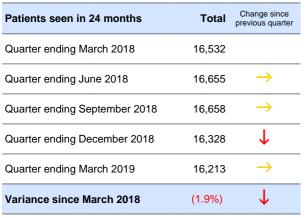


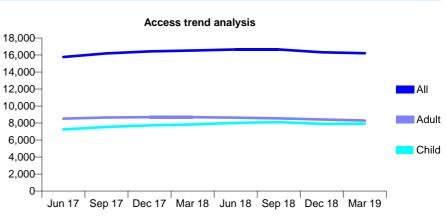
Q52 - Vital Signs At a Glance Contract Report for 139599/0001 - Year end March 2019

Name or company name	Allerton Dental Limited
Contract type name	GDS Contract
Purpose of contract	General
Contract start date	01/08/2014
Contract end date	

18/19 Contracted general activity (UDA)	43,917
Carry forward general activity (UDA)	-589
18/19 Contracted orthodontic activity (UOA)	0
Carry forward orthodontic activity (UOA)	0
Baseline contract value	£1,192,683.71

ACCESS*

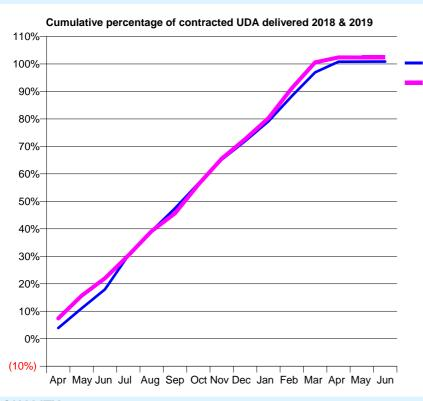




2018

2019

ACTIVITY



	Adjusted Scheduled Acti	vity (UDA)
Month	2018	2019
April	1,733	3,246
May	4,921	6,876
June	8,002	9,662
July	13,505	13,302
August	17,456	17,206
September	21,131	20,043
October	25,156	24,636
November	29,034	28,788
December	32,011	31,895
January	35,239	35,261
February	39,318	40,036
March	43,171	44,174
April	44,898	44,959
May	44,909	44,947
June	44,914	44,947

QUALITY

	Quantity	Base Number	Contract	AT	Region	England
% of FP17s for the same patient ID Re-attending within 3 months - Children	971	12,503	7.8%	10.2%	12.3%	11.8%
% of FP17s for the same patient ID Re-attending within 3 months - Adults	1,316	11,547	11.4%	13.9%	15.9%	15.7%
% of FP17s for the same patient ID Re-attending between 3 & 9 months - Children	7,383	12,503	59.0%	61.4%	60.2%	58.9%
% of FP17s for the same patient ID Re-attending between 3 & 9 months - Adults	7,236	11,547	62.7%	54.9%	53.0%	50.8%
% of FP17s for Band 1 Urgent Courses	1,272	23,624	5.4%	8.3%	9.1%	9.1%
% of FP17s Relating to Free Repair or Replacements	119	23,624	0.5%	0.9%	1.0%	0.8%
% of FP17s Relating to Continuations	58	23,624	0.2%	0.9%	1.0%	0.9%
% of Patients satisfied with the dentistry they have received	5	5	N/A	92.1%	93.2%	92.5%
% of Patients satisfied with the time they had to wait for an appointment	3	5	N/A	86.9%	88.1%	87.0%

^{*} This is based on patients treated on this contract for their most recent course of treatment.

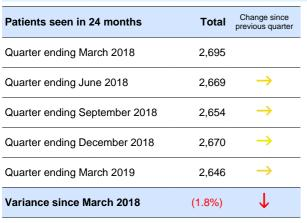


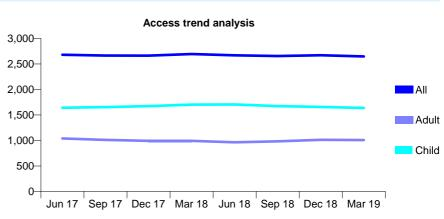
Q52 - Vital Signs At a Glance Contract Report for 140155/0001 - Year end March 2019

Name or company name	S & S Care Limited
Contract type name	GDS Contract
Purpose of contract	General
Contract start date	01/11/2009
Contract end date	

18/19 Contracted general activity (UDA)	6,546
Carry forward general activity (UDA)	-131
18/19 Contracted orthodontic activity (UOA)	0
Carry forward orthodontic activity (UOA)	0
Baseline contract value	£251,966.92

ACCESS*

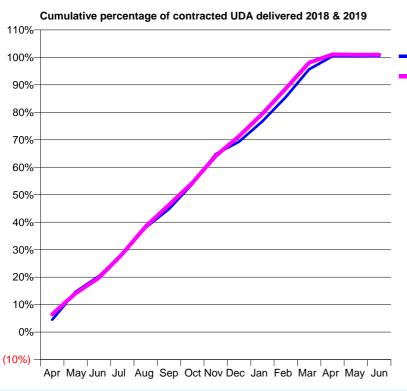




2018

2019

ACTIVITY



	Adjusted Scheduled Activ	ity (UDA)
Month	2018	2019
April	296	426
May	963	925
June	1,334	1,295
July	1,858	1,863
August	2,492	2,518
September	2,934	3,032
October	3,529	3,559
November	4,241	4,200
December	4,536	4,667
January	5,022	5,203
February	5,600	5,804
March	6,261	6,420
April	6,572	6,614
May	6,571	6,606
June	6,574	6,610

QUALITY

407.						
	Quantity	Base Number	Contract	AT	Region	England
% of FP17s for the same patient ID Re-attending within 3 months - Children	330	3,171	10.4%	10.2%	12.3%	11.8%
% of FP17s for the same patient ID Re-attending within 3 months - Adults	67	981	6.8%	13.9%	15.9%	15.7%
% of FP17s for the same patient ID Re-attending between 3 & 9 months - Children	2,234	3,171	70.5%	61.4%	60.2%	58.9%
% of FP17s for the same patient ID Re-attending between 3 & 9 months - Adults	591	981	60.2%	54.9%	53.0%	50.8%
% of FP17s for Band 1 Urgent Courses	139	4,093	3.4%	8.3%	9.1%	9.1%
% of FP17s Relating to Free Repair or Replacements	2	4,093	0.0%	0.9%	1.0%	0.8%
% of FP17s Relating to Continuations	0	4,093	0.0%	0.9%	1.0%	0.9%
% of Patients satisfied with the dentistry they have received	0	0	N/A	92.1%	93.2%	92.5%
% of Patients satisfied with the time they had to wait for an appointment	0	0	N/A	86.9%	88.1%	87.0%

^{*} This is based on patients treated on this contract for their most recent course of treatment.

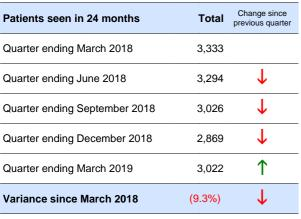


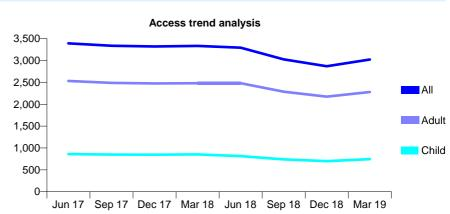
Q52 - Vital Signs At a Glance Contract Report for 140686/0001 - Year end March 2019

Name or company name	C.J. Harker & Associates Ltd
Contract type name	GDS Contract
Purpose of contract	General
Contract start date	01/05/2008
Contract end date	

18/19 Contracted general activity (UDA)	7,582
Carry forward general activity (UDA)	60
18/19 Contracted orthodontic activity (UOA)	0
Carry forward orthodontic activity (UOA)	0
Baseline contract value	£193,471.13

ACCESS*

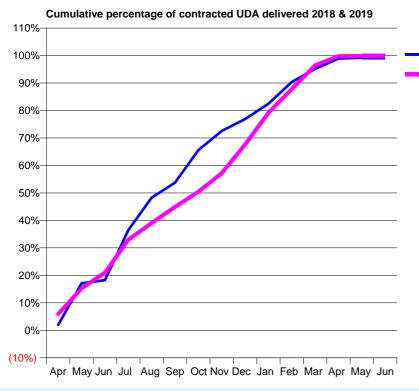




2018

2019

ACTIVITY



	Adjusted Scheduled Activity (UDA)						
Month	2018	2019					
April	152	452					
May	1,300	1,160					
June	1,382	1,592					
July	2,767	2,497					
August	3,663	2,963					
September	4,075	3,404					
October	4,970	3,823					
November	5,500	4,336					
December	5,828	5,126					
January	6,252	6,002					
February	6,852	6,658					
March	7,213	7,309					
April	7,498	7,566					
May	7,522	7,570					
June	7,522	7,570					

	Quantity	Base Number	Contract	AT	Region	England
% of FP17s for the same patient ID Re-attending within 3 months - Children		1,109	5.3%	10.2%	12.3%	11.8%
% of FP17s for the same patient ID Re-attending within 3 months - Adults	240	3,125	7.7%	13.9%	15.9%	15.7%
% of FP17s for the same patient ID Re-attending between 3 & 9 months - Children	631	1,109	56.9%	61.4%	60.2%	58.9%
% of FP17s for the same patient ID Re-attending between 3 & 9 months - Adults	1,138	3,125	36.4%	54.9%	53.0%	50.8%
% of FP17s for Band 1 Urgent Courses	247	4,181	5.9%	8.3%	9.1%	9.1%
% of FP17s Relating to Free Repair or Replacements		4,181	0.4%	0.9%	1.0%	0.8%
% of FP17s Relating to Continuations	58	4,181	1.4%	0.9%	1.0%	0.9%
% of Patients satisfied with the dentistry they have received	2	2	N/A	92.1%	93.2%	92.5%
% of Patients satisfied with the time they had to wait for an appointment		2	N/A	86.9%	88.1%	87.0%

^{*} This is based on patients treated on this contract for their most recent course of treatment.

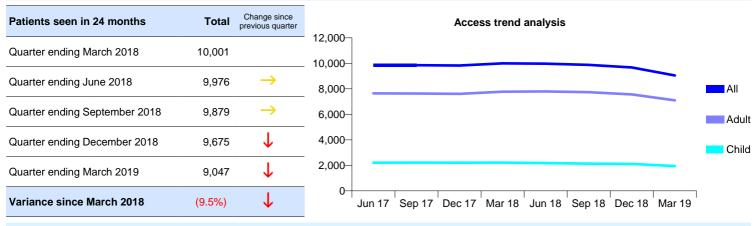


Q52 - Vital Signs At a Glance Contract Report for 140686/0002 - Year end March 2019

Name or company name	C.J. Harker & Associates Ltd
Contract type name	GDS Contract
Purpose of contract	General
Contract start date	01/05/2008
Contract and date	

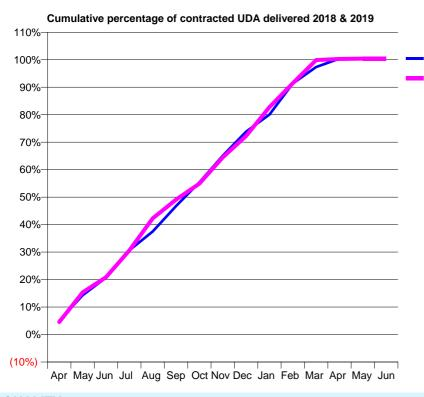
18/19 Contracted general activity (UDA)	24,843
Carry forward general activity (UDA)	-112
18/19 Contracted orthodontic activity (UOA)	0
Carry forward orthodontic activity (UOA)	0
Baseline contract value	£707,239.49

ACCESS*



2018

2019



	Adjusted Scheduled Act	ivity (UDA)
Month	2018	2019
April	1,247	1,139
May	3,547	3,812
June	5,142	5,176
July	7,613	7,597
August	9,314	10,505
September	11,607	12,195
October	13,754	13,640
November	16,166	16,012
December	18,334	17,943
January	19,884	20,563
February	22,691	22,722
March	24,186	24,809
April	24,945	24,910
May	24,956	24,944
June	24,955	24,944

QUALITY						
	Quantity	Base Number	Contract	AT	Region	England
% of FP17s for the same patient ID Re-attending within 3 months - Children	153	3,430	4.5%	10.2%	12.3%	11.8%
% of FP17s for the same patient ID Re-attending within 3 months - Adults	1,102	10,772	10.2%	13.9%	15.9%	15.7%
% of FP17s for the same patient ID Re-attending between 3 & 9 months - Children	2,270	3,430	66.2%	61.4%	60.2%	58.9%
% of FP17s for the same patient ID Re-attending between 3 & 9 months - Adults	5,123	10,772	47.6%	54.9%	53.0%	50.8%
% of FP17s for Band 1 Urgent Courses	967	13,763	7.0%	8.3%	9.1%	9.1%
% of FP17s Relating to Free Repair or Replacements	83	13,763	0.6%	0.9%	1.0%	0.8%
% of FP17s Relating to Continuations	173	13,763	1.3%	0.9%	1.0%	0.9%
% of Patients satisfied with the dentistry they have received	5	5	N/A	92.1%	93.2%	92.5%
% of Patients satisfied with the time they had to wait for an appointment	4	5	N/A	86.9%	88.1%	87.0%

^{*} This is based on patients treated on this contract for their most recent course of treatment.

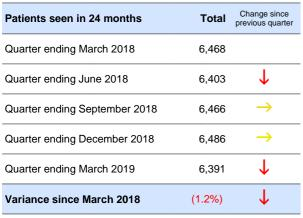


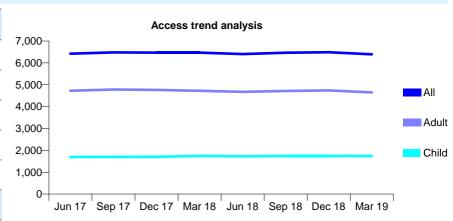
Q52 - Vital Signs At a Glance Contract Report for 141976/0001 - Year end March 2019

Name or company name	Dalton Dental Care
Contract type name	GDS Contract
Purpose of contract	General
Contract start date	01/05/2008
Contract end date	

18/19 Contracted general activity (UDA)	18,170
Carry forward general activity (UDA)	-68
18/19 Contracted orthodontic activity (UOA)	0
Carry forward orthodontic activity (UOA)	0
Baseline contract value	£568,350.52

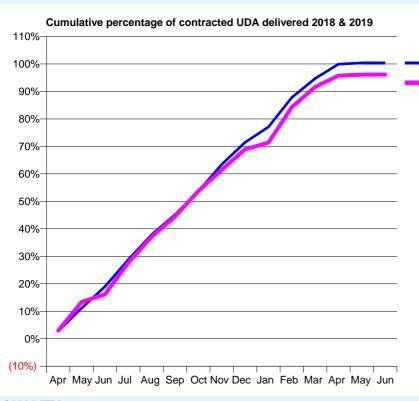
ACCESS*





2018

ACTIVITY



	Adjusted Scheduled Activity (UDA)				
Month	2018	2019			
April	514	538			
May	2,018	2,430			
June	3,451	2,934			
July	5,232	5,031			
August	6,882	6,744			
September	8,200	8,081			
October	9,741	9,766			
November	11,528	11,177			
December	12,983	12,522			
January	14,003	12,967			
February	15,950	15,312			
March	17,209	16,653			
April	18,162	17,396			
May	18,235	17,460			
June	18,238	17,464			

QUALITY

	Quantity	Base Number	Contract	AT	Region	England
% of FP17s for the same patient ID Re-attending within 3 months - Children	175	2,521	6.9%	10.2%	12.3%	11.8%
% of FP17s for the same patient ID Re-attending within 3 months - Adults	894	6,804	13.1%	13.9%	15.9%	15.7%
% of FP17s for the same patient ID Re-attending between 3 & 9 months - Children	1,491	2,521	59.1%	61.4%	60.2%	58.9%
% of FP17s for the same patient ID Re-attending between 3 & 9 months - Adults	4,068	6,804	59.8%	54.9%	53.0%	50.8%
% of FP17s for Band 1 Urgent Courses	565	9,221	6.1%	8.3%	9.1%	9.1%
% of FP17s Relating to Free Repair or Replacements	47	9,221	0.5%	0.9%	1.0%	0.8%
% of FP17s Relating to Continuations	135	9,221	1.5%	0.9%	1.0%	0.9%
% of Patients satisfied with the dentistry they have received	0	0	N/A	92.1%	93.2%	92.5%
% of Patients satisfied with the time they had to wait for an appointment	0	0	N/A	86.9%	88.1%	87.0%

^{*} This is based on patients treated on this contract for their most recent course of treatment.



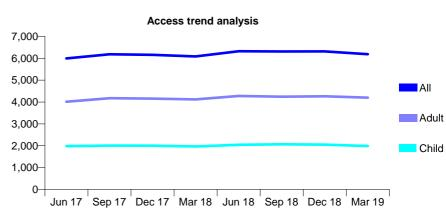
Q52 - Vital Signs At a Glance Contract Report for 143170/0001 - Year end March 2019

Name or company name	Joe Kelly & Associates Ltd
Contract type name	GDS Contract
Purpose of contract	General and Orthodontic
Contract start date	01/11/2011
Contract end date	

18/19 Contracted general activity (UDA)	13,120
Carry forward general activity (UDA)	-162
18/19 Contracted orthodontic activity (UOA)	880
Carry forward orthodontic activity (UOA)	0
Baseline contract value	£477,285.52

ACCESS*

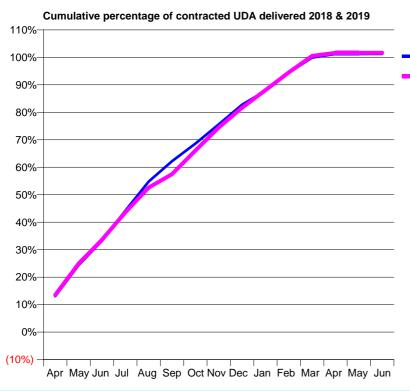




2018

2019

ACTIVITY



Adjusted Scheduled Activ	vity (UDA)
2018	2019
1,716	1,774
3,195	3,273
4,356	4,409
5,793	5,720
7,189	6,902
8,158	7,539
9,000	8,667
9,919	9,766
10,855	10,715
11,527	11,554
12,381	12,398
13,106	13,189
13,278	13,333
13,279	13,334
13,282	13,335
	2018 1,716 3,195 4,356 5,793 7,189 8,158 9,000 9,919 10,855 11,527 12,381 13,106 13,278 13,279

	Quantity	Base Number	Contract	AT	Region	England
% of FP17s for the same patient ID Re-attending within 3 months - Children	234	2,965	7.9%	10.2%	12.3%	11.8%
% of FP17s for the same patient ID Re-attending within 3 months - Adults	530	4,625	11.5%	13.9%	15.9%	15.7%
% of FP17s for the same patient ID Re-attending between 3 & 9 months - Children	1,688	2,965	56.9%	61.4%	60.2%	58.9%
% of FP17s for the same patient ID Re-attending between 3 & 9 months - Adults	1,946	4,625	42.1%	54.9%	53.0%	50.8%
% of FP17s for Band 1 Urgent Courses	305	7,499	4.1%	8.3%	9.1%	9.1%
% of FP17s Relating to Free Repair or Replacements	9	7,499	0.1%	0.9%	1.0%	0.8%
% of FP17s Relating to Continuations	33	7,499	0.4%	0.9%	1.0%	0.9%
% of Patients satisfied with the dentistry they have received	1	1	N/A	92.1%	93.2%	92.5%
% of Patients satisfied with the time they had to wait for an appointment	1	1	N/A	86.9%	88.1%	87.0%

^{*} This is based on patients treated on this contract for their most recent course of treatment.



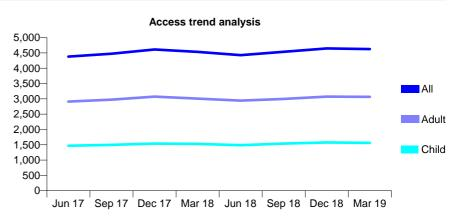
Q52 - Vital Signs At a Glance Contract Report for 143839/0001 - Year end March 2019

Name or company name	Belle Isle Family Dental Practice
Contract type name	GDS Contract
Purpose of contract	General and Orthodontic
Contract start date	01/12/2014
Contract end date	

18/19 Contracted general activity (UDA)	14,200
Carry forward general activity (UDA)	-28
18/19 Contracted orthodontic activity (UOA)	694
Carry forward orthodontic activity (UOA)	-14
Baseline contract value	£442,660.17

ACCESS*

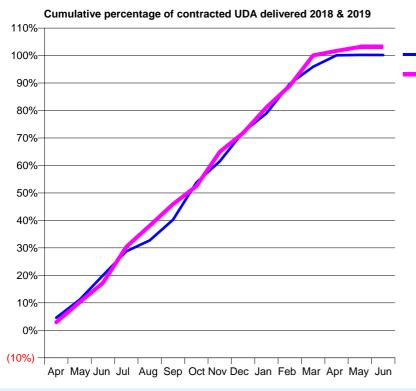




2018

2019

ACTIVITY



	Adjusted Scheduled Act	ivity (UDA)
Month	2018	2019
April	653	416
May	1,584	1,452
June	2,839	2,452
July	4,085	4,317
August	4,646	5,408
September	5,716	6,519
October	7,637	7,452
November	8,729	9,221
December	10,238	10,196
January	11,210	11,526
February	12,740	12,641
March	13,619	14,205
April	14,212	14,441
May	14,231	14,643
June	14,228	14,643

	Quantity	Base Number	Contract	AT	Region	England
% of FP17s for the same patient ID Re-attending within 3 months - Children	210	2,388	8.8%	10.2%	12.3%	11.8%
% of FP17s for the same patient ID Re-attending within 3 months - Adults	431	4,005	10.8%	13.9%	15.9%	15.7%
% of FP17s for the same patient ID Re-attending between 3 & 9 months - Children	1,378	2,388	57.7%	61.4%	60.2%	58.9%
% of FP17s for the same patient ID Re-attending between 3 & 9 months - Adults	2,156	4,005	53.8%	54.9%	53.0%	50.8%
% of FP17s for Band 1 Urgent Courses	319	6,171	5.2%	8.3%	9.1%	9.1%
% of FP17s Relating to Free Repair or Replacements	63	6,171	1.0%	0.9%	1.0%	0.8%
% of FP17s Relating to Continuations	31	6,171	0.5%	0.9%	1.0%	0.9%
% of Patients satisfied with the dentistry they have received	5	5	N/A	92.1%	93.2%	92.5%
% of Patients satisfied with the time they had to wait for an appointment	5	5	N/A	86.9%	88.1%	87.0%

^{*} This is based on patients treated on this contract for their most recent course of treatment.

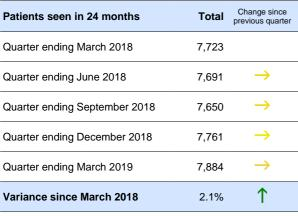


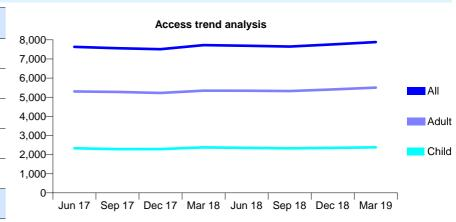
Q52 - Vital Signs At a Glance Contract Report for 144983/0001 - Year end March 2019

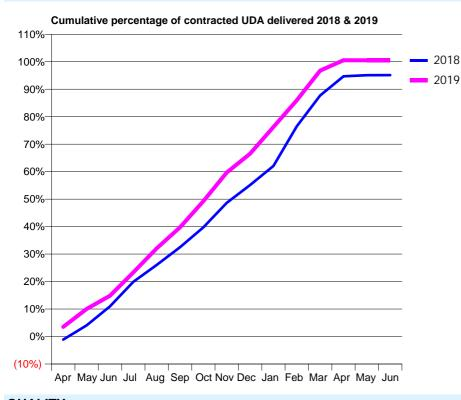
Name or company name	Hick Lane Dental Surgery Ltd.
Contract type name	GDS Contract
Purpose of contract	General
Contract start date	01/10/2008
Contract and data	

18/19 Contracted general activity (UDA)	22,549
Carry forward general activity (UDA)	0
18/19 Contracted orthodontic activity (UOA)	0
Carry forward orthodontic activity (UOA)	0
Baseline contract value	£697,055.28

ACCESS*







Adjusted Scheduled Activity (UDA				
2018	2019			
-256	789			
919	2,261			
2,476	3,345			
4,491	5,265			
5,876	7,233			
7,322	8,959			
8,961	11,113			
10,968	13,458			
12,432	15,004			
13,998	17,196			
17,258	19,391			
19,780	21,818			
21,352	22,670			
21,440	22,668			
21,446	22,668			
	2018 -256 919 2,476 4,491 5,876 7,322 8,961 10,968 12,432 13,998 17,258 19,780 21,352 21,440			

QUALITY						
	Quantity	Base Number	Contract	AT	Region	England
% of FP17s for the same patient ID Re-attending within 3 months - Children	221	3,741	5.9%	10.2%	12.3%	11.8%
% of FP17s for the same patient ID Re-attending within 3 months - Adults	964	8,263	11.7%	13.9%	15.9%	15.7%
% of FP17s for the same patient ID Re-attending between 3 & 9 months - Children	2,415	3,741	64.6%	61.4%	60.2%	58.9%
% of FP17s for the same patient ID Re-attending between 3 & 9 months - Adults	5,125	8,263	62.0%	54.9%	53.0%	50.8%
% of FP17s for Band 1 Urgent Courses	992	11,782	8.4%	8.3%	9.1%	9.1%
% of FP17s Relating to Free Repair or Replacements	163	11,782	1.4%	0.9%	1.0%	0.8%
% of FP17s Relating to Continuations	122	11,782	1.0%	0.9%	1.0%	0.9%
% of Patients satisfied with the dentistry they have received	2	3	N/A	92.1%	93.2%	92.5%
% of Patients satisfied with the time they had to wait for an appointment	3	3	N/A	86.9%	88.1%	87.0%

^{*} This is based on patients treated on this contract for their most recent course of treatment.

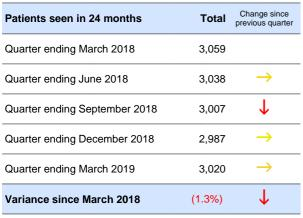


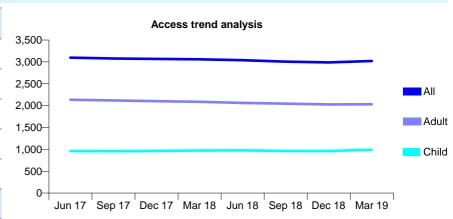
Q52 - Vital Signs At a Glance Contract Report for 145203/0001 - Year end March 2019

Name or company name	Ross Dental Surgeons Ltd
Contract type name	GDS Contract
Purpose of contract	General
Contract start date	01/11/2008
Contract end date	

18/19 Contracted general activity (UDA)	6,100
Carry forward general activity (UDA)	0
18/19 Contracted orthodontic activity (UOA)	0
Carry forward orthodontic activity (UOA)	0
Baseline contract value	£163,364.12

ACCESS*

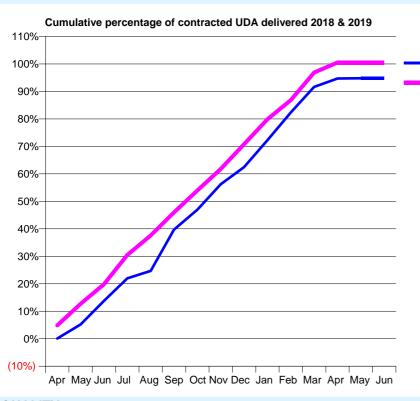




2018

2019

ACTIVITY



Adjusted Scheduled Activity (UDA)				
Month	2018	2019		
April	5	295		
May	318	777		
June	839	1,209		
July	1,340	1,860		
August	1,506	2,292		
September	2,422	2,805		
October	2,866	3,292		
November	3,428	3,769		
December	3,809	4,318		
January	4,405	4,872		
February	5,023	5,296		
March	5,591	5,910		
April	5,776	6,132		
May	5,782	6,131		
June	5,782	6,132		

QUALITY

	Quantity	Base Number	Contract	AT	Region	England
% of FP17s for the same patient ID Re-attending within 3 months - Children	96	1,739	5.5%	10.2%	12.3%	11.8%
% of FP17s for the same patient ID Re-attending within 3 months - Adults	276	3,133	8.8%	13.9%	15.9%	15.7%
% of FP17s for the same patient ID Re-attending between 3 & 9 months - Children	1,345	1,739	77.3%	61.4%	60.2%	58.9%
% of FP17s for the same patient ID Re-attending between 3 & 9 months - Adults	2,102	3,133	67.1%	54.9%	53.0%	50.8%
% of FP17s for Band 1 Urgent Courses	150	4,138	3.6%	8.3%	9.1%	9.1%
% of FP17s Relating to Free Repair or Replacements	15	4,138	0.4%	0.9%	1.0%	0.8%
% of FP17s Relating to Continuations	15	4,138	0.4%	0.9%	1.0%	0.9%
% of Patients satisfied with the dentistry they have received	2	2	N/A	92.1%	93.2%	92.5%
% of Patients satisfied with the time they had to wait for an appointment	2	2	N/A	86.9%	88.1%	87.0%

^{*} This is based on patients treated on this contract for their most recent course of treatment.

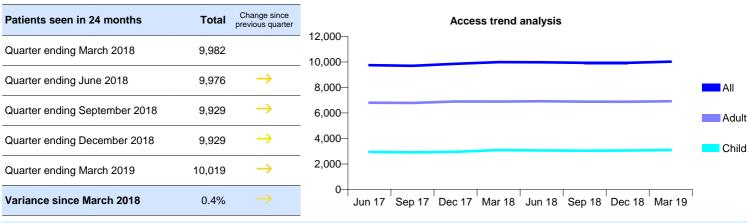


Q52 - Vital Signs At a Glance Contract Report for 145211/0001 - Year end March 2019

Name or company name	Shaw & Associates Dental Surgeons Ltd
Contract type name	GDS Contract
Purpose of contract	General
Contract start date	01/04/2010
Contract end date	

18/19 Contracted general activity (UDA)	31,000
Carry forward general activity (UDA)	-227
18/19 Contracted orthodontic activity (UOA)	0
Carry forward orthodontic activity (UOA)	0
Baseline contract value	£1,033,753.29

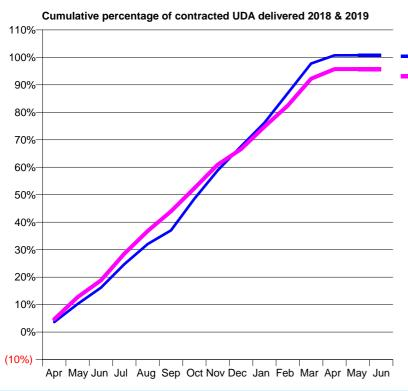
ACCESS*



2018

2019

ACTIVITY



	Adjusted Scheduled Acti	vity (UDA)
Month	2018	2019
April	1,131	1,461
May	3,171	3,952
June	5,013	5,839
July	7,661	8,843
August	9,933	11,406
September	11,487	13,624
October	15,051	16,234
November	18,252	18,904
December	20,962	20,642
January	23,619	23,177
February	26,960	25,558
March	30,300	28,591
April	31,223	29,673
May	31,227	29,681
June	31,227	29,681

QUALITY

QO/LETT 1						
	Quantity	Base Number	Contract	AT	Region	England
% of FP17s for the same patient ID Re-attending within 3 months - Children	488	5,642	8.6%	10.2%	12.3%	11.8%
% of FP17s for the same patient ID Re-attending within 3 months - Adults	1,237	11,725	10.6%	13.9%	15.9%	15.7%
% of FP17s for the same patient ID Re-attending between 3 & 9 months - Children	3,926	5,642	69.6%	61.4%	60.2%	58.9%
% of FP17s for the same patient ID Re-attending between 3 & 9 months - Adults	8,383	11,725	71.5%	54.9%	53.0%	50.8%
% of FP17s for Band 1 Urgent Courses	910	17,498	5.2%	8.3%	9.1%	9.1%
% of FP17s Relating to Free Repair or Replacements	147	17,498	0.8%	0.9%	1.0%	0.8%
% of FP17s Relating to Continuations	108	17,498	0.6%	0.9%	1.0%	0.9%
% of Patients satisfied with the dentistry they have received	2	2	N/A	92.1%	93.2%	92.5%
% of Patients satisfied with the time they had to wait for an appointment	2	2	N/A	86.9%	88.1%	87.0%

^{*} This is based on patients treated on this contract for their most recent course of treatment.

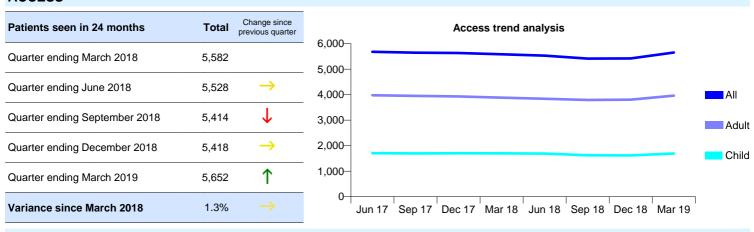


Q52 - Vital Signs At a Glance Contract Report for 145211/0002 - Year end March 2019

Name or company name	Shaw & Associates Dental Surgeons Ltd
Contract type name	GDS Contract
Purpose of contract	General
Contract start date	09/08/2010
Contract end date	

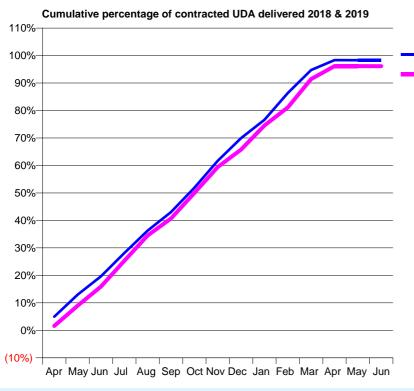
18/19 Contracted general activity (UDA)	19,532
Carry forward general activity (UDA)	332
18/19 Contracted orthodontic activity (UOA)	0
Carry forward orthodontic activity (UOA)	0
Baseline contract value	£515,620.55

ACCESS*



2019

ACTIVITY



	Adjusted Scheduled Acti	vity (UDA)
Month	2018	2019
April	971	308
May	2,534	1,751
June	3,838	3,109
July	5,491	4,941
August	7,094	6,745
September	8,404	7,953
October	10,134	9,768
November	12,051	11,605
December	13,658	12,846
January	14,961	14,557
February	16,865	15,844
March	18,501	17,858
April	19,204	18,783
May	19,200	18,783
June	19,200	18,774

	Quantity	Base Number	Contract	AT	Region	England
% of FP17s for the same patient ID Re-attending within 3 months - Children	307	2,881	10.7%	10.2%	12.3%	11.8%
% of FP17s for the same patient ID Re-attending within 3 months - Adults	724	6,286	11.5%	13.9%	15.9%	15.7%
% of FP17s for the same patient ID Re-attending between 3 & 9 months - Children	1,848	2,881	64.1%	61.4%	60.2%	58.9%
% of FP17s for the same patient ID Re-attending between 3 & 9 months - Adults	4,164	6,286	66.2%	54.9%	53.0%	50.8%
% of FP17s for Band 1 Urgent Courses	413	9,222	4.5%	8.3%	9.1%	9.1%
% of FP17s Relating to Free Repair or Replacements	85	9,222	0.9%	0.9%	1.0%	0.8%
% of FP17s Relating to Continuations	83	9,222	0.9%	0.9%	1.0%	0.9%
% of Patients satisfied with the dentistry they have received	5	5	N/A	92.1%	93.2%	92.5%
% of Patients satisfied with the time they had to wait for an appointment	5	5	N/A	86.9%	88.1%	87.0%

^{*} This is based on patients treated on this contract for their most recent course of treatment.



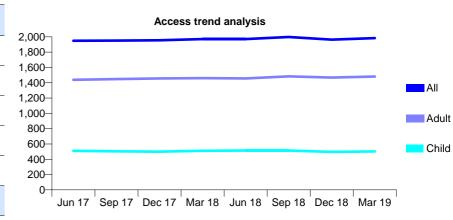
Q52 - Vital Signs At a Glance Contract Report for 145823/0001 - Year end March 2019

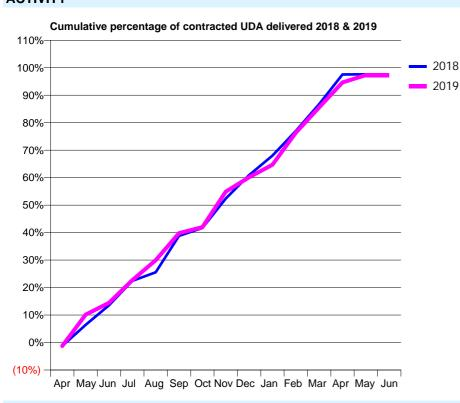
Name or company name	Newsome Practice limited
Contract type name	GDS Contract
Purpose of contract	General
Contract start date	07/03/2012
Contract end date	

18/19 Contracted general activity (UDA)	7,162
Carry forward general activity (UDA)	172
18/19 Contracted orthodontic activity (UOA)	0
Carry forward orthodontic activity (UOA)	0
Baseline contract value	£195,541.92

ACCESS*







-93 459 970	-92 727 1,033
459	727
970	1,033
•	,
1,606	1,626
1,832	2,146
2,780	2,849
2,987	3,007
3,752	3,933
4,361	4,307
4,871	4,633
5,514	5,467
6,212	6,127
6,986	6,779
6,990	6,969
6,990	6,969
	1,606 1,832 2,780 2,987 3,752 4,361 4,871 5,514 6,212 6,986 6,990

QUALITY						
	Quantity	Base Number	Contract	AT	Region	England
% of FP17s for the same patient ID Re-attending within 3 months - Children	49	881	5.6%	10.2%	12.3%	11.8%
% of FP17s for the same patient ID Re-attending within 3 months - Adults	294	2,437	12.1%	13.9%	15.9%	15.7%
% of FP17s for the same patient ID Re-attending between 3 & 9 months - Children	630	881	71.5%	61.4%	60.2%	58.9%
% of FP17s for the same patient ID Re-attending between 3 & 9 months - Adults		2,437	64.4%	54.9%	53.0%	50.8%
% of FP17s for Band 1 Urgent Courses	123	3,314	3.7%	8.3%	9.1%	9.1%
% of FP17s Relating to Free Repair or Replacements	40	3,314	1.2%	0.9%	1.0%	0.8%
% of FP17s Relating to Continuations	21	3,314	0.6%	0.9%	1.0%	0.9%
% of Patients satisfied with the dentistry they have received	1	1	N/A	92.1%	93.2%	92.5%
% of Patients satisfied with the time they had to wait for an appointment	1	1	N/A	86.9%	88.1%	87.0%

^{*} This is based on patients treated on this contract for their most recent course of treatment.

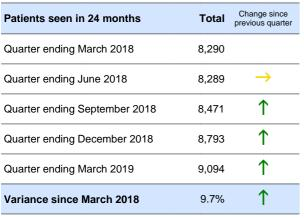


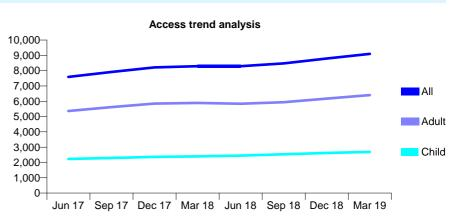
Q52 - Vital Signs At a Glance Contract Report for 148156/0002 - Year end March 2019

Name or company name	Premier Dental Limited
Contract type name	GDS Contract
Purpose of contract	General
Contract start date	01/12/2008
Contract end date	

18/19 Contracted general activity (UDA)	22,574
Carry forward general activity (UDA)	0
18/19 Contracted orthodontic activity (UOA)	0
Carry forward orthodontic activity (UOA)	0
Baseline contract value	£698,587.62

ACCESS*

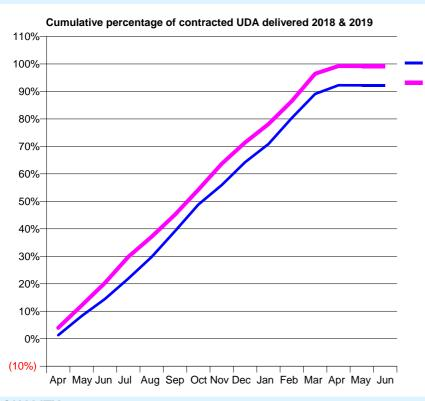




2018

2019

ACTIVITY



	· · · · · · · · · · · · · · · · · · ·	
	Adjusted Scheduled Acti	ivity (UDA)
Month	2018	2019
April	294	900
May	1,863	2,730
June	3,264	4,589
July	4,938	6,727
August	6,725	8,382
September	8,837	10,189
October	11,017	12,248
November	12,623	14,376
December	14,497	16,112
January	15,996	17,630
February	18,136	19,523
March	20,106	21,770
April	20,824	22,400
May	20,820	22,399
June	20,817	22,397

QUALITY

COALIT						
	Quantity	Base Number	Contract	AT	Region	England
% of FP17s for the same patient ID Re-attending within 3 months - Children	169	3,394	5.0%	10.2%	12.3%	11.8%
% of FP17s for the same patient ID Re-attending within 3 months - Adults	613	6,955	8.8%	13.9%	15.9%	15.7%
% of FP17s for the same patient ID Re-attending between 3 & 9 months - Children	1,897	3,394	55.9%	61.4%	60.2%	58.9%
% of FP17s for the same patient ID Re-attending between 3 & 9 months - Adults	3,284	6,955	47.2%	54.9%	53.0%	50.8%
% of FP17s for Band 1 Urgent Courses	485	10,369	4.7%	8.3%	9.1%	9.1%
% of FP17s Relating to Free Repair or Replacements	28	10,369	0.3%	0.9%	1.0%	0.8%
% of FP17s Relating to Continuations	140	10,369	1.4%	0.9%	1.0%	0.9%
% of Patients satisfied with the dentistry they have received	2	2	N/A	92.1%	93.2%	92.5%
% of Patients satisfied with the time they had to wait for an appointment	2	2	N/A	86.9%	88.1%	87.0%

^{*} This is based on patients treated on this contract for their most recent course of treatment.

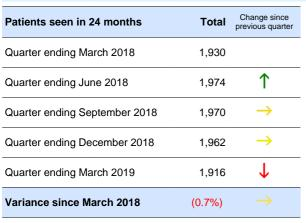


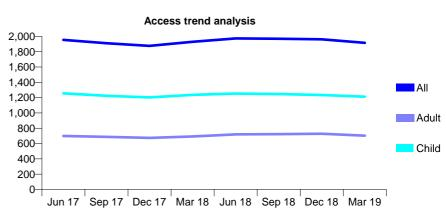
Q52 - Vital Signs At a Glance Contract Report for 149888/0001 - Year end March 2019

Name or company name	CVDC Ltd
Contract type name	GDS Contract
Purpose of contract	General
Contract start date	01/12/2014
Contract end date	

18/19 Contracted general activity (UDA)	5,000
Carry forward general activity (UDA)	-24
18/19 Contracted orthodontic activity (UOA)	0
Carry forward orthodontic activity (UOA)	0
Baseline contract value	£119,681.52

ACCESS*

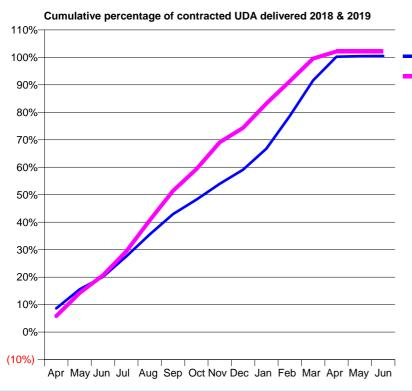




2018

2019

ACTIVITY



Adjusted Scheduled Activ	ity (UDA)
2018	2019
431	292
779	713
1,005	1,033
1,379	1,471
1,776	2,033
2,147	2,571
2,410	2,966
2,700	3,455
2,955	3,717
3,340	4,161
3,934	4,565
4,580	4,977
5,012	5,108
5,022	5,108
5,024	5,108
	2018 431 779 1,005 1,379 1,776 2,147 2,410 2,700 2,955 3,340 3,934 4,580 5,012 5,022

QUALITY

	Quantity	Base Number	Contract	AT	Region	England
% of FP17s for the same patient ID Re-attending within 3 months - Children	152	2,016	7.5%	10.2%	12.3%	11.8%
% of FP17s for the same patient ID Re-attending within 3 months - Adults	168	881	19.1%	13.9%	15.9%	15.7%
% of FP17s for the same patient ID Re-attending between 3 & 9 months - Children	1,359	2,016	67.4%	61.4%	60.2%	58.9%
% of FP17s for the same patient ID Re-attending between 3 & 9 months - Adults	477	881	54.1%	54.9%	53.0%	50.8%
% of FP17s for Band 1 Urgent Courses	99	2,798	3.5%	8.3%	9.1%	9.1%
% of FP17s Relating to Free Repair or Replacements	1	2,798	0.0%	0.9%	1.0%	0.8%
% of FP17s Relating to Continuations	0	2,798	0.0%	0.9%	1.0%	0.9%
% of Patients satisfied with the dentistry they have received	0	0	N/A	92.1%	93.2%	92.5%
% of Patients satisfied with the time they had to wait for an appointment	0	0	N/A	86.9%	88.1%	87.0%

^{*} This is based on patients treated on this contract for their most recent course of treatment.

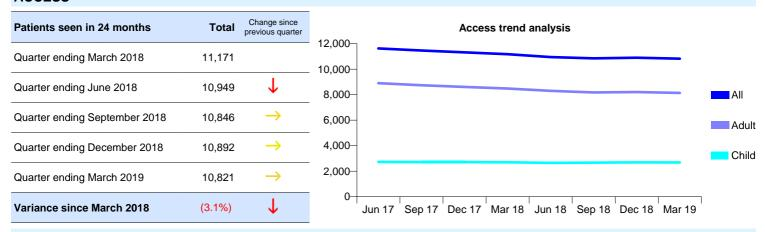


Q52 - Vital Signs At a Glance Contract Report for 151181/0001 - Year end March 2019

Name or company name	Jackro Healthcare Services Ltd	
Contract type name	GDS Contract	
Purpose of contract	General	
Contract start date	01/03/2008	
Contract end date		

18/19 Contracted general activity (UDA)	30,000
Carry forward general activity (UDA)	995
18/19 Contracted orthodontic activity (UOA)	0
Carry forward orthodontic activity (UOA)	0
Baseline contract value	£1,039,359.70

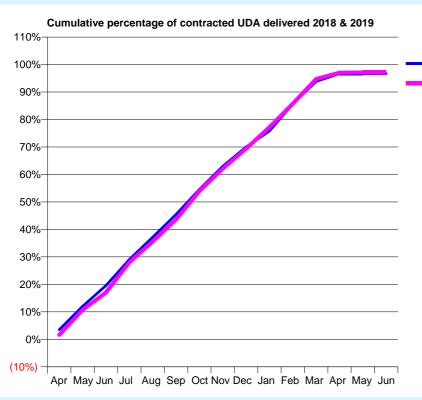
ACCESS*



2018

2019

ACTIVITY



	Adjusted Scheduled Acti	ivity (UDA)
Month	2018	2019
April	1,051	487
May	3,618	3,212
June	5,865	5,106
July	8,717	8,400
August	11,157	10,670
September	13,634	13,071
October	16,365	16,175
November	18,895	18,637
December	21,002	20,801
January	22,742	23,152
February	25,701	25,726
March	28,152	28,419
April	29,002	29,112
May	29,002	29,131
June	29,005	29,130

1						
	Quantity	Base Number	Contract	AT	Region	England
% of FP17s for the same patient ID Re-attending within 3 months - Children	245	4,572	5.4%	10.2%	12.3%	11.8%
% of FP17s for the same patient ID Re-attending within 3 months - Adults	1,212	11,517	10.5%	13.9%	15.9%	15.7%
% of FP17s for the same patient ID Re-attending between 3 & 9 months - Children	3,109	4,572	68.0%	61.4%	60.2%	58.9%
% of FP17s for the same patient ID Re-attending between 3 & 9 months - Adults	6,558	11,517	56.9%	54.9%	53.0%	50.8%
% of FP17s for Band 1 Urgent Courses	860	16,014	5.4%	8.3%	9.1%	9.1%
% of FP17s Relating to Free Repair or Replacements	137	16,014	0.9%	0.9%	1.0%	0.8%
% of FP17s Relating to Continuations	178	16,014	1.1%	0.9%	1.0%	0.9%
% of Patients satisfied with the dentistry they have received	3	3	N/A	92.1%	93.2%	92.5%
% of Patients satisfied with the time they had to wait for an appointment	3	3	N/A	86.9%	88.1%	87.0%

^{*} This is based on patients treated on this contract for their most recent course of treatment.

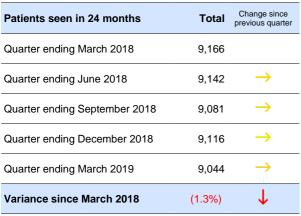


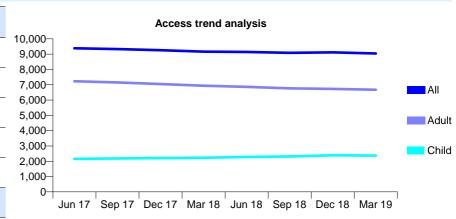
Q52 - Vital Signs At a Glance Contract Report for 151211/0001 - Year end March 2019

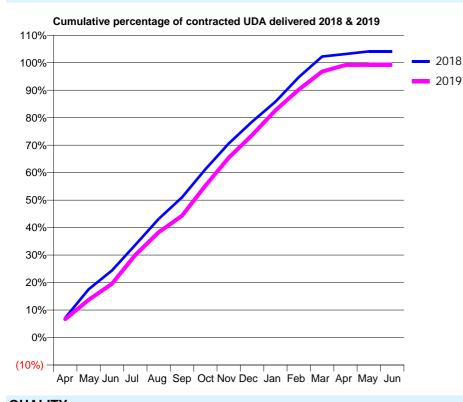
Name or company name	Milne, Spencer & Harris Dental Surgeons
Contract type name	GDS Contract
Purpose of contract	General and Orthodontic
Contract start date	01/04/2010
Contract end date	

18/19 Contracted general activity (UDA)	22,000
Carry forward general activity (UDA)	-440
18/19 Contracted orthodontic activity (UOA)	650
Carry forward orthodontic activity (UOA)	-13
Baseline contract value	£778,331.44

ACCESS*







	Adjusted Scheduled Activ	vity (UDA)
Month	2018	2019
April	1,577	1,471
May	3,864	3,016
June	5,370	4,305
July	7,419	6,613
August	9,502	8,428
September	11,224	9,746
October	13,475	12,159
November	15,532	14,393
December	17,276	16,198
January	18,875	18,185
February	20,847	19,853
March	22,499	21,295
April	22,695	21,818
May	22,907	21,821
June	22,907	21,821
		_

QUALITY						
	Quantity	Base Number	Contract	AT	Region	England
% of FP17s for the same patient ID Re-attending within 3 months - Children	271	3,324	8.2%	10.2%	12.3%	11.8%
% of FP17s for the same patient ID Re-attending within 3 months - Adults	886	7,537	11.8%	13.9%	15.9%	15.7%
% of FP17s for the same patient ID Re-attending between 3 & 9 months - Children	1,721	3,324	51.8%	61.4%	60.2%	58.9%
% of FP17s for the same patient ID Re-attending between 3 & 9 months - Adults		7,537	35.3%	54.9%	53.0%	50.8%
% of FP17s for Band 1 Urgent Courses		10,843	6.8%	8.3%	9.1%	9.1%
% of FP17s Relating to Free Repair or Replacements	138	10,843	1.3%	0.9%	1.0%	0.8%
% of FP17s Relating to Continuations	181	10,843	1.7%	0.9%	1.0%	0.9%
% of Patients satisfied with the dentistry they have received	2	4	N/A	92.1%	93.2%	92.5%
% of Patients satisfied with the time they had to wait for an appointment	3	4	N/A	86.9%	88.1%	87.0%

^{*} This is based on patients treated on this contract for their most recent course of treatment.

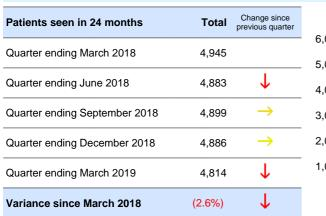


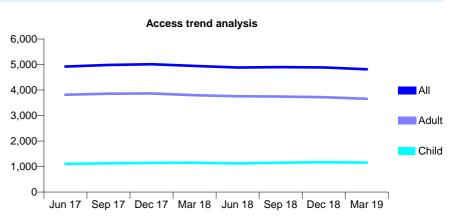
Q52 - Vital Signs At a Glance Contract Report for 151211/0002 - Year end March 2019

Name or company name	Milne, Spencer & Harris Dental Surgeons
Contract type name	GDS Contract
Purpose of contract	General and Orthodontic
Contract start date	01/04/2010
Contract end date	

18/19 Contracted general activity (UDA)	11,795
Carry forward general activity (UDA)	-236
18/19 Contracted orthodontic activity (UOA)	441
Carry forward orthodontic activity (UOA)	-9
Baseline contract value	£411,621.31

ACCESS*

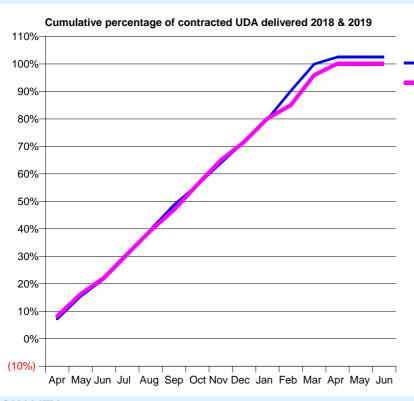




2018

2019

ACTIVITY



	Adjusted Scheduled Activity (UDA)				
Month	2018	2019			
April	850	971			
May	1,818	1,918			
June	2,570	2,615			
July	3,593	3,636			
August	4,690	4,641			
September	5,743	5,530			
October	6,599	6,614			
November	7,536	7,660			
December	8,456	8,445			
January	9,421	9,449			
February	10,639	10,027			
March	11,789	11,312			
April	12,090	11,811			
May	12,090	11,811			
June	12,090	11,811			

QUALITY

	Quantity	Base Number	Contract	AT	Region	England
% of FP17s for the same patient ID Re-attending within 3 months - Children	211	1,963	10.7%	10.2%	12.3%	11.8%
% of FP17s for the same patient ID Re-attending within 3 months - Adults	470	4,115	11.4%	13.9%	15.9%	15.7%
% of FP17s for the same patient ID Re-attending between 3 & 9 months - Children	1,082	1,963	55.1%	61.4%	60.2%	58.9%
% of FP17s for the same patient ID Re-attending between 3 & 9 months - Adults	1,152	4,115	28.0%	54.9%	53.0%	50.8%
% of FP17s for Band 1 Urgent Courses	425	6,150	6.9%	8.3%	9.1%	9.1%
% of FP17s Relating to Free Repair or Replacements	56	6,150	0.9%	0.9%	1.0%	0.8%
% of FP17s Relating to Continuations	115	6,150	1.9%	0.9%	1.0%	0.9%
% of Patients satisfied with the dentistry they have received	0	0	N/A	92.1%	93.2%	92.5%
% of Patients satisfied with the time they had to wait for an appointment	0	0	N/A	86.9%	88.1%	87.0%

^{*} This is based on patients treated on this contract for their most recent course of treatment.

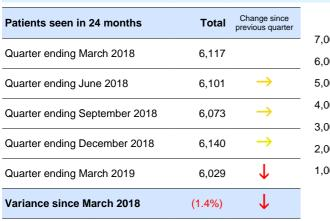


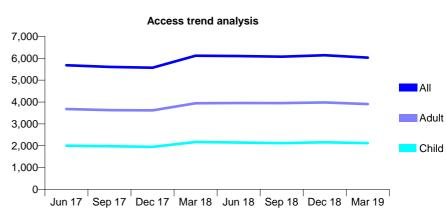
Q52 - Vital Signs At a Glance Contract Report for 151386/0002 - Year end March 2019

Name or company name	The Centre of Advanced Dentistry Yorkshire
Contract type name	GDS Contract
Purpose of contract	General
Contract start date	01/07/2015
Contract end date	

18/19 Contracted general activity (UDA)	21,059
Carry forward general activity (UDA)	-58
18/19 Contracted orthodontic activity (UOA)	0
Carry forward orthodontic activity (UOA)	0
Baseline contract value	£503,183.35

ACCESS*

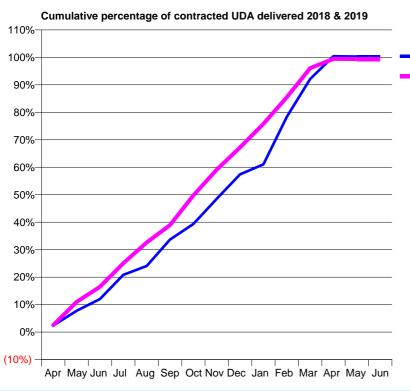




2018

2019

ACTIVITY



	Adjusted Scheduled Activ	vity (UDA)
Month	2018	2019
April	506	541
May	1,636	2,315
June	2,538	3,478
July	4,385	5,277
August	5,074	6,868
September	7,094	8,207
October	8,287	10,477
November	10,224	12,451
December	12,096	14,160
January	12,856	15,963
February	16,498	17,999
March	19,398	20,229
April	21,145	20,940
May	21,117	20,930
June	21,117	20,930

	Quantity	Base Number	Contract	AT	Region	England
% of FP17s for the same patient ID Re-attending within 3 months - Children	312	3,339	9.3%	10.2%	12.3%	11.8%
% of FP17s for the same patient ID Re-attending within 3 months - Adults	1,070	6,052	17.7%	13.9%	15.9%	15.7%
% of FP17s for the same patient ID Re-attending between 3 & 9 months - Children	1,770	3,339	53.0%	61.4%	60.2%	58.9%
% of FP17s for the same patient ID Re-attending between 3 & 9 months - Adults	3,017	6,052	49.9%	54.9%	53.0%	50.8%
% of FP17s for Band 1 Urgent Courses	881	9,299	9.5%	8.3%	9.1%	9.1%
% of FP17s Relating to Free Repair or Replacements	46	9,299	0.5%	0.9%	1.0%	0.8%
% of FP17s Relating to Continuations	28	9,299	0.3%	0.9%	1.0%	0.9%
% of Patients satisfied with the dentistry they have received	4	4	N/A	92.1%	93.2%	92.5%
% of Patients satisfied with the time they had to wait for an appointment	3	4	N/A	86.9%	88.1%	87.0%

^{*} This is based on patients treated on this contract for their most recent course of treatment.



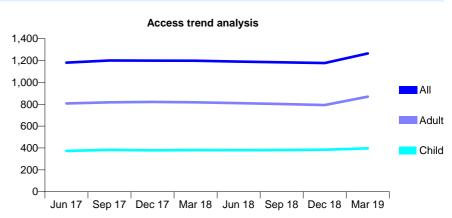
Q52 - Vital Signs At a Glance Contract Report for 151823/0001 - Year end March 2019

Name or company name	Brighouse Dental Team Ltd
Contract type name	GDS Contract
Purpose of contract	General
Contract start date	26/10/2013
Contract end date	

18/19 Contracted general activity (UDA)	3,400
Carry forward general activity (UDA)	57
18/19 Contracted orthodontic activity (UOA)	0
Carry forward orthodontic activity (UOA)	0
Baseline contract value	£92,495.79

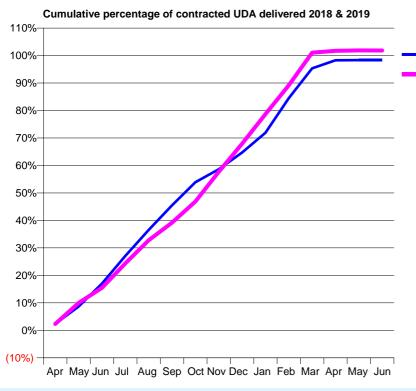
ACCESS*

Patients seen in 24 months	Total	Change since previous quarter
Quarter ending March 2018	1,198	
Quarter ending June 2018	1,190	\rightarrow
Quarter ending September 2018	1,183	\rightarrow
Quarter ending December 2018	1,177	\rightarrow
Quarter ending March 2019	1,265	1
Variance since March 2018	5.6%	1



2019

ACTIVITY



Adjusted Scheduled Activity (UDA)				
Month	2018	2019		
April	79	79		
May	295	340		
June	578	525		
July	920	829		
August	1,242	1,114		
September	1,545	1,332		
October	1,832	1,594		
November	1,993	1,961		
December	2,200	2,309		
January	2,444	2,675		
February	2,873	3,033		
March	3,241	3,435		
April	3,341	3,459		
May	3,343	3,464		
June	3,343	3,462		

	Quantity	Base Number	Contract	AT	Region	England
% of FP17s for the same patient ID Re-attending within 3 months - Children	69	667	10.3%	10.2%	12.3%	11.8%
% of FP17s for the same patient ID Re-attending within 3 months - Adults	417	1,573	26.5%	13.9%	15.9%	15.7%
% of FP17s for the same patient ID Re-attending between 3 & 9 months - Children	451	667	67.6%	61.4%	60.2%	58.9%
% of FP17s for the same patient ID Re-attending between 3 & 9 months - Adults	877	1,573	55.8%	54.9%	53.0%	50.8%
% of FP17s for Band 1 Urgent Courses	195	2,187	8.9%	8.3%	9.1%	9.1%
% of FP17s Relating to Free Repair or Replacements	9	2,187	0.4%	0.9%	1.0%	0.8%
% of FP17s Relating to Continuations	6	2,187	0.3%	0.9%	1.0%	0.9%
% of Patients satisfied with the dentistry they have received	0	0	N/A	92.1%	93.2%	92.5%
% of Patients satisfied with the time they had to wait for an appointment	0	0	N/A	86.9%	88.1%	87.0%

^{*} This is based on patients treated on this contract for their most recent course of treatment.



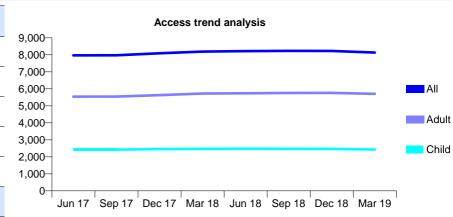
Q52 - Vital Signs At a Glance Contract Report for 154520/0001 - Year end March 2019

Name or company name	K S Hunjan Associates Limited
Contract type name	GDS Contract
Purpose of contract	General
Contract start date	01/04/2010
Contract and date	

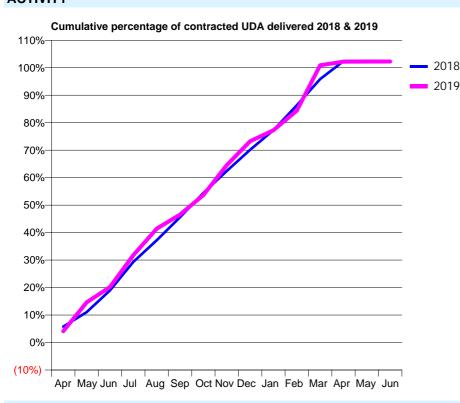
18/19 Contracted general activity (UDA)	25,000
Carry forward general activity (UDA)	-500
18/19 Contracted orthodontic activity (UOA)	0
Carry forward orthodontic activity (UOA)	0
Baseline contract value	£807,638.32

ACCESS*





ACTIVITY



Adjusted Scheduled Activity (UDA)				
2018	2019			
1,447	1,037			
2,764	3,648			
4,736	5,053			
7,336	7,943			
9,303	10,361			
11,396	11,638			
13,607	13,414			
15,604	16,135			
17,528	18,306			
19,320	19,313			
21,583	21,097			
23,961	25,221			
25,603	25,553			
25,617	25,554			
25,616	25,570			
	2018 1,447 2,764 4,736 7,336 9,303 11,396 13,607 15,604 17,528 19,320 21,583 23,961 25,603 25,617			

QUALITY Quantity **Base Number** Contract ΑT Region **England** 10.2% % of FP17s for the same patient ID Re-attending within 3 months - Children 9.4% 12.3% 11.8% 391 4,148 % of FP17s for the same patient ID Re-attending within 3 months - Adults 1,793 9,565 18.7% 13.9% 15.9% 15.7% % of FP17s for the same patient ID Re-attending between 3 $\&\,9$ months - Children 60.2% 58.9% 2,726 4,148 65.7% 61.4% 53.0% % of FP17s for the same patient ID Re-attending between 3 & 9 months - Adults 59.8% 54.9% 50.8% 5,724 9,565 % of FP17s for Band 1 Urgent Courses 1,439 12,838 11.2% 8.3% 9.1% 9.1% % of FP17s Relating to Free Repair or Replacements 12,838 0.7% 0.9% 0.8% 85 1.0% % of FP17s Relating to Continuations 165 12.838 1.3% 0.9% 1.0% 0.9% % of Patients satisfied with the dentistry they have received N/A 92.1% 93.2% 92.5% 2 3 % of Patients satisfied with the time they had to wait for an appointment 2 N/A 86.9% 88.1% 87.0%

^{*} This is based on patients treated on this contract for their most recent course of treatment.

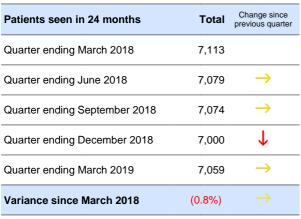


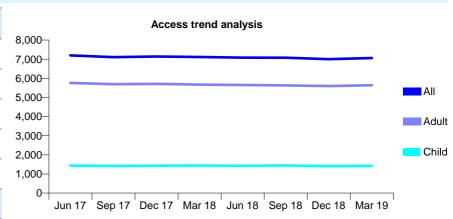
Q52 - Vital Signs At a Glance Contract Report for 154660/0001 - Year end March 2019

Name or company name	Northgate Practice Limited	
Contract type name	GDS Contract	
Purpose of contract	General	
Contract start date	01/06/2011	
Contract end date		

18/19 Contracted general activity (UDA)	20,000
Carry forward general activity (UDA)	536
18/19 Contracted orthodontic activity (UOA)	0
Carry forward orthodontic activity (UOA)	0
Baseline contract value	£785,069.74

ACCESS*

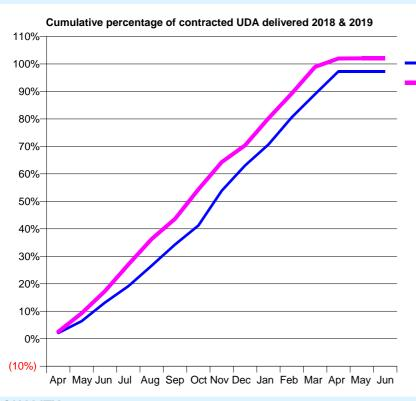




2018

2019

ACTIVITY



Adjusted Scheduled Activity (UDA)				
Month	2018	2019		
April	415	510		
May	1,278	1,856		
June	2,632	3,463		
July	3,820	5,397		
August	5,320	7,261		
September	6,852	8,724		
October	8,240	10,865		
November	10,774	12,857		
December	12,605	14,073		
January	14,137	16,036		
February	16,119	17,854		
March	17,798	19,789		
April	19,464	20,397		
May	19,464	20,406		
June	19,464	20,407		
	-			

QUALITY

	Quantity	Base Number	Contract	AT	Region	England
% of FP17s for the same patient ID Re-attending within 3 months - Children	173	2,506	6.9%	10.2%	12.3%	11.8%
% of FP17s for the same patient ID Re-attending within 3 months - Adults	1,359	9,165	14.8%	13.9%	15.9%	15.7%
% of FP17s for the same patient ID Re-attending between 3 & 9 months - Children	1,752	2,506	69.9%	61.4%	60.2%	58.9%
% of FP17s for the same patient ID Re-attending between 3 & 9 months - Adults	5,404	9,165	59.0%	54.9%	53.0%	50.8%
% of FP17s for Band 1 Urgent Courses	749	11,195	6.7%	8.3%	9.1%	9.1%
% of FP17s Relating to Free Repair or Replacements	186	11,195	1.7%	0.9%	1.0%	0.8%
% of FP17s Relating to Continuations	255	11,195	2.3%	0.9%	1.0%	0.9%
% of Patients satisfied with the dentistry they have received	2	2	N/A	92.1%	93.2%	92.5%
% of Patients satisfied with the time they had to wait for an appointment	2	2	N/A	86.9%	88.1%	87.0%

^{*} This is based on patients treated on this contract for their most recent course of treatment.

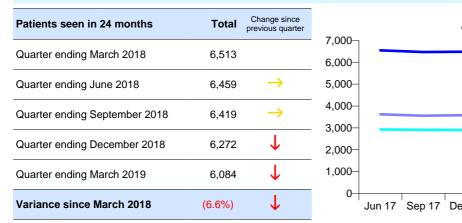


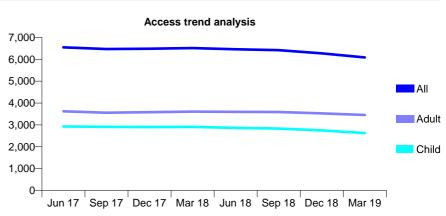
Q52 - Vital Signs At a Glance Contract Report for 156809/0001 - Year end March 2019

Name or company name	Thornhill Dental Surgery Ltd
Contract type name	GDS Contract
Purpose of contract	General
Contract start date	01/10/2012
Contract end date	

18/19 Contracted general activity (UDA)	20,625
Carry forward general activity (UDA)	-247
18/19 Contracted orthodontic activity (UOA)	0
Carry forward orthodontic activity (UOA)	0
Baseline contract value	£747,615.63

ACCESS*

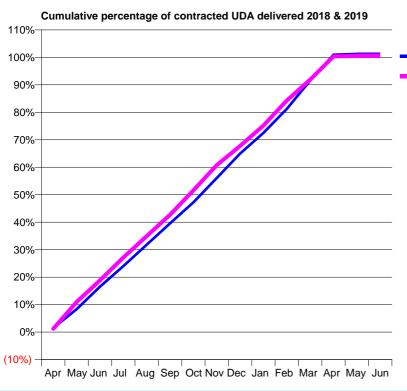




2018

2019

ACTIVITY



	Adjusted Scheduled Activ	ity (UDA)
Month	2018	2019
April	308	247
May	1,720	2,259
June	3,413	3,884
July	4,951	5,601
August	6,565	7,205
September	8,158	8,805
October	9,741	10,636
November	11,562	12,532
December	13,398	13,977
January	14,951	15,509
February	16,756	17,384
March	18,878	18,947
April	20,818	20,695
May	20,875	20,726
June	20,872	20,727

QUALITY

407.						
	Quantity	Base Number	Contract	AT	Region	England
% of FP17s for the same patient ID Re-attending within 3 months - Children	509	6,139	8.3%	10.2%	12.3%	11.8%
% of FP17s for the same patient ID Re-attending within 3 months - Adults	632	5,284	12.0%	13.9%	15.9%	15.7%
% of FP17s for the same patient ID Re-attending between 3 & 9 months - Children	4,883	6,139	79.5%	61.4%	60.2%	58.9%
% of FP17s for the same patient ID Re-attending between 3 & 9 months - Adults	3,440	5,284	65.1%	54.9%	53.0%	50.8%
% of FP17s for Band 1 Urgent Courses	503	11,371	4.4%	8.3%	9.1%	9.1%
% of FP17s Relating to Free Repair or Replacements	100	11,371	0.9%	0.9%	1.0%	0.8%
% of FP17s Relating to Continuations	41	11,371	0.4%	0.9%	1.0%	0.9%
% of Patients satisfied with the dentistry they have received	20	21	95.2%	92.1%	93.2%	92.5%
% of Patients satisfied with the time they had to wait for an appointment	20	21	95.2%	86.9%	88.1%	87.0%

^{*} This is based on patients treated on this contract for their most recent course of treatment.

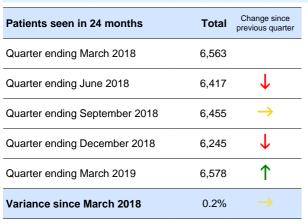


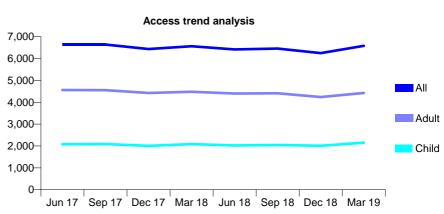
Q52 - Vital Signs At a Glance Contract Report for 158267/0001 - Year end March 2019

Name or company name	WALRUS DENTAL CARE LTD
Contract type name	GDS Contract
Purpose of contract	General
Contract start date	01/10/2009
Contract end date	

18/19 Contracted general activity (UDA)	21,877
Carry forward general activity (UDA)	635
18/19 Contracted orthodontic activity (UOA)	0
Carry forward orthodontic activity (UOA)	0
Baseline contract value	£633,162.52

ACCESS*

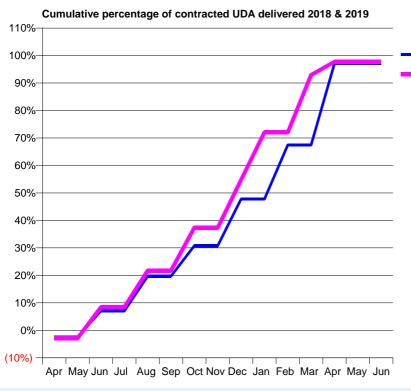




2018

2019

ACTIVITY



	Adjusted Scheduled Activ	vity (UDA)
Month	2018	2019
April	-527	-635
May	-527	-635
June	1,535	1,841
July	1,535	1,841
August	4,311	4,760
September	4,311	4,760
October	6,739	8,172
November	6,739	8,172
December	10,446	11,971
January	10,446	15,757
February	14,757	15,757
March	14,757	20,327
April	21,245	21,376
May	21,245	21,376
June	21,242	21,376

	Quantity	Base Number	Contract	AT	Region	England
% of FP17s for the same patient ID Re-attending within 3 months - Children	343	3,486	9.8%	10.2%	12.3%	11.8%
% of FP17s for the same patient ID Re-attending within 3 months - Adults	867	6,492	13.4%	13.9%	15.9%	15.7%
% of FP17s for the same patient ID Re-attending between 3 & 9 months - Children	1,816	3,486	52.1%	61.4%	60.2%	58.9%
% of FP17s for the same patient ID Re-attending between 3 & 9 months - Adults	3,351	6,492	51.6%	54.9%	53.0%	50.8%
% of FP17s for Band 1 Urgent Courses	692	7,896	8.8%	8.3%	9.1%	9.1%
% of FP17s Relating to Free Repair or Replacements	85	7,896	1.1%	0.9%	1.0%	0.8%
% of FP17s Relating to Continuations	3	7,896	0.0%	0.9%	1.0%	0.9%
% of Patients satisfied with the dentistry they have received	2	3	N/A	92.1%	93.2%	92.5%
% of Patients satisfied with the time they had to wait for an appointment	2	3	N/A	86.9%	88.1%	87.0%

^{*} This is based on patients treated on this contract for their most recent course of treatment.



Adult

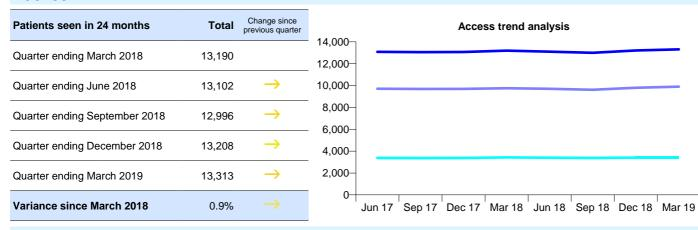
Child

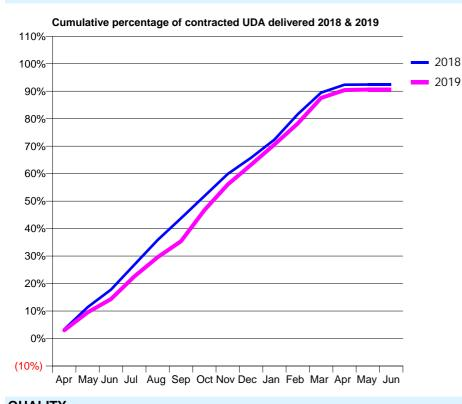
Q52 - Vital Signs At a Glance Contract Report for 159492/0001 - Year end March 2019

Name or company name	James Taylor & Partners Ltd
Contract type name	GDS Contract
Purpose of contract	General
Contract start date	01/11/2010
Contract and date	

18/19 Contracted general activity (UDA)	42,343
Carry forward general activity (UDA)	0
18/19 Contracted orthodontic activity (UOA)	0
Carry forward orthodontic activity (UOA)	0
Baseline contract value	£1,167,310.82

ACCESS*





	Adjusted Scheduled Activ	vity (UDA)
Month	2018	2019
WOHLH	2010	2019
April	1,416	1,283
May	4,835	4,028
June	7,525	6,079
July	11,355	9,562
August	15,182	12,539
September	18,533	14,983
October	21,944	19,777
November	25,354	23,733
December	27,847	26,781
January	30,648	29,894
February	34,574	33,148
March	37,888	37,078
April	39,109	38,282
May	39,130	38,356
June	39,129	38,355
-		_

QUALITY						
	Quantity	Base Number	Contract	AT	Region	England
% of FP17s for the same patient ID Re-attending within 3 months - Children	458	5,441	8.4%	10.2%	12.3%	11.8%
% of FP17s for the same patient ID Re-attending within 3 months - Adults	1,774	14,469	12.3%	13.9%	15.9%	15.7%
% of FP17s for the same patient ID Re-attending between 3 & 9 months - Children	3,626	5,441	66.6%	61.4%	60.2%	58.9%
% of FP17s for the same patient ID Re-attending between 3 & 9 months - Adults	8,648	14,469	59.8%	54.9%	53.0%	50.8%
% of FP17s for Band 1 Urgent Courses	1,164	19,040	6.1%	8.3%	9.1%	9.1%
% of FP17s Relating to Free Repair or Replacements	119	19,040	0.6%	0.9%	1.0%	0.8%
% of FP17s Relating to Continuations	120	19,040	0.6%	0.9%	1.0%	0.9%
% of Patients satisfied with the dentistry they have received	5	5	N/A	92.1%	93.2%	92.5%
% of Patients satisfied with the time they had to wait for an appointment	5	5	N/A	86.9%	88.1%	87.0%

^{*} This is based on patients treated on this contract for their most recent course of treatment.

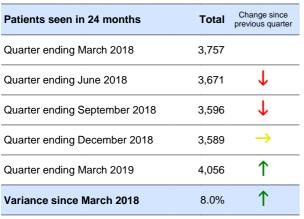


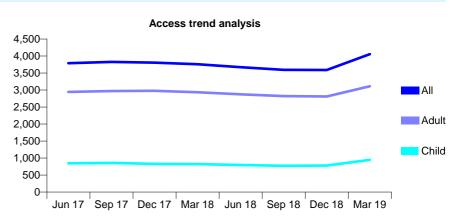
Q52 - Vital Signs At a Glance Contract Report for 159778/0001 - Year end March 2019

Name or company name	Yorkshire Smiles Limited
Contract type name	GDS Contract
Purpose of contract	General
Contract start date	01/07/2012
Contract end date	

18/19 Contracted general activity (UDA)	16,750
Carry forward general activity (UDA)	0
18/19 Contracted orthodontic activity (UOA)	0
Carry forward orthodontic activity (UOA)	0
Baseline contract value	£488,355.25

ACCESS*

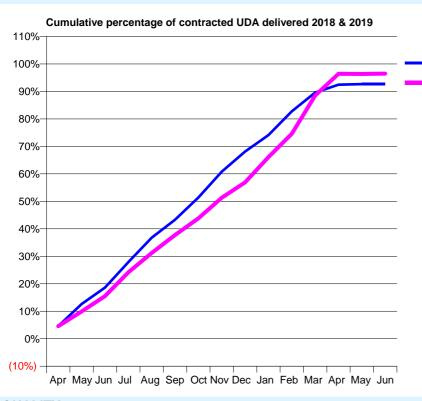




2018

2019

ACTIVITY



	Adjusted Scheduled Activity (UDA)				
Month	2018	2019			
April	771	767			
May	2,117	1,661			
June	3,117	2,594			
July	4,669	4,046			
August	6,159	5,228			
September	7,253	6,318			
October	8,609	7,340			
November	10,184	8,589			
December	11,409	9,531			
January	12,411	11,070			
February	13,857	12,496			
March	14,999	14,821			
April	15,484	16,146			
May	15,520	16,141			
June	15,520	16,160			

QUALITY

	Quantity	Base Number	Contract	AT	Region	England
% of FP17s for the same patient ID Re-attending within 3 months - Children	162	1,384	11.7%	10.2%	12.3%	11.8%
% of FP17s for the same patient ID Re-attending within 3 months - Adults	907	4,996	18.2%	13.9%	15.9%	15.7%
% of FP17s for the same patient ID Re-attending between 3 & 9 months - Children	704	1,384	50.9%	61.4%	60.2%	58.9%
% of FP17s for the same patient ID Re-attending between 3 & 9 months - Adults	2,791	4,996	55.9%	54.9%	53.0%	50.8%
% of FP17s for Band 1 Urgent Courses	588	6,565	9.0%	8.3%	9.1%	9.1%
% of FP17s Relating to Free Repair or Replacements	80	6,565	1.2%	0.9%	1.0%	0.8%
% of FP17s Relating to Continuations	178	6,565	2.7%	0.9%	1.0%	0.9%
% of Patients satisfied with the dentistry they have received	3	3	N/A	92.1%	93.2%	92.5%
% of Patients satisfied with the time they had to wait for an appointment	3	3	N/A	86.9%	88.1%	87.0%

^{*} This is based on patients treated on this contract for their most recent course of treatment.

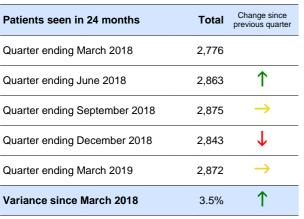


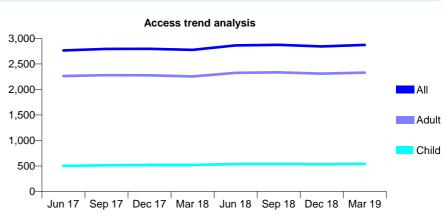
Q52 - Vital Signs At a Glance Contract Report for 160962/0001 - Year end March 2019

Name or company name	Chris Anderson Dental Surgeon Limited
Contract type name	GDS Contract
Purpose of contract	General
Contract start date	01/05/2012
Contract end date	

18/19 Contracted general activity (UDA)	5,910
Carry forward general activity (UDA)	-37
18/19 Contracted orthodontic activity (UOA)	0
Carry forward orthodontic activity (UOA)	0
Baseline contract value	£179,202.76

ACCESS*

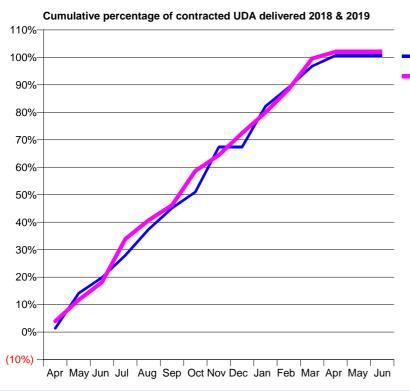




2018

2019

ACTIVITY



Adjusted Scheduled Activity (UDA				
2018	2019			
83	234			
836	692			
1,174	1,074			
1,651	2,003			
2,212	2,407			
2,667	2,732			
3,013	3,467			
3,980	3,806			
3,980	4,279			
4,856	4,724			
5,266	5,226			
5,720	5,883			
5,948	6,029			
5,948	6,029			
5,948	6,029			
	2018 83 836 1,174 1,651 2,212 2,667 3,013 3,980 3,980 4,856 5,266 5,720 5,948 5,948			

QUALITY

COALIT						
	Quantity	Base Number	Contract	AT	Region	England
% of FP17s for the same patient ID Re-attending within 3 months - Children	27	749	3.6%	10.2%	12.3%	11.8%
% of FP17s for the same patient ID Re-attending within 3 months - Adults	282	3,133	9.0%	13.9%	15.9%	15.7%
% of FP17s for the same patient ID Re-attending between 3 & 9 months - Children	310	749	41.4%	61.4%	60.2%	58.9%
% of FP17s for the same patient ID Re-attending between 3 & 9 months - Adults	1,577	3,133	50.3%	54.9%	53.0%	50.8%
% of FP17s for Band 1 Urgent Courses	152	2,898	5.2%	8.3%	9.1%	9.1%
% of FP17s Relating to Free Repair or Replacements	27	2,898	0.9%	0.9%	1.0%	0.8%
% of FP17s Relating to Continuations	30	2,898	1.0%	0.9%	1.0%	0.9%
% of Patients satisfied with the dentistry they have received	1	1	N/A	92.1%	93.2%	92.5%
% of Patients satisfied with the time they had to wait for an appointment	1	1	N/A	86.9%	88.1%	87.0%

^{*} This is based on patients treated on this contract for their most recent course of treatment.

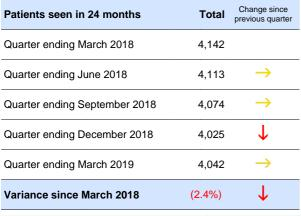


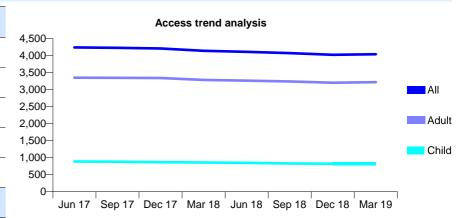
Q52 - Vital Signs At a Glance Contract Report for 161071/0001 - Year end March 2019

Name or company name	Nichols and Fisher Dental Care
Contract type name	GDS Contract
Purpose of contract	General
Contract start date	01/08/2006
Contract end date	

18/19 Contracted general activity (UDA)	11,228
Carry forward general activity (UDA)	-92
18/19 Contracted orthodontic activity (UOA)	0
Carry forward orthodontic activity (UOA)	0
Baseline contract value	£395,201.28

ACCESS*

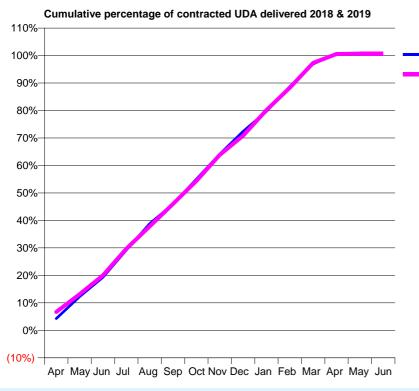




2018

2019

ACTIVITY



Adjusted Scheduled Activity (UDA)					
Month	2018	2019			
April	479	750			
May	1,378	1,477			
June	2,167	2,248			
July	3,278	3,334			
August	4,357	4,246			
September	5,156	5,165			
October	6,175	6,106			
November	7,201	7,170			
December	8,126	7,950			
January	8,943	8,998			
February	9,960	9,911			
March	10,881	10,926			
April	11,316	11,290			
May	11,318	11,306			
June	11,320	11,306			

	Quantity	Base Number	Contract	AT	Region	England
% of FP17s for the same patient ID Re-attending within 3 months - Children	75	1,333	5.6%	10.2%	12.3%	11.8%
% of FP17s for the same patient ID Re-attending within 3 months - Adults	573	3,953	14.5%	13.9%	15.9%	15.7%
% of FP17s for the same patient ID Re-attending between 3 & 9 months - Children	854	1,333	64.1%	61.4%	60.2%	58.9%
% of FP17s for the same patient ID Re-attending between 3 & 9 months - Adults	1,417	3,953	35.8%	54.9%	53.0%	50.8%
% of FP17s for Band 1 Urgent Courses	353	5,286	6.7%	8.3%	9.1%	9.1%
% of FP17s Relating to Free Repair or Replacements	79	5,286	1.5%	0.9%	1.0%	0.8%
% of FP17s Relating to Continuations	103	5,286	1.9%	0.9%	1.0%	0.9%
% of Patients satisfied with the dentistry they have received	0	0	N/A	92.1%	93.2%	92.5%
% of Patients satisfied with the time they had to wait for an appointment	0	0	N/A	86.9%	88.1%	87.0%

^{*} This is based on patients treated on this contract for their most recent course of treatment.

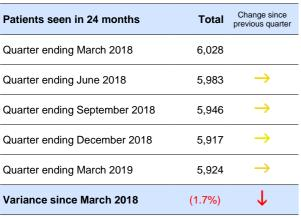


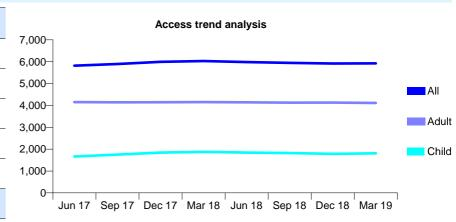
Q52 - Vital Signs At a Glance Contract Report for 161942/0001 - Year end March 2019

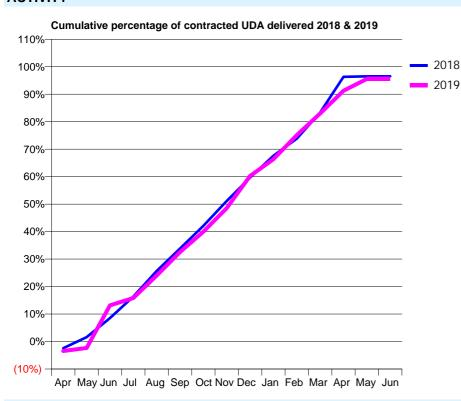
Name or company name	Greenhead Dental Practice Limited
Contract type name	GDS Contract
Purpose of contract	General
Contract start date	01/11/2008
Contract end date	

18/19 Contracted general activity (UDA)	18,600
Carry forward general activity (UDA)	648
18/19 Contracted orthodontic activity (UOA)	0
Carry forward orthodontic activity (UOA)	0
Baseline contract value	£486,603.64

ACCESS*







	Adjusted Scheduled Acti	ivity (UDA)
Month	2018	2019
April	-459	-648
May	296	-440
June	1,589	2,448
July	3,042	2,944
August	4,778	4,468
September	6,295	6,057
October	7,828	7,435
November	9,518	9,033
December	11,098	11,207
January	12,578	12,343
February	13,731	13,972
March	15,496	15,433
April	17,915	16,976
May	17,950	17,772
June	17,952	17,772

QUALITY						
	Quantity	Base Number	Contract	AT	Region	England
% of FP17s for the same patient ID Re-attending within 3 months - Children	307	3,036	10.1%	10.2%	12.3%	11.8%
% of FP17s for the same patient ID Re-attending within 3 months - Adults	1,153	7,119	16.2%	13.9%	15.9%	15.7%
% of FP17s for the same patient ID Re-attending between 3 & 9 months - Children	1,956	3,036	64.4%	61.4%	60.2%	58.9%
% of FP17s for the same patient ID Re-attending between 3 & 9 months - Adults	4,641	7,119	65.2%	54.9%	53.0%	50.8%
% of FP17s for Band 1 Urgent Courses	321	10,145	3.2%	8.3%	9.1%	9.1%
% of FP17s Relating to Free Repair or Replacements	102	10,145	1.0%	0.9%	1.0%	0.8%
% of FP17s Relating to Continuations	275	10,145	2.7%	0.9%	1.0%	0.9%
% of Patients satisfied with the dentistry they have received	4	4	N/A	92.1%	93.2%	92.5%
% of Patients satisfied with the time they had to wait for an appointment	3	4	N/A	86.9%	88.1%	87.0%

^{*} This is based on patients treated on this contract for their most recent course of treatment.



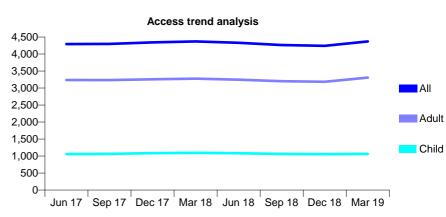
Q52 - Vital Signs At a Glance Contract Report for 162892/0001 - Year end March 2019

Name or company name	Royd House Dental Practice Limited
Contract type name	GDS Contract
Purpose of contract	General
Contract start date	01/04/2007
Contract end date	

18/19 Contracted general activity (UDA)	12,786
Carry forward general activity (UDA)	486
18/19 Contracted orthodontic activity (UOA)	0
Carry forward orthodontic activity (UOA)	0
Baseline contract value	£303,463.11

ACCESS*

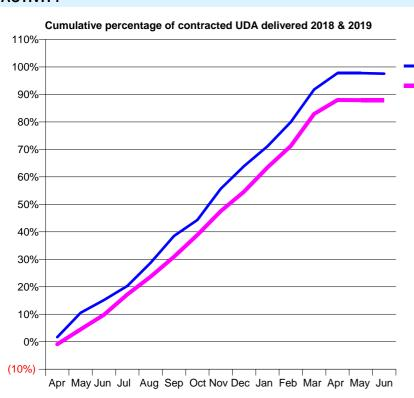




2018

2019

ACTIVITY



	Adjusted Scheduled Activity (UDA)				
Month	2018	2019			
April	208	-120			
May	1,349	576			
June	1,938	1,251			
July	2,592	2,200			
August	3,678	3,030			
September	4,922	3,951			
October	5,668	4,968			
November	7,119	6,075			
December	8,170	6,983			
January	9,089	8,110			
February	10,222	9,112			
March	11,733	10,596			
April	12,499	11,245			
May	12,495	11,240			
June	12,470	11,240			

	Quantity	Base Number	Contract	AT	Region	England
% of FP17s for the same patient ID Re-attending within 3 months - Children	98	1,848	5.3%	10.2%	12.3%	11.8%
% of FP17s for the same patient ID Re-attending within 3 months - Adults	745	5,465	13.6%	13.9%	15.9%	15.7%
% of FP17s for the same patient ID Re-attending between 3 & 9 months - Children	1,408	1,848	76.2%	61.4%	60.2%	58.9%
% of FP17s for the same patient ID Re-attending between 3 & 9 months - Adults	3,810	5,465	69.7%	54.9%	53.0%	50.8%
% of FP17s for Band 1 Urgent Courses	241	6,064	4.0%	8.3%	9.1%	9.1%
% of FP17s Relating to Free Repair or Replacements	49	6,064	0.8%	0.9%	1.0%	0.8%
% of FP17s Relating to Continuations	39	6,064	0.6%	0.9%	1.0%	0.9%
% of Patients satisfied with the dentistry they have received	7	7	N/A	92.1%	93.2%	92.5%
% of Patients satisfied with the time they had to wait for an appointment	6	7	N/A	86.9%	88.1%	87.0%

^{*} This is based on patients treated on this contract for their most recent course of treatment.

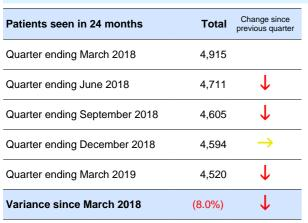


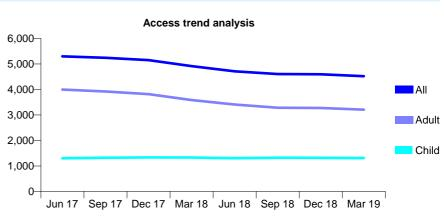
Q52 - Vital Signs At a Glance Contract Report for 162965/0001 - Year end March 2019

Name or company name	Clarendon Dental Spa (Leeds) Ltd
Contract type name	GDS Contract
Purpose of contract	General
Contract start date	01/10/2008
Contract end date	

18/19 Contracted general activity (UDA)	13,200
Carry forward general activity (UDA)	355
18/19 Contracted orthodontic activity (UOA)	0
Carry forward orthodontic activity (UOA)	0
Baseline contract value	£353,509.23

ACCESS*

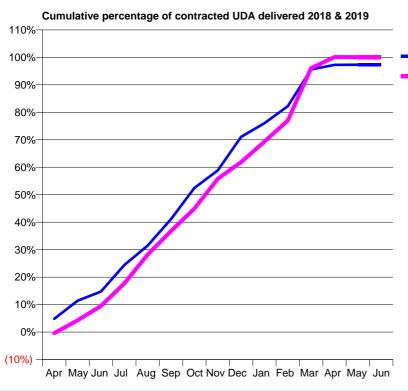




2018

2019

ACTIVITY



Adjusted Scheduled Activity (UDA)				
Month	2018	2019		
April	638	-50		
May	1,509	569		
June	1,945	1,254		
July	3,224	2,339		
August	4,160	3,723		
September	5,424	4,848		
October	6,925	5,933		
November	7,765	7,364		
December	9,377	8,163		
January	10,036	9,150		
February	10,853	10,165		
March	12,619	12,680		
April	12,838	13,213		
May	12,845	13,211		
June	12,845	13,211		

QUALITY

401						
	Quantity	Base Number	Contract	AT	Region	England
% of FP17s for the same patient ID Re-attending within 3 months - Children	119	1,859	6.4%	10.2%	12.3%	11.8%
% of FP17s for the same patient ID Re-attending within 3 months - Adults	724	4,585	15.8%	13.9%	15.9%	15.7%
% of FP17s for the same patient ID Re-attending between 3 & 9 months - Children	1,104	1,859	59.4%	61.4%	60.2%	58.9%
% of FP17s for the same patient ID Re-attending between 3 & 9 months - Adults	2,449	4,585	53.4%	54.9%	53.0%	50.8%
% of FP17s for Band 1 Urgent Courses	626	6,478	9.7%	8.3%	9.1%	9.1%
% of FP17s Relating to Free Repair or Replacements	70	6,478	1.1%	0.9%	1.0%	0.8%
% of FP17s Relating to Continuations	16	6,478	0.2%	0.9%	1.0%	0.9%
% of Patients satisfied with the dentistry they have received	1	1	N/A	92.1%	93.2%	92.5%
% of Patients satisfied with the time they had to wait for an appointment	1	1	N/A	86.9%	88.1%	87.0%

^{*} This is based on patients treated on this contract for their most recent course of treatment.

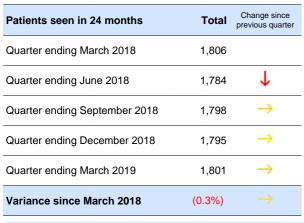


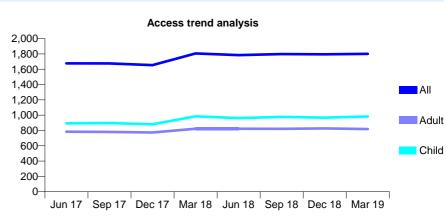
Q52 - Vital Signs At a Glance Contract Report for 164240/0001 - Year end March 2019

Name or company name	Acorn Villas Dental Practice
Contract type name	GDS Contract
Purpose of contract	General
Contract start date	01/04/2013
Contract end date	

18/19 Contracted general activity (UDA)	5,926
Carry forward general activity (UDA)	0
18/19 Contracted orthodontic activity (UOA)	0
Carry forward orthodontic activity (UOA)	0
Baseline contract value	£167,914.75

ACCESS*

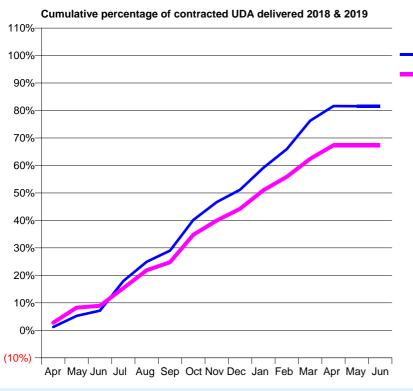




2018

2019

ACTIVITY



	Adjusted Scheduled Ad	ctivity (UDA)
Month	2018	2019
April	73	164
May	311	490
June	423	528
July	1,062	909
August	1,478	1,295
September	1,718	1,467
October	2,381	2,061
November	2,767	2,368
December	3,031	2,621
January	3,507	3,020
February	3,908	3,311
March	4,519	3,697
April	4,836	3,991
May	4,833	3,992
June	4,833	3,992

	Quantity	Base Number	Contract	AT	Region	England
% of FP17s for the same patient ID Re-attending within 3 months - Children	190	1,789	10.6%	10.2%	12.3%	11.8%
% of FP17s for the same patient ID Re-attending within 3 months - Adults	86	997	8.6%	13.9%	15.9%	15.7%
% of FP17s for the same patient ID Re-attending between 3 & 9 months - Children	1,229	1,789	68.7%	61.4%	60.2%	58.9%
% of FP17s for the same patient ID Re-attending between 3 & 9 months - Adults	626	997	62.8%	54.9%	53.0%	50.8%
% of FP17s for Band 1 Urgent Courses	86	2,735	3.1%	8.3%	9.1%	9.1%
% of FP17s Relating to Free Repair or Replacements	2	2,735	0.1%	0.9%	1.0%	0.8%
% of FP17s Relating to Continuations	45	2,735	1.6%	0.9%	1.0%	0.9%
% of Patients satisfied with the dentistry they have received	0	0	N/A	92.1%	93.2%	92.5%
% of Patients satisfied with the time they had to wait for an appointment	0	0	N/A	86.9%	88.1%	87.0%

^{*} This is based on patients treated on this contract for their most recent course of treatment.

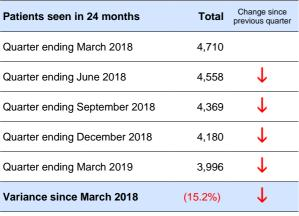


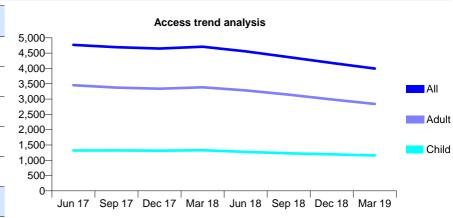
Q52 - Vital Signs At a Glance Contract Report for 164631/0001 - Year end March 2019

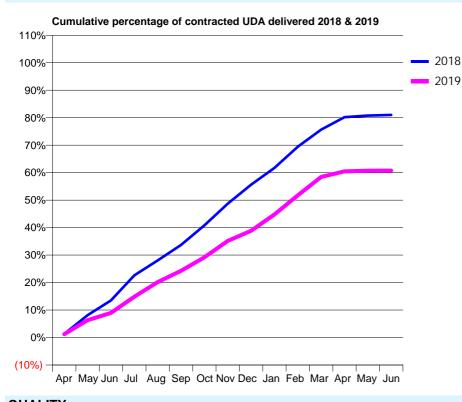
Name or company name	Armley Dental Practice Partnership
Contract type name	GDS Contract
Purpose of contract	General
Contract start date	01/05/2013
Contract end date	

18/19 Contracted general activity (UDA)	15,981
Carry forward general activity (UDA)	0
18/19 Contracted orthodontic activity (UOA)	0
Carry forward orthodontic activity (UOA)	0
Baseline contract value	£593,671.00

ACCESS*







	Adjusted Scheduled Activ	rity (UDA)
Month	2018	2019
April	213	196
May	1,301	1,011
June	2,159	1,433
July	3,618	2,370
August	4,486	3,223
September	5,384	3,879
October	6,519	4,662
November	7,787	5,622
December	8,887	6,206
January	9,865	7,157
February	11,098	8,267
March	12,090	9,337
April	12,814	9,663
May	12,909	9,703
June	12,942	9,706

QUALITY						
	Quantity	Base Number	Contract	AT	Region	England
% of FP17s for the same patient ID Re-attending within 3 months - Children	71	1,354	5.2%	10.2%	12.3%	11.8%
% of FP17s for the same patient ID Re-attending within 3 months - Adults	333	3,098	10.7%	13.9%	15.9%	15.7%
% of FP17s for the same patient ID Re-attending between 3 & 9 months - Children	648	1,354	47.9%	61.4%	60.2%	58.9%
% of FP17s for the same patient ID Re-attending between 3 & 9 months - Adults	1,204	3,098	38.9%	54.9%	53.0%	50.8%
% of FP17s for Band 1 Urgent Courses	290	4,354	6.7%	8.3%	9.1%	9.1%
% of FP17s Relating to Free Repair or Replacements	28	4,354	0.6%	0.9%	1.0%	0.8%
% of FP17s Relating to Continuations	63	4,354	1.4%	0.9%	1.0%	0.9%
% of Patients satisfied with the dentistry they have received	0	0	N/A	92.1%	93.2%	92.5%
% of Patients satisfied with the time they had to wait for an appointment	0	0	N/A	86.9%	88.1%	87.0%

^{*} This is based on patients treated on this contract for their most recent course of treatment.

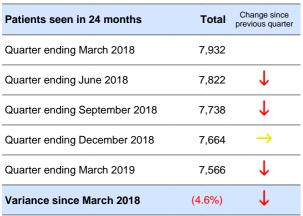


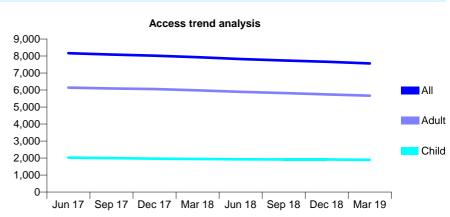
Q52 - Vital Signs At a Glance Contract Report for 165360/0001 - Year end March 2019

Name or company name	Meltham Dental Care Ltd
Contract type name	GDS Contract
Purpose of contract	General
Contract start date	01/04/2010
Contract end date	

18/19 Contracted general activity (UDA)	28,778
Carry forward general activity (UDA)	-356
18/19 Contracted orthodontic activity (UOA)	0
Carry forward orthodontic activity (UOA)	0
Baseline contract value	£852,048.10

ACCESS*

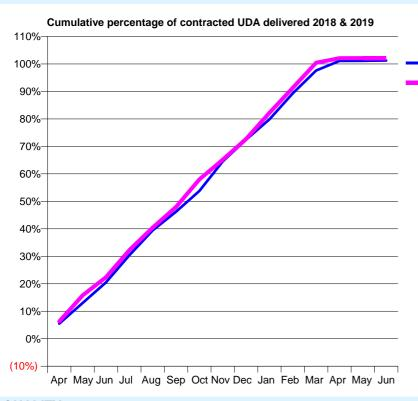




2018

2019

ACTIVITY



	Adjusted Scheduled Activity (UDA)				
Month	2018	2019			
April	1,579	1,813			
May	3,749	4,543			
June	5,900	6,445			
July	8,742	9,275			
August	11,343	11,640			
September	13,303	13,799			
October	15,479	16,679			
November	18,569	18,753			
December	20,838	20,927			
January	22,972	23,653			
February	25,695	26,274			
March	28,095	28,904			
April	29,092	29,374			
May	29,104	29,380			
June	29,134	29,387			
-					

QUALITY

QO/LETT						
	Quantity	Base Number	Contract	AT	Region	England
% of FP17s for the same patient ID Re-attending within 3 months - Children	350	3,696	9.5%	10.2%	12.3%	11.8%
% of FP17s for the same patient ID Re-attending within 3 months - Adults	2,210	11,047	20.0%	13.9%	15.9%	15.7%
% of FP17s for the same patient ID Re-attending between 3 & 9 months - Children	2,844	3,696	76.9%	61.4%	60.2%	58.9%
% of FP17s for the same patient ID Re-attending between 3 & 9 months - Adults	7,616	11,047	68.9%	54.9%	53.0%	50.8%
% of FP17s for Band 1 Urgent Courses	955	14,500	6.6%	8.3%	9.1%	9.1%
% of FP17s Relating to Free Repair or Replacements	103	14,500	0.7%	0.9%	1.0%	0.8%
% of FP17s Relating to Continuations	191	14,500	1.3%	0.9%	1.0%	0.9%
% of Patients satisfied with the dentistry they have received	4	4	N/A	92.1%	93.2%	92.5%
% of Patients satisfied with the time they had to wait for an appointment	3	4	N/A	86.9%	88.1%	87.0%

^{*} This is based on patients treated on this contract for their most recent course of treatment.

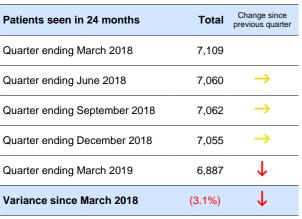


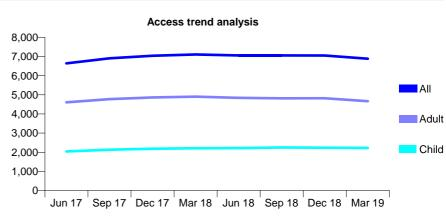
Q52 - Vital Signs At a Glance Contract Report for 166391/0001 - Year end March 2019

Name or company name	Horsforth Smile Clinic Ltd
Contract type name	GDS Contract
Purpose of contract	General
Contract start date	01/01/2014
Contract end date	

18/19 Contracted general activity (UDA)	15,597
Carry forward general activity (UDA)	-303
18/19 Contracted orthodontic activity (UOA)	0
Carry forward orthodontic activity (UOA)	0
Baseline contract value	£388,536.82

ACCESS*

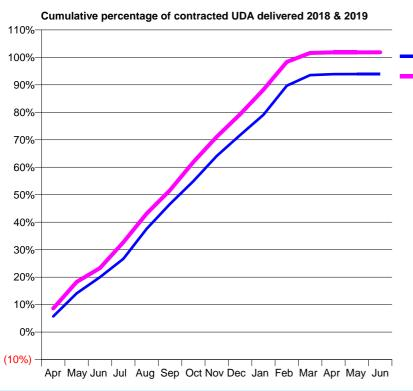




2018

2019

ACTIVITY



Adjusted Scheduled Activ	ity (UDA)
2018	2019
892	1,349
2,201	2,849
3,119	3,636
4,160	5,099
5,869	6,727
7,275	8,058
8,571	9,653
9,997	11,093
11,177	12,361
12,334	13,759
13,987	15,334
14,585	15,847
14,642	15,876
14,645	15,876
14,645	15,880
	2018 892 2,201 3,119 4,160 5,869 7,275 8,571 9,997 11,177 12,334 13,987 14,585 14,642 14,645

407.						
	Quantity	Base Number	Contract	AT	Region	England
% of FP17s for the same patient ID Re-attending within 3 months - Children	264	3,087	8.6%	10.2%	12.3%	11.8%
% of FP17s for the same patient ID Re-attending within 3 months - Adults	924	5,984	15.4%	13.9%	15.9%	15.7%
% of FP17s for the same patient ID Re-attending between 3 & 9 months - Children	1,797	3,087	58.2%	61.4%	60.2%	58.9%
% of FP17s for the same patient ID Re-attending between 3 & 9 months - Adults	3,120	5,984	52.1%	54.9%	53.0%	50.8%
% of FP17s for Band 1 Urgent Courses	815	8,388	9.7%	8.3%	9.1%	9.1%
% of FP17s Relating to Free Repair or Replacements	53	8,388	0.6%	0.9%	1.0%	0.8%
% of FP17s Relating to Continuations	28	8,388	0.3%	0.9%	1.0%	0.9%
% of Patients satisfied with the dentistry they have received	1	1	N/A	92.1%	93.2%	92.5%
% of Patients satisfied with the time they had to wait for an appointment	1	1	N/A	86.9%	88.1%	87.0%

^{*} This is based on patients treated on this contract for their most recent course of treatment.

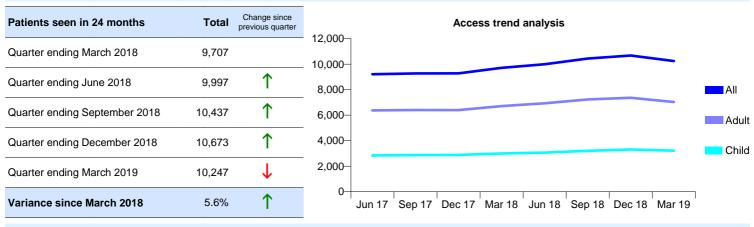


Q52 - Vital Signs At a Glance Contract Report for 166561/0001 - Year end March 2019

Name or company name	Wakefield Road Surgery Partnership
Contract type name	GDS Contract
Purpose of contract	General
Contract start date	01/07/2015
Contract end date	

18/19 Contracted general activity (UDA)	32,261
Carry forward general activity (UDA)	-474
18/19 Contracted orthodontic activity (UOA)	0
Carry forward orthodontic activity (UOA)	0
Baseline contract value	£1,093,562.07

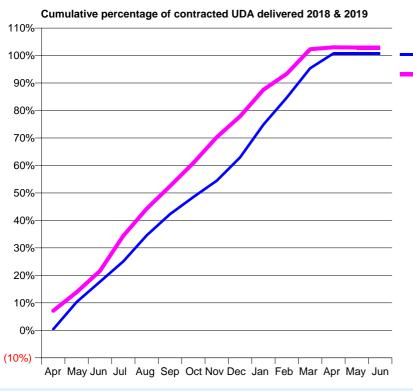
ACCESS*



2018

2019

ACTIVITY



	Adjusted Scheduled Acti	vity (UDA)
Month	2018	2019
April	132	2,295
May	3,354	4,471
June	5,747	6,964
July	8,160	11,102
August	11,247	14,275
September	13,761	16,919
October	15,779	19,651
November	17,715	22,674
December	20,474	25,119
January	24,355	28,240
February	27,567	30,127
March	31,035	32,999
April	32,797	33,221
May	32,797	33,198
June	32,797	33,196

	Quantity	Base Number	Contract	AT	Region	England
% of FP17s for the same patient ID Re-attending within 3 months - Children	415	5,637	7.4%	10.2%	12.3%	11.8%
% of FP17s for the same patient ID Re-attending within 3 months - Adults	1,008	9,869	10.2%	13.9%	15.9%	15.7%
% of FP17s for the same patient ID Re-attending between 3 & 9 months - Children	3,418	5,637	60.6%	61.4%	60.2%	58.9%
% of FP17s for the same patient ID Re-attending between 3 & 9 months - Adults	5,713	9,869	57.9%	54.9%	53.0%	50.8%
% of FP17s for Band 1 Urgent Courses	602	14,917	4.0%	8.3%	9.1%	9.1%
% of FP17s Relating to Free Repair or Replacements	25	14,917	0.2%	0.9%	1.0%	0.8%
% of FP17s Relating to Continuations	4	14,917	0.0%	0.9%	1.0%	0.9%
% of Patients satisfied with the dentistry they have received	2	3	N/A	92.1%	93.2%	92.5%
% of Patients satisfied with the time they had to wait for an appointment	1	3	N/A	86.9%	88.1%	87.0%

^{*} This is based on patients treated on this contract for their most recent course of treatment.

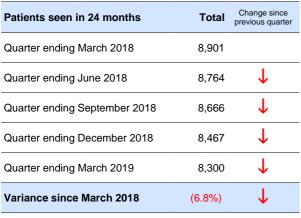


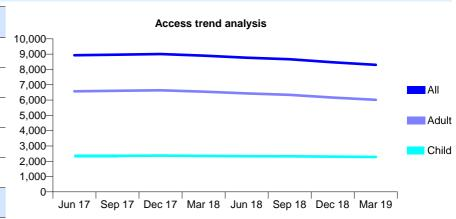
Q52 - Vital Signs At a Glance Contract Report for 167053/0001 - Year end March 2019

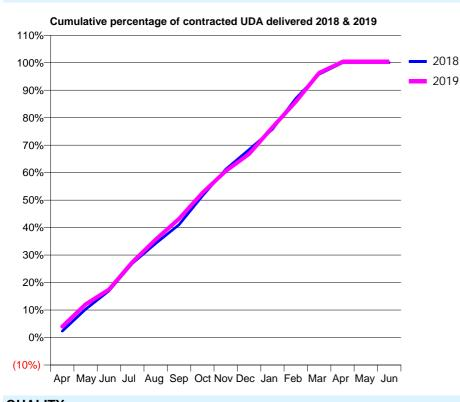
Name or company name	Stainbeck Dental Surgery
Contract type name	GDS Contract
Purpose of contract	General
Contract start date	17/10/2014
Contract end date	

18/19 Contracted general activity (UDA)	23,990
Carry forward general activity (UDA)	-9
18/19 Contracted orthodontic activity (UOA)	0
Carry forward orthodontic activity (UOA)	0
Baseline contract value	£758,718.64

ACCESS*







	Adjusted Scheduled Activ	vity (UDA)
Month	2018	2019
April	559	953
May	2,472	2,905
June	4,074	4,186
July	6,466	6,578
August	8,210	8,555
September	9,847	10,368
October	12,354	12,619
November	14,691	14,534
December	16,411	16,021
January	18,175	18,346
February	20,874	20,592
March	22,985	23,095
April	23,991	24,067
May	23,995	24,069
June	23,999	24,069

QUALITY						
	Quantity	Base Number	Contract	AT	Region	England
% of FP17s for the same patient ID Re-attending within 3 months - Children	222	3,456	6.4%	10.2%	12.3%	11.8%
% of FP17s for the same patient ID Re-attending within 3 months - Adults	1,217	8,692	14.0%	13.9%	15.9%	15.7%
% of FP17s for the same patient ID Re-attending between 3 & 9 months - Children	2,088	3,456	60.4%	61.4%	60.2%	58.9%
% of FP17s for the same patient ID Re-attending between 3 & 9 months - Adults	5,119	8,692	58.9%	54.9%	53.0%	50.8%
% of FP17s for Band 1 Urgent Courses		12,112	7.6%	8.3%	9.1%	9.1%
% of FP17s Relating to Free Repair or Replacements	101	12,112	0.8%	0.9%	1.0%	0.8%
% of FP17s Relating to Continuations	165	12,112	1.4%	0.9%	1.0%	0.9%
% of Patients satisfied with the dentistry they have received	1	1	N/A	92.1%	93.2%	92.5%
% of Patients satisfied with the time they had to wait for an appointment	1	1	N/A	86.9%	88.1%	87.0%

^{*} This is based on patients treated on this contract for their most recent course of treatment.

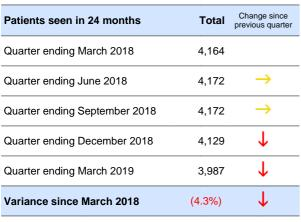


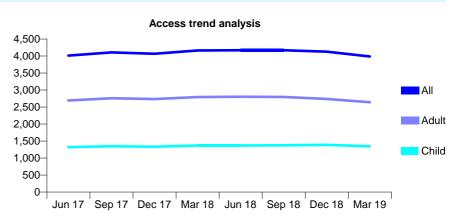
Q52 - Vital Signs At a Glance Contract Report for 167614/0001 - Year end March 2019

Name or company name	Heaton Dental Care Limited
Name or company name	ricatori Deritai Gale Lillilleu
Contract type name	GDS Contract
Purpose of contract	General
Contract start date	06/04/2015
Contract end date	

18/19 Contracted general activity (UDA)	10,649
Carry forward general activity (UDA)	-137
18/19 Contracted orthodontic activity (UOA)	0
Carry forward orthodontic activity (UOA)	0
Baseline contract value	£298,810.59

ACCESS*

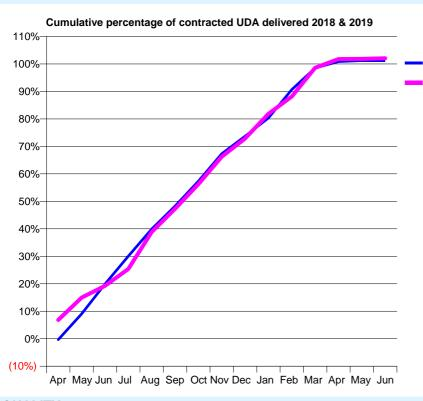




2018

2019

ACTIVITY



	Adjusted Scheduled Activi	ity (UDA)
Month	2018	2019
April	-40	727
May	1,019	1,593
June	2,242	2,048
July	3,388	2,701
August	4,499	4,136
September	5,440	5,033
October	6,464	5,989
November	7,589	7,054
December	8,310	7,756
January	9,060	8,714
February	10,223	9,385
March	11,107	10,498
April	11,374	10,837
May	11,413	10,844
June	11,413	10,869

QUALITY

	Quantity	Base Number	Contract	AT	Region	England
% of FP17s for the same patient ID Re-attending within 3 months - Children	91	2,121	4.3%	10.2%	12.3%	11.8%
% of FP17s for the same patient ID Re-attending within 3 months - Adults	268	3,670	7.3%	13.9%	15.9%	15.7%
% of FP17s for the same patient ID Re-attending between 3 & 9 months - Children	1,329	2,121	62.7%	61.4%	60.2%	58.9%
% of FP17s for the same patient ID Re-attending between 3 & 9 months - Adults	2,383	3,670	64.9%	54.9%	53.0%	50.8%
% of FP17s for Band 1 Urgent Courses	49	5,121	1.0%	8.3%	9.1%	9.1%
% of FP17s Relating to Free Repair or Replacements	8	5,121	0.2%	0.9%	1.0%	0.8%
% of FP17s Relating to Continuations	2	5,121	0.0%	0.9%	1.0%	0.9%
% of Patients satisfied with the dentistry they have received	1	1	N/A	92.1%	93.2%	92.5%
% of Patients satisfied with the time they had to wait for an appointment	1	1	N/A	86.9%	88.1%	87.0%

^{*} This is based on patients treated on this contract for their most recent course of treatment.

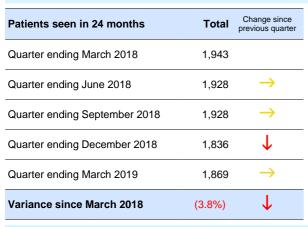


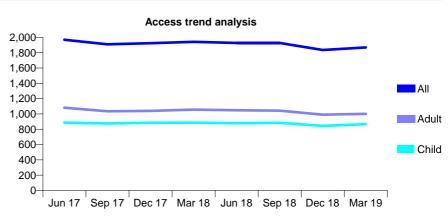
Q52 - Vital Signs At a Glance Contract Report for 168025/0001 - Year end March 2019

Name or company name	Summerville Road Dental Practice
Contract type name	GDS Contract
Purpose of contract	General
Contract start date	01/10/2013
Contract end date	

18/19 Contracted general activity (UDA)	6,736
Carry forward general activity (UDA)	-40
18/19 Contracted orthodontic activity (UOA)	0
Carry forward orthodontic activity (UOA)	0
Baseline contract value	£186,951.51

ACCESS*

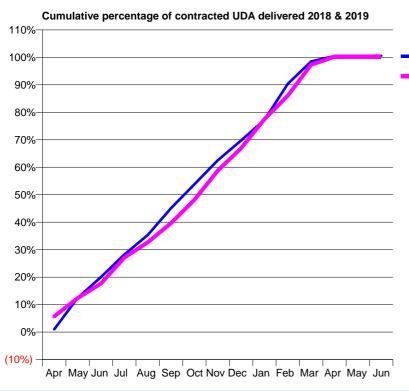




2018

2019

ACTIVITY



	Adjusted Scheduled Activ	ity (UDA)
Month	2018	2019
April	69	384
May	840	833
June	1,350	1,189
July	1,902	1,825
August	2,380	2,199
September	3,039	2,672
October	3,622	3,242
November	4,211	3,958
December	4,697	4,508
January	5,202	5,219
February	6,087	5,795
March	6,636	6,552
April	6,766	6,751
May	6,769	6,751
June	6,776	6,751

QUALITY

	Quantity	Base Number	Contract	AT	Region	England
% of FP17s for the same patient ID Re-attending within 3 months - Children	176	1,484	11.9%	10.2%	12.3%	11.8%
% of FP17s for the same patient ID Re-attending within 3 months - Adults	322	1,410	22.8%	13.9%	15.9%	15.7%
% of FP17s for the same patient ID Re-attending between 3 & 9 months - Children	831	1,484	56.0%	61.4%	60.2%	58.9%
% of FP17s for the same patient ID Re-attending between 3 & 9 months - Adults	552	1,410	39.1%	54.9%	53.0%	50.8%
% of FP17s for Band 1 Urgent Courses	404	2,918	13.8%	8.3%	9.1%	9.1%
% of FP17s Relating to Free Repair or Replacements	0	2,918	0.0%	0.9%	1.0%	0.8%
% of FP17s Relating to Continuations	0	2,918	0.0%	0.9%	1.0%	0.9%
% of Patients satisfied with the dentistry they have received	0	0	N/A	92.1%	93.2%	92.5%
% of Patients satisfied with the time they had to wait for an appointment	0	0	N/A	86.9%	88.1%	87.0%

^{*} This is based on patients treated on this contract for their most recent course of treatment.

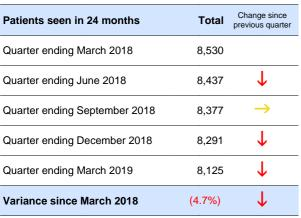


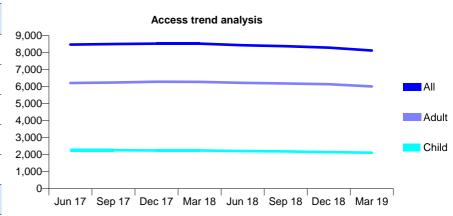
Q52 - Vital Signs At a Glance Contract Report for 168785/0001 - Year end March 2019

Name or company name	Bedford & Associates Limited
Contract type name	GDS Contract
Purpose of contract	General
Contract start date	01/11/2013
Contract end date	

18/19 Contracted general activity (UDA)	23,757
Carry forward general activity (UDA)	0
18/19 Contracted orthodontic activity (UOA)	0
Carry forward orthodontic activity (UOA)	0
Baseline contract value	£648,319.49

ACCESS*

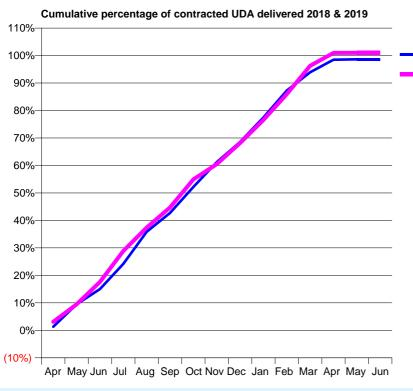




2018

2019

ACTIVITY



	Adjusted Scheduled Ad	tivity (UDA)
Month	2018	2019
April	314	739
May	2,286	2,252
June	3,620	4,180
July	5,830	6,866
August	8,655	8,887
September	10,302	10,623
October	12,587	13,047
November	14,762	14,368
December	16,528	16,184
January	18,677	18,186
February	21,042	20,424
March	22,642	22,869
April	23,750	23,982
May	23,777	23,994
June	23,788	23,994

	Quantity	Base Number	Contract	AT	Region	England
% of FP17s for the same patient ID Re-attending within 3 months - Children	228	2,954	7.7%	10.2%	12.3%	11.8%
% of FP17s for the same patient ID Re-attending within 3 months - Adults	1,306	8,503	15.4%	13.9%	15.9%	15.7%
% of FP17s for the same patient ID Re-attending between 3 & 9 months - Children	1,651	2,954	55.9%	61.4%	60.2%	58.9%
% of FP17s for the same patient ID Re-attending between 3 & 9 months - Adults	4,467	8,503	52.5%	54.9%	53.0%	50.8%
% of FP17s for Band 1 Urgent Courses	909	11,341	8.0%	8.3%	9.1%	9.1%
% of FP17s Relating to Free Repair or Replacements	278	11,341	2.5%	0.9%	1.0%	0.8%
% of FP17s Relating to Continuations	118	11,341	1.0%	0.9%	1.0%	0.9%
% of Patients satisfied with the dentistry they have received	4	4	N/A	92.1%	93.2%	92.5%
% of Patients satisfied with the time they had to wait for an appointment	3	4	N/A	86.9%	88.1%	87.0%

^{*} This is based on patients treated on this contract for their most recent course of treatment.

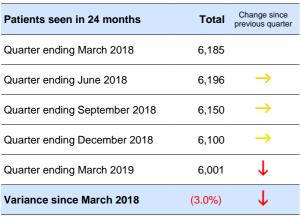


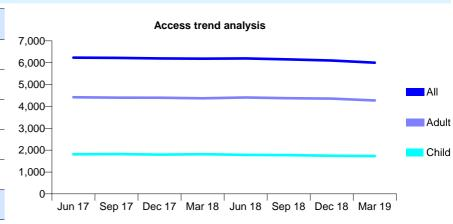
Q52 - Vital Signs At a Glance Contract Report for 168904/0001 - Year end March 2019

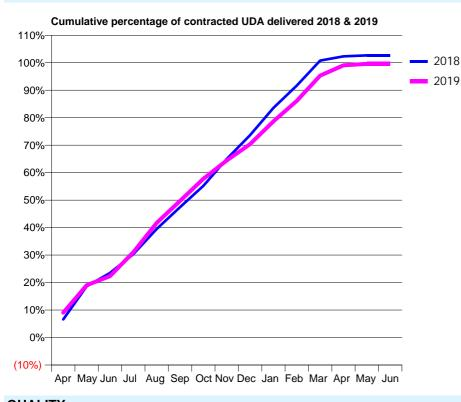
Name or company name	Mount Dental Surgery Limited
Contract type name	GDS Contract
Purpose of contract	General
Contract start date	01/04/2010
Contract end date	

18/19 Contracted general activity (UDA)	17,579
Carry forward general activity (UDA)	-362
18/19 Contracted orthodontic activity (UOA)	0
Carry forward orthodontic activity (UOA)	0
Baseline contract value	£553,998.62

ACCESS*







	Adjusted Scheduled Activity (UDA				
Month	2018	2019			
April	1,192	1,588			
May	3,371	3,346			
June	4,250	3,921			
July	5,489	5,453			
August	7,143	7,337			
September	8,580	8,739			
October	9,987	10,154			
November	11,755	11,330			
December	13,321	12,374			
January	15,116	13,830			
February	16,586	15,140			
March	18,231	16,755			
April	18,513	17,416			
Мау	18,573	17,505			
June	18,574	17,506			

QUALITY						
	Quantity	Base Number	Contract	AT	Region	England
% of FP17s for the same patient ID Re-attending within 3 months - Children	230	2,553	9.0%	10.2%	12.3%	11.8%
% of FP17s for the same patient ID Re-attending within 3 months - Adults	743	5,043	14.7%	13.9%	15.9%	15.7%
% of FP17s for the same patient ID Re-attending between 3 & 9 months - Children	1,341	2,553	52.5%	61.4%	60.2%	58.9%
% of FP17s for the same patient ID Re-attending between 3 & 9 months - Adults	2,128	5,043	42.2%	54.9%	53.0%	50.8%
% of FP17s for Band 1 Urgent Courses	821	7,731	10.6%	8.3%	9.1%	9.1%
% of FP17s Relating to Free Repair or Replacements	1	7,731	0.0%	0.9%	1.0%	0.8%
% of FP17s Relating to Continuations	58	7,731	0.8%	0.9%	1.0%	0.9%
% of Patients satisfied with the dentistry they have received	2	2	N/A	92.1%	93.2%	92.5%
% of Patients satisfied with the time they had to wait for an appointment	2	2	N/A	86.9%	88.1%	87.0%

^{*} This is based on patients treated on this contract for their most recent course of treatment.

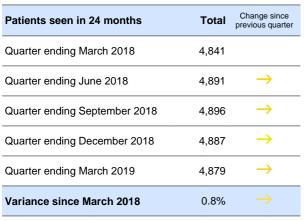


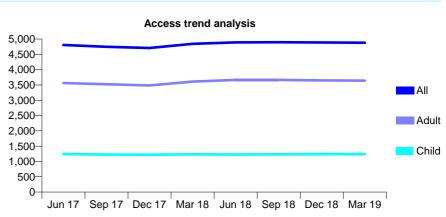
Q52 - Vital Signs At a Glance Contract Report for 169188/0001 - Year end March 2019

Name or company name	Thornton Dental Limited
Contract type name	GDS Contract
Purpose of contract	General
Contract start date	01/08/2014
Contract end date	

18/19 Contracted general activity (UDA)	14,479
Carry forward general activity (UDA)	-90
18/19 Contracted orthodontic activity (UOA)	0
Carry forward orthodontic activity (UOA)	0
Baseline contract value	£354,444.01

ACCESS*

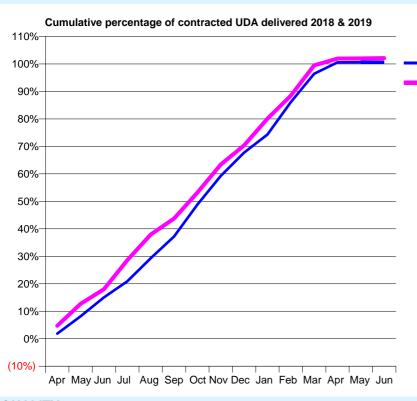




2018

2019

ACTIVITY



Adjusted Scheduled Activity (UDA					
2018	2019				
269	680				
1,182	1,842				
2,180	2,609				
3,027	4,137				
4,238	5,489				
5,383	6,329				
7,063	7,696				
8,578	9,177				
9,804	10,185				
10,761	11,594				
12,469	12,808				
13,958	14,399				
14,561	14,758				
14,569	14,769				
14,570	14,783				
	2018 269 1,182 2,180 3,027 4,238 5,383 7,063 8,578 9,804 10,761 12,469 13,958 14,561 14,569				

QUALITY

	Quantity	Base Number	Contract	AT	Region	England
% of FP17s for the same patient ID Re-attending within 3 months - Children	221	2,110	10.5%	10.2%	12.3%	11.8%
% of FP17s for the same patient ID Re-attending within 3 months - Adults	656	5,655	11.6%	13.9%	15.9%	15.7%
% of FP17s for the same patient ID Re-attending between 3 & 9 months - Children	1,362	2,110	64.5%	61.4%	60.2%	58.9%
% of FP17s for the same patient ID Re-attending between 3 & 9 months - Adults	3,800	5,655	67.2%	54.9%	53.0%	50.8%
% of FP17s for Band 1 Urgent Courses	555	7,654	7.3%	8.3%	9.1%	9.1%
% of FP17s Relating to Free Repair or Replacements	63	7,654	0.8%	0.9%	1.0%	0.8%
% of FP17s Relating to Continuations	54	7,654	0.7%	0.9%	1.0%	0.9%
% of Patients satisfied with the dentistry they have received	1	1	N/A	92.1%	93.2%	92.5%
% of Patients satisfied with the time they had to wait for an appointment	1	1	N/A	86.9%	88.1%	87.0%

^{*} This is based on patients treated on this contract for their most recent course of treatment.

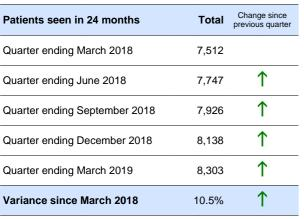


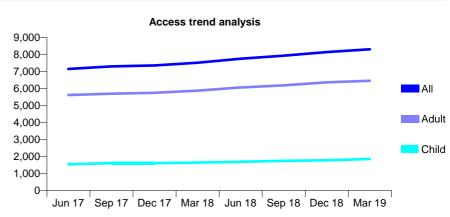
Q52 - Vital Signs At a Glance Contract Report for 172340/0001 - Year end March 2019

Name or company name	S C Milnes Ltd
Contract type name	GDS Contract
Purpose of contract	General
Contract start date	01/06/2009
Contract end date	

18/19 Contracted general activity (UDA)	21,455
Carry forward general activity (UDA)	536
18/19 Contracted orthodontic activity (UOA)	0
Carry forward orthodontic activity (UOA)	0
Baseline contract value	£690,856.56

ACCESS*

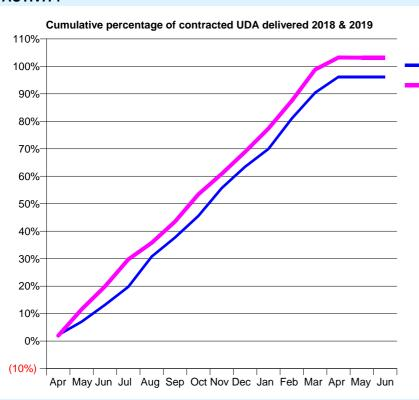




2018

2019

ACTIVITY



	Adjusted Scheduled Activ	ity (UDA)
Month	2018	2019
April	475	429
May	1,517	2,485
June	2,830	4,267
July	4,242	6,388
August	6,605	7,677
September	8,089	9,334
October	9,777	11,464
November	11,952	13,062
December	13,612	14,773
January	15,008	16,594
February	17,381	18,765
March	19,397	21,197
April	20,635	22,145
May	20,635	22,130
June	20,635	22,130

QUALITY

	Quantity	Base Number	Contract	AT	Region	England
% of FP17s for the same patient ID Re-attending within 3 months - Children	138	2,760	5.0%	10.2%	12.3%	11.8%
% of FP17s for the same patient ID Re-attending within 3 months - Adults	991	9,976	9.9%	13.9%	15.9%	15.7%
% of FP17s for the same patient ID Re-attending between 3 & 9 months - Children	1,600	2,760	58.0%	61.4%	60.2%	58.9%
% of FP17s for the same patient ID Re-attending between 3 & 9 months - Adults	6,245	9,976	62.6%	54.9%	53.0%	50.8%
% of FP17s for Band 1 Urgent Courses	516	12,610	4.1%	8.3%	9.1%	9.1%
% of FP17s Relating to Free Repair or Replacements	109	12,610	0.9%	0.9%	1.0%	0.8%
% of FP17s Relating to Continuations	67	12,610	0.5%	0.9%	1.0%	0.9%
% of Patients satisfied with the dentistry they have received	5	5	N/A	92.1%	93.2%	92.5%
% of Patients satisfied with the time they had to wait for an appointment	5	5	N/A	86.9%	88.1%	87.0%

^{*} This is based on patients treated on this contract for their most recent course of treatment.



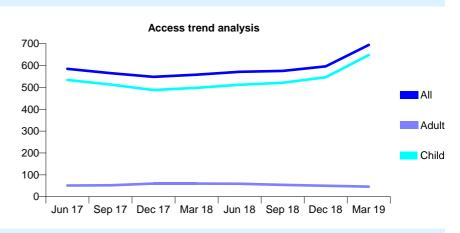
Q52 - Vital Signs At a Glance Contract Report for 173649/0001 - Year end March 2019

Name or company name	The Dental Studio
Contract type name	GDS Contract
Purpose of contract	General
Contract start date	01/06/2015
Contract end date	

18/19 Contracted general activity (UDA)	1,030
Carry forward general activity (UDA)	0
18/19 Contracted orthodontic activity (UOA)	0
Carry forward orthodontic activity (UOA)	0
Baseline contract value	£23,238.48

ACCESS*

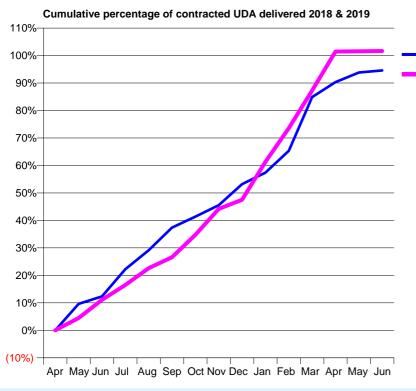
Patients seen in 24 months	Total	Change since previous quarter
Quarter ending March 2018	558	
Quarter ending June 2018	571	1
Quarter ending September 2018	575	\rightarrow
Quarter ending December 2018	596	1
Quarter ending March 2019	694	1
Variance since March 2018	24.4%	1



2018

2019

ACTIVITY



	Adjusted Scheduled Activi	ty (UDA)
Month	2018	2019
April	0	0
May	99	46
June	127	114
July	229	170
August	300	233
September	385	274
October	426	358
November	469	455
December	548	489
January	591	632
February	673	758
March	874	899
April	930	1,045
May	966	1,046
June	974	1,047

	Quantity	Base Number	Contract	AT	Region	England
% of FP17s for the same patient ID Re-attending within 3 months - Children	26	777	3.3%	10.2%	12.3%	11.8%
% of FP17s for the same patient ID Re-attending within 3 months - Adults	0	1	0.0%	13.9%	15.9%	15.7%
% of FP17s for the same patient ID Re-attending between 3 & 9 months - Children	358	777	46.1%	61.4%	60.2%	58.9%
% of FP17s for the same patient ID Re-attending between 3 & 9 months - Adults	0	1	0.0%	54.9%	53.0%	50.8%
% of FP17s for Band 1 Urgent Courses	5	789	0.6%	8.3%	9.1%	9.1%
% of FP17s Relating to Free Repair or Replacements	0	789	0.0%	0.9%	1.0%	0.8%
% of FP17s Relating to Continuations	0	789	0.0%	0.9%	1.0%	0.9%
% of Patients satisfied with the dentistry they have received	0	0	N/A	92.1%	93.2%	92.5%
% of Patients satisfied with the time they had to wait for an appointment	0	0	N/A	86.9%	88.1%	87.0%

^{*} This is based on patients treated on this contract for their most recent course of treatment.

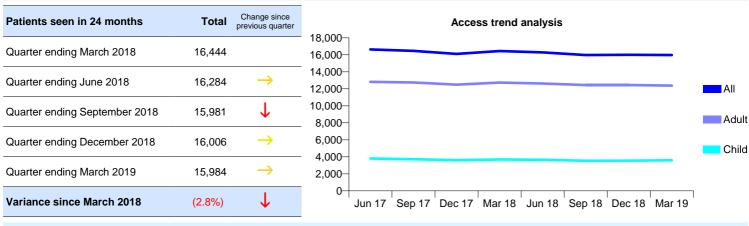


Q52 - Vital Signs At a Glance Contract Report for 173681/0001 - Year end March 2019

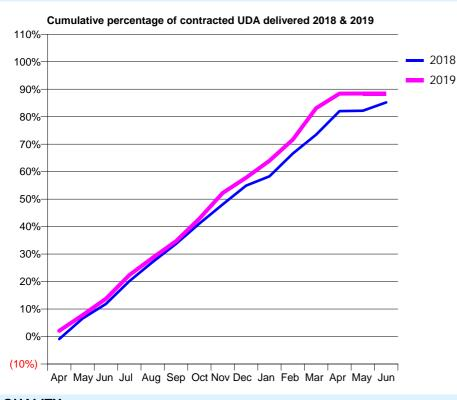
Name or company name	Mulli Limited
Contract type name	GDS Contract
Purpose of contract	General
Contract start date	01/05/2015
Contract end date	

18/19 Contracted general activity (UDA)	55,056
Carry forward general activity (UDA)	0
18/19 Contracted orthodontic activity (UOA)	0
Carry forward orthodontic activity (UOA)	0
Baseline contract value	£1,631,828.12

ACCESS*



2019



	Adjusted Scheduled Ac	tivity (UDA)
Month	2018	2019
April	-508	1,160
May	3,608	4,292
June	6,535	7,576
July	11,098	12,316
August	14,936	15,786
September	18,568	19,102
October	22,636	23,623
November	26,469	28,765
December	30,229	31,812
January	32,085	35,214
February	36,661	39,444
March	40,452	45,757
April	45,146	48,664
May	45,232	48,675
June	46,899	48,673

QUALITY						
	Quantity	Base Number	Contract	AT	Region	England
% of FP17s for the same patient ID Re-attending within 3 months - Children	436	5,399	8.1%	10.2%	12.3%	11.8%
% of FP17s for the same patient ID Re-attending within 3 months - Adults	2,738	19,194	14.3%	13.9%	15.9%	15.7%
% of FP17s for the same patient ID Re-attending between 3 & 9 months - Children	3,027	5,399	56.1%	61.4%	60.2%	58.9%
% of FP17s for the same patient ID Re-attending between 3 & 9 months - Adults	10,840	19,194	56.5%	54.9%	53.0%	50.8%
% of FP17s for Band 1 Urgent Courses	2,265	23,463	9.7%	8.3%	9.1%	9.1%
% of FP17s Relating to Free Repair or Replacements	533	23,463	2.3%	0.9%	1.0%	0.8%
% of FP17s Relating to Continuations	104	23,463	0.4%	0.9%	1.0%	0.9%
% of Patients satisfied with the dentistry they have received	6	7	N/A	92.1%	93.2%	92.5%
% of Patients satisfied with the time they had to wait for an appointment	7	7	N/A	86.9%	88.1%	87.0%

^{*} This is based on patients treated on this contract for their most recent course of treatment.



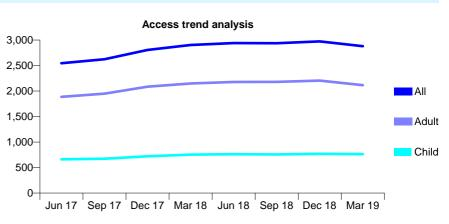
Q52 - Vital Signs At a Glance Contract Report for 173681/0002 - Year end March 2019

Name or company name	Mulli Limited
Contract type name	GDS Contract
Purpose of contract	General
Contract start date	01/05/2015
Contract end date	

18/19 Contracted general activity (UDA)	8,500
Carry forward general activity (UDA)	255
18/19 Contracted orthodontic activity (UOA)	0
Carry forward orthodontic activity (UOA)	0
Baseline contract value	£262,344.75

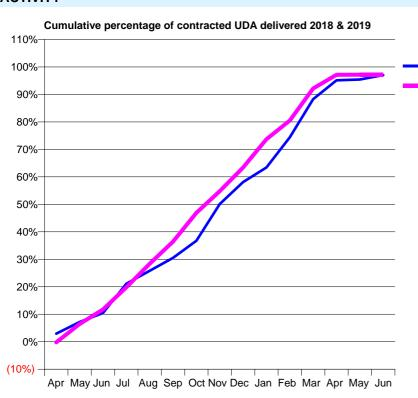
ACCESS*





2018

ACTIVITY



	Adjusted Scheduled Activit	ty (UDA)
Month	2018	2019
April	248	-20
May	610	547
June	887	998
July	1,794	1,682
August	2,193	2,413
September	2,594	3,095
October	3,122	3,985
November	4,259	4,657
December	4,937	5,386
January	5,391	6,263
February	6,323	6,843
March	7,500	7,833
April	8,084	8,256
May	8,111	8,260
June	8,245	8,260

QUALITY

	Quantity	Base Number	Contract	AT	Region	England
% of FP17s for the same patient ID Re-attending within 3 months - Children	78	1,166	6.7%	10.2%	12.3%	11.8%
% of FP17s for the same patient ID Re-attending within 3 months - Adults	441	3,508	12.6%	13.9%	15.9%	15.7%
% of FP17s for the same patient ID Re-attending between 3 & 9 months - Children	753	1,166	64.6%	61.4%	60.2%	58.9%
% of FP17s for the same patient ID Re-attending between 3 & 9 months - Adults	2,316	3,508	66.0%	54.9%	53.0%	50.8%
% of FP17s for Band 1 Urgent Courses	164	4,526	3.6%	8.3%	9.1%	9.1%
% of FP17s Relating to Free Repair or Replacements	65	4,526	1.4%	0.9%	1.0%	0.8%
% of FP17s Relating to Continuations	27	4,526	0.6%	0.9%	1.0%	0.9%
% of Patients satisfied with the dentistry they have received	1	1	N/A	92.1%	93.2%	92.5%
% of Patients satisfied with the time they had to wait for an appointment	1	1	N/A	86.9%	88.1%	87.0%

^{*} This is based on patients treated on this contract for their most recent course of treatment.

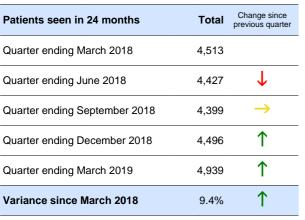


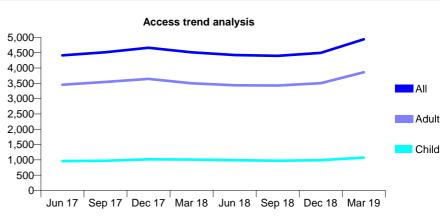
Q52 - Vital Signs At a Glance Contract Report for 173681/0003 - Year end March 2019

Name or company name	Mulli Limited
Contract type name	GDS Contract
Purpose of contract	General
Contract start date	01/05/2015
Contract end date	

18/19 Contracted general activity (UDA)	15,309
Carry forward general activity (UDA)	0
18/19 Contracted orthodontic activity (UOA)	0
Carry forward orthodontic activity (UOA)	0
Baseline contract value	£411,359.65

ACCESS*

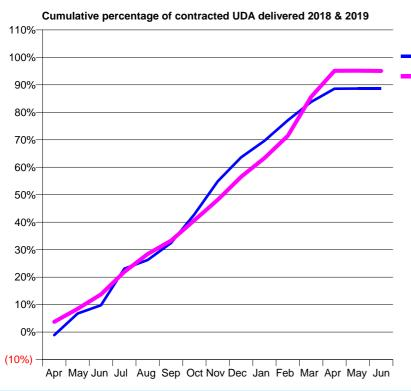




2018

2019

ACTIVITY



Adjusted Scheduled Activity (UDA)			
Month	2018	2019	
April	-167	575	
May	1,038	1,302	
June	1,494	2,105	
July	3,537	3,357	
August	4,020	4,354	
September	4,964	5,095	
October	6,559	6,233	
November	8,402	7,371	
December	9,735	8,652	
January	10,656	9,694	
February	11,802	10,938	
March	12,825	13,103	
April	13,562	14,558	
May	13,569	14,560	
June	13,568	14,551	

QO/LLITT						
	Quantity	Base Number	Contract	AT	Region	England
% of FP17s for the same patient ID Re-attending within 3 months - Children	87	1,563	5.6%	10.2%	12.3%	11.8%
% of FP17s for the same patient ID Re-attending within 3 months - Adults	756	5,946	12.7%	13.9%	15.9%	15.7%
% of FP17s for the same patient ID Re-attending between 3 & 9 months - Children	912	1,563	58.3%	61.4%	60.2%	58.9%
% of FP17s for the same patient ID Re-attending between 3 & 9 months - Adults	3,522	5,946	59.2%	54.9%	53.0%	50.8%
% of FP17s for Band 1 Urgent Courses	314	7,504	4.2%	8.3%	9.1%	9.1%
% of FP17s Relating to Free Repair or Replacements	120	7,504	1.6%	0.9%	1.0%	0.8%
% of FP17s Relating to Continuations	23	7,504	0.3%	0.9%	1.0%	0.9%
% of Patients satisfied with the dentistry they have received	1	1	N/A	92.1%	93.2%	92.5%
% of Patients satisfied with the time they had to wait for an appointment	0	1	N/A	86.9%	88.1%	87.0%

^{*} This is based on patients treated on this contract for their most recent course of treatment.

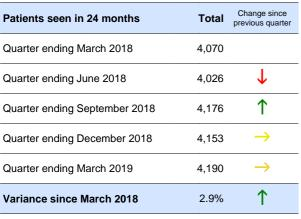


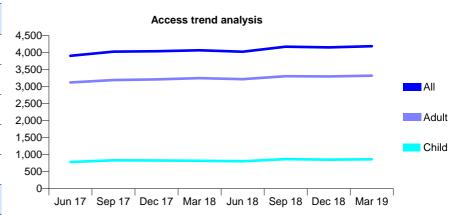
Q52 - Vital Signs At a Glance Contract Report for 173681/0004 - Year end March 2019

Name or company name	Mulli Limited
Contract type name	GDS Contract
Purpose of contract	General
Contract start date	01/05/2015
Contract end date	

18/19 Contracted general activity (UDA)	13,781
Carry forward general activity (UDA)	0
18/19 Contracted orthodontic activity (UOA)	0
Carry forward orthodontic activity (UOA)	0
Baseline contract value	£320,815.81

ACCESS*

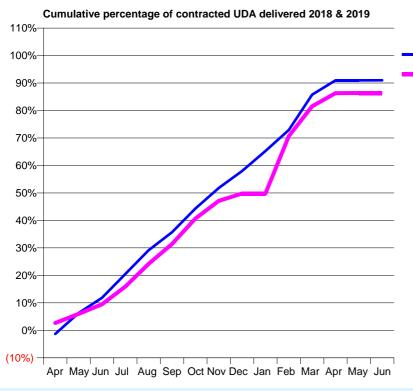




2018

2019

ACTIVITY



Adjusted Scheduled Activity (UDA)			
Month	2018	2019	
April	-185	370	
May	867	824	
June	1,628	1,303	
July	2,824	2,196	
August	4,022	3,336	
September	4,919	4,328	
October	6,108	5,604	
November	7,140	6,494	
December	7,987	6,860	
January	8,991	6,860	
February	10,048	9,741	
March	11,816	11,234	
April	12,535	11,894	
May	12,535	11,899	
June	12,540	11,899	

1						
	Quantity	Base Number	Contract	AT	Region	England
% of FP17s for the same patient ID Re-attending within 3 months - Children	74	1,371	5.4%	10.2%	12.3%	11.8%
% of FP17s for the same patient ID Re-attending within 3 months - Adults	877	5,654	15.5%	13.9%	15.9%	15.7%
% of FP17s for the same patient ID Re-attending between 3 & 9 months - Children	829	1,371	60.5%	61.4%	60.2%	58.9%
% of FP17s for the same patient ID Re-attending between 3 & 9 months - Adults	3,461	5,654	61.2%	54.9%	53.0%	50.8%
% of FP17s for Band 1 Urgent Courses	744	6,985	10.7%	8.3%	9.1%	9.1%
% of FP17s Relating to Free Repair or Replacements	82	6,985	1.2%	0.9%	1.0%	0.8%
% of FP17s Relating to Continuations	39	6,985	0.6%	0.9%	1.0%	0.9%
% of Patients satisfied with the dentistry they have received	3	3	N/A	92.1%	93.2%	92.5%
% of Patients satisfied with the time they had to wait for an appointment	3	3	N/A	86.9%	88.1%	87.0%

^{*} This is based on patients treated on this contract for their most recent course of treatment.

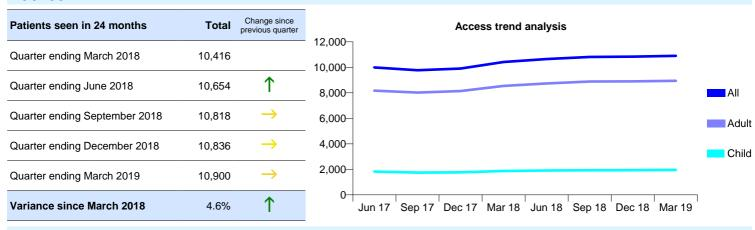


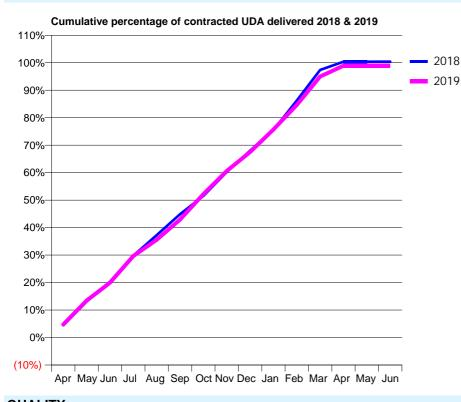
Q52 - Vital Signs At a Glance Contract Report for 174831/0001 - Year end March 2019

Name or company name	TOVEY LITTLE DENTAL CENTRE LTD
Contract type name	GDS Contract
Purpose of contract	General
Contract start date	01/04/2011
Contract end date	

18/19 Contracted general activity (UDA)	30,005
Carry forward general activity (UDA)	-118
18/19 Contracted orthodontic activity (UOA)	0
Carry forward orthodontic activity (UOA)	0
Baseline contract value	£994,562.26

ACCESS*





	Adjusted Scheduled Acti	ivity (UDA)
Month	2018	2019
April	1,339	1,421
May	3,938	4,029
June	6,101	5,981
July	8,941	8,899
August	11,178	10,677
September	13,459	12,878
October	15,462	15,661
November	18,074	18,195
December	20,395	20,252
January	22,658	22,711
February	25,884	25,399
March	29,216	28,500
April	30,117	29,677
May	30,120	29,677
June	30,123	29,677

QUALITY						
	Quantity	Base Number	Contract	AT	Region	England
% of FP17s for the same patient ID Re-attending within 3 months - Children	292	3,233	9.0%	10.2%	12.3%	11.8%
% of FP17s for the same patient ID Re-attending within 3 months - Adults	1,442	12,368	11.7%	13.9%	15.9%	15.7%
% of FP17s for the same patient ID Re-attending between 3 & 9 months - Children	2,006	3,233	62.0%	61.4%	60.2%	58.9%
% of FP17s for the same patient ID Re-attending between 3 & 9 months - Adults	6,132	12,368	49.6%	54.9%	53.0%	50.8%
% of FP17s for Band 1 Urgent Courses	804	14,567	5.5%	8.3%	9.1%	9.1%
% of FP17s Relating to Free Repair or Replacements	166	14,567	1.1%	0.9%	1.0%	0.8%
% of FP17s Relating to Continuations	185	14,567	1.3%	0.9%	1.0%	0.9%
% of Patients satisfied with the dentistry they have received	2	2	N/A	92.1%	93.2%	92.5%
% of Patients satisfied with the time they had to wait for an appointment	2	2	N/A	86.9%	88.1%	87.0%

^{*} This is based on patients treated on this contract for their most recent course of treatment.



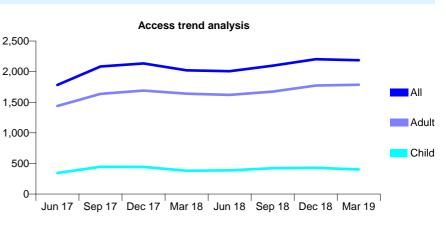
Q52 - Vital Signs At a Glance Contract Report for 174831/0002 - Year end March 2019

Name or company name	TOVEY LITTLE DENTAL CENTRE LTD
Contract type name	GDS Contract
Purpose of contract	General
Contract start date	01/04/2011
Contract end date	

18/19 Contracted general activity (UDA)	6,000
Carry forward general activity (UDA)	21
18/19 Contracted orthodontic activity (UOA)	0
Carry forward orthodontic activity (UOA)	0
Baseline contract value	£176,840.98

ACCESS*

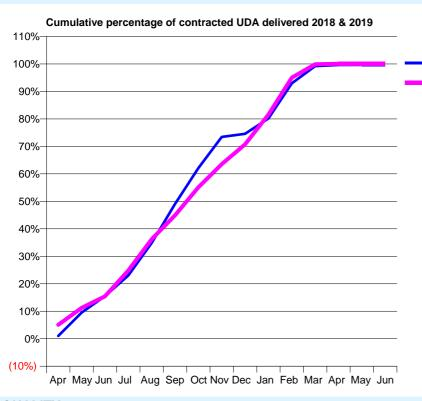




2018

2019

ACTIVITY



	Adjusted Scheduled Acti	vity (UDA)
Month	2018	2019
April	61	303
May	572	674
June	929	925
July	1,381	1,491
August	2,092	2,173
September	2,942	2,693
October	3,727	3,308
November	4,406	3,812
December	4,474	4,243
January	4,810	4,894
February	5,577	5,701
March	5,952	5,993
April	5,976	6,003
May	5,979	6,003
June	5,979	6,003

QUALITY

	Quantity	Base Number	Contract	AT	Region	England
% of FP17s for the same patient ID Re-attending within 3 months - Children	59	704	8.4%	10.2%	12.3%	11.8%
% of FP17s for the same patient ID Re-attending within 3 months - Adults	143	2,194	6.5%	13.9%	15.9%	15.7%
% of FP17s for the same patient ID Re-attending between 3 & 9 months - Children	397	704	56.4%	61.4%	60.2%	58.9%
% of FP17s for the same patient ID Re-attending between 3 & 9 months - Adults	458	2,194	20.9%	54.9%	53.0%	50.8%
% of FP17s for Band 1 Urgent Courses	123	2,885	4.3%	8.3%	9.1%	9.1%
% of FP17s Relating to Free Repair or Replacements	27	2,885	0.9%	0.9%	1.0%	0.8%
% of FP17s Relating to Continuations	35	2,885	1.2%	0.9%	1.0%	0.9%
% of Patients satisfied with the dentistry they have received	0	0	N/A	92.1%	93.2%	92.5%
% of Patients satisfied with the time they had to wait for an appointment	0	0	N/A	86.9%	88.1%	87.0%

^{*} This is based on patients treated on this contract for their most recent course of treatment.

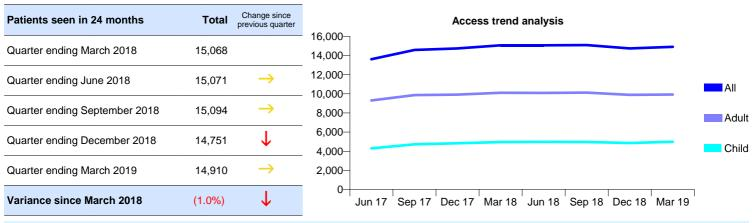


Q52 - Vital Signs At a Glance Contract Report for 177725/0001 - Year end March 2019

Name or company name	MCM Dental Services Ltd
Contract type name	GDS Contract
Purpose of contract	General
Contract start date	03/10/2007
Contract end date	

18/19 Contracted general activity (UDA)	47,000
Carry forward general activity (UDA)	0
18/19 Contracted orthodontic activity (UOA)	0
Carry forward orthodontic activity (UOA)	0
Baseline contract value	£1,450,693.35

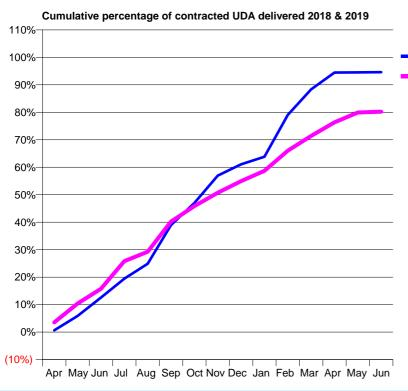
ACCESS*



2018

2019

ACTIVITY



	Adjusted Scheduled Act	tivity (UDA)
Month	2018	2019
April	315	1,658
May	2,773	4,900
June	5,901	7,423
July	9,147	12,125
August	11,700	13,749
September	18,307	18,901
October	22,087	21,552
November	26,760	23,833
December	28,687	25,815
January	29,998	27,586
February	37,153	31,040
March	41,518	33,555
April	44,398	35,879
May	44,424	37,559
June	44,462	37,697

QUALITY

QO/LLITT						
	Quantity	Base Number	Contract	AT	Region	England
% of FP17s for the same patient ID Re-attending within 3 months - Children	567	6,596	8.6%	10.2%	12.3%	11.8%
% of FP17s for the same patient ID Re-attending within 3 months - Adults	1,749	12,045	14.5%	13.9%	15.9%	15.7%
% of FP17s for the same patient ID Re-attending between 3 & 9 months - Children	4,043	6,596	61.3%	61.4%	60.2%	58.9%
% of FP17s for the same patient ID Re-attending between 3 & 9 months - Adults	6,670	12,045	55.4%	54.9%	53.0%	50.8%
% of FP17s for Band 1 Urgent Courses	2,174	19,161	11.3%	8.3%	9.1%	9.1%
% of FP17s Relating to Free Repair or Replacements	230	19,161	1.2%	0.9%	1.0%	0.8%
% of FP17s Relating to Continuations	102	19,161	0.5%	0.9%	1.0%	0.9%
% of Patients satisfied with the dentistry they have received	3	3	N/A	92.1%	93.2%	92.5%
% of Patients satisfied with the time they had to wait for an appointment	2	3	N/A	86.9%	88.1%	87.0%

^{*} This is based on patients treated on this contract for their most recent course of treatment.



Adult

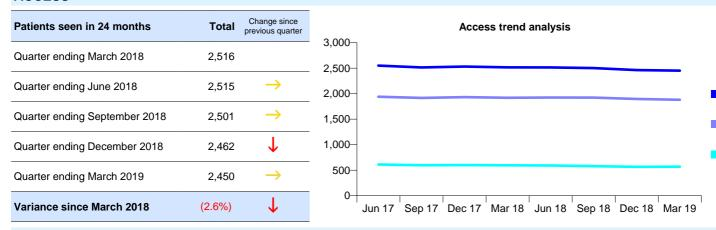
Child

Q52 - Vital Signs At a Glance Contract Report for 180904/0002 - Year end March 2019

Name or company name	Perfect Smile Clinic (UK) Itd	
Contract type name	GDS Contract	
Purpose of contract	General	
Contract start date	01/03/2011	
Contract end date		

18/19 Contracted general activity (UDA)	8,080
Carry forward general activity (UDA)	0
18/19 Contracted orthodontic activity (UOA)	0
Carry forward orthodontic activity (UOA)	0
Baseline contract value	£229,550.36

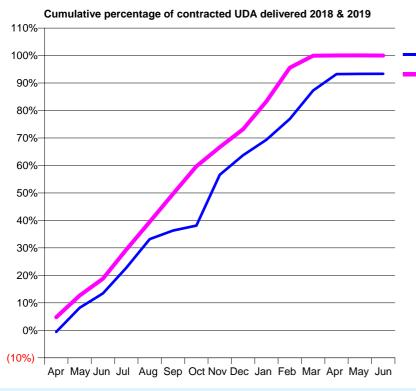
ACCESS*



2018

2019

ACTIVITY



	Adjusted Scheduled Activ	ity (UDA)
Month	2018	2019
April	-49	385
May	664	1,022
June	1,088	1,519
July	1,838	2,374
August	2,681	3,189
September	2,934	4,010
October	3,079	4,823
November	4,574	5,386
December	5,147	5,913
January	5,602	6,732
February	6,215	7,723
March	7,050	8,076
April	7,532	8,082
May	7,540	8,083
June	7,542	8,080

	Quantity	Base Number	Contract	AT	Region	England
% of FP17s for the same patient ID Re-attending within 3 months - Children	58	1,002	5.8%	10.2%	12.3%	11.8%
% of FP17s for the same patient ID Re-attending within 3 months - Adults	305	2,797	10.9%	13.9%	15.9%	15.7%
% of FP17s for the same patient ID Re-attending between 3 & 9 months - Children	788	1,002	78.6%	61.4%	60.2%	58.9%
% of FP17s for the same patient ID Re-attending between 3 & 9 months - Adults	1,856	2,797	66.4%	54.9%	53.0%	50.8%
% of FP17s for Band 1 Urgent Courses	134	3,568	3.8%	8.3%	9.1%	9.1%
% of FP17s Relating to Free Repair or Replacements	36	3,568	1.0%	0.9%	1.0%	0.8%
% of FP17s Relating to Continuations	16	3,568	0.4%	0.9%	1.0%	0.9%
% of Patients satisfied with the dentistry they have received	4	4	N/A	92.1%	93.2%	92.5%
% of Patients satisfied with the time they had to wait for an appointment	4	4	N/A	86.9%	88.1%	87.0%

^{*} This is based on patients treated on this contract for their most recent course of treatment.

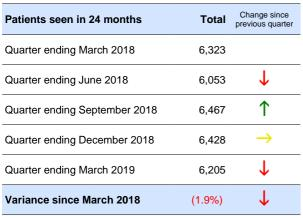


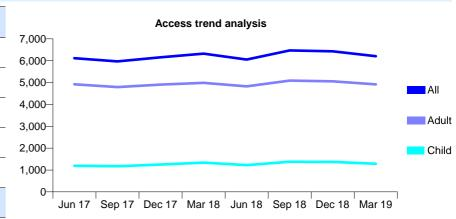
Q52 - Vital Signs At a Glance Contract Report for 181234/0001 - Year end March 2019

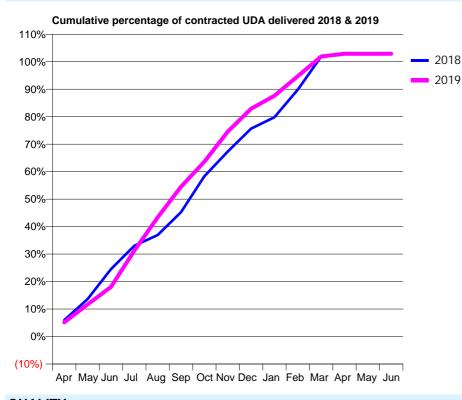
Name or company name	Glen Lea Dental Suite
Contract type name	GDS Contract
Purpose of contract	General
Contract start date	01/06/2012
Contract end date	

18/19 Contracted general activity (UDA)	14,835
Carry forward general activity (UDA)	-297
18/19 Contracted orthodontic activity (UOA)	0
Carry forward orthodontic activity (UOA)	0
Baseline contract value	£437,024.27

ACCESS*







	Adjusted Scheduled Acti	vity (UDA)
Month	2018	2019
April	885	767
May	2,027	1,738
June	3,639	2,677
July	4,896	4,637
August	5,480	6,436
September	6,712	8,088
October	8,653	9,436
November	9,987	11,061
December	11,223	12,297
January	11,837	12,996
February	13,331	14,055
March	15,111	15,119
April	15,268	15,266
May	15,268	15,263
June	15,273	15,267

QUALITY						
	Quantity	Base Number	Contract	AT	Region	England
% of FP17s for the same patient ID Re-attending within 3 months - Children	74	1,678	4.4%	10.2%	12.3%	11.8%
% of FP17s for the same patient ID Re-attending within 3 months - Adults	853	6,373	13.4%	13.9%	15.9%	15.7%
% of FP17s for the same patient ID Re-attending between 3 & 9 months - Children	628	1,678	37.4%	61.4%	60.2%	58.9%
% of FP17s for the same patient ID Re-attending between 3 & 9 months - Adults	2,240	6,373	35.1%	54.9%	53.0%	50.8%
% of FP17s for Band 1 Urgent Courses	649	6,963	9.3%	8.3%	9.1%	9.1%
% of FP17s Relating to Free Repair or Replacements	12	6,963	0.2%	0.9%	1.0%	0.8%
% of FP17s Relating to Continuations	152	6,963	2.2%	0.9%	1.0%	0.9%
% of Patients satisfied with the dentistry they have received	8	8	N/A	92.1%	93.2%	92.5%
% of Patients satisfied with the time they had to wait for an appointment	8	8	N/A	86.9%	88.1%	87.0%

^{*} This is based on patients treated on this contract for their most recent course of treatment.

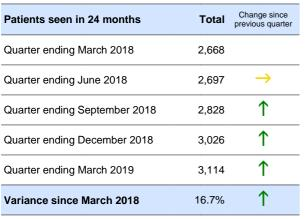


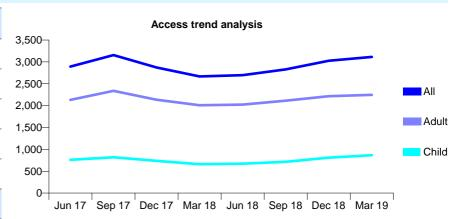
Q52 - Vital Signs At a Glance Contract Report for 181234/0002 - Year end March 2019

Name or company name	Glen Lea Dental Suite
Contract type name	GDS Contract
Purpose of contract	General
Contract start date	01/06/2012
Contract end date	

18/19 Contracted general activity (UDA)	7,000
Carry forward general activity (UDA)	-93
18/19 Contracted orthodontic activity (UOA)	0
Carry forward orthodontic activity (UOA)	0
Baseline contract value	£177,573.34

ACCESS*

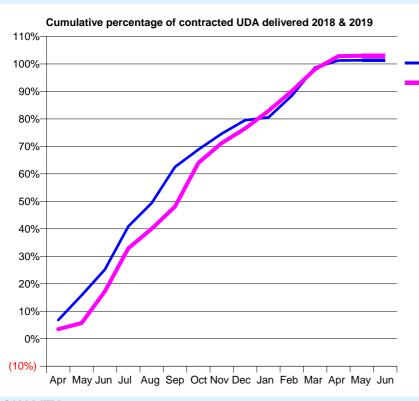




2018

2019

ACTIVITY



	Adjusted Scheduled Activi	ity (UDA)
Month	2018	2019
April	477	244
May	1,106	399
June	1,764	1,210
July	2,862	2,303
August	3,456	2,803
September	4,376	3,365
October	4,818	4,481
November	5,224	4,985
December	5,565	5,353
January	5,637	5,803
February	6,190	6,308
March	6,909	6,866
April	7,088	7,198
May	7,093	7,207
June	7,093	7,207

	Quantity	Base Number	Contract	AT	Region	England
% of FP17s for the same patient ID Re-attending within 3 months - Children	55	1,128	4.9%	10.2%	12.3%	11.8%
% of FP17s for the same patient ID Re-attending within 3 months - Adults	217	2,925	7.4%	13.9%	15.9%	15.7%
% of FP17s for the same patient ID Re-attending between 3 & 9 months - Children	286	1,128	25.4%	61.4%	60.2%	58.9%
% of FP17s for the same patient ID Re-attending between 3 & 9 months - Adults	734	2,925	25.1%	54.9%	53.0%	50.8%
% of FP17s for Band 1 Urgent Courses	421	4,097	10.3%	8.3%	9.1%	9.1%
% of FP17s Relating to Free Repair or Replacements	14	4,097	0.3%	0.9%	1.0%	0.8%
% of FP17s Relating to Continuations	46	4,097	1.1%	0.9%	1.0%	0.9%
% of Patients satisfied with the dentistry they have received	5	5	N/A	92.1%	93.2%	92.5%
% of Patients satisfied with the time they had to wait for an appointment	5	5	N/A	86.9%	88.1%	87.0%

^{*} This is based on patients treated on this contract for their most recent course of treatment.



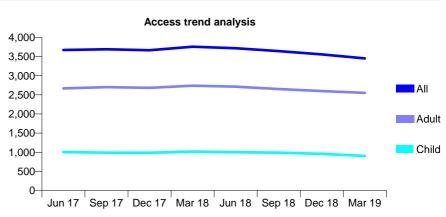
Q52 - Vital Signs At a Glance Contract Report for 181463/0001 - Year end March 2019

Name or company name	Dhinsa Dental Limited
Contract type name	GDS Contract
Purpose of contract	General
Contract start date	01/04/2009
Contract end date	

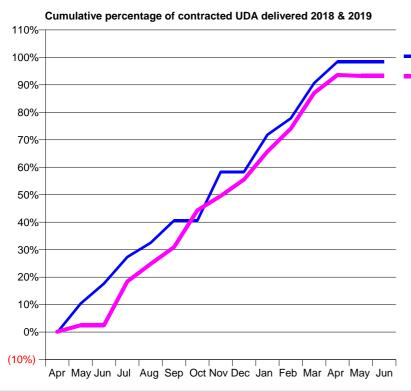
18/19 Contracted general activity (UDA)	11,550
Carry forward general activity (UDA)	184
18/19 Contracted orthodontic activity (UOA)	0
Carry forward orthodontic activity (UOA)	0
Baseline contract value	£280,845.60

ACCESS*





ACTIVITY



Adjusted Scheduled Activity (UDA)			
Month	2018	2019	
April	-16	18	
May	1,202	287	
June	2,042	287	
July	3,157	2,130	
August	3,753	2,869	
September	4,686	3,569	
October	4,686	5,116	
November	6,739	5,727	
December	6,739	6,417	
January	8,297	7,587	
February	8,986	8,556	
March	10,466	10,049	
April	11,366	10,810	
May	11,366	10,767	
June	11,366	10,768	

QUALITY

	Quantity	Base Number	Contract	AT	Region	England
% of FP17s for the same patient ID Re-attending within 3 months - Children	75	1,474	5.1%	10.2%	12.3%	11.8%
% of FP17s for the same patient ID Re-attending within 3 months - Adults	447	3,463	12.9%	13.9%	15.9%	15.7%
% of FP17s for the same patient ID Re-attending between 3 & 9 months - Children	955	1,474	64.8%	61.4%	60.2%	58.9%
% of FP17s for the same patient ID Re-attending between 3 & 9 months - Adults	1,515	3,463	43.7%	54.9%	53.0%	50.8%
% of FP17s for Band 1 Urgent Courses	211	4,827	4.4%	8.3%	9.1%	9.1%
% of FP17s Relating to Free Repair or Replacements	30	4,827	0.6%	0.9%	1.0%	0.8%
% of FP17s Relating to Continuations	91	4,827	1.9%	0.9%	1.0%	0.9%
% of Patients satisfied with the dentistry they have received	1	2	N/A	92.1%	93.2%	92.5%
% of Patients satisfied with the time they had to wait for an appointment	1	2	N/A	86.9%	88.1%	87.0%

^{*} This is based on patients treated on this contract for their most recent course of treatment.



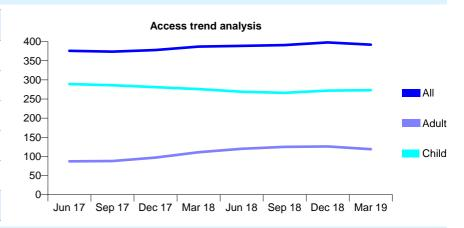
Q52 - Vital Signs At a Glance Contract Report for 182192/0001 - Year end March 2019

Name or company name	Baildon Dental Centre Ltd
Contract type name	GDS Contract
Purpose of contract	General
Contract start date	01/11/2008
Contract end date	

18/19 Contracted general activity (UDA)	835
Carry forward general activity (UDA)	-13
18/19 Contracted orthodontic activity (UOA)	0
Carry forward orthodontic activity (UOA)	0
Baseline contract value	£24,635.52

ACCESS*

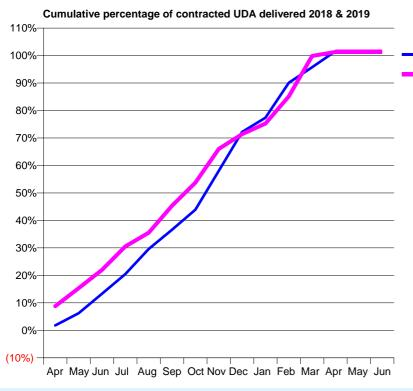
Patients seen in 24 months	Total	Change since previous quarter
Quarter ending March 2018	387	
Quarter ending June 2018	389	\rightarrow
Quarter ending September 2018	391	\rightarrow
Quarter ending December 2018	398	\rightarrow
Quarter ending March 2019	392	1
Variance since March 2018	1.3%	\rightarrow



2018

2019

ACTIVITY



Adjusted Scheduled Activity (UDA)			
Month	2018	2019	
April	15	73	
May	52	128	
June	111	183	
July	171	255	
August	247	297	
September	305	379	
October	367	449	
November	485	551	
December	603	596	
January	646	628	
February	752	711	
March	799	834	
April	848	846	
May	848	846	
June	848	846	

	Quantity	Base Number	Contract	AT	Region	England
% of FP17s for the same patient ID Re-attending within 3 months - Children	27	438	6.2%	10.2%	12.3%	11.8%
% of FP17s for the same patient ID Re-attending within 3 months - Adults	13	91	14.3%	13.9%	15.9%	15.7%
% of FP17s for the same patient ID Re-attending between 3 & 9 months - Children	280	438	63.9%	61.4%	60.2%	58.9%
% of FP17s for the same patient ID Re-attending between 3 & 9 months - Adults	36	91	39.6%	54.9%	53.0%	50.8%
% of FP17s for Band 1 Urgent Courses	24	518	4.6%	8.3%	9.1%	9.1%
% of FP17s Relating to Free Repair or Replacements	0	518	0.0%	0.9%	1.0%	0.8%
% of FP17s Relating to Continuations	0	518	0.0%	0.9%	1.0%	0.9%
% of Patients satisfied with the dentistry they have received	0	0	N/A	92.1%	93.2%	92.5%
% of Patients satisfied with the time they had to wait for an appointment	0	0	N/A	86.9%	88.1%	87.0%

^{*} This is based on patients treated on this contract for their most recent course of treatment.

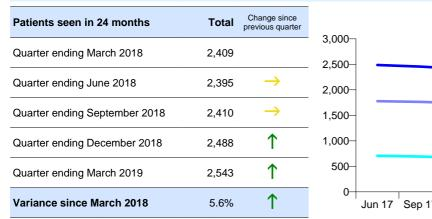


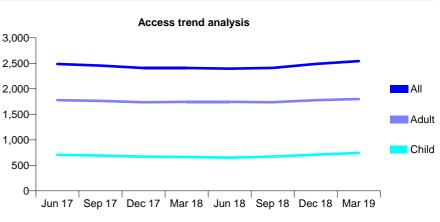
Q52 - Vital Signs At a Glance Contract Report for 183180/0001 - Year end March 2019

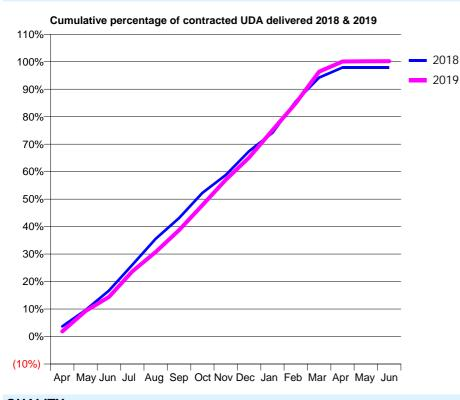
Name or company name	Airedale Dental Practice
Contract type name	GDS Contract
Purpose of contract	General
Contract start date	01/03/2013
Contract and date	

18/19 Contracted general activity (UDA)	8,800
Carry forward general activity (UDA)	184
18/19 Contracted orthodontic activity (UOA)	0
Carry forward orthodontic activity (UOA)	0
Baseline contract value	£286,135.24

ACCESS*







	Adjusted Scheduled Activ	rity (UDA)
Month	2018	2019
April	324	164
May	850	817
June	1,470	1,268
July	2,295	2,086
August	3,132	2,708
September	3,791	3,404
October	4,600	4,206
November	5,174	5,020
December	5,934	5,733
January	6,522	6,606
February	7,530	7,474
March	8,290	8,481
April	8,616	8,807
May	8,616	8,814
June	8,616	8,817

QUALITY						
	Quantity	Base Number	Contract	AT	Region	England
% of FP17s for the same patient ID Re-attending within 3 months - Children	116	1,123	10.3%	10.2%	12.3%	11.8%
% of FP17s for the same patient ID Re-attending within 3 months - Adults	419	2,736	15.3%	13.9%	15.9%	15.7%
% of FP17s for the same patient ID Re-attending between 3 & 9 months - Children	568	1,123	50.6%	61.4%	60.2%	58.9%
% of FP17s for the same patient ID Re-attending between 3 & 9 months - Adults	1,467	2,736	53.6%	54.9%	53.0%	50.8%
% of FP17s for Band 1 Urgent Courses	360	3,843	9.4%	8.3%	9.1%	9.1%
% of FP17s Relating to Free Repair or Replacements	41	3,843	1.1%	0.9%	1.0%	0.8%
% of FP17s Relating to Continuations	9	3,843	0.2%	0.9%	1.0%	0.9%
% of Patients satisfied with the dentistry they have received	1	1	N/A	92.1%	93.2%	92.5%
% of Patients satisfied with the time they had to wait for an appointment	1	1	N/A	86.9%	88.1%	87.0%

^{*} This is based on patients treated on this contract for their most recent course of treatment.



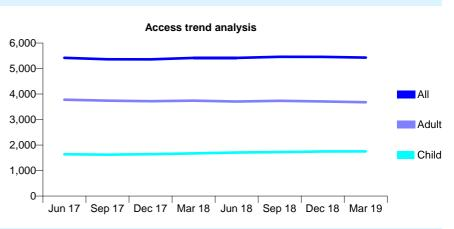
Q52 - Vital Signs At a Glance Contract Report for 183857/0001 - Year end March 2019

Name or company name	Windmill Dental
Contract type name	GDS Contract
Purpose of contract	General
Contract start date	01/03/2010
Contract end date	

18/19 Contracted general activity (UDA)	14,000
Carry forward general activity (UDA)	0
18/19 Contracted orthodontic activity (UOA)	0
Carry forward orthodontic activity (UOA)	0
Baseline contract value	£386,029.01

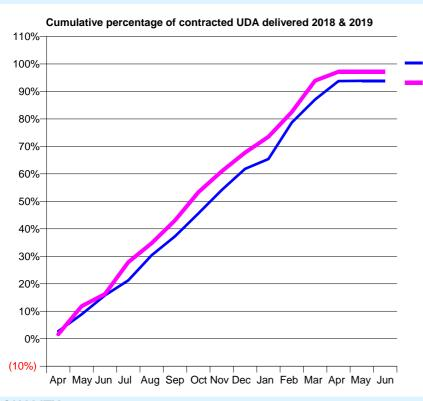
ACCESS*





2018

ACTIVITY



	Adjusted Scheduled Acti	vity (UDA)
Month	2018	2019
April	381	225
May	1,242	1,659
June	2,205	2,277
July	2,975	3,900
August	4,256	4,869
September	5,216	6,027
October	6,380	7,463
November	7,579	8,534
December	8,655	9,481
January	9,153	10,289
February	11,016	11,552
March	12,189	13,147
April	13,127	13,601
May	13,139	13,604
June	13,138	13,606
	-	

QUALITY

	Quantity	Base Number	Contract	AT	Region	England
% of FP17s for the same patient ID Re-attending within 3 months - Children	155	2,790	5.6%	10.2%	12.3%	11.8%
% of FP17s for the same patient ID Re-attending within 3 months - Adults	621	5,634	11.0%	13.9%	15.9%	15.7%
% of FP17s for the same patient ID Re-attending between 3 & 9 months - Children	1,841	2,790	66.0%	61.4%	60.2%	58.9%
% of FP17s for the same patient ID Re-attending between 3 & 9 months - Adults	3,551	5,634	63.0%	54.9%	53.0%	50.8%
% of FP17s for Band 1 Urgent Courses	238	7,287	3.3%	8.3%	9.1%	9.1%
% of FP17s Relating to Free Repair or Replacements	25	7,287	0.3%	0.9%	1.0%	0.8%
% of FP17s Relating to Continuations	33	7,287	0.5%	0.9%	1.0%	0.9%
% of Patients satisfied with the dentistry they have received	1	1	N/A	92.1%	93.2%	92.5%
% of Patients satisfied with the time they had to wait for an appointment	1	1	N/A	86.9%	88.1%	87.0%

^{*} This is based on patients treated on this contract for their most recent course of treatment.

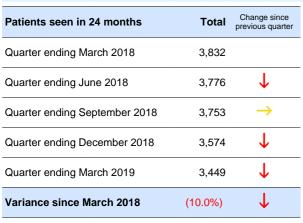


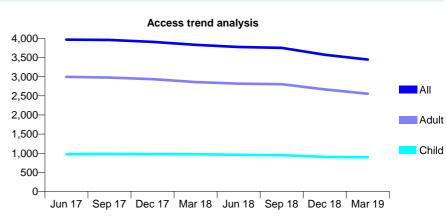
Q52 - Vital Signs At a Glance Contract Report for 184659/0001 - Year end March 2019

Name or company name	Humber & Yorkshire CDA Limited
Contract type name	GDS Contract
Purpose of contract	General
Contract start date	12/11/2009
Contract end date	

18/19 Contracted general activity (UDA)	9,485
Carry forward general activity (UDA)	264
18/19 Contracted orthodontic activity (UOA)	0
Carry forward orthodontic activity (UOA)	0
Baseline contract value	£275,735.01

ACCESS*

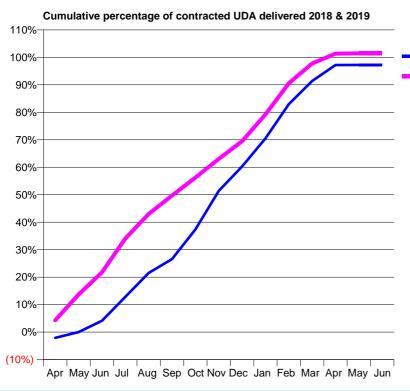




2018

2019

ACTIVITY



	Adjusted Scheduled Act	ivity (UDA)
Month	2018	2019
April	-198	410
May	0	1,298
June	393	2,061
July	1,216	3,230
August	2,043	4,076
September	2,523	4,714
October	3,544	5,331
November	4,875	5,977
December	5,715	6,589
January	6,686	7,511
February	7,868	8,588
March	8,668	9,270
April	9,220	9,611
May	9,221	9,623
June	9,221	9,623

QUALITY

46.1						
	Quantity	Base Number	Contract	AT	Region	England
% of FP17s for the same patient ID Re-attending within 3 months - Children	92	1,437	6.4%	10.2%	12.3%	11.8%
% of FP17s for the same patient ID Re-attending within 3 months - Adults	575	3,728	15.4%	13.9%	15.9%	15.7%
% of FP17s for the same patient ID Re-attending between 3 & 9 months - Children	934	1,437	65.0%	61.4%	60.2%	58.9%
% of FP17s for the same patient ID Re-attending between 3 & 9 months - Adults	1,935	3,728	51.9%	54.9%	53.0%	50.8%
% of FP17s for Band 1 Urgent Courses	461	5,050	9.1%	8.3%	9.1%	9.1%
% of FP17s Relating to Free Repair or Replacements	26	5,050	0.5%	0.9%	1.0%	0.8%
% of FP17s Relating to Continuations	29	5,050	0.6%	0.9%	1.0%	0.9%
% of Patients satisfied with the dentistry they have received	1	1	N/A	92.1%	93.2%	92.5%
% of Patients satisfied with the time they had to wait for an appointment	1	1	N/A	86.9%	88.1%	87.0%

^{*} This is based on patients treated on this contract for their most recent course of treatment.

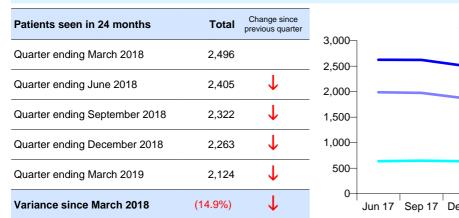


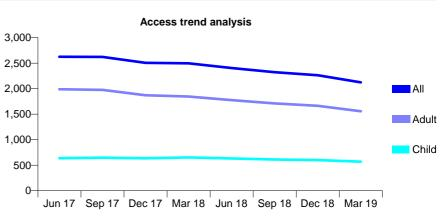
Q52 - Vital Signs At a Glance Contract Report for 184772/0001 - Year end March 2019

Name or company name	Ripponden Dental Care Ltd
Contract type name	GDS Contract
Purpose of contract	General
Contract start date	09/09/2015
Contract end date	

18/19 Contracted general activity (UDA)	7,100
Carry forward general activity (UDA)	-100
18/19 Contracted orthodontic activity (UOA)	0
Carry forward orthodontic activity (UOA)	0
Baseline contract value	£194,010.50

ACCESS*

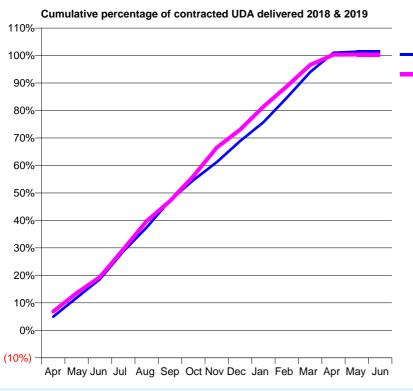




2018

2019

ACTIVITY



Adjusted Scheduled Activity (UDA)					
Month	2018	2019			
April	353	487			
May	841	963			
June	1,323	1,378			
July	2,040	2,095			
August	2,661	2,827			
September	3,358	3,344			
October	3,882	3,986			
November	4,346	4,722			
December	4,890	5,186			
January	5,376	5,778			
February	6,009	6,303			
March	6,670	6,857			
April	7,172	7,121			
May	7,200	7,126			
June	7,200	7,126			

	Quantity	Base Number	Contract	AT	Region	England
% of FP17s for the same patient ID Re-attending within 3 months - Children	71	927	7.7%	10.2%	12.3%	11.8%
% of FP17s for the same patient ID Re-attending within 3 months - Adults	394	2,601	15.1%	13.9%	15.9%	15.7%
% of FP17s for the same patient ID Re-attending between 3 & 9 months - Children	604	927	65.2%	61.4%	60.2%	58.9%
% of FP17s for the same patient ID Re-attending between 3 & 9 months - Adults	1,703	2,601	65.5%	54.9%	53.0%	50.8%
% of FP17s for Band 1 Urgent Courses	272	3,449	7.9%	8.3%	9.1%	9.1%
% of FP17s Relating to Free Repair or Replacements	36	3,449	1.0%	0.9%	1.0%	0.8%
% of FP17s Relating to Continuations	36	3,449	1.0%	0.9%	1.0%	0.9%
% of Patients satisfied with the dentistry they have received	2	2	N/A	92.1%	93.2%	92.5%
% of Patients satisfied with the time they had to wait for an appointment	1	2	N/A	86.9%	88.1%	87.0%

^{*} This is based on patients treated on this contract for their most recent course of treatment.

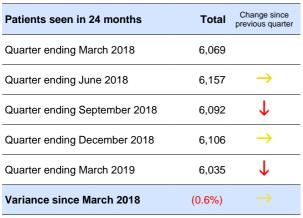


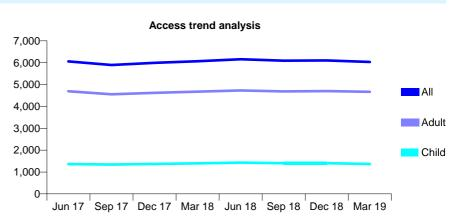
Q52 - Vital Signs At a Glance Contract Report for 184810/0001 - Year end March 2019

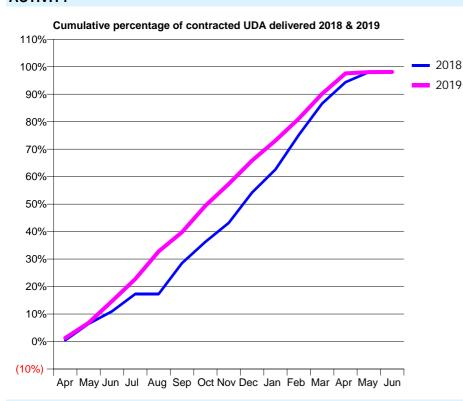
Name or company name	S K Exel Dental Limited
Contract type name	GDS Contract
Purpose of contract	General
Contract start date	01/12/2009
Contract and date	

18/19 Contracted general activity (UDA)	19,460
Carry forward general activity (UDA)	-29
18/19 Contracted orthodontic activity (UOA)	0
Carry forward orthodontic activity (UOA)	0
Baseline contract value	£635,299.84

ACCESS*







	Adjusted Scheduled Act	ivity (UDA)
Month	2018	2019
April	90	247
May	1,260	1,330
June	2,133	2,856
July	3,371	4,425
August	3,371	6,382
September	5,553	7,740
October	7,057	9,619
November	8,402	11,160
December	10,545	12,816
January	12,181	14,228
February	14,631	15,784
March	16,852	17,542
April	18,365	18,986
Мау	19,076	19,079
June	19,078	19,091
		-

QUALITY						
	Quantity	Base Number	Contract	AT	Region	England
% of FP17s for the same patient ID Re-attending within 3 months - Children	341	2,763	12.3%	10.2%	12.3%	11.8%
% of FP17s for the same patient ID Re-attending within 3 months - Adults	1,135	6,715	16.9%	13.9%	15.9%	15.7%
% of FP17s for the same patient ID Re-attending between 3 & 9 months - Children	1,792	2,763	64.9%	61.4%	60.2%	58.9%
% of FP17s for the same patient ID Re-attending between 3 & 9 months - Adults	3,532	6,715	52.6%	54.9%	53.0%	50.8%
% of FP17s for Band 1 Urgent Courses	1,079	9,008	12.0%	8.3%	9.1%	9.1%
% of FP17s Relating to Free Repair or Replacements	107	9,008	1.2%	0.9%	1.0%	0.8%
% of FP17s Relating to Continuations	65	9,008	0.7%	0.9%	1.0%	0.9%
% of Patients satisfied with the dentistry they have received	4	5	N/A	92.1%	93.2%	92.5%
% of Patients satisfied with the time they had to wait for an appointment	3	5	N/A	86.9%	88.1%	87.0%

^{*} This is based on patients treated on this contract for their most recent course of treatment.



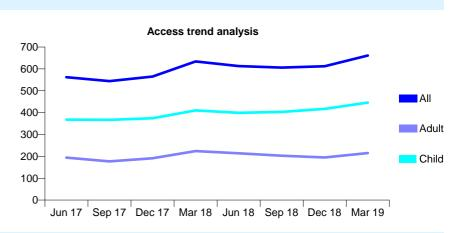
Q52 - Vital Signs At a Glance Contract Report for 185213/0001 - Year end March 2019

Name or company name	MR MJ BOOTH
Contract type name	GDS Contract
Purpose of contract	General
Contract start date	01/08/2012
Contract end date	

18/19 Contracted general activity (UDA)	1,773
Carry forward general activity (UDA)	19
18/19 Contracted orthodontic activity (UOA)	0
Carry forward orthodontic activity (UOA)	0
Baseline contract value	£53,678.22

ACCESS*

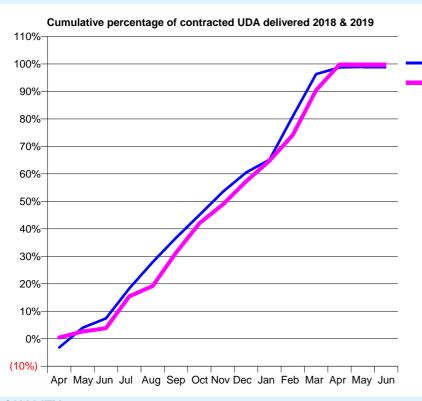
Patients seen in 24 months	Total	Change since previous quarter
Quarter ending March 2018	634	
Quarter ending June 2018	613	1
Quarter ending September 2018	606	1
Quarter ending December 2018	612	\rightarrow
Quarter ending March 2019	661	1
Variance since March 2018	4.3%	1



2018

2019

ACTIVITY



Adjusted Scheduled Activity (UI				
Month	2018	2019		
April	-57	8		
May	70	46		
June	131	68		
July	325	273		
August	495	340		
September	651	555		
October	798	745		
November	947	866		
December	1,073	1,015		
January	1,155	1,148		
February	1,435	1,315		
March	1,707	1,604		
April	1,751	1,770		
May	1,754	1,770		
June	1,754	1,770		

QUALITY

	Quantity	Base Number	Contract	AT	Region	England
% of FP17s for the same patient ID Re-attending within 3 months - Children	45	715	6.3%	10.2%	12.3%	11.8%
% of FP17s for the same patient ID Re-attending within 3 months - Adults	55	265	20.8%	13.9%	15.9%	15.7%
% of FP17s for the same patient ID Re-attending between 3 & 9 months - Children	511	715	71.5%	61.4%	60.2%	58.9%
% of FP17s for the same patient ID Re-attending between 3 & 9 months - Adults	159	265	60.0%	54.9%	53.0%	50.8%
% of FP17s for Band 1 Urgent Courses	48	1,032	4.7%	8.3%	9.1%	9.1%
% of FP17s Relating to Free Repair or Replacements	0	1,032	0.0%	0.9%	1.0%	0.8%
% of FP17s Relating to Continuations	0	1,032	0.0%	0.9%	1.0%	0.9%
% of Patients satisfied with the dentistry they have received	0	0	N/A	92.1%	93.2%	92.5%
% of Patients satisfied with the time they had to wait for an appointment	0	0	N/A	86.9%	88.1%	87.0%

^{*} This is based on patients treated on this contract for their most recent course of treatment.

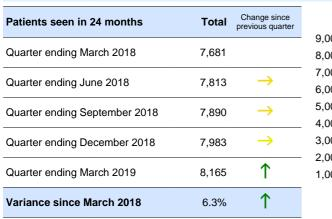


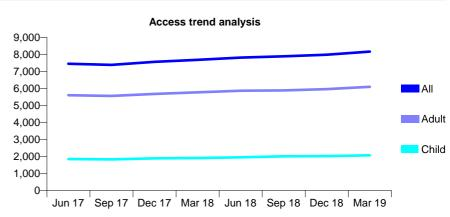
Q52 - Vital Signs At a Glance Contract Report for 187399/0001 - Year end March 2019

Name or company name	M & B Practices Ltd
Contract type name	GDS Contract
Purpose of contract	General
Contract start date	01/11/2011
Contract end date	

18/19 Contracted general activity (UDA)	24,700
Carry forward general activity (UDA)	0
18/19 Contracted orthodontic activity (UOA)	0
Carry forward orthodontic activity (UOA)	0
Baseline contract value	£600,159.82

ACCESS*

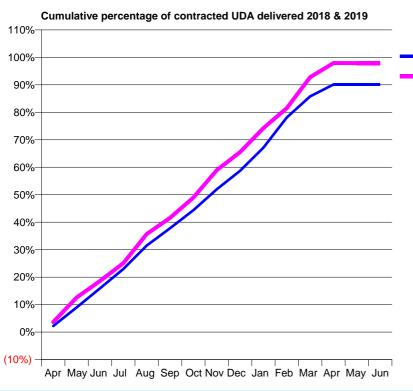




2018

2019

ACTIVITY



	Adjusted Scheduled Activ	vity (UDA)
Month	2018	2019
April	554	905
May	2,219	3,113
June	3,936	4,593
July	5,672	6,201
August	7,775	8,817
September	9,337	10,268
October	10,961	12,096
November	12,836	14,553
December	14,499	16,181
January	16,582	18,337
February	19,297	20,139
March	21,188	22,911
April	22,258	24,189
May	22,259	24,179
June	22,258	24,179

QUALITY

QO/LLITT						
	Quantity	Base Number	Contract	AT	Region	England
% of FP17s for the same patient ID Re-attending within 3 months - Children	185	2,765	6.7%	10.2%	12.3%	11.8%
% of FP17s for the same patient ID Re-attending within 3 months - Adults	930	7,802	11.9%	13.9%	15.9%	15.7%
% of FP17s for the same patient ID Re-attending between 3 & 9 months - Children	1,501	2,765	54.3%	61.4%	60.2%	58.9%
% of FP17s for the same patient ID Re-attending between 3 & 9 months - Adults	4,116	7,802	52.8%	54.9%	53.0%	50.8%
% of FP17s for Band 1 Urgent Courses	858	10,621	8.1%	8.3%	9.1%	9.1%
% of FP17s Relating to Free Repair or Replacements	85	10,621	0.8%	0.9%	1.0%	0.8%
% of FP17s Relating to Continuations	28	10,621	0.3%	0.9%	1.0%	0.9%
% of Patients satisfied with the dentistry they have received	4	4	N/A	92.1%	93.2%	92.5%
% of Patients satisfied with the time they had to wait for an appointment	4	4	N/A	86.9%	88.1%	87.0%

^{*} This is based on patients treated on this contract for their most recent course of treatment.



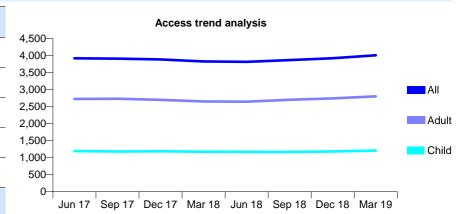
Q52 - Vital Signs At a Glance Contract Report for 188700/0001 - Year end March 2019

Name or company name	Honden Limited
Traine or company name	Honden Emilied
Contract type name	GDS Contract
Purpose of contract	General
Contract start date	01/09/2011
Contract end date	

18/19 Contracted general activity (UDA)	10,800
Carry forward general activity (UDA)	0
18/19 Contracted orthodontic activity (UOA)	0
Carry forward orthodontic activity (UOA)	0
Baseline contract value	£327,087.74

ACCESS*

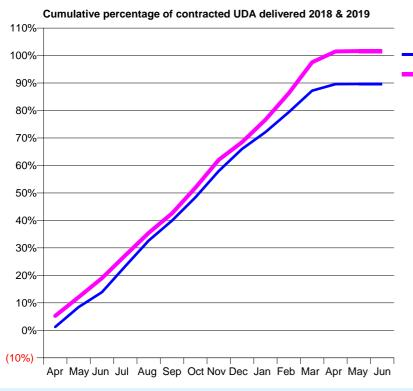
Patients seen in 24 months	Total	Change since previous quarter
Quarter ending March 2018	3,830	
Quarter ending June 2018	3,816	\rightarrow
Quarter ending September 2018	3,869	\rightarrow
Quarter ending December 2018	3,925	\rightarrow
Quarter ending March 2019	4,010	1
Variance since March 2018	4.7%	1



2018

2019

ACTIVITY



	Adjusted Scheduled Activ	ity (UDA)
Month	2018	2019
April	135	567
May	913	1,303
June	1,502	2,051
July	2,520	2,947
August	3,530	3,831
September	4,309	4,598
October	5,226	5,603
November	6,259	6,699
December	7,130	7,397
January	7,791	8,277
February	8,573	9,322
March	9,419	10,536
April	9,676	10,959
May	9,683	10,974
June	9,683	10,975

	Quantity	Base Number	Contract	AT	Region	England
% of FP17s for the same patient ID Re-attending within 3 months - Children	139	2,041	6.8%	10.2%	12.3%	11.8%
% of FP17s for the same patient ID Re-attending within 3 months - Adults	640	4,449	14.4%	13.9%	15.9%	15.7%
% of FP17s for the same patient ID Re-attending between 3 & 9 months - Children	1,339	2,041	65.6%	61.4%	60.2%	58.9%
% of FP17s for the same patient ID Re-attending between 3 & 9 months - Adults	2,648	4,449	59.5%	54.9%	53.0%	50.8%
% of FP17s for Band 1 Urgent Courses	398	6,522	6.1%	8.3%	9.1%	9.1%
% of FP17s Relating to Free Repair or Replacements	45	6,522	0.7%	0.9%	1.0%	0.8%
% of FP17s Relating to Continuations	143	6,522	2.2%	0.9%	1.0%	0.9%
% of Patients satisfied with the dentistry they have received	2	2	N/A	92.1%	93.2%	92.5%
% of Patients satisfied with the time they had to wait for an appointment	2	2	N/A	86.9%	88.1%	87.0%

^{*} This is based on patients treated on this contract for their most recent course of treatment.

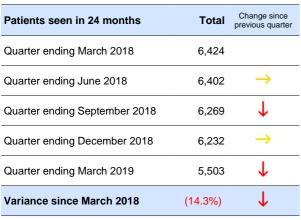


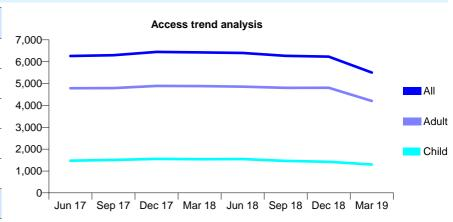
Q52 - Vital Signs At a Glance Contract Report for 190268/0001 - Year end March 2019

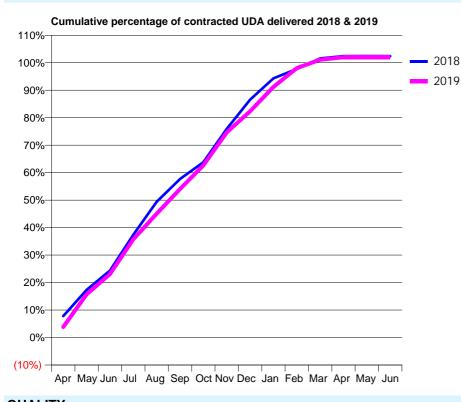
Name or company name	Bailiff Bridge Dental Practice
Contract type name	GDS Contract
Purpose of contract	General
Contract start date	01/07/2007
Contract and date	

18/19 Contracted general activity (UDA)	20,000
Carry forward general activity (UDA)	-400
18/19 Contracted orthodontic activity (UOA)	0
Carry forward orthodontic activity (UOA)	0
Baseline contract value	£522,066.83

ACCESS*







	Adjusted Scheduled Acti	ivity (UDA)
Month	2018	2019
April	1,562	768
May	3,467	3,141
June	4,869	4,620
July	7,484	7,151
August	9,878	9,017
September	11,532	10,806
October	12,755	12,534
November	15,189	14,933
December	17,305	16,463
January	18,862	18,240
February	19,553	19,604
March	20,316	20,223
April	20,486	20,399
May	20,486	20,403
June	20,484	20,400

QUALITY						
	Quantity	Base Number	Contract	AT	Region	England
% of FP17s for the same patient ID Re-attending within 3 months - Children	247	2,436	10.1%	10.2%	12.3%	11.8%
% of FP17s for the same patient ID Re-attending within 3 months - Adults	1,033	7,520	13.7%	13.9%	15.9%	15.7%
% of FP17s for the same patient ID Re-attending between 3 & 9 months - Children		2,436	65.7%	61.4%	60.2%	58.9%
% of FP17s for the same patient ID Re-attending between 3 & 9 months - Adults		7,520	59.3%	54.9%	53.0%	50.8%
% of FP17s for Band 1 Urgent Courses	437	9,893	4.4%	8.3%	9.1%	9.1%
% of FP17s Relating to Free Repair or Replacements		9,893	1.2%	0.9%	1.0%	0.8%
% of FP17s Relating to Continuations		9,893	1.4%	0.9%	1.0%	0.9%
% of Patients satisfied with the dentistry they have received	3	3	N/A	92.1%	93.2%	92.5%
% of Patients satisfied with the time they had to wait for an appointment	3	3	N/A	86.9%	88.1%	87.0%

^{*} This is based on patients treated on this contract for their most recent course of treatment.



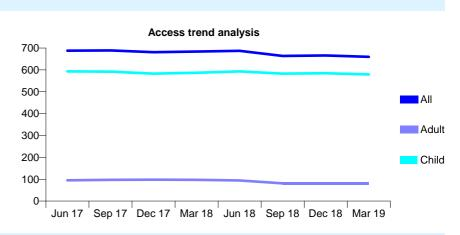
Q52 - Vital Signs At a Glance Contract Report for 190284/0001 - Year end March 2019

Name or company name	Hebden Bridge Dental Care Ltd.
Contract type name	GDS Contract
Purpose of contract	General
Contract start date	01/11/2014
Contract end date	

18/19 Contracted general activity (UDA)	1,500
Carry forward general activity (UDA)	0
18/19 Contracted orthodontic activity (UOA)	0
Carry forward orthodontic activity (UOA)	0
Baseline contract value	£39,059.75

ACCESS*

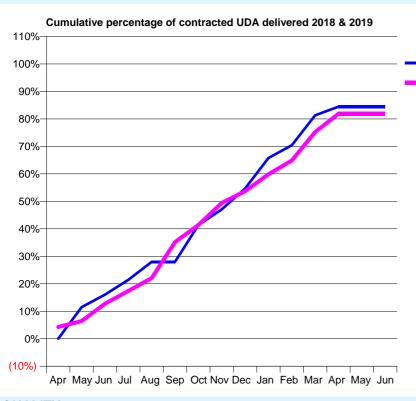
Patients seen in 24 months	Total	Change since previous quarter
Quarter ending March 2018	684	
Quarter ending June 2018	687	\rightarrow
Quarter ending September 2018	664	1
Quarter ending December 2018	666	\rightarrow
Quarter ending March 2019	660	\rightarrow
Variance since March 2018	(3.5%)	Ţ



2018

2019

ACTIVITY



	Adjusted Scheduled Activity	ty (UDA)
Month	2018	2019
April	0	64
May	172	96
June	240	190
July	321	261
August	419	331
September	419	527
October	620	620
November	706	741
December	820	805
January	987	897
February	1,056	972
March	1,219	1,128
April	1,266	1,228
May	1,266	1,228
June	1,266	1,228

QUALITY

	Quantity	Base Number	Contract	AT	Region	England
% of FP17s for the same patient ID Re-attending within 3 months - Children	62	805	7.7%	10.2%	12.3%	11.8%
% of FP17s for the same patient ID Re-attending within 3 months - Adults	3	26	11.5%	13.9%	15.9%	15.7%
% of FP17s for the same patient ID Re-attending between 3 & 9 months - Children	465	805	57.8%	61.4%	60.2%	58.9%
% of FP17s for the same patient ID Re-attending between 3 & 9 months - Adults	11	26	42.3%	54.9%	53.0%	50.8%
% of FP17s for Band 1 Urgent Courses	18	862	2.1%	8.3%	9.1%	9.1%
% of FP17s Relating to Free Repair or Replacements	0	862	0.0%	0.9%	1.0%	0.8%
% of FP17s Relating to Continuations	17	862	2.0%	0.9%	1.0%	0.9%
% of Patients satisfied with the dentistry they have received	0	0	N/A	92.1%	93.2%	92.5%
% of Patients satisfied with the time they had to wait for an appointment	0	0	N/A	86.9%	88.1%	87.0%

^{*} This is based on patients treated on this contract for their most recent course of treatment.

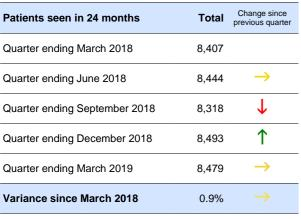


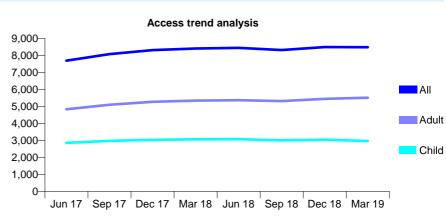
Q52 - Vital Signs At a Glance Contract Report for 190551/0001 - Year end March 2019

Name or company name	Dentistry@ltd
Contract type name	GDS Contract
Purpose of contract	General
Contract start date	11/05/2009
Contract end date	

18/19 Contracted general activity (UDA)	24,801
Carry forward general activity (UDA)	20
18/19 Contracted orthodontic activity (UOA)	0
Carry forward orthodontic activity (UOA)	0
Baseline contract value	£854,491.17

ACCESS*

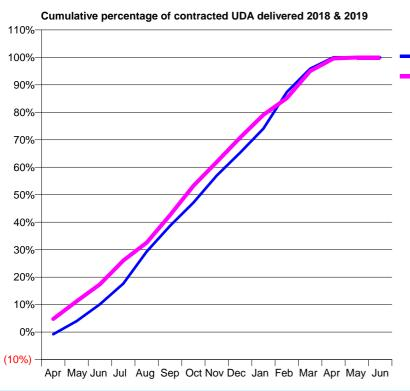




2018

2019

ACTIVITY



	Adjusted Scheduled Activ	vity (UDA)
Month	2018	2019
April	-198	1,191
May	994	2,782
June	2,518	4,321
July	4,387	6,458
August	7,275	8,080
September	9,591	10,555
October	11,683	13,200
November	14,125	15,363
December	16,189	17,547
January	18,372	19,610
February	21,661	21,113
March	23,773	23,562
April	24,807	24,695
May	24,770	24,786
June	24,781	24,780

46.1						
	Quantity	Base Number	Contract	AT	Region	England
% of FP17s for the same patient ID Re-attending within 3 months - Children	450	5,560	8.1%	10.2%	12.3%	11.8%
% of FP17s for the same patient ID Re-attending within 3 months - Adults	802	7,271	11.0%	13.9%	15.9%	15.7%
% of FP17s for the same patient ID Re-attending between 3 & 9 months - Children	3,781	5,560	68.0%	61.4%	60.2%	58.9%
% of FP17s for the same patient ID Re-attending between 3 & 9 months - Adults	3,840	7,271	52.8%	54.9%	53.0%	50.8%
% of FP17s for Band 1 Urgent Courses	857	12,433	6.9%	8.3%	9.1%	9.1%
% of FP17s Relating to Free Repair or Replacements	110	12,433	0.9%	0.9%	1.0%	0.8%
% of FP17s Relating to Continuations	16	12,433	0.1%	0.9%	1.0%	0.9%
% of Patients satisfied with the dentistry they have received	1	1	N/A	92.1%	93.2%	92.5%
% of Patients satisfied with the time they had to wait for an appointment	0	1	N/A	86.9%	88.1%	87.0%

^{*} This is based on patients treated on this contract for their most recent course of treatment.



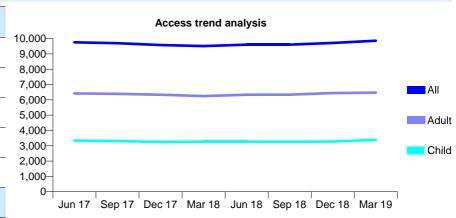
Q52 - Vital Signs At a Glance Contract Report for 190748/0001 - Year end March 2019

ental Surgeons Ltd
ontract
· 011
011

18/19 Contracted general activity (UDA)	29,000
Carry forward general activity (UDA)	-221
18/19 Contracted orthodontic activity (UOA)	0
Carry forward orthodontic activity (UOA)	0
Baseline contract value	£1,147,500.15

ACCESS*

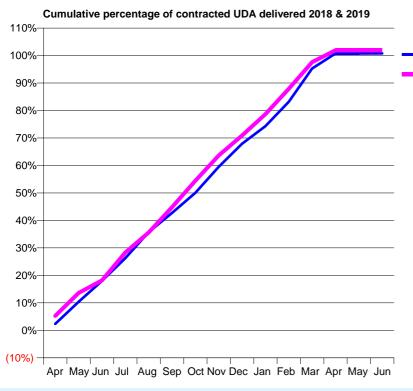




2018

2019

ACTIVITY



	Adjusted Scheduled Acti	vity (UDA)
Month	2018	2019
April	682	1,525
May	3,014	3,949
June	5,204	5,266
July	7,615	8,215
August	10,356	10,327
September	12,385	12,993
October	14,515	15,785
November	17,258	18,454
December	19,694	20,561
January	21,543	22,810
February	24,130	25,495
March	27,627	28,311
April	29,216	29,550
May	29,219	29,556
June	29,221	29,555

	Quantity	Base Number	Contract	AT	Region	England
% of FP17s for the same patient ID Re-attending within 3 months - Children	311	5,971	5.2%	10.2%	12.3%	11.8%
% of FP17s for the same patient ID Re-attending within 3 months - Adults	923	9,692	9.5%	13.9%	15.9%	15.7%
% of FP17s for the same patient ID Re-attending between 3 & 9 months - Children	4,230	5,971	70.8%	61.4%	60.2%	58.9%
% of FP17s for the same patient ID Re-attending between 3 & 9 months - Adults	6,120	9,692	63.1%	54.9%	53.0%	50.8%
% of FP17s for Band 1 Urgent Courses	856	15,117	5.7%	8.3%	9.1%	9.1%
% of FP17s Relating to Free Repair or Replacements	74	15,117	0.5%	0.9%	1.0%	0.8%
% of FP17s Relating to Continuations	60	15,117	0.4%	0.9%	1.0%	0.9%
% of Patients satisfied with the dentistry they have received	1	3	N/A	92.1%	93.2%	92.5%
% of Patients satisfied with the time they had to wait for an appointment	2	3	N/A	86.9%	88.1%	87.0%

^{*} This is based on patients treated on this contract for their most recent course of treatment.

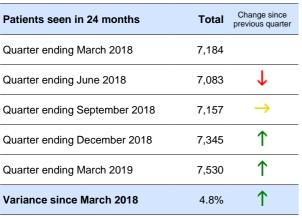


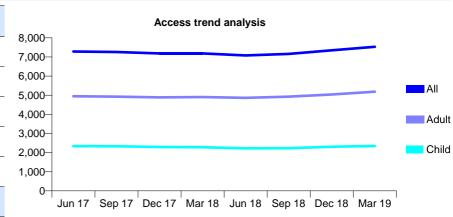
Q52 - Vital Signs At a Glance Contract Report for 190810/0001 - Year end March 2019

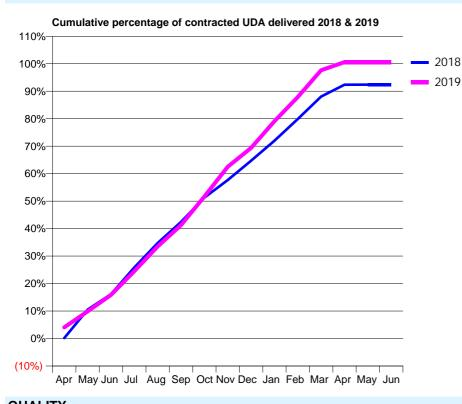
Name or company name	Church Street Dental Partnership
Contract type name	GDS Contract
Purpose of contract	General
Contract start date	01/12/2014
Contract end date	

18/19 Contracted general activity (UDA)	20,511
Carry forward general activity (UDA)	0
18/19 Contracted orthodontic activity (UOA)	0
Carry forward orthodontic activity (UOA)	0
Baseline contract value	£632,984.20

ACCESS*







	Adjusted Scheduled Activ	vity (UDA)
Month	2018	2019
April	31	832
May	2,155	2,028
June	3,308	3,252
July	5,306	5,027
August	7,131	6,869
September	8,697	8,457
October	10,516	10,598
November	11,827	12,823
December	13,274	14,225
January	14,759	16,220
February	16,389	18,029
March	18,060	20,027
April	18,948	20,628
May	18,952	20,627
June	18,952	20,627

QUALITY						
	Quantity	Base Number	Contract	AT	Region	England
% of FP17s for the same patient ID Re-attending within 3 months - Children	232	3,713	6.2%	10.2%	12.3%	11.8%
% of FP17s for the same patient ID Re-attending within 3 months - Adults	641	7,044	9.1%	13.9%	15.9%	15.7%
% of FP17s for the same patient ID Re-attending between 3 & 9 months - Children	2,396	3,713	64.5%	61.4%	60.2%	58.9%
% of FP17s for the same patient ID Re-attending between 3 & 9 months - Adults	3,845	7,044	54.6%	54.9%	53.0%	50.8%
% of FP17s for Band 1 Urgent Courses	281	10,692	2.6%	8.3%	9.1%	9.1%
% of FP17s Relating to Free Repair or Replacements	27	10,692	0.3%	0.9%	1.0%	0.8%
% of FP17s Relating to Continuations	12	10,692	0.1%	0.9%	1.0%	0.9%
% of Patients satisfied with the dentistry they have received	1	2	N/A	92.1%	93.2%	92.5%
% of Patients satisfied with the time they had to wait for an appointment	2	2	N/A	86.9%	88.1%	87.0%

^{*} This is based on patients treated on this contract for their most recent course of treatment.



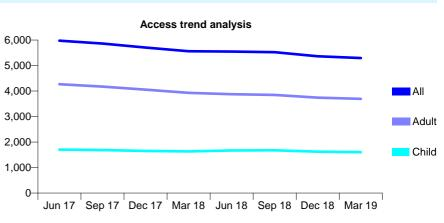
Q52 - Vital Signs At a Glance Contract Report for 192554/0001 - Year end March 2019

Name or company name	The Crossgates Lane and Chapeltown Roa
Contract type name	GDS Contract
Purpose of contract	General
Contract start date	01/05/2013
Contract end date	

18/19 Contracted general activity (UDA)	17,895
Carry forward general activity (UDA)	0
18/19 Contracted orthodontic activity (UOA)	0
Carry forward orthodontic activity (UOA)	0
Baseline contract value	£588,275.93

ACCESS*

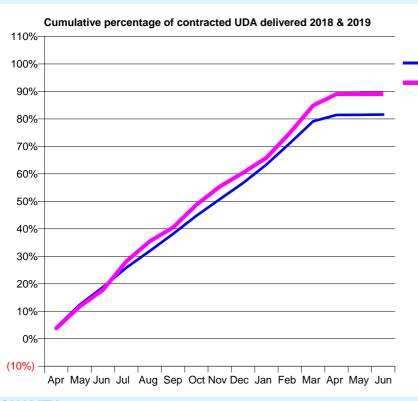




2018

2019

ACTIVITY



	Adjusted Scheduled Acti	vity (UDA)
Month	2018	2019
April	745	676
May	2,210	2,090
June	3,360	3,179
July	4,628	5,040
August	5,706	6,336
September	6,823	7,241
October	8,009	8,721
November	9,083	9,902
December	10,137	10,805
January	11,343	11,787
February	12,728	13,399
March	14,155	15,184
April	14,574	15,937
May	14,580	15,940
June	14,601	15,938

QUALITY

	Quantity	Base Number	Contract	AT	Region	England
% of FP17s for the same patient ID Re-attending within 3 months - Children	108	2,058	5.2%	10.2%	12.3%	11.8%
% of FP17s for the same patient ID Re-attending within 3 months - Adults	412	4,323	9.5%	13.9%	15.9%	15.7%
% of FP17s for the same patient ID Re-attending between 3 & 9 months - Children	1,043	2,058	50.7%	61.4%	60.2%	58.9%
% of FP17s for the same patient ID Re-attending between 3 & 9 months - Adults	2,174	4,323	50.3%	54.9%	53.0%	50.8%
% of FP17s for Band 1 Urgent Courses	347	6,425	5.4%	8.3%	9.1%	9.1%
% of FP17s Relating to Free Repair or Replacements	32	6,425	0.5%	0.9%	1.0%	0.8%
% of FP17s Relating to Continuations	40	6,425	0.6%	0.9%	1.0%	0.9%
% of Patients satisfied with the dentistry they have received	4	4	N/A	92.1%	93.2%	92.5%
% of Patients satisfied with the time they had to wait for an appointment	4	4	N/A	86.9%	88.1%	87.0%

^{*} This is based on patients treated on this contract for their most recent course of treatment.

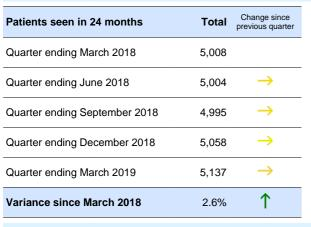


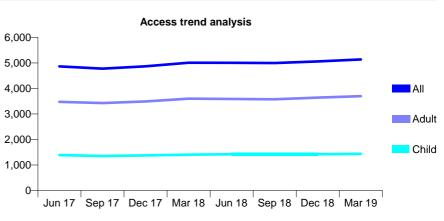
Q52 - Vital Signs At a Glance Contract Report for 192554/0002 - Year end March 2019

Name or company name	The Crossgates Lane and Chapeltown Roa
Contract type name	GDS Contract
Purpose of contract	General
Contract start date	01/05/2013
Contract end date	

18/19 Contracted general activity (UDA)	17,479
Carry forward general activity (UDA)	0
18/19 Contracted orthodontic activity (UOA)	0
Carry forward orthodontic activity (UOA)	0
Baseline contract value	£546,163.45

ACCESS*

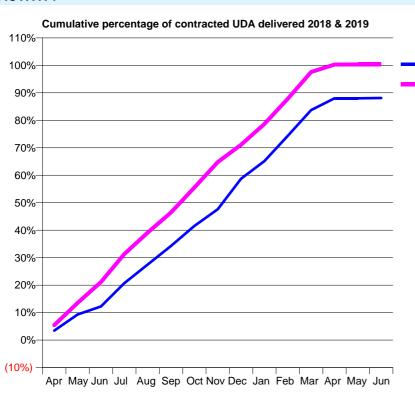




2018

2019

ACTIVITY



Adjusted Scheduled Activity (UDA)				
Month	2018	2019		
April	605	959		
May	1,633	2,368		
June	2,139	3,694		
July	3,619	5,476		
August	4,806	6,838		
September	5,990	8,121		
October	7,260	9,708		
November	8,324	11,323		
December	10,263	12,425		
January	11,391	13,750		
February	13,000	15,358		
March	14,632	17,053		
April	15,376	17,528		
May	15,380	17,532		
June	15,397	17,532		

COALIT						
	Quantity	Base Number	Contract	AT	Region	England
% of FP17s for the same patient ID Re-attending within 3 months - Children	132	2,097	6.3%	10.2%	12.3%	11.8%
% of FP17s for the same patient ID Re-attending within 3 months - Adults	666	5,494	12.1%	13.9%	15.9%	15.7%
% of FP17s for the same patient ID Re-attending between 3 & 9 months - Children	1,154	2,097	55.0%	61.4%	60.2%	58.9%
% of FP17s for the same patient ID Re-attending between 3 & 9 months - Adults	3,272	5,494	59.6%	54.9%	53.0%	50.8%
% of FP17s for Band 1 Urgent Courses	455	7,499	6.1%	8.3%	9.1%	9.1%
% of FP17s Relating to Free Repair or Replacements	39	7,499	0.5%	0.9%	1.0%	0.8%
% of FP17s Relating to Continuations	107	7,499	1.4%	0.9%	1.0%	0.9%
% of Patients satisfied with the dentistry they have received	2	2	N/A	92.1%	93.2%	92.5%
% of Patients satisfied with the time they had to wait for an appointment	2	2	N/A	86.9%	88.1%	87.0%

^{*} This is based on patients treated on this contract for their most recent course of treatment.

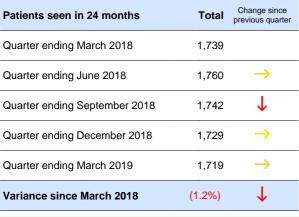


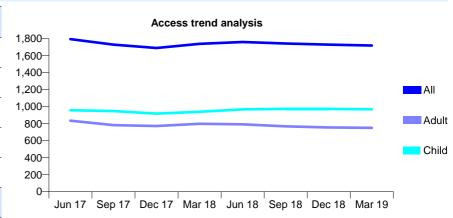
Q52 - Vital Signs At a Glance Contract Report for 193356/0001 - Year end March 2019

Name or company name	Guiseley Dental care
Contract type name	GDS Contract
Purpose of contract	General
Contract start date	01/08/2012
Contract end date	

18/19 Contracted general activity (UDA)	4,400
Carry forward general activity (UDA)	105
18/19 Contracted orthodontic activity (UOA)	0
Carry forward orthodontic activity (UOA)	0
Baseline contract value	£114,092.54

ACCESS*

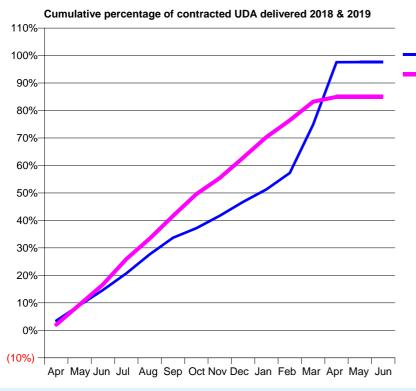




2018

2019

ACTIVITY



	Adjusted Scheduled Activi	ty (UDA)
Month	2018	2019
April	154	90
May	402	411
June	645	734
July	912	1,141
August	1,217	1,469
September	1,483	1,832
October	1,635	2,182
November	1,834	2,439
December	2,056	2,763
January	2,257	3,095
February	2,519	3,362
March	3,293	3,660
April	4,292	3,738
May	4,295	3,738
June	4,295	3,738

	Quantity	Base Number	Contract	AT	Region	England
% of FP17s for the same patient ID Re-attending within 3 months - Children	118	1,830	6.4%	10.2%	12.3%	11.8%
% of FP17s for the same patient ID Re-attending within 3 months - Adults	206	1,198	17.2%	13.9%	15.9%	15.7%
% of FP17s for the same patient ID Re-attending between 3 & 9 months - Children	1,340	1,830	73.2%	61.4%	60.2%	58.9%
% of FP17s for the same patient ID Re-attending between 3 & 9 months - Adults	755	1,198	63.0%	54.9%	53.0%	50.8%
% of FP17s for Band 1 Urgent Courses	126	2,712	4.6%	8.3%	9.1%	9.1%
% of FP17s Relating to Free Repair or Replacements	9	2,712	0.3%	0.9%	1.0%	0.8%
% of FP17s Relating to Continuations	8	2,712	0.3%	0.9%	1.0%	0.9%
% of Patients satisfied with the dentistry they have received	1	1	N/A	92.1%	93.2%	92.5%
% of Patients satisfied with the time they had to wait for an appointment	1	1	N/A	86.9%	88.1%	87.0%

^{*} This is based on patients treated on this contract for their most recent course of treatment.

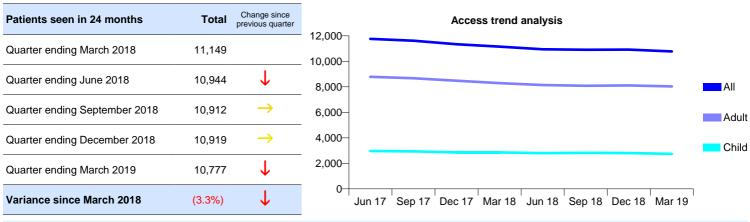


Q52 - Vital Signs At a Glance Contract Report for 193429/0002 - Year end March 2019

Name or company name	Wood Dental Ltd
Contract type name	GDS Contract
Purpose of contract	General
Contract start date	01/10/2011
Contract and date	

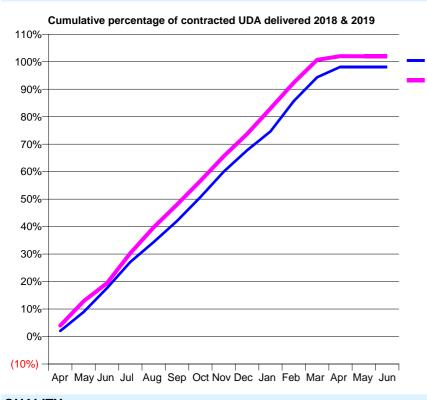
18/19 Contracted general activity (UDA)	26,945
Carry forward general activity (UDA)	497
18/19 Contracted orthodontic activity (UOA)	0
Carry forward orthodontic activity (UOA)	0
Baseline contract value	£928,196.21

ACCESS*



2018

2019



	Adjusted Scheduled Act	ivity (UDA)
Month	2018	2019
April	549	1,072
May	2,411	3,461
June	4,743	5,225
July	7,314	8,178
August	9,264	10,706
September	11,328	12,938
October	13,662	15,258
November	16,166	17,677
December	18,253	19,854
January	20,108	22,360
February	23,094	24,894
March	25,420	27,135
April	26,447	27,489
May	26,447	27,471
June	26,448	27,474

QUALITY						
	Quantity	Base Number	Contract	AT	Region	England
% of FP17s for the same patient ID Re-attending within 3 months - Children	242	4,280	5.7%	10.2%	12.3%	11.8%
% of FP17s for the same patient ID Re-attending within 3 months - Adults	1,118	10,738	10.4%	13.9%	15.9%	15.7%
% of FP17s for the same patient ID Re-attending between 3 & 9 months - Children	2,760	4,280	64.5%	61.4%	60.2%	58.9%
% of FP17s for the same patient ID Re-attending between 3 & 9 months - Adults	5,701	10,738	53.1%	54.9%	53.0%	50.8%
% of FP17s for Band 1 Urgent Courses	1,067	14,334	7.4%	8.3%	9.1%	9.1%
% of FP17s Relating to Free Repair or Replacements		14,334	0.7%	0.9%	1.0%	0.8%
% of FP17s Relating to Continuations	46	14,334	0.3%	0.9%	1.0%	0.9%
% of Patients satisfied with the dentistry they have received	4	4	N/A	92.1%	93.2%	92.5%
% of Patients satisfied with the time they had to wait for an appointment	4	4	N/A	86.9%	88.1%	87.0%

^{*} This is based on patients treated on this contract for their most recent course of treatment.



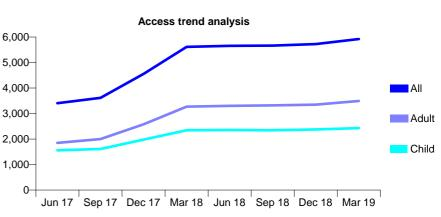
Q52 - Vital Signs At a Glance Contract Report for 194301/0002 - Year end March 2019

Name or company name	Ravat & Ray Dental Care Bradford
Contract type name	GDS Contract
Purpose of contract	General
Contract start date	07/09/2015
Contract end date	

18/19 Contracted general activity (UDA)	19,528
Carry forward general activity (UDA)	636
18/19 Contracted orthodontic activity (UOA)	0
Carry forward orthodontic activity (UOA)	0
Baseline contract value	£565,585.17

ACCESS*

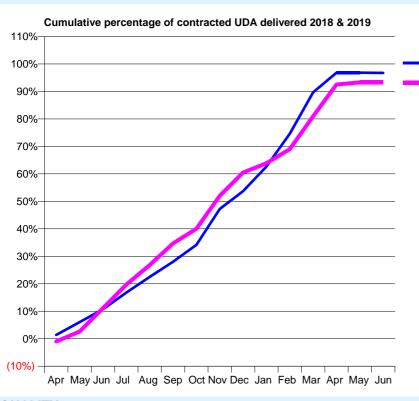




2018

2019

ACTIVITY



	Adjusted Scheduled Activ	ity (UDA)
Month	2018	2019
April	271	-194
May	1,181	508
June	2,096	2,174
July	3,280	3,845
August	4,393	5,236
September	5,471	6,771
October	6,672	7,815
November	9,222	10,154
December	10,486	11,811
January	12,235	12,472
February	14,576	13,476
March	17,509	15,809
April	18,907	18,065
May	18,904	18,218
June	18,892	18,218

QUALITY

	Quantity	Base Number	Contract	AT	Region	England
% of FP17s for the same patient ID Re-attending within 3 months - Children	554	4,463	12.4%	10.2%	12.3%	11.8%
% of FP17s for the same patient ID Re-attending within 3 months - Adults	845	5,060	16.7%	13.9%	15.9%	15.7%
% of FP17s for the same patient ID Re-attending between 3 & 9 months - Children	3,014	4,463	67.5%	61.4%	60.2%	58.9%
% of FP17s for the same patient ID Re-attending between 3 & 9 months - Adults	3,095	5,060	61.2%	54.9%	53.0%	50.8%
% of FP17s for Band 1 Urgent Courses	710	9,959	7.1%	8.3%	9.1%	9.1%
% of FP17s Relating to Free Repair or Replacements	15	9,959	0.2%	0.9%	1.0%	0.8%
% of FP17s Relating to Continuations	7	9,959	0.1%	0.9%	1.0%	0.9%
% of Patients satisfied with the dentistry they have received	0	0	N/A	92.1%	93.2%	92.5%
% of Patients satisfied with the time they had to wait for an appointment	0	0	N/A	86.9%	88.1%	87.0%

^{*} This is based on patients treated on this contract for their most recent course of treatment.

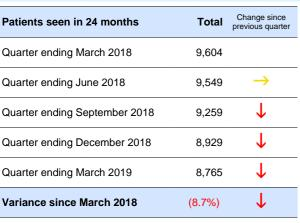


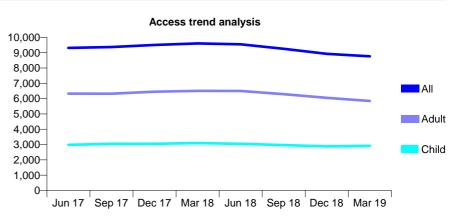
Q52 - Vital Signs At a Glance Contract Report for 195480/0001 - Year end March 2019

Name or company name	Azam & Associates Healthcare Ltd
Contract type name	GDS Contract
Purpose of contract	General
Contract start date	01/05/2010
Contract end date	

18/19 Contracted general activity (UDA)	29,187
Carry forward general activity (UDA)	-584
18/19 Contracted orthodontic activity (UOA)	0
Carry forward orthodontic activity (UOA)	0
Baseline contract value	£843,017.92

ACCESS*

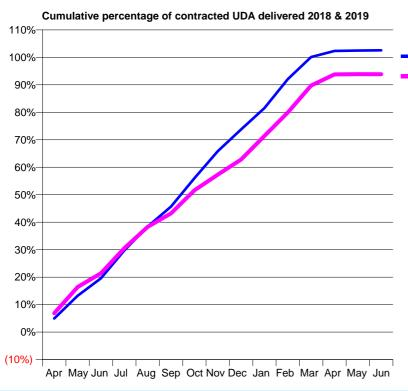




2018

2019

ACTIVITY



Adjusted Scheduled Activity (UDA)			
Month	2018	2019	
April	1,450	2,012	
May	3,864	4,791	
June	5,722	6,254	
July	8,672	8,912	
August	11,217	11,177	
September	13,333	12,609	
October	16,344	15,052	
November	19,213	16,723	
December	21,530	18,331	
January	23,793	20,837	
February	26,866	23,330	
March	29,218	26,197	
April	29,863	27,368	
May	29,910	27,399	
June	29,931	27,394	

	Quantity	Base Number	Contract	AT	Region	England
% of FP17s for the same patient ID Re-attending within 3 months - Children	424	4,198	10.1%	10.2%	12.3%	11.8%
% of FP17s for the same patient ID Re-attending within 3 months - Adults	1,586	8,368	19.0%	13.9%	15.9%	15.7%
% of FP17s for the same patient ID Re-attending between 3 & 9 months - Children	2,248	4,198	53.5%	61.4%	60.2%	58.9%
% of FP17s for the same patient ID Re-attending between 3 & 9 months - Adults	4,070	8,368	48.6%	54.9%	53.0%	50.8%
% of FP17s for Band 1 Urgent Courses	1,707	12,687	13.5%	8.3%	9.1%	9.1%
% of FP17s Relating to Free Repair or Replacements	105	12,687	0.8%	0.9%	1.0%	0.8%
% of FP17s Relating to Continuations	42	12,687	0.3%	0.9%	1.0%	0.9%
% of Patients satisfied with the dentistry they have received	3	3	N/A	92.1%	93.2%	92.5%
% of Patients satisfied with the time they had to wait for an appointment	2	3	N/A	86.9%	88.1%	87.0%

^{*} This is based on patients treated on this contract for their most recent course of treatment.

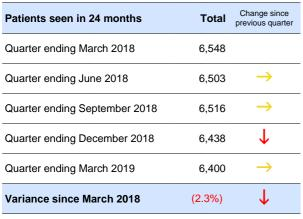


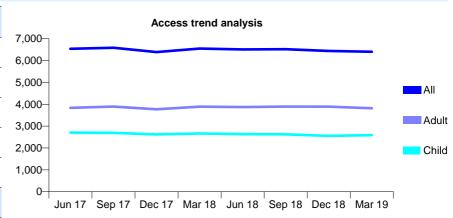
Q52 - Vital Signs At a Glance Contract Report for 195545/0001 - Year end March 2019

Name or company name	Mistry & Powar
Contract type name	GDS Contract
Purpose of contract	General
Contract start date	03/10/2011
Contract end date	

18/19 Contracted general activity (UDA)	16,513
Carry forward general activity (UDA)	-28
18/19 Contracted orthodontic activity (UOA)	0
Carry forward orthodontic activity (UOA)	0
Baseline contract value	£560,690.68

ACCESS*

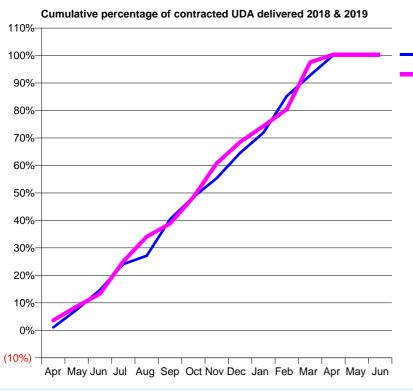




2018

2019

ACTIVITY



	Adjusted Scheduled Activity (UDA)				
Month	2018	2019			
April	183	599			
May	1,291	1,431			
June	2,535	2,195			
July	4,165	4,142			
August	4,686	5,624			
September	6,976	6,412			
October	8,376	8,002			
November	9,563	10,039			
December	11,144	11,315			
January	12,418	12,270			
February	14,721	13,291			
March	16,022	16,105			
April	17,296	16,575			
May	17,296	16,576			
June	17,296	16,576			

	Quantity	Base Number	Contract	AT	Region	England
% of FP17s for the same patient ID Re-attending within 3 months - Children	168	4,017	4.2%	10.2%	12.3%	11.8%
% of FP17s for the same patient ID Re-attending within 3 months - Adults	518	4,926	10.5%	13.9%	15.9%	15.7%
% of FP17s for the same patient ID Re-attending between 3 & 9 months - Children	2,434	4,017	60.6%	61.4%	60.2%	58.9%
% of FP17s for the same patient ID Re-attending between 3 & 9 months - Adults	2,410	4,926	48.9%	54.9%	53.0%	50.8%
% of FP17s for Band 1 Urgent Courses	359	7,973	4.5%	8.3%	9.1%	9.1%
% of FP17s Relating to Free Repair or Replacements	21	7,973	0.3%	0.9%	1.0%	0.8%
% of FP17s Relating to Continuations	83	7,973	1.0%	0.9%	1.0%	0.9%
% of Patients satisfied with the dentistry they have received	0	0	N/A	92.1%	93.2%	92.5%
% of Patients satisfied with the time they had to wait for an appointment	0	0	N/A	86.9%	88.1%	87.0%

^{*} This is based on patients treated on this contract for their most recent course of treatment.

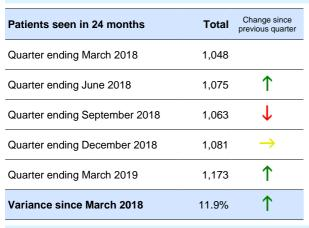


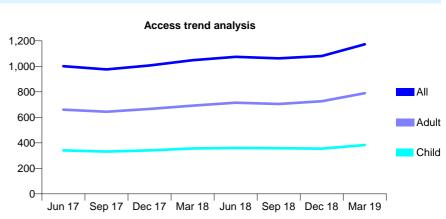
Q52 - Vital Signs At a Glance Contract Report for 195650/0001 - Year end March 2019

Name or company name	MRS FY MARTIN
Contract type name	GDS Contract
Purpose of contract	General
Contract start date	01/04/2015
Contract end date	

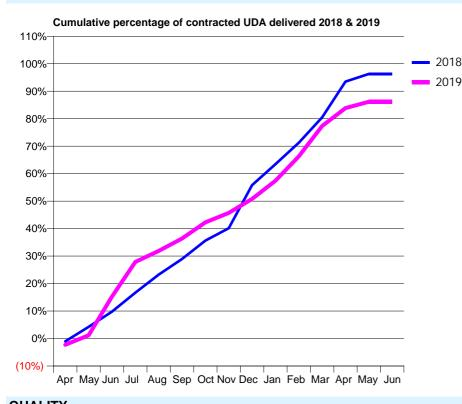
18/19 Contracted general activity (UDA)	3,000
Carry forward general activity (UDA)	111
18/19 Contracted orthodontic activity (UOA)	0
Carry forward orthodontic activity (UOA)	0
Baseline contract value	£79,438.41

ACCESS*





ACTIVITY



	Adjusted Scheduled Activ	rity (UDA)
Month	2018	2019
April	-31	-70
May	127	35
June	293	457
July	500	835
August	698	956
September	868	1,092
October	1,069	1,269
November	1,204	1,371
December	1,674	1,524
January	1,904	1,722
February	2,138	1,989
March	2,415	2,320
April	2,805	2,516
May	2,889	2,585
June	2,889	2,585

QUALITY Quantity **Base Number** Contract ΑT Region **England** 10.2% % of FP17s for the same patient ID Re-attending within 3 months - Children 14.2% 12.3% 11.8% 90 636 % of FP17s for the same patient ID Re-attending within 3 months - Adults 145 1,023 14.2% 13.9% 15.9% 15.7% % of FP17s for the same patient ID Re-attending between 3 $\&\,9$ months - Children 60.2% 58.9% 370 636 58.2% 61.4% 53.0% % of FP17s for the same patient ID Re-attending between 3 & 9 months - Adults 449 43.9% 54.9% 50.8% 1,023 % of FP17s for Band 1 Urgent Courses 70 1,343 5.2% 8.3% 9.1% 9.1% % of FP17s Relating to Free Repair or Replacements 7 0.9% 0.8% 1,343 0.5% 1.0% % of FP17s Relating to Continuations 22 1,343 1.6% 0.9% 1.0% 0.9% % of Patients satisfied with the dentistry they have received N/A 92.1% 93.2% 92.5% 0 0 % of Patients satisfied with the time they had to wait for an appointment 0 N/A 86.9% 88.1% 87.0%

^{*} This is based on patients treated on this contract for their most recent course of treatment.

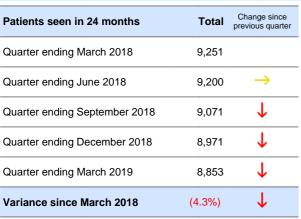


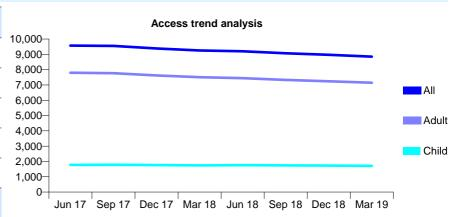
Q52 - Vital Signs At a Glance Contract Report for 197262/0001 - Year end March 2019

Name or company name	Hirst & O'Donnell Limited	
Contract type name	GDS Contract	
Purpose of contract	General	
Contract start date	01/05/2009	
Contract end date		

18/19 Contracted general activity (UDA)	27,000
Carry forward general activity (UDA)	0
18/19 Contracted orthodontic activity (UOA)	0
Carry forward orthodontic activity (UOA)	0
Baseline contract value	£837,282.20

ACCESS*

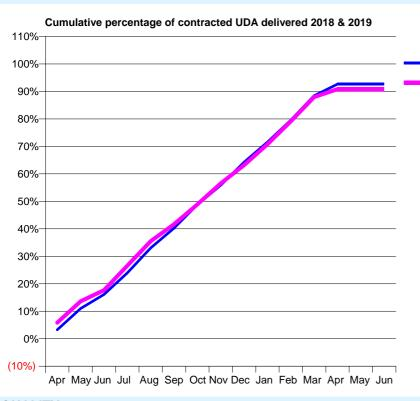




2018

2019

ACTIVITY



	Adjusted Scheduled Activity (UDA)			
Month	2018	2019		
April	877	1,573		
May	2,969	3,682		
June	4,350	4,765		
July	6,467	7,180		
August	8,920	9,580		
September	10,858	11,248		
October	13,170	13,197		
November	15,087	15,263		
December	17,341	17,053		
January	19,320	19,103		
February	21,474	21,356		
March	23,874	23,740		
April	25,013	24,519		
May	25,010	24,519		
June	25,010	24,520		

QUALITY

	Quantity	Base Number	Contract	AT	Region	England
% of FP17s for the same patient ID Re-attending within 3 months - Children	130	2,909	4.5%	10.2%	12.3%	11.8%
% of FP17s for the same patient ID Re-attending within 3 months - Adults	1,024	9,974	10.3%	13.9%	15.9%	15.7%
% of FP17s for the same patient ID Re-attending between 3 & 9 months - Children	2,179	2,909	74.9%	61.4%	60.2%	58.9%
% of FP17s for the same patient ID Re-attending between 3 & 9 months - Adults	5,311	9,974	53.2%	54.9%	53.0%	50.8%
% of FP17s for Band 1 Urgent Courses	709	12,728	5.6%	8.3%	9.1%	9.1%
% of FP17s Relating to Free Repair or Replacements	67	12,728	0.5%	0.9%	1.0%	0.8%
% of FP17s Relating to Continuations	133	12,728	1.0%	0.9%	1.0%	0.9%
% of Patients satisfied with the dentistry they have received	4	4	N/A	92.1%	93.2%	92.5%
% of Patients satisfied with the time they had to wait for an appointment	2	4	N/A	86.9%	88.1%	87.0%

^{*} This is based on patients treated on this contract for their most recent course of treatment.



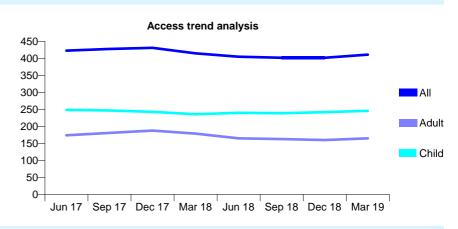
Q52 - Vital Signs At a Glance Contract Report for 197564/0001 - Year end March 2019

Name or company name	Baildon Dental Service Limited
Contract type name	GDS Contract
Purpose of contract	General
Contract start date	02/07/2007
Contract end date	

18/19 Contracted general activity (UDA)	719
Carry forward general activity (UDA)	-3
18/19 Contracted orthodontic activity (UOA)	0
Carry forward orthodontic activity (UOA)	0
Baseline contract value	£21,243.97

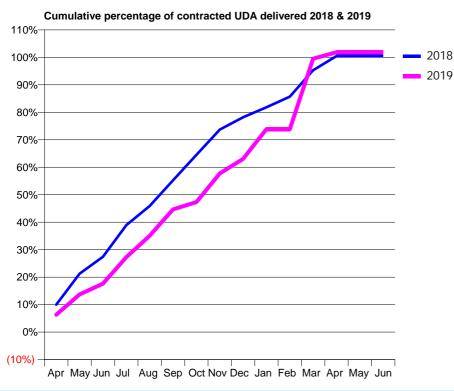
ACCESS*

Patients seen in 24 months	Total	Change since previous quarter
Quarter ending March 2018	415	
Quarter ending June 2018	405	1
Quarter ending September 2018	402	\rightarrow
Quarter ending December 2018	402	\rightarrow
Quarter ending March 2019	411	1
Variance since March 2018	(1.0%)	\rightarrow



2018

ACTIVITY



	Adjusted Scheduled Activit	ty (UDA)
Month	2018	2019
April	72	46
May	153	99
June	197	127
July	280	196
August	330	252
September	397	321
October	464	340
November	530	415
December	562	453
January	588	531
February	616	531
March	685	715
April	722	732
May	722	732
June	722	732

QUALITY

QO/LETT						
	Quantity	Base Number	Contract	AT	Region	England
% of FP17s for the same patient ID Re-attending within 3 months - Children	9	393	2.3%	10.2%	12.3%	11.8%
% of FP17s for the same patient ID Re-attending within 3 months - Adults	2	147	1.4%	13.9%	15.9%	15.7%
% of FP17s for the same patient ID Re-attending between 3 & 9 months - Children	269	393	68.4%	61.4%	60.2%	58.9%
% of FP17s for the same patient ID Re-attending between 3 & 9 months - Adults	65	147	44.2%	54.9%	53.0%	50.8%
% of FP17s for Band 1 Urgent Courses	7	522	1.3%	8.3%	9.1%	9.1%
% of FP17s Relating to Free Repair or Replacements	0	522	0.0%	0.9%	1.0%	0.8%
% of FP17s Relating to Continuations	0	522	0.0%	0.9%	1.0%	0.9%
% of Patients satisfied with the dentistry they have received	0	0	N/A	92.1%	93.2%	92.5%
% of Patients satisfied with the time they had to wait for an appointment	0	0	N/A	86.9%	88.1%	87.0%

^{*} This is based on patients treated on this contract for their most recent course of treatment.

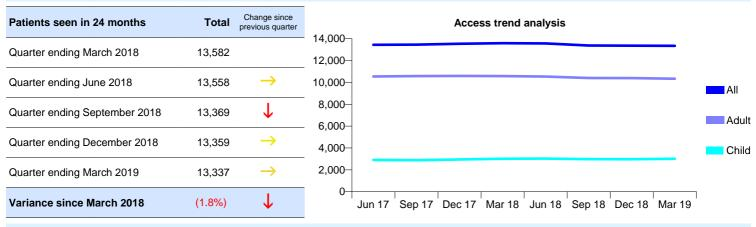


Q52 - Vital Signs At a Glance Contract Report for 197890/0001 - Year end March 2019

Name or company name	Armstrong & Haire Ltd
Contract type name	GDS Contract
Purpose of contract	General
Contract start date	01/11/2010
Contract end date	

18/19 Contracted general activity (UDA)	37,582
Carry forward general activity (UDA)	0
18/19 Contracted orthodontic activity (UOA)	0
Carry forward orthodontic activity (UOA)	0
Baseline contract value	£1,140,372.87

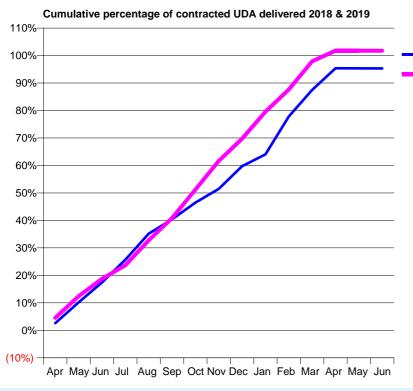
ACCESS*



2018

2019

ACTIVITY



	Adjusted Scheduled Act	ivity (UDA)
Month	2018	2019
April	978	1,712
May	3,823	4,676
June	6,545	7,041
July	9,644	8,894
August	13,223	12,305
September	15,170	15,344
October	17,458	19,248
November	19,346	23,167
December	22,438	26,203
January	24,066	29,889
February	29,253	32,936
March	32,871	36,792
April	35,835	38,244
May	35,830	38,243
June	35,820	38,238

	Quantity	Base Number	Contract	AT	Region	England
% of FP17s for the same patient ID Re-attending within 3 months - Children	430	4,701	9.1%	10.2%	12.3%	11.8%
% of FP17s for the same patient ID Re-attending within 3 months - Adults	2,508	16,489	15.2%	13.9%	15.9%	15.7%
% of FP17s for the same patient ID Re-attending between 3 & 9 months - Children	2,819	4,701	60.0%	61.4%	60.2%	58.9%
% of FP17s for the same patient ID Re-attending between 3 & 9 months - Adults	9,804	16,489	59.5%	54.9%	53.0%	50.8%
% of FP17s for Band 1 Urgent Courses	1,032	21,058	4.9%	8.3%	9.1%	9.1%
% of FP17s Relating to Free Repair or Replacements	242	21,058	1.1%	0.9%	1.0%	0.8%
% of FP17s Relating to Continuations	294	21,058	1.4%	0.9%	1.0%	0.9%
% of Patients satisfied with the dentistry they have received	7	7	N/A	92.1%	93.2%	92.5%
% of Patients satisfied with the time they had to wait for an appointment	6	7	N/A	86.9%	88.1%	87.0%

^{*} This is based on patients treated on this contract for their most recent course of treatment.



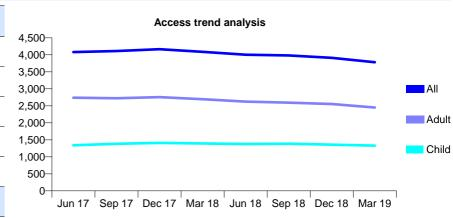
Q52 - Vital Signs At a Glance Contract Report for 198625/0001 - Year end March 2019

Name or company name	J H Sager Ltd
Contract type name	GDS Contract
Purpose of contract	General
Contract start date	01/04/2009
Contract end date	

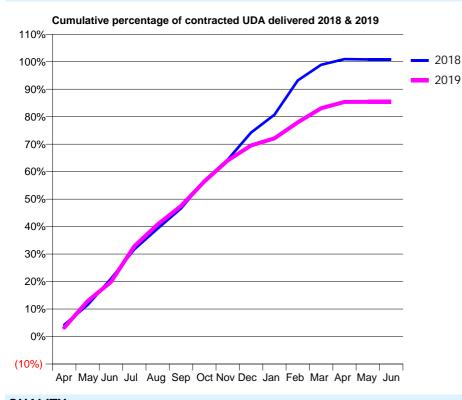
18/19 Contracted general activity (UDA)	14,400
Carry forward general activity (UDA)	121
18/19 Contracted orthodontic activity (UOA)	0
Carry forward orthodontic activity (UOA)	0
Baseline contract value	£400,454.54

ACCESS*

Patients seen in 24 months	Total	Change since previous quarter
Quarter ending March 2018	4,090	
Quarter ending June 2018	4,002	\
Quarter ending September 2018	3,982	\rightarrow
Quarter ending December 2018	3,912	1
Quarter ending March 2019	3,781	1
Variance since March 2018	(7.6%)	↓



ACTIVITY



	Adjusted Scheduled Acti	vity (UDA)
Month	2018	2019
April	613	470
May	1,655	1,858
June	3,029	2,855
July	4,570	4,733
August	5,658	5,878
September	6,712	6,844
October	8,172	8,126
November	9,274	9,226
December	10,686	10,013
January	11,622	10,389
February	13,419	11,221
March	14,240	11,962
April	14,537	12,295
May	14,521	12,298
June	14,521	12,300

QUALITY						
	Quantity	Base Number	Contract	AT	Region	England
% of FP17s for the same patient ID Re-attending within 3 months - Children	110	1,504	7.3%	10.2%	12.3%	11.8%
% of FP17s for the same patient ID Re-attending within 3 months - Adults	491	3,023	16.2%	13.9%	15.9%	15.7%
% of FP17s for the same patient ID Re-attending between 3 & 9 months - Children	721	1,504	47.9%	61.4%	60.2%	58.9%
% of FP17s for the same patient ID Re-attending between 3 & 9 months - Adults		3,023	53.8%	54.9%	53.0%	50.8%
% of FP17s for Band 1 Urgent Courses	361	4,557	7.9%	8.3%	9.1%	9.1%
% of FP17s Relating to Free Repair or Replacements	65	4,557	1.4%	0.9%	1.0%	0.8%
% of FP17s Relating to Continuations	14	4,557	0.3%	0.9%	1.0%	0.9%
% of Patients satisfied with the dentistry they have received	1	1	N/A	92.1%	93.2%	92.5%
% of Patients satisfied with the time they had to wait for an appointment	1	1	N/A	86.9%	88.1%	87.0%

^{*} This is based on patients treated on this contract for their most recent course of treatment.

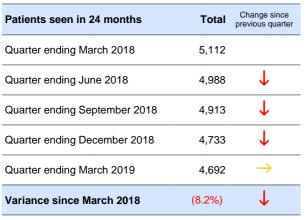


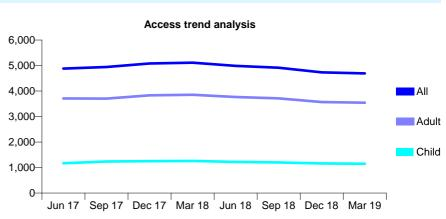
Q52 - Vital Signs At a Glance Contract Report for 202401/0004 - Year end March 2019

Name or company name	MR RS NICHOLSON
Contract type name	GDS Contract
Purpose of contract	General
Contract start date	03/04/2007
Contract end date	

18/19 Contracted general activity (UDA)	12,193
Carry forward general activity (UDA)	0
18/19 Contracted orthodontic activity (UOA)	0
Carry forward orthodontic activity (UOA)	0
Baseline contract value	£334,221.89

ACCESS*

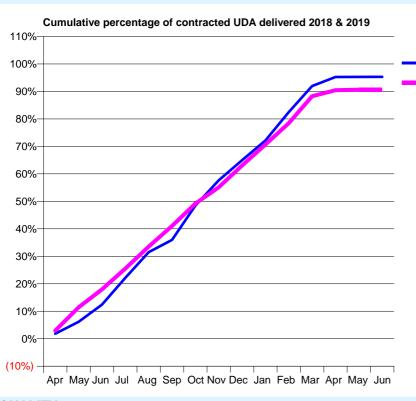




2018

2019

ACTIVITY



	Adjusted Scheduled Activi	ty (UDA)
Month	2018	2019
April	222	361
May	751	1,396
June	1,510	2,192
July	2,699	3,113
August	3,839	4,091
September	4,382	5,002
October	5,906	5,996
November	7,030	6,721
December	7,920	7,686
January	8,797	8,615
February	10,057	9,567
March	11,214	10,759
April	11,611	11,026
May	11,619	11,051
June	11,622	11,051

	Quantity	Base Number	Contract	AT	Region	England
% of FP17s for the same patient ID Re-attending within 3 months - Children	128	1,522	8.4%	10.2%	12.3%	11.8%
% of FP17s for the same patient ID Re-attending within 3 months - Adults	410	4,118	10.0%	13.9%	15.9%	15.7%
% of FP17s for the same patient ID Re-attending between 3 & 9 months - Children	818	1,522	53.7%	61.4%	60.2%	58.9%
% of FP17s for the same patient ID Re-attending between 3 & 9 months - Adults	2,203	4,118	53.5%	54.9%	53.0%	50.8%
% of FP17s for Band 1 Urgent Courses	149	5,597	2.7%	8.3%	9.1%	9.1%
% of FP17s Relating to Free Repair or Replacements	30	5,597	0.5%	0.9%	1.0%	0.8%
% of FP17s Relating to Continuations	105	5,597	1.9%	0.9%	1.0%	0.9%
% of Patients satisfied with the dentistry they have received	4	4	N/A	92.1%	93.2%	92.5%
% of Patients satisfied with the time they had to wait for an appointment	3	4	N/A	86.9%	88.1%	87.0%

^{*} This is based on patients treated on this contract for their most recent course of treatment.



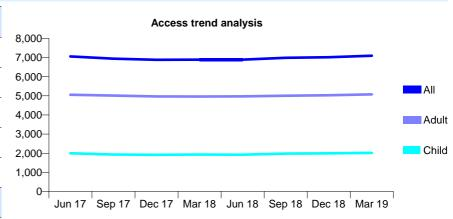
Q52 - Vital Signs At a Glance Contract Report for 204412/0002 - Year end March 2019

Name or company name	Junction Dental Practice
Contract type name	GDS Contract
Purpose of contract	General
Contract start date	16/04/2006
Contract end date	

18/19 Contracted general activity (UDA)	24,569
Carry forward general activity (UDA)	846
18/19 Contracted orthodontic activity (UOA)	0
Carry forward orthodontic activity (UOA)	0
Baseline contract value	£678,873.16

ACCESS*

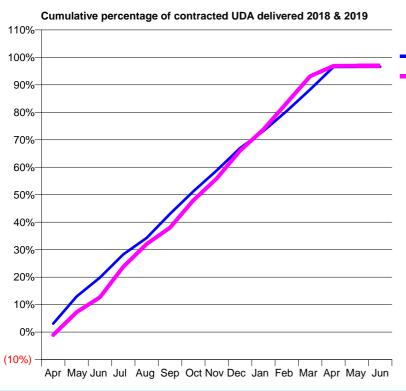




2018

2019

ACTIVITY



	Adjusted Scheduled Acti	vity (UDA)
Month	2018	2019
April	768	-258
May	3,187	1,784
June	4,876	3,115
July	6,957	5,839
August	8,430	7,877
September	10,574	9,339
October	12,587	11,782
November	14,456	13,740
December	16,452	16,213
January	17,978	18,122
February	19,772	20,498
March	21,692	22,881
April	23,706	23,807
May	23,715	23,818
June	23,723	23,816

	Quantity	Base Number	Contract	AT	Region	England
% of FP17s for the same patient ID Re-attending within 3 months - Children	252	3,929	6.4%	10.2%	12.3%	11.8%
% of FP17s for the same patient ID Re-attending within 3 months - Adults	688	8,441	8.2%	13.9%	15.9%	15.7%
% of FP17s for the same patient ID Re-attending between 3 & 9 months - Children	2,615	3,929	66.6%	61.4%	60.2%	58.9%
% of FP17s for the same patient ID Re-attending between 3 & 9 months - Adults	5,455	8,441	64.6%	54.9%	53.0%	50.8%
% of FP17s for Band 1 Urgent Courses	503	12,037	4.2%	8.3%	9.1%	9.1%
% of FP17s Relating to Free Repair or Replacements	79	12,037	0.7%	0.9%	1.0%	0.8%
% of FP17s Relating to Continuations	77	12,037	0.6%	0.9%	1.0%	0.9%
% of Patients satisfied with the dentistry they have received	0	0	N/A	92.1%	93.2%	92.5%
% of Patients satisfied with the time they had to wait for an appointment	0	0	N/A	86.9%	88.1%	87.0%

^{*} This is based on patients treated on this contract for their most recent course of treatment.

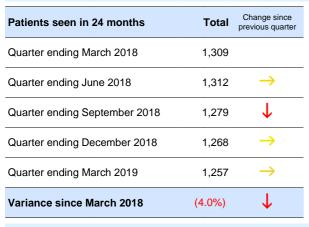


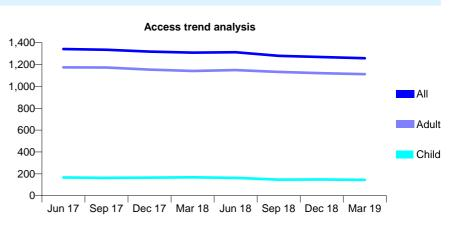
Q52 - Vital Signs At a Glance Contract Report for 208574/0001 - Year end March 2019

Name or company name	MR AR DENBIGH-WHITE
Contract type name	GDS Contract
Purpose of contract	General
Contract start date	01/04/2006
Contract end date	

18/19 Contracted general activity (UDA)	4,698
Carry forward general activity (UDA)	36
18/19 Contracted orthodontic activity (UOA)	0
Carry forward orthodontic activity (UOA)	0
Baseline contract value	£127,011.29

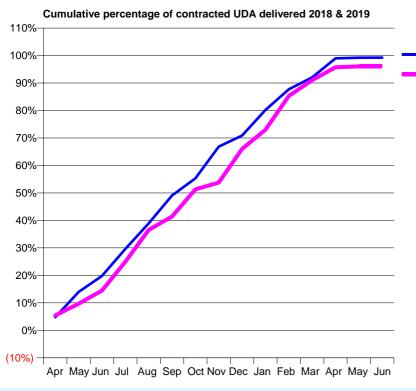
ACCESS*





2019

ACTIVITY



Month	2018	2019
April	224	255
May	656	455
June	930	679
July	1,390	1,172
August	1,828	1,716
September	2,305	1,946
October	2,598	2,409
November	3,141	2,525
December	3,329	3,101
January	3,768	3,430
February	4,121	4,006
March	4,323	4,276
April	4,649	4,498
May	4,661	4,512
June	4,662	4,512

	Quantity	Base Number	Contract	AT	Region	England
% of FP17s for the same patient ID Re-attending within 3 months - Children	19	246	7.7%	10.2%	12.3%	11.8%
% of FP17s for the same patient ID Re-attending within 3 months - Adults	271	1,521	17.8%	13.9%	15.9%	15.7%
% of FP17s for the same patient ID Re-attending between 3 & 9 months - Children	158	246	64.2%	61.4%	60.2%	58.9%
% of FP17s for the same patient ID Re-attending between 3 & 9 months - Adults	601	1,521	39.5%	54.9%	53.0%	50.8%
% of FP17s for Band 1 Urgent Courses	184	1,708	10.8%	8.3%	9.1%	9.1%
% of FP17s Relating to Free Repair or Replacements	110	1,708	6.4%	0.9%	1.0%	0.8%
% of FP17s Relating to Continuations	67	1,708	3.9%	0.9%	1.0%	0.9%
% of Patients satisfied with the dentistry they have received	1	1	N/A	92.1%	93.2%	92.5%
% of Patients satisfied with the time they had to wait for an appointment	1	1	N/A	86.9%	88.1%	87.0%

^{*} This is based on patients treated on this contract for their most recent course of treatment.



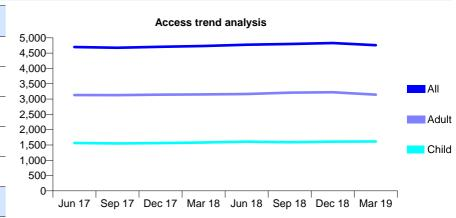
Q52 - Vital Signs At a Glance Contract Report for 215651/0001 - Year end March 2019

Name or company name	MRS AA RAYNER
Contract type name	PDS Contract
Purpose of contract	General
Contract start date	01/04/2006
Contract end date	31/03/2021

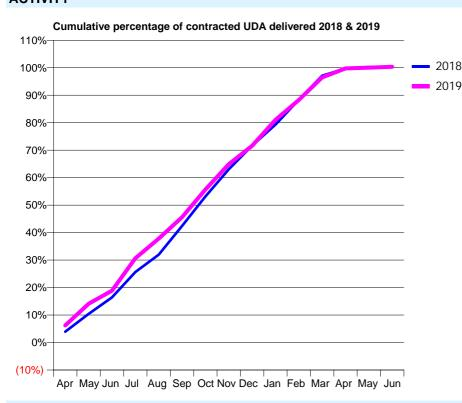
18/19 Contracted general activity (UDA)	9,185
Carry forward general activity (UDA)	-194
18/19 Contracted orthodontic activity (UOA)	0
Carry forward orthodontic activity (UOA)	0
Baseline contract value	£208,408.51

ACCESS*





ACTIVITY



	Adjusted Scheduled Activi	ty (UDA)
Month	2018	2019
April	381	572
May	1,009	1,296
June	1,590	1,733
July	2,484	2,815
August	3,097	3,475
September	4,105	4,187
October	5,146	5,113
November	6,104	5,961
December	6,936	6,575
January	7,678	7,444
February	8,555	8,106
March	9,400	8,861
April	9,656	9,162
May	9,710	9,187
June	9,716	9,215
May	9,710	9,187

QUALITY Quantity **Base Number** Contract ΑT Region **England** 10.2% % of FP17s for the same patient ID Re-attending within 3 months - Children 9.4% 12.3% 11.8% 226 2,401 % of FP17s for the same patient ID Re-attending within 3 months - Adults 485 3,798 12.8% 13.9% 15.9% 15.7% % of FP17s for the same patient ID Re-attending between 3 $\&\,9$ months - Children 1,347 2,401 56.1% 61.4% 60.2% 58.9% 53.0% % of FP17s for the same patient ID Re-attending between 3 & 9 months - Adults 1,719 45.3% 54.9% 50.8% 3,798 % of FP17s for Band 1 Urgent Courses 436 4,981 8.8% 8.3% 9.1% 9.1% % of FP17s Relating to Free Repair or Replacements 0.9% 0.8% 18 4,981 0.4% 1.0% % of FP17s Relating to Continuations 90 4.981 1.8% 0.9% 1.0% 0.9% % of Patients satisfied with the dentistry they have received 2 N/A 92.1% 93.2% 92.5% 1 % of Patients satisfied with the time they had to wait for an appointment 1 N/A 86.9% 88.1% 87.0%

^{*} This is based on patients treated on this contract for their most recent course of treatment.



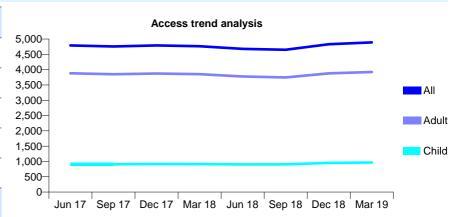
Q52 - Vital Signs At a Glance Contract Report for 215651/0002 - Year end March 2019

Name or company name	MRS AA RAYNER
Contract type name	Pilot Contract
Purpose of contract	General
Contract start date	01/04/2006
Contract end date	31/03/2021

18/19 Contracted general activity (UDA)	11,957
Carry forward general activity (UDA)	0
18/19 Contracted orthodontic activity (UOA)	0
Carry forward orthodontic activity (UOA)	0
Baseline contract value	£362,304.05

ACCESS*

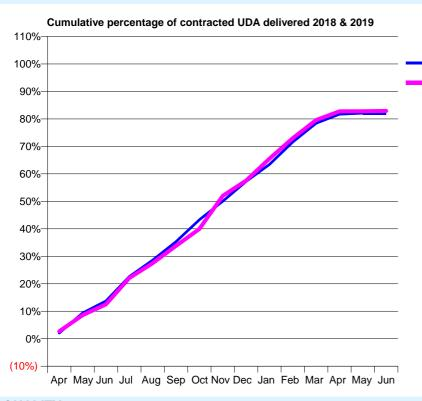




2018

2019

ACTIVITY



	Adjusted Scheduled Activity (UDA)		
Month	2018	2019	
April	245	325	
May	1,122	1,025	
June	1,640	1,494	
July	2,703	2,641	
August	3,423	3,290	
September	4,224	4,041	
October	5,179	4,776	
November	5,981	6,216	
December	6,841	6,879	
January	7,582	7,834	
February	8,560	8,731	
March	9,377	9,515	
April	9,767	9,894	
May	9,814	9,897	
June	9,815	9,914	

QUALITY

	Quantity	Base Number	Contract	AT	Region	England
% of FP17s for the same patient ID Re-attending within 3 months - Children	64	1,157	5.5%	10.2%	12.3%	11.8%
% of FP17s for the same patient ID Re-attending within 3 months - Adults	452	4,141	10.9%	13.9%	15.9%	15.7%
% of FP17s for the same patient ID Re-attending between 3 & 9 months - Children	477	1,157	41.2%	61.4%	60.2%	58.9%
% of FP17s for the same patient ID Re-attending between 3 & 9 months - Adults	1,293	4,141	31.2%	54.9%	53.0%	50.8%
% of FP17s for Band 1 Urgent Courses	273	5,248	5.2%	8.3%	9.1%	9.1%
% of FP17s Relating to Free Repair or Replacements	62	5,248	1.2%	0.9%	1.0%	0.8%
% of FP17s Relating to Continuations	55	5,248	1.0%	0.9%	1.0%	0.9%
% of Patients satisfied with the dentistry they have received	0	0	N/A	92.1%	93.2%	92.5%
% of Patients satisfied with the time they had to wait for an appointment	0	0	N/A	86.9%	88.1%	87.0%

^{*} This is based on patients treated on this contract for their most recent course of treatment.

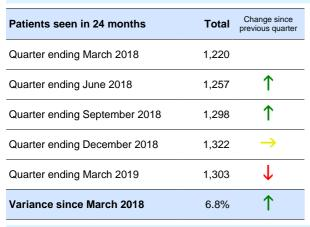


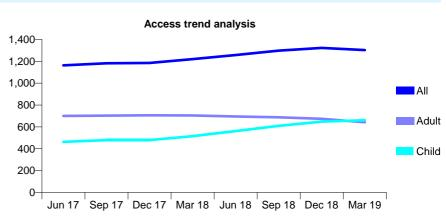
Q52 - Vital Signs At a Glance Contract Report for 222526/0001 - Year end March 2019

Name or company name	MR MR HANSON
Contract type name	GDS Contract
Purpose of contract	General
Contract start date	01/04/2006
Contract end date	

18/19 Contracted general activity (UDA)	4,896
Carry forward general activity (UDA)	0
18/19 Contracted orthodontic activity (UOA)	0
Carry forward orthodontic activity (UOA)	0
Baseline contract value	£158,581.10

ACCESS*

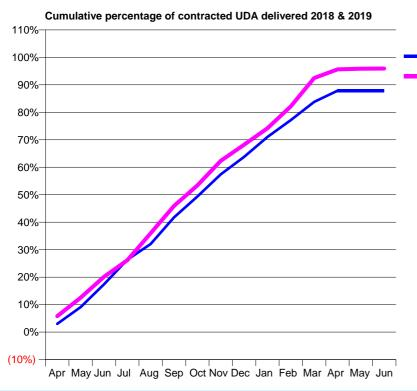




2018

2019

ACTIVITY



Adjusted Scheduled Activity (UDA)			
Month	2018	2019	
April	148	284	
May	446	613	
June	851	984	
July	1,290	1,282	
August	1,572	1,763	
September	2,044	2,248	
October	2,416	2,614	
November	2,811	3,051	
December	3,122	3,339	
January	3,477	3,632	
February	3,777	4,024	
March	4,101	4,526	
April	4,302	4,682	
May	4,302	4,694	
June	4,302	4,696	

407.						
	Quantity	Base Number	Contract	AT	Region	England
% of FP17s for the same patient ID Re-attending within 3 months - Children	221	1,528	14.5%	10.2%	12.3%	11.8%
% of FP17s for the same patient ID Re-attending within 3 months - Adults	119	835	14.3%	13.9%	15.9%	15.7%
% of FP17s for the same patient ID Re-attending between 3 & 9 months - Children	1,002	1,528	65.6%	61.4%	60.2%	58.9%
% of FP17s for the same patient ID Re-attending between 3 & 9 months - Adults	523	835	62.6%	54.9%	53.0%	50.8%
% of FP17s for Band 1 Urgent Courses	71	2,339	3.0%	8.3%	9.1%	9.1%
% of FP17s Relating to Free Repair or Replacements	0	2,339	0.0%	0.9%	1.0%	0.8%
% of FP17s Relating to Continuations	8	2,339	0.3%	0.9%	1.0%	0.9%
% of Patients satisfied with the dentistry they have received	0	0	N/A	92.1%	93.2%	92.5%
% of Patients satisfied with the time they had to wait for an appointment	0	0	N/A	86.9%	88.1%	87.0%

^{*} This is based on patients treated on this contract for their most recent course of treatment.



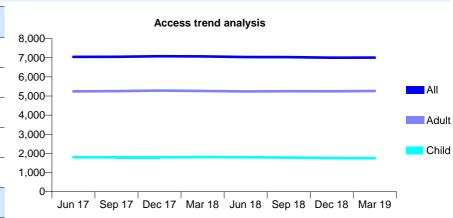
Q52 - Vital Signs At a Glance Contract Report for 224804/0001 - Year end March 2019

Name or company name	MRS SJ WEBSTER
Contract type name	GDS Contract
Purpose of contract	General
Contract start date	01/04/2006
Contract end date	

18/19 Contracted general activity (UDA)	19,900
Carry forward general activity (UDA)	30
18/19 Contracted orthodontic activity (UOA)	0
Carry forward orthodontic activity (UOA)	0
Baseline contract value	£604,414.65

ACCESS*

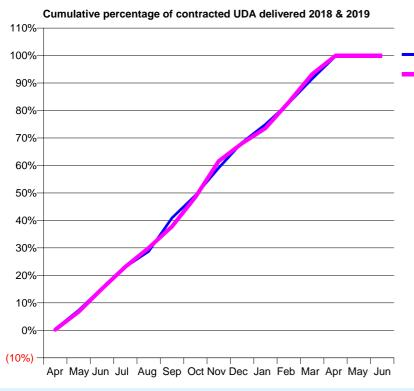
Patients seen in 24 months	Total	Change since previous quarter
Quarter ending March 2018	7,071	
Quarter ending June 2018	7,039	\rightarrow
Quarter ending September 2018	7,032	\rightarrow
Quarter ending December 2018	7,006	\rightarrow
Quarter ending March 2019	7,009	\rightarrow
Variance since March 2018	(0.9%)	\rightarrow



2018

2019

ACTIVITY



Month 2018 2018 April 94 4 May 1,453 1,34 June 3,054 3,06 July 4,590 4,60 August 5,714 5,93 September 8,138 7,52 October 9,769 9,66 November 11,767 12,28	۱)
May 1,453 1,34 June 3,054 3,00 July 4,590 4,60 August 5,714 5,9 September 8,138 7,52 October 9,769 9,64	19
June 3,054 3,00 July 4,590 4,60 August 5,714 5,93 September 8,138 7,52 October 9,769 9,64	47
July 4,590 4,60 August 5,714 5,9 September 8,138 7,52 October 9,769 9,64	44
August 5,714 5,93 September 8,138 7,52 October 9,769 9,64	04
September 8,138 7,52 October 9,769 9,64	00
October 9,769 9,64	72
	 24
November 11,767 12,25	 46
	 55
December 13,595 13,54	44
January 14,914 14,63	 37
February 16,467 16,52	 21
March 18,214 18,54	44
April 19,851 19,88	84
May 19,868 19,88	89
June 19,870 19,88	89

	Quantity	Base Number	Contract	AT	Region	England
% of FP17s for the same patient ID Re-attending within 3 months - Children	224	3,113	7.2%	10.2%	12.3%	11.8%
% of FP17s for the same patient ID Re-attending within 3 months - Adults	1,276	8,845	14.4%	13.9%	15.9%	15.7%
% of FP17s for the same patient ID Re-attending between 3 & 9 months - Children	2,225	3,113	71.5%	61.4%	60.2%	58.9%
% of FP17s for the same patient ID Re-attending between 3 & 9 months - Adults	5,658	8,845	64.0%	54.9%	53.0%	50.8%
% of FP17s for Band 1 Urgent Courses	527	11,721	4.5%	8.3%	9.1%	9.1%
% of FP17s Relating to Free Repair or Replacements	100	11,721	0.9%	0.9%	1.0%	0.8%
% of FP17s Relating to Continuations	58	11,721	0.5%	0.9%	1.0%	0.9%
% of Patients satisfied with the dentistry they have received	2	3	N/A	92.1%	93.2%	92.5%
% of Patients satisfied with the time they had to wait for an appointment	3	3	N/A	86.9%	88.1%	87.0%

^{*} This is based on patients treated on this contract for their most recent course of treatment.

Figures in italics indicate the base number of FP17s or Patient Questionnaire responses are less than 100. N/A is shown where the base number of responses is less than 10 during the period. % is calculated as Quantity/Base number*100

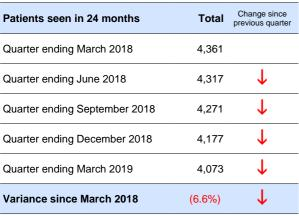


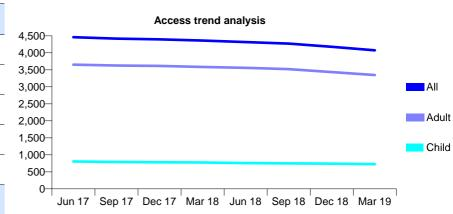
Q52 - Vital Signs At a Glance Contract Report for 224839/0001 - Year end March 2019

Name or company name	Mr JD Alker & Mr JF Slater
Contract type name	GDS Contract
Purpose of contract	General
Contract start date	01/04/2006
Contract end date	

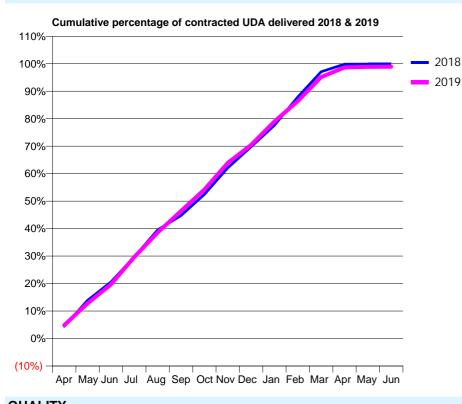
18/19 Contracted general activity (UDA)	14,253
Carry forward general activity (UDA)	-193
18/19 Contracted orthodontic activity (UOA)	0
Carry forward orthodontic activity (UOA)	0
Baseline contract value	£430,286.77

ACCESS*





ACTIVITY



	Adjusted Scheduled Activ	vity (UDA)
Month	2018	2019
April	634	695
May	1,984	1,829
June	2,932	2,803
July	4,236	4,228
August	5,636	5,497
September	6,377	6,614
October	7,481	7,728
November	8,854	9,110
December	9,941	10,038
January	11,060	11,260
February	12,531	12,314
March	13,838	13,559
April	14,232	14,063
May	14,235	14,088
June	14,235	14,097

QUALITY						
	Quantity	Base Number	Contract	AT	Region	England
% of FP17s for the same patient ID Re-attending within 3 months - Children	65	1,217	5.3%	10.2%	12.3%	11.8%
% of FP17s for the same patient ID Re-attending within 3 months - Adults	765	5,703	13.4%	13.9%	15.9%	15.7%
% of FP17s for the same patient ID Re-attending between 3 & 9 months - Children	818	1,217	67.2%	61.4%	60.2%	58.9%
% of FP17s for the same patient ID Re-attending between 3 & 9 months - Adults	4,044	5,703	70.9%	54.9%	53.0%	50.8%
% of FP17s for Band 1 Urgent Courses	276	6,965	4.0%	8.3%	9.1%	9.1%
% of FP17s Relating to Free Repair or Replacements	157	6,965	2.3%	0.9%	1.0%	0.8%
% of FP17s Relating to Continuations	96	6,965	1.4%	0.9%	1.0%	0.9%
% of Patients satisfied with the dentistry they have received	0	0	N/A	92.1%	93.2%	92.5%
% of Patients satisfied with the time they had to wait for an appointment	0	0	N/A	86.9%	88.1%	87.0%

^{*} This is based on patients treated on this contract for their most recent course of treatment.



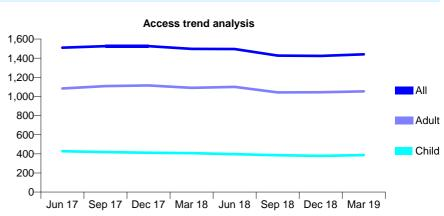
Q52 - Vital Signs At a Glance Contract Report for 228672/0001 - Year end March 2019

Name or company name	MRS GI AUSTIN
Contract type name	GDS Contract
Purpose of contract	General
Contract start date	01/04/2006
Contract end date	

18/19 Contracted general activity (UDA)	5,297
Carry forward general activity (UDA)	71
18/19 Contracted orthodontic activity (UOA)	0
Carry forward orthodontic activity (UOA)	0
Baseline contract value	£151,953.37

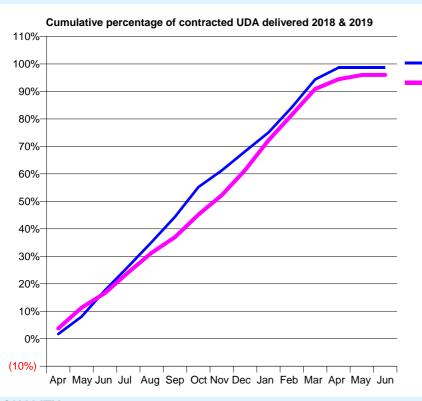
ACCESS*





2018

ACTIVITY



	Adjusted Scheduled Activ	vity (UDA)
Month	2018	2019
April	90	199
May	428	600
June	932	880
July	1,393	1,280
August	1,864	1,657
September	2,351	1,958
October	2,922	2,391
November	3,243	2,767
December	3,610	3,250
January	3,975	3,824
February	4,459	4,315
March	4,997	4,813
April	5,226	5,002
May	5,226	5,083
June	5,226	5,084

QUALITY

	Quantity	Base Number	Contract	AT	Region	England
% of FP17s for the same patient ID Re-attending within 3 months - Children	54	752	7.2%	10.2%	12.3%	11.8%
% of FP17s for the same patient ID Re-attending within 3 months - Adults	308	1,522	20.2%	13.9%	15.9%	15.7%
% of FP17s for the same patient ID Re-attending between 3 & 9 months - Children	596	752	79.3%	61.4%	60.2%	58.9%
% of FP17s for the same patient ID Re-attending between 3 & 9 months - Adults	787	1,522	51.7%	54.9%	53.0%	50.8%
% of FP17s for Band 1 Urgent Courses	30	2,248	1.3%	8.3%	9.1%	9.1%
% of FP17s Relating to Free Repair or Replacements	171	2,248	7.6%	0.9%	1.0%	0.8%
% of FP17s Relating to Continuations	71	2,248	3.2%	0.9%	1.0%	0.9%
% of Patients satisfied with the dentistry they have received	0	0	N/A	92.1%	93.2%	92.5%
% of Patients satisfied with the time they had to wait for an appointment	0	0	N/A	86.9%	88.1%	87.0%

^{*} This is based on patients treated on this contract for their most recent course of treatment.

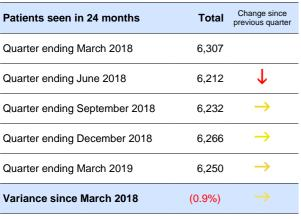


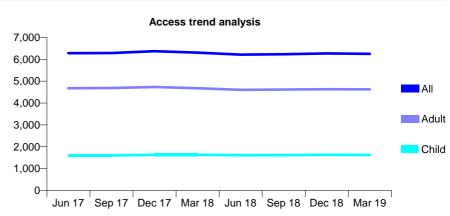
Q52 - Vital Signs At a Glance Contract Report for 230200/0001 - Year end March 2019

Name or company name	MR SJ GARDNER
Contract type name	GDS Contract
Purpose of contract	General
Contract start date	01/04/2006
Contract end date	

18/19 Contracted general activity (UDA)	17,700
Carry forward general activity (UDA)	-41
18/19 Contracted orthodontic activity (UOA)	0
Carry forward orthodontic activity (UOA)	0
Baseline contract value	£547,295.51

ACCESS*

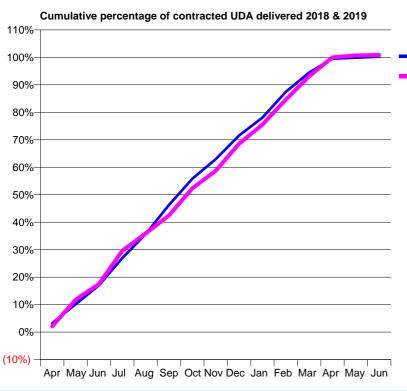




2018

2019

ACTIVITY



	Adjusted Scheduled Acti	vity (UDA)
Month	2018	2019
April	576	380
May	1,797	2,086
June	3,015	3,099
July	4,771	5,236
August	6,326	6,357
September	8,192	7,521
October	9,885	9,269
November	11,143	10,397
December	12,659	12,133
January	13,814	13,368
February	15,480	14,974
March	16,718	16,473
April	17,614	17,697
May	17,676	17,823
June	17,741	17,847

QUALITY

	Quantity	Base Number	Contract	AT	Region	England
% of FP17s for the same patient ID Re-attending within 3 months - Children	187	2,167	8.6%	10.2%	12.3%	11.8%
% of FP17s for the same patient ID Re-attending within 3 months - Adults	1,547	7,485	20.7%	13.9%	15.9%	15.7%
% of FP17s for the same patient ID Re-attending between 3 & 9 months - Children	1,030	2,167	47.5%	61.4%	60.2%	58.9%
% of FP17s for the same patient ID Re-attending between 3 & 9 months - Adults	4,036	7,485	53.9%	54.9%	53.0%	50.8%
% of FP17s for Band 1 Urgent Courses	1,212	9,836	12.3%	8.3%	9.1%	9.1%
% of FP17s Relating to Free Repair or Replacements	157	9,836	1.6%	0.9%	1.0%	0.8%
% of FP17s Relating to Continuations	103	9,836	1.0%	0.9%	1.0%	0.9%
% of Patients satisfied with the dentistry they have received	2	2	N/A	92.1%	93.2%	92.5%
% of Patients satisfied with the time they had to wait for an appointment	2	2	N/A	86.9%	88.1%	87.0%

^{*} This is based on patients treated on this contract for their most recent course of treatment.



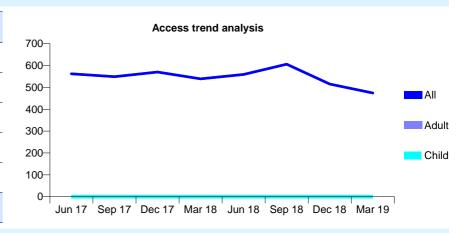
Q52 - Vital Signs At a Glance Contract Report for 230200/0002 - Year end March 2019

Name or company name	MR SJ GARDNER
Contract type name	GDS Contract
Purpose of contract	General
Contract start date	01/04/2006
Contract end date	

18/19 Contracted general activity (UDA)	1,738
Carry forward general activity (UDA)	0
18/19 Contracted orthodontic activity (UOA)	0
Carry forward orthodontic activity (UOA)	0
Baseline contract value	£109,047.65

ACCESS*

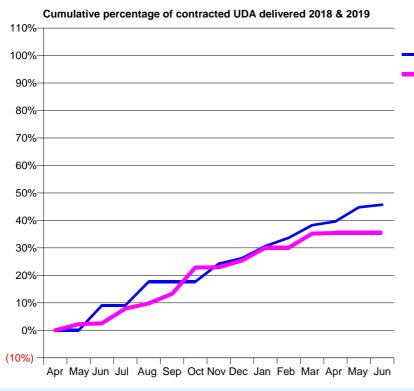
Patients seen in 24 months	Total	Change since previous quarter
Quarter ending March 2018	539	
Quarter ending June 2018	559	1
Quarter ending September 2018	606	1
Quarter ending December 2018	515	1
Quarter ending March 2019	474	1
Variance since March 2018	(12.1%)	1



2018

2019

ACTIVITY



Adjusted Scheduled Activity (UDA)				
Month	2018	2019		
April	0	0		
May	0	38		
June	158	44		
July	158	138		
August	308	170		
September	308	230		
October	308	397		
November	421	399		
December	456	441		
January	533	523		
February	585	523		
March	665	612		
April	688	616		
May	778	616		
June	794	616		

	Quantity	Base Number	Contract	AT	Region	England
% of FP17s for the same patient ID Re-attending within 3 months - Children	0	0	N/A	10.2%	12.3%	11.8%
% of FP17s for the same patient ID Re-attending within 3 months - Adults	8	330	2.4%	13.9%	15.9%	15.7%
% of FP17s for the same patient ID Re-attending between 3 & 9 months - Children	0	0	N/A	61.4%	60.2%	58.9%
% of FP17s for the same patient ID Re-attending between 3 & 9 months - Adults	27	330	8.2%	54.9%	53.0%	50.8%
% of FP17s for Band 1 Urgent Courses	169	241	70.1%	8.3%	9.1%	9.1%
% of FP17s Relating to Free Repair or Replacements	0	241	0.0%	0.9%	1.0%	0.8%
% of FP17s Relating to Continuations	0	241	0.0%	0.9%	1.0%	0.9%
% of Patients satisfied with the dentistry they have received	0	0	N/A	92.1%	93.2%	92.5%
% of Patients satisfied with the time they had to wait for an appointment	0	0	N/A	86.9%	88.1%	87.0%

^{*} This is based on patients treated on this contract for their most recent course of treatment.



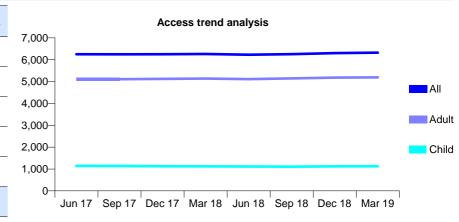
Q52 - Vital Signs At a Glance Contract Report for 231010/0001 - Year end March 2019

Name or company name	MR WS MALACH
Contract type name	Pilot Contract
Purpose of contract	General
Contract start date	01/04/2006
Contract and date	31/03/2021

18/19 Contracted general activity (UDA)	21,490
Carry forward general activity (UDA)	0
18/19 Contracted orthodontic activity (UOA)	0
Carry forward orthodontic activity (UOA)	0
Baseline contract value	£642,102.04

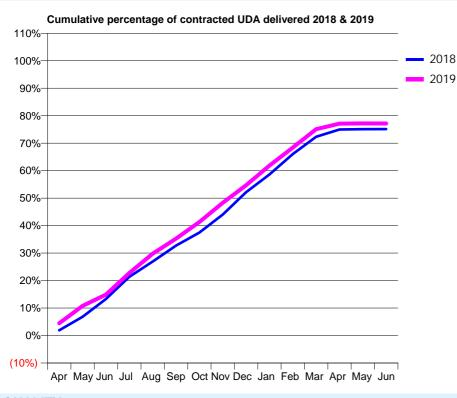
ACCESS*





2019

ACTIVITY



	Adjusted Scheduled Activi	ty (UDA)
Month	2018	2019
April	411	963
May	1,470	2,318
June	2,853	3,199
July	4,593	4,894
August	5,786	6,399
September	7,033	7,577
October	8,053	8,877
November	9,457	10,380
December	11,203	11,754
January	12,596	13,289
February	14,194	14,699
March	15,543	16,138
April	16,110	16,573
May	16,140	16,584
June	16,141	16,582

QUALITY						
	Quantity	Base Number	Contract	AT	Region	England
% of FP17s for the same patient ID Re-attending within 3 months - Children	188	1,855	10.1%	10.2%	12.3%	11.8%
% of FP17s for the same patient ID Re-attending within 3 months - Adults	981	7,356	13.3%	13.9%	15.9%	15.7%
% of FP17s for the same patient ID Re-attending between 3 & 9 months - Children	1,153	1,855	62.2%	61.4%	60.2%	58.9%
% of FP17s for the same patient ID Re-attending between 3 & 9 months - Adults	3,894	7,356	52.9%	54.9%	53.0%	50.8%
% of FP17s for Band 1 Urgent Courses	120	9,129	1.3%	8.3%	9.1%	9.1%
% of FP17s Relating to Free Repair or Replacements		9,129	2.0%	0.9%	1.0%	0.8%
% of FP17s Relating to Continuations		9,129	0.7%	0.9%	1.0%	0.9%
% of Patients satisfied with the dentistry they have received	2	3	N/A	92.1%	93.2%	92.5%
% of Patients satisfied with the time they had to wait for an appointment	2	3	N/A	86.9%	88.1%	87.0%

^{*} This is based on patients treated on this contract for their most recent course of treatment.

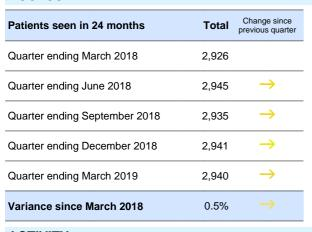


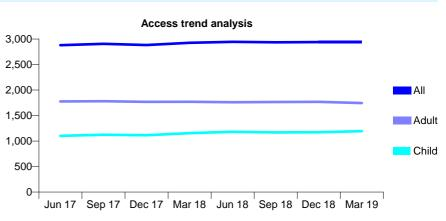
Q52 - Vital Signs At a Glance Contract Report for 233013/0003 - Year end March 2019

Name or company name	MR IS BOYD
Contract type name	GDS Contract
Purpose of contract	General
Contract start date	01/07/2009
Contract end date	

18/19 Contracted general activity (UDA)	8,600
Carry forward general activity (UDA)	-172
18/19 Contracted orthodontic activity (UOA)	0
Carry forward orthodontic activity (UOA)	0
Baseline contract value	£272,553.84

ACCESS*

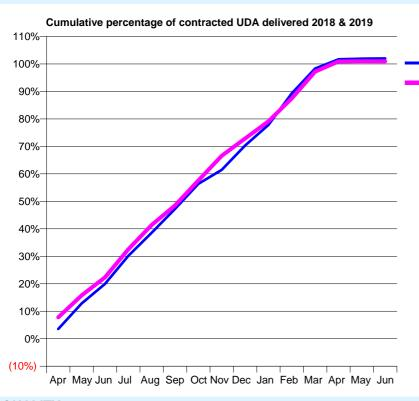




2018

2019

ACTIVITY



	Adjusted Scheduled Activi	ty (UDA)
Month	2018	2019
April	306	671
May	1,102	1,356
June	1,715	1,920
July	2,593	2,800
August	3,316	3,561
September	4,059	4,171
October	4,846	4,953
November	5,285	5,726
December	6,045	6,264
January	6,692	6,803
February	7,682	7,522
March	8,458	8,359
April	8,744	8,677
May	8,765	8,685
June	8,772	8,684

QUALITY

	Quantity	Base Number	Contract	AT	Region	England
% of FP17s for the same patient ID Re-attending within 3 months - Children	75	1,850	4.1%	10.2%	12.3%	11.8%
% of FP17s for the same patient ID Re-attending within 3 months - Adults	480	3,283	14.6%	13.9%	15.9%	15.7%
% of FP17s for the same patient ID Re-attending between 3 & 9 months - Children	1,325	1,850	71.6%	61.4%	60.2%	58.9%
% of FP17s for the same patient ID Re-attending between 3 & 9 months - Adults	2,454	3,283	74.7%	54.9%	53.0%	50.8%
% of FP17s for Band 1 Urgent Courses	198	5,133	3.9%	8.3%	9.1%	9.1%
% of FP17s Relating to Free Repair or Replacements	19	5,133	0.4%	0.9%	1.0%	0.8%
% of FP17s Relating to Continuations	27	5,133	0.5%	0.9%	1.0%	0.9%
% of Patients satisfied with the dentistry they have received	1	1	N/A	92.1%	93.2%	92.5%
% of Patients satisfied with the time they had to wait for an appointment	1	1	N/A	86.9%	88.1%	87.0%

^{*} This is based on patients treated on this contract for their most recent course of treatment.

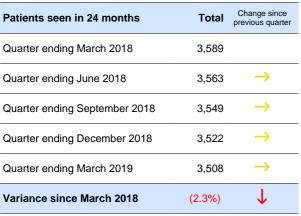


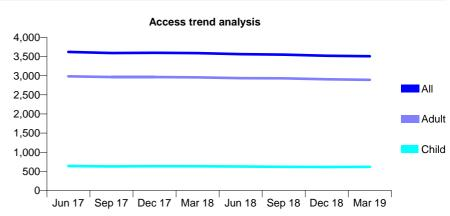
Q52 - Vital Signs At a Glance Contract Report for 235989/0001 - Year end March 2019

Name or company name	MR MJ CLARKE
Contract type name	GDS Contract
Purpose of contract	General
Contract start date	01/04/2006
Contract end date	

18/19 Contracted general activity (UDA)	10,826
Carry forward general activity (UDA)	-55
18/19 Contracted orthodontic activity (UOA)	0
Carry forward orthodontic activity (UOA)	0
Baseline contract value	£296,900.16

ACCESS*

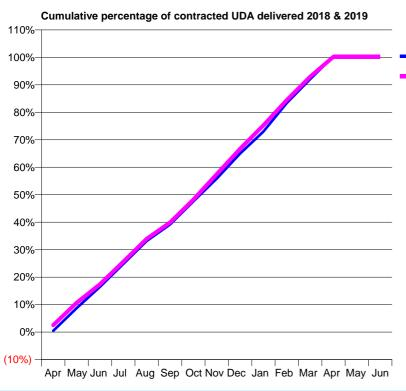




2018

2019

ACTIVITY



	Adjusted Scheduled Acti	vity (UDA)
Month	2018	2019
April	50	277
May	944	1,158
June	1,782	1,888
July	2,684	2,775
August	3,590	3,680
September	4,240	4,319
October	5,150	5,221
November	6,050	6,221
December	7,032	7,222
January	7,901	8,148
February	9,029	9,145
March	9,964	10,063
April	10,865	10,849
May	10,881	10,849
June	10,881	10,849

QUALITY

COALIT						
	Quantity	Base Number	Contract	AT	Region	England
% of FP17s for the same patient ID Re-attending within 3 months - Children	45	930	4.8%	10.2%	12.3%	11.8%
% of FP17s for the same patient ID Re-attending within 3 months - Adults	832	4,598	18.1%	13.9%	15.9%	15.7%
% of FP17s for the same patient ID Re-attending between 3 & 9 months - Children	602	930	64.7%	61.4%	60.2%	58.9%
% of FP17s for the same patient ID Re-attending between 3 & 9 months - Adults	2,523	4,598	54.9%	54.9%	53.0%	50.8%
% of FP17s for Band 1 Urgent Courses	285	5,485	5.2%	8.3%	9.1%	9.1%
% of FP17s Relating to Free Repair or Replacements	37	5,485	0.7%	0.9%	1.0%	0.8%
% of FP17s Relating to Continuations	202	5,485	3.7%	0.9%	1.0%	0.9%
% of Patients satisfied with the dentistry they have received	2	2	N/A	92.1%	93.2%	92.5%
% of Patients satisfied with the time they had to wait for an appointment	2	2	N/A	86.9%	88.1%	87.0%

^{*} This is based on patients treated on this contract for their most recent course of treatment.

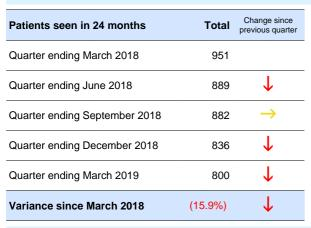


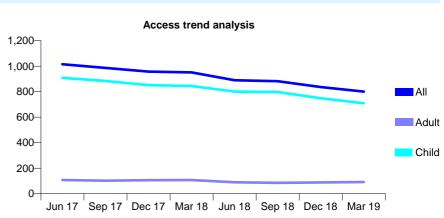
Q52 - Vital Signs At a Glance Contract Report for 237787/0001 - Year end March 2019

Name or company name	MRS PK GREWAL
Contract type name	GDS Contract
Purpose of contract	General
Contract start date	01/04/2006
Contract end date	

18/19 Contracted general activity (UDA)	1,790
Carry forward general activity (UDA)	-8
18/19 Contracted orthodontic activity (UOA)	0
Carry forward orthodontic activity (UOA)	0
Baseline contract value	£40,431.16

ACCESS*

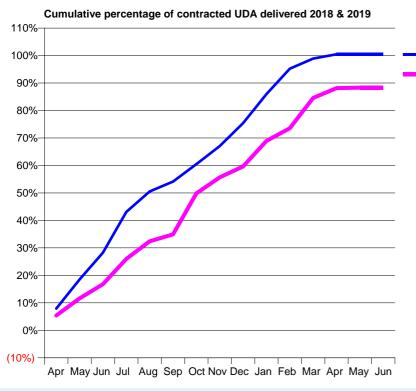




2018

2019

ACTIVITY



	Adjusted Scheduled Activi	ty (UDA)
Month	2018	2019
April	141	97
May	332	208
June	506	301
July	771	465
August	904	580
September	969	625
October	1,083	893
November	1,200	997
December	1,349	1,068
January	1,538	1,233
February	1,704	1,316
March	1,770	1,514
April	1,798	1,578
May	1,798	1,581
June	1,798	1,581

QUALITY

	Quantity	Base Number	Contract	AT	Region	England
% of FP17s for the same patient ID Re-attending within 3 months - Children	72	1,202	6.0%	10.2%	12.3%	11.8%
% of FP17s for the same patient ID Re-attending within 3 months - Adults	6	45	13.3%	13.9%	15.9%	15.7%
% of FP17s for the same patient ID Re-attending between 3 & 9 months - Children	859	1,202	71.5%	61.4%	60.2%	58.9%
% of FP17s for the same patient ID Re-attending between 3 & 9 months - Adults	32	45	71.1%	54.9%	53.0%	50.8%
% of FP17s for Band 1 Urgent Courses	39	1,277	3.1%	8.3%	9.1%	9.1%
% of FP17s Relating to Free Repair or Replacements	0	1,277	0.0%	0.9%	1.0%	0.8%
% of FP17s Relating to Continuations	3	1,277	0.2%	0.9%	1.0%	0.9%
% of Patients satisfied with the dentistry they have received	0	0	N/A	92.1%	93.2%	92.5%
% of Patients satisfied with the time they had to wait for an appointment	0	0	N/A	86.9%	88.1%	87.0%

^{*} This is based on patients treated on this contract for their most recent course of treatment.



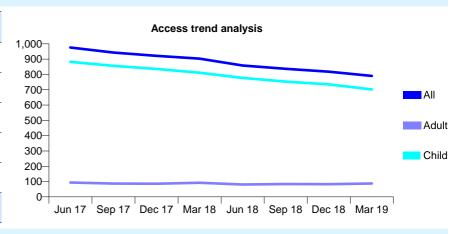
Q52 - Vital Signs At a Glance Contract Report for 239224/0001 - Year end March 2019

Name or company name	MRS SJ JARDINE
Contract type name	GDS Contract
Purpose of contract	General
Contract start date	01/04/2006
Contract end date	

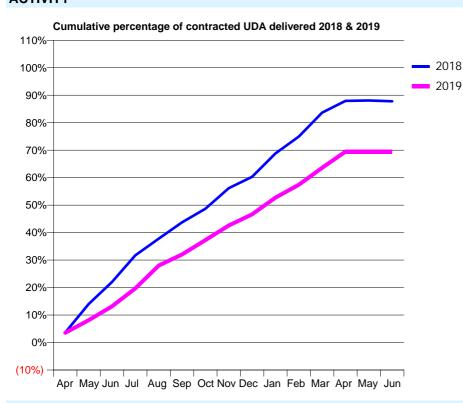
18/19 Contracted general activity (UDA)	2,200
Carry forward general activity (UDA)	0
18/19 Contracted orthodontic activity (UOA)	0
Carry forward orthodontic activity (UOA)	0
Baseline contract value	£48,266.79

ACCESS*

Patients seen in 24 months	Total	Change since previous quarter
Quarter ending March 2018	903	
Quarter ending June 2018	858	1
Quarter ending September 2018	837	1
Quarter ending December 2018	818	1
Quarter ending March 2019	790	1
Variance since March 2018	(12.5%)	1



ACTIVITY



	Adjusted Scheduled Activi	ty (UDA)
Month	2018	2019
April	81	78
May	308	179
June	484	290
July	698	434
August	831	616
September	962	705
October	1,071	820
November	1,235	937
December	1,327	1,026
January	1,514	1,160
February	1,649	1,263
March	1,841	1,399
April	1,935	1,528
May	1,938	1,528
June	1,931	1,528

QUALITY						
	Quantity	Base Number	Contract	AT	Region	England
% of FP17s for the same patient ID Re-attending within 3 months - Children	116	1,218	9.5%	10.2%	12.3%	11.8%
% of FP17s for the same patient ID Re-attending within 3 months - Adults	0	0	N/A	13.9%	15.9%	15.7%
% of FP17s for the same patient ID Re-attending between 3 & 9 months - Children	860	1,218	70.6%	61.4%	60.2%	58.9%
% of FP17s for the same patient ID Re-attending between 3 & 9 months - Adults	0	0	N/A	54.9%	53.0%	50.8%
% of FP17s for Band 1 Urgent Courses	29	1,255	2.3%	8.3%	9.1%	9.1%
% of FP17s Relating to Free Repair or Replacements	0	1,255	0.0%	0.9%	1.0%	0.8%
% of FP17s Relating to Continuations	0	1,255	0.0%	0.9%	1.0%	0.9%
% of Patients satisfied with the dentistry they have received	0	0	N/A	92.1%	93.2%	92.5%
% of Patients satisfied with the time they had to wait for an appointment	0	0	N/A	86.9%	88.1%	87.0%

^{*} This is based on patients treated on this contract for their most recent course of treatment.

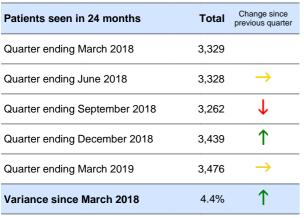


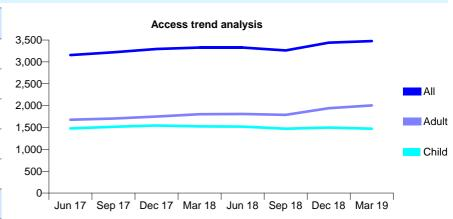
Q52 - Vital Signs At a Glance Contract Report for 250619/0001 - Year end March 2019

Name or company name	MR SH BASHIR
Contract type name	PDS Contract
Purpose of contract	General
Contract start date	01/04/2006
Contract end date	31/03/2021

18/19 Contracted general activity (UDA)	8,413
Carry forward general activity (UDA)	-168
18/19 Contracted orthodontic activity (UOA)	0
Carry forward orthodontic activity (UOA)	0
Baseline contract value	£229,513.24

ACCESS*

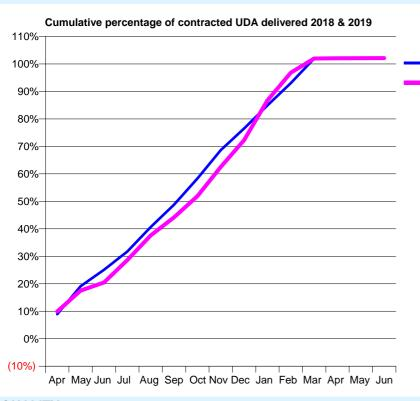




2018

2019

ACTIVITY



	Adjusted Scheduled Activ	vity (UDA)
Month	2018	2019
April	753	834
May	1,608	1,473
June	2,107	1,721
July	2,669	2,408
August	3,418	3,161
September	4,102	3,716
October	4,905	4,366
November	5,772	5,259
December	6,436	6,077
January	7,143	7,298
February	7,827	8,145
March	8,575	8,577
April	8,590	8,587
May	8,590	8,589
June	8,590	8,590

QUALITY

	Quantity	Base Number	Contract	AT	Region	England
% of FP17s for the same patient ID Re-attending within 3 months - Children	69	2,457	2.8%	10.2%	12.3%	11.8%
% of FP17s for the same patient ID Re-attending within 3 months - Adults	259	2,724	9.5%	13.9%	15.9%	15.7%
% of FP17s for the same patient ID Re-attending between 3 & 9 months - Children	1,769	2,457	72.0%	61.4%	60.2%	58.9%
% of FP17s for the same patient ID Re-attending between 3 & 9 months - Adults	1,610	2,724	59.1%	54.9%	53.0%	50.8%
% of FP17s for Band 1 Urgent Courses	133	5,179	2.6%	8.3%	9.1%	9.1%
% of FP17s Relating to Free Repair or Replacements	18	5,179	0.3%	0.9%	1.0%	0.8%
% of FP17s Relating to Continuations	19	5,179	0.4%	0.9%	1.0%	0.9%
% of Patients satisfied with the dentistry they have received	1	1	N/A	92.1%	93.2%	92.5%
% of Patients satisfied with the time they had to wait for an appointment	0	1	N/A	86.9%	88.1%	87.0%

^{*} This is based on patients treated on this contract for their most recent course of treatment.

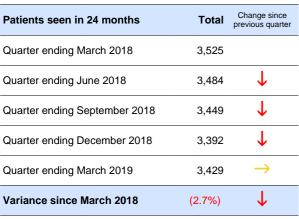


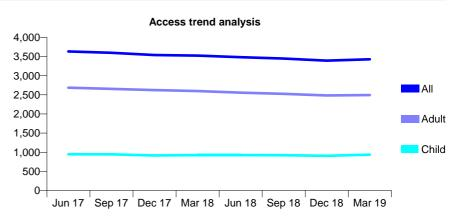
Q52 - Vital Signs At a Glance Contract Report for 263095/0001 - Year end March 2019

Name or company name	MISS F SHAKOOR
Contract type name	GDS Contract
Purpose of contract	General
Contract start date	01/05/2012
Contract end date	

18/19 Contracted general activity (UDA)	11,600
Carry forward general activity (UDA)	-39
18/19 Contracted orthodontic activity (UOA)	0
Carry forward orthodontic activity (UOA)	0
Baseline contract value	£375,119.50

ACCESS*

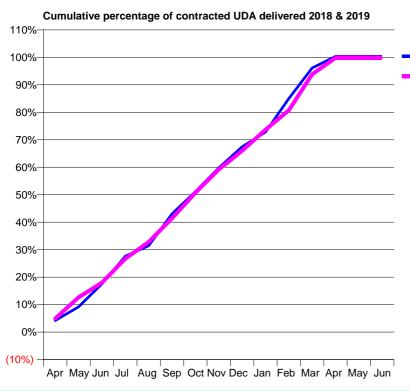




2018

2019

ACTIVITY



Adjusted Scheduled Activity (UDA				
Month	2018	2019		
April	488	573		
May	1,071	1,471		
June	2,040	2,087		
July	3,206	3,100		
August	3,646	3,808		
September	4,992	4,803		
October	5,930	5,882		
November	6,931	6,860		
December	7,820	7,653		
January	8,442	8,542		
February	9,860	9,362		
March	11,148	10,881		
April	11,639	11,580		
May	11,639	11,580		
June	11,639	11,580		

	Quantity	Base Number	Contract	AT	Region	England
% of FP17s for the same patient ID Re-attending within 3 months - Children	65	1,520	4.3%	10.2%	12.3%	11.8%
% of FP17s for the same patient ID Re-attending within 3 months - Adults	443	4,000	11.1%	13.9%	15.9%	15.7%
% of FP17s for the same patient ID Re-attending between 3 & 9 months - Children	1,045	1,520	68.8%	61.4%	60.2%	58.9%
% of FP17s for the same patient ID Re-attending between 3 & 9 months - Adults	2,867	4,000	71.7%	54.9%	53.0%	50.8%
% of FP17s for Band 1 Urgent Courses	145	5,602	2.6%	8.3%	9.1%	9.1%
% of FP17s Relating to Free Repair or Replacements	42	5,602	0.7%	0.9%	1.0%	0.8%
% of FP17s Relating to Continuations	85	5,602	1.5%	0.9%	1.0%	0.9%
% of Patients satisfied with the dentistry they have received	2	3	N/A	92.1%	93.2%	92.5%
% of Patients satisfied with the time they had to wait for an appointment	2	3	N/A	86.9%	88.1%	87.0%

^{*} This is based on patients treated on this contract for their most recent course of treatment.



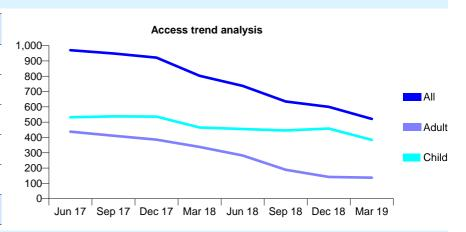
Q52 - Vital Signs At a Glance Contract Report for 269794/0001 - Year end March 2019

Name or company name	MR MP BROWN
Contract type name	GDS Contract
Purpose of contract	General
Contract start date	02/02/2009
Contract end date	

18/19 Contracted general activity (UDA)	1.436
16/19 Contracted general activity (ODA)	1,430
Carry forward general activity (UDA)	-29
18/19 Contracted orthodontic activity (UOA)	0
Carry forward orthodontic activity (UOA)	0
Baseline contract value	£49,806.63

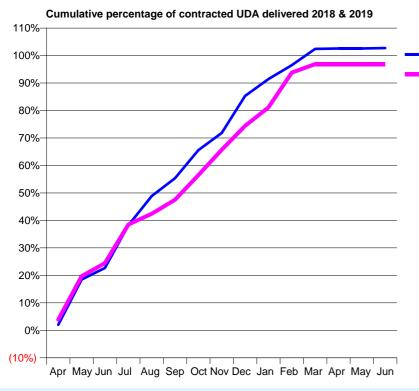
ACCESS*

Patients seen in 24 months	Total	Change since previous quarter
Quarter ending March 2018	803	
Quarter ending June 2018	737	1
Quarter ending September 2018	635	\
Quarter ending December 2018	600	\
Quarter ending March 2019	521	\
Variance since March 2018	(35.1%)	↓



2019

ACTIVITY



	Adjusted Scheduled Activ	ity (UDA)
Month	2018	2019
April	29	56
May	265	283
June	326	351
July	549	553
August	702	609
September	795	682
October	942	811
November	1,031	944
December	1,225	1,068
January	1,313	1,165
February	1,386	1,347
March	1,470	1,391
April	1,472	1,391
May	1,472	1,391
June	1,475	1,391

	Quantity	Base Number	Contract	AT	Region	England
% of FP17s for the same patient ID Re-attending within 3 months - Children	48	762	6.3%	10.2%	12.3%	11.8%
% of FP17s for the same patient ID Re-attending within 3 months - Adults	13	150	8.7%	13.9%	15.9%	15.7%
% of FP17s for the same patient ID Re-attending between 3 & 9 months - Children	530	762	69.6%	61.4%	60.2%	58.9%
% of FP17s for the same patient ID Re-attending between 3 & 9 months - Adults	98	150	65.3%	54.9%	53.0%	50.8%
% of FP17s for Band 1 Urgent Courses	24	908	2.6%	8.3%	9.1%	9.1%
% of FP17s Relating to Free Repair or Replacements	0	908	0.0%	0.9%	1.0%	0.8%
% of FP17s Relating to Continuations	8	908	0.9%	0.9%	1.0%	0.9%
% of Patients satisfied with the dentistry they have received	1	1	N/A	92.1%	93.2%	92.5%
% of Patients satisfied with the time they had to wait for an appointment	1	1	N/A	86.9%	88.1%	87.0%

^{*} This is based on patients treated on this contract for their most recent course of treatment.



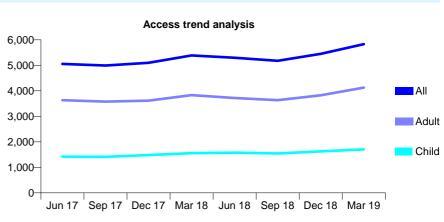
Q52 - Vital Signs At a Glance Contract Report for 269883/0002 - Year end March 2019

Name or company name	MR MA MANZOOR
Contract type name	GDS Contract
Purpose of contract	General
Contract start date	01/12/2012
Contract and date	

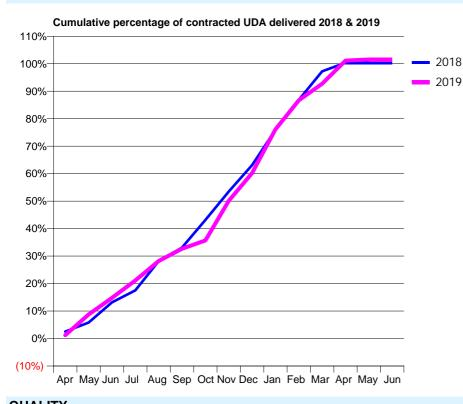
18/19 Contracted general activity (UDA)	17,225
Carry forward general activity (UDA)	-62
18/19 Contracted orthodontic activity (UOA)	0
Carry forward orthodontic activity (UOA)	0
Baseline contract value	£476,361.03

ACCESS*





ACTIVITY



	Adjusted Scheduled Activ	vity (UDA)
Month	2018	2019
April	432	205
May	1,002	1,506
June	2,262	2,547
July	3,020	3,640
August	4,855	4,857
September	5,704	5,630
October	7,432	6,148
November	9,211	8,630
December	10,867	10,366
January	13,074	13,109
February	14,960	14,935
March	16,747	15,971
April	17,286	17,420
May	17,287	17,489
June	17,287	17,489

QUALITY						
	Quantity	Base Number	Contract	AT	Region	England
% of FP17s for the same patient ID Re-attending within 3 months - Children	200	2,543	7.9%	10.2%	12.3%	11.8%
% of FP17s for the same patient ID Re-attending within 3 months - Adults	666	5,681	11.7%	13.9%	15.9%	15.7%
% of FP17s for the same patient ID Re-attending between 3 & 9 months - Children	1,549	2,543	60.9%	61.4%	60.2%	58.9%
% of FP17s for the same patient ID Re-attending between 3 & 9 months - Adults	3,281	5,681	57.8%	54.9%	53.0%	50.8%
% of FP17s for Band 1 Urgent Courses	904	8,698	10.4%	8.3%	9.1%	9.1%
% of FP17s Relating to Free Repair or Replacements	43	8,698	0.5%	0.9%	1.0%	0.8%
% of FP17s Relating to Continuations	12	8,698	0.1%	0.9%	1.0%	0.9%
% of Patients satisfied with the dentistry they have received	0	0	N/A	92.1%	93.2%	92.5%
% of Patients satisfied with the time they had to wait for an appointment	0	0	N/A	86.9%	88.1%	87.0%

^{*} This is based on patients treated on this contract for their most recent course of treatment.



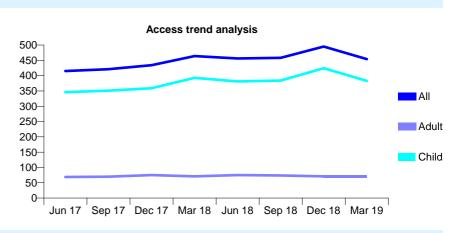
Q52 - Vital Signs At a Glance Contract Report for 271209/0001 - Year end March 2019

Name or company name	MR PJ MOORE
Contract type name	GDS Contract
Purpose of contract	General
Contract start date	15/09/2006
Contract end date	

18/19 Contracted general activity (UDA)	806
Carry forward general activity (UDA)	6
18/19 Contracted orthodontic activity (UOA)	0
Carry forward orthodontic activity (UOA)	0
Baseline contract value	£24,665.43

ACCESS*

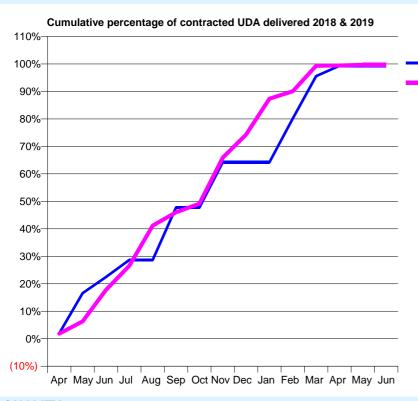
Patients seen in 24 months	Total	Change since previous quarter
Quarter ending March 2018	464	
Quarter ending June 2018	456	1
Quarter ending September 2018	458	\rightarrow
Quarter ending December 2018	495	1
Quarter ending March 2019	454	1
Variance since March 2018	(2.2%)	\



2018

2019

ACTIVITY



	Adjusted Scheduled Activity	(UDA)
Month	2018	2019
April	16	15
May	134	51
June	181	143
July	231	214
August	231	332
September	385	371
October	385	396
November	518	531
December	518	599
January	518	704
February	646	726
March	770	800
April	800	801
May	800	803
June	800	803

QUALITY

	Quantity	Base Number	Contract	AT	Region	England
% of FP17s for the same patient ID Re-attending within 3 months - Children	29	609	4.8%	10.2%	12.3%	11.8%
% of FP17s for the same patient ID Re-attending within 3 months - Adults	1	43	2.3%	13.9%	15.9%	15.7%
% of FP17s for the same patient ID Re-attending between 3 & 9 months - Children	237	609	38.9%	61.4%	60.2%	58.9%
% of FP17s for the same patient ID Re-attending between 3 & 9 months - Adults	20	43	46.5%	54.9%	53.0%	50.8%
% of FP17s for Band 1 Urgent Courses	27	633	4.3%	8.3%	9.1%	9.1%
% of FP17s Relating to Free Repair or Replacements	0	633	0.0%	0.9%	1.0%	0.8%
% of FP17s Relating to Continuations	0	633	0.0%	0.9%	1.0%	0.9%
% of Patients satisfied with the dentistry they have received	0	0	N/A	92.1%	93.2%	92.5%
% of Patients satisfied with the time they had to wait for an appointment	0	0	N/A	86.9%	88.1%	87.0%

^{*} This is based on patients treated on this contract for their most recent course of treatment.

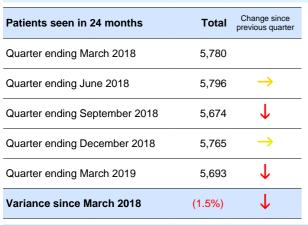


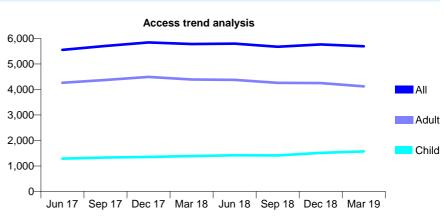
Q52 - Vital Signs At a Glance Contract Report for 305359/0001 - Year end March 2019

Name or company name	Whingate Dental Care
Contract type name	GDS Contract
Purpose of contract	General
Contract start date	01/04/2006
Contract end date	

18/19 Contracted general activity (UDA)	19,060
Carry forward general activity (UDA)	751
18/19 Contracted orthodontic activity (UOA)	0
Carry forward orthodontic activity (UOA)	0
Baseline contract value	£557,659.02

ACCESS*

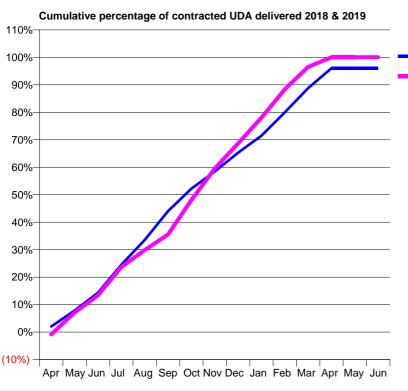




2018

2019

ACTIVITY



Adjusted Scheduled Activity (UDA)				
Month	2018	2019		
April	393	-161		
May	1,494	1,359		
June	2,728	2,550		
July	4,669	4,512		
August	6,393	5,692		
September	8,390	6,768		
October	9,953	9,161		
November	11,140	11,350		
December	12,441	13,079		
January	13,623	14,872		
February	15,241	16,841		
March	16,924	18,392		
April	18,309	19,063		
May	18,309	19,062		
June	18,309	19,067		

QUALITY

	Quantity	Base Number	Contract	AT	Region	England
% of FP17s for the same patient ID Re-attending within 3 months - Children	259	2,645	9.8%	10.2%	12.3%	11.8%
% of FP17s for the same patient ID Re-attending within 3 months - Adults	950	6,354	15.0%	13.9%	15.9%	15.7%
% of FP17s for the same patient ID Re-attending between 3 & 9 months - Children	1,485	2,645	56.1%	61.4%	60.2%	58.9%
% of FP17s for the same patient ID Re-attending between 3 & 9 months - Adults	3,603	6,354	56.7%	54.9%	53.0%	50.8%
% of FP17s for Band 1 Urgent Courses	575	8,752	6.6%	8.3%	9.1%	9.1%
% of FP17s Relating to Free Repair or Replacements	112	8,752	1.3%	0.9%	1.0%	0.8%
% of FP17s Relating to Continuations	206	8,752	2.4%	0.9%	1.0%	0.9%
% of Patients satisfied with the dentistry they have received	4	5	N/A	92.1%	93.2%	92.5%
% of Patients satisfied with the time they had to wait for an appointment	5	5	N/A	86.9%	88.1%	87.0%

^{*} This is based on patients treated on this contract for their most recent course of treatment.

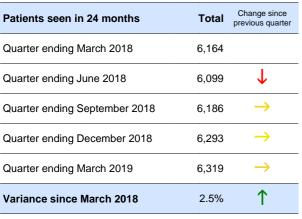


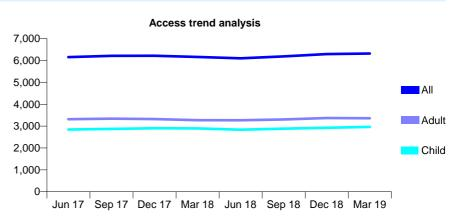
Q52 - Vital Signs At a Glance Contract Report for 306231/0003 - Year end March 2019

Name or company name	MR KS HUNJAN
Contract type name	PDS Contract
Purpose of contract	General
Contract start date	01/04/2006
Contract end date	31/03/2021

18/19 Contracted general activity (UDA)	15,382
Carry forward general activity (UDA)	-308
18/19 Contracted orthodontic activity (UOA)	0
Carry forward orthodontic activity (UOA)	0
Baseline contract value	£551,136.97

ACCESS*

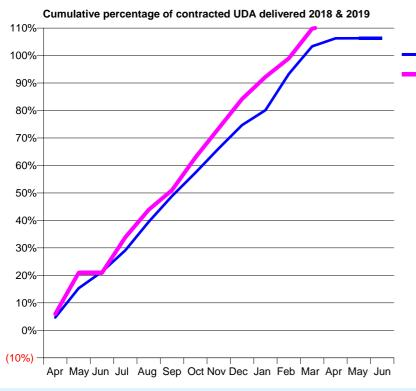




2018

2019

ACTIVITY



	Adjusted Scheduled Activ	vity (UDA)
Month	2018	2019
April	720	918
May	2,354	3,221
June	3,279	3,221
July	4,476	5,209
August	6,070	6,745
September	7,517	7,848
October	8,818	9,673
November	10,186	11,311
December	11,486	12,946
January	12,320	14,185
February	14,350	15,225
March	15,895	16,886
April	16,343	17,162
May	16,349	17,165
June	16,349	17,165

	Quantity	Base Number	Contract	AT	Region	England
% of FP17s for the same patient ID Re-attending within 3 months - Children	176	5,156	3.4%	10.2%	12.3%	11.8%
% of FP17s for the same patient ID Re-attending within 3 months - Adults	453	5,453	8.3%	13.9%	15.9%	15.7%
% of FP17s for the same patient ID Re-attending between 3 & 9 months - Children	3,597	5,156	69.8%	61.4%	60.2%	58.9%
% of FP17s for the same patient ID Re-attending between 3 & 9 months - Adults	3,485	5,453	63.9%	54.9%	53.0%	50.8%
% of FP17s for Band 1 Urgent Courses	533	10,465	5.1%	8.3%	9.1%	9.1%
% of FP17s Relating to Free Repair or Replacements	36	10,465	0.3%	0.9%	1.0%	0.8%
% of FP17s Relating to Continuations	64	10,465	0.6%	0.9%	1.0%	0.9%
% of Patients satisfied with the dentistry they have received	1	1	N/A	92.1%	93.2%	92.5%
% of Patients satisfied with the time they had to wait for an appointment	1	1	N/A	86.9%	88.1%	87.0%

^{*} This is based on patients treated on this contract for their most recent course of treatment.



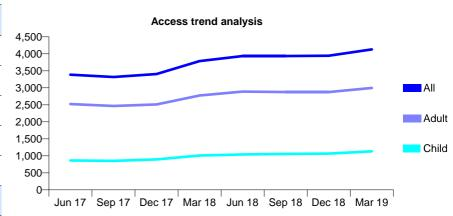
Q52 - Vital Signs At a Glance Contract Report for 318760/0001 - Year end March 2019

Name or company name	MR A HUSSAIN
Contract type name	GDS Contract
Purpose of contract	General
Contract start date	01/04/2006
Contract end date	

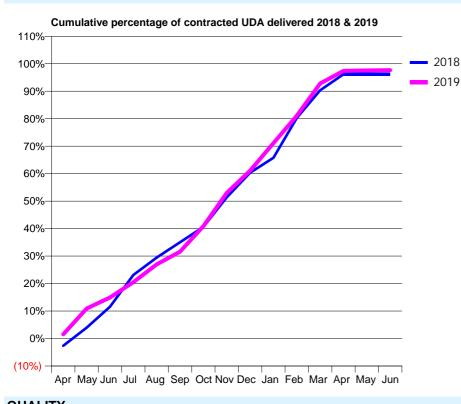
18/19 Contracted general activity (UDA)	11,280
Carry forward general activity (UDA)	432
18/19 Contracted orthodontic activity (UOA)	0
Carry forward orthodontic activity (UOA)	0
Baseline contract value	£368,269.52

ACCESS*

Patients seen in 24 months	Total	Change since previous quarter
Quarter ending March 2018	3,787	
Quarter ending June 2018	3,934	1
Quarter ending September 2018	3,934	\rightarrow
Quarter ending December 2018	3,944	\rightarrow
Quarter ending March 2019	4,130	1
Variance since March 2018	9.1%	1



ACTIVITY



	Adjusted Scheduled Acti	vity (UDA)
Month	2018	2019
April	-299	173
May	444	1,231
June	1,302	1,684
July	2,608	2,312
August	3,321	3,041
September	3,952	3,562
October	4,581	4,610
November	5,797	5,978
December	6,804	6,889
January	7,421	8,018
February	9,056	9,147
March	10,190	10,468
April	10,848	10,986
May	10,848	11,004
June	10,848	11,018
		_

QUALITY						
	Quantity	Base Number	Contract	AT	Region	England
% of FP17s for the same patient ID Re-attending within 3 months - Children	131	1,571	8.3%	10.2%	12.3%	11.8%
% of FP17s for the same patient ID Re-attending within 3 months - Adults	599	4,099	14.6%	13.9%	15.9%	15.7%
% of FP17s for the same patient ID Re-attending between 3 & 9 months - Children	883	1,571	56.2%	61.4%	60.2%	58.9%
% of FP17s for the same patient ID Re-attending between 3 & 9 months - Adults	2,256	4,099	55.0%	54.9%	53.0%	50.8%
% of FP17s for Band 1 Urgent Courses	609	5,669	10.7%	8.3%	9.1%	9.1%
% of FP17s Relating to Free Repair or Replacements	78	5,669	1.4%	0.9%	1.0%	0.8%
% of FP17s Relating to Continuations	46	5,669	0.8%	0.9%	1.0%	0.9%
% of Patients satisfied with the dentistry they have received	0	1	N/A	92.1%	93.2%	92.5%
% of Patients satisfied with the time they had to wait for an appointment	0	1	N/A	86.9%	88.1%	87.0%

^{*} This is based on patients treated on this contract for their most recent course of treatment.

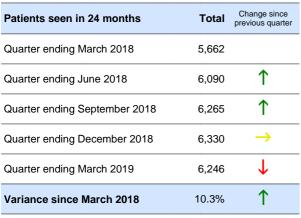


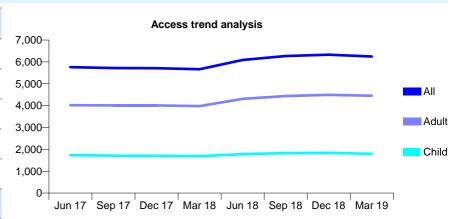
Q52 - Vital Signs At a Glance Contract Report for 318809/0001 - Year end March 2019

Name or company name	Marker & Associates Dental Practice
Contract type name	GDS Contract
Purpose of contract	General
Contract start date	01/04/2006
Contract end date	

18/19 Contracted general activity (UDA)	19,000
Carry forward general activity (UDA)	0
18/19 Contracted orthodontic activity (UOA)	0
Carry forward orthodontic activity (UOA)	0
Baseline contract value	£613,342.81

ACCESS*

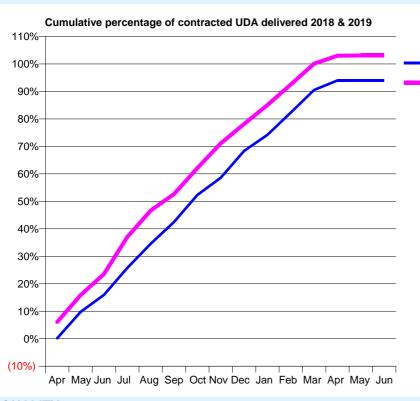




2018

2019

ACTIVITY



	Adjusted Scheduled Activ	vity (UDA)
Month	2018	2019
April	38	1,159
May	1,855	3,019
June	3,030	4,476
July	4,894	7,037
August	6,570	8,862
September	8,072	10,002
October	9,938	11,802
November	11,135	13,513
December	12,987	14,842
January	14,099	16,156
February	15,641	17,578
March	17,198	19,023
April	17,860	19,570
May	17,860	19,585
June	17,860	19,585

QUALITY

	Quantity	Base Number	Contract	AT	Region	England
% of FP17s for the same patient ID Re-attending within 3 months - Children	280	3,087	9.1%	10.2%	12.3%	11.8%
% of FP17s for the same patient ID Re-attending within 3 months - Adults	1,037	7,203	14.4%	13.9%	15.9%	15.7%
% of FP17s for the same patient ID Re-attending between 3 & 9 months - Children	1,964	3,087	63.6%	61.4%	60.2%	58.9%
% of FP17s for the same patient ID Re-attending between 3 & 9 months - Adults	4,298	7,203	59.7%	54.9%	53.0%	50.8%
% of FP17s for Band 1 Urgent Courses	774	10,199	7.6%	8.3%	9.1%	9.1%
% of FP17s Relating to Free Repair or Replacements	119	10,199	1.2%	0.9%	1.0%	0.8%
% of FP17s Relating to Continuations	73	10,199	0.7%	0.9%	1.0%	0.9%
% of Patients satisfied with the dentistry they have received	1	2	N/A	92.1%	93.2%	92.5%
% of Patients satisfied with the time they had to wait for an appointment	2	2	N/A	86.9%	88.1%	87.0%

^{*} This is based on patients treated on this contract for their most recent course of treatment.

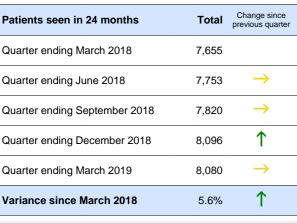


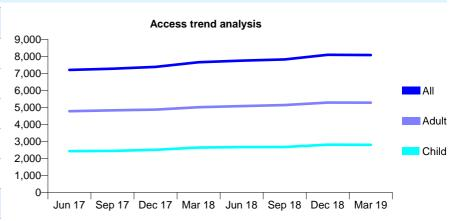
Q52 - Vital Signs At a Glance Contract Report for 320854/0001 - Year end March 2019

Name or company name	PR Jones & Associates	
Contract type name	GDS Contract	
Purpose of contract	General	
Contract start date	01/04/2006	
Contract end date		

18/19 Contracted general activity (UDA)	17,816
Carry forward general activity (UDA)	-22
18/19 Contracted orthodontic activity (UOA)	0
Carry forward orthodontic activity (UOA)	0
Baseline contract value	£494,640.13

ACCESS*

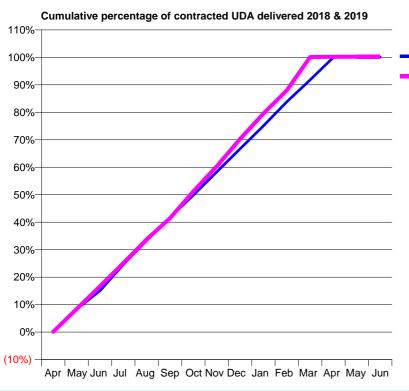




2018

2019

ACTIVITY



	Adjusted Scheduled Activ	vity (UDA)
Month	2018	2019
April	14	22
May	1,488	1,501
June	2,676	2,972
July	4,378	4,476
August	5,940	6,017
September	7,425	7,387
October	8,880	9,129
November	10,391	10,754
December	11,882	12,521
January	13,373	14,173
February	14,933	15,674
March	16,355	17,834
April	17,824	17,848
May	17,831	17,852
June	17,838	17,858

QO/LETT						
	Quantity	Base Number	Contract	AT	Region	England
% of FP17s for the same patient ID Re-attending within 3 months - Children	622	4,546	13.7%	10.2%	12.3%	11.8%
% of FP17s for the same patient ID Re-attending within 3 months - Adults	1,031	6,790	15.2%	13.9%	15.9%	15.7%
% of FP17s for the same patient ID Re-attending between 3 & 9 months - Children	2,540	4,546	55.9%	61.4%	60.2%	58.9%
% of FP17s for the same patient ID Re-attending between 3 & 9 months - Adults	3,059	6,790	45.1%	54.9%	53.0%	50.8%
% of FP17s for Band 1 Urgent Courses	456	9,708	4.7%	8.3%	9.1%	9.1%
% of FP17s Relating to Free Repair or Replacements	50	9,708	0.5%	0.9%	1.0%	0.8%
% of FP17s Relating to Continuations	98	9,708	1.0%	0.9%	1.0%	0.9%
% of Patients satisfied with the dentistry they have received	3	3	N/A	92.1%	93.2%	92.5%
% of Patients satisfied with the time they had to wait for an appointment	3	3	N/A	86.9%	88.1%	87.0%

^{*} This is based on patients treated on this contract for their most recent course of treatment.

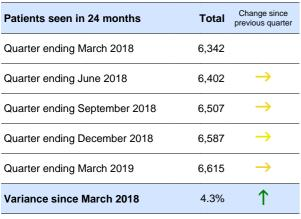


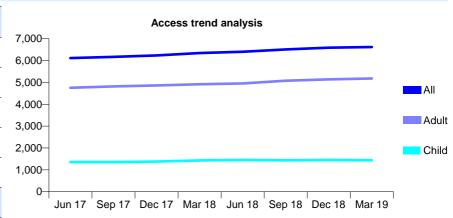
Q52 - Vital Signs At a Glance Contract Report for 322903/0001 - Year end March 2019

Name or company name	MR MA SPEIGHT
Contract type name	GDS Contract
Purpose of contract	General
Contract start date	01/04/2006
Contract end date	

18/19 Contracted general activity (UDA)	15,171
Carry forward general activity (UDA)	64
18/19 Contracted orthodontic activity (UOA)	0
Carry forward orthodontic activity (UOA)	0
Baseline contract value	£465,884.06

ACCESS*

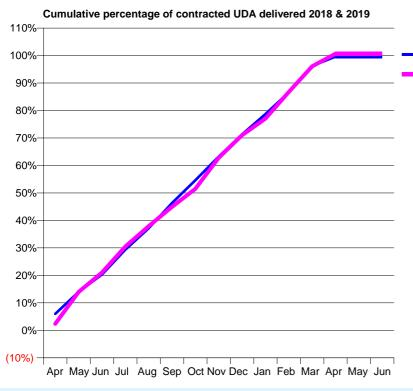




2018

2019

ACTIVITY



Adjusted Scheduled Activity (UDA)					
Month	2018	2019			
April	907	359			
May	2,123	2,118			
June	3,079	3,186			
July	4,453	4,622			
August	5,635	5,753			
September	7,026	6,817			
October	8,285	7,815			
November	9,596	9,531			
December	10,819	10,775			
January	11,941	11,687			
February	13,140	13,160			
March	14,594	14,573			
April	15,107	15,270			
May	15,107	15,270			
June	15,107	15,270			

	Quantity	Base Number	Contract	AT	Region	England
% of FP17s for the same patient ID Re-attending within 3 months - Children	119	1,966	6.1%	10.2%	12.3%	11.8%
% of FP17s for the same patient ID Re-attending within 3 months - Adults	832	6,819	12.2%	13.9%	15.9%	15.7%
% of FP17s for the same patient ID Re-attending between 3 & 9 months - Children	1,131	1,966	57.5%	61.4%	60.2%	58.9%
% of FP17s for the same patient ID Re-attending between 3 & 9 months - Adults	3,225	6,819	47.3%	54.9%	53.0%	50.8%
% of FP17s for Band 1 Urgent Courses	957	8,911	10.7%	8.3%	9.1%	9.1%
% of FP17s Relating to Free Repair or Replacements	46	8,911	0.5%	0.9%	1.0%	0.8%
% of FP17s Relating to Continuations	152	8,911	1.7%	0.9%	1.0%	0.9%
% of Patients satisfied with the dentistry they have received	1	1	N/A	92.1%	93.2%	92.5%
% of Patients satisfied with the time they had to wait for an appointment	1	1	N/A	86.9%	88.1%	87.0%

^{*} This is based on patients treated on this contract for their most recent course of treatment.

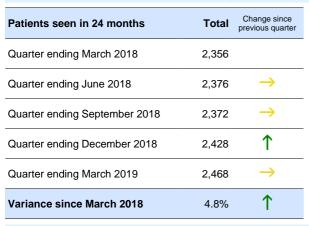


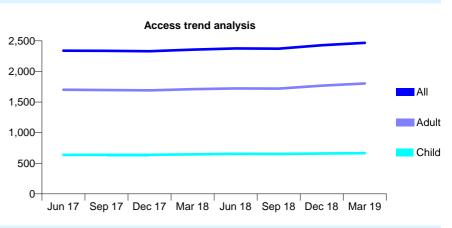
Q52 - Vital Signs At a Glance Contract Report for 324345/0001 - Year end March 2019

Name or company name	MR SP AGABEG
Contract type name	GDS Contract
Purpose of contract	General
Contract start date	01/04/2006
Contract and date	

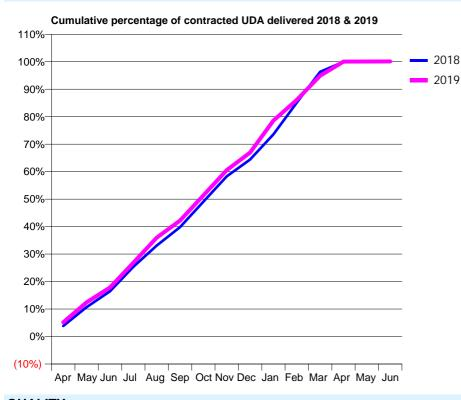
18/19 Contracted general activity (UDA)	6,799
Carry forward general activity (UDA)	-3
18/19 Contracted orthodontic activity (UOA)	0
Carry forward orthodontic activity (UOA)	0
Baseline contract value	£189,592.34

ACCESS*





ACTIVITY



	Adjusted Scheduled Activ	ity (UDA)
Month	2018	2019
April	260	352
May	728	848
June	1,118	1,213
July	1,723	1,825
August	2,250	2,446
September	2,706	2,869
October	3,336	3,492
November	3,962	4,118
December	4,378	4,551
January	5,001	5,344
February	5,789	5,856
March	6,549	6,452
April	6,797	6,801
May	6,801	6,803
June	6,802	6,806

QUALITY						
	Quantity	Base Number	Contract	AT	Region	England
% of FP17s for the same patient ID Re-attending within 3 months - Children	76	933	8.1%	10.2%	12.3%	11.8%
% of FP17s for the same patient ID Re-attending within 3 months - Adults	287	2,432	11.8%	13.9%	15.9%	15.7%
% of FP17s for the same patient ID Re-attending between 3 & 9 months - Children	506	933	54.2%	61.4%	60.2%	58.9%
% of FP17s for the same patient ID Re-attending between 3 $&9$ months - Adults	1,396	2,432	57.4%	54.9%	53.0%	50.8%
% of FP17s for Band 1 Urgent Courses	233	3,437	6.8%	8.3%	9.1%	9.1%
% of FP17s Relating to Free Repair or Replacements	25	3,437	0.7%	0.9%	1.0%	0.8%
% of FP17s Relating to Continuations	36	3,437	1.0%	0.9%	1.0%	0.9%
% of Patients satisfied with the dentistry they have received	0	0	N/A	92.1%	93.2%	92.5%
% of Patients satisfied with the time they had to wait for an appointment	0	0	N/A	86.9%	88.1%	87.0%

^{*} This is based on patients treated on this contract for their most recent course of treatment.

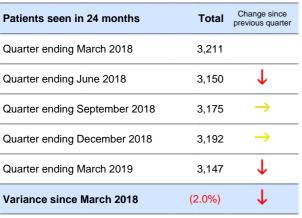


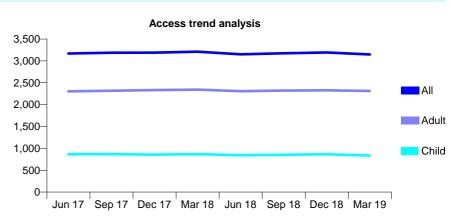
Q52 - Vital Signs At a Glance Contract Report for 324345/0003 - Year end March 2019

Name or company name	MR SP AGABEG
Contract type name	GDS Contract
Purpose of contract	General
Contract start date	01/04/2006
Contract end date	

18/19 Contracted general activity (UDA)	10,289
Carry forward general activity (UDA)	174
18/19 Contracted orthodontic activity (UOA)	0
Carry forward orthodontic activity (UOA)	0
Baseline contract value	£313,676.97

ACCESS*

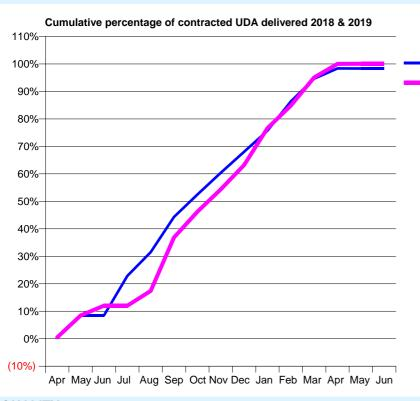




2018

2019

ACTIVITY



	Adjusted Schoduled Act	ivity (LIDA)
	Adjusted Scheduled Act	ivity (UDA)
Month	2018	2019
April	41	55
May	870	871
June	870	1,236
July	2,351	1,236
August	3,242	1,792
September	4,560	3,792
October	5,396	4,756
November	6,213	5,591
December	6,999	6,501
January	7,788	7,882
February	8,882	8,727
March	9,736	9,780
April	10,120	10,290
May	10,115	10,293
June	10,115	10,293

QUALITY

	Quantity	Base Number	Contract	AT	Region	England
% of FP17s for the same patient ID Re-attending within 3 months - Children	93	1,209	7.7%	10.2%	12.3%	11.8%
% of FP17s for the same patient ID Re-attending within 3 months - Adults	640	3,469	18.4%	13.9%	15.9%	15.7%
% of FP17s for the same patient ID Re-attending between 3 & 9 months - Children	696	1,209	57.6%	61.4%	60.2%	58.9%
% of FP17s for the same patient ID Re-attending between 3 & 9 months - Adults	1,826	3,469	52.6%	54.9%	53.0%	50.8%
% of FP17s for Band 1 Urgent Courses	373	4,695	7.9%	8.3%	9.1%	9.1%
% of FP17s Relating to Free Repair or Replacements	31	4,695	0.7%	0.9%	1.0%	0.8%
% of FP17s Relating to Continuations	65	4,695	1.4%	0.9%	1.0%	0.9%
% of Patients satisfied with the dentistry they have received	0	1	N/A	92.1%	93.2%	92.5%
% of Patients satisfied with the time they had to wait for an appointment	1	1	N/A	86.9%	88.1%	87.0%

^{*} This is based on patients treated on this contract for their most recent course of treatment.

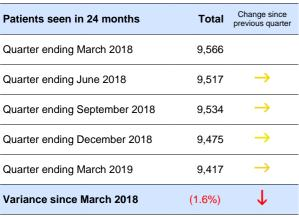


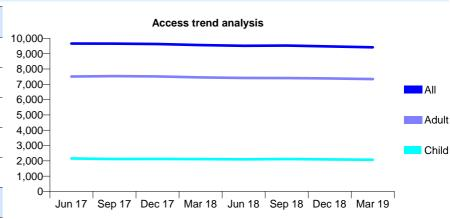
Q52 - Vital Signs At a Glance Contract Report for 325430/0001 - Year end March 2019

Name or company name	High Street Dental Practice
Contract type name	GDS Contract
Purpose of contract	General
Contract start date	01/04/2006
Contract end date	

18/19 Contracted general activity (UDA)	24,893
Carry forward general activity (UDA)	-49
18/19 Contracted orthodontic activity (UOA)	0
Carry forward orthodontic activity (UOA)	0
Baseline contract value	£812,208.23

ACCESS*

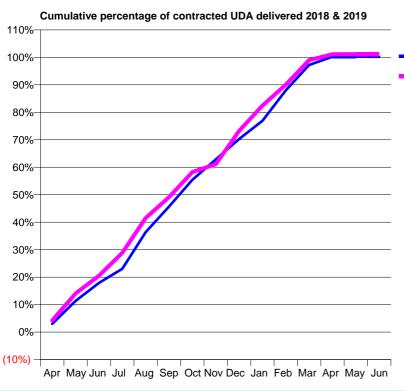




2018

2019

ACTIVITY



	Adjusted Scheduled Activity (UDA)				
Month	2018	2019			
April	750	1,060			
May	2,829	3,509			
June	4,457	5,108			
July	5,741	7,188			
August	9,055	10,341			
September	11,372	12,224			
October	13,797	14,503			
November	15,641	15,212			
December	17,493	18,220			
January	19,137	20,517			
February	21,904	22,418			
March	24,201	24,644			
April	24,946	25,174			
May	24,944	25,181			
June	24,942	25,182			

	Quantity	Base Number	Contract	AT	Region	England
% of FP17s for the same patient ID Re-attending within 3 months - Children	168	3,506	4.8%	10.2%	12.3%	11.8%
% of FP17s for the same patient ID Re-attending within 3 months - Adults	1,221	11,672	10.5%	13.9%	15.9%	15.7%
% of FP17s for the same patient ID Re-attending between 3 & 9 months - Children	2,610	3,506	74.4%	61.4%	60.2%	58.9%
% of FP17s for the same patient ID Re-attending between 3 & 9 months - Adults	7,897	11,672	67.7%	54.9%	53.0%	50.8%
% of FP17s for Band 1 Urgent Courses	950	15,111	6.3%	8.3%	9.1%	9.1%
% of FP17s Relating to Free Repair or Replacements	85	15,111	0.6%	0.9%	1.0%	0.8%
% of FP17s Relating to Continuations	116	15,111	0.8%	0.9%	1.0%	0.9%
% of Patients satisfied with the dentistry they have received	1	1	N/A	92.1%	93.2%	92.5%
% of Patients satisfied with the time they had to wait for an appointment	1	1	N/A	86.9%	88.1%	87.0%

^{*} This is based on patients treated on this contract for their most recent course of treatment.

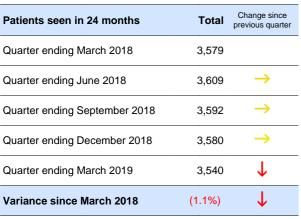


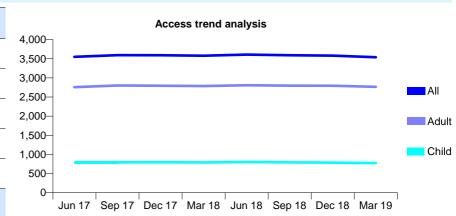
Q52 - Vital Signs At a Glance Contract Report for 328693/0001 - Year end March 2019

Name or company name	MISS TM BLACK
Contract type name	GDS Contract
Purpose of contract	General
Contract start date	01/04/2006
Contract end date	

18/19 Contracted general activity (UDA)	11,650
Carry forward general activity (UDA)	11
18/19 Contracted orthodontic activity (UOA)	0
Carry forward orthodontic activity (UOA)	0
Baseline contract value	£387,228.60

ACCESS*

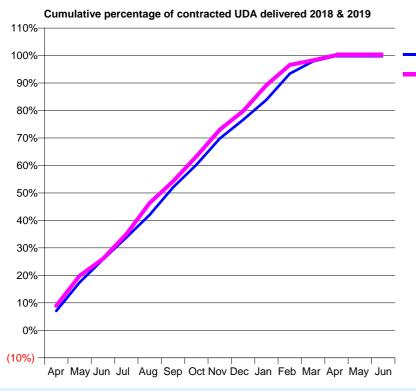




2018

2019

ACTIVITY



Adjusted Scheduled Activity (UDA)				
2018	2019			
820	1,046			
2,034	2,312			
3,002	3,032			
3,935	4,078			
4,898	5,398			
6,056	6,312			
7,018	7,374			
8,129	8,503			
8,921	9,293			
9,773	10,398			
10,884	11,250			
11,407	11,450			
11,639	11,671			
11,639	11,671			
11,639	11,671			
	2018 820 2,034 3,002 3,935 4,898 6,056 7,018 8,129 8,921 9,773 10,884 11,407 11,639 11,639			

	Quantity	Base Number	Contract	AT	Region	England
% of FP17s for the same patient ID Re-attending within 3 months - Children	47	1,353	3.5%	10.2%	12.3%	11.8%
% of FP17s for the same patient ID Re-attending within 3 months - Adults	915	4,918	18.6%	13.9%	15.9%	15.7%
% of FP17s for the same patient ID Re-attending between 3 & 9 months - Children	1,077	1,353	79.6%	61.4%	60.2%	58.9%
% of FP17s for the same patient ID Re-attending between 3 & 9 months - Adults	2,932	4,918	59.6%	54.9%	53.0%	50.8%
% of FP17s for Band 1 Urgent Courses	290	6,280	4.6%	8.3%	9.1%	9.1%
% of FP17s Relating to Free Repair or Replacements	103	6,280	1.6%	0.9%	1.0%	0.8%
% of FP17s Relating to Continuations	173	6,280	2.8%	0.9%	1.0%	0.9%
% of Patients satisfied with the dentistry they have received	1	1	N/A	92.1%	93.2%	92.5%
% of Patients satisfied with the time they had to wait for an appointment	1	1	N/A	86.9%	88.1%	87.0%

^{*} This is based on patients treated on this contract for their most recent course of treatment.

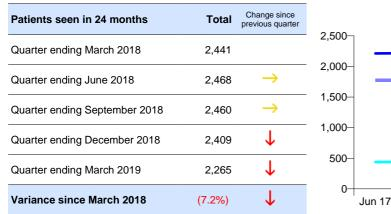


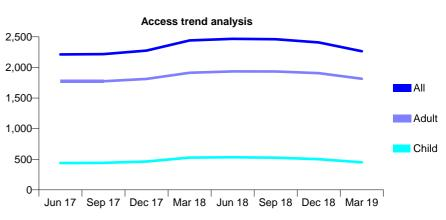
Q52 - Vital Signs At a Glance Contract Report for 356786/0001 - Year end March 2019

Name or company name	MS V DHARMAR
Contract type name	GDS Contract
Purpose of contract	General
Contract start date	21/05/2012
Contract end date	

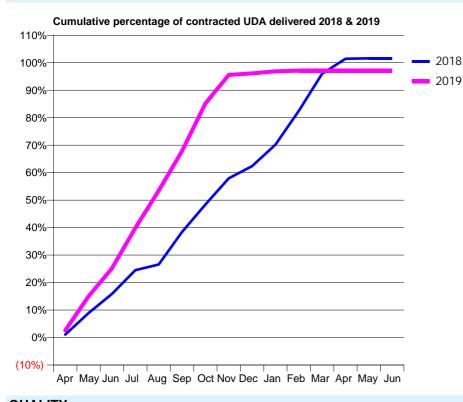
18/19 Contracted general activity (UDA)	4,000
Carry forward general activity (UDA)	0
18/19 Contracted orthodontic activity (UOA)	0
Carry forward orthodontic activity (UOA)	0
Baseline contract value	£81,013.18

ACCESS*





ACTIVITY



	Adjusted Scheduled Activi	ity (UDA)
Month	2018	2019
April	89	104
May	737	600
June	1,307	1,007
July	2,018	1,595
August	2,191	2,137
September	3,164	2,714
October	3,988	3,407
November	4,774	3,823
December	5,137	3,845
January	5,782	3,875
February	6,799	3,885
March	7,909	3,885
April	8,360	3,885
May	8,371	3,885
June	8,372	3,885

QUALITY						
	Quantity	Base Number	Contract	AT	Region	England
% of FP17s for the same patient ID Re-attending within 3 months - Children	29	522	5.6%	10.2%	12.3%	11.8%
% of FP17s for the same patient ID Re-attending within 3 months - Adults	150	2,082	7.2%	13.9%	15.9%	15.7%
% of FP17s for the same patient ID Re-attending between 3 & 9 months - Children		522	78.7%	61.4%	60.2%	58.9%
% of FP17s for the same patient ID Re-attending between 3 & 9 months - Adults		2,082	82.0%	54.9%	53.0%	50.8%
% of FP17s for Band 1 Urgent Courses	68	2,370	2.9%	8.3%	9.1%	9.1%
% of FP17s Relating to Free Repair or Replacements		2,370	0.4%	0.9%	1.0%	0.8%
% of FP17s Relating to Continuations		2,370	0.5%	0.9%	1.0%	0.9%
% of Patients satisfied with the dentistry they have received		0	N/A	92.1%	93.2%	92.5%
% of Patients satisfied with the time they had to wait for an appointment	0	0	N/A	86.9%	88.1%	87.0%

^{*} This is based on patients treated on this contract for their most recent course of treatment.

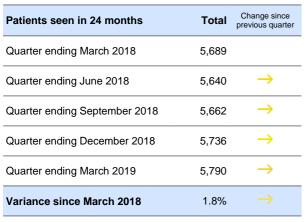


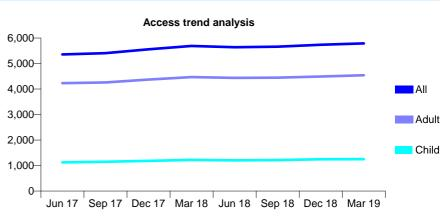
Q52 - Vital Signs At a Glance Contract Report for 358789/0001 - Year end March 2019

Name or company name	MR BS PANESAR
Contract type name	GDS Contract
Purpose of contract	General
Contract start date	01/01/2014
Contract end date	

18/19 Contracted general activity (UDA)	17,078
Carry forward general activity (UDA)	367
18/19 Contracted orthodontic activity (UOA)	0
Carry forward orthodontic activity (UOA)	0
Baseline contract value	£474,919.03

ACCESS*

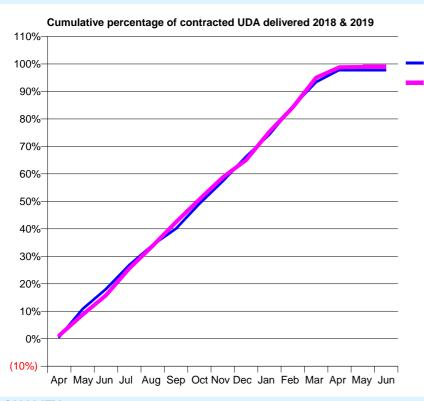




2018

2019

ACTIVITY



	Adjusted Scheduled Activity (UDA)		
Month	2018	2019	
April	112	211	
May	1,850	1,492	
June	3,085	2,702	
July	4,586	4,371	
August	5,830	5,773	
September	6,839	7,251	
October	8,384	8,656	
November	9,792	10,028	
December	11,314	11,103	
January	12,694	12,872	
February	14,439	14,382	
March	15,953	16,229	
April	16,711	16,874	
May	16,711	16,888	
June	16,711	16,888	

QUALITY

	Quantity	Base Number	Contract	AT	Region	England
% of FP17s for the same patient ID Re-attending within 3 months - Children	148	1,908	7.8%	10.2%	12.3%	11.8%
% of FP17s for the same patient ID Re-attending within 3 months - Adults	862	6,846	12.6%	13.9%	15.9%	15.7%
% of FP17s for the same patient ID Re-attending between 3 & 9 months - Children	1,099	1,908	57.6%	61.4%	60.2%	58.9%
% of FP17s for the same patient ID Re-attending between 3 & 9 months - Adults	4,207	6,846	61.5%	54.9%	53.0%	50.8%
% of FP17s for Band 1 Urgent Courses	520	8,706	6.0%	8.3%	9.1%	9.1%
% of FP17s Relating to Free Repair or Replacements	73	8,706	0.8%	0.9%	1.0%	0.8%
% of FP17s Relating to Continuations	150	8,706	1.7%	0.9%	1.0%	0.9%
% of Patients satisfied with the dentistry they have received	1	1	N/A	92.1%	93.2%	92.5%
% of Patients satisfied with the time they had to wait for an appointment	1	1	N/A	86.9%	88.1%	87.0%

^{*} This is based on patients treated on this contract for their most recent course of treatment.



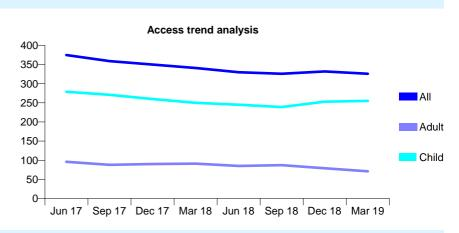
Q52 - Vital Signs At a Glance Contract Report for 359548/0002 - Year end March 2019

Name or company name	MR CW TAYLOR
Contract type name	GDS Contract
Purpose of contract	General
Contract start date	01/12/2012
Contract end date	

18/19 Contracted general activity (UDA)	1,096
Carry forward general activity (UDA)	0
18/19 Contracted orthodontic activity (UOA)	0
Carry forward orthodontic activity (UOA)	0
Baseline contract value	£31,332.64

ACCESS*

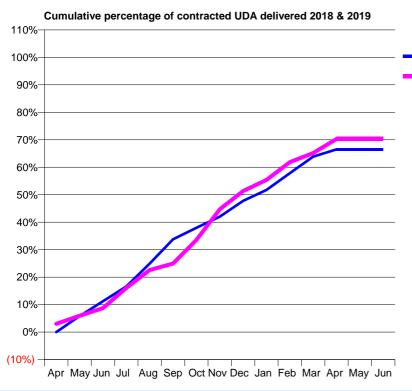
Patients seen in 24 months	Total	Change since previous quarter
Quarter ending March 2018	341	
Quarter ending June 2018	330	\
Quarter ending September 2018	326	$\overline{}$
Quarter ending December 2018	332	\rightarrow
Quarter ending March 2019	326	$\overline{}$
Variance since March 2018	(4.4%)	\



2018

2019

ACTIVITY



Adjusted Scheduled Activity (UDA)			
Month	2018	2019	
April	0	33	
May	64	65	
June	123	96	
July	182	176	
August	273	247	
September	370	274	
October	416	368	
November	460	490	
December	523	563	
January	567	607	
February	634	678	
March	700	714	
April	729	770	
May	729	770	
June	729	770	

	Quantity	Base Number	Contract	AT	Region	England
% of FP17s for the same patient ID Re-attending within 3 months - Children	31	431	7.2%	10.2%	12.3%	11.8%
% of FP17s for the same patient ID Re-attending within 3 months - Adults	14	78	17.9%	13.9%	15.9%	15.7%
% of FP17s for the same patient ID Re-attending between 3 & 9 months - Children	293	431	68.0%	61.4%	60.2%	58.9%
% of FP17s for the same patient ID Re-attending between 3 & 9 months - Adults	55	78	70.5%	54.9%	53.0%	50.8%
% of FP17s for Band 1 Urgent Courses	27	513	5.3%	8.3%	9.1%	9.1%
% of FP17s Relating to Free Repair or Replacements	0	513	0.0%	0.9%	1.0%	0.8%
% of FP17s Relating to Continuations	10	513	1.9%	0.9%	1.0%	0.9%
% of Patients satisfied with the dentistry they have received	0	0	N/A	92.1%	93.2%	92.5%
% of Patients satisfied with the time they had to wait for an appointment	0	0	N/A	86.9%	88.1%	87.0%

^{*} This is based on patients treated on this contract for their most recent course of treatment.



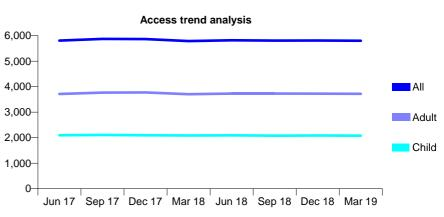
Q52 - Vital Signs At a Glance Contract Report for 366307/0001 - Year end March 2019

Name or company name	MR GR JONES
Contract type name	GDS Contract
Purpose of contract	General
Contract start date	01/11/2007
Contract end date	

18/19 Contracted general activity (UDA)	14,014
Carry forward general activity (UDA)	-260
18/19 Contracted orthodontic activity (UOA)	0
Carry forward orthodontic activity (UOA)	0
Baseline contract value	£438,607.59

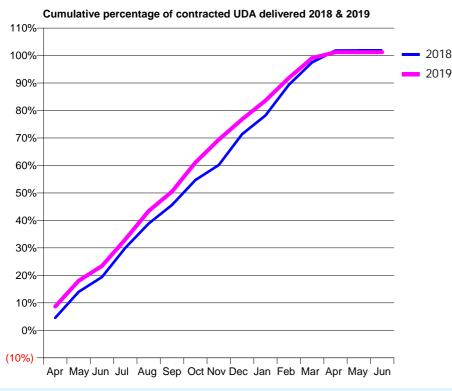
ACCESS*





2019

ACTIVITY



Adjusted Scheduled Activity (UDA)			
Month	2018	2019	
April	639	1,215	
May	1,960	2,524	
June	2,714	3,283	
July	4,206	4,637	
August	5,448	6,088	
September	6,397	7,077	
October	7,662	8,558	
November	8,428	9,725	
December	10,001	10,758	
January	10,955	11,715	
February	12,520	12,871	
March	13,665	13,885	
April	14,273	14,183	
May	14,274	14,179	
June	14,274	14,184	

	Quantity	Base Number	Contract	AT	Region	England
% of FP17s for the same patient ID Re-attending within 3 months - Children	243	3,296	7.4%	10.2%	12.3%	11.8%
% of FP17s for the same patient ID Re-attending within 3 months - Adults	578	5,195	11.1%	13.9%	15.9%	15.7%
% of FP17s for the same patient ID Re-attending between 3 & 9 months - Children	2,226	3,296	67.5%	61.4%	60.2%	58.9%
% of FP17s for the same patient ID Re-attending between 3 & 9 months - Adults	3,345	5,195	64.4%	54.9%	53.0%	50.8%
% of FP17s for Band 1 Urgent Courses	530	7,661	6.9%	8.3%	9.1%	9.1%
% of FP17s Relating to Free Repair or Replacements	30	7,661	0.4%	0.9%	1.0%	0.8%
% of FP17s Relating to Continuations	13	7,661	0.2%	0.9%	1.0%	0.9%
% of Patients satisfied with the dentistry they have received	1	1	N/A	92.1%	93.2%	92.5%
% of Patients satisfied with the time they had to wait for an appointment	1	1	N/A	86.9%	88.1%	87.0%

^{*} This is based on patients treated on this contract for their most recent course of treatment.

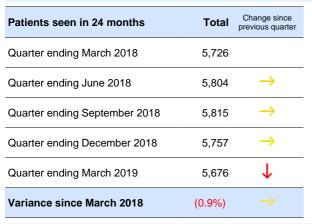


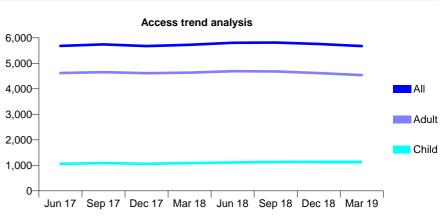
Q52 - Vital Signs At a Glance Contract Report for 367869/0001 - Year end March 2019

Name or company name	Oakwood Dental Practice
Contract type name	GDS Contract
Purpose of contract	General
Contract start date	10/09/2013
Contract end date	

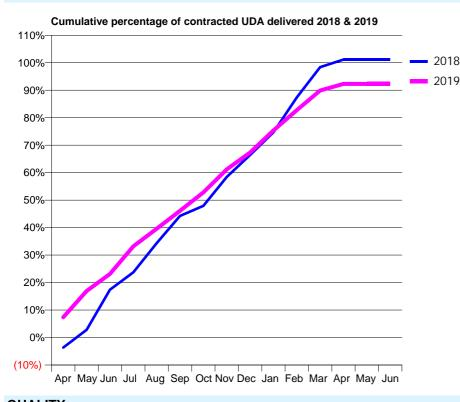
18/19 Contracted general activity (UDA)	20,660
Carry forward general activity (UDA)	-239
18/19 Contracted orthodontic activity (UOA)	0
Carry forward orthodontic activity (UOA)	0
Baseline contract value	£478,506.65

ACCESS*





ACTIVITY



	Adjusted Scheduled Activity (UDA)			
Month	2018	2019		
April	-760	1,526		
May	584	3,496		
June	3,598	4,781		
July	4,901	6,857		
August	7,095	8,178		
September	9,143	9,530		
October	9,899	10,913		
November	12,075	12,645		
December	13,722	13,907		
January	15,427	15,568		
February	18,049	17,098		
March	20,326	18,568		
April	20,900	19,069		
May	20,899	19,066		
June	20,899	19,064		

QUALITY Quantity **Base Number** Contract ΑT Region **England** 10.2% % of FP17s for the same patient ID Re-attending within 3 months - Children 4.7% 12.3% 11.8% 88 1,870 % of FP17s for the same patient ID Re-attending within 3 months - Adults 894 7,392 12.1% 13.9% 15.9% 15.7% % of FP17s for the same patient ID Re-attending between 3 $\&\,9$ months - Children 60.2% 58.9% 1,349 1,870 72.1% 61.4% 53.0% % of FP17s for the same patient ID Re-attending between 3 & 9 months - Adults 4,994 67.6% 54.9% 50.8% 7,392 % of FP17s for Band 1 Urgent Courses 547 9,242 5.9% 8.3% 9.1% 9.1% % of FP17s Relating to Free Repair or Replacements 0.9% 0.8% 95 9,242 1.0% 1.0% % of FP17s Relating to Continuations 15 9.242 0.2% 0.9% 1.0% 0.9% % of Patients satisfied with the dentistry they have received 3 3 N/A 92.1% 93.2% 92.5% % of Patients satisfied with the time they had to wait for an appointment 3 N/A 86.9% 88.1% 87.0%

^{*} This is based on patients treated on this contract for their most recent course of treatment.



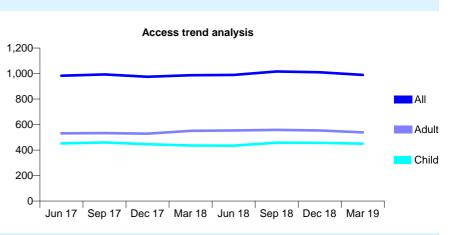
Q52 - Vital Signs At a Glance Contract Report for 367893/0001 - Year end March 2019

Name or company name	MRS KM PUNIA
Contract type name	GDS Contract
Purpose of contract	General
Contract start date	01/12/2014
Contract end date	

18/19 Contracted general activity (UDA)	3,000
Carry forward general activity (UDA)	0
18/19 Contracted orthodontic activity (UOA)	0
Carry forward orthodontic activity (UOA)	0
Baseline contract value	£88,998.23

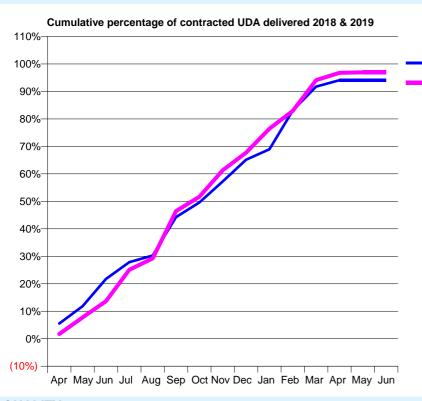
ACCESS*





2018

ACTIVITY



	Adjusted Scheduled Activity (UDA)			
Month	2018	2019		
April	165	51		
May	356	233		
June	652	410		
July	836	752		
August	908	877		
September	1,328	1,393		
October	1,488	1,550		
November	1,717	1,839		
December	1,954	2,031		
January	2,068	2,293		
February	2,492	2,488		
March	2,752	2,823		
April	2,822	2,903		
May	2,822	2,908		
June	2,822	2,908		

QUALITY

	Quantity	Base Number	Contract	AT	Region	England
% of FP17s for the same patient ID Re-attending within 3 months - Children	41	727	5.6%	10.2%	12.3%	11.8%
% of FP17s for the same patient ID Re-attending within 3 months - Adults	116	850	13.6%	13.9%	15.9%	15.7%
% of FP17s for the same patient ID Re-attending between 3 & 9 months - Children	505	727	69.5%	61.4%	60.2%	58.9%
% of FP17s for the same patient ID Re-attending between 3 & 9 months - Adults	566	850	66.6%	54.9%	53.0%	50.8%
% of FP17s for Band 1 Urgent Courses	71	1,585	4.5%	8.3%	9.1%	9.1%
% of FP17s Relating to Free Repair or Replacements	6	1,585	0.4%	0.9%	1.0%	0.8%
% of FP17s Relating to Continuations	11	1,585	0.7%	0.9%	1.0%	0.9%
% of Patients satisfied with the dentistry they have received	3	3	N/A	92.1%	93.2%	92.5%
% of Patients satisfied with the time they had to wait for an appointment	3	3	N/A	86.9%	88.1%	87.0%

^{*} This is based on patients treated on this contract for their most recent course of treatment.

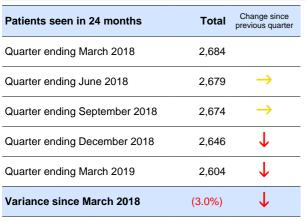


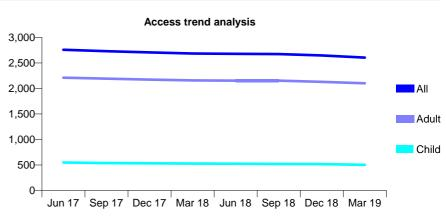
Q52 - Vital Signs At a Glance Contract Report for 560758/0001 - Year end March 2019

Name or company name	MRS MA O'SULLIVAN
Contract type name	GDS Contract
Purpose of contract	General
Contract start date	01/04/2006
Contract end date	

18/19 Contracted general activity (UDA)	6,350
Carry forward general activity (UDA)	92
18/19 Contracted orthodontic activity (UOA)	0
Carry forward orthodontic activity (UOA)	0
Baseline contract value	£175,032.32

ACCESS*

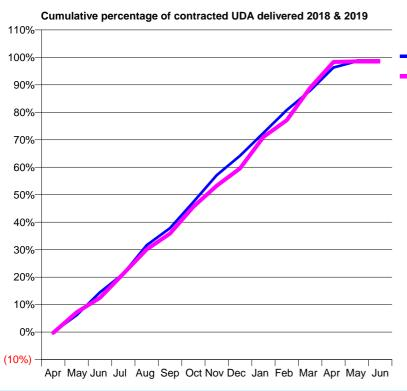




2018

2019

ACTIVITY



Adjusted Scheduled Activ	ity (UDA)
2018	2019
0	-18
392	459
920	793
1,350	1,349
2,008	1,911
2,403	2,278
3,008	2,898
3,629	3,383
4,076	3,783
4,604	4,510
5,133	4,898
5,581	5,646
6,114	6,241
6,258	6,256
6,258	6,256
	2018 0 392 920 1,350 2,008 2,403 3,008 3,629 4,076 4,604 5,133 5,581 6,114 6,258

QUALITY

407.						
	Quantity	Base Number	Contract	AT	Region	England
% of FP17s for the same patient ID Re-attending within 3 months - Children	55	718	7.7%	10.2%	12.3%	11.8%
% of FP17s for the same patient ID Re-attending within 3 months - Adults	552	2,904	19.0%	13.9%	15.9%	15.7%
% of FP17s for the same patient ID Re-attending between 3 & 9 months - Children	411	718	57.2%	61.4%	60.2%	58.9%
% of FP17s for the same patient ID Re-attending between 3 & 9 months - Adults	1,241	2,904	42.7%	54.9%	53.0%	50.8%
% of FP17s for Band 1 Urgent Courses	515	3,590	14.3%	8.3%	9.1%	9.1%
% of FP17s Relating to Free Repair or Replacements	57	3,590	1.6%	0.9%	1.0%	0.8%
% of FP17s Relating to Continuations	63	3,590	1.8%	0.9%	1.0%	0.9%
% of Patients satisfied with the dentistry they have received	3	3	N/A	92.1%	93.2%	92.5%
% of Patients satisfied with the time they had to wait for an appointment	3	3	N/A	86.9%	88.1%	87.0%

^{*} This is based on patients treated on this contract for their most recent course of treatment.

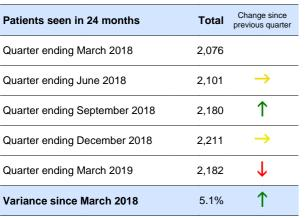


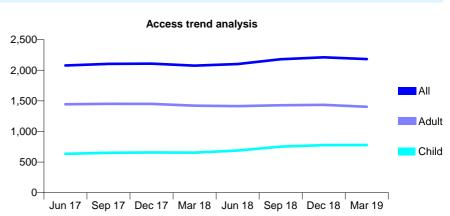
Q52 - Vital Signs At a Glance Contract Report for 569712/0001 - Year end March 2019

Name or company name	MR NM SYKES
Contract type name	GDS Contract
Purpose of contract	General
Contract start date	01/04/2006
Contract end date	

18/19 Contracted general activity (UDA)	7,500
Carry forward general activity (UDA)	-150
18/19 Contracted orthodontic activity (UOA)	0
Carry forward orthodontic activity (UOA)	0
Baseline contract value	£230,771.71

ACCESS*

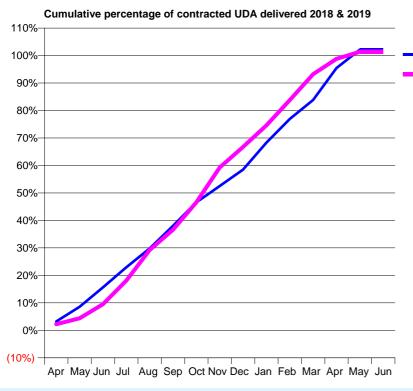




2018

2019

ACTIVITY



	Adjusted Scheduled Acti	vity (UDA)
Month	2018	2019
April	240	169
May	643	329
June	1,173	712
July	1,721	1,358
August	2,235	2,191
September	2,851	2,743
October	3,493	3,496
November	3,940	4,445
December	4,387	5,004
January	5,122	5,595
February	5,769	6,285
March	6,288	6,990
April	7,160	7,410
May	7,662	7,602
June	7,662	7,602

	Quantity	Base Number	Contract	AT	Region	England
% of FP17s for the same patient ID Re-attending within 3 months - Children	137	1,294	10.6%	10.2%	12.3%	11.8%
% of FP17s for the same patient ID Re-attending within 3 months - Adults	438	2,154	20.3%	13.9%	15.9%	15.7%
% of FP17s for the same patient ID Re-attending between 3 & 9 months - Children	687	1,294	53.1%	61.4%	60.2%	58.9%
% of FP17s for the same patient ID Re-attending between 3 & 9 months - Adults	1,037	2,154	48.1%	54.9%	53.0%	50.8%
% of FP17s for Band 1 Urgent Courses	177	3,191	5.5%	8.3%	9.1%	9.1%
% of FP17s Relating to Free Repair or Replacements	124	3,191	3.9%	0.9%	1.0%	0.8%
% of FP17s Relating to Continuations	9	3,191	0.3%	0.9%	1.0%	0.9%
% of Patients satisfied with the dentistry they have received	0	0	N/A	92.1%	93.2%	92.5%
% of Patients satisfied with the time they had to wait for an appointment	0	0	N/A	86.9%	88.1%	87.0%

^{*} This is based on patients treated on this contract for their most recent course of treatment.

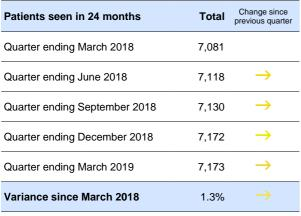


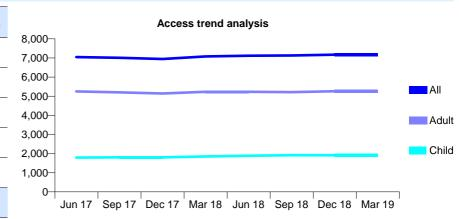
Q52 - Vital Signs At a Glance Contract Report for 575208/0002 - Year end March 2019

Name or company name	MRS JC O'SULLIVAN
Contract type name	GDS Contract
Purpose of contract	General
Contract start date	01/04/2008
Contract and date	

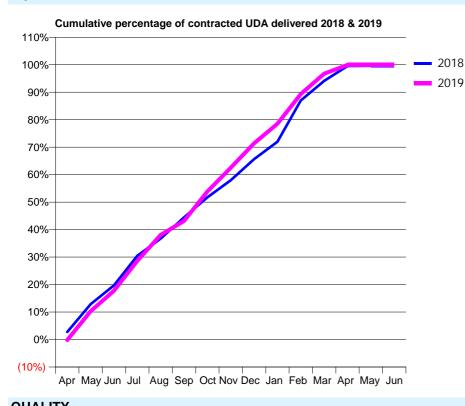
18/19 Contracted general activity (UDA)	18,414
Carry forward general activity (UDA)	72
18/19 Contracted orthodontic activity (UOA)	0
Carry forward orthodontic activity (UOA)	0
Baseline contract value	£670,203.40

ACCESS*





ACTIVITY



	Adjusted Scheduled Acti	vity (UDA)
Month	2018	2019
April	508	-37
May	2,368	1,897
June	3,629	3,270
July	5,610	5,276
August	6,765	7,011
September	8,178	7,947
October	9,526	9,918
November	10,675	11,508
December	12,083	13,149
January	13,249	14,459
February	16,020	16,451
March	17,329	17,811
April	18,329	18,401
Мау	18,342	18,403
June	18,342	18,403
,		

QUALITY						
	Quantity	Base Number	Contract	AT	Region	England
% of FP17s for the same patient ID Re-attending within 3 months - Children	202	3,215	6.3%	10.2%	12.3%	11.8%
% of FP17s for the same patient ID Re-attending within 3 months - Adults	1,503	8,918	16.9%	13.9%	15.9%	15.7%
% of FP17s for the same patient ID Re-attending between 3 & 9 months - Children	2,172	3,215	67.6%	61.4%	60.2%	58.9%
% of FP17s for the same patient ID Re-attending between 3 & 9 months - Adults	5,683	8,918	63.7%	54.9%	53.0%	50.8%
% of FP17s for Band 1 Urgent Courses	791	10,929	7.2%	8.3%	9.1%	9.1%
% of FP17s Relating to Free Repair or Replacements	117	10,929	1.1%	0.9%	1.0%	0.8%
% of FP17s Relating to Continuations	277	10,929	2.5%	0.9%	1.0%	0.9%
% of Patients satisfied with the dentistry they have received	3	3	N/A	92.1%	93.2%	92.5%
% of Patients satisfied with the time they had to wait for an appointment	1	3	N/A	86.9%	88.1%	87.0%

^{*} This is based on patients treated on this contract for their most recent course of treatment.

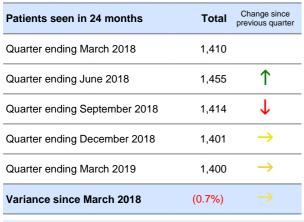


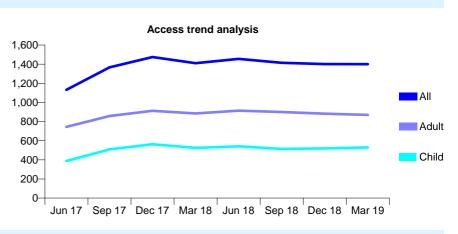
Q52 - Vital Signs At a Glance Contract Report for 623520/0001 - Year end March 2019

Name or company name	N Kaushal, D Kaushal & GS Chana
Contract type name	GDS Contract
Purpose of contract	General
Contract start date	01/04/2006
Contract end date	

18/19 Contracted general activity (UDA)	4,347
Carry forward general activity (UDA)	-53
18/19 Contracted orthodontic activity (UOA)	0
Carry forward orthodontic activity (UOA)	0
Baseline contract value	£125,836.45

ACCESS*

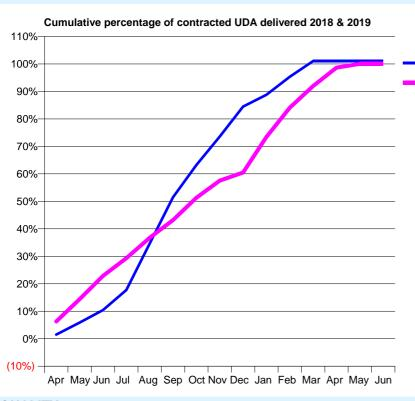




2018

2019

ACTIVITY



Adjusted Scheduled Activity (UDA)				
Month	2018	2019		
April	78	273		
May	300	626		
June	535	993		
July	909	1,273		
August	1,777	1,597		
September	2,640	1,878		
October	3,241	2,229		
November	3,773	2,501		
December	4,331	2,629		
January	4,552	3,193		
February	4,889	3,655		
March	5,181	3,997		
April	5,181	4,288		
May	5,181	4,348		
June	5,181	4,348		

	Quantity	Base Number	Contract	AT	Region	England
% of FP17s for the same patient ID Re-attending within 3 months - Children	11	485	2.3%	10.2%	12.3%	11.8%
% of FP17s for the same patient ID Re-attending within 3 months - Adults	31	616	5.0%	13.9%	15.9%	15.7%
% of FP17s for the same patient ID Re-attending between 3 & 9 months - Children	109	485	22.5%	61.4%	60.2%	58.9%
% of FP17s for the same patient ID Re-attending between 3 & 9 months - Adults	164	616	26.6%	54.9%	53.0%	50.8%
% of FP17s for Band 1 Urgent Courses	6	1,176	0.5%	8.3%	9.1%	9.1%
% of FP17s Relating to Free Repair or Replacements	0	1,176	0.0%	0.9%	1.0%	0.8%
% of FP17s Relating to Continuations	0	1,176	0.0%	0.9%	1.0%	0.9%
% of Patients satisfied with the dentistry they have received	0	0	N/A	92.1%	93.2%	92.5%
% of Patients satisfied with the time they had to wait for an appointment	0	0	N/A	86.9%	88.1%	87.0%

^{*} This is based on patients treated on this contract for their most recent course of treatment.



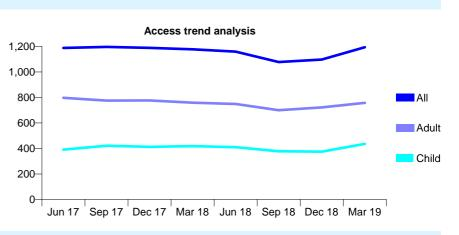
Q52 - Vital Signs At a Glance Contract Report for 623520/0002 - Year end March 2019

Name or company name	MR GS CHANA
Contract type name	GDS Contract
Purpose of contract	General
Contract start date	01/04/2006
Contract end date	

18/19 Contracted general activity (UDA)	4,150
Carry forward general activity (UDA)	-70
18/19 Contracted orthodontic activity (UOA)	0
Carry forward orthodontic activity (UOA)	0
Baseline contract value	£126,613.64

ACCESS*

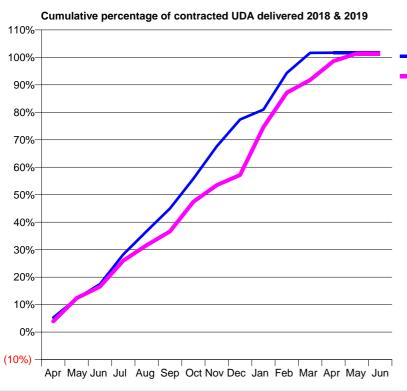
Patients seen in 24 months	Total	Change since previous quarter
Quarter ending March 2018	1,177	
Quarter ending June 2018	1,159	1
Quarter ending September 2018	1,078	1
Quarter ending December 2018	1,097	\rightarrow
Quarter ending March 2019	1,194	1
Variance since March 2018	1.4%	\rightarrow



2018

2019

ACTIVITY



	Adjusted Scheduled Activi	ty (UDA)
Month	2018	2019
April	219	163
May	507	513
June	725	687
July	1,174	1,080
August	1,525	1,314
September	1,868	1,521
October	2,318	1,969
November	2,805	2,219
December	3,210	2,373
January	3,360	3,096
February	3,914	3,617
March	4,217	3,807
April	4,220	4,092
May	4,220	4,208
June	4,220	4,208

QUALITY

	Quantity	Base Number	Contract	AT	Region	England
% of FP17s for the same patient ID Re-attending within 3 months - Children	12	342	3.5%	10.2%	12.3%	11.8%
% of FP17s for the same patient ID Re-attending within 3 months - Adults	37	563	6.6%	13.9%	15.9%	15.7%
% of FP17s for the same patient ID Re-attending between 3 & 9 months - Children	59	342	17.3%	61.4%	60.2%	58.9%
% of FP17s for the same patient ID Re-attending between 3 & 9 months - Adults	105	563	18.7%	54.9%	53.0%	50.8%
% of FP17s for Band 1 Urgent Courses	4	998	0.4%	8.3%	9.1%	9.1%
% of FP17s Relating to Free Repair or Replacements	0	998	0.0%	0.9%	1.0%	0.8%
% of FP17s Relating to Continuations	0	998	0.0%	0.9%	1.0%	0.9%
% of Patients satisfied with the dentistry they have received	0	1	N/A	92.1%	93.2%	92.5%
% of Patients satisfied with the time they had to wait for an appointment	1	1	N/A	86.9%	88.1%	87.0%

^{*} This is based on patients treated on this contract for their most recent course of treatment.



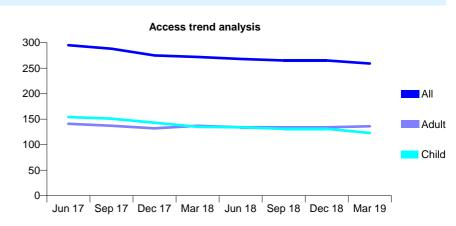
Q52 - Vital Signs At a Glance Contract Report for 631191/0001 - Year end March 2019

Name or company name	MRS MJ MILLINGTON-SMITH	
Contract type name	GDS Contract	
Purpose of contract	General	
Contract start date	01/04/2006	
Contract end date		

18/19 Contracted general activity (UDA)	850
Carry forward general activity (UDA)	0
18/19 Contracted orthodontic activity (UOA)	0
Carry forward orthodontic activity (UOA)	0
Baseline contract value	£26,958.98

ACCESS*

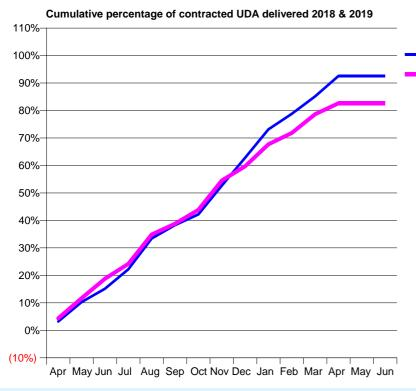
Patients seen in 24 months	Total	Change since previous quarter
Quarter ending March 2018	272	
Quarter ending June 2018	268	1
Quarter ending September 2018	265	1
Quarter ending December 2018	265	\rightarrow
Quarter ending March 2019	259	1
Variance since March 2018	(4.8%)	Ţ



2018

2019

ACTIVITY



	Adjusted Scheduled Activit	y (UDA)
Month	2018	2019
April	27	37
May	88	100
June	129	160
July	189	206
August	284	297
September	325	330
October	359	373
November	448	463
December	534	507
January	622	575
February	670	610
March	724	668
April	787	702
May	787	702
June	787	702

	Quantity	Base Number	Contract	AT	Region	England
% of FP17s for the same patient ID Re-attending within 3 months - Children	13	241	5.4%	10.2%	12.3%	11.8%
% of FP17s for the same patient ID Re-attending within 3 months - Adults	32	205	15.6%	13.9%	15.9%	15.7%
% of FP17s for the same patient ID Re-attending between 3 & 9 months - Children	180	241	74.7%	61.4%	60.2%	58.9%
% of FP17s for the same patient ID Re-attending between 3 & 9 months - Adults	139	205	67.8%	54.9%	53.0%	50.8%
% of FP17s for Band 1 Urgent Courses	7	429	1.6%	8.3%	9.1%	9.1%
% of FP17s Relating to Free Repair or Replacements	0	429	0.0%	0.9%	1.0%	0.8%
% of FP17s Relating to Continuations	3	429	0.7%	0.9%	1.0%	0.9%
% of Patients satisfied with the dentistry they have received	0	0	N/A	92.1%	93.2%	92.5%
% of Patients satisfied with the time they had to wait for an appointment	0	0	N/A	86.9%	88.1%	87.0%

^{*} This is based on patients treated on this contract for their most recent course of treatment.

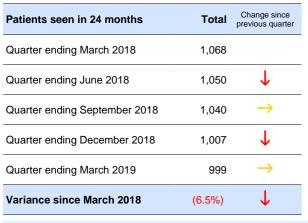


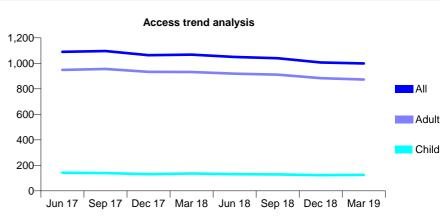
Q52 - Vital Signs At a Glance Contract Report for 631507/0001 - Year end March 2019

Name or company name	MR JC RAYNER
Contract type name	GDS Contract
Purpose of contract	General
Contract start date	01/04/2006
Contract end date	

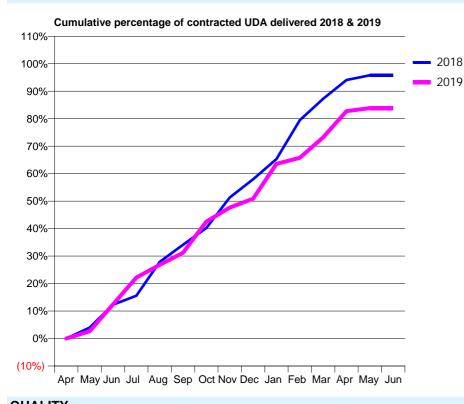
18/19 Contracted general activity (UDA)	2,718
Carry forward general activity (UDA)	0
18/19 Contracted orthodontic activity (UOA)	0
Carry forward orthodontic activity (UOA)	0
Baseline contract value	£55,159.82

ACCESS*





ACTIVITY



	Adjusted Scheduled Activ	vity (UDA)
Month	2018	2019
April	0	0
May	108	72
June	335	337
July	423	603
August	758	728
September	928	848
October	1,094	1,157
November	1,396	1,295
December	1,575	1,383
January	1,775	1,728
February	2,160	1,788
March	2,371	1,990
April	2,557	2,249
May	2,604	2,279
June	2,604	2,279

QUALITY						
	Quantity	Base Number	Contract	AT	Region	England
% of FP17s for the same patient ID Re-attending within 3 months - Children	17	159	10.7%	10.2%	12.3%	11.8%
% of FP17s for the same patient ID Re-attending within 3 months - Adults	135	999	13.5%	13.9%	15.9%	15.7%
% of FP17s for the same patient ID Re-attending between 3 & 9 months - Children	80	159	50.3%	61.4%	60.2%	58.9%
% of FP17s for the same patient ID Re-attending between 3 & 9 months - Adults	378	999	37.8%	54.9%	53.0%	50.8%
% of FP17s for Band 1 Urgent Courses	120	1,198	10.0%	8.3%	9.1%	9.1%
% of FP17s Relating to Free Repair or Replacements	3	1,198	0.3%	0.9%	1.0%	0.8%
% of FP17s Relating to Continuations	15	1,198	1.3%	0.9%	1.0%	0.9%
% of Patients satisfied with the dentistry they have received	1	1	N/A	92.1%	93.2%	92.5%
% of Patients satisfied with the time they had to wait for an appointment	1	1	N/A	86.9%	88.1%	87.0%

^{*} This is based on patients treated on this contract for their most recent course of treatment.

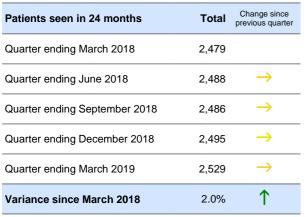


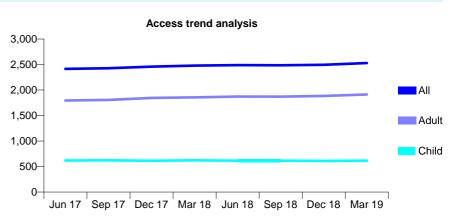
Q52 - Vital Signs At a Glance Contract Report for 632643/0001 - Year end March 2019

Name or company name	MR PA BRIDGE
Contract type name	GDS Contract
Purpose of contract	General
Contract start date	01/04/2006
Contract end date	

18/19 Contracted general activity (UDA)	9,046
Carry forward general activity (UDA)	-33
18/19 Contracted orthodontic activity (UOA)	0
Carry forward orthodontic activity (UOA)	0
Baseline contract value	£239,291.52

ACCESS*

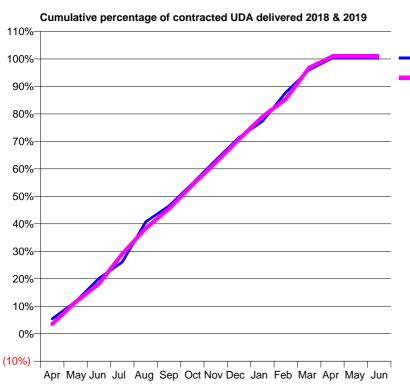




2018

2019

ACTIVITY



	Adjusted Scheduled Activ	ity (UDA)
Month	2018	2019
April	493	321
May	1,060	1,047
June	1,823	1,646
July	2,360	2,626
August	3,685	3,470
September	4,205	4,113
October	4,943	4,895
November	5,715	5,635
December	6,464	6,403
January	6,993	7,144
February	7,944	7,729
March	8,682	8,756
April	9,080	9,130
May	9,079	9,130
June	9,079	9,130

QUALITY

	Quantity	Base Number	Contract	AT	Region	England
% of FP17s for the same patient ID Re-attending within 3 months - Children	80	1,031	7.8%	10.2%	12.3%	11.8%
% of FP17s for the same patient ID Re-attending within 3 months - Adults	562	3,426	16.4%	13.9%	15.9%	15.7%
% of FP17s for the same patient ID Re-attending between 3 & 9 months - Children	739	1,031	71.7%	61.4%	60.2%	58.9%
% of FP17s for the same patient ID Re-attending between 3 & 9 months - Adults	2,369	3,426	69.1%	54.9%	53.0%	50.8%
% of FP17s for Band 1 Urgent Courses	334	4,463	7.5%	8.3%	9.1%	9.1%
% of FP17s Relating to Free Repair or Replacements	26	4,463	0.6%	0.9%	1.0%	0.8%
% of FP17s Relating to Continuations	50	4,463	1.1%	0.9%	1.0%	0.9%
% of Patients satisfied with the dentistry they have received	4	4	N/A	92.1%	93.2%	92.5%
% of Patients satisfied with the time they had to wait for an appointment	4	4	N/A	86.9%	88.1%	87.0%

^{*} This is based on patients treated on this contract for their most recent course of treatment.

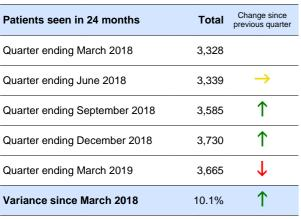


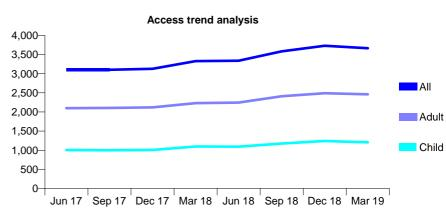
Q52 - Vital Signs At a Glance Contract Report for 643637/0001 - Year end March 2019

Name or company name	MR A VANIA
Contract type name	GDS Contract
Purpose of contract	General
Contract start date	01/04/2006
Contract end date	

18/19 Contracted general activity (UDA)	11,017
Carry forward general activity (UDA)	289
18/19 Contracted orthodontic activity (UOA)	0
Carry forward orthodontic activity (UOA)	0
Baseline contract value	£347,523.12

ACCESS*

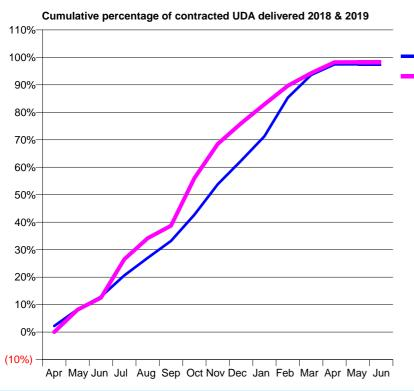




2018

2019

ACTIVITY



Adjusted Scheduled Activity (UD			
Month	2018	2019	
April	250	7	
May	934	900	
June	1,453	1,379	
July	2,326	2,920	
August	3,047	3,765	
September	3,741	4,266	
October	4,817	6,171	
November	6,067	7,544	
December	7,033	8,370	
January	8,035	9,133	
February	9,618	9,877	
March	10,550	10,383	
April	10,983	10,821	
May	10,984	10,823	
June	10,984	10,823	

QUALITY

QO/LETT 1						
	Quantity	Base Number	Contract	AT	Region	England
% of FP17s for the same patient ID Re-attending within 3 months - Children	394	2,644	14.9%	10.2%	12.3%	11.8%
% of FP17s for the same patient ID Re-attending within 3 months - Adults	711	3,789	18.8%	13.9%	15.9%	15.7%
% of FP17s for the same patient ID Re-attending between 3 & 9 months - Children	1,788	2,644	67.6%	61.4%	60.2%	58.9%
% of FP17s for the same patient ID Re-attending between 3 & 9 months - Adults	2,172	3,789	57.3%	54.9%	53.0%	50.8%
% of FP17s for Band 1 Urgent Courses	789	6,447	12.2%	8.3%	9.1%	9.1%
% of FP17s Relating to Free Repair or Replacements	33	6,447	0.5%	0.9%	1.0%	0.8%
% of FP17s Relating to Continuations	31	6,447	0.5%	0.9%	1.0%	0.9%
% of Patients satisfied with the dentistry they have received	2	3	N/A	92.1%	93.2%	92.5%
% of Patients satisfied with the time they had to wait for an appointment	3	3	N/A	86.9%	88.1%	87.0%

^{*} This is based on patients treated on this contract for their most recent course of treatment.



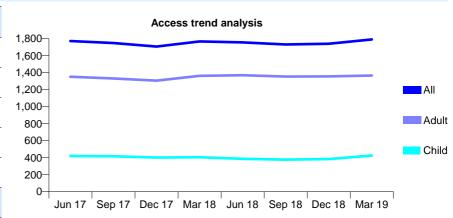
Q52 - Vital Signs At a Glance Contract Report for 650889/0001 - Year end March 2019

Name or company name	MR SO ODAI
Contract type name	GDS Contract
Purpose of contract	General
Contract start date	01/04/2006
Contract end date	

18/19 Contracted general activity (UDA)	4,288
Carry forward general activity (UDA)	751
18/19 Contracted orthodontic activity (UOA)	0
Carry forward orthodontic activity (UOA)	0
Baseline contract value	£117,227.39

ACCESS*

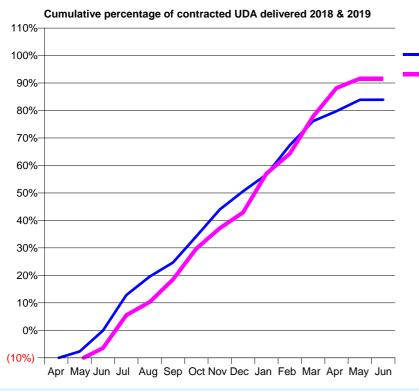
Patients seen in 24 months	Total	Change since previous quarter
Quarter ending March 2018	1,767	
Quarter ending June 2018	1,756	\rightarrow
Quarter ending September 2018	1,731	1
Quarter ending December 2018	1,740	\rightarrow
Quarter ending March 2019	1,791	1
Variance since March 2018	1.4%	\rightarrow



2018

2019

ACTIVITY



Month	2018	2019
April	-481	-751
May	-361	-461
June	-6	-279
July	599	237
August	914	442
September	1,154	793
October	1,599	1,275
November	2,054	1,593
December	2,365	1,840
January	2,648	2,446
February	3,148	2,757
March	3,557	3,338
April	3,726	3,780
May	3,919	3,929
June	3,921	3,929

	Quantity	Base Number	Contract	AT	Region	England
% of FP17s for the same patient ID Re-attending within 3 months - Children	61	570	10.7%	10.2%	12.3%	11.8%
% of FP17s for the same patient ID Re-attending within 3 months - Adults	337	1,883	17.9%	13.9%	15.9%	15.7%
% of FP17s for the same patient ID Re-attending between 3 & 9 months - Children	254	570	44.6%	61.4%	60.2%	58.9%
% of FP17s for the same patient ID Re-attending between 3 & 9 months - Adults	986	1,883	52.4%	54.9%	53.0%	50.8%
% of FP17s for Band 1 Urgent Courses	223	2,506	8.9%	8.3%	9.1%	9.1%
% of FP17s Relating to Free Repair or Replacements	14	2,506	0.6%	0.9%	1.0%	0.8%
% of FP17s Relating to Continuations	36	2,506	1.4%	0.9%	1.0%	0.9%
% of Patients satisfied with the dentistry they have received	0	0	N/A	92.1%	93.2%	92.5%
% of Patients satisfied with the time they had to wait for an appointment	0	0	N/A	86.9%	88.1%	87.0%

^{*} This is based on patients treated on this contract for their most recent course of treatment.

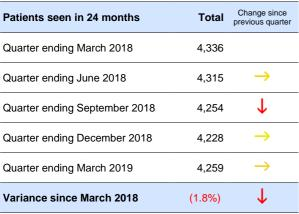


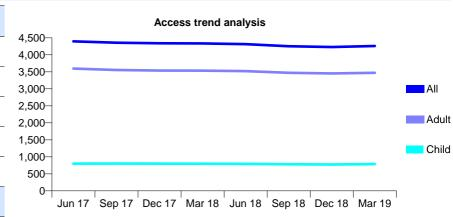
Q52 - Vital Signs At a Glance Contract Report for 650986/0001 - Year end March 2019

Name or company name	MISS JE COTTERILL
Contract type name	GDS Contract
Purpose of contract	General
Contract start date	01/04/2006
Contract end date	

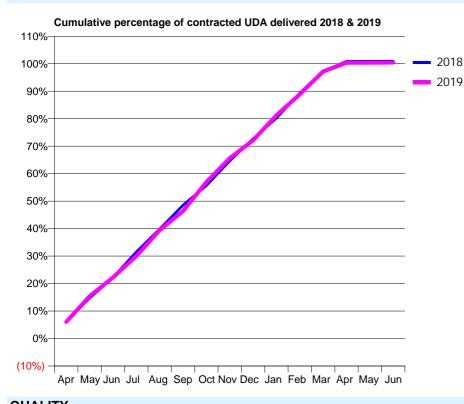
18/19 Contracted general activity (UDA)	12,927
Carry forward general activity (UDA)	-119
18/19 Contracted orthodontic activity (UOA)	0
Carry forward orthodontic activity (UOA)	0
Baseline contract value	£323,447.85

ACCESS*





ACTIVITY



	Adjusted Scheduled Act	ivity (UDA)
Month	2018	2019
April	791	784
May	1,901	1,990
June	2,866	2,872
July	4,072	3,874
August	5,152	5,097
September	6,269	5,992
October	7,197	7,359
November	8,358	8,484
December	9,395	9,318
January	10,369	10,501
February	11,545	11,488
March	12,574	12,563
April	13,036	12,969
Мау	13,043	12,976
June	13,046	12,982

QUALITY						
	Quantity	Base Number	Contract	AT	Region	England
% of FP17s for the same patient ID Re-attending within 3 months - Children	107	1,432	7.5%	10.2%	12.3%	11.8%
% of FP17s for the same patient ID Re-attending within 3 months - Adults	887	6,116	14.5%	13.9%	15.9%	15.7%
% of FP17s for the same patient ID Re-attending between 3 & 9 months - Children	1,054	1,432	73.6%	61.4%	60.2%	58.9%
% of FP17s for the same patient ID Re-attending between 3 & 9 months - Adults	4,294	6,116	70.2%	54.9%	53.0%	50.8%
% of FP17s for Band 1 Urgent Courses	490	7,580	6.5%	8.3%	9.1%	9.1%
% of FP17s Relating to Free Repair or Replacements	111	7,580	1.5%	0.9%	1.0%	0.8%
% of FP17s Relating to Continuations	65	7,580	0.9%	0.9%	1.0%	0.9%
% of Patients satisfied with the dentistry they have received	4	4	N/A	92.1%	93.2%	92.5%
% of Patients satisfied with the time they had to wait for an appointment	4	4	N/A	86.9%	88.1%	87.0%

^{*} This is based on patients treated on this contract for their most recent course of treatment.



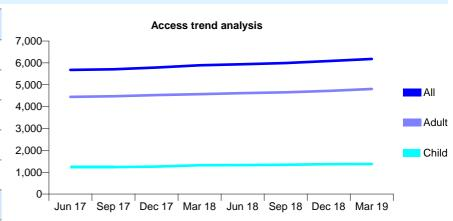
Q52 - Vital Signs At a Glance Contract Report for 658049/0001 - Year end March 2019

Name or company name	MISS KM HAYES-SINCLAIR
Contract type name	GDS Contract
Purpose of contract	General
Contract start date	01/12/2010
Contract end date	

18/19 Contracted general activity (UDA)	16,775
Carry forward general activity (UDA)	423
18/19 Contracted orthodontic activity (UOA)	0
Carry forward orthodontic activity (UOA)	0
Baseline contract value	£534,887.57

ACCESS*

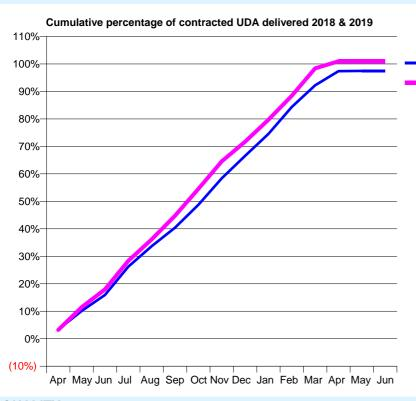




2018

2019

ACTIVITY



	Adjusted Scheduled Activ	ity (UDA)
Month	2018	2019
April	558	533
May	1,695	1,922
June	2,669	3,009
July	4,399	4,756
August	5,649	6,062
September	6,781	7,509
October	8,178	9,150
November	9,794	10,831
December	11,159	12,024
January	12,503	13,372
February	14,154	14,831
March	15,470	16,504
April	16,334	16,935
May	16,352	16,936
June	16,352	16,936

QUALITY

	Quantity	Base Number	Contract	AT	Region	England
% of FP17s for the same patient ID Re-attending within 3 months - Children	249	2,368	10.5%	10.2%	12.3%	11.8%
% of FP17s for the same patient ID Re-attending within 3 months - Adults	1,027	5,980	17.2%	13.9%	15.9%	15.7%
% of FP17s for the same patient ID Re-attending between 3 & 9 months - Children	1,599	2,368	67.5%	61.4%	60.2%	58.9%
% of FP17s for the same patient ID Re-attending between 3 & 9 months - Adults	1,484	5,980	24.8%	54.9%	53.0%	50.8%
% of FP17s for Band 1 Urgent Courses	456	8,149	5.6%	8.3%	9.1%	9.1%
% of FP17s Relating to Free Repair or Replacements	77	8,149	0.9%	0.9%	1.0%	0.8%
% of FP17s Relating to Continuations	316	8,149	3.9%	0.9%	1.0%	0.9%
% of Patients satisfied with the dentistry they have received	4	4	N/A	92.1%	93.2%	92.5%
% of Patients satisfied with the time they had to wait for an appointment	4	4	N/A	86.9%	88.1%	87.0%

^{*} This is based on patients treated on this contract for their most recent course of treatment.



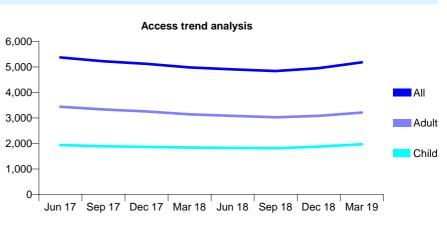
Q52 - Vital Signs At a Glance Contract Report for 658308/0002 - Year end March 2019

Name or company name	Perfect Smile Clinic (UK) ltd
Contract type name	GDS Contract
Purpose of contract	General
Contract start date	01/11/2009
Contract end date	

18/19 Contracted general activity (UDA)	15,500
Carry forward general activity (UDA)	0
18/19 Contracted orthodontic activity (UOA)	0
Carry forward orthodontic activity (UOA)	0
Baseline contract value	£394,389.96

ACCESS*

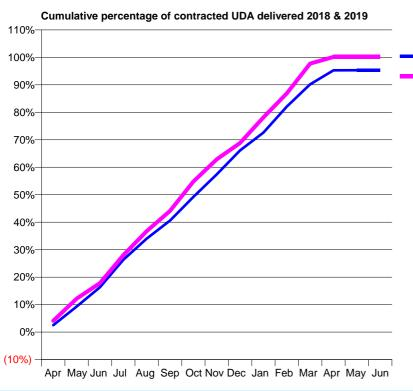




2018

2019

ACTIVITY



	Adjusted Scheduled Activity (UD			
Month	2018	2019		
April	392	637		
May	1,443	1,890		
June	2,531	2,765		
July	4,081	4,343		
August	5,277	5,692		
September	6,292	6,836		
October	7,625	8,491		
November	8,897	9,749		
December	10,247	10,668		
January	11,257	12,113		
February	12,724	13,468		
March	13,976	15,145		
April	14,766	15,522		
May	14,771	15,521		
June	14,773	15,522		

	Quantity	Base Number	Contract	AT	Region	England
% of FP17s for the same patient ID Re-attending within 3 months - Children	346	3,615	9.6%	10.2%	12.3%	11.8%
% of FP17s for the same patient ID Re-attending within 3 months - Adults	861	5,296	16.3%	13.9%	15.9%	15.7%
% of FP17s for the same patient ID Re-attending between 3 & 9 months - Children	2,381	3,615	65.9%	61.4%	60.2%	58.9%
% of FP17s for the same patient ID Re-attending between 3 & 9 months - Adults	3,096	5,296	58.5%	54.9%	53.0%	50.8%
% of FP17s for Band 1 Urgent Courses	598	8,552	7.0%	8.3%	9.1%	9.1%
% of FP17s Relating to Free Repair or Replacements	83	8,552	1.0%	0.9%	1.0%	0.8%
% of FP17s Relating to Continuations	63	8,552	0.7%	0.9%	1.0%	0.9%
% of Patients satisfied with the dentistry they have received	1	1	N/A	92.1%	93.2%	92.5%
% of Patients satisfied with the time they had to wait for an appointment	1	1	N/A	86.9%	88.1%	87.0%

^{*} This is based on patients treated on this contract for their most recent course of treatment.

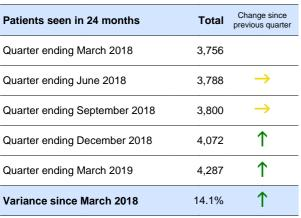


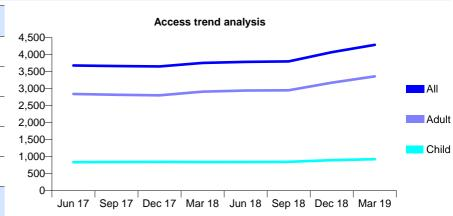
Q52 - Vital Signs At a Glance Contract Report for 659878/0001 - Year end March 2019

Name or company name	MR JE COOPER
Contract type name	GDS Contract
Purpose of contract	General
Contract start date	01/04/2006
Contract end date	

18/19 Contracted general activity (UDA)	15,984
Carry forward general activity (UDA)	0
18/19 Contracted orthodontic activity (UOA)	0
Carry forward orthodontic activity (UOA)	0
Baseline contract value	£404,754.01

ACCESS*

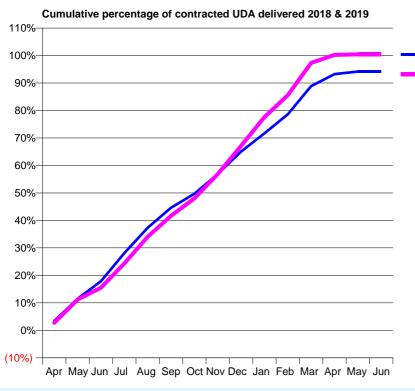




2018

2019

ACTIVITY



	Adjusted Scheduled Activity (UDA)				
Month	2018	2019			
April	547	438			
May	1,836	1,792			
June	2,858	2,480			
July	4,488	3,889			
August	5,968	5,445			
September	7,133	6,658			
October	7,942	7,674			
November	9,091	9,091			
December	10,397	10,727			
January	11,458	12,402			
February	12,564	13,678			
March	14,206	15,553			
April	14,902	16,022			
May	15,052	16,052			
June	15,052	16,052			

	Quantity	Base Number	Contract	AT	Region	England
% of FP17s for the same patient ID Re-attending within 3 months - Children	82	1,467	5.6%	10.2%	12.3%	11.8%
% of FP17s for the same patient ID Re-attending within 3 months - Adults	605	5,291	11.4%	13.9%	15.9%	15.7%
% of FP17s for the same patient ID Re-attending between 3 & 9 months - Children	978	1,467	66.7%	61.4%	60.2%	58.9%
% of FP17s for the same patient ID Re-attending between 3 & 9 months - Adults	3,284	5,291	62.1%	54.9%	53.0%	50.8%
% of FP17s for Band 1 Urgent Courses	291	6,699	4.3%	8.3%	9.1%	9.1%
% of FP17s Relating to Free Repair or Replacements	55	6,699	0.8%	0.9%	1.0%	0.8%
% of FP17s Relating to Continuations	19	6,699	0.3%	0.9%	1.0%	0.9%
% of Patients satisfied with the dentistry they have received	0	0	N/A	92.1%	93.2%	92.5%
% of Patients satisfied with the time they had to wait for an appointment	0	0	N/A	86.9%	88.1%	87.0%

^{*} This is based on patients treated on this contract for their most recent course of treatment.

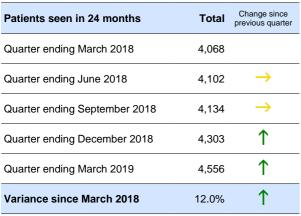


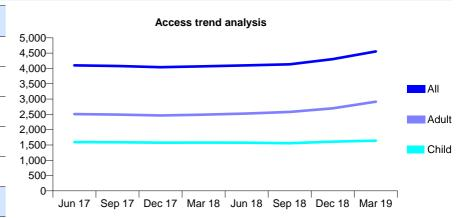
Q52 - Vital Signs At a Glance Contract Report for 673714/0001 - Year end March 2019

Name or company name	Majid, Elia & O'Donovan
Contract type name	GDS Contract
Purpose of contract	General
Contract start date	01/11/2007
Contract end date	

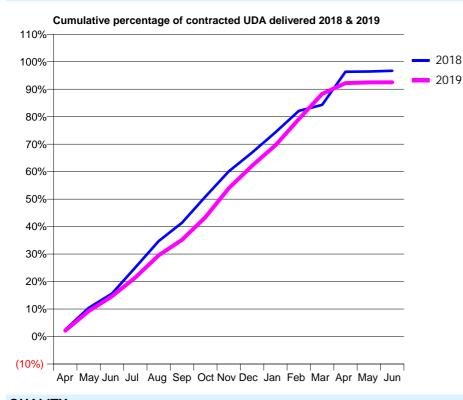
18/19 Contracted general activity (UDA)	13,607
Carry forward general activity (UDA)	0
18/19 Contracted orthodontic activity (UOA)	0
Carry forward orthodontic activity (UOA)	0
Baseline contract value	£391,547.41

ACCESS*





ACTIVITY



	Adjusted Scheduled Activ	ity (UDA)
Month	2018	2019
April	293	292
May	1,227	1,253
June	1,841	1,992
July	2,963	2,924
August	4,094	4,022
September	4,882	4,790
October	5,999	5,904
November	7,083	7,343
December	7,891	8,453
January	8,757	9,467
February	9,680	10,766
March	9,938	12,016
April	11,357	12,550
May	11,368	12,584
June	11,397	12,585

QUALITY						
	Quantity	Base Number	Contract	AT	Region	England
% of FP17s for the same patient ID Re-attending within 3 months - Children	141	2,464	5.7%	10.2%	12.3%	11.8%
% of FP17s for the same patient ID Re-attending within 3 months - Adults	427	4,062	10.5%	13.9%	15.9%	15.7%
% of FP17s for the same patient ID Re-attending between 3 & 9 months - Children	1,294	2,464	52.5%	61.4%	60.2%	58.9%
% of FP17s for the same patient ID Re-attending between 3 & 9 months - Adults	2,113	4,062	52.0%	54.9%	53.0%	50.8%
% of FP17s for Band 1 Urgent Courses	283	5,948	4.8%	8.3%	9.1%	9.1%
% of FP17s Relating to Free Repair or Replacements	2	5,948	0.0%	0.9%	1.0%	0.8%
% of FP17s Relating to Continuations	92	5,948	1.5%	0.9%	1.0%	0.9%
% of Patients satisfied with the dentistry they have received	1	1	N/A	92.1%	93.2%	92.5%
% of Patients satisfied with the time they had to wait for an appointment	1	1	N/A	86.9%	88.1%	87.0%

^{*} This is based on patients treated on this contract for their most recent course of treatment.



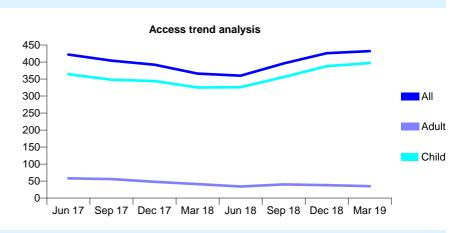
Q52 - Vital Signs At a Glance Contract Report for 673854/0001 - Year end March 2019

Name or company name	MR MR PARROTT
Contract type name	GDS Contract
Purpose of contract	General
Contract start date	01/04/2006
Contract end date	

18/19 Contracted general activity (UDA)	734
Carry forward general activity (UDA)	-1
18/19 Contracted orthodontic activity (UOA)	0
Carry forward orthodontic activity (UOA)	0
Baseline contract value	£18,130.70

ACCESS*

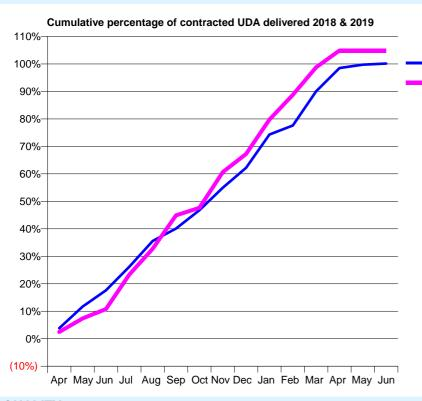
Patients seen in 24 months	Total	Change since previous quarter
Quarter ending March 2018	366	
Quarter ending June 2018	360	1
Quarter ending September 2018	396	1
Quarter ending December 2018	426	1
Quarter ending March 2019	432	\rightarrow
Variance since March 2018	18.0%	↑



2018

2019

ACTIVITY



	Adjusted Scheduled Activity (UDA)				
Month	2018	2019			
April	28	18			
May	86	54			
June	129	79			
July	192	171			
August	261	240			
September	294	329			
October	343	350			
November	403	445			
December	456	493			
January	545	585			
February	570	651			
March	661	725			
April	723	770			
May	732	770			
June	735	770			

QUALITY

	Quantity	Base Number	Contract	AT	Region	England
% of FP17s for the same patient ID Re-attending within 3 months - Children	32	619	5.2%	10.2%	12.3%	11.8%
% of FP17s for the same patient ID Re-attending within 3 months - Adults	0	16	0.0%	13.9%	15.9%	15.7%
% of FP17s for the same patient ID Re-attending between 3 & 9 months - Children	356	619	57.5%	61.4%	60.2%	58.9%
% of FP17s for the same patient ID Re-attending between 3 & 9 months - Adults	9	16	56.3%	54.9%	53.0%	50.8%
% of FP17s for Band 1 Urgent Courses	10	612	1.6%	8.3%	9.1%	9.1%
% of FP17s Relating to Free Repair or Replacements	0	612	0.0%	0.9%	1.0%	0.8%
% of FP17s Relating to Continuations	0	612	0.0%	0.9%	1.0%	0.9%
% of Patients satisfied with the dentistry they have received	0	0	N/A	92.1%	93.2%	92.5%
% of Patients satisfied with the time they had to wait for an appointment	0	0	N/A	86.9%	88.1%	87.0%

^{*} This is based on patients treated on this contract for their most recent course of treatment.

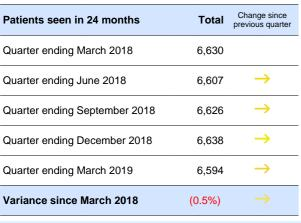


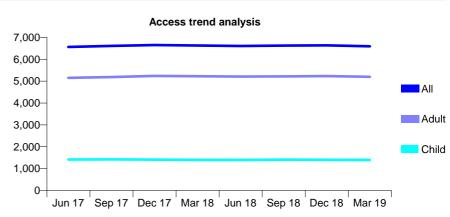
Q52 - Vital Signs At a Glance Contract Report for 674761/0001 - Year end March 2019

Name or company name	MR M YOUNAS
Contract type name	GDS Contract
Purpose of contract	General
Contract start date	01/09/2011
Contract end date	

18/19 Contracted general activity (UDA)	20,390
Carry forward general activity (UDA)	-4
18/19 Contracted orthodontic activity (UOA)	0
Carry forward orthodontic activity (UOA)	0
Baseline contract value	£599,420.97

ACCESS*

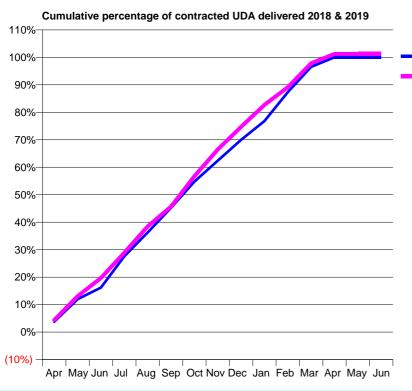




2018

2019

ACTIVITY



	Adjusted Scheduled Act	ivity (UDA)
Month	2018	2019
April	773	896
May	2,449	2,669
June	3,300	4,020
July	5,630	5,895
August	7,397	7,851
September	9,221	9,313
October	11,168	11,565
November	12,724	13,553
December	14,266	15,229
January	15,664	16,861
February	17,803	18,173
March	19,678	19,948
April	20,393	20,640
May	20,394	20,637
June	20,394	20,637

QUALITY

40.1E.1						
	Quantity	Base Number	Contract	AT	Region	England
% of FP17s for the same patient ID Re-attending within 3 months - Children	208	2,350	8.9%	10.2%	12.3%	11.8%
% of FP17s for the same patient ID Re-attending within 3 months - Adults	1,130	7,678	14.7%	13.9%	15.9%	15.7%
% of FP17s for the same patient ID Re-attending between 3 & 9 months - Children	1,601	2,350	68.1%	61.4%	60.2%	58.9%
% of FP17s for the same patient ID Re-attending between 3 & 9 months - Adults	4,747	7,678	61.8%	54.9%	53.0%	50.8%
% of FP17s for Band 1 Urgent Courses	575	10,078	5.7%	8.3%	9.1%	9.1%
% of FP17s Relating to Free Repair or Replacements	124	10,078	1.2%	0.9%	1.0%	0.8%
% of FP17s Relating to Continuations	164	10,078	1.6%	0.9%	1.0%	0.9%
% of Patients satisfied with the dentistry they have received	2	2	N/A	92.1%	93.2%	92.5%
% of Patients satisfied with the time they had to wait for an appointment	2	2	N/A	86.9%	88.1%	87.0%

^{*} This is based on patients treated on this contract for their most recent course of treatment.



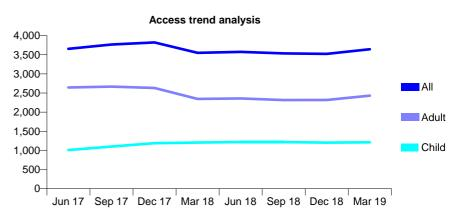
Q52 - Vital Signs At a Glance Contract Report for 676470/0002 - Year end March 2019

Name or company name	MR EA SARKER
Contract type name	GDS Contract
Purpose of contract	General
Contract start date	01/04/2006
Contract end date	

18/19 Contracted general activity (UDA)	9,500
Carry forward general activity (UDA)	-190
18/19 Contracted orthodontic activity (UOA)	0
Carry forward orthodontic activity (UOA)	0
Baseline contract value	£253,894.83

ACCESS*

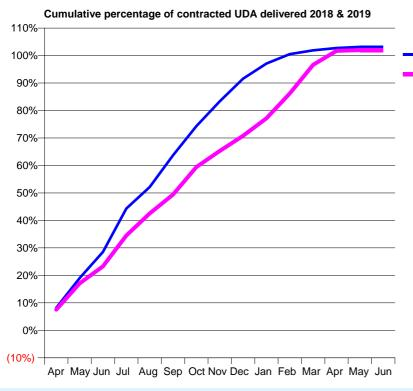
Patients seen in 24 months	Total	Change since previous quarter
Quarter ending March 2018	3,551	
Quarter ending June 2018	3,576	\rightarrow
Quarter ending September 2018	3,535	1
Quarter ending December 2018	3,523	\rightarrow
Quarter ending March 2019	3,643	1
Variance since March 2018	2.6%	1



2018

2019

ACTIVITY



Adjusted Scheduled Activity (UDA)			
Month	2018	2019	
April	781	716	
May	1,805	1,624	
June	2,711	2,212	
July	4,208	3,276	
August	4,954	4,039	
September	6,051	4,694	
October	7,061	5,645	
November	7,918	6,201	
December	8,699	6,724	
January	9,222	7,329	
February	9,550	8,190	
March	9,679	9,178	
April	9,759	9,664	
May	9,799	9,688	
June	9,799	9,688	

	Quantity	Base Number	Contract	AT	Region	England
% of FP17s for the same patient ID Re-attending within 3 months - Children	72	1,152	6.3%	10.2%	12.3%	11.8%
% of FP17s for the same patient ID Re-attending within 3 months - Adults	267	2,104	12.7%	13.9%	15.9%	15.7%
% of FP17s for the same patient ID Re-attending between 3 & 9 months - Children	349	1,152	30.3%	61.4%	60.2%	58.9%
% of FP17s for the same patient ID Re-attending between 3 & 9 months - Adults	451	2,104	21.4%	54.9%	53.0%	50.8%
% of FP17s for Band 1 Urgent Courses	132	3,400	3.9%	8.3%	9.1%	9.1%
% of FP17s Relating to Free Repair or Replacements	13	3,400	0.4%	0.9%	1.0%	0.8%
% of FP17s Relating to Continuations	26	3,400	0.8%	0.9%	1.0%	0.9%
% of Patients satisfied with the dentistry they have received	2	2	N/A	92.1%	93.2%	92.5%
% of Patients satisfied with the time they had to wait for an appointment	2	2	N/A	86.9%	88.1%	87.0%

^{*} This is based on patients treated on this contract for their most recent course of treatment.

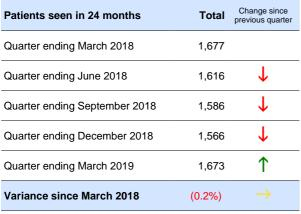


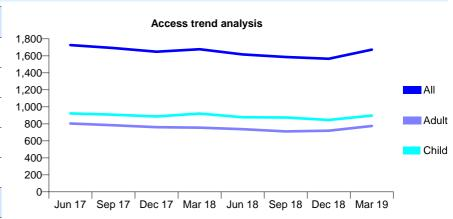
Q52 - Vital Signs At a Glance Contract Report for 676640/0002 - Year end March 2019

Name or company name	MR KS HAMID
Contract type name	GDS Contract
Purpose of contract	General
Contract start date	16/07/2014
Contract end date	

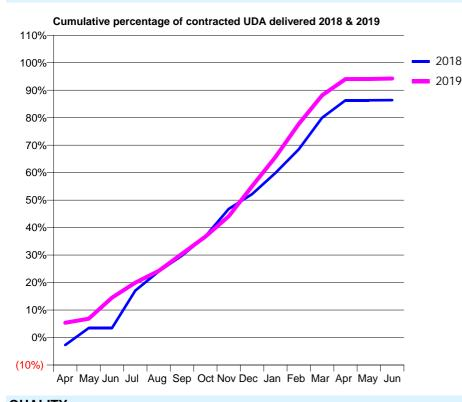
18/19 Contracted general activity (UDA)	6,500
Carry forward general activity (UDA)	0
18/19 Contracted orthodontic activity (UOA)	0
Carry forward orthodontic activity (UOA)	0
Baseline contract value	£151,268.22

ACCESS*





ACTIVITY



	Adjusted Scheduled Activ	ity (UDA)
Month	2018	2019
April	-177	350
May	223	444
June	223	943
July	1,110	1,297
August	1,562	1,576
September	1,938	1,982
October	2,394	2,385
November	3,043	2,869
December	3,390	3,578
January	3,893	4,270
February	4,453	5,054
March	5,198	5,728
April	5,612	6,114
May	5,612	6,115
June	5,614	6,127

QUALITY Quantity **Base Number** Contract ΑT Region **England** 10.2% % of FP17s for the same patient ID Re-attending within 3 months - Children 8.4% 12.3% 11.8% 108 1,288 % of FP17s for the same patient ID Re-attending within 3 months - Adults 295 1,172 25.2% 13.9% 15.9% 15.7% % of FP17s for the same patient ID Re-attending between 3 $\&\,9$ months - Children 645 1,288 50.1% 61.4% 60.2% 58.9% 1,172 53.0% % of FP17s for the same patient ID Re-attending between 3 & 9 months - Adults 518 44.2% 54.9% 50.8% % of FP17s for Band 1 Urgent Courses 185 2,401 7.7% 8.3% 9.1% 9.1% % of FP17s Relating to Free Repair or Replacements 2,401 1.7% 0.9% 0.8% 41 1.0% % of FP17s Relating to Continuations 86 2.401 3.6% 0.9% 1.0% 0.9% % of Patients satisfied with the dentistry they have received N/A 92.1% 93.2% 92.5% 0 % of Patients satisfied with the time they had to wait for an appointment 0 N/A 86.9% 88.1% 87.0%

^{*} This is based on patients treated on this contract for their most recent course of treatment.

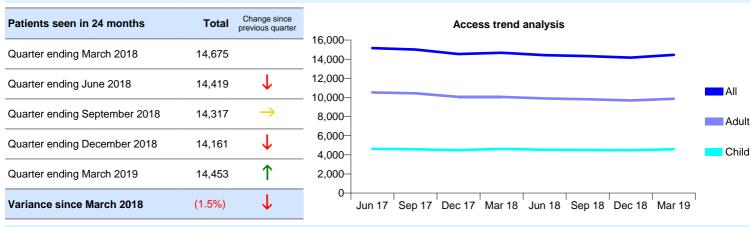


Q52 - Vital Signs At a Glance Contract Report for 680559/0001 - Year end March 2019

Name or company name	MR SS KHAN
Contract type name	PDS Contract
Purpose of contract	General
Contract start date	01/04/2006
Contract end date	31/03/2021

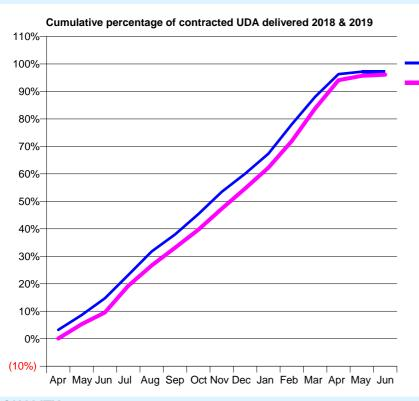
18/19 Contracted general activity (UDA)	55,890
Carry forward general activity (UDA)	1,576
18/19 Contracted orthodontic activity (UOA)	0
Carry forward orthodontic activity (UOA)	0
Baseline contract value	£1,488,336.43

ACCESS*



2018

ACTIVITY



Adjusted Scheduled Activity (UDA			
Month	2018	2019	
April	1,800	41	
May	4,811	2,969	
June	8,229	5,353	
July	12,979	10,765	
August	17,745	14,897	
September	21,200	18,513	
October	25,353	22,176	
November	29,875	26,441	
December	33,548	30,554	
January	37,647	34,793	
February	43,610	40,208	
March	49,194	46,825	
April	53,820	52,575	
May	54,292	53,465	
June	54,314	53,709	

QUALITY

407.						
	Quantity	Base Number	Contract	AT	Region	England
% of FP17s for the same patient ID Re-attending within 3 months - Children	601	7,105	8.5%	10.2%	12.3%	11.8%
% of FP17s for the same patient ID Re-attending within 3 months - Adults	2,399	14,333	16.7%	13.9%	15.9%	15.7%
% of FP17s for the same patient ID Re-attending between 3 & 9 months - Children	4,250	7,105	59.8%	61.4%	60.2%	58.9%
% of FP17s for the same patient ID Re-attending between 3 & 9 months - Adults	8,044	14,333	56.1%	54.9%	53.0%	50.8%
% of FP17s for Band 1 Urgent Courses	1,607	21,587	7.4%	8.3%	9.1%	9.1%
% of FP17s Relating to Free Repair or Replacements	238	21,587	1.1%	0.9%	1.0%	0.8%
% of FP17s Relating to Continuations	61	21,587	0.3%	0.9%	1.0%	0.9%
% of Patients satisfied with the dentistry they have received	7	7	N/A	92.1%	93.2%	92.5%
% of Patients satisfied with the time they had to wait for an appointment	6	7	N/A	86.9%	88.1%	87.0%

^{*} This is based on patients treated on this contract for their most recent course of treatment.



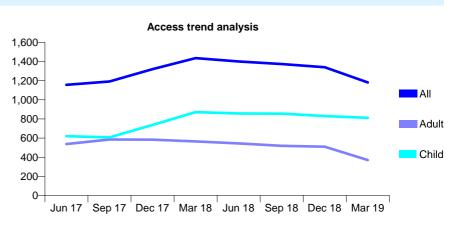
Q52 - Vital Signs At a Glance Contract Report for 693391/0001 - Year end March 2019

Name or company name	MR O FAROOQ
Contract type name	GDS Contract
Purpose of contract	General
Contract start date	01/01/2014
Contract end date	

18/19 Contracted general activity (UDA)	3,360
Carry forward general activity (UDA)	-83
18/19 Contracted orthodontic activity (UOA)	0
Carry forward orthodontic activity (UOA)	0
Baseline contract value	£97,823.10

ACCESS*

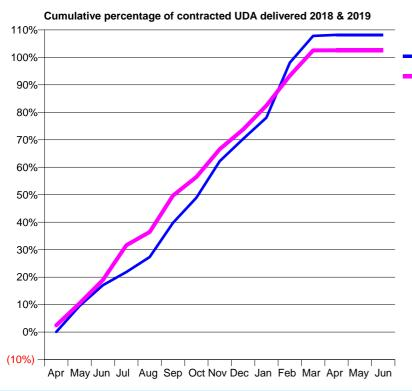
Patients seen in 24 months	Total	Change since previous quarter
Quarter ending March 2018	1,436	
Quarter ending June 2018	1,401	1
Quarter ending September 2018	1,374	1
Quarter ending December 2018	1,341	1
Quarter ending March 2019	1,182	1
Variance since March 2018	(17.7%)	1



2018

2019

ACTIVITY



Adjusted Scheduled Activ	vity (UDA)
2018	2019
4	83
396	353
708	639
905	1,062
1,132	1,224
1,647	1,669
2,025	1,897
2,576	2,238
2,910	2,478
3,232	2,770
4,060	3,134
4,463	3,444
4,479	3,445
4,479	3,445
4,479	3,445
	2018 4 396 708 905 1,132 1,647 2,025 2,576 2,910 3,232 4,060 4,463 4,479 4,479

QO/LLITT						
	Quantity	Base Number	Contract	AT	Region	England
% of FP17s for the same patient ID Re-attending within 3 months - Children	8	1,139	0.7%	10.2%	12.3%	11.8%
% of FP17s for the same patient ID Re-attending within 3 months - Adults	4	306	1.3%	13.9%	15.9%	15.7%
% of FP17s for the same patient ID Re-attending between 3 & 9 months - Children	887	1,139	77.9%	61.4%	60.2%	58.9%
% of FP17s for the same patient ID Re-attending between 3 & 9 months - Adults	258	306	84.3%	54.9%	53.0%	50.8%
% of FP17s for Band 1 Urgent Courses	7	1,438	0.5%	8.3%	9.1%	9.1%
% of FP17s Relating to Free Repair or Replacements	0	1,438	0.0%	0.9%	1.0%	0.8%
% of FP17s Relating to Continuations	4	1,438	0.3%	0.9%	1.0%	0.9%
% of Patients satisfied with the dentistry they have received	1	1	N/A	92.1%	93.2%	92.5%
% of Patients satisfied with the time they had to wait for an appointment	1	1	N/A	86.9%	88.1%	87.0%

^{*} This is based on patients treated on this contract for their most recent course of treatment.

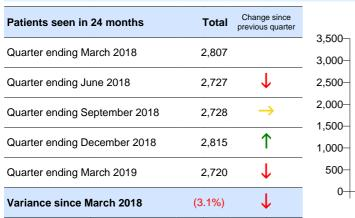


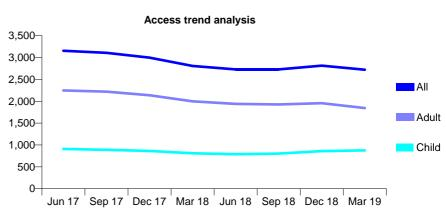
Q52 - Vital Signs At a Glance Contract Report for 693456/0001 - Year end March 2019

Name or company name	MR OE MOHAMMED
Contract type name	GDS Contract
Purpose of contract	General
Contract start date	01/04/2015
Contract end date	

18/19 Contracted general activity (UDA)	8,350
Carry forward general activity (UDA)	-183
18/19 Contracted orthodontic activity (UOA)	0
Carry forward orthodontic activity (UOA)	0
Baseline contract value	£244,020.02

ACCESS*

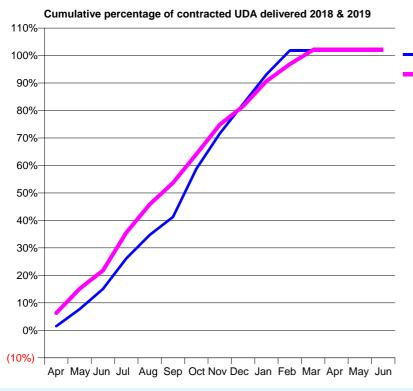




2018

2019

ACTIVITY



	Adjusted Scheduled Activ	ity (UDA)
Month	2018	2019
April	138	524
May	704	1,264
June	1,372	1,819
July	2,391	2,972
August	3,169	3,828
September	3,767	4,484
October	5,368	5,352
November	6,537	6,250
December	7,520	6,807
January	8,504	7,571
February	9,296	8,085
March	9,296	8,521
April	9,313	8,521
May	9,316	8,521
June	9,316	8,521

	Quantity	Base Number	Contract	AT	Region	England
% of FP17s for the same patient ID Re-attending within 3 months - Children	38	1,443	2.6%	10.2%	12.3%	11.8%
% of FP17s for the same patient ID Re-attending within 3 months - Adults	185	2,230	8.3%	13.9%	15.9%	15.7%
% of FP17s for the same patient ID Re-attending between 3 & 9 months - Children	788	1,443	54.6%	61.4%	60.2%	58.9%
% of FP17s for the same patient ID Re-attending between 3 & 9 months - Adults	1,110	2,230	49.8%	54.9%	53.0%	50.8%
% of FP17s for Band 1 Urgent Courses	84	3,666	2.3%	8.3%	9.1%	9.1%
% of FP17s Relating to Free Repair or Replacements	22	3,666	0.6%	0.9%	1.0%	0.8%
% of FP17s Relating to Continuations	27	3,666	0.7%	0.9%	1.0%	0.9%
% of Patients satisfied with the dentistry they have received	1	1	N/A	92.1%	93.2%	92.5%
% of Patients satisfied with the time they had to wait for an appointment	0	1	N/A	86.9%	88.1%	87.0%

^{*} This is based on patients treated on this contract for their most recent course of treatment.

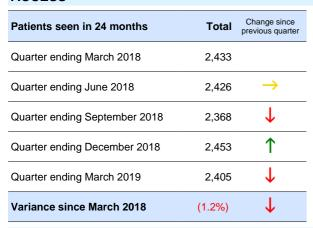


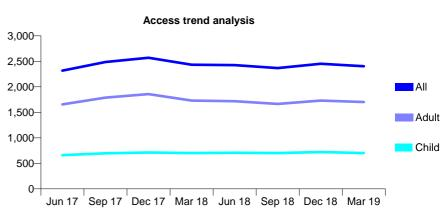
Q52 - Vital Signs At a Glance Contract Report for 712256/0001 - Year end March 2019

Name or company name	MR NT SALEEM
Contract type name	PDS Contract
Purpose of contract	General
Contract start date	02/03/2011
Contract end date	01/03/2021

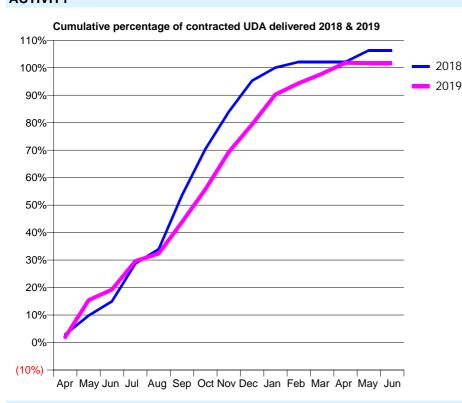
18/19 Contracted general activity (UDA)	6,000
Carry forward general activity (UDA)	-120
18/19 Contracted orthodontic activity (UOA)	0
Carry forward orthodontic activity (UOA)	0
Baseline contract value	£199,139.22

ACCESS*





ACTIVITY



	Adjusted Scheduled Activ	ity (UDA)
Month	2018	2019
April	177	120
May	588	923
June	899	1,155
July	1,723	1,775
August	2,038	1,942
September	3,214	2,629
October	4,225	3,346
November	5,037	4,158
December	5,716	4,763
January	6,002	5,415
February	6,127	5,661
March	6,127	5,870
April	6,127	6,107
May	6,379	6,101
June	6,381	6,101

QUALITY Quantity **Base Number** Contract ΑT Region **England** 10.2% % of FP17s for the same patient ID Re-attending within 3 months - Children 13.9% 12.3% 11.8% 152 1,091 % of FP17s for the same patient ID Re-attending within 3 months - Adults 209 1,478 14.1% 13.9% 15.9% 15.7% % of FP17s for the same patient ID Re-attending between 3 $\&\,9$ months - Children 60.2% 58.9% 576 1,091 52.8% 61.4% 53.0% % of FP17s for the same patient ID Re-attending between 3 & 9 months - Adults 415 28.1% 54.9% 50.8% 1,478 % of FP17s for Band 1 Urgent Courses 234 2,468 9.5% 8.3% 9.1% 9.1% % of FP17s Relating to Free Repair or Replacements 2,468 0.9% 0.8% 8 0.3% 1.0% % of FP17s Relating to Continuations 8 2.468 0.3% 0.9% 1.0% 0.9% % of Patients satisfied with the dentistry they have received N/A 92.1% 93.2% 92.5% 0 % of Patients satisfied with the time they had to wait for an appointment 0 N/A 86.9% 88.1% 87.0%

^{*} This is based on patients treated on this contract for their most recent course of treatment.



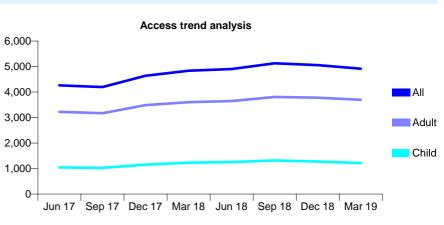
Q52 - Vital Signs At a Glance Contract Report for 712256/0002 - Year end March 2019

Name or company name	MR NT SALEEM
Contract type name	PDS Contract
Purpose of contract	General
Contract start date	02/09/2013
Contract end date	01/09/2023

18/19 Contracted general activity (UDA)	11,668
Carry forward general activity (UDA)	-233
18/19 Contracted orthodontic activity (UOA)	0
Carry forward orthodontic activity (UOA)	0
Baseline contract value	£304,809.68

ACCESS*

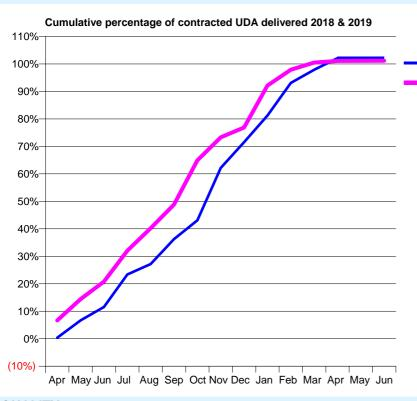




2018

2019

ACTIVITY



Adjusted Scheduled Activity (UDA					
Month	2018	2019			
April	43	777			
May	779	1,683			
June	1,347	2,426			
July	2,728	3,737			
August	3,173	4,694			
September	4,229	5,698			
October	5,027	7,574			
November	7,252	8,549			
December	8,342	8,968			
January	9,475	10,750			
February	10,862	11,420			
March	11,419	11,724			
April	11,910	11,793			
May	11,910	11,801			
June	11,910	11,802			

QUALITY

	Quantity	Base Number	Contract	AT	Region	England
% of FP17s for the same patient ID Re-attending within 3 months - Children	186	1,807	10.3%	10.2%	12.3%	11.8%
% of FP17s for the same patient ID Re-attending within 3 months - Adults	493	4,362	11.3%	13.9%	15.9%	15.7%
% of FP17s for the same patient ID Re-attending between 3 & 9 months - Children	1,044	1,807	57.8%	61.4%	60.2%	58.9%
% of FP17s for the same patient ID Re-attending between 3 & 9 months - Adults	2,083	4,362	47.8%	54.9%	53.0%	50.8%
% of FP17s for Band 1 Urgent Courses	243	5,975	4.1%	8.3%	9.1%	9.1%
% of FP17s Relating to Free Repair or Replacements	64	5,975	1.1%	0.9%	1.0%	0.8%
% of FP17s Relating to Continuations	57	5,975	1.0%	0.9%	1.0%	0.9%
% of Patients satisfied with the dentistry they have received	2	2	N/A	92.1%	93.2%	92.5%
% of Patients satisfied with the time they had to wait for an appointment	2	2	N/A	86.9%	88.1%	87.0%

^{*} This is based on patients treated on this contract for their most recent course of treatment.

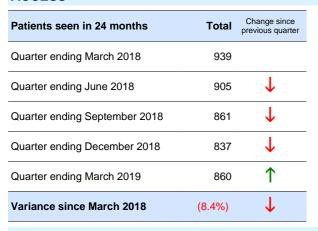


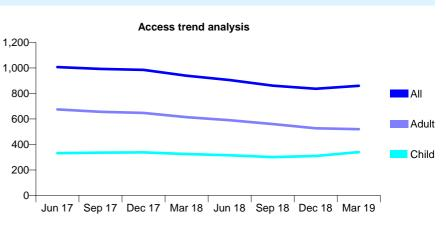
Q52 - Vital Signs At a Glance Contract Report for 715492/0001 - Year end March 2019

Name or company name	MR N TIBREWAL
Contract type name	GDS Contract
Purpose of contract	General
Contract start date	03/12/2012
Contract end date	

18/19 Contracted general activity (UDA)	2,000
Carry forward general activity (UDA)	-20
18/19 Contracted orthodontic activity (UOA)	0
Carry forward orthodontic activity (UOA)	0
Baseline contract value	£53,255.94

ACCESS*

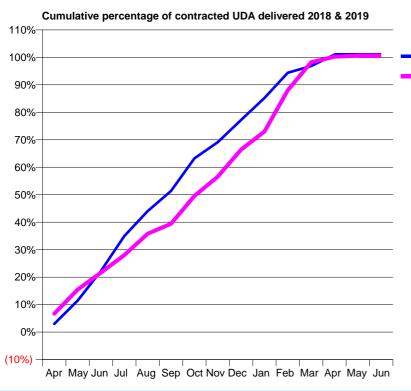




2018

2019

ACTIVITY



Adjusted Scheduled Activity (UDA)				
2018	2019			
60	134			
229	309			
445	433			
699	561			
881	716			
1,027	788			
1,264	991			
1,383	1,131			
1,543	1,328			
1,704	1,460			
1,888	1,760			
1,936	1,965			
2,020	2,005			
2,020	2,012			
2,020	2,012			
	2018 60 229 445 699 881 1,027 1,264 1,383 1,543 1,704 1,888 1,936 2,020 2,020			

QUALITY

QO/LLITT						
	Quantity	Base Number	Contract	AT	Region	England
% of FP17s for the same patient ID Re-attending within 3 months - Children	14	382	3.7%	10.2%	12.3%	11.8%
% of FP17s for the same patient ID Re-attending within 3 months - Adults	68	617	11.0%	13.9%	15.9%	15.7%
% of FP17s for the same patient ID Re-attending between 3 & 9 months - Children	96	382	25.1%	61.4%	60.2%	58.9%
% of FP17s for the same patient ID Re-attending between 3 & 9 months - Adults	239	617	38.7%	54.9%	53.0%	50.8%
% of FP17s for Band 1 Urgent Courses	59	987	6.0%	8.3%	9.1%	9.1%
% of FP17s Relating to Free Repair or Replacements	8	987	0.8%	0.9%	1.0%	0.8%
% of FP17s Relating to Continuations	14	987	1.4%	0.9%	1.0%	0.9%
% of Patients satisfied with the dentistry they have received	0	0	N/A	92.1%	93.2%	92.5%
% of Patients satisfied with the time they had to wait for an appointment	0	0	N/A	86.9%	88.1%	87.0%

^{*} This is based on patients treated on this contract for their most recent course of treatment.

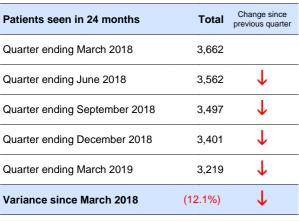


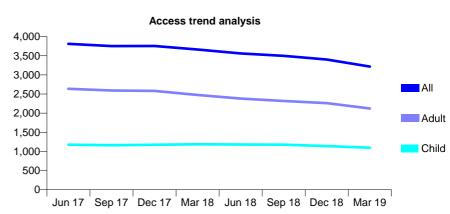
Q52 - Vital Signs At a Glance Contract Report for 719188/0001 - Year end March 2019

Name or company name	MR K RISHI
Contract type name	GDS Contract
Purpose of contract	General
Contract start date	25/09/2012
Contract end date	

18/19 Contracted general activity (UDA)	10,303
Carry forward general activity (UDA)	32
18/19 Contracted orthodontic activity (UOA)	0
Carry forward orthodontic activity (UOA)	0
Baseline contract value	£322,678.06

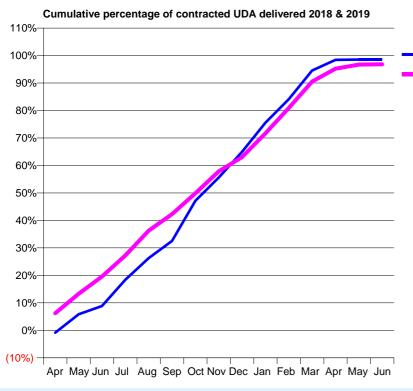
ACCESS*





2019

ACTIVITY



Adjusted Scheduled Activity (UDA)					
2018	2019				
-97	640				
634	1,370				
961	2,018				
1,999	2,806				
2,858	3,737				
3,536	4,353				
5,123	5,140				
6,043	5,961				
7,057	6,494				
8,209	7,388				
9,139	8,337				
10,275	9,328				
10,695	9,809				
10,707	9,962				
10,707	9,974				
	2018 -97 634 961 1,999 2,858 3,536 5,123 6,043 7,057 8,209 9,139 10,275 10,695 10,707				

	Quantity	Base Number	Contract	AT	Region	England
% of FP17s for the same patient ID Re-attending within 3 months - Children	117	1,912	6.1%	10.2%	12.3%	11.8%
% of FP17s for the same patient ID Re-attending within 3 months - Adults	482	3,494	13.8%	13.9%	15.9%	15.7%
% of FP17s for the same patient ID Re-attending between 3 & 9 months - Children	1,470	1,912	76.9%	61.4%	60.2%	58.9%
% of FP17s for the same patient ID Re-attending between 3 & 9 months - Adults	2,487	3,494	71.2%	54.9%	53.0%	50.8%
% of FP17s for Band 1 Urgent Courses	38	4,932	0.8%	8.3%	9.1%	9.1%
% of FP17s Relating to Free Repair or Replacements	31	4,932	0.6%	0.9%	1.0%	0.8%
% of FP17s Relating to Continuations	42	4,932	0.9%	0.9%	1.0%	0.9%
% of Patients satisfied with the dentistry they have received	1	1	N/A	92.1%	93.2%	92.5%
% of Patients satisfied with the time they had to wait for an appointment	1	1	N/A	86.9%	88.1%	87.0%

^{*} This is based on patients treated on this contract for their most recent course of treatment.

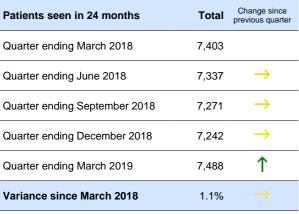


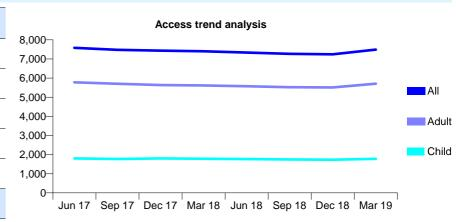
Q52 - Vital Signs At a Glance Contract Report for 721980/0004 - Year end March 2019

Name or company name	MR A HUSSAIN
Contract type name	GDS Contract
Purpose of contract	General
Contract start date	02/07/2007
Contract end date	

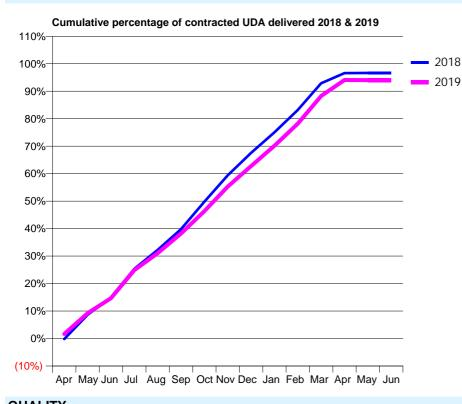
18/19 Contracted general activity (UDA)	22,272
Carry forward general activity (UDA)	745
18/19 Contracted orthodontic activity (UOA)	0
Carry forward orthodontic activity (UOA)	0
Baseline contract value	£664,872.47

ACCESS*





ACTIVITY



	Adjusted Scheduled Activity (UDA)				
Month	2018	2019			
April	-47	364			
May	1,929	2,053			
June	3,331	3,270			
July	5,646	5,542			
August	7,186	6,916			
September	8,868	8,511			
October	11,088	10,320			
November	13,226	12,313			
December	15,042	13,975			
January	16,713	15,622			
February	18,525	17,417			
March	20,684	19,655			
April	21,515	20,951			
May	21,523	20,942			
June	21,527	20,942			

QUALITY						
	Quantity	Base Number	Contract	AT	Region	England
% of FP17s for the same patient ID Re-attending within 3 months - Children	220	2,523	8.7%	10.2%	12.3%	11.8%
% of FP17s for the same patient ID Re-attending within 3 months - Adults	1,190	8,203	14.5%	13.9%	15.9%	15.7%
% of FP17s for the same patient ID Re-attending between 3 & 9 months - Children	1,419	2,523	56.2%	61.4%	60.2%	58.9%
% of FP17s for the same patient ID Re-attending between 3 & 9 months - Adults	4,489	8,203	54.7%	54.9%	53.0%	50.8%
% of FP17s for Band 1 Urgent Courses	385	10,833	3.6%	8.3%	9.1%	9.1%
% of FP17s Relating to Free Repair or Replacements	152	10,833	1.4%	0.9%	1.0%	0.8%
% of FP17s Relating to Continuations	163	10,833	1.5%	0.9%	1.0%	0.9%
% of Patients satisfied with the dentistry they have received	2	2	N/A	92.1%	93.2%	92.5%
% of Patients satisfied with the time they had to wait for an appointment	2	2	N/A	86.9%	88.1%	87.0%

^{*} This is based on patients treated on this contract for their most recent course of treatment.

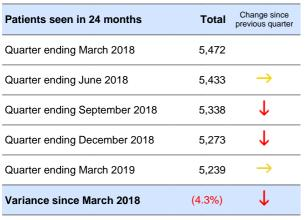


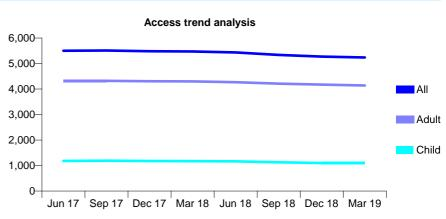
Q52 - Vital Signs At a Glance Contract Report for 721980/0006 - Year end March 2019

Name or company name	MR A HUSSAIN
Contract type name	GDS Contract
Purpose of contract	General
Contract start date	02/07/2007
Contract end date	

18/19 Contracted general activity (UDA)	15,185
Carry forward general activity (UDA)	94
18/19 Contracted orthodontic activity (UOA)	0
Carry forward orthodontic activity (UOA)	0
Baseline contract value	£463,876.50

ACCESS*

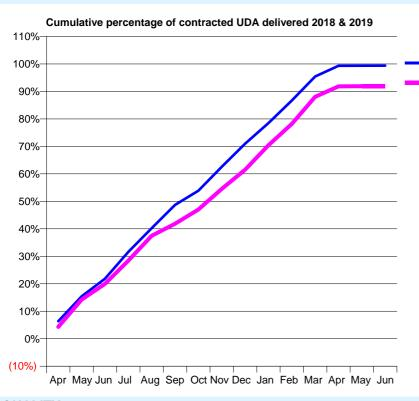




2018

2019

ACTIVITY



	Adjusted Scheduled Activity (UDA)				
Month	2018	2019			
April	967	655			
May	2,342	2,159			
June	3,316	3,029			
July	4,797	4,312			
August	6,107	5,690			
September	7,391	6,355			
October	8,179	7,140			
November	9,503	8,282			
December	10,771	9,336			
January	11,914	10,692			
February	13,159	11,872			
March	14,488	13,366			
April	15,081	13,945			
May	15,085	13,952			
June	15,091	13,952			

QUALITY

	Quantity	Base Number	Contract	AT	Region	England
% of FP17s for the same patient ID Re-attending within 3 months - Children	214	1,786	12.0%	10.2%	12.3%	11.8%
% of FP17s for the same patient ID Re-attending within 3 months - Adults	898	6,254	14.4%	13.9%	15.9%	15.7%
% of FP17s for the same patient ID Re-attending between 3 & 9 months - Children	1,005	1,786	56.3%	61.4%	60.2%	58.9%
% of FP17s for the same patient ID Re-attending between 3 & 9 months - Adults	3,674	6,254	58.7%	54.9%	53.0%	50.8%
% of FP17s for Band 1 Urgent Courses	372	7,748	4.8%	8.3%	9.1%	9.1%
% of FP17s Relating to Free Repair or Replacements	159	7,748	2.1%	0.9%	1.0%	0.8%
% of FP17s Relating to Continuations	86	7,748	1.1%	0.9%	1.0%	0.9%
% of Patients satisfied with the dentistry they have received	0	0	N/A	92.1%	93.2%	92.5%
% of Patients satisfied with the time they had to wait for an appointment	0	0	N/A	86.9%	88.1%	87.0%

^{*} This is based on patients treated on this contract for their most recent course of treatment.



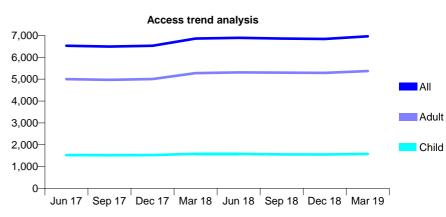
Q52 - Vital Signs At a Glance Contract Report for 721980/0007 - Year end March 2019

Name or company name	MR A HUSSAIN
Contract type name	GDS Contract
Purpose of contract	General
Contract start date	02/07/2007
Contract end date	

18/19 Contracted general activity (UDA)	19,645
Carry forward general activity (UDA)	724
18/19 Contracted orthodontic activity (UOA)	0
Carry forward orthodontic activity (UOA)	0
Baseline contract value	£614,963.77

ACCESS*

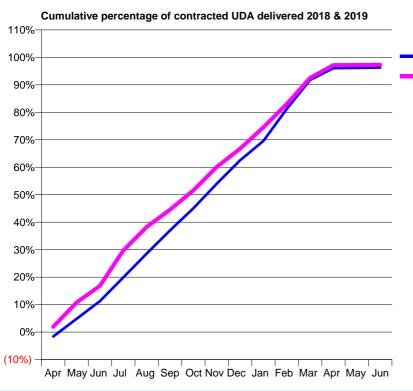




2018

2019

ACTIVITY



	Adjusted Scheduled Activ	vity (UDA)
Month	2018	2019
April	-318	385
May	956	2,117
June	2,219	3,310
July	3,913	5,839
August	5,611	7,521
September	7,269	8,749
October	8,857	10,135
November	10,610	11,809
December	12,277	13,113
January	13,670	14,643
February	15,956	16,314
March	18,032	18,180
April	18,872	19,090
May	18,890	19,095
June	18,921	19,109

QUALITY

QO/LETT 1						
	Quantity	Base Number	Contract	AT	Region	England
% of FP17s for the same patient ID Re-attending within 3 months - Children	170	2,427	7.0%	10.2%	12.3%	11.8%
% of FP17s for the same patient ID Re-attending within 3 months - Adults	932	7,647	12.2%	13.9%	15.9%	15.7%
% of FP17s for the same patient ID Re-attending between 3 & 9 months - Children	1,606	2,427	66.2%	61.4%	60.2%	58.9%
% of FP17s for the same patient ID Re-attending between 3 & 9 months - Adults	4,748	7,647	62.1%	54.9%	53.0%	50.8%
% of FP17s for Band 1 Urgent Courses	256	10,086	2.5%	8.3%	9.1%	9.1%
% of FP17s Relating to Free Repair or Replacements	143	10,086	1.4%	0.9%	1.0%	0.8%
% of FP17s Relating to Continuations	130	10,086	1.3%	0.9%	1.0%	0.9%
% of Patients satisfied with the dentistry they have received	3	3	N/A	92.1%	93.2%	92.5%
% of Patients satisfied with the time they had to wait for an appointment	3	3	N/A	86.9%	88.1%	87.0%

^{*} This is based on patients treated on this contract for their most recent course of treatment.



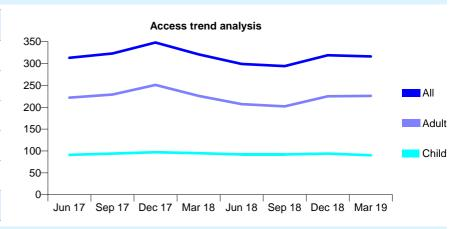
Q52 - Vital Signs At a Glance Contract Report for 729264/0001 - Year end March 2019

Name or company name	MISS AM MILARVIE
Contract type name	GDS Contract
Purpose of contract	General
Contract start date	01/04/2006
Contract end date	

18/19 Contracted general activity (UDA)	1,042
Carry forward general activity (UDA)	3
18/19 Contracted orthodontic activity (UOA)	0
Carry forward orthodontic activity (UOA)	0
Baseline contract value	£26,575.64

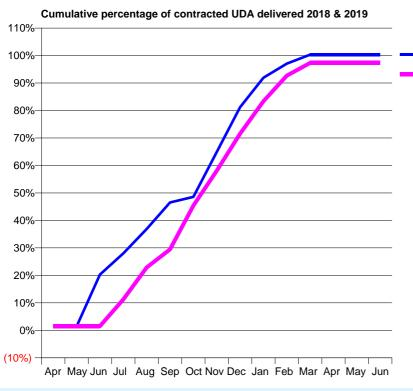
ACCESS*

Patients seen in 24 months	Total	Change since previous quarter		
Quarter ending March 2018	321			
Quarter ending June 2018	299	1		
Quarter ending September 2018	294	1		
Quarter ending December 2018	319	1		
Quarter ending March 2019	316	\rightarrow		
Variance since March 2018	(1.6%)	↓		



2019

ACTIVITY



Adjusted Scheduled Activity (UDA)					
Month	2018	2019			
April	15	16			
May	15	16			
June	211	16			
July	292	117			
August	385	238			
September	485	307			
October	506	473			
November	676	605			
December	846	745			
January	958	869			
February	1,011	966			
March	1,045	1,014			
April	1,045	1,014			
May	1,045	1,014			
June	1,045	1,014			

	Quantity	Base Number	Contract	AT	Region	England
% of FP17s for the same patient ID Re-attending within 3 months - Children		144	8.3%	10.2%	12.3%	11.8%
% of FP17s for the same patient ID Re-attending within 3 months - Adults	54	300	18.0%	13.9%	15.9%	15.7%
% of FP17s for the same patient ID Re-attending between 3 & 9 months - Children	86	144	59.7%	61.4%	60.2%	58.9%
% of FP17s for the same patient ID Re-attending between 3 & 9 months - Adults	139	300	46.3%	54.9%	53.0%	50.8%
% of FP17s for Band 1 Urgent Courses	10	438	2.3%	8.3%	9.1%	9.1%
% of FP17s Relating to Free Repair or Replacements	1	438	0.2%	0.9%	1.0%	0.8%
% of FP17s Relating to Continuations		438	0.2%	0.9%	1.0%	0.9%
% of Patients satisfied with the dentistry they have received	0	0	N/A	92.1%	93.2%	92.5%
% of Patients satisfied with the time they had to wait for an appointment		0	N/A	86.9%	88.1%	87.0%

^{*} This is based on patients treated on this contract for their most recent course of treatment.



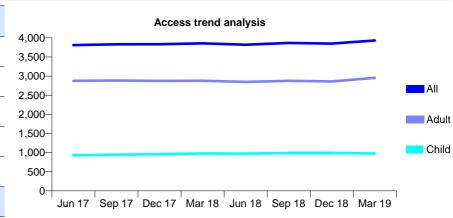
Q52 - Vital Signs At a Glance Contract Report for 731447/0001 - Year end March 2019

Name or company name	MRS CI GRAVE
Name of company name	WING CI GRAVE
Contract type name	GDS Contract
Purpose of contract	General
Contract start date	01/04/2006
Contract and date	

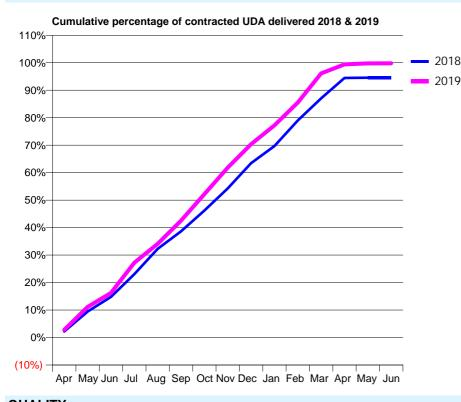
18/19 Contracted general activity (UDA)	10,000
Carry forward general activity (UDA)	0
18/19 Contracted orthodontic activity (UOA)	0
Carry forward orthodontic activity (UOA)	0
Baseline contract value	£234,201.81

ACCESS*





ACTIVITY



	Adjusted Scheduled Activ	rity (UDA)
Month	2018	2019
April	220	282
May	946	1,115
June	1,480	1,624
July	2,304	2,721
August	3,230	3,411
September	3,864	4,254
October	4,619	5,219
November	5,427	6,184
December	6,345	7,033
January	6,969	7,721
February	7,901	8,551
March	8,703	9,611
April	9,445	9,940
May	9,455	9,975
June	9,456	9,978

QUALITY Quantity **Base Number** Contract ΑT Region **England** 10.2% % of FP17s for the same patient ID Re-attending within 3 months - Children 8.1% 12.3% 11.8% 120 1,477 % of FP17s for the same patient ID Re-attending within 3 months - Adults 796 3,911 20.4% 13.9% 15.9% 15.7% % of FP17s for the same patient ID Re-attending between 3 $\&\,9$ months - Children 60.2% 58.9% 895 1,477 60.6% 61.4% 1,405 53.0% % of FP17s for the same patient ID Re-attending between 3 & 9 months - Adults 3,911 35.9% 54.9% 50.8% % of FP17s for Band 1 Urgent Courses 697 5,274 13.2% 8.3% 9.1% 9.1% % of FP17s Relating to Free Repair or Replacements 0.9% 0.8% 28 5,274 0.5% 1.0% % of FP17s Relating to Continuations 87 5.274 1.6% 0.9% 1.0% 0.9% % of Patients satisfied with the dentistry they have received N/A 92.1% 93.2% 92.5% 0 0 % of Patients satisfied with the time they had to wait for an appointment 0 N/A 86.9% 88.1% 87.0%

^{*} This is based on patients treated on this contract for their most recent course of treatment.



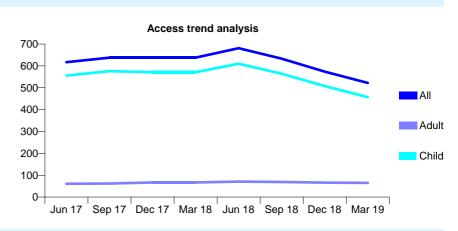
Q52 - Vital Signs At a Glance Contract Report for 738697/0001 - Year end March 2019

Name or company name	Whitehall Dental Care
Contract type name	GDS Contract
Purpose of contract	General
Contract start date	01/04/2006
Contract end date	

18/19 Contracted general activity (UDA)	1,350
Carry forward general activity (UDA)	29
18/19 Contracted orthodontic activity (UOA)	0
Carry forward orthodontic activity (UOA)	0
Baseline contract value	£32,640.47

ACCESS*

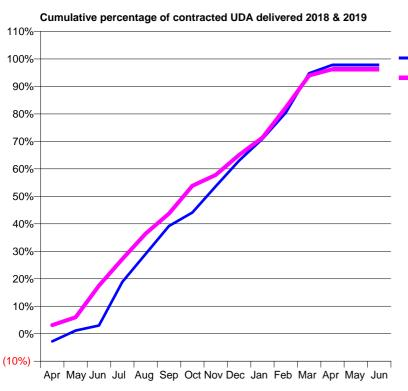
Patients seen in 24 months	Total	Change since previous quarter
Quarter ending March 2018	638	
Quarter ending June 2018	681	1
Quarter ending September 2018	633	$\overline{\downarrow}$
Quarter ending December 2018	574	\
Quarter ending March 2019	522	\
Variance since March 2018	(18.2%)	1



2018

2019

ACTIVITY



	Adjusted Scheduled Activi	ty (UDA)
Month	2018	2019
April	-38	42
May	15	81
June	40	236
July	254	367
August	392	492
September	529	590
October	595	727
November	724	780
December	850	878
January	957	963
February	1,086	1,112
March	1,280	1,269
April	1,321	1,300
May	1,321	1,300
June	1,321	1,300

QUALITY

	Quantity	Base Number	Contract	AT	Region	England
% of FP17s for the same patient ID Re-attending within 3 months - Children	105	920	11.4%	10.2%	12.3%	11.8%
% of FP17s for the same patient ID Re-attending within 3 months - Adults	3	37	8.1%	13.9%	15.9%	15.7%
% of FP17s for the same patient ID Re-attending between 3 & 9 months - Children	566	920	61.5%	61.4%	60.2%	58.9%
% of FP17s for the same patient ID Re-attending between 3 & 9 months - Adults	30	37	81.1%	54.9%	53.0%	50.8%
% of FP17s for Band 1 Urgent Courses	23	947	2.4%	8.3%	9.1%	9.1%
% of FP17s Relating to Free Repair or Replacements	0	947	0.0%	0.9%	1.0%	0.8%
% of FP17s Relating to Continuations	0	947	0.0%	0.9%	1.0%	0.9%
% of Patients satisfied with the dentistry they have received	0	0	N/A	92.1%	93.2%	92.5%
% of Patients satisfied with the time they had to wait for an appointment	0	0	N/A	86.9%	88.1%	87.0%

^{*} This is based on patients treated on this contract for their most recent course of treatment.

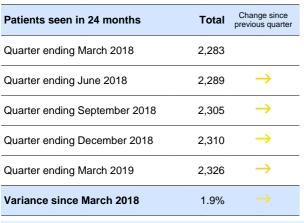


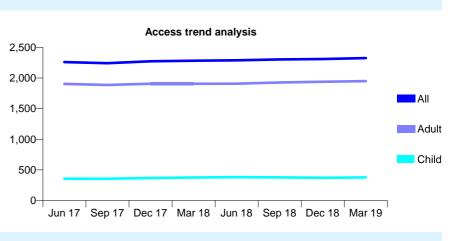
Q52 - Vital Signs At a Glance Contract Report for 739367/0001 - Year end March 2019

Name or company name	MR MW SOUTH
Contract type name	GDS Contract
Purpose of contract	General
Contract start date	01/04/2006
Contract end date	

18/19 Contracted general activity (UDA)	8,098
Carry forward general activity (UDA)	-54
18/19 Contracted orthodontic activity (UOA)	0
Carry forward orthodontic activity (UOA)	0
Baseline contract value	£223,934.83

ACCESS*

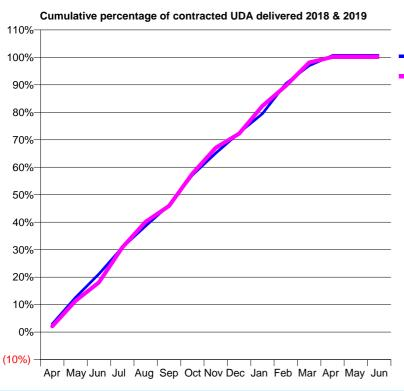




2018

2019

ACTIVITY



	Adjusted Scheduled Activ	ity (UDA)
Month	2018	2019
April	238	171
May	1,026	925
June	1,714	1,467
July	2,497	2,497
August	3,127	3,254
September	3,742	3,718
October	4,625	4,670
November	5,275	5,434
December	5,871	5,847
January	6,437	6,666
February	7,323	7,258
March	7,851	7,944
April	8,150	8,110
May	8,152	8,110
June	8,152	8,110

QO/LETT 1						
	Quantity	Base Number	Contract	AT	Region	England
% of FP17s for the same patient ID Re-attending within 3 months - Children	34	590	5.8%	10.2%	12.3%	11.8%
% of FP17s for the same patient ID Re-attending within 3 months - Adults	448	3,215	13.9%	13.9%	15.9%	15.7%
% of FP17s for the same patient ID Re-attending between 3 & 9 months - Children	383	590	64.9%	61.4%	60.2%	58.9%
% of FP17s for the same patient ID Re-attending between 3 & 9 months - Adults	1,993	3,215	62.0%	54.9%	53.0%	50.8%
% of FP17s for Band 1 Urgent Courses	265	3,724	7.1%	8.3%	9.1%	9.1%
% of FP17s Relating to Free Repair or Replacements	73	3,724	2.0%	0.9%	1.0%	0.8%
% of FP17s Relating to Continuations	166	3,724	4.5%	0.9%	1.0%	0.9%
% of Patients satisfied with the dentistry they have received	1	1	N/A	92.1%	93.2%	92.5%
% of Patients satisfied with the time they had to wait for an appointment	0	1	N/A	86.9%	88.1%	87.0%

^{*} This is based on patients treated on this contract for their most recent course of treatment.



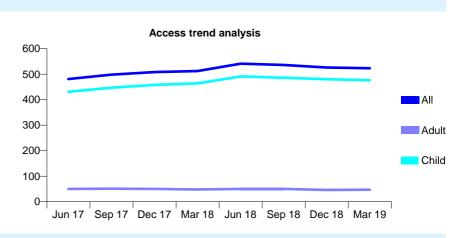
Q52 - Vital Signs At a Glance Contract Report for 745669/0001 - Year end March 2019

Name or company name	MR RA MUIRHEAD
Contract type name	GDS Contract
Purpose of contract	General
Contract start date	01/04/2006
Contract end date	

18/19 Contracted general activity (UDA)	948
Carry forward general activity (UDA)	-19
18/19 Contracted orthodontic activity (UOA)	0
Carry forward orthodontic activity (UOA)	0
Baseline contract value	£27,865.43

ACCESS*

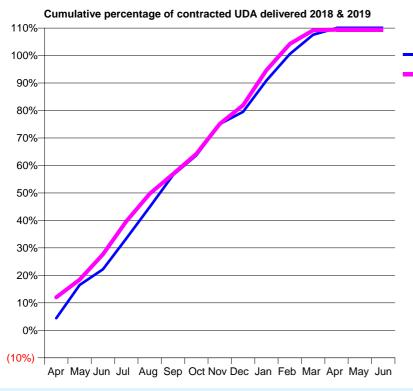
Patients seen in 24 months	Total	Change since previous quarter
Quarter ending March 2018	512	
Quarter ending June 2018	541	1
Quarter ending September 2018	536	\rightarrow
Quarter ending December 2018	526	1
Quarter ending March 2019	523	\rightarrow
Variance since March 2018	2.1%	1



2018

2019

ACTIVITY



Adjusted Scheduled Activity (UDA)		
Month	2018	2019
April	42	114
May	156	175
June	211	262
July	317	376
August	425	471
September	535	539
October	604	609
November	712	712
December	754	777
January	862	897
February	953	988
March	1,020	1,035
April	1,043	1,037
May	1,043	1,037
June	1,043	1,037

	Quantity	Base Number	Contract	AT	Region	England
% of FP17s for the same patient ID Re-attending within 3 months - Children	69	861	8.0%	10.2%	12.3%	11.8%
% of FP17s for the same patient ID Re-attending within 3 months - Adults	0	0	N/A	13.9%	15.9%	15.7%
% of FP17s for the same patient ID Re-attending between 3 & 9 months - Children	560	861	65.0%	61.4%	60.2%	58.9%
% of FP17s for the same patient ID Re-attending between 3 & 9 months - Adults	0	0	N/A	54.9%	53.0%	50.8%
% of FP17s for Band 1 Urgent Courses	16	838	1.9%	8.3%	9.1%	9.1%
% of FP17s Relating to Free Repair or Replacements	0	838	0.0%	0.9%	1.0%	0.8%
% of FP17s Relating to Continuations	0	838	0.0%	0.9%	1.0%	0.9%
% of Patients satisfied with the dentistry they have received	0	0	N/A	92.1%	93.2%	92.5%
% of Patients satisfied with the time they had to wait for an appointment	0	0	N/A	86.9%	88.1%	87.0%

^{*} This is based on patients treated on this contract for their most recent course of treatment.

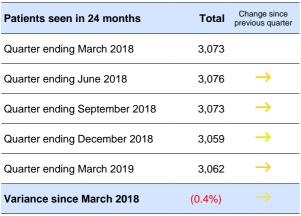


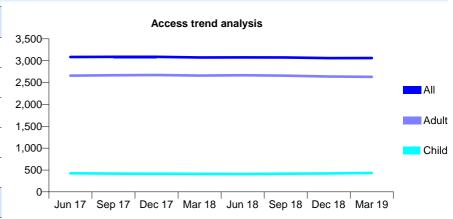
Q52 - Vital Signs At a Glance Contract Report for 751936/0001 - Year end March 2019

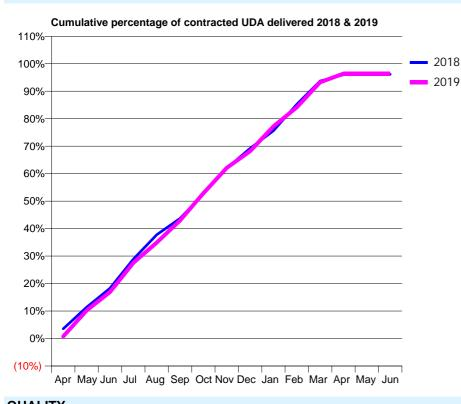
Name or company name	MR P HARTLEY
Contract type name	GDS Contract
Purpose of contract	General
Contract start date	01/04/2006
Contract end date	

18/19 Contracted general activity (UDA)	8,300
Carry forward general activity (UDA)	320
18/19 Contracted orthodontic activity (UOA)	0
Carry forward orthodontic activity (UOA)	0
Baseline contract value	£194,681.07

ACCESS*







	Adjusted Scheduled Activ	ity (UDA)
Month	2018	2019
April	295	65
May	948	846
June	1,518	1,404
July	2,395	2,286
August	3,133	2,898
September	3,627	3,564
October	4,362	4,387
November	5,145	5,155
December	5,741	5,656
January	6,275	6,406
February	7,074	6,984
March	7,777	7,742
April	7,969	7,998
May	7,975	7,999
June	7,980	7,999
		_

QUALITY						
	Quantity	Base Number	Contract	AT	Region	England
% of FP17s for the same patient ID Re-attending within 3 months - Children	15	618	2.4%	10.2%	12.3%	11.8%
% of FP17s for the same patient ID Re-attending within 3 months - Adults	446	3,961	11.3%	13.9%	15.9%	15.7%
% of FP17s for the same patient ID Re-attending between 3 & 9 months - Children	412	618	66.7%	61.4%	60.2%	58.9%
% of FP17s for the same patient ID Re-attending between 3 & 9 months - Adults	2,372	3,961	59.9%	54.9%	53.0%	50.8%
% of FP17s for Band 1 Urgent Courses	67	4,580	1.5%	8.3%	9.1%	9.1%
% of FP17s Relating to Free Repair or Replacements	39	4,580	0.9%	0.9%	1.0%	0.8%
% of FP17s Relating to Continuations	143	4,580	3.1%	0.9%	1.0%	0.9%
% of Patients satisfied with the dentistry they have received	0	0	N/A	92.1%	93.2%	92.5%
% of Patients satisfied with the time they had to wait for an appointment	0	0	N/A	86.9%	88.1%	87.0%

^{*} This is based on patients treated on this contract for their most recent course of treatment.



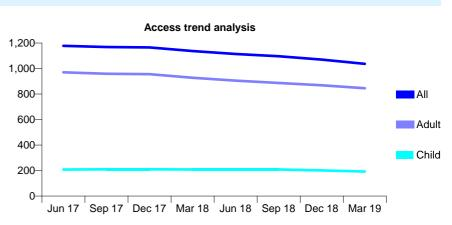
Q52 - Vital Signs At a Glance Contract Report for 759740/0005 - Year end March 2019

Name or company name	N Kaushal
Contract type name	GDS Contract
Purpose of contract	General
Contract start date	08/05/2015
Contract end date	

18/19 Contracted general activity (UDA)	3.242
10/19 Contracted general activity (ODA)	3,242
Carry forward general activity (UDA)	-54
18/19 Contracted orthodontic activity (UOA)	0
Carry forward orthodontic activity (UOA)	0
Baseline contract value	£97,869.16

ACCESS*

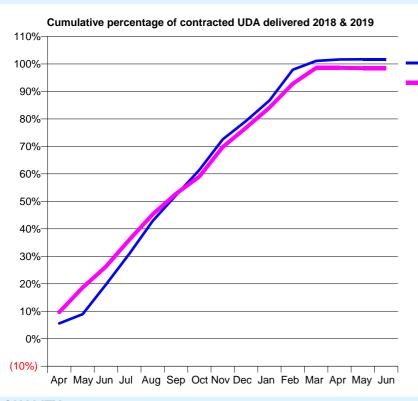




2018

2019

ACTIVITY



	Adjusted Scheduled Activi	ity (UDA)
Month	2018	2019
April	181	313
May	290	603
June	639	851
July	1,001	1,167
August	1,390	1,468
September	1,692	1,710
October	1,992	1,913
November	2,352	2,261
December	2,569	2,490
January	2,810	2,727
February	3,174	3,008
March	3,278	3,195
April	3,295	3,195
May	3,296	3,192
June	3,296	3,192

	Quantity	Base Number	Contract	AT	Region	England
% of FP17s for the same patient ID Re-attending within 3 months - Children	26	330	7.9%	10.2%	12.3%	11.8%
% of FP17s for the same patient ID Re-attending within 3 months - Adults	192	1,447	13.3%	13.9%	15.9%	15.7%
% of FP17s for the same patient ID Re-attending between 3 & 9 months - Children	196	330	59.4%	61.4%	60.2%	58.9%
% of FP17s for the same patient ID Re-attending between 3 & 9 months - Adults	980	1,447	67.7%	54.9%	53.0%	50.8%
% of FP17s for Band 1 Urgent Courses	237	1,763	13.4%	8.3%	9.1%	9.1%
% of FP17s Relating to Free Repair or Replacements	93	1,763	5.3%	0.9%	1.0%	0.8%
% of FP17s Relating to Continuations	2	1,763	0.1%	0.9%	1.0%	0.9%
% of Patients satisfied with the dentistry they have received	1	1	N/A	92.1%	93.2%	92.5%
% of Patients satisfied with the time they had to wait for an appointment	1	1	N/A	86.9%	88.1%	87.0%

^{*} This is based on patients treated on this contract for their most recent course of treatment.



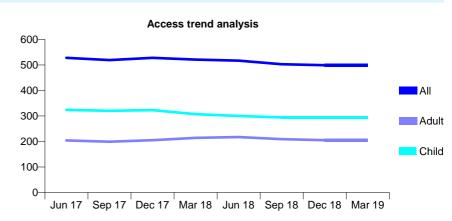
Q52 - Vital Signs At a Glance Contract Report for 764183/0001 - Year end March 2019

Name or company name	MRS P DHILLON
Contract type name	GDS Contract
Purpose of contract	General
Contract start date	01/08/2006
Contract end date	

18/19 Contracted general activity (UDA)	1,550
Carry forward general activity (UDA)	0
18/19 Contracted orthodontic activity (UOA)	0
Carry forward orthodontic activity (UOA)	0
Baseline contract value	£50,524.14

ACCESS*

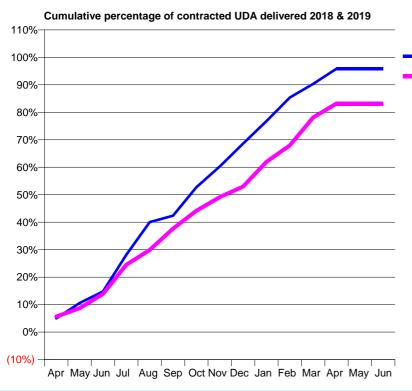
Patients seen in 24 months	Total	Change since previous quarter
Quarter ending March 2018	521	
Quarter ending June 2018	517	\rightarrow
Quarter ending September 2018	503	$\overline{}$
Quarter ending December 2018	499	\rightarrow
Quarter ending March 2019	499	\rightarrow
Variance since March 2018	(4.2%)	1



2018

2019

ACTIVITY



Adjusted Scheduled Activity (UDA)				
Month	2018	2019		
April	77	88		
May	164	135		
June	229	215		
July	436	380		
August	620	463		
September	656	584		
October	817	685		
November	934	761		
December	1,063	821		
January	1,190	960		
February	1,324	1,053		
March	1,400	1,210		
April	1,486	1,289		
May	1,486	1,289		
June	1,486	1,289		

	Quantity	Base Number	Contract	AT	Region	England
% of FP17s for the same patient ID Re-attending within 3 months - Children	20	508	3.9%	10.2%	12.3%	11.8%
% of FP17s for the same patient ID Re-attending within 3 months - Adults	34	274	12.4%	13.9%	15.9%	15.7%
% of FP17s for the same patient ID Re-attending between 3 & 9 months - Children	375	508	73.8%	61.4%	60.2%	58.9%
% of FP17s for the same patient ID Re-attending between 3 & 9 months - Adults	178	274	65.0%	54.9%	53.0%	50.8%
% of FP17s for Band 1 Urgent Courses	7	777	0.9%	8.3%	9.1%	9.1%
% of FP17s Relating to Free Repair or Replacements	0	777	0.0%	0.9%	1.0%	0.8%
% of FP17s Relating to Continuations	0	777	0.0%	0.9%	1.0%	0.9%
% of Patients satisfied with the dentistry they have received	1	1	N/A	92.1%	93.2%	92.5%
% of Patients satisfied with the time they had to wait for an appointment	1	1	N/A	86.9%	88.1%	87.0%

^{*} This is based on patients treated on this contract for their most recent course of treatment.



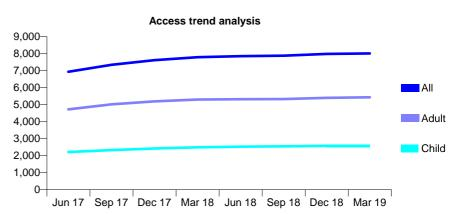
Q52 - Vital Signs At a Glance Contract Report for 764302/0001 - Year end March 2019

Name or company name	MR IH AL-HUSSEIN
Contract type name	GDS Contract
Purpose of contract	General
Contract start date	01/04/2006
Contract end date	

18/19 Contracted general activity (UDA)	15,945
Carry forward general activity (UDA)	267
18/19 Contracted orthodontic activity (UOA)	0
Carry forward orthodontic activity (UOA)	0
Baseline contract value	£484,560.41

ACCESS*

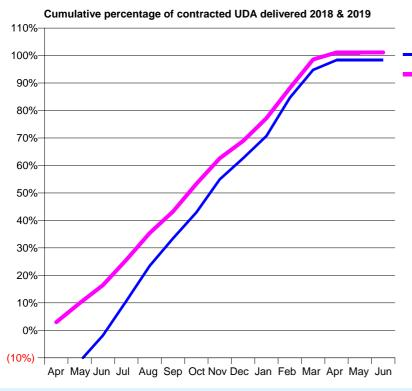




2018

2019

ACTIVITY



Adjusted Scheduled Activity (UDA)					
Month	2018	2019			
April	-2,528	469			
May	-1,813	1,579			
June	-298	2,623			
July	1,702	4,089			
August	3,740	5,644			
September	5,334	6,893			
October	6,842	8,500			
November	8,762	9,981			
December	9,980	10,985			
January	11,276	12,305			
February	13,492	14,054			
March	15,112	15,717			
April	15,678	16,123			
May	15,678	16,123			
June	15,678	16,125			

1.5						
	Quantity	Base Number	Contract	AT	Region	England
% of FP17s for the same patient ID Re-attending within 3 months - Children	174	3,216	5.4%	10.2%	12.3%	11.8%
% of FP17s for the same patient ID Re-attending within 3 months - Adults	544	5,844	9.3%	13.9%	15.9%	15.7%
% of FP17s for the same patient ID Re-attending between 3 & 9 months - Children	1,737	3,216	54.0%	61.4%	60.2%	58.9%
% of FP17s for the same patient ID Re-attending between 3 & 9 months - Adults	2,912	5,844	49.8%	54.9%	53.0%	50.8%
% of FP17s for Band 1 Urgent Courses	730	8,533	8.6%	8.3%	9.1%	9.1%
% of FP17s Relating to Free Repair or Replacements	0	8,533	0.0%	0.9%	1.0%	0.8%
% of FP17s Relating to Continuations	46	8,533	0.5%	0.9%	1.0%	0.9%
% of Patients satisfied with the dentistry they have received	1	1	N/A	92.1%	93.2%	92.5%
% of Patients satisfied with the time they had to wait for an appointment	1	1	N/A	86.9%	88.1%	87.0%

^{*} This is based on patients treated on this contract for their most recent course of treatment.

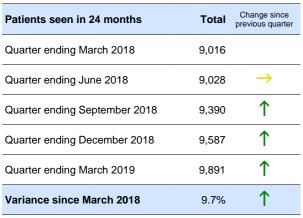


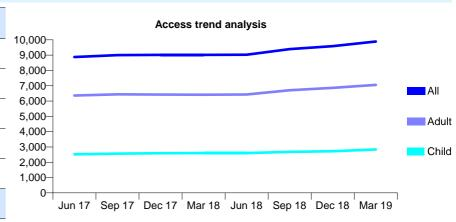
Q52 - Vital Signs At a Glance Contract Report for 765007/0002 - Year end March 2019

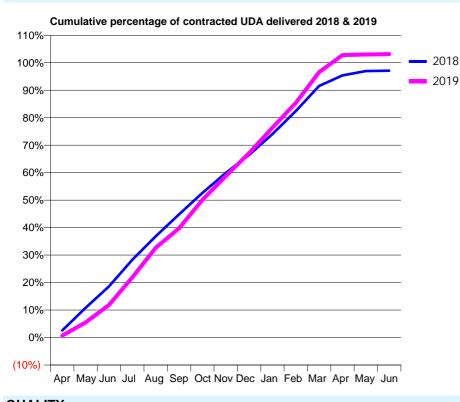
Name or company name	Nationwide Healthcare Providers Ltd
Contract type name	GDS Contract
Purpose of contract	General
Contract start date	01/04/2008
Contract end date	

18/19 Contracted general activity (UDA)	26,101
Carry forward general activity (UDA)	758
18/19 Contracted orthodontic activity (UOA)	0
Carry forward orthodontic activity (UOA)	0
Baseline contract value	£637,613.49

ACCESS*







	Adjusted Scheduled Act	ivity (UDA)
Month	2018	2019
April	674	184
May	2,824	1,437
June	4,857	3,086
July	7,390	5,711
August	9,612	8,532
September	11,696	10,370
October	13,736	13,068
November	15,628	15,324
December	17,337	17,514
January	19,327	19,938
February	21,513	22,293
March	23,895	25,208
April	24,897	26,828
May	25,309	26,882
June	25,343	26,918

QUALITY						
	Quantity	Base Number	Contract	AT	Region	England
% of FP17s for the same patient ID Re-attending within 3 months - Children	209	4,023	5.2%	10.2%	12.3%	11.8%
% of FP17s for the same patient ID Re-attending within 3 months - Adults	584	8,306	7.0%	13.9%	15.9%	15.7%
% of FP17s for the same patient ID Re-attending between 3 & 9 months - Children	2,311	4,023	57.4%	61.4%	60.2%	58.9%
% of FP17s for the same patient ID Re-attending between 3 & 9 months - Adults	4,215	8,306	50.7%	54.9%	53.0%	50.8%
% of FP17s for Band 1 Urgent Courses	246	12,473	2.0%	8.3%	9.1%	9.1%
% of FP17s Relating to Free Repair or Replacements	48	12,473	0.4%	0.9%	1.0%	0.8%
% of FP17s Relating to Continuations	127	12,473	1.0%	0.9%	1.0%	0.9%
% of Patients satisfied with the dentistry they have received	11	13	84.6%	92.1%	93.2%	92.5%
% of Patients satisfied with the time they had to wait for an appointment	11	13	84.6%	86.9%	88.1%	87.0%

^{*} This is based on patients treated on this contract for their most recent course of treatment.



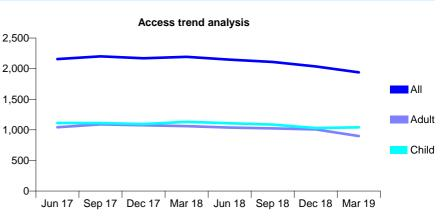
Q52 - Vital Signs At a Glance Contract Report for 772038/0001 - Year end March 2019

Name or company name	MR Z HUSSAIN
Contract type name	GDS Contract
Purpose of contract	General
Contract start date	01/04/2006
Contract end date	

18/19 Contracted general activity (UDA)	5,331
Carry forward general activity (UDA)	0
18/19 Contracted orthodontic activity (UOA)	0
Carry forward orthodontic activity (UOA)	0
Baseline contract value	£127,107.47

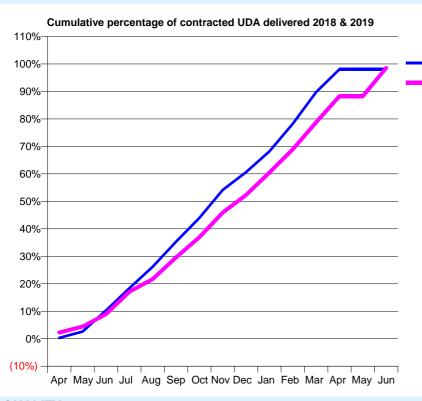
ACCESS*





2018

ACTIVITY



	Adjusted Scheduled Acti	vity (UDA)
Month	2018	2019
April	18	122
May	160	234
June	629	475
July	1,123	911
August	1,601	1,157
September	2,157	1,576
October	2,687	1,970
November	3,310	2,448
December	3,706	2,789
January	4,167	3,224
February	4,781	3,676
March	5,485	4,199
April	5,995	4,707
May	5,995	4,707
June	5,995	5,253

	Quantity	Base Number	Contract	AT	Region	England
% of FP17s for the same patient ID Re-attending within 3 months - Children	44	2,135	2.1%	10.2%	12.3%	11.8%
% of FP17s for the same patient ID Re-attending within 3 months - Adults	64	1,090	5.9%	13.9%	15.9%	15.7%
% of FP17s for the same patient ID Re-attending between 3 & 9 months - Children	1,828	2,135	85.6%	61.4%	60.2%	58.9%
% of FP17s for the same patient ID Re-attending between 3 & 9 months - Adults	839	1,090	77.0%	54.9%	53.0%	50.8%
% of FP17s for Band 1 Urgent Courses	60	3,251	1.8%	8.3%	9.1%	9.1%
% of FP17s Relating to Free Repair or Replacements	1	3,251	0.0%	0.9%	1.0%	0.8%
% of FP17s Relating to Continuations	0	3,251	0.0%	0.9%	1.0%	0.9%
% of Patients satisfied with the dentistry they have received	0	0	N/A	92.1%	93.2%	92.5%
% of Patients satisfied with the time they had to wait for an appointment	0	0	N/A	86.9%	88.1%	87.0%

^{*} This is based on patients treated on this contract for their most recent course of treatment.

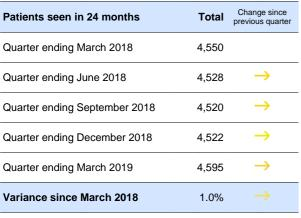


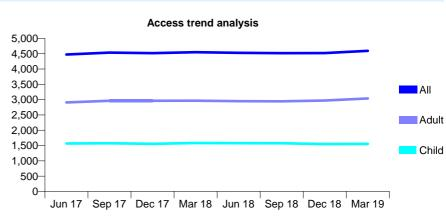
Q52 - Vital Signs At a Glance Contract Report for 773867/0002 - Year end March 2019

Name or company name	MR PK TSAKPO
Contract type name	GDS Contract
Purpose of contract	General
Contract start date	19/08/2015
Contract end date	

18/19 Contracted general activity (UDA)	15,240
Carry forward general activity (UDA)	0
18/19 Contracted orthodontic activity (UOA)	0
Carry forward orthodontic activity (UOA)	0
Baseline contract value	£404,259.27

ACCESS*

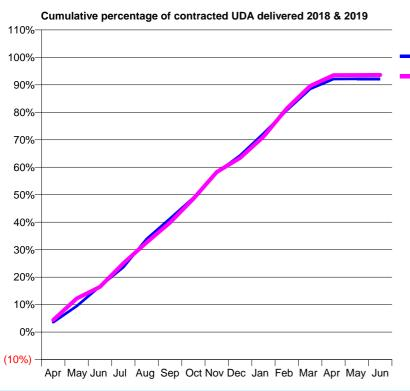




2018

2019

ACTIVITY



Adjusted Scheduled Activity (UDA)					
Month	2018	2019			
April	549	669			
May	1,442	1,863			
June	2,537	2,510			
July	3,596	3,813			
August	5,167	4,978			
September	6,298	6,076			
October	7,451	7,395			
November	8,843	8,879			
December	9,800	9,659			
January	11,015	10,836			
February	12,297	12,403			
March	13,486	13,648			
April	14,036	14,248			
May	14,044	14,256			
June	14,045	14,264			

407.						
	Quantity	Base Number	Contract	AT	Region	England
% of FP17s for the same patient ID Re-attending within 3 months - Children	265	2,946	9.0%	10.2%	12.3%	11.8%
% of FP17s for the same patient ID Re-attending within 3 months - Adults	753	4,878	15.4%	13.9%	15.9%	15.7%
% of FP17s for the same patient ID Re-attending between 3 & 9 months - Children	1,825	2,946	61.9%	61.4%	60.2%	58.9%
% of FP17s for the same patient ID Re-attending between 3 & 9 months - Adults	2,655	4,878	54.4%	54.9%	53.0%	50.8%
% of FP17s for Band 1 Urgent Courses	483	7,919	6.1%	8.3%	9.1%	9.1%
% of FP17s Relating to Free Repair or Replacements	53	7,919	0.7%	0.9%	1.0%	0.8%
% of FP17s Relating to Continuations	45	7,919	0.6%	0.9%	1.0%	0.9%
% of Patients satisfied with the dentistry they have received	2	2	N/A	92.1%	93.2%	92.5%
% of Patients satisfied with the time they had to wait for an appointment	2	2	N/A	86.9%	88.1%	87.0%

^{*} This is based on patients treated on this contract for their most recent course of treatment.

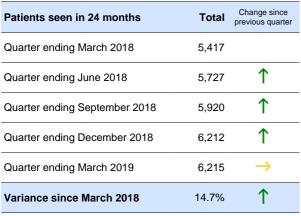


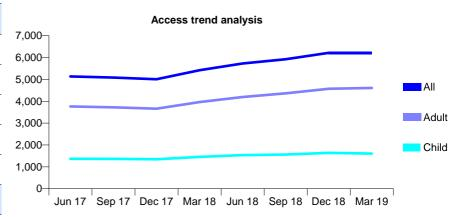
Q52 - Vital Signs At a Glance Contract Report for 776033/0001 - Year end March 2019

Name or company name	Mr EA Fowode
Contract type name	GDS Contract
Purpose of contract	General
Contract start date	01/11/2006
Contract end date	

18/19 Contracted general activity (UDA)	18,800
Carry forward general activity (UDA)	0
18/19 Contracted orthodontic activity (UOA)	0
Carry forward orthodontic activity (UOA)	0
Baseline contract value	£452,518.03

ACCESS*

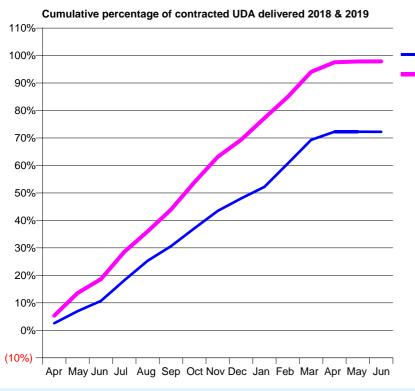




2018

2019

ACTIVITY



Adjusted Scheduled Activity (UDA)				
Month	2018	2019		
April	485	1,006		
May	1,311	2,559		
June	2,015	3,503		
July	3,418	5,365		
August	4,760	6,771		
September	5,760	8,266		
October	6,978	10,127		
November	8,173	11,868		
December	9,020	13,033		
January	9,816	14,513		
February	11,413	15,974		
March	13,029	17,679		
April	13,583	18,339		
May	13,583	18,392		
June	13,580	18,395		

	Quantity	Base Number	Contract	AT	Region	England
% of FP17s for the same patient ID Re-attending within 3 months - Children	298	2,799	10.6%	10.2%	12.3%	11.8%
% of FP17s for the same patient ID Re-attending within 3 months - Adults	645	6,966	9.3%	13.9%	15.9%	15.7%
% of FP17s for the same patient ID Re-attending between 3 & 9 months - Children	1,741	2,799	62.2%	61.4%	60.2%	58.9%
% of FP17s for the same patient ID Re-attending between 3 & 9 months - Adults	4,169	6,966	59.8%	54.9%	53.0%	50.8%
% of FP17s for Band 1 Urgent Courses	455	9,791	4.6%	8.3%	9.1%	9.1%
% of FP17s Relating to Free Repair or Replacements	90	9,791	0.9%	0.9%	1.0%	0.8%
% of FP17s Relating to Continuations	26	9,791	0.3%	0.9%	1.0%	0.9%
% of Patients satisfied with the dentistry they have received	1	1	N/A	92.1%	93.2%	92.5%
% of Patients satisfied with the time they had to wait for an appointment	1	1	N/A	86.9%	88.1%	87.0%

^{*} This is based on patients treated on this contract for their most recent course of treatment.



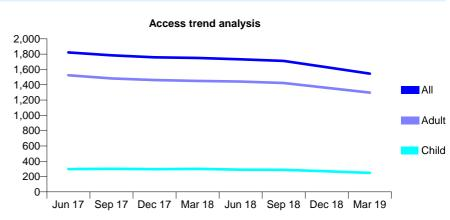
Q52 - Vital Signs At a Glance Contract Report for 776076/0001 - Year end March 2019

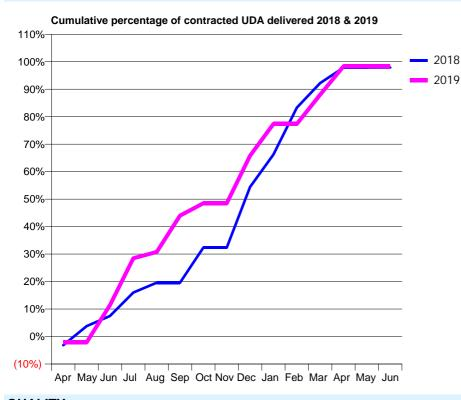
Name or company name	Bingley Dental Practice
Contract type name	GDS Contract
Purpose of contract	General
Contract start date	19/05/2011
Contract end date	

18/19 Contracted general activity (UDA)	5,981
Carry forward general activity (UDA)	127
18/19 Contracted orthodontic activity (UOA)	0
Carry forward orthodontic activity (UOA)	0
Baseline contract value	£168,275.43

ACCESS*

Patients seen in 24 months	Total	Change since previous quarter
Quarter ending March 2018	1,750	
Quarter ending June 2018	1,732	\
Quarter ending September 2018	1,711	1
Quarter ending December 2018	1,629	1
Quarter ending March 2019	1,545	1
Variance since March 2018	(11.7%)	↓





Adjusted Scheduled Activity (UD/			
Month	2018	2019	
April	-190	-127	
May	226	-127	
June	448	683	
July	957	1,703	
August	1,172	1,841	
September	1,172	2,631	
October	1,935	2,900	
November	1,935	2,900	
December	3,254	3,936	
January	3,962	4,627	
February	4,980	4,627	
March	5,514	5,263	
April	5,853	5,882	
May	5,853	5,881	
June	5,854	5,881	

QUALITY						
	Quantity	Base Number	Contract	AT	Region	England
% of FP17s for the same patient ID Re-attending within 3 months - Children	59	495	11.9%	10.2%	12.3%	11.8%
% of FP17s for the same patient ID Re-attending within 3 months - Adults	261	2,212	11.8%	13.9%	15.9%	15.7%
% of FP17s for the same patient ID Re-attending between 3 & 9 months - Children	361	495	72.9%	61.4%	60.2%	58.9%
% of FP17s for the same patient ID Re-attending between 3 & 9 months - Adults	1,687	2,212	76.3%	54.9%	53.0%	50.8%
% of FP17s for Band 1 Urgent Courses	142	2,781	5.1%	8.3%	9.1%	9.1%
% of FP17s Relating to Free Repair or Replacements	37	2,781	1.3%	0.9%	1.0%	0.8%
% of FP17s Relating to Continuations	21	2,781	0.8%	0.9%	1.0%	0.9%
% of Patients satisfied with the dentistry they have received	2	2	N/A	92.1%	93.2%	92.5%
% of Patients satisfied with the time they had to wait for an appointment	2	2	N/A	86.9%	88.1%	87.0%

^{*} This is based on patients treated on this contract for their most recent course of treatment.

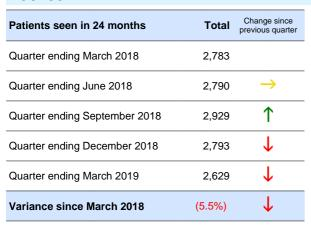


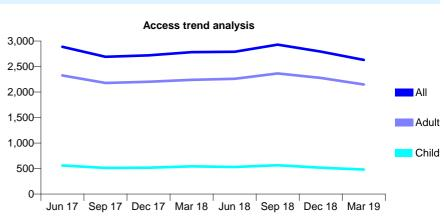
Q52 - Vital Signs At a Glance Contract Report for 776777/0001 - Year end March 2019

Name or company name	MR HR LETUKA
Contract type name	PDS Contract
Purpose of contract	General
Contract start date	16/02/2008
Contract end date	15/02/2023

18/19 Contracted general activity (UDA)	9,700
Carry forward general activity (UDA)	0
18/19 Contracted orthodontic activity (UOA)	0
Carry forward orthodontic activity (UOA)	0
Baseline contract value	£309,031.06

ACCESS*

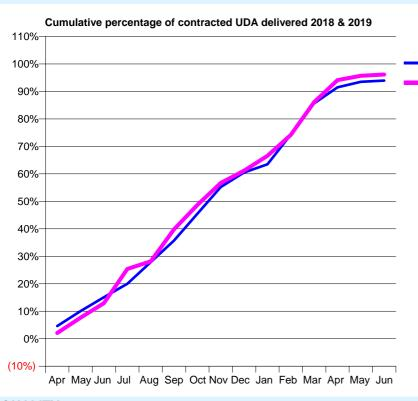




2018

2019

ACTIVITY



	Adjusted Scheduled Activity (UDA)			
Month	2018	2019		
April	448	202		
May	976	745		
June	1,466	1,256		
July	1,941	2,460		
August	2,701	2,730		
September	3,464	3,862		
October	4,412	4,722		
November	5,353	5,497		
December	5,869	5,932		
January	6,157	6,455		
February	7,206	7,196		
March	8,308	8,352		
April	8,872	9,129		
May	9,068	9,281		
June	9,111	9,325		

	Quantity	Base Number	Contract	AT	Region	England
% of FP17s for the same patient ID Re-attending within 3 months - Children	76	820	9.3%	10.2%	12.3%	11.8%
% of FP17s for the same patient ID Re-attending within 3 months - Adults	474	3,276	14.5%	13.9%	15.9%	15.7%
% of FP17s for the same patient ID Re-attending between 3 & 9 months - Children	484	820	59.0%	61.4%	60.2%	58.9%
% of FP17s for the same patient ID Re-attending between 3 & 9 months - Adults	1,712	3,276	52.3%	54.9%	53.0%	50.8%
% of FP17s for Band 1 Urgent Courses	250	4,126	6.1%	8.3%	9.1%	9.1%
% of FP17s Relating to Free Repair or Replacements	0	4,126	0.0%	0.9%	1.0%	0.8%
% of FP17s Relating to Continuations	114	4,126	2.8%	0.9%	1.0%	0.9%
% of Patients satisfied with the dentistry they have received	0	0	N/A	92.1%	93.2%	92.5%
% of Patients satisfied with the time they had to wait for an appointment	0	0	N/A	86.9%	88.1%	87.0%

^{*} This is based on patients treated on this contract for their most recent course of treatment.



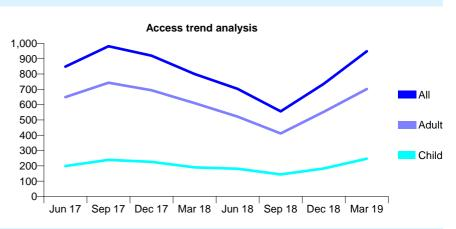
Q52 - Vital Signs At a Glance Contract Report for 776777/0002 - Year end March 2019

Name or company name	MR HR LETUKA
Contract type name	PDS Contract
Purpose of contract	General
Contract start date	24/06/2008
Contract end date	23/06/2023

18/19 Contracted general activity (UDA)	2,300
Carry forward general activity (UDA)	-46
18/19 Contracted orthodontic activity (UOA)	0
Carry forward orthodontic activity (UOA)	0
Baseline contract value	£67,973.25

ACCESS*

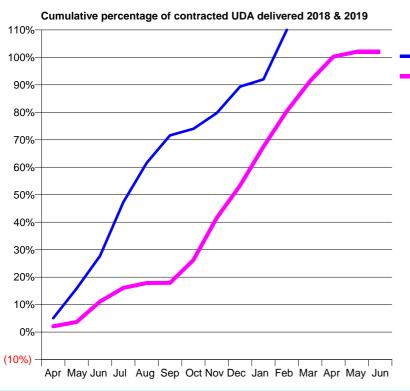
Patients seen in 24 months	Total	Change since previous quarter
Quarter ending March 2018	800	
Quarter ending June 2018	703	1
Quarter ending September 2018	556	1
Quarter ending December 2018	736	1
Quarter ending March 2019	949	1
Variance since March 2018	18.6%	1



2018

2019

ACTIVITY



	Adjusted Scheduled Activi	ty (UDA)
Month	2018	2019
April	117	49
May	365	85
June	637	256
July	1,087	371
August	1,416	411
September	1,647	412
October	1,702	603
November	1,834	956
December	2,055	1,227
January	2,116	1,552
February	2,530	1,850
March	2,565	2,102
April	2,565	2,306
May	2,577	2,347
June	2,577	2,347

QUALITY

407.						
	Quantity	Base Number	Contract	AT	Region	England
% of FP17s for the same patient ID Re-attending within 3 months - Children	6	262	2.3%	10.2%	12.3%	11.8%
% of FP17s for the same patient ID Re-attending within 3 months - Adults	48	727	6.6%	13.9%	15.9%	15.7%
% of FP17s for the same patient ID Re-attending between 3 & 9 months - Children	77	262	29.4%	61.4%	60.2%	58.9%
% of FP17s for the same patient ID Re-attending between 3 & 9 months - Adults	133	727	18.3%	54.9%	53.0%	50.8%
% of FP17s for Band 1 Urgent Courses	110	1,071	10.3%	8.3%	9.1%	9.1%
% of FP17s Relating to Free Repair or Replacements	0	1,071	0.0%	0.9%	1.0%	0.8%
% of FP17s Relating to Continuations	11	1,071	1.0%	0.9%	1.0%	0.9%
% of Patients satisfied with the dentistry they have received	0	0	N/A	92.1%	93.2%	92.5%
% of Patients satisfied with the time they had to wait for an appointment	0	0	N/A	86.9%	88.1%	87.0%

^{*} This is based on patients treated on this contract for their most recent course of treatment.

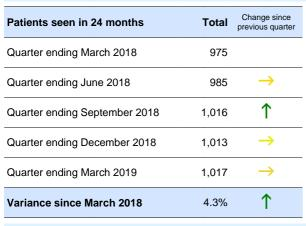


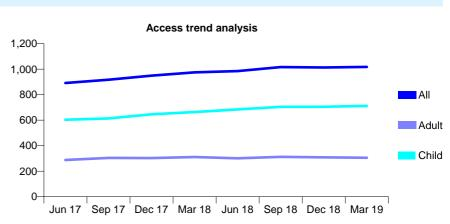
Q52 - Vital Signs At a Glance Contract Report for 782815/0001 - Year end March 2019

Name or company name	MR OJ WAINWRIGHT
Contract type name	GDS Contract
Purpose of contract	General
Contract start date	01/02/2015
Contract end date	

18/19 Contracted general activity (UDA)	2,182
Carry forward general activity (UDA)	-5
18/19 Contracted orthodontic activity (UOA)	0
Carry forward orthodontic activity (UOA)	0
Baseline contract value	£48,121.22

ACCESS*

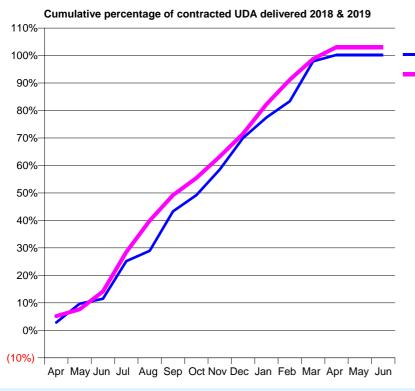




2018

2019

ACTIVITY



	Adjusted Scheduled Activity	ty (UDA)
Month	2018	2019
April	62	113
May	211	167
June	251	308
July	549	622
August	632	871
September	944	1,074
October	1,074	1,209
November	1,277	1,380
December	1,527	1,562
January	1,690	1,795
February	1,819	1,990
March	2,136	2,155
April	2,187	2,249
May	2,187	2,249
June	2,187	2,249

	Quantity	Base Number	Contract	AT	Region	England
% of FP17s for the same patient ID Re-attending within 3 months - Children	114	1,209	9.4%	10.2%	12.3%	11.8%
% of FP17s for the same patient ID Re-attending within 3 months - Adults	55	328	16.8%	13.9%	15.9%	15.7%
% of FP17s for the same patient ID Re-attending between 3 & 9 months - Children	812	1,209	67.2%	61.4%	60.2%	58.9%
% of FP17s for the same patient ID Re-attending between 3 & 9 months - Adults	206	328	62.8%	54.9%	53.0%	50.8%
% of FP17s for Band 1 Urgent Courses	27	1,552	1.7%	8.3%	9.1%	9.1%
% of FP17s Relating to Free Repair or Replacements	9	1,552	0.6%	0.9%	1.0%	0.8%
% of FP17s Relating to Continuations	0	1,552	0.0%	0.9%	1.0%	0.9%
% of Patients satisfied with the dentistry they have received	0	0	N/A	92.1%	93.2%	92.5%
% of Patients satisfied with the time they had to wait for an appointment	0	0	N/A	86.9%	88.1%	87.0%

^{*} This is based on patients treated on this contract for their most recent course of treatment.

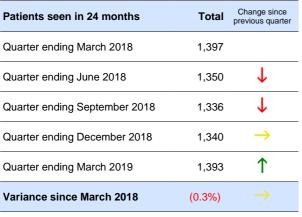


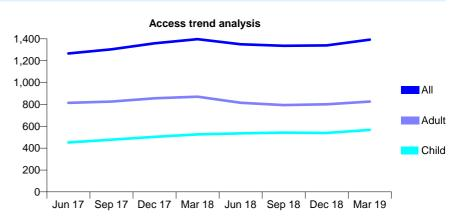
Q52 - Vital Signs At a Glance Contract Report for 793396/0001 - Year end March 2019

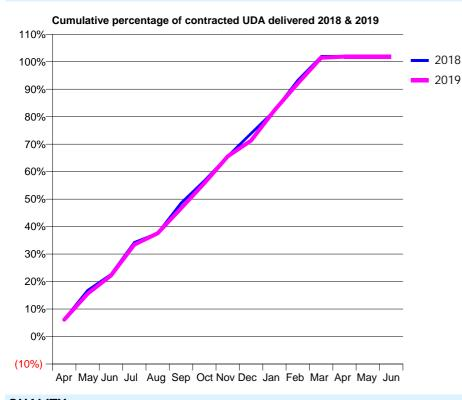
Name or company name	MR JP SIWEK
Contract type name	GDS Contract
Purpose of contract	General
Contract start date	01/04/2006
Contract end date	

18/19 Contracted general activity (UDA)	3,533
Carry forward general activity (UDA)	-65
18/19 Contracted orthodontic activity (UOA)	0
Carry forward orthodontic activity (UOA)	0
Baseline contract value	£96,439.71

ACCESS*







Adjusted Scheduled Activi	ty (UDA)
2018	2019
221	217
593	551
798	784
1,209	1,182
1,329	1,327
1,714	1,648
2,003	1,972
2,318	2,317
2,611	2,520
2,903	2,909
3,293	3,255
3,598	3,584
3,598	3,599
3,598	3,599
3,598	3,599
	2018 221 593 798 1,209 1,329 1,714 2,003 2,318 2,611 2,903 3,293 3,598 3,598 3,598

QUALITY						
	Quantity	Base Number	Contract	AT	Region	England
% of FP17s for the same patient ID Re-attending within 3 months - Children	103	715	14.4%	10.2%	12.3%	11.8%
% of FP17s for the same patient ID Re-attending within 3 months - Adults	176	983	17.9%	13.9%	15.9%	15.7%
% of FP17s for the same patient ID Re-attending between 3 & 9 months - Children	328	715	45.9%	61.4%	60.2%	58.9%
% of FP17s for the same patient ID Re-attending between 3 & 9 months - Adults	503	983	51.2%	54.9%	53.0%	50.8%
% of FP17s for Band 1 Urgent Courses	29	1,700	1.7%	8.3%	9.1%	9.1%
% of FP17s Relating to Free Repair or Replacements	4	1,700	0.2%	0.9%	1.0%	0.8%
% of FP17s Relating to Continuations	5	1,700	0.3%	0.9%	1.0%	0.9%
% of Patients satisfied with the dentistry they have received	1	1	N/A	92.1%	93.2%	92.5%
% of Patients satisfied with the time they had to wait for an appointment	1	1	N/A	86.9%	88.1%	87.0%

^{*} This is based on patients treated on this contract for their most recent course of treatment.



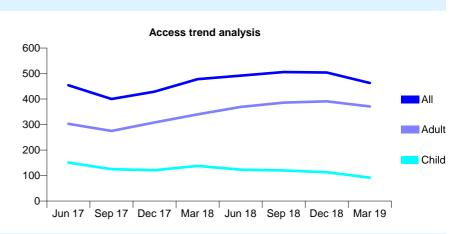
Q52 - Vital Signs At a Glance Contract Report for 800627/0002 - Year end March 2019

Name or company name	Kaushal & Kaushal
Contract type name	GDS Contract
Purpose of contract	General
Contract start date	01/04/2006
Contract end date	

18/19 Contracted general activity (UDA)	1,478
Carry forward general activity (UDA)	50
18/19 Contracted orthodontic activity (UOA)	0
Carry forward orthodontic activity (UOA)	0
Baseline contract value	£33,809.21

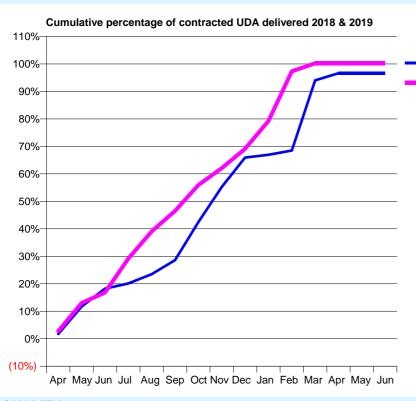
ACCESS*

Patients seen in 24 months	Total	Change since previous quarter
Quarter ending March 2018	478	
Quarter ending June 2018	492	1
Quarter ending September 2018	506	1
Quarter ending December 2018	504	\rightarrow
Quarter ending March 2019	463	1
Variance since March 2018	(3.1%)	1



2018

ACTIVITY



Adjusted Scheduled Activity (UDA)			
Month	2018	2019	
April	25	41	
May	173	192	
June	269	248	
July	297	431	
August	347	577	
September	423	687	
October	627	826	
November	816	918	
December	974	1,022	
January	989	1,171	
February	1,012	1,439	
March	1,390	1,482	
April	1,428	1,482	
May	1,428	1,482	
June	1,428	1,482	

QUALITY

	Quantity	Base Number	Contract	AT	Region	England
% of FP17s for the same patient ID Re-attending within 3 months - Children	9	132	6.8%	10.2%	12.3%	11.8%
% of FP17s for the same patient ID Re-attending within 3 months - Adults	80	579	13.8%	13.9%	15.9%	15.7%
% of FP17s for the same patient ID Re-attending between 3 & 9 months - Children	25	132	18.9%	61.4%	60.2%	58.9%
% of FP17s for the same patient ID Re-attending between 3 & 9 months - Adults	173	579	29.9%	54.9%	53.0%	50.8%
% of FP17s for Band 1 Urgent Courses	78	693	11.3%	8.3%	9.1%	9.1%
% of FP17s Relating to Free Repair or Replacements	11	693	1.6%	0.9%	1.0%	0.8%
% of FP17s Relating to Continuations	26	693	3.8%	0.9%	1.0%	0.9%
% of Patients satisfied with the dentistry they have received	0	0	N/A	92.1%	93.2%	92.5%
% of Patients satisfied with the time they had to wait for an appointment	0	0	N/A	86.9%	88.1%	87.0%

^{*} This is based on patients treated on this contract for their most recent course of treatment.



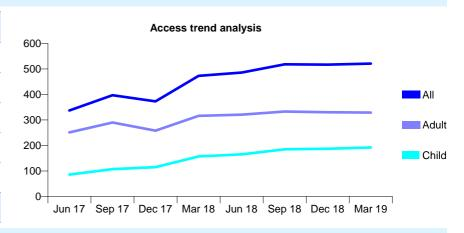
Q52 - Vital Signs At a Glance Contract Report for 800627/0003 - Year end March 2019

Name or company name	Kaushal & Kaushal
Contract type name	GDS Contract
Purpose of contract	General
Contract start date	15/06/2010
Contract end date	

18/19 Contracted general activity (UDA)	1,369
Carry forward general activity (UDA)	-27
18/19 Contracted orthodontic activity (UOA)	0
Carry forward orthodontic activity (UOA)	0
Baseline contract value	£31,885.79

ACCESS*

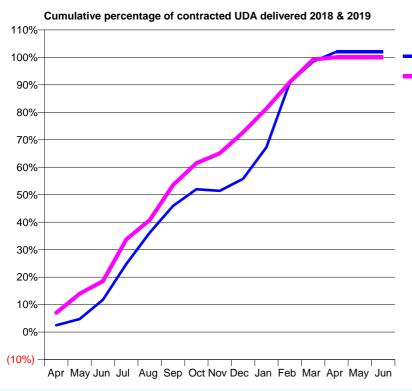
Patients seen in 24 months	Total	Change since previous quarter
Quarter ending March 2018	473	
Quarter ending June 2018	486	1
Quarter ending September 2018	518	1
Quarter ending December 2018	517	\rightarrow
Quarter ending March 2019	521	\rightarrow
Variance since March 2018	10.1%	1



2018

2019

ACTIVITY



Adjusted Scheduled Activity (UDA)			
Month	2018	2019	
April	34	96	
May	65	191	
June	161	254	
July	340	462	
August	495	558	
September	629	733	
October	712	842	
November	704	891	
December	764	995	
January	921	1,114	
February	1,244	1,245	
March	1,348	1,358	
April	1,397	1,369	
May	1,397	1,369	
June	1,397	1,369	

QUALITY

	Quantity	Base Number	Contract	AT	Region	England
% of FP17s for the same patient ID Re-attending within 3 months - Children		256	5.9%	10.2%	12.3%	11.8%
% of FP17s for the same patient ID Re-attending within 3 months - Adults	26	412	6.3%	13.9%	15.9%	15.7%
% of FP17s for the same patient ID Re-attending between 3 & 9 months - Children	78	256	30.5%	61.4%	60.2%	58.9%
% of FP17s for the same patient ID Re-attending between 3 & 9 months - Adults	94	412	22.8%	54.9%	53.0%	50.8%
% of FP17s for Band 1 Urgent Courses	32	661	4.8%	8.3%	9.1%	9.1%
% of FP17s Relating to Free Repair or Replacements	6	661	0.9%	0.9%	1.0%	0.8%
% of FP17s Relating to Continuations	10	661	1.5%	0.9%	1.0%	0.9%
% of Patients satisfied with the dentistry they have received		0	N/A	92.1%	93.2%	92.5%
% of Patients satisfied with the time they had to wait for an appointment	0	0	N/A	86.9%	88.1%	87.0%

^{*} This is based on patients treated on this contract for their most recent course of treatment.

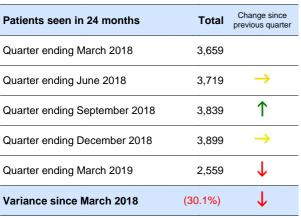


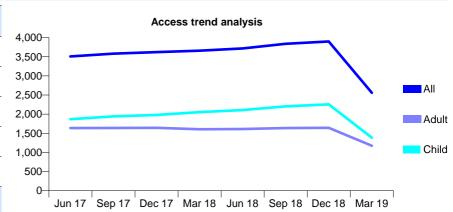
Q52 - Vital Signs At a Glance Contract Report for 811246/0001 - Year end March 2019

Name or company name	MR CJ FINNERTY
Contract type name	PDS Contract
Purpose of contract	General
Contract start date	01/04/2006
Contract end date	31/12/2018

18/19 Contracted general activity (UDA)	8,398
Carry forward general activity (UDA)	0
18/19 Contracted orthodontic activity (UOA)	0
Carry forward orthodontic activity (UOA)	0
Baseline contract value	£252,731.29

ACCESS*

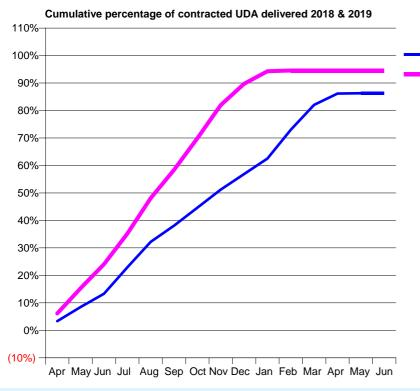




2018

2019

ACTIVITY



Adjusted Scheduled Activity (UDA)				
Month	2018	2019		
April	373	515		
May	953	1,289		
June	1,489	2,019		
July	2,566	2,954		
August	3,603	4,038		
September	4,264	4,903		
October	4,999	5,870		
November	5,735	6,883		
December	6,368	7,533		
January	6,997	7,919		
February	8,174	7,941		
March	9,189	7,941		
April	9,648	7,942		
May	9,662	7,942		
June	9,661	7,942		

1.5						
	Quantity	Base Number	Contract	AT	Region	England
% of FP17s for the same patient ID Re-attending within 3 months - Children	215	2,777	7.7%	10.2%	12.3%	11.8%
% of FP17s for the same patient ID Re-attending within 3 months - Adults	270	1,558	17.3%	13.9%	15.9%	15.7%
% of FP17s for the same patient ID Re-attending between 3 & 9 months - Children	1,742	2,777	62.7%	61.4%	60.2%	58.9%
% of FP17s for the same patient ID Re-attending between 3 & 9 months - Adults	796	1,558	51.1%	54.9%	53.0%	50.8%
% of FP17s for Band 1 Urgent Courses	310	4,142	7.5%	8.3%	9.1%	9.1%
% of FP17s Relating to Free Repair or Replacements	4	4,142	0.1%	0.9%	1.0%	0.8%
% of FP17s Relating to Continuations	0	4,142	0.0%	0.9%	1.0%	0.9%
% of Patients satisfied with the dentistry they have received	1	1	N/A	92.1%	93.2%	92.5%
% of Patients satisfied with the time they had to wait for an appointment	1	1	N/A	86.9%	88.1%	87.0%

^{*} This is based on patients treated on this contract for their most recent course of treatment.



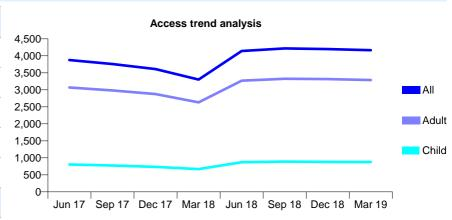
Q52 - Vital Signs At a Glance Contract Report for 811459/0001 - Year end March 2019

Name or company name	MR MA SILVESTER
Contract type name	GDS Contract
Purpose of contract	General and Orthodontic
Contract start date	01/04/2006
Contract end date	

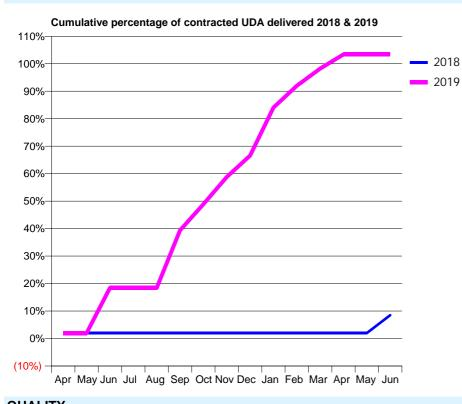
18/19 Contracted general activity (UDA)	9,000
Carry forward general activity (UDA)	-180
18/19 Contracted orthodontic activity (UOA)	250
Carry forward orthodontic activity (UOA)	-5
Baseline contract value	£296,981.93

ACCESS*

Patients seen in 24 months	Total	Change since previous quarter
Quarter ending March 2018	3,302	
Quarter ending June 2018	4,142	1
Quarter ending September 2018	4,218	\rightarrow
Quarter ending December 2018	4,199	\rightarrow
Quarter ending March 2019	4,166	\rightarrow
Variance since March 2018	26.2%	1



2019



	ity (UDA)	
Month	2018	2019
April	180	180
May	180	180
June	180	1,659
July	180	1,659
August	180	1,659
September	180	3,542
October	180	4,400
November	180	5,291
December	180	5,991
January	180	7,563
February	180	8,279
March	180	8,840
April	180	9,304
May	180	9,304
June	766	9,305
	· · · · · · · · · · · · · · · · · · ·	

QUALITY						
	Quantity	Base Number	Contract	AT	Region	England
% of FP17s for the same patient ID Re-attending within 3 months - Children	93	1,841	5.1%	10.2%	12.3%	11.8%
% of FP17s for the same patient ID Re-attending within 3 months - Adults	654	7,309	8.9%	13.9%	15.9%	15.7%
% of FP17s for the same patient ID Re-attending between 3 & 9 months - Children	424	1,841	23.0%	61.4%	60.2%	58.9%
% of FP17s for the same patient ID Re-attending between 3 & 9 months - Adults	2,233	7,309	30.6%	54.9%	53.0%	50.8%
% of FP17s for Band 1 Urgent Courses	320	4,652	6.9%	8.3%	9.1%	9.1%
% of FP17s Relating to Free Repair or Replacements	48	4,652	1.0%	0.9%	1.0%	0.8%
% of FP17s Relating to Continuations	9	4,652	0.2%	0.9%	1.0%	0.9%
% of Patients satisfied with the dentistry they have received	0	0	N/A	92.1%	93.2%	92.5%
% of Patients satisfied with the time they had to wait for an appointment	0	0	N/A	86.9%	88.1%	87.0%

^{*} This is based on patients treated on this contract for their most recent course of treatment.

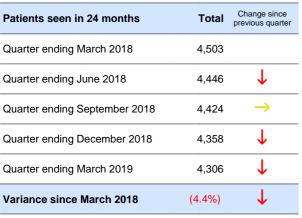


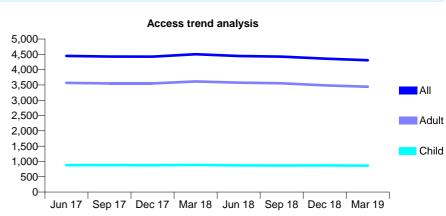
Q52 - Vital Signs At a Glance Contract Report for 812080/0001 - Year end March 2019

Name or company name	MR PA BENNETT
Contract type name	GDS Contract
Purpose of contract	General
Contract start date	01/04/2006
Contract end date	

18/19 Contracted general activity (UDA)	17,017
Carry forward general activity (UDA)	0
18/19 Contracted orthodontic activity (UOA)	0
Carry forward orthodontic activity (UOA)	0
Baseline contract value	£353,312.26

ACCESS*

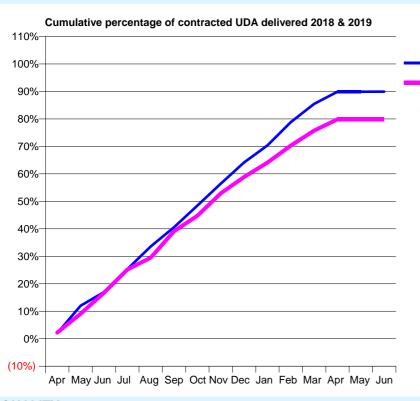




2018

2019

ACTIVITY



,	Adjusted Scheduled Acti	vity (UDA)
Month	2018	2019
April	346	376
May	2,045	1,546
June	2,887	2,843
July	4,311	4,280
August	5,715	5,021
September	6,903	6,655
October	8,246	7,613
November	9,605	8,999
December	10,918	10,011
January	11,970	10,904
February	13,411	11,960
March	14,544	12,886
April	15,296	13,583
May	15,298	13,583
June	15,300	13,586

QUALITY

	Quantity	Base Number	Contract	AT	Region	England
% of FP17s for the same patient ID Re-attending within 3 months - Children	121	1,384	8.7%	10.2%	12.3%	11.8%
% of FP17s for the same patient ID Re-attending within 3 months - Adults	558	5,376	10.4%	13.9%	15.9%	15.7%
% of FP17s for the same patient ID Re-attending between 3 & 9 months - Children	974	1,384	70.4%	61.4%	60.2%	58.9%
% of FP17s for the same patient ID Re-attending between 3 & 9 months - Adults	3,984	5,376	74.1%	54.9%	53.0%	50.8%
% of FP17s for Band 1 Urgent Courses	69	6,760	1.0%	8.3%	9.1%	9.1%
% of FP17s Relating to Free Repair or Replacements	48	6,760	0.7%	0.9%	1.0%	0.8%
% of FP17s Relating to Continuations	61	6,760	0.9%	0.9%	1.0%	0.9%
% of Patients satisfied with the dentistry they have received	3	3	N/A	92.1%	93.2%	92.5%
% of Patients satisfied with the time they had to wait for an appointment	3	3	N/A	86.9%	88.1%	87.0%

^{*} This is based on patients treated on this contract for their most recent course of treatment.



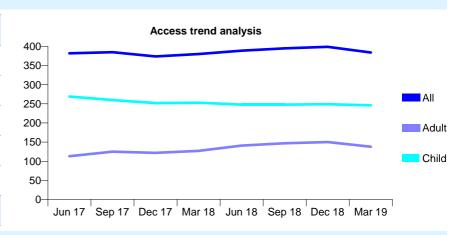
Q52 - Vital Signs At a Glance Contract Report for 812315/0001 - Year end March 2019

Name or company name	MR PS JEAVONS
Contract type name	GDS Contract
Purpose of contract	General
Contract start date	01/04/2006
Contract end date	

18/19 Contracted general activity (UDA)	960
Carry forward general activity (UDA)	0
18/19 Contracted orthodontic activity (UOA)	0
Carry forward orthodontic activity (UOA)	0
Baseline contract value	£24,057.37

ACCESS*

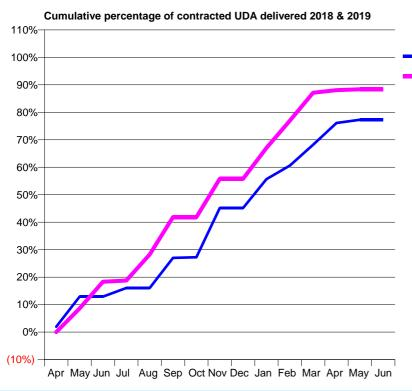
Patients seen in 24 months	Total	Change since previous quarter
Quarter ending March 2018	380	
Quarter ending June 2018	389	1
Quarter ending September 2018	395	\rightarrow
Quarter ending December 2018	399	\rightarrow
Quarter ending March 2019	384	1
Variance since March 2018	1.1%	\rightarrow



2018

2019

ACTIVITY



Adjusted Scheduled Activity	ty (UDA)
2018	2019
19	0
124	83
124	176
154	180
154	271
259	401
261	401
433	535
433	535
535	643
582	738
655	836
731	845
742	848
742	848
	2018 19 124 124 154 154 259 261 433 433 535 582 655 731 742

QO/LLITT						
	Quantity	Base Number	Contract	AT	Region	England
% of FP17s for the same patient ID Re-attending within 3 months - Children	29	385	7.5%	10.2%	12.3%	11.8%
% of FP17s for the same patient ID Re-attending within 3 months - Adults	23	110	20.9%	13.9%	15.9%	15.7%
% of FP17s for the same patient ID Re-attending between 3 & 9 months - Children	235	385	61.0%	61.4%	60.2%	58.9%
% of FP17s for the same patient ID Re-attending between 3 & 9 months - Adults	15	110	13.6%	54.9%	53.0%	50.8%
% of FP17s for Band 1 Urgent Courses	1	454	0.2%	8.3%	9.1%	9.1%
% of FP17s Relating to Free Repair or Replacements	0	454	0.0%	0.9%	1.0%	0.8%
% of FP17s Relating to Continuations	1	454	0.2%	0.9%	1.0%	0.9%
% of Patients satisfied with the dentistry they have received	2	2	N/A	92.1%	93.2%	92.5%
% of Patients satisfied with the time they had to wait for an appointment	2	2	N/A	86.9%	88.1%	87.0%

^{*} This is based on patients treated on this contract for their most recent course of treatment.



All

Adult

Child

Q52 - Vital Signs At a Glance Contract Report for 815888/0001 - Year end March 2019

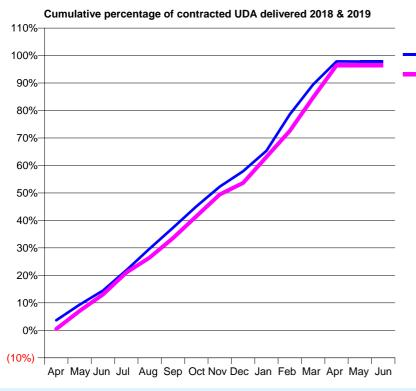
Name or company name	Mr M Patel
Contract type name	GDS Contract
Purpose of contract	General
Contract start date	01/04/2006
Contract end date	

18/19 Contracted general activity (UDA)	18,561
Carry forward general activity (UDA)	406
18/19 Contracted orthodontic activity (UOA)	0
Carry forward orthodontic activity (UOA)	0
Baseline contract value	£449,935.20

ACCESS*



ACTIVITY



	Adjusted Scheduled Acti	vity (UDA)
Month	2018	2019
April	680	92
May	1,731	1,313
June	2,680	2,422
July	4,056	3,902
August	5,524	4,918
September	6,925	6,232
October	8,370	7,703
November	9,703	9,178
December	10,746	9,954
January	12,127	11,708
February	14,587	13,475
March	16,598	15,729
April	18,164	17,889
May	18,154	17,889
June	18,155	17,889

QUALITY

	Quantity	Base Number	Contract	AT	Region	England
% of FP17s for the same patient ID Re-attending within 3 months - Children	182	1,788	10.2%	10.2%	12.3%	11.8%
% of FP17s for the same patient ID Re-attending within 3 months - Adults	657	5,354	12.3%	13.9%	15.9%	15.7%
% of FP17s for the same patient ID Re-attending between 3 & 9 months - Children	1,123	1,788	62.8%	61.4%	60.2%	58.9%
% of FP17s for the same patient ID Re-attending between 3 & 9 months - Adults	3,124	5,354	58.3%	54.9%	53.0%	50.8%
% of FP17s for Band 1 Urgent Courses	305	7,211	4.2%	8.3%	9.1%	9.1%
% of FP17s Relating to Free Repair or Replacements	67	7,211	0.9%	0.9%	1.0%	0.8%
% of FP17s Relating to Continuations	72	7,211	1.0%	0.9%	1.0%	0.9%
% of Patients satisfied with the dentistry they have received	1	1	N/A	92.1%	93.2%	92.5%
% of Patients satisfied with the time they had to wait for an appointment	1	1	N/A	86.9%	88.1%	87.0%

2018

2019

^{*} This is based on patients treated on this contract for their most recent course of treatment.



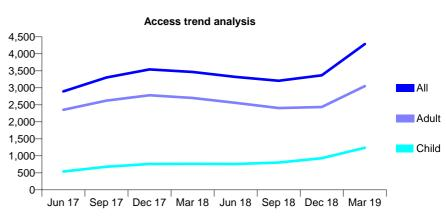
Q52 - Vital Signs At a Glance Contract Report for 822019/0001 - Year end March 2019

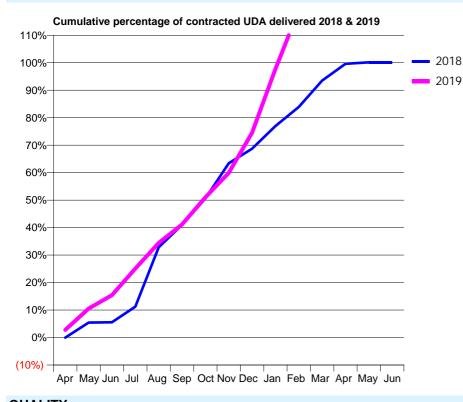
Name or company name	Dr Amjid Siddique
Contract type name	GDS Contract
Purpose of contract	General
Contract start date	01/04/2006
Contract and date	

18/19 Contracted general activity (UDA)	8.918
	-,-
Carry forward general activity (UDA)	-11
18/19 Contracted orthodontic activity (UOA)	0
Carry forward orthodontic activity (UOA)	0
Baseline contract value	£246,834.09

ACCESS*







	Adjusted Scheduled Acti	vity (UDA)
Month	2018	2019
April	-6	248
May	487	938
June	494	1,375
July	1,000	2,237
August	2,928	3,068
September	3,657	3,669
October	4,513	4,549
November	5,657	5,344
December	6,129	6,644
January	6,865	8,715
February	7,482	10,618
March	8,336	12,110
April	8,883	13,684
May	8,929	13,758
June	8,929	13,761

QUALITY						
	Quantity	Base Number	Contract	AT	Region	England
% of FP17s for the same patient ID Re-attending within 3 months - Children	115	1,812	6.3%	10.2%	12.3%	11.8%
% of FP17s for the same patient ID Re-attending within 3 months - Adults	395	3,242	12.2%	13.9%	15.9%	15.7%
% of FP17s for the same patient ID Re-attending between 3 & 9 months - Children	968	1,812	53.4%	61.4%	60.2%	58.9%
% of FP17s for the same patient ID Re-attending between 3 & 9 months - Adults	849	3,242	26.2%	54.9%	53.0%	50.8%
% of FP17s for Band 1 Urgent Courses	183	5,485	3.3%	8.3%	9.1%	9.1%
% of FP17s Relating to Free Repair or Replacements	46	5,485	0.8%	0.9%	1.0%	0.8%
% of FP17s Relating to Continuations	135	5,485	2.5%	0.9%	1.0%	0.9%
% of Patients satisfied with the dentistry they have received	2	2	N/A	92.1%	93.2%	92.5%
% of Patients satisfied with the time they had to wait for an appointment	2	2	N/A	86.9%	88.1%	87.0%

^{*} This is based on patients treated on this contract for their most recent course of treatment.

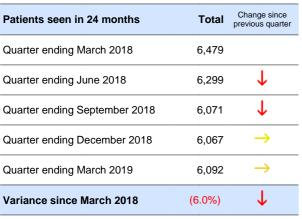


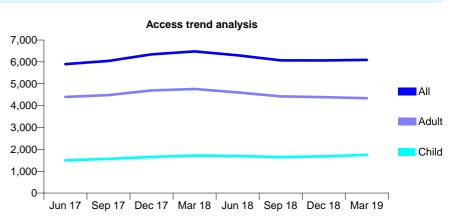
Q52 - Vital Signs At a Glance Contract Report for 827835/0001 - Year end March 2019

Name or company name	Dental Practice Hunslet
Contract type name	GDS Contract
Purpose of contract	General
Contract start date	01/04/2006
Contract end date	

18/19 Contracted general activity (UDA)	17,107
Carry forward general activity (UDA)	-25
18/19 Contracted orthodontic activity (UOA)	0
Carry forward orthodontic activity (UOA)	0
Baseline contract value	£456,019.93

ACCESS*

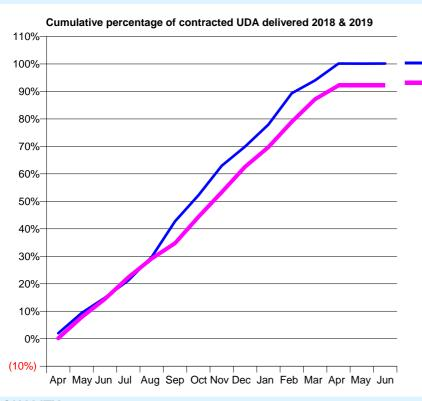




2018

2019

ACTIVITY



	vity (UDA)	
Month	2018	2019
April	343	25
May	1,603	1,340
June	2,554	2,472
July	3,630	3,824
August	5,087	4,992
September	7,308	5,949
October	8,925	7,583
November	10,765	9,128
December	11,957	10,704
January	13,331	11,930
February	15,284	13,507
March	16,085	14,912
April	17,131	15,763
May	17,125	15,766
June	17,132	15,764

QUALITY

	Quantity	Base Number	Contract	AT	Region	England
% of FP17s for the same patient ID Re-attending within 3 months - Children	187	2,102	8.9%	10.2%	12.3%	11.8%
% of FP17s for the same patient ID Re-attending within 3 months - Adults	807	5,727	14.1%	13.9%	15.9%	15.7%
% of FP17s for the same patient ID Re-attending between 3 & 9 months - Children	1,011	2,102	48.1%	61.4%	60.2%	58.9%
% of FP17s for the same patient ID Re-attending between 3 & 9 months - Adults	2,909	5,727	50.8%	54.9%	53.0%	50.8%
% of FP17s for Band 1 Urgent Courses	967	7,686	12.6%	8.3%	9.1%	9.1%
% of FP17s Relating to Free Repair or Replacements	85	7,686	1.1%	0.9%	1.0%	0.8%
% of FP17s Relating to Continuations	7	7,686	0.1%	0.9%	1.0%	0.9%
% of Patients satisfied with the dentistry they have received	1	1	N/A	92.1%	93.2%	92.5%
% of Patients satisfied with the time they had to wait for an appointment	1	1	N/A	86.9%	88.1%	87.0%

^{*} This is based on patients treated on this contract for their most recent course of treatment.



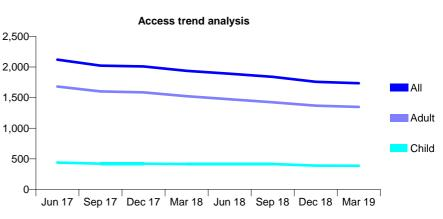
Q52 - Vital Signs At a Glance Contract Report for 827835/0002 - Year end March 2019

Name or company name	Dental Practice Hunslet
Contract type name	GDS Contract
Purpose of contract	General
Contract start date	08/06/2010
Contract end date	

18/19 Contracted general activity (UDA)	6,600
Carry forward general activity (UDA)	74
18/19 Contracted orthodontic activity (UOA)	0
Carry forward orthodontic activity (UOA)	0
Baseline contract value	£175,672.45

ACCESS*

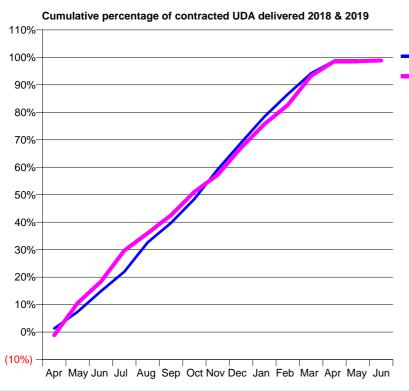




2018

2019

ACTIVITY



	Adjusted Scheduled Activ	ity (UDA)
Month	2018	2019
April	87	-74
May	489	699
June	985	1,214
July	1,450	1,960
August	2,155	2,376
September	2,623	2,807
October	3,197	3,369
November	3,911	3,780
December	4,549	4,430
January	5,176	4,997
February	5,715	5,456
March	6,216	6,158
April	6,518	6,507
May	6,521	6,507
June	6,526	6,524

QUALITY

QO/LETT 1						
	Quantity	Base Number	Contract	AT	Region	England
% of FP17s for the same patient ID Re-attending within 3 months - Children	29	498	5.8%	10.2%	12.3%	11.8%
% of FP17s for the same patient ID Re-attending within 3 months - Adults	261	1,905	13.7%	13.9%	15.9%	15.7%
% of FP17s for the same patient ID Re-attending between 3 & 9 months - Children	206	498	41.4%	61.4%	60.2%	58.9%
% of FP17s for the same patient ID Re-attending between 3 & 9 months - Adults	851	1,905	44.7%	54.9%	53.0%	50.8%
% of FP17s for Band 1 Urgent Courses	253	2,370	10.7%	8.3%	9.1%	9.1%
% of FP17s Relating to Free Repair or Replacements	38	2,370	1.6%	0.9%	1.0%	0.8%
% of FP17s Relating to Continuations	8	2,370	0.3%	0.9%	1.0%	0.9%
% of Patients satisfied with the dentistry they have received	1	1	N/A	92.1%	93.2%	92.5%
% of Patients satisfied with the time they had to wait for an appointment	1	1	N/A	86.9%	88.1%	87.0%

^{*} This is based on patients treated on this contract for their most recent course of treatment.



Adult

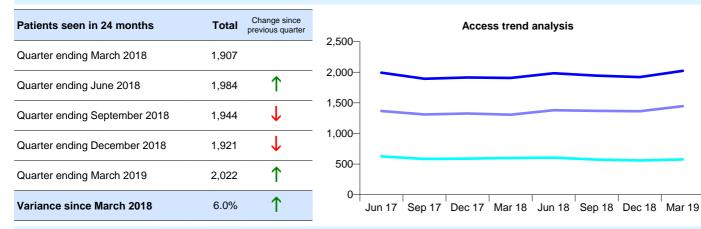
Child

Q52 - Vital Signs At a Glance Contract Report for 829021/0001 - Year end March 2019

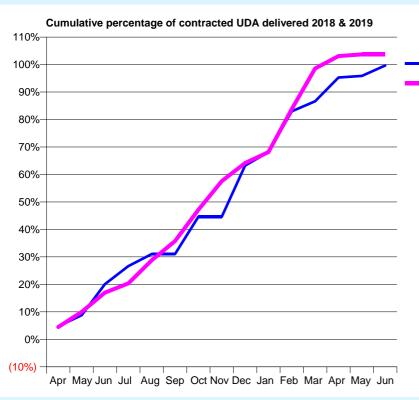
Name or company name	Patel & Laher
Contract type name	GDS Contract
Purpose of contract	General
Contract start date	01/04/2006
Contract end date	

18/19 Contracted general activity (UDA)	5,500
Carry forward general activity (UDA)	21
18/19 Contracted orthodontic activity (UOA)	0
Carry forward orthodontic activity (UOA)	0
Baseline contract value	£136,148.22

ACCESS*



ACTIVITY



	Adjusted Scheduled Activ	vity (UDA)
Month	2018	2019
April	259	246
May	483	550
June	1,104	934
July	1,464	1,119
August	1,706	1,582
September	1,706	1,967
October	2,454	2,593
November	2,454	3,166
December	3,477	3,529
January	3,747	3,747
February	4,564	4,611
March	4,764	5,421
April	5,240	5,669
May	5,272	5,702
June	5,479	5,702

QUALITY

	Quantity	Base Number	Contract	AT	Region	England
% of FP17s for the same patient ID Re-attending within 3 months - Children	58	643	9.0%	10.2%	12.3%	11.8%
% of FP17s for the same patient ID Re-attending within 3 months - Adults	257	1,629	15.8%	13.9%	15.9%	15.7%
% of FP17s for the same patient ID Re-attending between 3 & 9 months - Children	134	643	20.8%	61.4%	60.2%	58.9%
% of FP17s for the same patient ID Re-attending between 3 & 9 months - Adults	369	1,629	22.7%	54.9%	53.0%	50.8%
% of FP17s for Band 1 Urgent Courses	299	2,118	14.1%	8.3%	9.1%	9.1%
% of FP17s Relating to Free Repair or Replacements	0	2,118	0.0%	0.9%	1.0%	0.8%
% of FP17s Relating to Continuations	0	2,118	0.0%	0.9%	1.0%	0.9%
% of Patients satisfied with the dentistry they have received	2	2	N/A	92.1%	93.2%	92.5%
% of Patients satisfied with the time they had to wait for an appointment	1	2	N/A	86.9%	88.1%	87.0%

2019

^{*} This is based on patients treated on this contract for their most recent course of treatment.

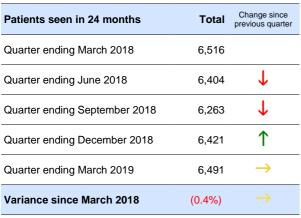


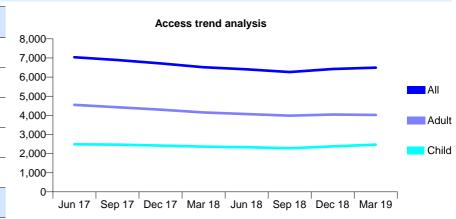
Q52 - Vital Signs At a Glance Contract Report for 834858/0003 - Year end March 2019

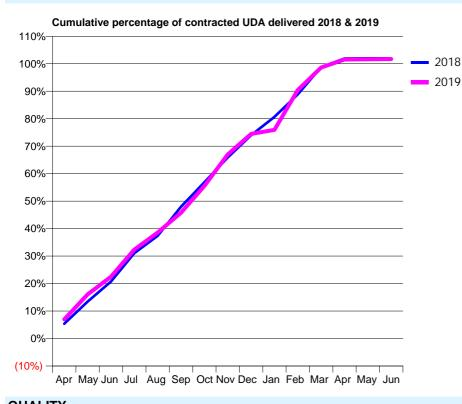
Name or company name	Jem Dental Care Practice Partnership
Contract type name	GDS Contract
Purpose of contract	General
Contract start date	06/05/2014
Contract end date	

18/19 Contracted general activity (UDA)	19,607
Carry forward general activity (UDA)	-383
18/19 Contracted orthodontic activity (UOA)	0
Carry forward orthodontic activity (UOA)	0
Baseline contract value	£605,157.39

ACCESS*







	Adjusted Scheduled Activ	vity (UDA)
Month	2018	2019
April	1,055	1,367
May	2,632	3,146
June	4,059	4,413
July	6,092	6,350
August	7,327	7,562
September	9,400	8,972
October	11,151	10,888
November	12,918	13,133
December	14,500	14,598
January	15,814	14,889
February	17,429	17,733
March	19,369	19,340
April	19,983	19,909
Мау	19,990	19,926
June	19,990	19,942

QUALITY						
	Quantity	Base Number	Contract	AT	Region	England
% of FP17s for the same patient ID Re-attending within 3 months - Children	327	4,059	8.1%	10.2%	12.3%	11.8%
% of FP17s for the same patient ID Re-attending within 3 months - Adults	1,107	6,461	17.1%	13.9%	15.9%	15.7%
% of FP17s for the same patient ID Re-attending between 3 & 9 months - Children	2,582	4,059	63.6%	61.4%	60.2%	58.9%
% of FP17s for the same patient ID Re-attending between 3 & 9 months - Adults	3,826	6,461	59.2%	54.9%	53.0%	50.8%
% of FP17s for Band 1 Urgent Courses	1,032	10,506	9.8%	8.3%	9.1%	9.1%
% of FP17s Relating to Free Repair or Replacements	40	10,506	0.4%	0.9%	1.0%	0.8%
% of FP17s Relating to Continuations	119	10,506	1.1%	0.9%	1.0%	0.9%
% of Patients satisfied with the dentistry they have received	2	2	N/A	92.1%	93.2%	92.5%
% of Patients satisfied with the time they had to wait for an appointment	2	2	N/A	86.9%	88.1%	87.0%

^{*} This is based on patients treated on this contract for their most recent course of treatment.



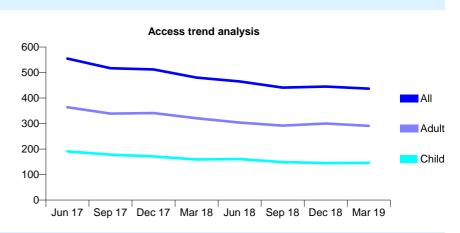
Q52 - Vital Signs At a Glance Contract Report for 838764/0002 - Year end March 2019

Name or company name	MR HM BOTT
Contract type name	GDS Contract
Purpose of contract	General
Contract start date	02/01/2009
Contract end date	

18/19 Contracted general activity (UDA)	1,260
Carry forward general activity (UDA)	-2
18/19 Contracted orthodontic activity (UOA)	0
Carry forward orthodontic activity (UOA)	0
Baseline contract value	£46,208.29

ACCESS*

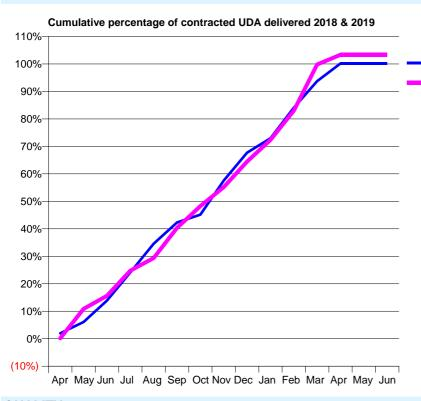
Patients seen in 24 months	Total	Change since previous quarter
Quarter ending March 2018	480	
Quarter ending June 2018	465	1
Quarter ending September 2018	441	1
Quarter ending December 2018	445	\rightarrow
Quarter ending March 2019	437	1
Variance since March 2018	(9.0%)	Ţ



2018

2019

ACTIVITY



Adjusted Scheduled Activity (UDA)			
Month	2018	2019	
April	25	2	
May	77	137	
June	175	197	
July	304	312	
August	436	370	
September	533	508	
October	569	608	
November	725	695	
December	853	812	
January	919	911	
February	1,059	1,046	
March	1,181	1,258	
April	1,262	1,302	
May	1,262	1,302	
June	1,262	1,302	

QUALITY

	Quantity	Base Number	Contract	AT	Region	England
% of FP17s for the same patient ID Re-attending within 3 months - Children	11	222	5.0%	10.2%	12.3%	11.8%
% of FP17s for the same patient ID Re-attending within 3 months - Adults	26	450	5.8%	13.9%	15.9%	15.7%
% of FP17s for the same patient ID Re-attending between 3 & 9 months - Children	139	222	62.6%	61.4%	60.2%	58.9%
% of FP17s for the same patient ID Re-attending between 3 & 9 months - Adults	324	450	72.0%	54.9%	53.0%	50.8%
% of FP17s for Band 1 Urgent Courses	5	655	0.8%	8.3%	9.1%	9.1%
% of FP17s Relating to Free Repair or Replacements	0	655	0.0%	0.9%	1.0%	0.8%
% of FP17s Relating to Continuations	12	655	1.8%	0.9%	1.0%	0.9%
% of Patients satisfied with the dentistry they have received	1	1	N/A	92.1%	93.2%	92.5%
% of Patients satisfied with the time they had to wait for an appointment	1	1	N/A	86.9%	88.1%	87.0%

^{*} This is based on patients treated on this contract for their most recent course of treatment.

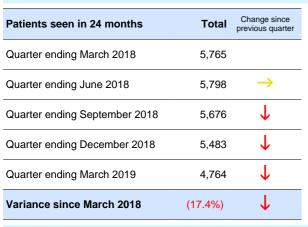


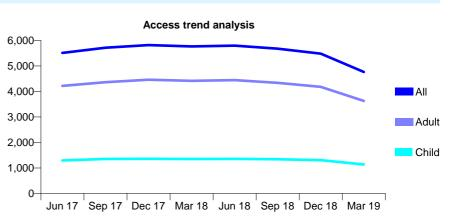
Q52 - Vital Signs At a Glance Contract Report for 841579/0001 - Year end March 2019

Name or company name	MR JS DEU
Contract type name	GDS Contract
Purpose of contract	General
Contract start date	01/04/2006
Contract end date	

18/19 Contracted general activity (UDA)	12,135
Carry forward general activity (UDA)	-198
18/19 Contracted orthodontic activity (UOA)	0
Carry forward orthodontic activity (UOA)	0
Baseline contract value	£371,702.21

ACCESS*

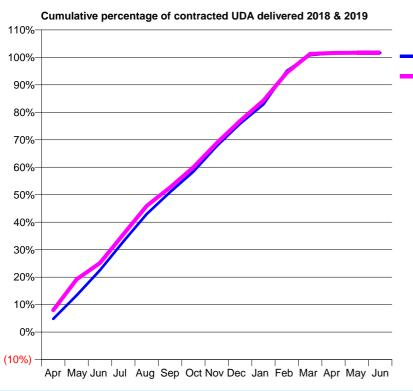




2018

2019

ACTIVITY



	Adjusted Scheduled Activ	ity (UDA)
Month	2018	2019
April	585	969
May	1,625	2,332
June	2,733	3,052
July	3,999	4,319
August	5,214	5,575
September	6,181	6,389
October	7,085	7,278
November	8,217	8,350
December	9,205	9,327
January	10,061	10,227
February	11,536	11,453
March	12,232	12,286
April	12,320	12,329
May	12,330	12,334
June	12,333	12,335

QUALITY

QO/LLITT						
	Quantity	Base Number	Contract	AT	Region	England
% of FP17s for the same patient ID Re-attending within 3 months - Children	143	2,020	7.1%	10.2%	12.3%	11.8%
% of FP17s for the same patient ID Re-attending within 3 months - Adults	526	5,140	10.2%	13.9%	15.9%	15.7%
% of FP17s for the same patient ID Re-attending between 3 & 9 months - Children	1,372	2,020	67.9%	61.4%	60.2%	58.9%
% of FP17s for the same patient ID Re-attending between 3 & 9 months - Adults	3,042	5,140	59.2%	54.9%	53.0%	50.8%
% of FP17s for Band 1 Urgent Courses	295	6,141	4.8%	8.3%	9.1%	9.1%
% of FP17s Relating to Free Repair or Replacements	33	6,141	0.5%	0.9%	1.0%	0.8%
% of FP17s Relating to Continuations	10	6,141	0.2%	0.9%	1.0%	0.9%
% of Patients satisfied with the dentistry they have received	0	0	N/A	92.1%	93.2%	92.5%
% of Patients satisfied with the time they had to wait for an appointment	0	0	N/A	86.9%	88.1%	87.0%

^{*} This is based on patients treated on this contract for their most recent course of treatment.

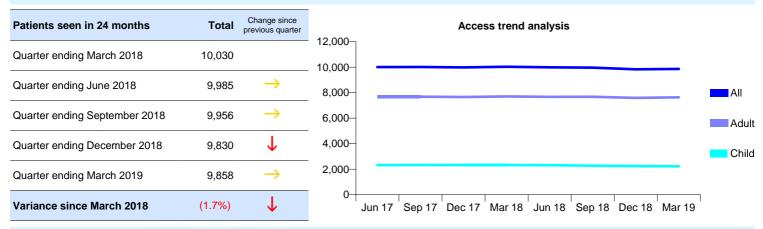


Q52 - Vital Signs At a Glance Contract Report for 842400/0001 - Year end March 2019

Name or company name	MR PR ELLUL
Contract type name	GDS Contract
Purpose of contract	General
Contract start date	01/04/2006
Contract end date	

18/19 Contracted general activity (UDA)	24,500
Carry forward general activity (UDA)	-83
18/19 Contracted orthodontic activity (UOA)	0
Carry forward orthodontic activity (UOA)	0
Baseline contract value	£735,181.04

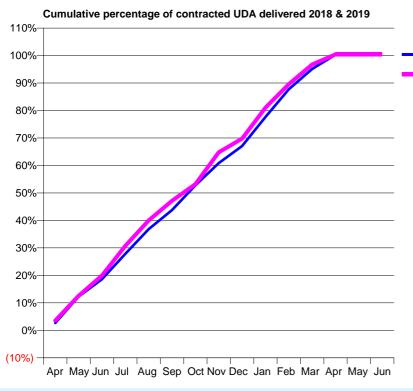
ACCESS*



2018

2019

ACTIVITY



	Adjusted Scheduled Act	ivity (UDA)
Month	2018	2019
April	649	873
May	3,010	3,077
June	4,556	4,881
July	6,814	7,528
August	9,021	9,801
September	10,725	11,550
October	12,923	13,028
November	14,910	15,869
December	16,427	17,089
January	19,017	19,843
February	21,497	21,945
March	23,297	23,703
April	24,578	24,603
May	24,581	24,607
June	24,583	24,607

	Quantity	Base Number	Contract	AT	Region	England
% of FP17s for the same patient ID Re-attending within 3 months - Children	189	3,615	5.2%	10.2%	12.3%	11.8%
% of FP17s for the same patient ID Re-attending within 3 months - Adults	1,573	11,909	13.2%	13.9%	15.9%	15.7%
% of FP17s for the same patient ID Re-attending between 3 & 9 months - Children	2,587	3,615	71.6%	61.4%	60.2%	58.9%
% of FP17s for the same patient ID Re-attending between 3 & 9 months - Adults	7,507	11,909	63.0%	54.9%	53.0%	50.8%
% of FP17s for Band 1 Urgent Courses	1,219	14,591	8.4%	8.3%	9.1%	9.1%
% of FP17s Relating to Free Repair or Replacements	103	14,591	0.7%	0.9%	1.0%	0.8%
% of FP17s Relating to Continuations	48	14,591	0.3%	0.9%	1.0%	0.9%
% of Patients satisfied with the dentistry they have received	2	2	N/A	92.1%	93.2%	92.5%
% of Patients satisfied with the time they had to wait for an appointment	2	2	N/A	86.9%	88.1%	87.0%

^{*} This is based on patients treated on this contract for their most recent course of treatment.

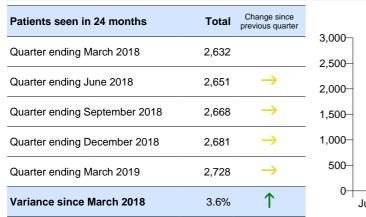


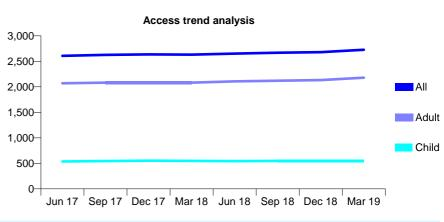
Q52 - Vital Signs At a Glance Contract Report for 842443/0001 - Year end March 2019

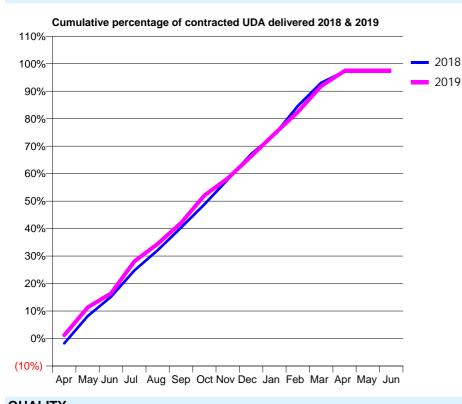
Name or company name	MR GS GILLER
Contract type name	GDS Contract
Purpose of contract	General
Contract start date	01/04/2006
Contract end date	

18/19 Contracted general activity (UDA)	9,355
Carry forward general activity (UDA)	260
18/19 Contracted orthodontic activity (UOA)	0
Carry forward orthodontic activity (UOA)	0
Baseline contract value	£219,091.09

ACCESS*







	Adjusted Scheduled Activ	rity (UDA)
Month	2018	2019
April	-166	115
May	762	1,059
June	1,417	1,535
July	2,314	2,625
August	3,008	3,226
September	3,773	3,936
October	4,567	4,874
November	5,410	5,452
December	6,279	6,202
January	6,942	6,967
February	7,918	7,712
March	8,704	8,593
April	9,095	9,109
May	9,095	9,109
June	9,095	9,109

QUALITY						
	Quantity	Base Number	Contract	AT	Region	England
% of FP17s for the same patient ID Re-attending within 3 months - Children	48	904	5.3%	10.2%	12.3%	11.8%
% of FP17s for the same patient ID Re-attending within 3 months - Adults	645	3,883	16.6%	13.9%	15.9%	15.7%
% of FP17s for the same patient ID Re-attending between 3 & 9 months - Children	639	904	70.7%	61.4%	60.2%	58.9%
% of FP17s for the same patient ID Re-attending between 3 & 9 months - Adults	2,549	3,883	65.6%	54.9%	53.0%	50.8%
% of FP17s for Band 1 Urgent Courses	328	4,818	6.8%	8.3%	9.1%	9.1%
% of FP17s Relating to Free Repair or Replacements	76	4,818	1.6%	0.9%	1.0%	0.8%
% of FP17s Relating to Continuations	112	4,818	2.3%	0.9%	1.0%	0.9%
% of Patients satisfied with the dentistry they have received	1	1	N/A	92.1%	93.2%	92.5%
% of Patients satisfied with the time they had to wait for an appointment	1	1	N/A	86.9%	88.1%	87.0%

^{*} This is based on patients treated on this contract for their most recent course of treatment.

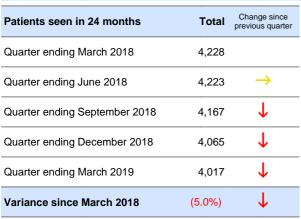


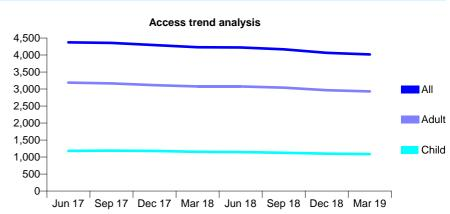
Q52 - Vital Signs At a Glance Contract Report for 844098/0001 - Year end March 2019

Name or company name	MR AM QAYYUM
Contract type name	GDS Contract
Purpose of contract	General
Contract start date	01/04/2006
Contract end date	

18/19 Contracted general activity (UDA)	11,929
Carry forward general activity (UDA)	-152
18/19 Contracted orthodontic activity (UOA)	0
Carry forward orthodontic activity (UOA)	0
Baseline contract value	£388,811.44

ACCESS*

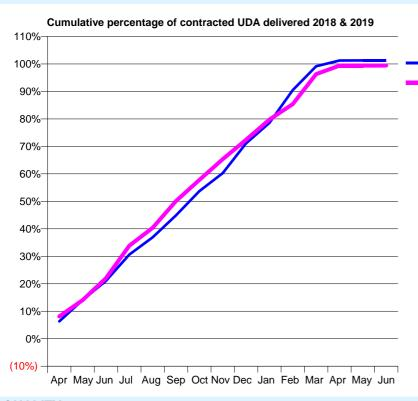




2018

2019

ACTIVITY



	Adjusted Scheduled Activ	ity (UDA)
Month	2018	2019
April	751	968
May	1,681	1,678
June	2,510	2,628
July	3,652	4,040
August	4,405	4,819
September	5,358	5,976
October	6,406	6,893
November	7,188	7,795
December	8,480	8,637
January	9,372	9,514
February	10,796	10,189
March	11,826	11,488
April	12,080	11,855
May	12,082	11,855
June	12,081	11,858
	•	

QUALITY

	Quantity	Base Number	Contract	AT	Region	England
% of FP17s for the same patient ID Re-attending within 3 months - Children	83	1,523	5.4%	10.2%	12.3%	11.8%
% of FP17s for the same patient ID Re-attending within 3 months - Adults	861	4,839	17.8%	13.9%	15.9%	15.7%
% of FP17s for the same patient ID Re-attending between 3 & 9 months - Children	942	1,523	61.9%	61.4%	60.2%	58.9%
% of FP17s for the same patient ID Re-attending between 3 & 9 months - Adults	2,926	4,839	60.5%	54.9%	53.0%	50.8%
% of FP17s for Band 1 Urgent Courses	549	6,418	8.6%	8.3%	9.1%	9.1%
% of FP17s Relating to Free Repair or Replacements	140	6,418	2.2%	0.9%	1.0%	0.8%
% of FP17s Relating to Continuations	67	6,418	1.0%	0.9%	1.0%	0.9%
% of Patients satisfied with the dentistry they have received	2	2	N/A	92.1%	93.2%	92.5%
% of Patients satisfied with the time they had to wait for an appointment	2	2	N/A	86.9%	88.1%	87.0%

^{*} This is based on patients treated on this contract for their most recent course of treatment.

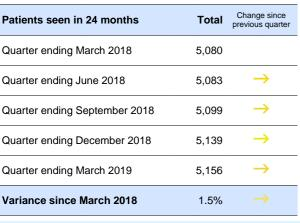


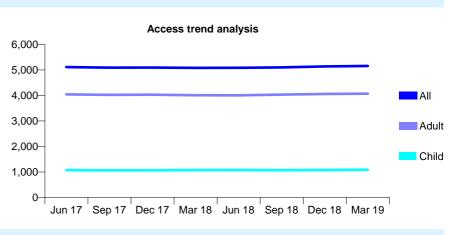
Q52 - Vital Signs At a Glance Contract Report for 847194/0001 - Year end March 2019

Name or company name	MR MJ MILLICAN
Contract type name	GDS Contract
Purpose of contract	General
Contract start date	01/04/2006
Contract end date	

18/19 Contracted general activity (UDA)	14,000
Carry forward general activity (UDA)	-261
18/19 Contracted orthodontic activity (UOA)	0
Carry forward orthodontic activity (UOA)	0
Baseline contract value	£443,259.58

ACCESS*

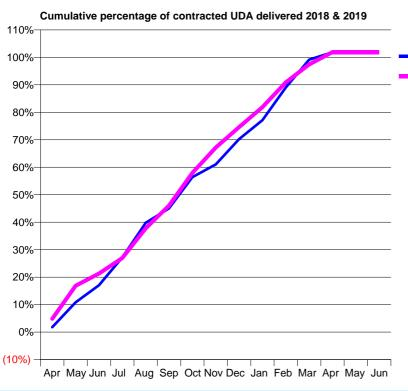




2018

2019

ACTIVITY



Adjusted Scheduled Activity (UDA)				
2018	2019			
255	676			
1,520	2,364			
2,386	2,982			
3,806	3,777			
5,568	5,288			
6,303	6,449			
7,897	8,110			
8,543	9,403			
9,829	10,443			
10,797	11,462			
12,465	12,725			
13,879	13,635			
14,261	14,269			
14,261	14,269			
14,261	14,269			
	2018 255 1,520 2,386 3,806 5,568 6,303 7,897 8,543 9,829 10,797 12,465 13,879 14,261 14,261			

COALIT						
	Quantity	Base Number	Contract	AT	Region	England
% of FP17s for the same patient ID Re-attending within 3 months - Children	92	1,716	5.4%	10.2%	12.3%	11.8%
% of FP17s for the same patient ID Re-attending within 3 months - Adults	676	6,635	10.2%	13.9%	15.9%	15.7%
% of FP17s for the same patient ID Re-attending between 3 & 9 months - Children	1,227	1,716	71.5%	61.4%	60.2%	58.9%
% of FP17s for the same patient ID Re-attending between 3 & 9 months - Adults	4,534	6,635	68.3%	54.9%	53.0%	50.8%
% of FP17s for Band 1 Urgent Courses	568	8,504	6.7%	8.3%	9.1%	9.1%
% of FP17s Relating to Free Repair or Replacements	4	8,504	0.0%	0.9%	1.0%	0.8%
% of FP17s Relating to Continuations	85	8,504	1.0%	0.9%	1.0%	0.9%
% of Patients satisfied with the dentistry they have received	1	1	N/A	92.1%	93.2%	92.5%
% of Patients satisfied with the time they had to wait for an appointment	1	1	N/A	86.9%	88.1%	87.0%

^{*} This is based on patients treated on this contract for their most recent course of treatment.

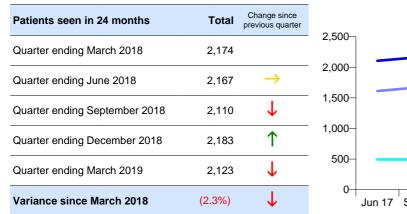


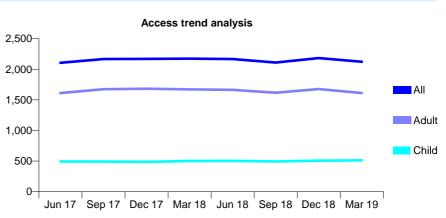
Q52 - Vital Signs At a Glance Contract Report for 852538/0001 - Year end March 2019

Name or company name	MISS NK KHROUD
Contract type name	PDS Contract
Purpose of contract	General
Contract start date	23/05/2012
Contract end date	22/05/2022

18/19 Contracted general activity (UDA)	5,591
Carry forward general activity (UDA)	-124
18/19 Contracted orthodontic activity (UOA)	0
Carry forward orthodontic activity (UOA)	0
Baseline contract value	£170,434.57

ACCESS*

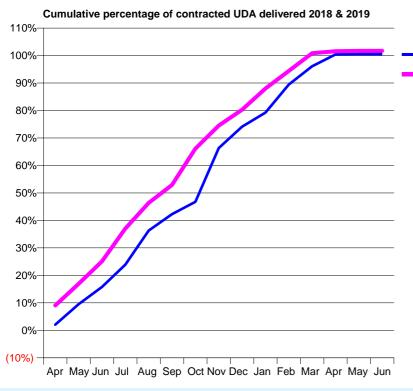




2018

2019

ACTIVITY



Adjusted Scheduled Activity (UDA)				
Month	2018	2019		
April	127	505		
May	591	947		
June	979	1,402		
July	1,482	2,070		
August	2,253	2,593		
September	2,622	2,959		
October	2,901	3,697		
November	4,116	4,166		
December	4,598	4,488		
January	4,915	4,920		
February	5,549	5,277		
March	5,962	5,638		
April	6,231	5,678		
May	6,236	5,686		
June	6,237	5,687		

1.5						
	Quantity	Base Number	Contract	AT	Region	England
% of FP17s for the same patient ID Re-attending within 3 months - Children	275	1,154	23.8%	10.2%	12.3%	11.8%
% of FP17s for the same patient ID Re-attending within 3 months - Adults	224	2,383	9.4%	13.9%	15.9%	15.7%
% of FP17s for the same patient ID Re-attending between 3 & 9 months - Children	698	1,154	60.5%	61.4%	60.2%	58.9%
% of FP17s for the same patient ID Re-attending between 3 & 9 months - Adults	1,606	2,383	67.4%	54.9%	53.0%	50.8%
% of FP17s for Band 1 Urgent Courses	100	3,418	2.9%	8.3%	9.1%	9.1%
% of FP17s Relating to Free Repair or Replacements	35	3,418	1.0%	0.9%	1.0%	0.8%
% of FP17s Relating to Continuations	7	3,418	0.2%	0.9%	1.0%	0.9%
% of Patients satisfied with the dentistry they have received	0	0	N/A	92.1%	93.2%	92.5%
% of Patients satisfied with the time they had to wait for an appointment	0	0	N/A	86.9%	88.1%	87.0%

^{*} This is based on patients treated on this contract for their most recent course of treatment.

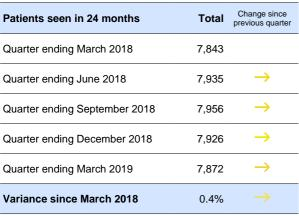


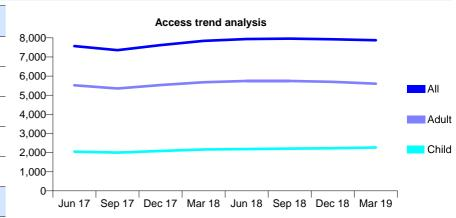
Q52 - Vital Signs At a Glance Contract Report for 854093/0001 - Year end March 2019

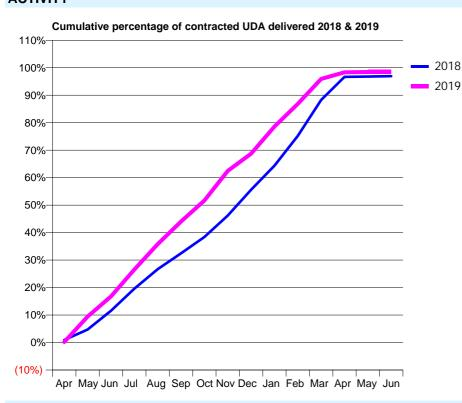
Name or company name	MR A HUSSAIN
Contract type name	GDS Contract
Purpose of contract	General
Contract start date	01/04/2006
Contract and date	

18/19 Contracted general activity (UDA)	21,783
Carry forward general activity (UDA)	669
18/19 Contracted orthodontic activity (UOA)	0
Carry forward orthodontic activity (UOA)	0
Baseline contract value	£833,509.13

ACCESS*







	Adjusted Scheduled Activ	ity (UDA)
Month	2018	2019
April	197	45
May	1,036	2,059
June	2,516	3,649
July	4,269	5,780
August	5,811	7,798
September	7,070	9,591
October	8,364	11,259
November	10,063	13,601
December	12,107	14,967
January	14,015	17,119
February	16,386	18,921
March	19,221	20,892
April	21,057	21,422
May	21,082	21,442
June	21,114	21,442

QUALITY						
	Quantity	Base Number	Contract	AT	Region	England
% of FP17s for the same patient ID Re-attending within 3 months - Children	317	3,513	9.0%	10.2%	12.3%	11.8%
% of FP17s for the same patient ID Re-attending within 3 months - Adults	1,359	8,195	16.6%	13.9%	15.9%	15.7%
% of FP17s for the same patient ID Re-attending between 3 $&9$ months - Children	2,160	3,513	61.5%	61.4%	60.2%	58.9%
% of FP17s for the same patient ID Re-attending between 3 $&9$ months - Adults	4,538	8,195	55.4%	54.9%	53.0%	50.8%
% of FP17s for Band 1 Urgent Courses	1,133	11,338	10.0%	8.3%	9.1%	9.1%
% of FP17s Relating to Free Repair or Replacements	73	11,338	0.6%	0.9%	1.0%	0.8%
% of FP17s Relating to Continuations	36	11,338	0.3%	0.9%	1.0%	0.9%
% of Patients satisfied with the dentistry they have received	2	2	N/A	92.1%	93.2%	92.5%
% of Patients satisfied with the time they had to wait for an appointment	2	2	N/A	86.9%	88.1%	87.0%

^{*} This is based on patients treated on this contract for their most recent course of treatment.

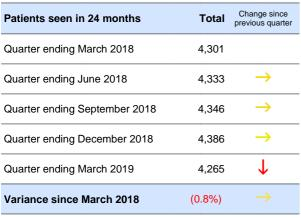


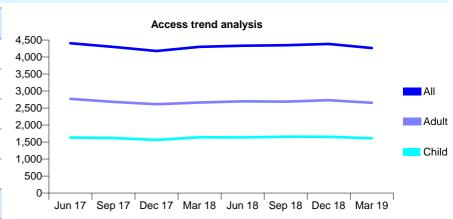
Q52 - Vital Signs At a Glance Contract Report for 854093/0005 - Year end March 2019

Name or company name	MR A HUSSAIN
Contract type name	GDS Contract
Purpose of contract	General
Contract start date	06/10/2012
Contract end date	

18/19 Contracted general activity (UDA)	15,340
Carry forward general activity (UDA)	0
18/19 Contracted orthodontic activity (UOA)	0
Carry forward orthodontic activity (UOA)	0
Baseline contract value	£500,012.31

ACCESS*

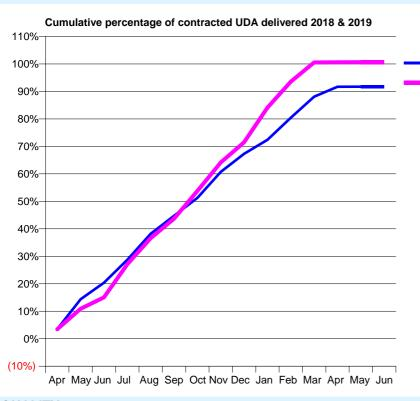




2018

2019

ACTIVITY



	Adjusted Scheduled Activ	ity (UDA)
Month	2018	2019
April	552	532
May	2,270	1,674
June	3,218	2,305
July	4,533	4,158
August	6,028	5,615
September	7,061	6,700
October	8,091	8,249
November	9,585	9,839
December	10,623	10,965
January	11,425	12,899
February	12,699	14,352
March	13,907	15,423
April	14,477	15,433
May	14,479	15,434
June	14,479	15,434

QUALITY

	Quantity	Base Number	Contract	AT	Region	England
% of FP17s for the same patient ID Re-attending within 3 months - Children	331	2,908	11.4%	10.2%	12.3%	11.8%
% of FP17s for the same patient ID Re-attending within 3 months - Adults	802	4,475	17.9%	13.9%	15.9%	15.7%
% of FP17s for the same patient ID Re-attending between 3 & 9 months - Children	1,656	2,908	56.9%	61.4%	60.2%	58.9%
% of FP17s for the same patient ID Re-attending between 3 & 9 months - Adults	2,270	4,475	50.7%	54.9%	53.0%	50.8%
% of FP17s for Band 1 Urgent Courses	516	7,180	7.2%	8.3%	9.1%	9.1%
% of FP17s Relating to Free Repair or Replacements	19	7,180	0.3%	0.9%	1.0%	0.8%
% of FP17s Relating to Continuations	51	7,180	0.7%	0.9%	1.0%	0.9%
% of Patients satisfied with the dentistry they have received	3	3	N/A	92.1%	93.2%	92.5%
% of Patients satisfied with the time they had to wait for an appointment	3	3	N/A	86.9%	88.1%	87.0%

^{*} This is based on patients treated on this contract for their most recent course of treatment.

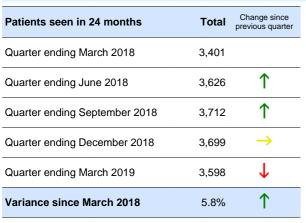


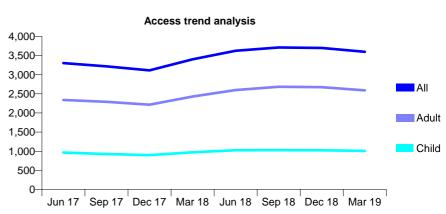
Q52 - Vital Signs At a Glance Contract Report for 854093/0006 - Year end March 2019

Name or company name	MR A HUSSAIN
Contract type name	GDS Contract
Purpose of contract	General
Contract start date	01/02/2013
Contract end date	

18/19 Contracted general activity (UDA)	10,865
Carry forward general activity (UDA)	0
18/19 Contracted orthodontic activity (UOA)	0
Carry forward orthodontic activity (UOA)	0
Baseline contract value	£360,501.30

ACCESS*

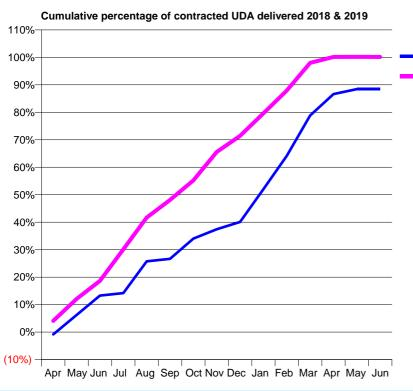




2018

2019

ACTIVITY



Adjusted Scheduled Activ	rity (UDA)
2018	2019
-93	445
679	1,316
1,447	2,027
1,543	3,273
2,799	4,528
2,897	5,227
3,697	6,002
4,066	7,124
4,355	7,760
5,652	8,653
6,972	9,554
8,565	10,646
9,411	10,880
9,609	10,882
9,609	10,881
	2018 -93 679 1,447 1,543 2,799 2,897 3,697 4,066 4,355 5,652 6,972 8,565 9,411 9,609

	Quantity	Base Number	Contract	AT	Region	England
% of FP17s for the same patient ID Re-attending within 3 months - Children	120	1,769	6.8%	10.2%	12.3%	11.8%
% of FP17s for the same patient ID Re-attending within 3 months - Adults	722	4,329	16.7%	13.9%	15.9%	15.7%
% of FP17s for the same patient ID Re-attending between 3 & 9 months - Children	1,106	1,769	62.5%	61.4%	60.2%	58.9%
% of FP17s for the same patient ID Re-attending between 3 & 9 months - Adults	2,345	4,329	54.2%	54.9%	53.0%	50.8%
% of FP17s for Band 1 Urgent Courses	566	5,877	9.6%	8.3%	9.1%	9.1%
% of FP17s Relating to Free Repair or Replacements	67	5,877	1.1%	0.9%	1.0%	0.8%
% of FP17s Relating to Continuations	34	5,877	0.6%	0.9%	1.0%	0.9%
% of Patients satisfied with the dentistry they have received	0	0	N/A	92.1%	93.2%	92.5%
% of Patients satisfied with the time they had to wait for an appointment	0	0	N/A	86.9%	88.1%	87.0%

^{*} This is based on patients treated on this contract for their most recent course of treatment.

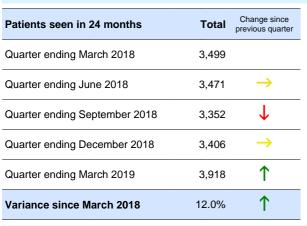


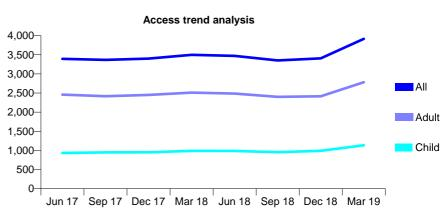
Q52 - Vital Signs At a Glance Contract Report for 854549/0002 - Year end March 2019

Name or company name	Holt Park Dental Practice
Contract type name	GDS Contract
Purpose of contract	General
Contract start date	02/11/2009
Contract end date	

18/19 Contracted general activity (UDA)	14,000
Carry forward general activity (UDA)	411
18/19 Contracted orthodontic activity (UOA)	0
Carry forward orthodontic activity (UOA)	0
Baseline contract value	£339,736.13

ACCESS*

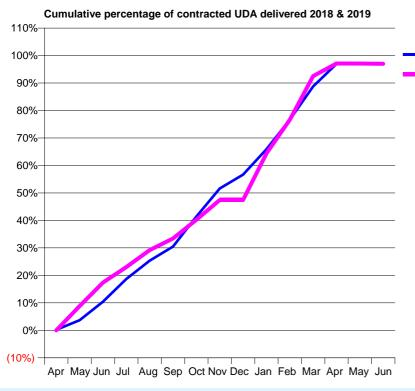




2018

2019

ACTIVITY



Adjusted Scheduled Activity (UDA)					
Month	2018	2019			
April	24	-7			
May	515	1,240			
June	1,459	2,434			
July	2,617	3,224			
August	3,548	4,089			
September	4,265	4,680			
October	5,794	5,631			
November	7,230	6,640			
December	7,931	6,640			
January	9,227	9,007			
February	10,727	10,732			
March	12,426	12,950			
April	13,573	13,594			
May	13,572	13,590			
June	13,589	13,577			

	Quantity	Base Number	Contract	AT	Region	England
% of FP17s for the same patient ID Re-attending within 3 months - Children	138	1,762	7.8%	10.2%	12.3%	11.8%
% of FP17s for the same patient ID Re-attending within 3 months - Adults	494	4,057	12.2%	13.9%	15.9%	15.7%
% of FP17s for the same patient ID Re-attending between 3 & 9 months - Children	1,055	1,762	59.9%	61.4%	60.2%	58.9%
% of FP17s for the same patient ID Re-attending between 3 & 9 months - Adults	2,409	4,057	59.4%	54.9%	53.0%	50.8%
% of FP17s for Band 1 Urgent Courses	201	5,698	3.5%	8.3%	9.1%	9.1%
% of FP17s Relating to Free Repair or Replacements	88	5,698	1.5%	0.9%	1.0%	0.8%
% of FP17s Relating to Continuations	27	5,698	0.5%	0.9%	1.0%	0.9%
% of Patients satisfied with the dentistry they have received	6	8	N/A	92.1%	93.2%	92.5%
% of Patients satisfied with the time they had to wait for an appointment	8	8	N/A	86.9%	88.1%	87.0%

^{*} This is based on patients treated on this contract for their most recent course of treatment.

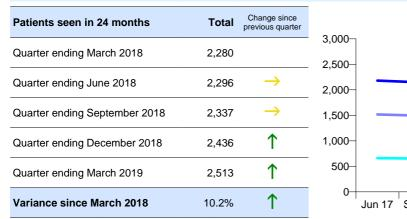


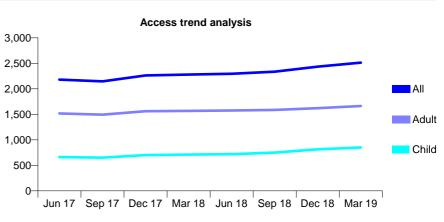
Q52 - Vital Signs At a Glance Contract Report for 854549/0003 - Year end March 2019

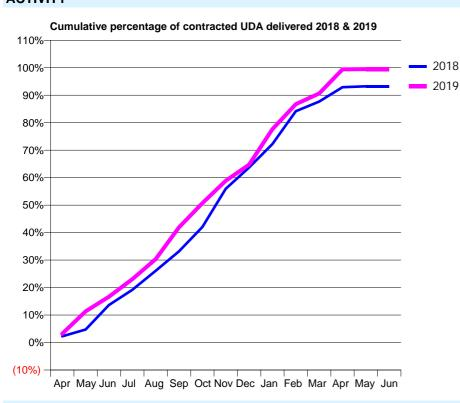
Name or company name	Mr S Bedford
Contract type name	GDS Contract
Purpose of contract	General
Contract start date	01/03/2010
Contract and date	

18/19 Contracted general activity (UDA)	7,000
Carry forward general activity (UDA)	0
18/19 Contracted orthodontic activity (UOA)	0
Carry forward orthodontic activity (UOA)	0
Baseline contract value	£173,713.06

ACCESS*







2018 158 332 956 1,344	2019 225 793 1,168 1,613
332 956 1,344	793 1,168
956 1,344	1,168
1,344	
· · · · · · · · · · · · · · · · · · ·	1,613
4.000	
1,828	2,126
2,323	2,934
2,943	3,551
3,916	4,120
4,458	4,531
5,056	5,435
5,891	6,072
6,137	6,344
6,503	6,958
6,527	6,965
6,527	6,965
	2,943 3,916 4,458 5,056 5,891 6,137 6,503 6,527

QUALITY						
	Quantity	Base Number	Contract	AT	Region	England
% of FP17s for the same patient ID Re-attending within 3 months - Children	70	1,201	5.8%	10.2%	12.3%	11.8%
% of FP17s for the same patient ID Re-attending within 3 months - Adults	277	2,348	11.8%	13.9%	15.9%	15.7%
% of FP17s for the same patient ID Re-attending between 3 & 9 months - Children	657	1,201	54.7%	61.4%	60.2%	58.9%
% of FP17s for the same patient ID Re-attending between 3 & 9 months - Adults	1,412	2,348	60.1%	54.9%	53.0%	50.8%
% of FP17s for Band 1 Urgent Courses	167	3,620	4.6%	8.3%	9.1%	9.1%
% of FP17s Relating to Free Repair or Replacements	34	3,620	0.9%	0.9%	1.0%	0.8%
% of FP17s Relating to Continuations	21	3,620	0.6%	0.9%	1.0%	0.9%
% of Patients satisfied with the dentistry they have received	3	3	N/A	92.1%	93.2%	92.5%
% of Patients satisfied with the time they had to wait for an appointment	3	3	N/A	86.9%	88.1%	87.0%

^{*} This is based on patients treated on this contract for their most recent course of treatment.



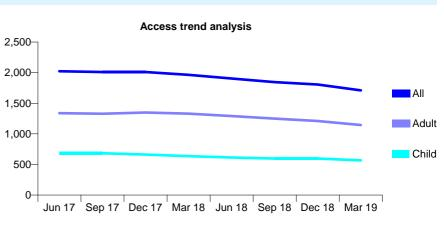
Q52 - Vital Signs At a Glance Contract Report for 855464/0004 - Year end March 2019

Name or company name	MR JA KHAN
Contract type name	GDS Contract
Purpose of contract	General
Contract start date	29/08/2012
Contract end date	

18/19 Contracted general activity (UDA)	5,250
Carry forward general activity (UDA)	0
18/19 Contracted orthodontic activity (UOA)	0
Carry forward orthodontic activity (UOA)	0
Baseline contract value	£145,034.03

ACCESS*

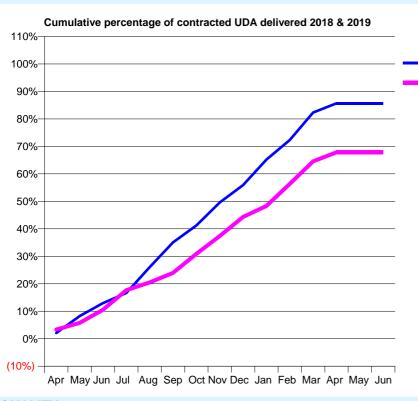




2018

2019

ACTIVITY



2018 109 433	2019 176 303
433	
	303
	303
679	552
873	927
1,368	1,076
1,841	1,258
2,163	1,622
2,603	1,962
2,935	2,326
3,423	2,538
3,797	2,958
4,321	3,388
4,497	3,561
4,497	3,561
4,497	3,561
	873 1,368 1,841 2,163 2,603 2,935 3,423 3,797 4,321 4,497 4,497

QUALITY

	Quantity	Base Number	Contract	AT	Region	England
% of FP17s for the same patient ID Re-attending within 3 months - Children	56	968	5.8%	10.2%	12.3%	11.8%
% of FP17s for the same patient ID Re-attending within 3 months - Adults	65	1,068	6.1%	13.9%	15.9%	15.7%
% of FP17s for the same patient ID Re-attending between 3 & 9 months - Children	662	968	68.4%	61.4%	60.2%	58.9%
% of FP17s for the same patient ID Re-attending between 3 & 9 months - Adults	350	1,068	32.8%	54.9%	53.0%	50.8%
% of FP17s for Band 1 Urgent Courses	465	2,043	22.8%	8.3%	9.1%	9.1%
% of FP17s Relating to Free Repair or Replacements	0	2,043	0.0%	0.9%	1.0%	0.8%
% of FP17s Relating to Continuations	0	2,043	0.0%	0.9%	1.0%	0.9%
% of Patients satisfied with the dentistry they have received	0	0	N/A	92.1%	93.2%	92.5%
% of Patients satisfied with the time they had to wait for an appointment	0	0	N/A	86.9%	88.1%	87.0%

^{*} This is based on patients treated on this contract for their most recent course of treatment.



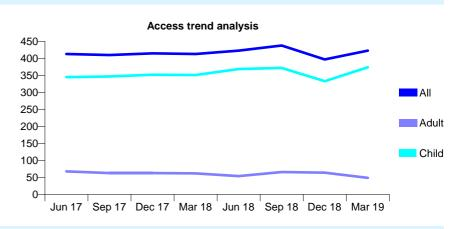
Q52 - Vital Signs At a Glance Contract Report for 857564/0001 - Year end March 2019

Name or company name	MR OD HIGGS
Contract type name	GDS Contract
Purpose of contract	General
Contract start date	15/09/2006
Contract end date	

18/19 Contracted general activity (UDA)	806
Carry forward general activity (UDA)	0
18/19 Contracted orthodontic activity (UOA)	0
Carry forward orthodontic activity (UOA)	0
Baseline contract value	£24,665.43

ACCESS*

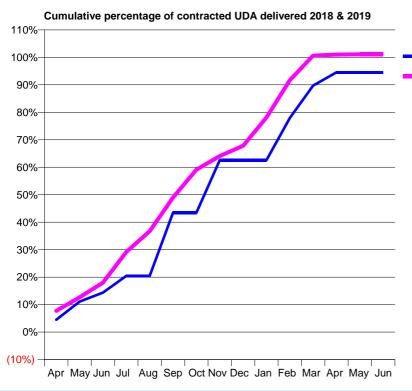
Patients seen in 24 months	Total	Change since previous quarter
Quarter ending March 2018	413	
Quarter ending June 2018	423	1
Quarter ending September 2018	438	1
Quarter ending December 2018	397	1
Quarter ending March 2019	423	1
Variance since March 2018	2.4%	1



2018

2019

ACTIVITY



Adjusted Scheduled Activity (UDA)				
2018	2019			
36	62			
89	102			
116	145			
165	235			
165	296			
350	395			
350	476			
504	516			
504	546			
504	629			
628	739			
723	811			
762	814			
762	815			
762	815			
	2018 36 89 116 165 165 350 350 504 504 504 628 723 762 762			

QUALITY

	Quantity	Base Number	Contract	AT	Region	England
% of FP17s for the same patient ID Re-attending within 3 months - Children		626	5.0%	10.2%	12.3%	11.8%
% of FP17s for the same patient ID Re-attending within 3 months - Adults	3	38	7.9%	13.9%	15.9%	15.7%
% of FP17s for the same patient ID Re-attending between 3 & 9 months - Children	291	626	46.5%	61.4%	60.2%	58.9%
% of FP17s for the same patient ID Re-attending between 3 & 9 months - Adults	23	38	60.5%	54.9%	53.0%	50.8%
% of FP17s for Band 1 Urgent Courses	17	649	2.6%	8.3%	9.1%	9.1%
% of FP17s Relating to Free Repair or Replacements	0	649	0.0%	0.9%	1.0%	0.8%
% of FP17s Relating to Continuations	0	649	0.0%	0.9%	1.0%	0.9%
% of Patients satisfied with the dentistry they have received	0	0	N/A	92.1%	93.2%	92.5%
% of Patients satisfied with the time they had to wait for an appointment	0	0	N/A	86.9%	88.1%	87.0%

^{*} This is based on patients treated on this contract for their most recent course of treatment.



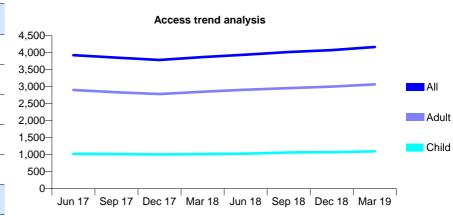
Q52 - Vital Signs At a Glance Contract Report for 905755/0001 - Year end March 2019

Name or company name	MR FN MACPHERSON
Contract type name	GDS Contract
Purpose of contract	General
Contract start date	01/04/2006
Contract end date	

18/19 Contracted general activity (UDA)	10,626
To 15 Contracted general activity (CDA)	10,020
Carry forward general activity (UDA)	0
18/19 Contracted orthodontic activity (UOA)	0
Carry forward orthodontic activity (UOA)	0
Baseline contract value	£271,940.31

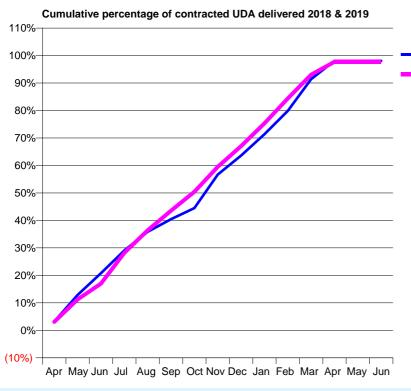
ACCESS*

Patients seen in 24 months	Total	Change since previous quarter
Quarter ending March 2018	3,869	
Quarter ending June 2018	3,940	\rightarrow
Quarter ending September 2018	4,019	1
Quarter ending December 2018	4,074	\rightarrow
Quarter ending March 2019	4,165	1
Variance since March 2018	7.7%	1



2019

ACTIVITY



Adjusted Scheduled Activity (UDA)				
2018	2019			
340	326			
1,370	1,197			
2,208	1,807			
3,087	2,995			
3,813	3,870			
4,297	4,625			
4,729	5,356			
6,024	6,324			
6,756	7,120			
7,583	8,002			
8,486	8,967			
9,713	9,885			
10,421	10,384			
10,422	10,384			
10,425	10,384			
	2018 340 1,370 2,208 3,087 3,813 4,297 4,729 6,024 6,756 7,583 8,486 9,713 10,421 10,422			

	Quantity	Base Number	Contract	AT	Region	England
% of FP17s for the same patient ID Re-attending within 3 months - Children	105	1,711	6.1%	10.2%	12.3%	11.8%
% of FP17s for the same patient ID Re-attending within 3 months - Adults	953	4,966	19.2%	13.9%	15.9%	15.7%
% of FP17s for the same patient ID Re-attending between 3 & 9 months - Children	1,075	1,711	62.8%	61.4%	60.2%	58.9%
% of FP17s for the same patient ID Re-attending between 3 & 9 months - Adults	2,895	4,966	58.3%	54.9%	53.0%	50.8%
% of FP17s for Band 1 Urgent Courses	703	6,677	10.5%	8.3%	9.1%	9.1%
% of FP17s Relating to Free Repair or Replacements	63	6,677	0.9%	0.9%	1.0%	0.8%
% of FP17s Relating to Continuations	89	6,677	1.3%	0.9%	1.0%	0.9%
% of Patients satisfied with the dentistry they have received	2	2	N/A	92.1%	93.2%	92.5%
% of Patients satisfied with the time they had to wait for an appointment	1	2	N/A	86.9%	88.1%	87.0%

^{*} This is based on patients treated on this contract for their most recent course of treatment.

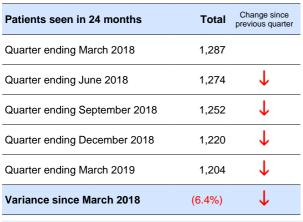


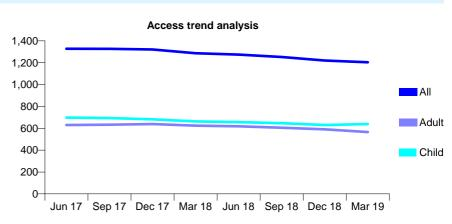
Q52 - Vital Signs At a Glance Contract Report for 911291/0001 - Year end March 2019

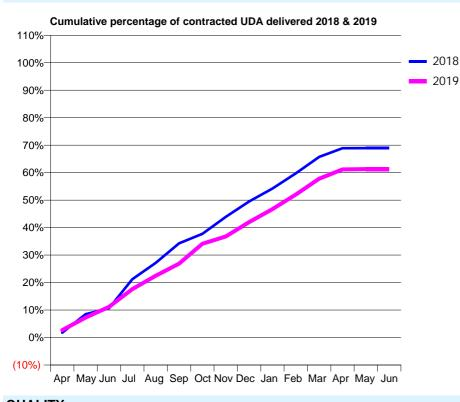
Name or company name	MR JG PEARSON
Contract type name	GDS Contract
Purpose of contract	General
Contract start date	01/04/2006
Contract end date	

18/19 Contracted general activity (UDA)	5,000
Carry forward general activity (UDA)	0
18/19 Contracted orthodontic activity (UOA)	0
Carry forward orthodontic activity (UOA)	0
Baseline contract value	£119,639.25

ACCESS*







	Adjusted Scheduled Activ	ity (UDA)
Month	2018	2019
April	88	136
May	424	363
June	531	557
July	1,061	881
August	1,358	1,122
September	1,713	1,343
October	1,886	1,706
November	2,195	1,839
December	2,475	2,098
January	2,710	2,336
February	2,987	2,601
March	3,285	2,890
April	3,444	3,059
May	3,445	3,064
June	3,446	3,064

QUALITY						
	Quantity	Base Number	Contract	AT	Region	England
% of FP17s for the same patient ID Re-attending within 3 months - Children	69	1,015	6.8%	10.2%	12.3%	11.8%
% of FP17s for the same patient ID Re-attending within 3 months - Adults	117	740	15.8%	13.9%	15.9%	15.7%
% of FP17s for the same patient ID Re-attending between 3 & 9 months - Children	677	1,015	66.7%	61.4%	60.2%	58.9%
% of FP17s for the same patient ID Re-attending between 3 & 9 months - Adults	468	740	63.2%	54.9%	53.0%	50.8%
% of FP17s for Band 1 Urgent Courses	125	1,773	7.1%	8.3%	9.1%	9.1%
% of FP17s Relating to Free Repair or Replacements	0	1,773	0.0%	0.9%	1.0%	0.8%
% of FP17s Relating to Continuations	10	1,773	0.6%	0.9%	1.0%	0.9%
% of Patients satisfied with the dentistry they have received	0	0	N/A	92.1%	93.2%	92.5%
% of Patients satisfied with the time they had to wait for an appointment	0	0	N/A	86.9%	88.1%	87.0%

^{*} This is based on patients treated on this contract for their most recent course of treatment.



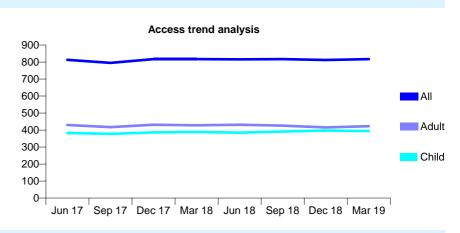
Q52 - Vital Signs At a Glance Contract Report for 913103/0001 - Year end March 2019

Name or company name	MRS JM GRAYE
Contract type name	GDS Contract
Purpose of contract	General
Contract start date	01/04/2006
Contract end date	

18/19 Contracted general activity (UDA)	2,419
Carry forward general activity (UDA)	32
18/19 Contracted orthodontic activity (UOA)	0
Carry forward orthodontic activity (UOA)	0
Baseline contract value	£54,603.32

ACCESS*

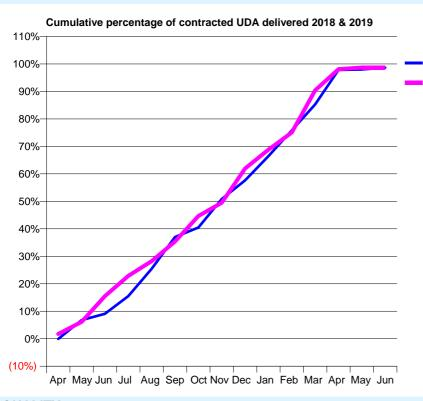
Patients seen in 24 months	Total	Change since previous quarter
Quarter ending March 2018	817	
Quarter ending June 2018	816	\rightarrow
Quarter ending September 2018	817	\rightarrow
Quarter ending December 2018	812	\rightarrow
Quarter ending March 2019	817	\rightarrow
Variance since March 2018	0.0%	\rightarrow



2018

2019

ACTIVITY



	Adjusted Scheduled Activ	rity (UDA)
Month	2018	2019
April	-2	42
May	164	148
June	219	375
July	376	553
August	616	683
September	895	856
October	979	1,081
November	1,230	1,197
December	1,394	1,498
January	1,607	1,665
February	1,834	1,816
March	2,062	2,187
April	2,366	2,373
May	2,370	2,387
June	2,387	2,387

QUALITY

	Quantity	Base Number	Contract	AT	Region	England
% of FP17s for the same patient ID Re-attending within 3 months - Children	78	800	9.8%	10.2%	12.3%	11.8%
% of FP17s for the same patient ID Re-attending within 3 months - Adults	68	629	10.8%	13.9%	15.9%	15.7%
% of FP17s for the same patient ID Re-attending between 3 & 9 months - Children	595	800	74.4%	61.4%	60.2%	58.9%
% of FP17s for the same patient ID Re-attending between 3 & 9 months - Adults	393	629	62.5%	54.9%	53.0%	50.8%
% of FP17s for Band 1 Urgent Courses	40	1,374	2.9%	8.3%	9.1%	9.1%
% of FP17s Relating to Free Repair or Replacements	0	1,374	0.0%	0.9%	1.0%	0.8%
% of FP17s Relating to Continuations	0	1,374	0.0%	0.9%	1.0%	0.9%
% of Patients satisfied with the dentistry they have received	1	1	N/A	92.1%	93.2%	92.5%
% of Patients satisfied with the time they had to wait for an appointment	1	1	N/A	86.9%	88.1%	87.0%

^{*} This is based on patients treated on this contract for their most recent course of treatment.

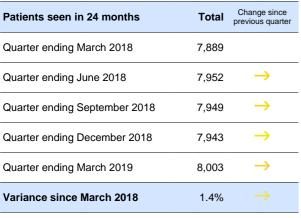


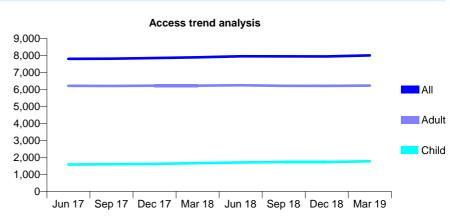
Q52 - Vital Signs At a Glance Contract Report for 914126/0001 - Year end March 2019

Name or company name	MR RM WHITE
Contract type name	GDS Contract
Purpose of contract	General
Contract start date	01/04/2006
Contract end date	

18/19 Contracted general activity (UDA)	22,295
Carry forward general activity (UDA)	0
18/19 Contracted orthodontic activity (UOA)	0
Carry forward orthodontic activity (UOA)	0
Baseline contract value	£612,533.06

ACCESS*

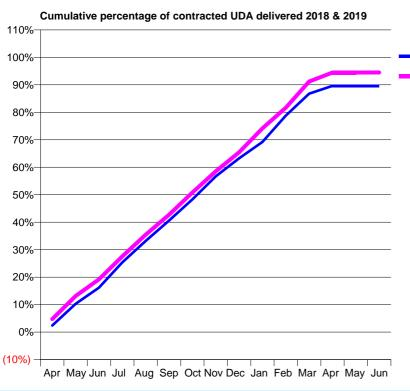




2018

2019

ACTIVITY



Adjusted Scheduled Activity (UDA				
Month	2018	2019		
April	539	1,056		
May	2,296	2,936		
June	3,606	4,281		
July	5,655	6,144		
August	7,400	7,906		
September	9,049	9,524		
October	10,768	11,327		
November	12,641	13,049		
December	14,096	14,588		
January	15,434	16,535		
February	17,564	18,210		
March	19,346	20,336		
April	19,980	21,058		
May	19,984	21,062		
June	19,985	21,063		

QUALITY

QO/LLITT						
	Quantity	Base Number	Contract	AT	Region	England
% of FP17s for the same patient ID Re-attending within 3 months - Children	147	2,739	5.4%	10.2%	12.3%	11.8%
% of FP17s for the same patient ID Re-attending within 3 months - Adults	1,313	8,785	14.9%	13.9%	15.9%	15.7%
% of FP17s for the same patient ID Re-attending between 3 & 9 months - Children	1,777	2,739	64.9%	61.4%	60.2%	58.9%
% of FP17s for the same patient ID Re-attending between 3 & 9 months - Adults	3,985	8,785	45.4%	54.9%	53.0%	50.8%
% of FP17s for Band 1 Urgent Courses	1,104	11,551	9.6%	8.3%	9.1%	9.1%
% of FP17s Relating to Free Repair or Replacements	145	11,551	1.3%	0.9%	1.0%	0.8%
% of FP17s Relating to Continuations	123	11,551	1.1%	0.9%	1.0%	0.9%
% of Patients satisfied with the dentistry they have received	1	2	N/A	92.1%	93.2%	92.5%
% of Patients satisfied with the time they had to wait for an appointment	1	2	N/A	86.9%	88.1%	87.0%

^{*} This is based on patients treated on this contract for their most recent course of treatment.

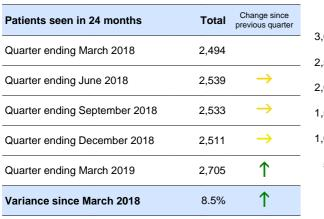


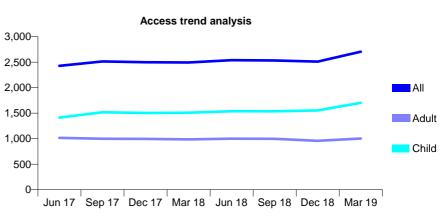
Q52 - Vital Signs At a Glance Contract Report for 914169/0001 - Year end March 2019

Name or company name	MR DS BROWN
Contract type name	GDS Contract
Purpose of contract	General
Contract start date	01/04/2006
Contract end date	

18/19 Contracted general activity (UDA)	7,850
Carry forward general activity (UDA)	0
18/19 Contracted orthodontic activity (UOA)	0
Carry forward orthodontic activity (UOA)	0
Baseline contract value	£279,614.77

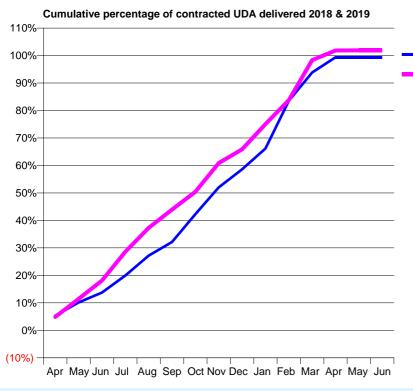
ACCESS*





2019

ACTIVITY



Adjusted Scheduled Activity (UDA)				
Month	2018	2019		
April	418	380		
May	798	900		
June	1,080	1,420		
July	1,564	2,245		
August	2,134	2,927		
September	2,523	3,449		
October	3,318	3,960		
November	4,083	4,779		
December	4,599	5,169		
January	5,193	5,890		
February	6,556	6,575		
March	7,364	7,719		
April	7,799	7,992		
May	7,801	7,998		
June	7,799	7,998		

	Quantity	Base Number	Contract	AT	Region	England
% of FP17s for the same patient ID Re-attending within 3 months - Children	258	2,921	8.8%	10.2%	12.3%	11.8%
% of FP17s for the same patient ID Re-attending within 3 months - Adults	311	1,461	21.3%	13.9%	15.9%	15.7%
% of FP17s for the same patient ID Re-attending between 3 & 9 months - Children	1,925	2,921	65.9%	61.4%	60.2%	58.9%
% of FP17s for the same patient ID Re-attending between 3 & 9 months - Adults	806	1,461	55.2%	54.9%	53.0%	50.8%
% of FP17s for Band 1 Urgent Courses	196	4,315	4.5%	8.3%	9.1%	9.1%
% of FP17s Relating to Free Repair or Replacements	0	4,315	0.0%	0.9%	1.0%	0.8%
% of FP17s Relating to Continuations	1	4,315	0.0%	0.9%	1.0%	0.9%
% of Patients satisfied with the dentistry they have received	1	1	N/A	92.1%	93.2%	92.5%
% of Patients satisfied with the time they had to wait for an appointment	1	1	N/A	86.9%	88.1%	87.0%

^{*} This is based on patients treated on this contract for their most recent course of treatment.

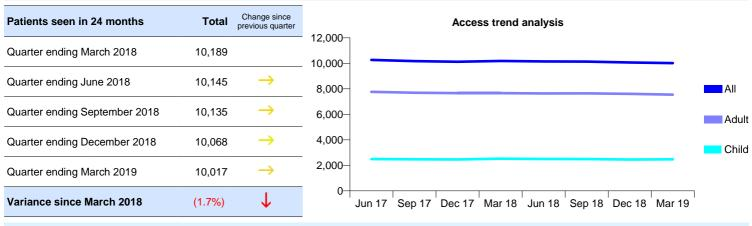


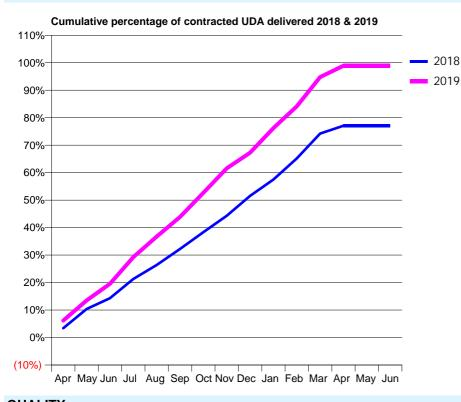
Q52 - Vital Signs At a Glance Contract Report for 915017/0001 - Year end March 2019

Name or company name	MR JP HENDRON
Contract type name	Pilot Contract
Purpose of contract	General
Contract start date	01/04/2006
Contract end date	

18/19 Contracted general activity (UDA)	25,551
Carry forward general activity (UDA)	-566
18/19 Contracted orthodontic activity (UOA)	0
Carry forward orthodontic activity (UOA)	0
Baseline contract value	£940,273.22

ACCESS*





	Adjusted Scheduled Act	ivity (UDA)
Month	2018	2019
April	1,021	1,580
May	3,118	3,448
June	4,309	4,995
July	6,408	7,474
August	7,940	9,386
September	9,686	11,211
October	11,530	13,458
November	13,313	15,735
December	15,489	17,186
January	17,284	19,478
February	19,594	21,502
March	22,310	24,216
April	23,166	25,268
Мау	23,171	25,272
June	23,171	25,272
		-

QUALITY						
	Quantity	Base Number	Contract	AT	Region	England
% of FP17s for the same patient ID Re-attending within 3 months - Children	209	3,946	5.3%	10.2%	12.3%	11.8%
% of FP17s for the same patient ID Re-attending within 3 months - Adults	741	9,080	8.2%	13.9%	15.9%	15.7%
% of FP17s for the same patient ID Re-attending between 3 & 9 months - Children	2,661	3,946	67.4%	61.4%	60.2%	58.9%
% of FP17s for the same patient ID Re-attending between 3 & 9 months - Adults	4,432	9,080	48.8%	54.9%	53.0%	50.8%
% of FP17s for Band 1 Urgent Courses	530	12,940	4.1%	8.3%	9.1%	9.1%
% of FP17s Relating to Free Repair or Replacements	79	12,940	0.6%	0.9%	1.0%	0.8%
% of FP17s Relating to Continuations	148	12,940	1.1%	0.9%	1.0%	0.9%
% of Patients satisfied with the dentistry they have received	0	0	N/A	92.1%	93.2%	92.5%
% of Patients satisfied with the time they had to wait for an appointment	0	0	N/A	86.9%	88.1%	87.0%

^{*} This is based on patients treated on this contract for their most recent course of treatment.



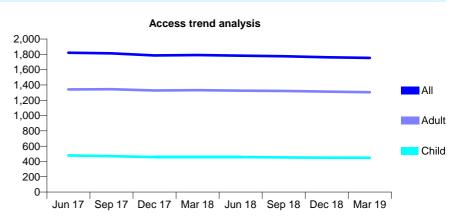
Q52 - Vital Signs At a Glance Contract Report for 915467/0001 - Year end March 2019

Name or company name	MR A STEVENSON
Contract type name	PDS Contract
Purpose of contract	General
Contract start date	01/04/2006
Contract end date	31/03/2021

18/19 Contracted general activity (UDA)	5,620
Carry forward general activity (UDA)	-6
18/19 Contracted orthodontic activity (UOA)	0
Carry forward orthodontic activity (UOA)	0
Baseline contract value	£158,227.95

ACCESS*

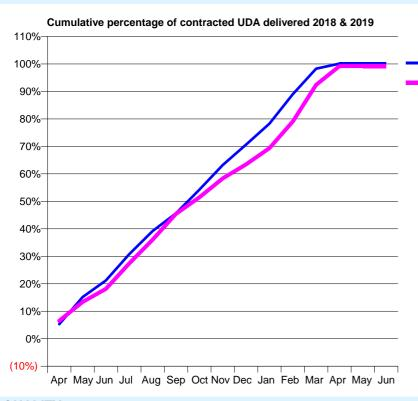




2018

2019

ACTIVITY



Adjusted Scheduled Activity (UDA)				
Month	2018	2019		
April	298	368		
May	852	753		
June	1,193	1,020		
July	1,731	1,542		
August	2,205	2,027		
September	2,567	2,554		
October	3,048	2,891		
November	3,552	3,279		
December	3,970	3,565		
January	4,399	3,898		
February	5,000	4,442		
March	5,523	5,192		
April	5,626	5,574		
May	5,626	5,577		
June	5,626	5,577		

	Quantity	Base Number	Contract	AT	Region	England
% of FP17s for the same patient ID Re-attending within 3 months - Children	22	528	4.2%	10.2%	12.3%	11.8%
% of FP17s for the same patient ID Re-attending within 3 months - Adults	366	1,923	19.0%	13.9%	15.9%	15.7%
% of FP17s for the same patient ID Re-attending between 3 & 9 months - Children	196	528	37.1%	61.4%	60.2%	58.9%
% of FP17s for the same patient ID Re-attending between 3 & 9 months - Adults	808	1,923	42.0%	54.9%	53.0%	50.8%
% of FP17s for Band 1 Urgent Courses	46	2,529	1.8%	8.3%	9.1%	9.1%
% of FP17s Relating to Free Repair or Replacements	3	2,529	0.1%	0.9%	1.0%	0.8%
% of FP17s Relating to Continuations	106	2,529	4.2%	0.9%	1.0%	0.9%
% of Patients satisfied with the dentistry they have received	0	0	N/A	92.1%	93.2%	92.5%
% of Patients satisfied with the time they had to wait for an appointment	0	0	N/A	86.9%	88.1%	87.0%

^{*} This is based on patients treated on this contract for their most recent course of treatment.

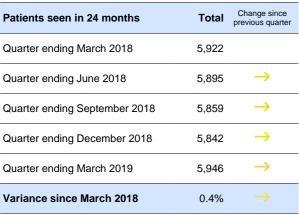


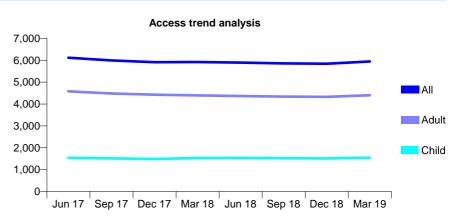
Q52 - Vital Signs At a Glance Contract Report for 917370/0011 - Year end March 2019

Name or company name	57 Dental Care
Contract type name	GDS Contract
Purpose of contract	General
Contract start date	14/04/2008
Contract end date	

18/19 Contracted general activity (UDA)	15,000
Carry forward general activity (UDA)	-300
18/19 Contracted orthodontic activity (UOA)	0
Carry forward orthodontic activity (UOA)	0
Baseline contract value	£442,102.47

ACCESS*

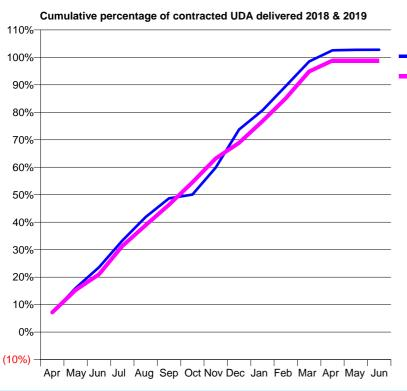




2018

2019

ACTIVITY



Adjusted Scheduled Activ	vity (UDA)
2018	2019
1,045	1,079
2,404	2,295
3,538	3,151
4,997	4,699
6,284	5,841
7,305	6,954
7,508	8,178
8,985	9,481
11,060	10,332
12,101	11,511
13,435	12,766
14,774	14,223
15,380	14,826
15,409	14,826
15,414	14,826
	2018 1,045 2,404 3,538 4,997 6,284 7,305 7,508 8,985 11,060 12,101 13,435 14,774 15,380 15,409

QUALITY

QO/LETT 1						
	Quantity	Base Number	Contract	AT	Region	England
% of FP17s for the same patient ID Re-attending within 3 months - Children	157	2,123	7.4%	10.2%	12.3%	11.8%
% of FP17s for the same patient ID Re-attending within 3 months - Adults	759	5,511	13.8%	13.9%	15.9%	15.7%
% of FP17s for the same patient ID Re-attending between 3 & 9 months - Children	1,166	2,123	54.9%	61.4%	60.2%	58.9%
% of FP17s for the same patient ID Re-attending between 3 & 9 months - Adults	2,463	5,511	44.7%	54.9%	53.0%	50.8%
% of FP17s for Band 1 Urgent Courses	839	6,983	12.0%	8.3%	9.1%	9.1%
% of FP17s Relating to Free Repair or Replacements	61	6,983	0.9%	0.9%	1.0%	0.8%
% of FP17s Relating to Continuations	45	6,983	0.6%	0.9%	1.0%	0.9%
% of Patients satisfied with the dentistry they have received	0	0	N/A	92.1%	93.2%	92.5%
% of Patients satisfied with the time they had to wait for an appointment	0	0	N/A	86.9%	88.1%	87.0%

^{*} This is based on patients treated on this contract for their most recent course of treatment.

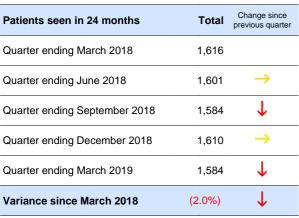


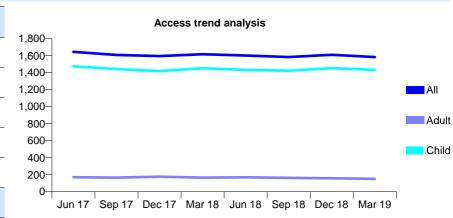
Q52 - Vital Signs At a Glance Contract Report for 917990/0001 - Year end March 2019

Name or company name	MISS L TAYLOR
Contract type name	GDS Contract
Purpose of contract	General
Contract start date	01/04/2006
Contract end date	

18/19 Contracted general activity (UDA)	3,898
Carry forward general activity (UDA)	16
18/19 Contracted orthodontic activity (UOA)	0
Carry forward orthodontic activity (UOA)	0
Baseline contract value	£95,960.78

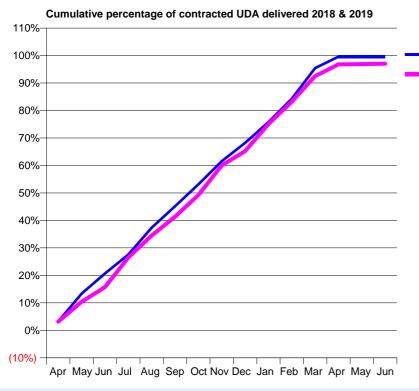
ACCESS*





2019

ACTIVITY



	Adjusted Scheduled Activ	ity (UDA)
Month	2018	2019
April	126	123
May	521	406
June	805	613
July	1,075	1,032
August	1,456	1,345
September	1,759	1,611
October	2,070	1,919
November	2,399	2,339
December	2,657	2,541
January	2,952	2,924
February	3,286	3,242
March	3,719	3,607
April	3,882	3,773
May	3,882	3,776
June	3,882	3,782

	Quantity	Base Number	Contract	AT	Region	England
% of FP17s for the same patient ID Re-attending within 3 months - Children	190	2,466	7.7%	10.2%	12.3%	11.8%
% of FP17s for the same patient ID Re-attending within 3 months - Adults	7	75	9.3%	13.9%	15.9%	15.7%
% of FP17s for the same patient ID Re-attending between 3 & 9 months - Children	1,792	2,466	72.7%	61.4%	60.2%	58.9%
% of FP17s for the same patient ID Re-attending between 3 & 9 months - Adults	59	75	78.7%	54.9%	53.0%	50.8%
% of FP17s for Band 1 Urgent Courses	54	2,540	2.1%	8.3%	9.1%	9.1%
% of FP17s Relating to Free Repair or Replacements	0	2,540	0.0%	0.9%	1.0%	0.8%
% of FP17s Relating to Continuations	0	2,540	0.0%	0.9%	1.0%	0.9%
% of Patients satisfied with the dentistry they have received	1	1	N/A	92.1%	93.2%	92.5%
% of Patients satisfied with the time they had to wait for an appointment	1	1	N/A	86.9%	88.1%	87.0%

^{*} This is based on patients treated on this contract for their most recent course of treatment.

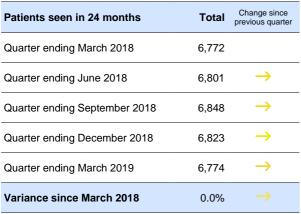


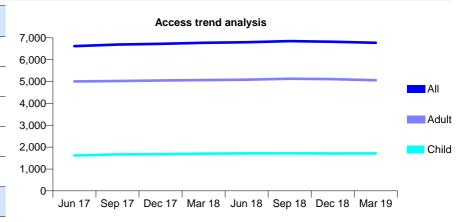
Q52 - Vital Signs At a Glance Contract Report for 919861/0001 - Year end March 2019

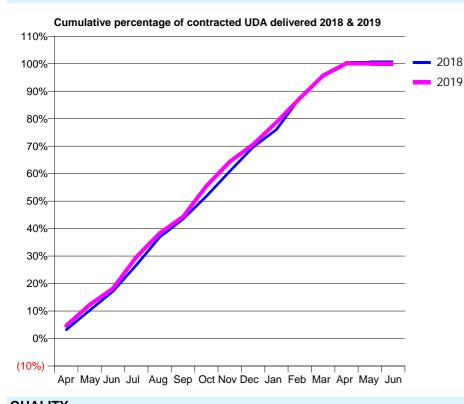
Name or company name	MRS SJ BARRETT
Contract type name	PDS Contract
Purpose of contract	General
Contract start date	01/04/2006
Contract end date	31/03/2021

18/19 Contracted general activity (UDA)	21,548
Carry forward general activity (UDA)	-118
18/19 Contracted orthodontic activity (UOA)	0
Carry forward orthodontic activity (UOA)	0
Baseline contract value	£628,730.05

ACCESS*







	Adjusted Scheduled Activ	vity (UDA)
Month	2018	2019
April	688	1,018
May	2,204	2,643
June	3,702	3,932
July	5,762	6,392
August	7,943	8,265
September	9,370	9,553
October	11,157	11,960
November	13,112	13,865
December	15,006	15,215
January	16,391	16,947
February	18,871	18,845
March	20,679	20,618
April	21,648	21,574
May	21,667	21,558
June	21,666	21,554

QUALITY						
	Quantity	Base Number	Contract	AT	Region	England
% of FP17s for the same patient ID Re-attending within 3 months - Children	179	2,593	6.9%	10.2%	12.3%	11.8%
% of FP17s for the same patient ID Re-attending within 3 months - Adults	1,237	7,859	15.7%	13.9%	15.9%	15.7%
% of FP17s for the same patient ID Re-attending between 3 & 9 months - Children	1,698	2,593	65.5%	61.4%	60.2%	58.9%
% of FP17s for the same patient ID Re-attending between 3 & 9 months - Adults	4,701	7,859	59.8%	54.9%	53.0%	50.8%
% of FP17s for Band 1 Urgent Courses	887	10,440	8.5%	8.3%	9.1%	9.1%
% of FP17s Relating to Free Repair or Replacements	224	10,440	2.1%	0.9%	1.0%	0.8%
% of FP17s Relating to Continuations	192	10,440	1.8%	0.9%	1.0%	0.9%
% of Patients satisfied with the dentistry they have received	1	1	N/A	92.1%	93.2%	92.5%
% of Patients satisfied with the time they had to wait for an appointment	1	1	N/A	86.9%	88.1%	87.0%

^{*} This is based on patients treated on this contract for their most recent course of treatment.

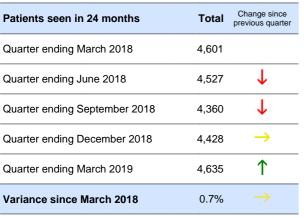


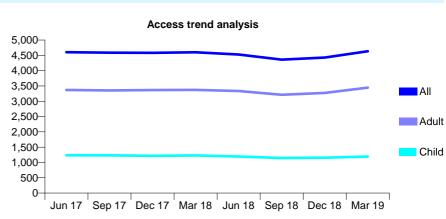
Q52 - Vital Signs At a Glance Contract Report for 929271/0001 - Year end March 2019

Name or company name	MISS R PRASAD
Contract type name	GDS Contract
Purpose of contract	General
Contract start date	01/04/2006
Contract end date	

18/19 Contracted general activity (UDA)	14,610
Carry forward general activity (UDA)	0
18/19 Contracted orthodontic activity (UOA)	0
Carry forward orthodontic activity (UOA)	0
Baseline contract value	£332,994.60

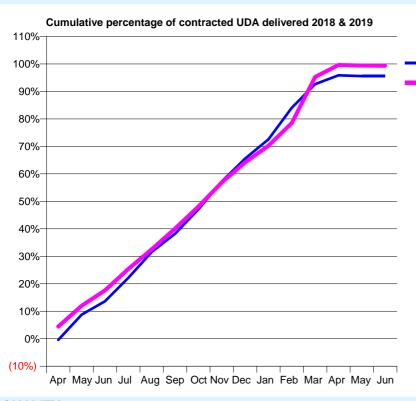
ACCESS*





2018

ACTIVITY



	Adjusted Scheduled Act	ivity (UDA)
Month	•	• ` '
Month	2018	2019
April	-65	648
May	1,279	1,751
June	1,989	2,568
July	3,236	3,712
August	4,611	4,755
September	5,582	5,852
October	6,873	7,030
November	8,359	8,307
December	9,576	9,372
January	10,598	10,261
February	12,279	11,468
March	13,537	13,915
April	14,002	14,551
May	13,962	14,523
June	13,959	14,510

	Quantity	Base Number	Contract	AT	Region	England
% of FP17s for the same patient ID Re-attending within 3 months - Children	112	1,546	7.2%	10.2%	12.3%	11.8%
% of FP17s for the same patient ID Re-attending within 3 months - Adults	579	4,452	13.0%	13.9%	15.9%	15.7%
% of FP17s for the same patient ID Re-attending between 3 & 9 months - Children	861	1,546	55.7%	61.4%	60.2%	58.9%
% of FP17s for the same patient ID Re-attending between 3 & 9 months - Adults	2,385	4,452	53.6%	54.9%	53.0%	50.8%
% of FP17s for Band 1 Urgent Courses	138	6,012	2.3%	8.3%	9.1%	9.1%
% of FP17s Relating to Free Repair or Replacements	44	6,012	0.7%	0.9%	1.0%	0.8%
% of FP17s Relating to Continuations	16	6,012	0.3%	0.9%	1.0%	0.9%
% of Patients satisfied with the dentistry they have received	2	3	N/A	92.1%	93.2%	92.5%
% of Patients satisfied with the time they had to wait for an appointment	3	3	N/A	86.9%	88.1%	87.0%

^{*} This is based on patients treated on this contract for their most recent course of treatment.



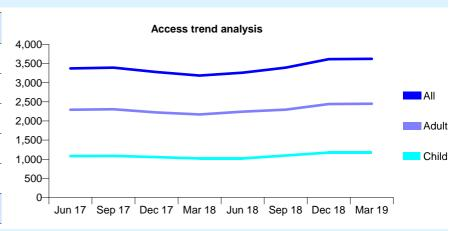
Q52 - Vital Signs At a Glance Contract Report for 932574/0001 - Year end March 2019

Name or company name	MRS M HAMER
Contract type name	GDS Contract
Purpose of contract	General
Contract start date	01/11/2007
Contract end date	

18/19 Contracted general activity (UDA)	7,800
Carry forward general activity (UDA)	203
18/19 Contracted orthodontic activity (UOA)	0
Carry forward orthodontic activity (UOA)	0
Baseline contract value	£216,821.39

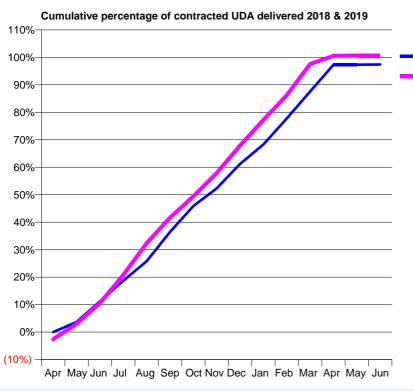
ACCESS*

Patients seen in 24 months	Total	Change since previous quarter
Quarter ending March 2018	3,187	
Quarter ending June 2018	3,262	1
Quarter ending September 2018	3,392	1
Quarter ending December 2018	3,616	1
Quarter ending March 2019	3,624	\rightarrow
Variance since March 2018	13.7%	↑



2019

ACTIVITY



	Adjusted Scheduled Activ	ity (UDA)
Month	2018	2019
April	-1	-203
May	289	234
June	873	824
July	1,460	1,621
August	2,012	2,527
September	2,843	3,246
October	3,579	3,852
November	4,081	4,518
December	4,773	5,295
January	5,326	6,024
February	6,066	6,725
March	6,831	7,607
April	7,590	7,843
May	7,592	7,853
June	7,597	7,853

QUALITY

40.1E.1						
	Quantity	Base Number	Contract	AT	Region	England
% of FP17s for the same patient ID Re-attending within 3 months - Children	113	1,999	5.7%	10.2%	12.3%	11.8%
% of FP17s for the same patient ID Re-attending within 3 months - Adults	221	2,974	7.4%	13.9%	15.9%	15.7%
% of FP17s for the same patient ID Re-attending between 3 & 9 months - Children	1,374	1,999	68.7%	61.4%	60.2%	58.9%
% of FP17s for the same patient ID Re-attending between 3 & 9 months - Adults	1,381	2,974	46.4%	54.9%	53.0%	50.8%
% of FP17s for Band 1 Urgent Courses	244	4,657	5.2%	8.3%	9.1%	9.1%
% of FP17s Relating to Free Repair or Replacements	11	4,657	0.2%	0.9%	1.0%	0.8%
% of FP17s Relating to Continuations	3	4,657	0.1%	0.9%	1.0%	0.9%
% of Patients satisfied with the dentistry they have received	0	0	N/A	92.1%	93.2%	92.5%
% of Patients satisfied with the time they had to wait for an appointment	0	0	N/A	86.9%	88.1%	87.0%

^{*} This is based on patients treated on this contract for their most recent course of treatment.



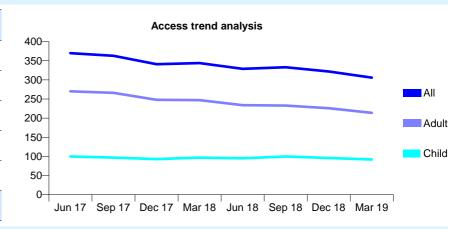
Q52 - Vital Signs At a Glance Contract Report for 934305/0002 - Year end March 2019

Name or company name	MR M DENNETT
Contract type name	GDS Contract
Purpose of contract	General
Contract start date	09/01/2013
Contract end date	

18/19 Contracted general activity (UDA)	1,105
Carry forward general activity (UDA)	0
18/19 Contracted orthodontic activity (UOA)	0
Carry forward orthodontic activity (UOA)	0
Baseline contract value	£32,263.53

ACCESS*

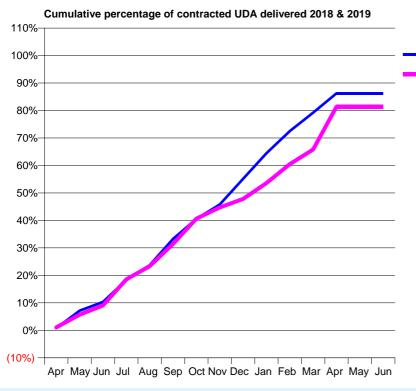
Patients seen in 24 months	Total	Change since previous quarter
Quarter ending March 2018	344	
Quarter ending June 2018	329	1
Quarter ending September 2018	333	\rightarrow
Quarter ending December 2018	322	1
Quarter ending March 2019	306	1
Variance since March 2018	(11.0%)	Ţ



2018

2019

ACTIVITY



	Adjusted Scheduled Activit	ty (UDA)
Month	2018	2019
April	9	12
May	79	63
June	114	100
July	202	205
August	262	258
September	367	347
October	448	449
November	506	494
December	609	528
January	712	592
February	801	668
March	875	727
April	953	899
May	953	899
June	953	899

	Quantity	Base Number	Contract	AT	Region	England
% of FP17s for the same patient ID Re-attending within 3 months - Children	7	137	5.1%	10.2%	12.3%	11.8%
% of FP17s for the same patient ID Re-attending within 3 months - Adults	38	343	11.1%	13.9%	15.9%	15.7%
% of FP17s for the same patient ID Re-attending between 3 & 9 months - Children	87	137	63.5%	61.4%	60.2%	58.9%
% of FP17s for the same patient ID Re-attending between 3 & 9 months - Adults	236	343	68.8%	54.9%	53.0%	50.8%
% of FP17s for Band 1 Urgent Courses	0	526	0.0%	8.3%	9.1%	9.1%
% of FP17s Relating to Free Repair or Replacements	0	526	0.0%	0.9%	1.0%	0.8%
% of FP17s Relating to Continuations	0	526	0.0%	0.9%	1.0%	0.9%
% of Patients satisfied with the dentistry they have received	0	0	N/A	92.1%	93.2%	92.5%
% of Patients satisfied with the time they had to wait for an appointment	0	0	N/A	86.9%	88.1%	87.0%

^{*} This is based on patients treated on this contract for their most recent course of treatment.

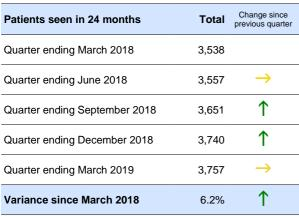


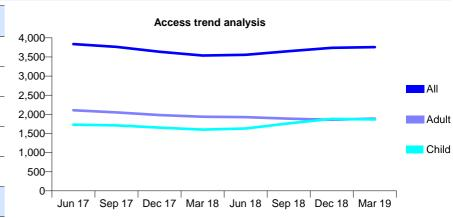
Q52 - Vital Signs At a Glance Contract Report for 934364/0002 - Year end March 2019

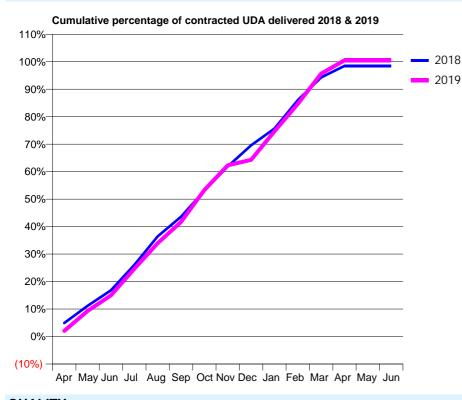
Name or company name	A One Dental Practice
Contract type name	GDS Contract
Purpose of contract	General
Contract start date	26/07/2010
Contract end date	

18/19 Contracted general activity (UDA)	12,699
Carry forward general activity (UDA)	195
18/19 Contracted orthodontic activity (UOA)	0
Carry forward orthodontic activity (UOA)	0
Baseline contract value	£476,149.66

ACCESS*







Adjusted Scheduled Activity (UDA)				
2018	2019			
624	259			
1,418	1,181			
2,136	1,903			
3,308	3,126			
4,629	4,314			
5,537	5,297			
6,737	6,769			
7,861	7,912			
8,833	8,165			
9,610	9,479			
10,923	10,750			
11,973	12,147			
12,504	12,764			
12,504	12,767			
12,504	12,767			
	2018 624 1,418 2,136 3,308 4,629 5,537 6,737 7,861 8,833 9,610 10,923 11,973 12,504 12,504			

QUALITY						
	Quantity	Base Number	Contract	AT	Region	England
% of FP17s for the same patient ID Re-attending within 3 months - Children	104	3,036	3.4%	10.2%	12.3%	11.8%
% of FP17s for the same patient ID Re-attending within 3 months - Adults	229	2,738	8.4%	13.9%	15.9%	15.7%
% of FP17s for the same patient ID Re-attending between 3 & 9 months - Children	1,821	3,036	60.0%	61.4%	60.2%	58.9%
% of FP17s for the same patient ID Re-attending between 3 $&9$ months - Adults	1,732	2,738	63.3%	54.9%	53.0%	50.8%
% of FP17s for Band 1 Urgent Courses	205	5,828	3.5%	8.3%	9.1%	9.1%
% of FP17s Relating to Free Repair or Replacements	7	5,828	0.1%	0.9%	1.0%	0.8%
% of FP17s Relating to Continuations	22	5,828	0.4%	0.9%	1.0%	0.9%
% of Patients satisfied with the dentistry they have received	2	2	N/A	92.1%	93.2%	92.5%
% of Patients satisfied with the time they had to wait for an appointment	2	2	N/A	86.9%	88.1%	87.0%

^{*} This is based on patients treated on this contract for their most recent course of treatment.

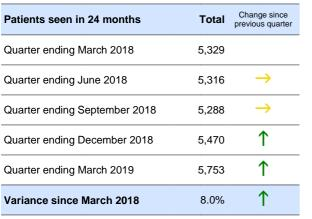


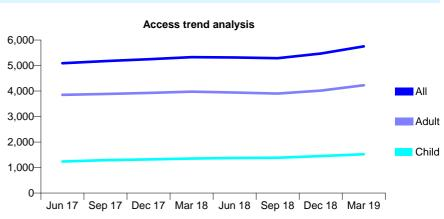
Q52 - Vital Signs At a Glance Contract Report for 941662/0001 - Year end March 2019

Name or company name	Thota and Thota	
Contract type name	GDS Contract	
Purpose of contract	General	
Contract start date	01/04/2006	
Contract end date		

18/19 Contracted general activity (UDA)	15,400
Carry forward general activity (UDA)	598
18/19 Contracted orthodontic activity (UOA)	0
Carry forward orthodontic activity (UOA)	0
Baseline contract value	£589,230.08

ACCESS*

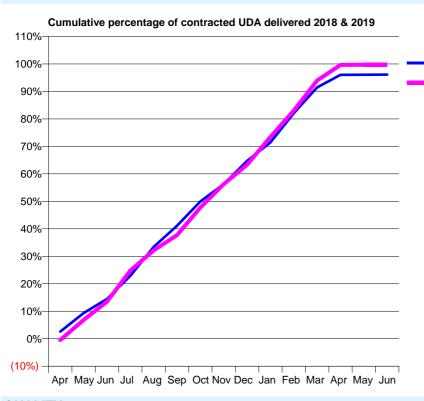




2018

2019

ACTIVITY



Adjusted Scheduled Activity (UDA)				
Month	2018	2019		
April	397	-77		
May	1,437	1,053		
June	2,224	2,070		
July	3,522	3,826		
August	5,147	4,951		
September	6,332	5,804		
October	7,693	7,353		
November	8,666	8,663		
December	9,967	9,750		
January	11,004	11,310		
February	12,640	12,787		
March	14,083	14,468		
April	14,791	15,348		
May	14,794	15,355		
June	14,801	15,356		

QUALITY

	Quantity	Base Number	Contract	AT	Region	England
% of FP17s for the same patient ID Re-attending within 3 months - Children	209	2,366	8.8%	10.2%	12.3%	11.8%
% of FP17s for the same patient ID Re-attending within 3 months - Adults	902	6,325	14.3%	13.9%	15.9%	15.7%
% of FP17s for the same patient ID Re-attending between 3 & 9 months - Children	1,387	2,366	58.6%	61.4%	60.2%	58.9%
% of FP17s for the same patient ID Re-attending between 3 & 9 months - Adults	3,539	6,325	56.0%	54.9%	53.0%	50.8%
% of FP17s for Band 1 Urgent Courses	620	8,781	7.1%	8.3%	9.1%	9.1%
% of FP17s Relating to Free Repair or Replacements	223	8,781	2.5%	0.9%	1.0%	0.8%
% of FP17s Relating to Continuations	51	8,781	0.6%	0.9%	1.0%	0.9%
% of Patients satisfied with the dentistry they have received	2	2	N/A	92.1%	93.2%	92.5%
% of Patients satisfied with the time they had to wait for an appointment	2	2	N/A	86.9%	88.1%	87.0%

^{*} This is based on patients treated on this contract for their most recent course of treatment.



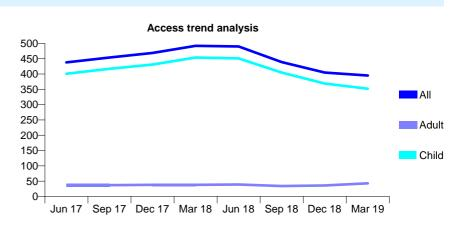
Q52 - Vital Signs At a Glance Contract Report for 941670/0001 - Year end March 2019

Name or company name	MR JA SINCLAIR
Contract type name	GDS Contract
Purpose of contract	General
Contract start date	25/03/2011
Contract end date	

18/19 Contracted general activity (UDA)	886
Carry forward general activity (UDA)	-18
18/19 Contracted orthodontic activity (UOA)	0
Carry forward orthodontic activity (UOA)	0
Baseline contract value	£18,980.41

ACCESS*

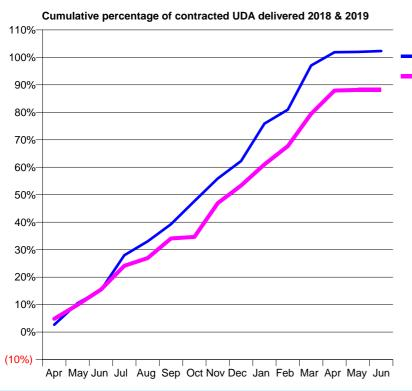
Patients seen in 24 months	Total	Change since previous quarter
Quarter ending March 2018	492	
Quarter ending June 2018	490	\rightarrow
Quarter ending September 2018	439	1
Quarter ending December 2018	405	1
Quarter ending March 2019	395	1
Variance since March 2018	(19.7%)	Ţ



2018

2019

ACTIVITY



Adjusted Scheduled Activity (UDA)			
Month	2018	2019	
April	24	43	
May	93	88	
June	136	137	
July	248	214	
August	293	239	
September	348	302	
October	422	307	
November	495	416	
December	552	472	
January	672	541	
February	717	600	
March	859	704	
April	902	779	
May	903	781	
June	906	781	

QUALITY

QO/LETT						
	Quantity	Base Number	Contract	AT	Region	England
% of FP17s for the same patient ID Re-attending within 3 months - Children	23	510	4.5%	10.2%	12.3%	11.8%
% of FP17s for the same patient ID Re-attending within 3 months - Adults	0	5	0.0%	13.9%	15.9%	15.7%
% of FP17s for the same patient ID Re-attending between 3 & 9 months - Children	303	510	59.4%	61.4%	60.2%	58.9%
% of FP17s for the same patient ID Re-attending between 3 & 9 months - Adults	2	5	40.0%	54.9%	53.0%	50.8%
% of FP17s for Band 1 Urgent Courses	9	541	1.7%	8.3%	9.1%	9.1%
% of FP17s Relating to Free Repair or Replacements	0	541	0.0%	0.9%	1.0%	0.8%
% of FP17s Relating to Continuations	0	541	0.0%	0.9%	1.0%	0.9%
% of Patients satisfied with the dentistry they have received		0	N/A	92.1%	93.2%	92.5%
% of Patients satisfied with the time they had to wait for an appointment	0	0	N/A	86.9%	88.1%	87.0%

^{*} This is based on patients treated on this contract for their most recent course of treatment.



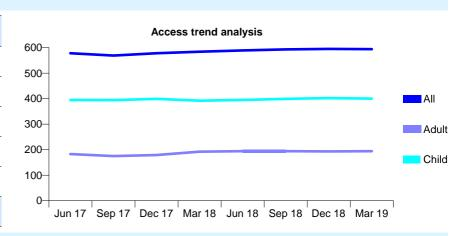
Q52 - Vital Signs At a Glance Contract Report for 964387/0001 - Year end March 2019

Name or company name	MR NP COLE
Contract type name	GDS Contract
Purpose of contract	General
Contract start date	04/10/2010
Contract end date	

18/19 Contracted general activity (UDA)	1,550
Carry forward general activity (UDA)	0
18/19 Contracted orthodontic activity (UOA)	0
Carry forward orthodontic activity (UOA)	0
Baseline contract value	£47,263.30

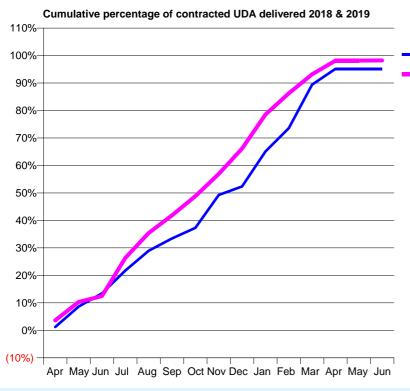
ACCESS*

Patients seen in 24 months	Total	Change since previous quarter
Quarter ending March 2018	584	
Quarter ending June 2018	589	\rightarrow
Quarter ending September 2018	593	\rightarrow
Quarter ending December 2018	595	\rightarrow
Quarter ending March 2019	594	\rightarrow
Variance since March 2018	1.7%	\rightarrow



2019

ACTIVITY



Adjusted Scheduled Activity (UDA)			
Month	2018	2019	
April	19	56	
May	134	160	
June	209	193	
July	337	408	
August	449	549	
September	518	649	
October	578	757	
November	763	882	
December	811	1,026	
January	1,009	1,217	
February	1,140	1,337	
March	1,386	1,444	
April	1,475	1,521	
May	1,475	1,521	
June	1,475	1,522	

	Quantity	Base Number	Contract	AT	Region	England
% of FP17s for the same patient ID Re-attending within 3 months - Children	68	828	8.2%	10.2%	12.3%	11.8%
% of FP17s for the same patient ID Re-attending within 3 months - Adults	31	209	14.8%	13.9%	15.9%	15.7%
% of FP17s for the same patient ID Re-attending between 3 & 9 months - Children	616	828	74.4%	61.4%	60.2%	58.9%
% of FP17s for the same patient ID Re-attending between 3 & 9 months - Adults	114	209	54.5%	54.9%	53.0%	50.8%
% of FP17s for Band 1 Urgent Courses	34	1,059	3.2%	8.3%	9.1%	9.1%
% of FP17s Relating to Free Repair or Replacements	0	1,059	0.0%	0.9%	1.0%	0.8%
% of FP17s Relating to Continuations	0	1,059	0.0%	0.9%	1.0%	0.9%
% of Patients satisfied with the dentistry they have received	0	0	N/A	92.1%	93.2%	92.5%
% of Patients satisfied with the time they had to wait for an appointment	0	0	N/A	86.9%	88.1%	87.0%

^{*} This is based on patients treated on this contract for their most recent course of treatment.



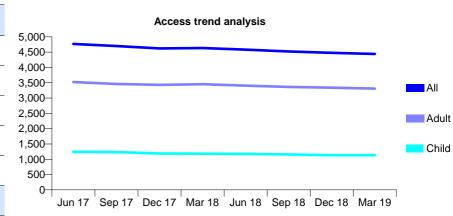
Q52 - Vital Signs At a Glance Contract Report for 973793/0001 - Year end March 2019

Name or company name	MR RB LAD
Contract type name	GDS Contract
Purpose of contract	General
Contract start date	02/08/2010
Contract end date	

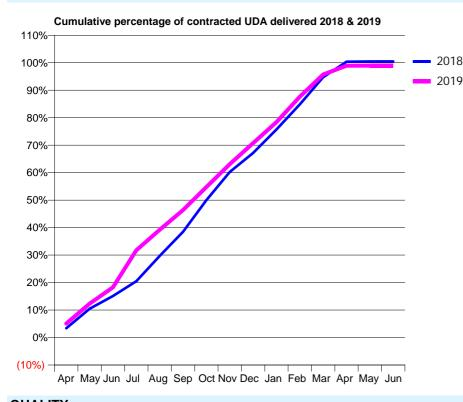
18/19 Contracted general activity (UDA)	13,862
Carry forward general activity (UDA)	66
18/19 Contracted orthodontic activity (UOA)	0
Carry forward orthodontic activity (UOA)	0
Baseline contract value	£442,340.03

ACCESS*





ACTIVITY



Adjusted Scheduled Activity (UDA)		
Month	2018	2019
April	467	704
May	1,450	1,709
June	2,096	2,534
July	2,842	4,400
August	4,115	5,437
September	5,330	6,429
October	6,928	7,589
November	8,350	8,744
December	9,306	9,804
January	10,492	10,864
February	11,763	12,148
March	13,132	13,265
April	13,914	13,711
May	13,926	13,715
June	13,928	13,715

QUALITY Quantity **Base Number** Contract ΑT Region **England** 10.2% 12.3% % of FP17s for the same patient ID Re-attending within 3 months - Children 10.9% 11.8% 224 2,051 % of FP17s for the same patient ID Re-attending within 3 months - Adults 810 5,690 14.2% 13.9% 15.9% 15.7% % of FP17s for the same patient ID Re-attending between 3 $\&\,9$ months - Children 60.2% 58.9% 1,346 2,051 65.6% 61.4% 53.0% % of FP17s for the same patient ID Re-attending between 3 & 9 months - Adults 3,769 66.2% 54.9% 50.8% 5,690 % of FP17s for Band 1 Urgent Courses 440 7,479 5.9% 8.3% 9.1% 9.1% % of FP17s Relating to Free Repair or Replacements 79 7,479 0.9% 0.8% 1.1% 1.0% % of FP17s Relating to Continuations 55 7.479 0.7% 0.9% 1.0% 0.9% % of Patients satisfied with the dentistry they have received 3 4 N/A 92.1% 93.2% 92.5% % of Patients satisfied with the time they had to wait for an appointment 4 N/A 86.9% 88.1% 87.0%

^{*} This is based on patients treated on this contract for their most recent course of treatment.

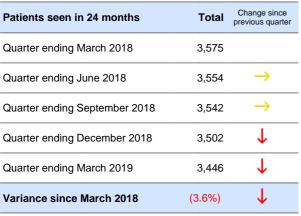


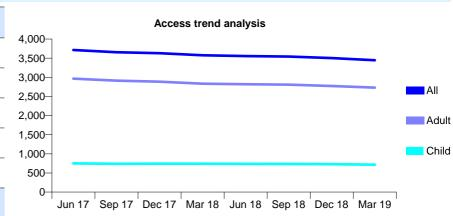
Q52 - Vital Signs At a Glance Contract Report for 999261/0001 - Year end March 2019

Name or company name	The Dental Surgery, Shepley
Contract type name	GDS Contract
Purpose of contract	General
Contract start date	01/04/2006
Contract end date	

18/19 Contracted general activity (UDA)	10,750
Carry forward general activity (UDA)	6
18/19 Contracted orthodontic activity (UOA)	0
Carry forward orthodontic activity (UOA)	0
Baseline contract value	£254,261.08

ACCESS*

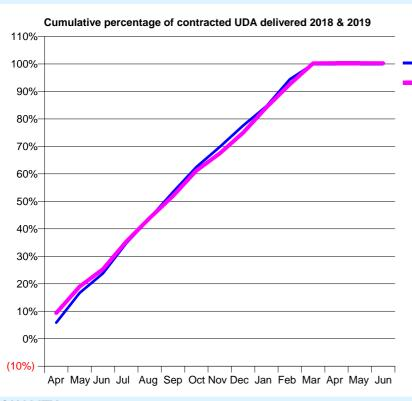




2018

2019

ACTIVITY



	Adjusted Scheduled Activ	ity (UDA)
Month	2018	2019
April	628	1,005
May	1,793	2,037
June	2,557	2,722
July	3,739	3,802
August	4,715	4,723
September	5,738	5,584
October	6,716	6,576
November	7,504	7,248
December	8,337	8,057
January	9,095	9,052
February	10,146	9,953
March	10,740	10,775
April	10,742	10,779
May	10,743	10,779
June	10,744	10,778

QUALITY

	Quantity	Base Number	Contract	AT	Region	England
% of FP17s for the same patient ID Re-attending within 3 months - Children	116	1,308	8.9%	10.2%	12.3%	11.8%
% of FP17s for the same patient ID Re-attending within 3 months - Adults	616	4,451	13.8%	13.9%	15.9%	15.7%
% of FP17s for the same patient ID Re-attending between 3 & 9 months - Children	927	1,308	70.9%	61.4%	60.2%	58.9%
% of FP17s for the same patient ID Re-attending between 3 & 9 months - Adults	3,010	4,451	67.6%	54.9%	53.0%	50.8%
% of FP17s for Band 1 Urgent Courses	376	5,760	6.5%	8.3%	9.1%	9.1%
% of FP17s Relating to Free Repair or Replacements	155	5,760	2.7%	0.9%	1.0%	0.8%
% of FP17s Relating to Continuations	47	5,760	0.8%	0.9%	1.0%	0.9%
% of Patients satisfied with the dentistry they have received	1	1	N/A	92.1%	93.2%	92.5%
% of Patients satisfied with the time they had to wait for an appointment	1	1	N/A	86.9%	88.1%	87.0%

^{*} This is based on patients treated on this contract for their most recent course of treatment.

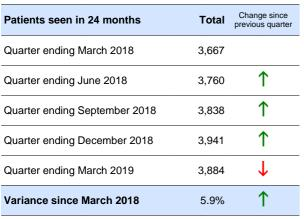


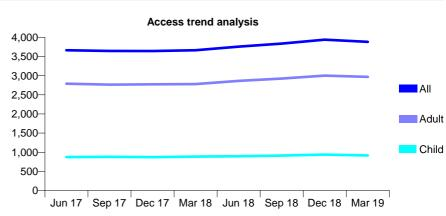
Q52 - Vital Signs At a Glance Contract Report for 999261/0002 - Year end March 2019

Name or company name	Lepton Dental Surgery
Contract type name	GDS Contract
Purpose of contract	General
Contract start date	01/04/2006
Contract end date	

18/19 Contracted general activity (UDA)	11,000
Carry forward general activity (UDA)	0
18/19 Contracted orthodontic activity (UOA)	0
Carry forward orthodontic activity (UOA)	0
Baseline contract value	£259,632.07

ACCESS*

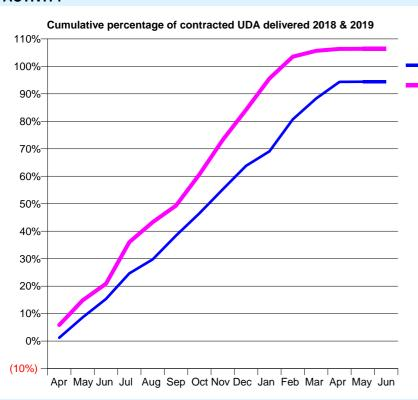




2018

2019

ACTIVITY



Adjusted Scheduled Activity (UDA)					
Month	2018	2019			
April	137	643			
May	953	1,633			
June	1,687	2,294			
July	2,710	3,962			
August	3,272	4,764			
September	4,223	5,425			
October	5,117	6,673			
November	6,077	8,054			
December	7,017	9,258			
January	7,599	10,510			
February	8,880	11,387			
March	9,712	11,621			
April	10,377	11,699			
May	10,382	11,700			
June	10,382	11,700			

407.						
	Quantity	Base Number	Contract	AT	Region	England
% of FP17s for the same patient ID Re-attending within 3 months - Children		1,586	9.2%	10.2%	12.3%	11.8%
% of FP17s for the same patient ID Re-attending within 3 months - Adults	654	4,783	13.7%	13.9%	15.9%	15.7%
% of FP17s for the same patient ID Re-attending between 3 & 9 months - Children	1,073	1,586	67.7%	61.4%	60.2%	58.9%
% of FP17s for the same patient ID Re-attending between 3 & 9 months - Adults	3,072	4,783	64.2%	54.9%	53.0%	50.8%
% of FP17s for Band 1 Urgent Courses	272	6,077	4.5%	8.3%	9.1%	9.1%
% of FP17s Relating to Free Repair or Replacements	71	6,077	1.2%	0.9%	1.0%	0.8%
% of FP17s Relating to Continuations	129	6,077	2.1%	0.9%	1.0%	0.9%
% of Patients satisfied with the dentistry they have received	3	3	N/A	92.1%	93.2%	92.5%
% of Patients satisfied with the time they had to wait for an appointment	3	3	N/A	86.9%	88.1%	87.0%

^{*} This is based on patients treated on this contract for their most recent course of treatment.



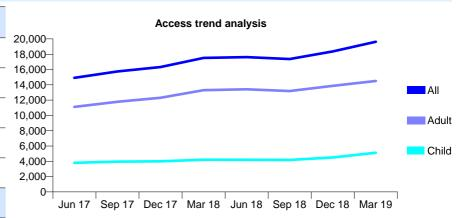
Q53 - Vital Signs At a Glance Contract Report for 100138/0000 - Year end March 2019

Name or company name	Longfellow Road Partnership
Contract type name	GDS Contract
Purpose of contract	General
Contract start date	01/05/2016
Contract end date	

18/19 Contracted general activity (UDA)	49,397
Carry forward general activity (UDA)	0
18/19 Contracted orthodontic activity (UOA)	0
Carry forward orthodontic activity (UOA)	0
Baseline contract value	£1,207,477.06

ACCESS*

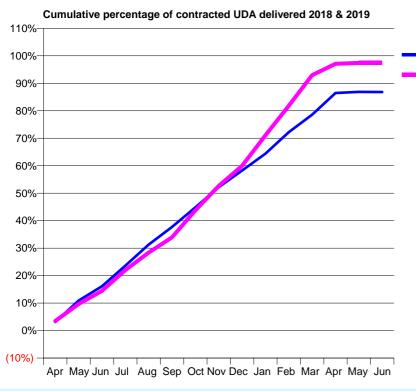




2018

2019

ACTIVITY



	Adjusted Scheduled Activ	ity (UDA)
Month	2018	2019
April	1,541	1,723
May	5,394	4,775
June	7,966	7,143
July	11,667	10,884
August	15,471	14,017
September	18,629	16,764
October	22,141	21,615
November	25,776	26,006
December	28,779	29,619
January	31,804	35,099
February	35,668	40,414
March	38,814	45,921
April	42,698	47,959
May	42,903	48,127
June	42,888	48,109
		_

QUALITY

	Quantity	Base Number	Contract	AT	Region	England
% of FP17s for the same patient ID Re-attending within 3 months - Children	264	6,447	4.1%	9.3%	11.5%	11.8%
% of FP17s for the same patient ID Re-attending within 3 months - Adults	1,432	17,307	8.3%	12.7%	15.2%	15.7%
% of FP17s for the same patient ID Re-attending between 3 & 9 months - Children	2,840	6,447	44.1%	59.5%	60.2%	58.9%
% of FP17s for the same patient ID Re-attending between 3 & 9 months - Adults	7,551	17,307	43.6%	50.0%	51.8%	50.8%
% of FP17s for Band 1 Urgent Courses	1,338	23,117	5.8%	7.1%	8.1%	9.1%
% of FP17s Relating to Free Repair or Replacements	151	23,117	0.7%	0.8%	0.8%	0.8%
% of FP17s Relating to Continuations	18	23,117	0.1%	1.0%	0.9%	0.9%
% of Patients satisfied with the dentistry they have received	6	6	N/A	93.0%	92.7%	92.5%
% of Patients satisfied with the time they had to wait for an appointment	5	6	N/A	90.8%	87.4%	87.0%

^{*} This is based on patients treated on this contract for their most recent course of treatment.

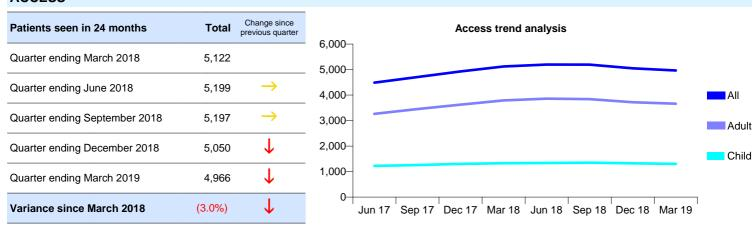


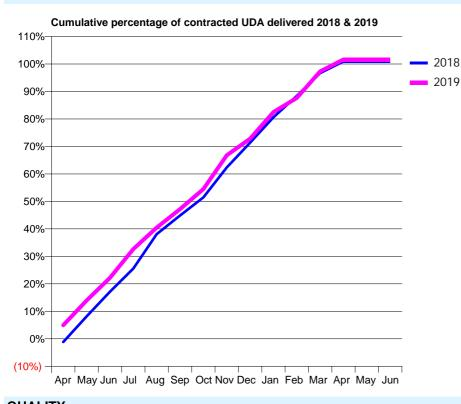
Q53 - Vital Signs At a Glance Contract Report for 100188/0000 - Year end March 2019

Name or company name	High Street Dental Practice	
Contract type name	GDS Contract	
Purpose of contract	General	
Contract start date	01/07/2016	
Contract and data		

18/19 Contracted general activity (UDA)	14,203
Carry forward general activity (UDA)	-134
18/19 Contracted orthodontic activity (UOA)	0
Carry forward orthodontic activity (UOA)	0
Baseline contract value	£312,423.30

ACCESS*





	Adjusted Scheduled Act	tivity (UDA)
Month	2018	2019
April	-167	706
May	1,157	1,982
June	2,431	3,151
July	3,631	4,636
August	5,409	5,748
September	6,369	6,697
October	7,308	7,741
November	8,855	9,484
December	10,133	10,343
January	11,450	11,717
February	12,551	12,448
March	13,730	13,819
April	14,335	14,435
May	14,338	14,436
June	14,338	14,436

QUALITY						
	Quantity	Base Number	Contract	AT	Region	England
% of FP17s for the same patient ID Re-attending within 3 months - Children	142	2,198	6.5%	9.3%	11.5%	11.8%
% of FP17s for the same patient ID Re-attending within 3 months - Adults	760	5,710	13.3%	12.7%	15.2%	15.7%
% of FP17s for the same patient ID Re-attending between 3 & 9 months - Children	1,465	2,198	66.7%	59.5%	60.2%	58.9%
% of FP17s for the same patient ID Re-attending between 3 & 9 months - Adults	3,550	5,710	62.2%	50.0%	51.8%	50.8%
% of FP17s for Band 1 Urgent Courses	273	7,962	3.4%	7.1%	8.1%	9.1%
% of FP17s Relating to Free Repair or Replacements	29	7,962	0.4%	0.8%	0.8%	0.8%
% of FP17s Relating to Continuations	199	7,962	2.5%	1.0%	0.9%	0.9%
% of Patients satisfied with the dentistry they have received	3	3	N/A	93.0%	92.7%	92.5%
% of Patients satisfied with the time they had to wait for an appointment	3	3	N/A	90.8%	87.4%	87.0%

^{*} This is based on patients treated on this contract for their most recent course of treatment.

Figures in italics indicate the base number of FP17s or Patient Questionnaire responses are less than 100. N/A is shown where the base number of responses is less than 10 during the period. % is calculated as Quantity/Base number*100



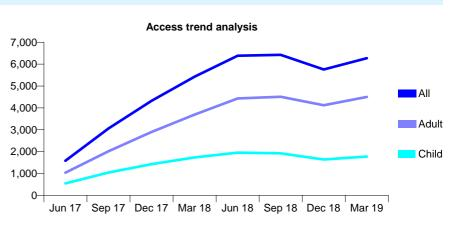
Q53 - Vital Signs At a Glance Contract Report for 100395/0000 - Year end March 2019

Name or company name	MR NJ GIBB
Contract type name	GDS Contract
Purpose of contract	General
Contract start date	01/04/2017
Contract end date	

18/19 Contracted general activity (UDA)	15,000
Carry forward general activity (UDA)	-300
18/19 Contracted orthodontic activity (UOA)	0
Carry forward orthodontic activity (UOA)	0
Baseline contract value	£366,364.48

ACCESS*

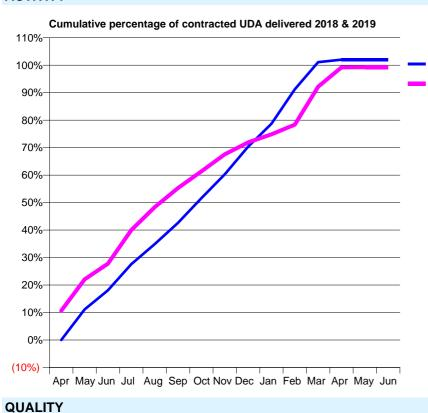
Patients seen in 24 months	Total	Change since previous quarter
Quarter ending March 2018	5,427	
Quarter ending June 2018	6,384	1
Quarter ending September 2018	6,429	\rightarrow
Quarter ending December 2018	5,757	1
Quarter ending March 2019	6,274	1
Variance since March 2018	15.6%	1



2018

2019

ACTIVITY



	Adjusted Scheduled Activity (UDA)			
Month	2018	2019		
April	0	1,599		
May	1,668	3,309		
June	2,714	4,166		
July	4,140	6,002		
August	5,234	7,253		
September	6,394	8,292		
October	7,740	9,204		
November	9,042	10,134		
December	10,548	10,784		
January	11,801	11,229		
February	13,683	11,755		
March	15,163	13,823		
April	15,300	14,883		
May	15,300	14,889		
June	15,300	14,889		

AT

9.3%

Region

11.5%

England

11.8%

We of FP17s for the same patient ID Re-attending within 3 months - Children1012,5613.9%% of FP17s for the same patient ID Re-attending within 3 months - Adults4785,5798.6%% of FP17s for the same patient ID Re-attending between 3 & 9 months - Children1,2212,56147.7%

478	5,579	8.6%	12.7%	15.2%	15.7%
1,221	2,561	47.7%	59.5%	60.2%	58.9%
1,850	5,579	33.2%	50.0%	51.8%	50.8%
768	8,726	8.8%	7.1%	8.1%	9.1%
63	8,726	0.7%	0.8%	0.8%	0.8%
110	8,726	1.3%	1.0%	0.9%	0.9%
0	0	N/A	93.0%	92.7%	92.5%
0	0	N/A	90.8%	87.4%	87.0%
	1,221 1,850 768 63	1,221 2,561 1,850 5,579 768 8,726 63 8,726	1,221 2,561 47.7% 1,850 5,579 33.2% 768 8,726 8.8% 63 8,726 0.7% 110 8,726 1.3% 0 0 N/A	1,221 2,561 47.7% 59.5% 1,850 5,579 33.2% 50.0% 768 8,726 8.8% 7.1% 63 8,726 0.7% 0.8% 110 8,726 1.3% 1.0% 0 0 N/A 93.0%	1,221 2,561 47.7% 59.5% 60.2% 1,850 5,579 33.2% 50.0% 51.8% 768 8,726 8.8% 7.1% 8.1% 63 8,726 0.7% 0.8% 0.8% 110 8,726 1.3% 1.0% 0.9% 0 0 N/A 93.0% 92.7%

^{*} This is based on patients treated on this contract for their most recent course of treatment.



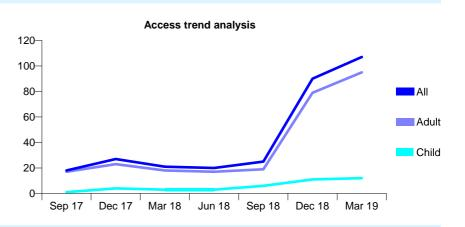
Q53 - Vital Signs At a Glance Contract Report for 100396/0000 - Year end March 2019

Name or company name	Richmond Dental Practice Ltd.
Contract type name	GDS Contract
Purpose of contract	General
Contract start date	01/04/2017
Contract end date	

18/19 Contracted general activity (UDA)	1,825
Carry forward general activity (UDA)	0
18/19 Contracted orthodontic activity (UOA)	0
Carry forward orthodontic activity (UOA)	0
Baseline contract value	£39,413.11

ACCESS*

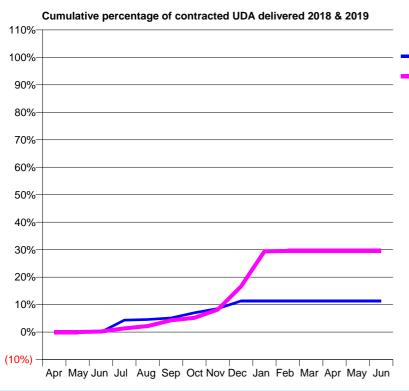
Patients seen in 24 months	Total	Change since previous quarter
Quarter ending March 2018	21	
Quarter ending June 2018	20	$\overline{}$
Quarter ending September 2018	25	1
Quarter ending December 2018	90	1
Quarter ending March 2019	107	1
Variance since March 2018	409.5%	1



2018

2019

ACTIVITY



	Adjusted Scheduled Activity (UDA)		
Month	2018	2019	
April	0	0	
May	0	0	
June	0	4	
July	80	25	
August	84	40	
September	94	78	
October	128	95	
November	156	150	
December	207	304	
January	207	536	
February	207	539	
March	207	539	
April	207	539	
May	207	539	
June	207	539	

QUALITY

	Quantity	Base Number	Contract	AT	Region	England
% of FP17s for the same patient ID Re-attending within 3 months - Children	1	16	6.3%	9.3%	11.5%	11.8%
% of FP17s for the same patient ID Re-attending within 3 months - Adults	2	121	1.7%	12.7%	15.2%	15.7%
% of FP17s for the same patient ID Re-attending between 3 & 9 months - Children	0	16	0.0%	59.5%	60.2%	58.9%
% of FP17s for the same patient ID Re-attending between 3 & 9 months - Adults	0	121	0.0%	50.0%	51.8%	50.8%
% of FP17s for Band 1 Urgent Courses	12	137	8.8%	7.1%	8.1%	9.1%
% of FP17s Relating to Free Repair or Replacements	0	137	0.0%	0.8%	0.8%	0.8%
% of FP17s Relating to Continuations	2	137	1.5%	1.0%	0.9%	0.9%
% of Patients satisfied with the dentistry they have received	1	1	N/A	93.0%	92.7%	92.5%
% of Patients satisfied with the time they had to wait for an appointment	1	1	N/A	90.8%	87.4%	87.0%

^{*} This is based on patients treated on this contract for their most recent course of treatment.



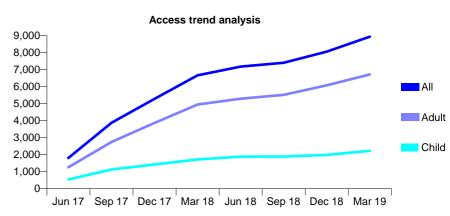
Q53 - Vital Signs At a Glance Contract Report for 100397/0000 - Year end March 2019

Name or company name	MR A PANDEY
Contract type name	GDS Contract
Purpose of contract	General
Contract start date	01/04/2017
Contract and date	

18/19 Contracted general activity (UDA)	26,200
Carry forward general activity (UDA)	-524
18/19 Contracted orthodontic activity (UOA)	0
Carry forward orthodontic activity (UOA)	0
Baseline contract value	£567,168.20

ACCESS*

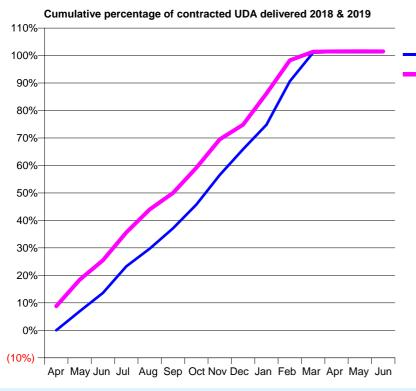
Patients seen in 24 months	Total	Change since previous quarter
Quarter ending March 2018	6,666	
Quarter ending June 2018	7,177	1
Quarter ending September 2018	7,407	1
Quarter ending December 2018	8,062	1
Quarter ending March 2019	8,938	1
Variance since March 2018	34.1%	1



2018

2019

ACTIVITY



	Adjusted Scheduled Activ	vity (UDA)
Month	2018	2019
April	0	2,306
May	1,863	4,820
June	3,665	6,679
July	6,267	9,335
August	7,997	11,525
September	9,986	13,101
October	12,319	15,496
November	15,220	18,204
December	17,732	19,606
January	20,133	22,574
February	24,385	25,738
March	27,198	26,562
April	27,268	26,594
May	27,268	26,596
June	27,268	26,593

	Quantity	Base Number	Contract	AT	Region	England
% of FP17s for the same patient ID Re-attending within 3 months - Children	163	2,794	5.8%	9.3%	11.5%	11.8%
% of FP17s for the same patient ID Re-attending within 3 months - Adults	1,209	8,458	14.3%	12.7%	15.2%	15.7%
% of FP17s for the same patient ID Re-attending between 3 & 9 months - Children	1,345	2,794	48.1%	59.5%	60.2%	58.9%
% of FP17s for the same patient ID Re-attending between 3 & 9 months - Adults	3,524	8,458	41.7%	50.0%	51.8%	50.8%
% of FP17s for Band 1 Urgent Courses	1,351	11,224	12.0%	7.1%	8.1%	9.1%
% of FP17s Relating to Free Repair or Replacements	86	11,224	0.8%	0.8%	0.8%	0.8%
% of FP17s Relating to Continuations	131	11,224	1.2%	1.0%	0.9%	0.9%
% of Patients satisfied with the dentistry they have received	3	4	N/A	93.0%	92.7%	92.5%
% of Patients satisfied with the time they had to wait for an appointment	3	4	N/A	90.8%	87.4%	87.0%

^{*} This is based on patients treated on this contract for their most recent course of treatment.



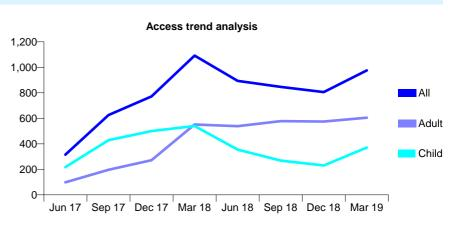
Q53 - Vital Signs At a Glance Contract Report for 100399/0000 - Year end March 2019

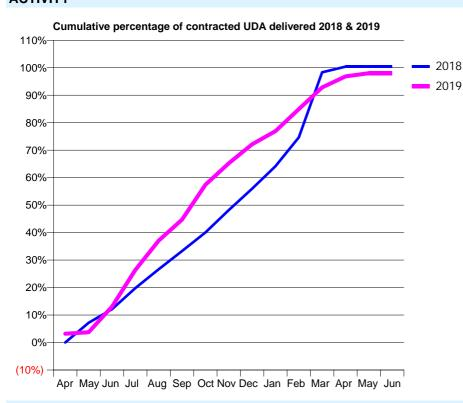
Name or company name	MR T MIRZA
Contract type name	GDS Contract
Purpose of contract	General
Contract start date	01/04/2017
Contract and date	

18/19 Contracted general activity (UDA)	5,000
Carry forward general activity (UDA)	-142
18/19 Contracted orthodontic activity (UOA)	0
Carry forward orthodontic activity (UOA)	0
Baseline contract value	£107,981.11

ACCESS*

Patients seen in 24 months	Total	Change since previous quarter
Quarter ending March 2018	1,092	
Quarter ending June 2018	894	1
Quarter ending September 2018	847	<u> </u>
Quarter ending December 2018	806	<u> </u>
Quarter ending March 2019	976	1
Variance since March 2018	(10.6%)	↓





Adjusted Scheduled Activity (UDA)			
Month	2018	2019	
April	0	160	
May	356	187	
June	601	652	
July	983	1,320	
August	1,324	1,854	
September	1,653	2,235	
October	1,989	2,869	
November	2,393	3,261	
December	2,780	3,606	
January	3,186	3,847	
February	3,709	4,247	
March	4,885	4,642	
April	4,987	4,842	
May	4,987	4,900	
June	4,987	4,900	

QUALITY						
	Quantity	Base Number	Contract	AT	Region	England
% of FP17s for the same patient ID Re-attending within 3 months - Children	15	373	4.0%	9.3%	11.5%	11.8%
% of FP17s for the same patient ID Re-attending within 3 months - Adults	53	740	7.2%	12.7%	15.2%	15.7%
% of FP17s for the same patient ID Re-attending between 3 & 9 months - Children		373	18.5%	59.5%	60.2%	58.9%
% of FP17s for the same patient ID Re-attending between 3 & 9 months - Adults		740	20.9%	50.0%	51.8%	50.8%
% of FP17s for Band 1 Urgent Courses	39	1,173	3.3%	7.1%	8.1%	9.1%
% of FP17s Relating to Free Repair or Replacements		1,173	0.2%	0.8%	0.8%	0.8%
% of FP17s Relating to Continuations		1,173	0.8%	1.0%	0.9%	0.9%
% of Patients satisfied with the dentistry they have received		0	N/A	93.0%	92.7%	92.5%
% of Patients satisfied with the time they had to wait for an appointment	0	0	N/A	90.8%	87.4%	87.0%

^{*} This is based on patients treated on this contract for their most recent course of treatment.



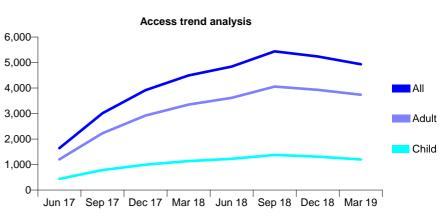
Q53 - Vital Signs At a Glance Contract Report for 100406/0000 - Year end March 2019

Name or company name	Gentle Dental Care (DROITWICH)LTD
Contract type name	GDS Contract
Purpose of contract	General
Contract start date	01/04/2017
Contract end date	

18/19 Contracted general activity (UDA)	13,850
Carry forward general activity (UDA)	-277
18/19 Contracted orthodontic activity (UOA)	0
Carry forward orthodontic activity (UOA)	0
Baseline contract value	£313,339.63

ACCESS*

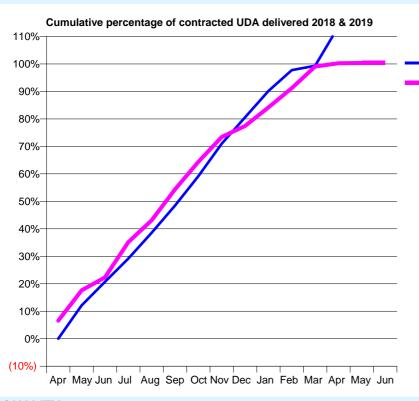




2018

2019

ACTIVITY



	Adjusted Scheduled Activity (UDA)				
Month	2018	2019			
April	0	911			
May	1,678	2,439			
June	2,865	3,095			
July	4,037	4,869			
August	5,343	5,972			
September	6,711	7,530			
October	8,197	8,913			
November	9,834	10,173			
December	11,158	10,725			
January	12,485	11,659			
February	13,537	12,628			
March	13,753	13,717			
April	15,739	13,884			
May	15,741	13,897			
June	15,738	13,896			

QUALITY

	Quantity	Base Number	Contract	AT	Region	England
% of FP17s for the same patient ID Re-attending within 3 months - Children	116	1,772	6.5%	9.3%	11.5%	11.8%
% of FP17s for the same patient ID Re-attending within 3 months - Adults	711	5,372	13.2%	12.7%	15.2%	15.7%
% of FP17s for the same patient ID Re-attending between 3 & 9 months - Children	818	1,772	46.2%	59.5%	60.2%	58.9%
% of FP17s for the same patient ID Re-attending between 3 & 9 months - Adults	2,369	5,372	44.1%	50.0%	51.8%	50.8%
% of FP17s for Band 1 Urgent Courses	601	6,393	9.4%	7.1%	8.1%	9.1%
% of FP17s Relating to Free Repair or Replacements	111	6,393	1.7%	0.8%	0.8%	0.8%
% of FP17s Relating to Continuations	59	6,393	0.9%	1.0%	0.9%	0.9%
% of Patients satisfied with the dentistry they have received	4	5	N/A	93.0%	92.7%	92.5%
% of Patients satisfied with the time they had to wait for an appointment	4	5	N/A	90.8%	87.4%	87.0%

^{*} This is based on patients treated on this contract for their most recent course of treatment.



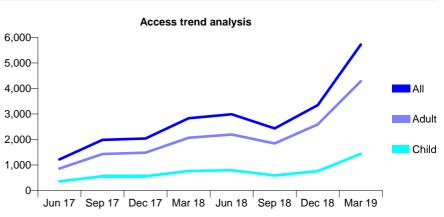
Q53 - Vital Signs At a Glance Contract Report for 100407/0000 - Year end March 2019

Name or company name	Gentle Dental Care (EVESHAM)LTD
Contract type name	GDS Contract
Purpose of contract	General
Contract start date	01/04/2017
Contract end date	

18/19 Contracted general activity (UDA)	17,200
Carry forward general activity (UDA)	0
18/19 Contracted orthodontic activity (UOA)	0
Carry forward orthodontic activity (UOA)	0
Baseline contract value	£382,483.56

ACCESS*

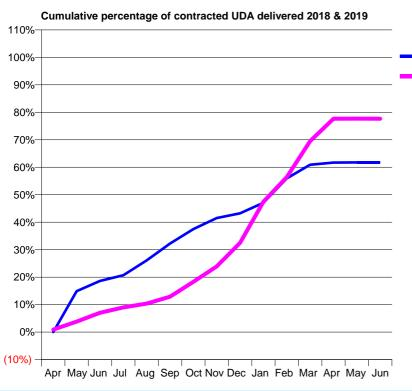




2018

2019

ACTIVITY



	Adjusted Scheduled Activity (UDA)				
Month	2018	2019			
April	0	156			
May	2,567	659			
June	3,205	1,207			
July	3,557	1,546			
August	4,487	1,786			
September	5,547	2,219			
October	6,449	3,149			
November	7,138	4,113			
December	7,434	5,585			
January	8,098	8,162			
February	9,626	9,705			
March	10,474	11,952			
April	10,612	13,354			
May	10,620	13,363			
June	10,620	13,358			

	Quantity	Base Number	Contract	AT	Region	England
% of FP17s for the same patient ID Re-attending within 3 months - Children	37	1,428	2.6%	9.3%	11.5%	11.8%
% of FP17s for the same patient ID Re-attending within 3 months - Adults	320	4,413	7.3%	12.7%	15.2%	15.7%
% of FP17s for the same patient ID Re-attending between 3 & 9 months - Children	108	1,428	7.6%	59.5%	60.2%	58.9%
% of FP17s for the same patient ID Re-attending between 3 & 9 months - Adults	333	4,413	7.5%	50.0%	51.8%	50.8%
% of FP17s for Band 1 Urgent Courses	578	6,378	9.1%	7.1%	8.1%	9.1%
% of FP17s Relating to Free Repair or Replacements	40	6,378	0.6%	0.8%	0.8%	0.8%
% of FP17s Relating to Continuations	26	6,378	0.4%	1.0%	0.9%	0.9%
% of Patients satisfied with the dentistry they have received	3	4	N/A	93.0%	92.7%	92.5%
% of Patients satisfied with the time they had to wait for an appointment	3	4	N/A	90.8%	87.4%	87.0%

^{*} This is based on patients treated on this contract for their most recent course of treatment.

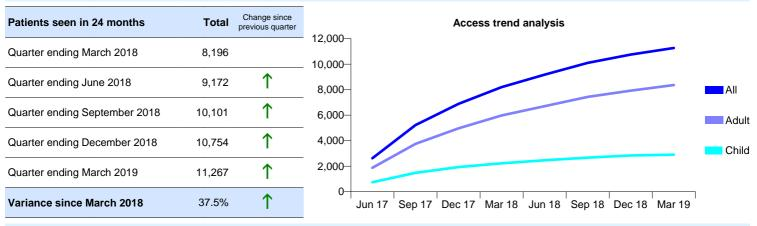


Q53 - Vital Signs At a Glance Contract Report for 100408/0000 - Year end March 2019

Name or company name	Gentle Dental Care (WORCESTER)LTD
Contract type name	GDS Contract
Purpose of contract	General
Contract start date	01/04/2017
Contract end date	

18/19 Contracted general activity (UDA)	30,000
Carry forward general activity (UDA)	249
18/19 Contracted orthodontic activity (UOA)	0
Carry forward orthodontic activity (UOA)	0
Baseline contract value	£667,122.48

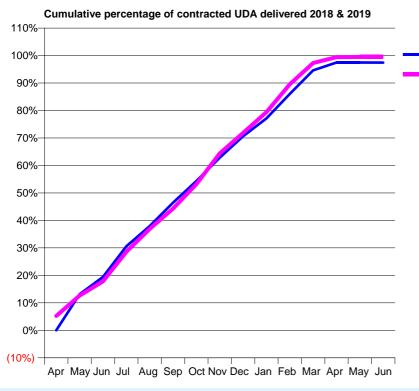
ACCESS*



2018

2019

ACTIVITY



	Adjusted Scheduled Activity (UDA)				
Month	2018	2019			
April	0	1,567			
May	4,012	3,798			
June	5,923	5,341			
July	9,319	8,567			
August	11,575	11,063			
September	14,162	13,283			
October	16,570	15,960			
November	19,166	19,328			
December	21,533	21,546			
January	23,524	23,818			
February	26,241	26,859			
March	28,853	29,184			
April	29,731	29,820			
May	29,730	29,838			
June	29,714	29,838			

	Quantity	Base Number	Contract	AT	Region	England
% of FP17s for the same patient ID Re-attending within 3 months - Children	244	3,617	6.7%	9.3%	11.5%	11.8%
% of FP17s for the same patient ID Re-attending within 3 months - Adults	1,553	9,768	15.9%	12.7%	15.2%	15.7%
% of FP17s for the same patient ID Re-attending between 3 & 9 months - Children	1,638	3,617	45.3%	59.5%	60.2%	58.9%
% of FP17s for the same patient ID Re-attending between 3 & 9 months - Adults	3,612	9,768	37.0%	50.0%	51.8%	50.8%
% of FP17s for Band 1 Urgent Courses	1,514	13,317	11.4%	7.1%	8.1%	9.1%
% of FP17s Relating to Free Repair or Replacements	136	13,317	1.0%	0.8%	0.8%	0.8%
% of FP17s Relating to Continuations	128	13,317	1.0%	1.0%	0.9%	0.9%
% of Patients satisfied with the dentistry they have received	3	3	N/A	93.0%	92.7%	92.5%
% of Patients satisfied with the time they had to wait for an appointment	3	3	N/A	90.8%	87.4%	87.0%

^{*} This is based on patients treated on this contract for their most recent course of treatment.



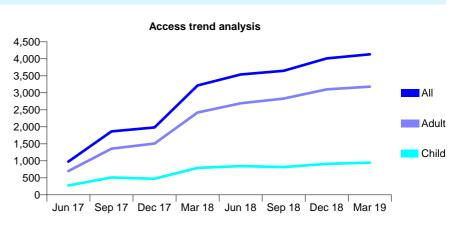
Q53 - Vital Signs At a Glance Contract Report for 100430/0000 - Year end March 2019

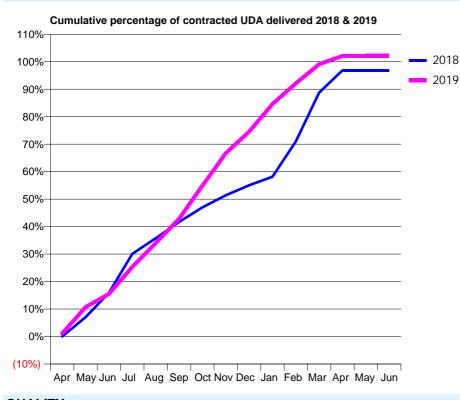
Name or company name	MR T MOODLEY
Contract type name	GDS Contract
Purpose of contract	General
Contract start date	01/04/2017
Contract and data	

18/19 Contracted general activity (UDA)	10,000
Carry forward general activity (UDA)	309
18/19 Contracted orthodontic activity (UOA)	0
Carry forward orthodontic activity (UOA)	0
Baseline contract value	£223,675.16

ACCESS*

Patients seen in 24 months	Total	Change since previous quarter
Quarter ending March 2018	3,216	
Quarter ending June 2018	3,540	1
Quarter ending September 2018	3,648	1
Quarter ending December 2018	4,013	1
Quarter ending March 2019	4,132	1
Variance since March 2018	28.5%	1





	Adjusted Scheduled Activ	vity (UDA)
Month	2018	2019
April	0	112
May	703	1,074
June	1,581	1,548
July	2,986	2,535
August	3,547	3,395
September	4,137	4,281
October	4,662	5,489
November	5,097	6,670
December	5,459	7,453
January	5,770	8,459
February	7,041	9,213
March	8,805	9,909
April	9,611	10,210
May	9,608	10,207
June	9,608	10,207

QUALITY						
	Quantity	Base Number	Contract	AT	Region	England
% of FP17s for the same patient ID Re-attending within 3 months - Children	59	1,422	4.1%	9.3%	11.5%	11.8%
% of FP17s for the same patient ID Re-attending within 3 months - Adults	410	4,210	9.7%	12.7%	15.2%	15.7%
% of FP17s for the same patient ID Re-attending between 3 & 9 months - Children	461	1,422	32.4%	59.5%	60.2%	58.9%
% of FP17s for the same patient ID Re-attending between 3 & 9 months - Adults	1,141	4,210	27.1%	50.0%	51.8%	50.8%
% of FP17s for Band 1 Urgent Courses	219	4,829	4.5%	7.1%	8.1%	9.1%
% of FP17s Relating to Free Repair or Replacements	48	4,829	1.0%	0.8%	0.8%	0.8%
% of FP17s Relating to Continuations	92	4,829	1.9%	1.0%	0.9%	0.9%
% of Patients satisfied with the dentistry they have received	2	2	N/A	93.0%	92.7%	92.5%
% of Patients satisfied with the time they had to wait for an appointment	2	2	N/A	90.8%	87.4%	87.0%

^{*} This is based on patients treated on this contract for their most recent course of treatment.



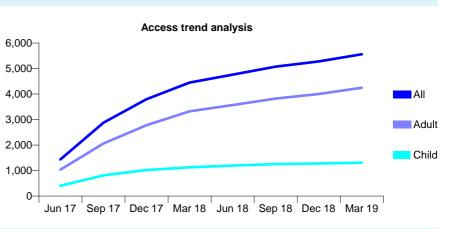
Q53 - Vital Signs At a Glance Contract Report for 100431/0000 - Year end March 2019

Name or company name	OASIS DENTAL CARE LTD
Contract type name	GDS Contract
Purpose of contract	General
Contract start date	01/04/2017
Contract end date	

18/19 Contracted general activity (UDA)	16,078
Carry forward general activity (UDA)	-286
18/19 Contracted orthodontic activity (UOA)	0
Carry forward orthodontic activity (UOA)	0
Baseline contract value	£347,224.05

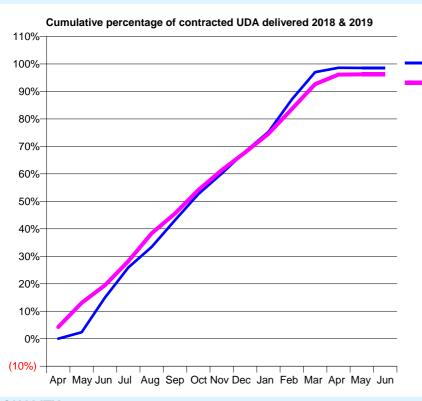
ACCESS*





2018

ACTIVITY



	Adjusted Scheduled Act	ivity (UDA)
Month	2018	2019
April	0	690
May	377	2,095
June	2,407	3,131
July	4,166	4,535
August	5,373	6,172
September	6,936	7,324
October	8,466	8,704
November	9,665	9,860
December	10,939	10,900
January	12,101	11,989
February	13,999	13,437
March	15,599	14,894
April	15,851	15,454
May	15,844	15,470
June	15,843	15,467

QUALITY

	Quantity	Base Number	Contract	AT	Region	England
% of FP17s for the same patient ID Re-attending within 3 months - Children	65	1,775	3.7%	9.3%	11.5%	11.8%
% of FP17s for the same patient ID Re-attending within 3 months - Adults	432	5,038	8.6%	12.7%	15.2%	15.7%
% of FP17s for the same patient ID Re-attending between 3 & 9 months - Children	1,167	1,775	65.7%	59.5%	60.2%	58.9%
% of FP17s for the same patient ID Re-attending between 3 & 9 months - Adults	2,466	5,038	48.9%	50.0%	51.8%	50.8%
% of FP17s for Band 1 Urgent Courses	610	6,953	8.8%	7.1%	8.1%	9.1%
% of FP17s Relating to Free Repair or Replacements	67	6,953	1.0%	0.8%	0.8%	0.8%
% of FP17s Relating to Continuations	22	6,953	0.3%	1.0%	0.9%	0.9%
% of Patients satisfied with the dentistry they have received	7	7	N/A	93.0%	92.7%	92.5%
% of Patients satisfied with the time they had to wait for an appointment	7	7	N/A	90.8%	87.4%	87.0%

^{*} This is based on patients treated on this contract for their most recent course of treatment.



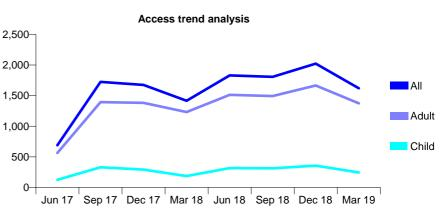
Q53 - Vital Signs At a Glance Contract Report for 100435/0000 - Year end March 2019

Name or company name	MR DJ LANGMAN
Contract type name	GDS Contract
Purpose of contract	General
Contract start date	01/04/2017
Contract end date	

18/19 Contracted general activity (UDA)	5,000
Carry forward general activity (UDA)	-42
18/19 Contracted orthodontic activity (UOA)	0
Carry forward orthodontic activity (UOA)	0
Baseline contract value	£125,977.96

ACCESS*

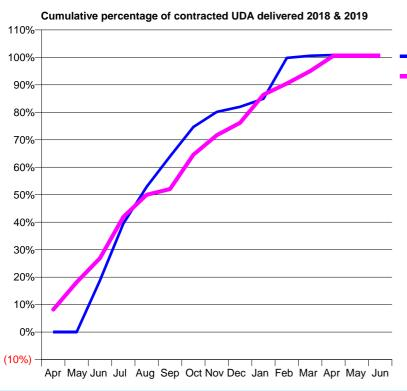




2018

2019

ACTIVITY



	Adjusted Scheduled Activ	rity (UDA)
Month	2018	2019
April	0	409
May	0	908
June	945	1,346
July	1,984	2,097
August	2,659	2,500
September	3,214	2,603
October	3,753	3,228
November	4,028	3,583
December	4,122	3,808
January	4,270	4,319
February	5,016	4,523
March	5,056	4,749
April	5,069	5,028
May	5,069	5,029
June	5,069	5,029

QUALITY

QO/LLITT						
	Quantity	Base Number	Contract	AT	Region	England
% of FP17s for the same patient ID Re-attending within 3 months - Children	11	494	2.2%	9.3%	11.5%	11.8%
% of FP17s for the same patient ID Re-attending within 3 months - Adults	235	2,312	10.2%	12.7%	15.2%	15.7%
% of FP17s for the same patient ID Re-attending between 3 & 9 months - Children	151	494	30.6%	59.5%	60.2%	58.9%
% of FP17s for the same patient ID Re-attending between 3 & 9 months - Adults	538	2,312	23.3%	50.0%	51.8%	50.8%
% of FP17s for Band 1 Urgent Courses	276	2,967	9.3%	7.1%	8.1%	9.1%
% of FP17s Relating to Free Repair or Replacements	32	2,967	1.1%	0.8%	0.8%	0.8%
% of FP17s Relating to Continuations	32	2,967	1.1%	1.0%	0.9%	0.9%
% of Patients satisfied with the dentistry they have received	2	2	N/A	93.0%	92.7%	92.5%
% of Patients satisfied with the time they had to wait for an appointment	2	2	N/A	90.8%	87.4%	87.0%

^{*} This is based on patients treated on this contract for their most recent course of treatment.



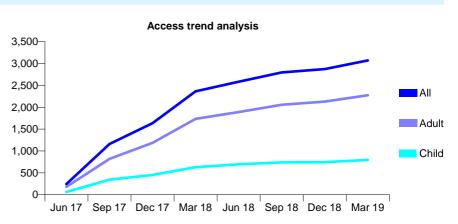
Q53 - Vital Signs At a Glance Contract Report for 100449/0000 - Year end March 2019

Name or company name	BST Partnership
Contract type name	GDS Contract
Purpose of contract	General
Contract start date	01/04/2017
Contract end date	

18/19 Contracted general activity (UDA)	8,000
Carry forward general activity (UDA)	0
18/19 Contracted orthodontic activity (UOA)	0
Carry forward orthodontic activity (UOA)	0
Baseline contract value	£201,564.74

ACCESS*

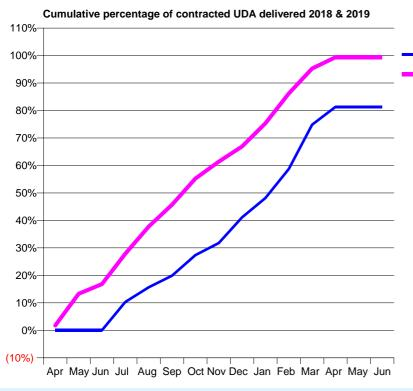
Patients seen in 24 months	Total	Change since previous quarter
Quarter ending March 2018	2,363	
Quarter ending June 2018	2,583	1
Quarter ending September 2018	2,795	1
Quarter ending December 2018	2,872	1
Quarter ending March 2019	3,069	1
Variance since March 2018	29.9%	1



2018

2019

ACTIVITY



	Adjusted Scheduled Act	ivity (UDA)
Month	2018	2019
April	0	140
May	0	1,063
June	0	1,346
July	854	2,232
August	1,295	3,022
September	1,644	3,657
October	2,263	4,419
November	2,625	4,911
December	3,400	5,353
January	3,983	6,028
February	4,859	6,894
March	6,188	7,620
April	6,726	7,951
May	6,725	7,951
June	6,725	7,951

	Quantity	Base Number	Contract	AT	Region	England
% of FP17s for the same patient ID Re-attending within 3 months - Children	77	1,095	7.0%	9.3%	11.5%	11.8%
% of FP17s for the same patient ID Re-attending within 3 months - Adults	488	3,183	15.3%	12.7%	15.2%	15.7%
% of FP17s for the same patient ID Re-attending between 3 & 9 months - Children	673	1,095	61.5%	59.5%	60.2%	58.9%
% of FP17s for the same patient ID Re-attending between 3 & 9 months - Adults	1,626	3,183	51.1%	50.0%	51.8%	50.8%
% of FP17s for Band 1 Urgent Courses	551	4,220	13.1%	7.1%	8.1%	9.1%
% of FP17s Relating to Free Repair or Replacements	37	4,220	0.9%	0.8%	0.8%	0.8%
% of FP17s Relating to Continuations	23	4,220	0.5%	1.0%	0.9%	0.9%
% of Patients satisfied with the dentistry they have received	2	2	N/A	93.0%	92.7%	92.5%
% of Patients satisfied with the time they had to wait for an appointment	2	2	N/A	90.8%	87.4%	87.0%

^{*} This is based on patients treated on this contract for their most recent course of treatment.

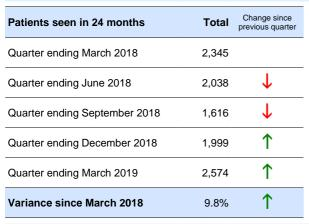


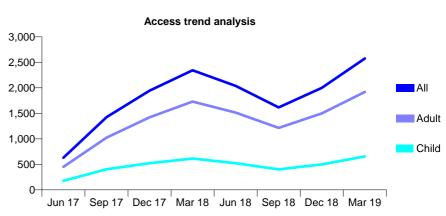
Q53 - Vital Signs At a Glance Contract Report for 100450/0000 - Year end March 2019

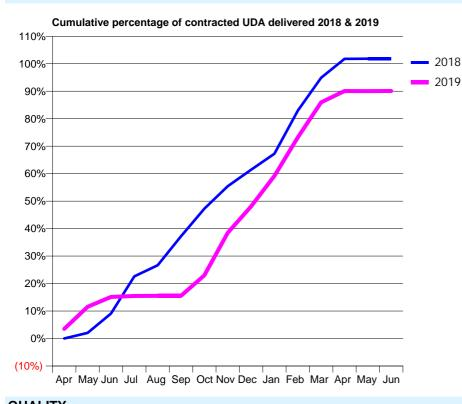
Name or company name	OASIS DENTAL CARE LTD
Contract type name	GDS Contract
Purpose of contract	General
Contract start date	01/04/2017
Contract end date	

18/19 Contracted general activity (UDA)	6,000
Carry forward general activity (UDA)	-118
18/19 Contracted orthodontic activity (UOA)	0
Carry forward orthodontic activity (UOA)	0
Baseline contract value	£135,747.68

ACCESS*







Adjusted Scheduled Activity (UDA)				
Month	2018	2019		
April	0	210		
May	121	694		
June	533	908		
July	1,330	929		
August	1,567	933		
September	2,188	933		
October	2,778	1,381		
November	3,260	2,309		
December	3,610	2,884		
January	3,954	3,552		
February	4,876	4,391		
March	5,580	5,158		
April	5,984	5,404		
May	5,988	5,401		
June	5,988	5,406		

QUALITY						
	Quantity	Base Number	Contract	AT	Region	England
% of FP17s for the same patient ID Re-attending within 3 months - Children	39	734	5.3%	9.3%	11.5%	11.8%
% of FP17s for the same patient ID Re-attending within 3 months - Adults	172	2,213	7.8%	12.7%	15.2%	15.7%
% of FP17s for the same patient ID Re-attending between 3 & 9 months - Children	216	734	29.4%	59.5%	60.2%	58.9%
% of FP17s for the same patient ID Re-attending between 3 & 9 months - Adults	649	2,213	29.3%	50.0%	51.8%	50.8%
% of FP17s for Band 1 Urgent Courses	103	2,864	3.6%	7.1%	8.1%	9.1%
% of FP17s Relating to Free Repair or Replacements	26	2,864	0.9%	0.8%	0.8%	0.8%
% of FP17s Relating to Continuations	69	2,864	2.4%	1.0%	0.9%	0.9%
% of Patients satisfied with the dentistry they have received	0	0	N/A	93.0%	92.7%	92.5%
% of Patients satisfied with the time they had to wait for an appointment	0	0	N/A	90.8%	87.4%	87.0%

^{*} This is based on patients treated on this contract for their most recent course of treatment.



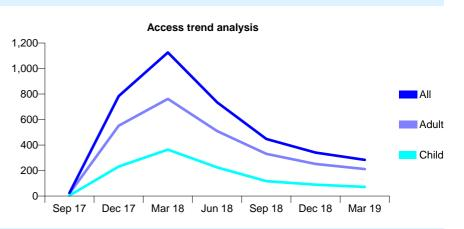
Q53 - Vital Signs At a Glance Contract Report for 100514/0000 - Year end March 2019

Name or company name	MR AS DULKU
Contract type name	PDS Plus Contract
Purpose of contract	General
Contract start date	01/09/2017
Contract end date	30/06/2018

18/19 Contracted general activity (UDA)	1,250
Carry forward general activity (UDA)	-50
18/19 Contracted orthodontic activity (UOA)	0
Carry forward orthodontic activity (UOA)	0
Baseline contract value	£14,025.00

ACCESS*

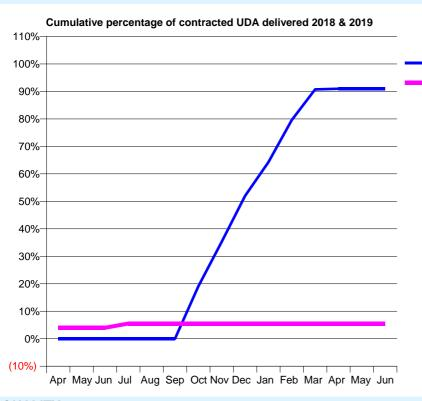
Patients seen in 24 months	Total	Change since previous quarter
Quarter ending March 2018	1,126	
Quarter ending June 2018	735	1
Quarter ending September 2018	448	\
Quarter ending December 2018	341	\
Quarter ending March 2019	284	\
Variance since March 2018	(74.8%)	\



2018

2019

ACTIVITY



Adjusted Scheduled Activity (UDA			
Month	2018	2019	
April	0	50	
May	0	50	
June	0	50	
July	0	69	
August	0	69	
September	0	69	
October	538	69	
November	995	69	
December	1,464	69	
January	1,810	69	
February	2,243	69	
March	2,555	69	
April	2,562	69	
May	2,562	69	
June	2,562	69	

QUALITY

	Quantity	Base Number	Contract	AT	Region	England
% of FP17s for the same patient ID Re-attending within 3 months - Children	0	5	0.0%	9.3%	11.5%	11.8%
% of FP17s for the same patient ID Re-attending within 3 months - Adults	0	12	0.0%	12.7%	15.2%	15.7%
% of FP17s for the same patient ID Re-attending between 3 & 9 months - Children	2	5	40.0%	59.5%	60.2%	58.9%
% of FP17s for the same patient ID Re-attending between 3 & 9 months - Adults	5	12	41.7%	50.0%	51.8%	50.8%
% of FP17s for Band 1 Urgent Courses	0	13	0.0%	7.1%	8.1%	9.1%
% of FP17s Relating to Free Repair or Replacements	1	13	7.7%	0.8%	0.8%	0.8%
% of FP17s Relating to Continuations	0	13	0.0%	1.0%	0.9%	0.9%
% of Patients satisfied with the dentistry they have received	0	0	N/A	93.0%	92.7%	92.5%
% of Patients satisfied with the time they had to wait for an appointment	0	0	N/A	90.8%	87.4%	87.0%

^{*} This is based on patients treated on this contract for their most recent course of treatment.



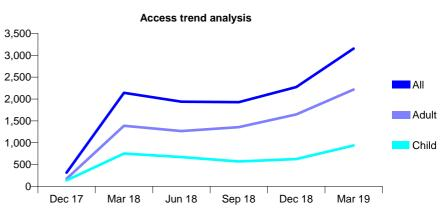
Q53 - Vital Signs At a Glance Contract Report for 100540/0000 - Year end March 2019

Name or company name	Dehal, Thandi and Chana
Contract type name	GDS Contract
Purpose of contract	General
Contract start date	01/04/2017
Contract end date	

18/19 Contracted general activity (UDA)	7,700
Carry forward general activity (UDA)	0
18/19 Contracted orthodontic activity (UOA)	0
Carry forward orthodontic activity (UOA)	0
Baseline contract value	£172,245.92

ACCESS*

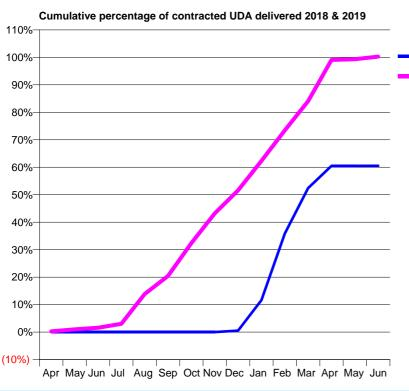




2018

2019

ACTIVITY



	Adjusted Scheduled Activity (UDA)		
Month	2018	2019	
April	0	22	
May	0	77	
June	0	123	
July	0	232	
August	0	1,068	
September	0	1,572	
October	0	2,495	
November	0	3,326	
December	42	3,971	
January	895	4,797	
February	2,762	5,654	
March	4,035	6,474	
April	4,659	7,629	
May	4,660	7,647	
June	4,661	7,720	

QO/LETT 1						
	Quantity	Base Number	Contract	AT	Region	England
% of FP17s for the same patient ID Re-attending within 3 months - Children	28	959	2.9%	9.3%	11.5%	11.8%
% of FP17s for the same patient ID Re-attending within 3 months - Adults	131	2,340	5.6%	12.7%	15.2%	15.7%
% of FP17s for the same patient ID Re-attending between 3 & 9 months - Children	192	959	20.0%	59.5%	60.2%	58.9%
% of FP17s for the same patient ID Re-attending between 3 & 9 months - Adults	587	2,340	25.1%	50.0%	51.8%	50.8%
% of FP17s for Band 1 Urgent Courses	52	3,541	1.5%	7.1%	8.1%	9.1%
% of FP17s Relating to Free Repair or Replacements	14	3,541	0.4%	0.8%	0.8%	0.8%
% of FP17s Relating to Continuations	37	3,541	1.0%	1.0%	0.9%	0.9%
% of Patients satisfied with the dentistry they have received	1	1	N/A	93.0%	92.7%	92.5%
% of Patients satisfied with the time they had to wait for an appointment	1	1	N/A	90.8%	87.4%	87.0%

^{*} This is based on patients treated on this contract for their most recent course of treatment.

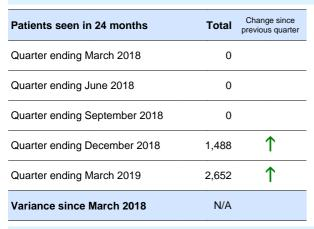


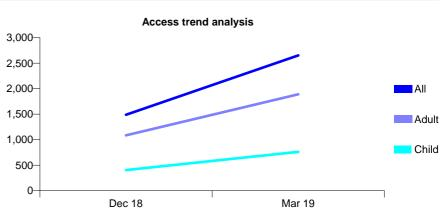
Q53 - Vital Signs At a Glance Contract Report for 100882/0000 - Year end March 2019

Name or company name	Mr Gill
Contract type name	PDS Plus Contract
Purpose of contract	General
Contract start date	01/09/2018
Contract end date	31/08/2021

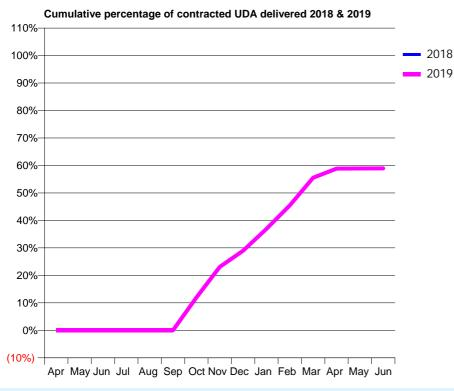
18/19 Contracted general activity (UDA)	12,921
Carry forward general activity (UDA)	0
18/19 Contracted orthodontic activity (UOA)	0
Carry forward orthodontic activity (UOA)	0
Baseline contract value	£147,407.28

ACCESS*





ACTIVITY



Adjusted Scheduled Activity (UDA				
Month	2018	2019		
April	0	0		
May	0	0		
June	0	0		
July	0	0		
August	0	0		
September	0	0		
October	0	1,543		
November	0	2,983		
December	0	3,741		
January	0	4,770		
February	0	5,877		
March	0	7,171		
April	0	7,601		
May	0	7,612		
June	0	7,614		

	Quantity	Base Number	Contract	AT	Region	England
% of FP17s for the same patient ID Re-attending within 3 months - Children	53	924	5.7%	9.3%	11.5%	11.8%
% of FP17s for the same patient ID Re-attending within 3 months - Adults	185	2,291	8.1%	12.7%	15.2%	15.7%
% of FP17s for the same patient ID Re-attending between 3 & 9 months - Children	88	924	9.5%	59.5%	60.2%	58.9%
% of FP17s for the same patient ID Re-attending between 3 & 9 months - Adults	232	2,291	10.1%	50.0%	51.8%	50.8%
% of FP17s for Band 1 Urgent Courses	159	3,417	4.7%	7.1%	8.1%	9.1%
% of FP17s Relating to Free Repair or Replacements	10	3,417	0.3%	0.8%	0.8%	0.8%
% of FP17s Relating to Continuations	10	3,417	0.3%	1.0%	0.9%	0.9%
% of Patients satisfied with the dentistry they have received	0	0	N/A	93.0%	92.7%	92.5%
% of Patients satisfied with the time they had to wait for an appointment	0	0	N/A	90.8%	87.4%	87.0%

^{*} This is based on patients treated on this contract for their most recent course of treatment.

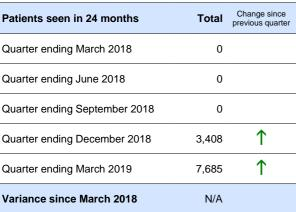


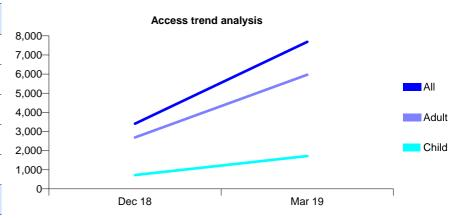
Q53 - Vital Signs At a Glance Contract Report for 100911/0000 - Year end March 2019

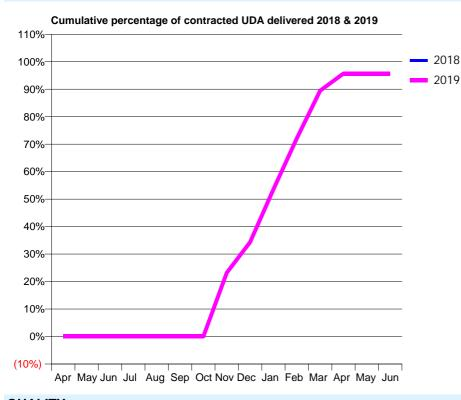
Name or company name	Grafton House Dental Practice
Contract type name	GDS Contract
Purpose of contract	General
Contract start date	01/10/2018
Contract and data	

18/19 Contracted general activity (UDA)	16,042
Carry forward general activity (UDA)	0
18/19 Contracted orthodontic activity (UOA)	0
Carry forward orthodontic activity (UOA)	0
Baseline contract value	£356,732.63

ACCESS*







Adjusted Scheduled Activity (UDA)		
Month	2018	2019
April	0	0
May	0	0
June	0	0
July	0	0
August	0	0
September	0	0
October	0	0
November	0	3,724
December	0	5,505
January	0	8,594
February	0	11,568
March	0	14,346
April	0	15,351
May	0	15,354
June	0	15,354

QUALITY						
	Quantity	Base Number	Contract	AT	Region	England
% of FP17s for the same patient ID Re-attending within 3 months - Children	51	1,801	2.8%	9.3%	11.5%	11.8%
% of FP17s for the same patient ID Re-attending within 3 months - Adults	372	6,332	5.9%	12.7%	15.2%	15.7%
% of FP17s for the same patient ID Re-attending between 3 & 9 months - Children	52	1,801	2.9%	59.5%	60.2%	58.9%
% of FP17s for the same patient ID Re-attending between 3 & 9 months - Adults	158	6,332	2.5%	50.0%	51.8%	50.8%
% of FP17s for Band 1 Urgent Courses	338	8,610	3.9%	7.1%	8.1%	9.1%
% of FP17s Relating to Free Repair or Replacements	59	8,610	0.7%	0.8%	0.8%	0.8%
% of FP17s Relating to Continuations	57	8,610	0.7%	1.0%	0.9%	0.9%
% of Patients satisfied with the dentistry they have received	2	2	N/A	93.0%	92.7%	92.5%
% of Patients satisfied with the time they had to wait for an appointment	2	2	N/A	90.8%	87.4%	87.0%

^{*} This is based on patients treated on this contract for their most recent course of treatment.



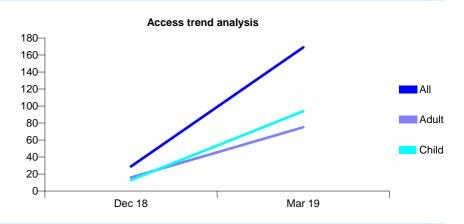
Q53 - Vital Signs At a Glance Contract Report for 100915/0000 - Year end March 2019

Name or company name	The Fold & Fairfield Dental Surgery's partne
Contract type name	GDS Contract
Purpose of contract	General
Contract start date	01/12/2018
Contract end date	

18/19 Contracted general activity (UDA)	413
Carry forward general activity (UDA)	0
18/19 Contracted orthodontic activity (UOA)	0
Carry forward orthodontic activity (UOA)	0
Baseline contract value	£9,854.11

ACCESS*

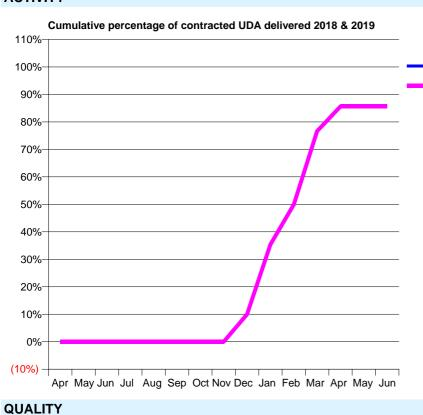
Patients seen in 24 months	Total	Change since previous quarter
Quarter ending March 2018	0	
Quarter ending June 2018	0	
Quarter ending September 2018	0	
Quarter ending December 2018	29	1
Quarter ending March 2019	169	1
Variance since March 2018	N/A	



2018

2019

ACTIVITY



Adjusted Scheduled Activity (UDA)			ity (UDA)
Month		2018	2019
April		0	0
May		0	0
June		0	0
July		0	0
August		0	0
September		0	0
October		0	0
November		0	0
December		0	41
January		0	146
February		0	206
March		0	317
April		0	354
May		0	354
June		0	354

Region England

Quantity Base Number Contract

% of FP17s for the same patient ID Re-attending within 3 months - Children	1	90	1.1%	9.3%	11.5%	11.8%
% of FP17s for the same patient ID Re-attending within 3 months - Adults	2	72	2.8%	12.7%	15.2%	15.7%
% of FP17s for the same patient ID Re-attending between 3 & 9 months - Children	1	90	1.1%	59.5%	60.2%	58.9%
% of FP17s for the same patient ID Re-attending between 3 & 9 months - Adults	1	72	1.4%	50.0%	51.8%	50.8%
% of FP17s for Band 1 Urgent Courses	3	178	1.7%	7.1%	8.1%	9.1%
% of FP17s Relating to Free Repair or Replacements	0	178	0.0%	0.8%	0.8%	0.8%
% of FP17s Relating to Continuations	1	178	0.6%	1.0%	0.9%	0.9%
% of Patients satisfied with the dentistry they have received	0	1	N/A	93.0%	92.7%	92.5%
% of Patients satisfied with the time they had to wait for an appointment	1	1	N/A	90.8%	87 4%	87.0%

^{*} This is based on patients treated on this contract for their most recent course of treatment.



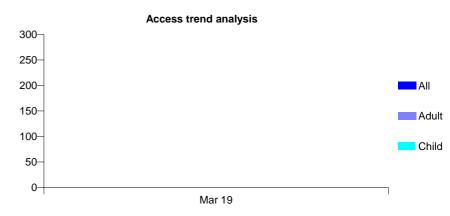
Q53 - Vital Signs At a Glance Contract Report for 100963/0000 - Year end March 2019

Name or company name	Evesham Place Limited
Contract type name	GDS Contract
Purpose of contract	General
Contract start date	01/01/2019
Contract end date	

18/19 Contracted general activity (UDA)	625
Carry forward general activity (UDA)	0
18/19 Contracted orthodontic activity (UOA)	0
Carry forward orthodontic activity (UOA)	0
Baseline contract value	£14,205.05

ACCESS*

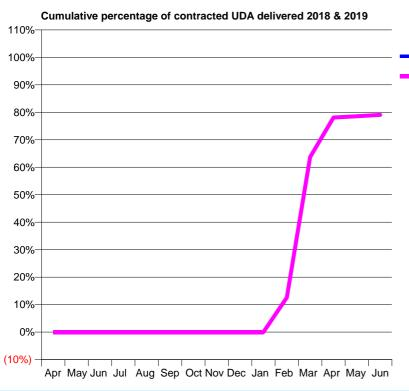
Patients seen in 24 months	Total	Change since previous quarter
Quarter ending March 2018	0	
Quarter ending June 2018	0	
Quarter ending September 2018	0	
Quarter ending December 2018	0	
Quarter ending March 2019	289	
Variance since March 2018	N/A	



2018

2019

ACTIVITY



Adjusted Scheduled Activity (UDA)		
Month	2018	2019
April	0	0
May	0	0
June	0	0
July	0	0
August	0	0
September	0	0
October	0	0
November	0	0
December	0	0
January	0	0
February	0	79
March	0	398
April	0	488
May	0	491
June	0	494

QUALITY

COLLIT						
	Quantity	Base Number	Contract	AT	Region	England
% of FP17s for the same patient ID Re-attending within 3 months - Children	1	109	0.9%	9.3%	11.5%	11.8%
% of FP17s for the same patient ID Re-attending within 3 months - Adults	5	161	3.1%	12.7%	15.2%	15.7%
% of FP17s for the same patient ID Re-attending between 3 & 9 months - Children	0	109	0.0%	59.5%	60.2%	58.9%
% of FP17s for the same patient ID Re-attending between 3 & 9 months - Adults	0	161	0.0%	50.0%	51.8%	50.8%
% of FP17s for Band 1 Urgent Courses	16	321	5.0%	7.1%	8.1%	9.1%
% of FP17s Relating to Free Repair or Replacements	4	321	1.2%	0.8%	0.8%	0.8%
% of FP17s Relating to Continuations	1	321	0.3%	1.0%	0.9%	0.9%
% of Patients satisfied with the dentistry they have received	0	0	N/A	93.0%	92.7%	92.5%
% of Patients satisfied with the time they had to wait for an appointment	0	0	N/A	90.8%	87.4%	87.0%

^{*} This is based on patients treated on this contract for their most recent course of treatment.




Q53 - Vital Signs At a Glance Contract Report for 100964/0000 - Year end March 2019

Name or company name	Evesham Place Limited
Contract type name	GDS Contract
Purpose of contract	General
Contract start date	01/01/2019
Contract end date	

18/19 Contracted general activity (UDA)	202
Carry forward general activity (UDA)	0
18/19 Contracted orthodontic activity (UOA)	0
Carry forward orthodontic activity (UOA)	0
Baseline contract value	£5,112.18

ACCESS*

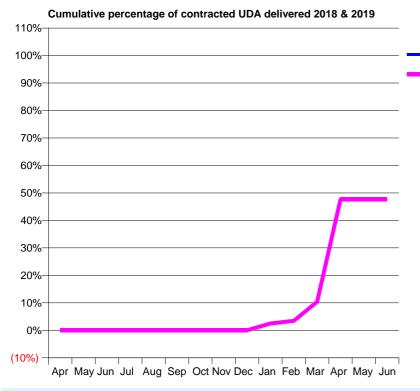
Patients seen in 24 months	Total	Change since previous quarter
Quarter ending March 2018	0	
Quarter ending June 2018	0	
Quarter ending September 2018	0	
Quarter ending December 2018	0	
Quarter ending March 2019	52	
Variance since March 2018	N/A	



2018

2019

ACTIVITY



	Adjusted Scheduled Activit	ty (UDA)
Month	2018	2019
April	0	0
May	0	0
June	0	0
July	0	0
August	0	0
September	0	0
October	0	0
November	0	0
December	0	0
January	0	5
February	0	7
March	0	21
April	0	96
May	0	96
June	0	96

	Quantity	Base Number	Contract	AT	Region	England
% of FP17s for the same patient ID Re-attending within 3 months - Children	0	5	0.0%	9.3%	11.5%	11.8%
% of FP17s for the same patient ID Re-attending within 3 months - Adults	0	14	0.0%	12.7%	15.2%	15.7%
% of FP17s for the same patient ID Re-attending between 3 & 9 months - Children	0	5	0.0%	59.5%	60.2%	58.9%
% of FP17s for the same patient ID Re-attending between 3 & 9 months - Adults	0	14	0.0%	50.0%	51.8%	50.8%
% of FP17s for Band 1 Urgent Courses	1	58	1.7%	7.1%	8.1%	9.1%
% of FP17s Relating to Free Repair or Replacements	0	58	0.0%	0.8%	0.8%	0.8%
% of FP17s Relating to Continuations	1	58	1.7%	1.0%	0.9%	0.9%
% of Patients satisfied with the dentistry they have received	0	0	N/A	93.0%	92.7%	92.5%
% of Patients satisfied with the time they had to wait for an appointment	0	0	N/A	90.8%	87.4%	87.0%

^{*} This is based on patients treated on this contract for their most recent course of treatment.



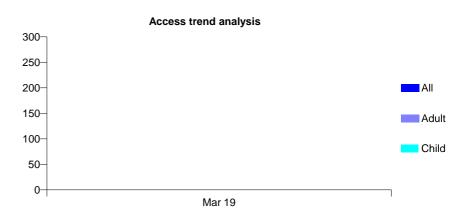
Q53 - Vital Signs At a Glance Contract Report for 100965/0000 - Year end March 2019

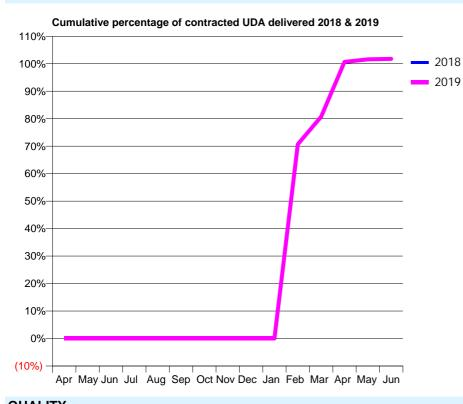
Name or company name	Acacia Dental Practice Limited
Contract type name	GDS Contract
Purpose of contract	General
Contract start date	21/12/2018
Contract and data	

18/19 Contracted general activity (UDA)	649
Carry forward general activity (UDA)	0
18/19 Contracted orthodontic activity (UOA)	0
Carry forward orthodontic activity (UOA)	0
Baseline contract value	£16,496.86

ACCESS*

Patients seen in 24 months	Total	Change since previous quarter
Quarter ending March 2018	0	
Quarter ending June 2018	0	
Quarter ending September 2018	0	
Quarter ending December 2018	0	
Quarter ending March 2019	277	
Variance since March 2018	N/A	





	Adjusted Scheduled Activ	vity (UDA)
Month	2018	2019
April	0	0
May	0	0
June	0	0
July	0	0
August	0	0
September	0	0
October	0	0
November	0	0
December	0	0
January	0	0
February	0	459
March	0	524
April	0	653
May	0	659
June	0	660

QUALITY						
	Quantity	Base Number	Contract	AT	Region	England
% of FP17s for the same patient ID Re-attending within 3 months - Children	1	85	1.2%	9.3%	11.5%	11.8%
% of FP17s for the same patient ID Re-attending within 3 months - Adults	2	188	1.1%	12.7%	15.2%	15.7%
% of FP17s for the same patient ID Re-attending between 3 & 9 months - Children	0	85	0.0%	59.5%	60.2%	58.9%
% of FP17s for the same patient ID Re-attending between 3 & 9 months - Adults	0	188	0.0%	50.0%	51.8%	50.8%
% of FP17s for Band 1 Urgent Courses	22	354	6.2%	7.1%	8.1%	9.1%
% of FP17s Relating to Free Repair or Replacements	0	354	0.0%	0.8%	0.8%	0.8%
% of FP17s Relating to Continuations	3	354	0.8%	1.0%	0.9%	0.9%
% of Patients satisfied with the dentistry they have received	0	1	N/A	93.0%	92.7%	92.5%
% of Patients satisfied with the time they had to wait for an appointment	1	1	N/A	90.8%	87.4%	87.0%

^{*} This is based on patients treated on this contract for their most recent course of treatment.



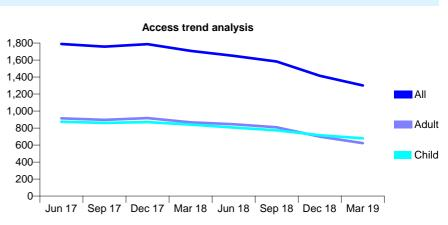
Q53 - Vital Signs At a Glance Contract Report for 101281/0108 - Year end March 2019

Name or company name	OASIS DENTAL CARE LTD
Contract type name	GDS Contract
Purpose of contract	General
Contract start date	01/04/2006
Contract end date	

18/19 Contracted general activity (UDA)	2,500
Carry forward general activity (UDA)	-50
18/19 Contracted orthodontic activity (UOA)	0
Carry forward orthodontic activity (UOA)	0
Baseline contract value	£61,769.57

ACCESS*

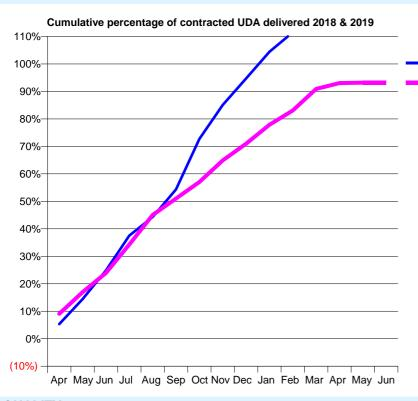




2018

2019

ACTIVITY



Adjusted Scheduled Activity (UDA)				
Month	2018	2019		
April	133	227		
May	361	425		
June	621	598		
July	938	858		
August	1,107	1,125		
September	1,358	1,275		
October	1,818	1,426		
November	2,127	1,623		
December	2,367	1,774		
January	2,610	1,947		
February	2,787	2,077		
March	2,932	2,273		
April	3,011	2,325		
May	3,012	2,329		
June	3,012	2,329		

QUALITY

	Quantity	Base Number	Contract	AT	Region	England
% of FP17s for the same patient ID Re-attending within 3 months - Children	42	1,023	4.1%	9.3%	11.5%	11.8%
% of FP17s for the same patient ID Re-attending within 3 months - Adults	67	609	11.0%	12.7%	15.2%	15.7%
% of FP17s for the same patient ID Re-attending between 3 & 9 months - Children	693	1,023	67.7%	59.5%	60.2%	58.9%
% of FP17s for the same patient ID Re-attending between 3 & 9 months - Adults	353	609	58.0%	50.0%	51.8%	50.8%
% of FP17s for Band 1 Urgent Courses	57	1,610	3.5%	7.1%	8.1%	9.1%
% of FP17s Relating to Free Repair or Replacements	6	1,610	0.4%	0.8%	0.8%	0.8%
% of FP17s Relating to Continuations	22	1,610	1.4%	1.0%	0.9%	0.9%
% of Patients satisfied with the dentistry they have received	1	1	N/A	93.0%	92.7%	92.5%
% of Patients satisfied with the time they had to wait for an appointment	1	1	N/A	90.8%	87.4%	87.0%

^{*} This is based on patients treated on this contract for their most recent course of treatment.

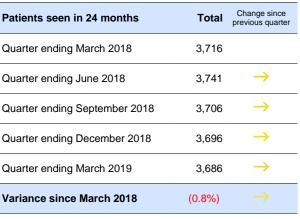


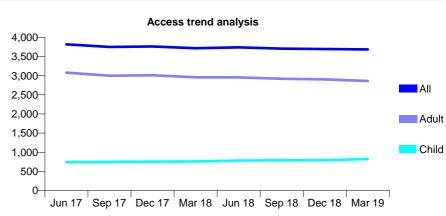
Q53 - Vital Signs At a Glance Contract Report for 101281/0134 - Year end March 2019

Name or company name	OASIS DENTAL CARE LTD
Contract type name	GDS Contract
Purpose of contract	General
Contract start date	01/04/2006
Contract end date	

18/19 Contracted general activity (UDA)	12,151
Carry forward general activity (UDA)	0
18/19 Contracted orthodontic activity (UOA)	0
Carry forward orthodontic activity (UOA)	0
Baseline contract value	£271,788.46

ACCESS*

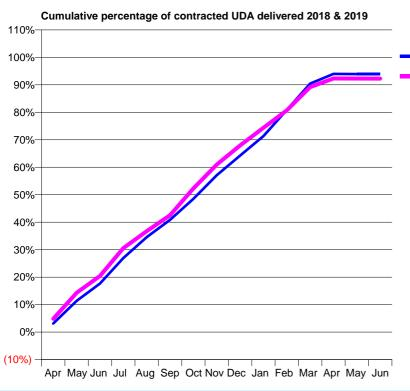




2018

2019

ACTIVITY



Adjusted Scheduled Activity (UDA			
Month	2018	2019	
April	381	592	
May	1,381	1,738	
June	2,147	2,481	
July	3,274	3,714	
August	4,200	4,465	
September	4,964	5,166	
October	5,893	6,353	
November	6,938	7,410	
December	7,803	8,254	
January	8,668	9,037	
February	9,828	9,810	
March	10,987	10,836	
April	11,415	11,216	
May	11,410	11,213	
June	11,411	11,210	

QUALITY

46.1						
	Quantity	Base Number	Contract	AT	Region	England
% of FP17s for the same patient ID Re-attending within 3 months - Children	55	1,328	4.1%	9.3%	11.5%	11.8%
% of FP17s for the same patient ID Re-attending within 3 months - Adults	381	4,421	8.6%	12.7%	15.2%	15.7%
% of FP17s for the same patient ID Re-attending between 3 & 9 months - Children	932	1,328	70.2%	59.5%	60.2%	58.9%
% of FP17s for the same patient ID Re-attending between 3 & 9 months - Adults	3,229	4,421	73.0%	50.0%	51.8%	50.8%
% of FP17s for Band 1 Urgent Courses	150	5,717	2.6%	7.1%	8.1%	9.1%
% of FP17s Relating to Free Repair or Replacements	75	5,717	1.3%	0.8%	0.8%	0.8%
% of FP17s Relating to Continuations	47	5,717	0.8%	1.0%	0.9%	0.9%
% of Patients satisfied with the dentistry they have received	1	2	N/A	93.0%	92.7%	92.5%
% of Patients satisfied with the time they had to wait for an appointment	2	2	N/A	90.8%	87.4%	87.0%

^{*} This is based on patients treated on this contract for their most recent course of treatment.

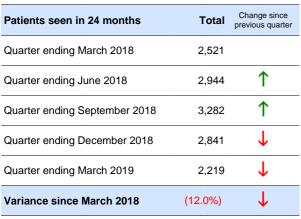


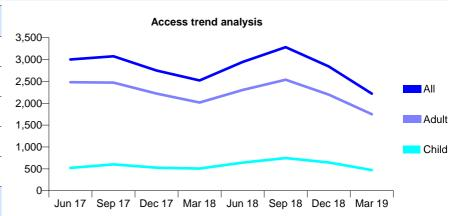
Q53 - Vital Signs At a Glance Contract Report for 101281/0149 - Year end March 2019

Name or company name	OASIS DENTAL CARE LTD
Contract type name	GDS Contract
Purpose of contract	General
Contract start date	01/04/2006
Contract end date	

18/19 Contracted general activity (UDA)	7,534
Carry forward general activity (UDA)	-63
18/19 Contracted orthodontic activity (UOA)	0
Carry forward orthodontic activity (UOA)	0
Baseline contract value	£188,472.56

ACCESS*

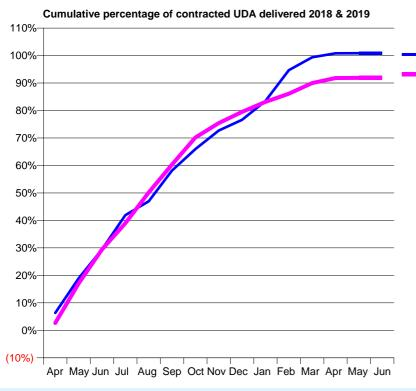




2018

2019

ACTIVITY



Month	2018 478	2019
	478	
April	710	200
May	1,425	1,285
June	2,217	2,216
July	3,157	2,934
August	3,539	3,781
September	4,379	4,546
October	4,968	5,287
November	5,479	5,682
December	5,771	5,988
January	6,287	6,263
February	7,130	6,485
March	7,484	6,779
April	7,596	6,918
May	7,597	6,922
June	7,597	6,922

	Quantity	Base Number	Contract	AT	Region	England
% of FP17s for the same patient ID Re-attending within 3 months - Children	48	876	5.5%	9.3%	11.5%	11.8%
% of FP17s for the same patient ID Re-attending within 3 months - Adults	371	3,026	12.3%	12.7%	15.2%	15.7%
% of FP17s for the same patient ID Re-attending between 3 & 9 months - Children	318	876	36.3%	59.5%	60.2%	58.9%
% of FP17s for the same patient ID Re-attending between 3 & 9 months - Adults	1,168	3,026	38.6%	50.0%	51.8%	50.8%
% of FP17s for Band 1 Urgent Courses	325	3,905	8.3%	7.1%	8.1%	9.1%
% of FP17s Relating to Free Repair or Replacements	46	3,905	1.2%	0.8%	0.8%	0.8%
% of FP17s Relating to Continuations	63	3,905	1.6%	1.0%	0.9%	0.9%
% of Patients satisfied with the dentistry they have received	1	1	N/A	93.0%	92.7%	92.5%
% of Patients satisfied with the time they had to wait for an appointment	1	1	N/A	90.8%	87.4%	87.0%

^{*} This is based on patients treated on this contract for their most recent course of treatment.

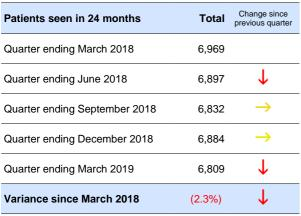


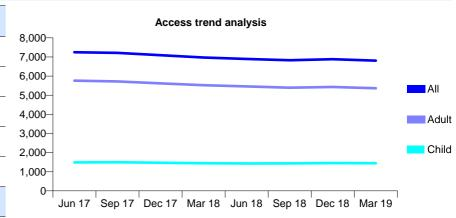
Q53 - Vital Signs At a Glance Contract Report for 101281/0164 - Year end March 2019

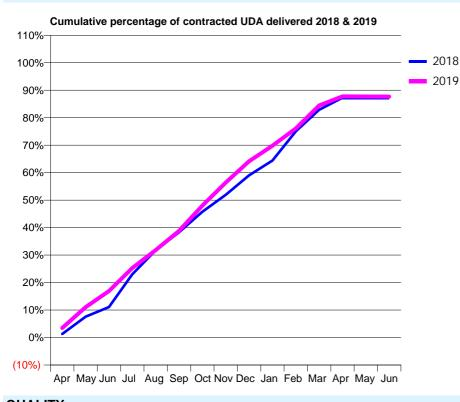
Name or company name	OASIS DENTAL CARE LTD
Contract type name	GDS Contract
Purpose of contract	General
Contract start date	01/02/2007
Contract end date	

18/19 Contracted general activity (UDA)	21,454
Carry forward general activity (UDA)	0
18/19 Contracted orthodontic activity (UOA)	0
Carry forward orthodontic activity (UOA)	0
Baseline contract value	£458,102.97

ACCESS*







	Adjusted Scheduled Acti	vity (UDA)
Month	2018	2019
April	276	748
May	1,627	2,371
June	2,376	3,624
July	4,936	5,428
August	6,812	6,826
September	8,212	8,326
October	9,821	10,300
November	11,145	12,095
December	12,661	13,762
January	13,814	14,972
February	16,101	16,322
March	17,779	18,113
April	18,725	18,829
Мау	18,725	18,816
June	18,724	18,805

QUALITY						
	Quantity	Base Number	Contract	AT	Region	England
% of FP17s for the same patient ID Re-attending within 3 months - Children	149	2,124	7.0%	9.3%	11.5%	11.8%
% of FP17s for the same patient ID Re-attending within 3 months - Adults	1,061	7,528	14.1%	12.7%	15.2%	15.7%
% of FP17s for the same patient ID Re-attending between 3 & 9 months - Children	1,284	2,124	60.5%	59.5%	60.2%	58.9%
% of FP17s for the same patient ID Re-attending between 3 & 9 months - Adults	4,065	7,528	54.0%	50.0%	51.8%	50.8%
% of FP17s for Band 1 Urgent Courses	568	9,516	6.0%	7.1%	8.1%	9.1%
% of FP17s Relating to Free Repair or Replacements	165	9,516	1.7%	0.8%	0.8%	0.8%
% of FP17s Relating to Continuations	231	9,516	2.4%	1.0%	0.9%	0.9%
% of Patients satisfied with the dentistry they have received	3	3	N/A	93.0%	92.7%	92.5%
% of Patients satisfied with the time they had to wait for an appointment	2	3	N/A	90.8%	87.4%	87.0%

^{*} This is based on patients treated on this contract for their most recent course of treatment.

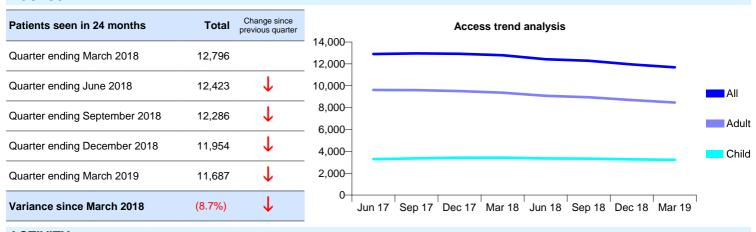


Q53 - Vital Signs At a Glance Contract Report for 101281/0166 - Year end March 2019

Name or company name	OASIS DENTAL CARE LTD
Contract type name	GDS Contract
Purpose of contract	General
Contract start date	27/04/2007
Contract end date	

18/19 Contracted general activity (UDA)	34,800
Carry forward general activity (UDA)	-13
18/19 Contracted orthodontic activity (UOA)	0
Carry forward orthodontic activity (UOA)	0
Baseline contract value	£743,077.44

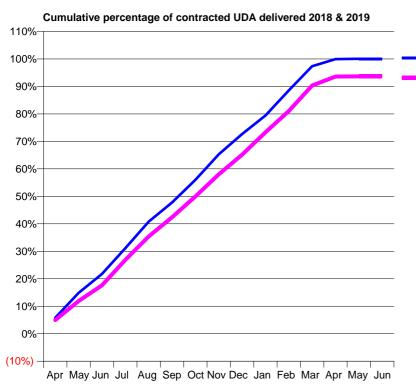
ACCESS*



2018

2019

ACTIVITY



	Adjusted Scheduled Act	ivity (UDA)
Month	2018	2019
April	2,026	1,725
May	5,174	4,140
June	7,570	6,127
July	10,828	9,354
August	14,195	12,321
September	16,615	14,744
October	19,485	17,387
November	22,718	20,181
December	25,281	22,661
January	27,633	25,504
February	30,808	28,203
March	33,874	31,437
April	34,782	32,568
May	34,814	32,584
June	34,814	32,585

QUALITY

QO/LETT						
	Quantity	Base Number	Contract	AT	Region	England
% of FP17s for the same patient ID Re-attending within 3 months - Children	319	5,080	6.3%	9.3%	11.5%	11.8%
% of FP17s for the same patient ID Re-attending within 3 months - Adults	2,044	13,051	15.7%	12.7%	15.2%	15.7%
% of FP17s for the same patient ID Re-attending between 3 & 9 months - Children	3,535	5,080	69.6%	59.5%	60.2%	58.9%
% of FP17s for the same patient ID Re-attending between 3 & 9 months - Adults	7,893	13,051	60.5%	50.0%	51.8%	50.8%
% of FP17s for Band 1 Urgent Courses	1,507	18,183	8.3%	7.1%	8.1%	9.1%
% of FP17s Relating to Free Repair or Replacements	290	18,183	1.6%	0.8%	0.8%	0.8%
% of FP17s Relating to Continuations	309	18,183	1.7%	1.0%	0.9%	0.9%
% of Patients satisfied with the dentistry they have received	7	8	N/A	93.0%	92.7%	92.5%
% of Patients satisfied with the time they had to wait for an appointment	7	8	N/A	90.8%	87.4%	87.0%

^{*} This is based on patients treated on this contract for their most recent course of treatment.

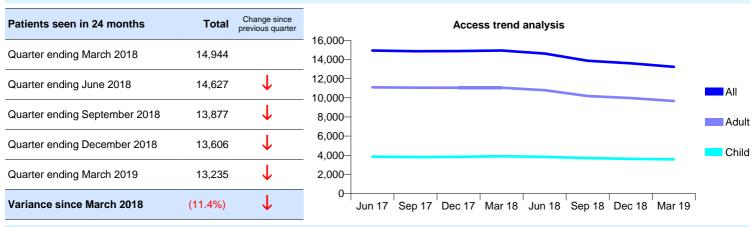


Q53 - Vital Signs At a Glance Contract Report for 101281/0172 - Year end March 2019

Name or company name	OASIS DENTAL CARE LTD
Contract type name	GDS Contract
Purpose of contract	General
Contract start date	01/11/2007
Contract end date	

18/19 Contracted general activity (UDA)	40,086
Carry forward general activity (UDA)	0
18/19 Contracted orthodontic activity (UOA)	0
Carry forward orthodontic activity (UOA)	0
Baseline contract value	£1,091,515.79

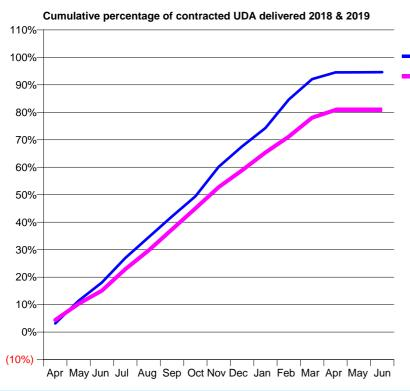
ACCESS*



2018

2019

ACTIVITY



Adjusted Scheduled Act	ivity (UDA)
2018	2019
1,272	1,763
4,583	4,137
7,247	6,052
10,813	9,181
13,857	11,929
16,870	14,988
19,815	18,035
24,130	21,163
27,087	23,590
29,773	26,203
33,922	28,529
36,900	31,279
37,885	32,412
37,889	32,409
37,923	32,409
	2018 1,272 4,583 7,247 10,813 13,857 16,870 19,815 24,130 27,087 29,773 33,922 36,900 37,885 37,889

QUALITY

QO/LETT 1						
	Quantity	Base Number	Contract	AT	Region	England
% of FP17s for the same patient ID Re-attending within 3 months - Children	430	5,008	8.6%	9.3%	11.5%	11.8%
% of FP17s for the same patient ID Re-attending within 3 months - Adults	1,734	13,123	13.2%	12.7%	15.2%	15.7%
% of FP17s for the same patient ID Re-attending between 3 & 9 months - Children	3,031	5,008	60.5%	59.5%	60.2%	58.9%
% of FP17s for the same patient ID Re-attending between 3 & 9 months - Adults	7,255	13,123	55.3%	50.0%	51.8%	50.8%
% of FP17s for Band 1 Urgent Courses	1,649	18,261	9.0%	7.1%	8.1%	9.1%
% of FP17s Relating to Free Repair or Replacements	88	18,261	0.5%	0.8%	0.8%	0.8%
% of FP17s Relating to Continuations	231	18,261	1.3%	1.0%	0.9%	0.9%
% of Patients satisfied with the dentistry they have received	6	6	N/A	93.0%	92.7%	92.5%
% of Patients satisfied with the time they had to wait for an appointment	5	6	N/A	90.8%	87.4%	87.0%

^{*} This is based on patients treated on this contract for their most recent course of treatment.

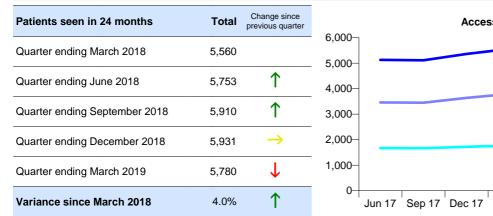


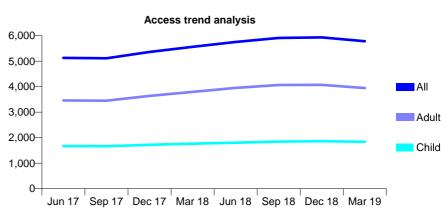
Q53 - Vital Signs At a Glance Contract Report for 101362/0005 - Year end March 2019

Name or company name	Rodericks Dental Limited
Contract type name	GDS Contract
Purpose of contract	General
Contract start date	01/04/2008
Contract end date	

18/19 Contracted general activity (UDA)	14,000
Carry forward general activity (UDA)	52
18/19 Contracted orthodontic activity (UOA)	0
Carry forward orthodontic activity (UOA)	0
Baseline contract value	£335,993.80

ACCESS*

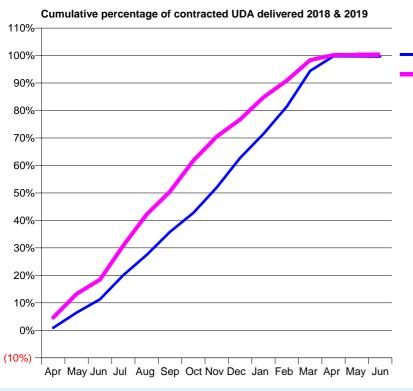




2018

2019

ACTIVITY



Adjusted Scheduled Activity (UD)				
2018	2019			
130	649			
901	1,856			
1,582	2,584			
2,810	4,320			
3,845	5,907			
5,015	7,072			
5,986	8,647			
7,278	9,876			
8,780	10,740			
10,007	11,873			
11,398	12,730			
13,216	13,768			
13,964	14,027			
13,960	14,028			
13,948	14,031			
	2018 130 901 1,582 2,810 3,845 5,015 5,986 7,278 8,780 10,007 11,398 13,216 13,964 13,960			

	Quantity	Base Number	Contract	AT	Region	England
% of FP17s for the same patient ID Re-attending within 3 months - Children	107	2,416	4.4%	9.3%	11.5%	11.8%
% of FP17s for the same patient ID Re-attending within 3 months - Adults	469	4,431	10.6%	12.7%	15.2%	15.7%
% of FP17s for the same patient ID Re-attending between 3 & 9 months - Children	1,423	2,416	58.9%	59.5%	60.2%	58.9%
% of FP17s for the same patient ID Re-attending between 3 & 9 months - Adults	2,133	4,431	48.1%	50.0%	51.8%	50.8%
% of FP17s for Band 1 Urgent Courses	424	6,692	6.3%	7.1%	8.1%	9.1%
% of FP17s Relating to Free Repair or Replacements	32	6,692	0.5%	0.8%	0.8%	0.8%
% of FP17s Relating to Continuations	21	6,692	0.3%	1.0%	0.9%	0.9%
% of Patients satisfied with the dentistry they have received	4	5	N/A	93.0%	92.7%	92.5%
% of Patients satisfied with the time they had to wait for an appointment	4	5	N/A	90.8%	87.4%	87.0%

^{*} This is based on patients treated on this contract for their most recent course of treatment.

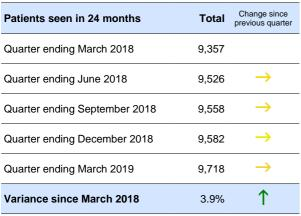


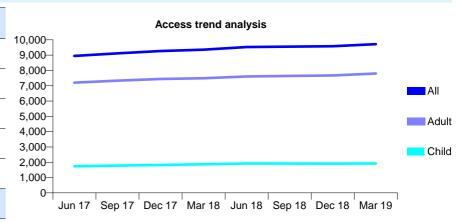
Q53 - Vital Signs At a Glance Contract Report for 101435/0091 - Year end March 2019

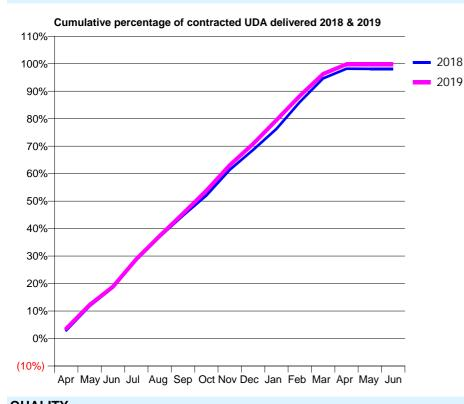
Name or company name	IDH Limited
Contract type name	GDS Contract
Purpose of contract	General
Contract start date	01/03/2008
Contract end date	

18/19 Contracted general activity (UDA)	23,435
Carry forward general activity (UDA)	440
18/19 Contracted orthodontic activity (UOA)	0
Carry forward orthodontic activity (UOA)	0
Baseline contract value	£589,689.09

ACCESS*







	Adjusted Scheduled Acti	vity (UDA)
Month	2018	2019
April	695	848
May	2,767	2,870
June	4,355	4,425
July	6,710	6,775
August	8,676	8,754
September	10,490	10,662
October	12,199	12,615
November	14,391	14,787
December	16,078	16,600
January	17,878	18,628
February	20,169	20,686
March	22,181	22,566
April	23,010	23,392
May	22,996	23,391
June	22,995	23,391

QUALITY						
	Quantity	Base Number	Contract	AT	Region	England
% of FP17s for the same patient ID Re-attending within 3 months - Children	155	2,901	5.3%	9.3%	11.5%	11.8%
% of FP17s for the same patient ID Re-attending within 3 months - Adults	1,005	10,156	9.9%	12.7%	15.2%	15.7%
% of FP17s for the same patient ID Re-attending between 3 & 9 months - Children	1,801	2,901	62.1%	59.5%	60.2%	58.9%
% of FP17s for the same patient ID Re-attending between 3 & 9 months - Adults	5,088	10,156	50.1%	50.0%	51.8%	50.8%
% of FP17s for Band 1 Urgent Courses	918	13,023	7.0%	7.1%	8.1%	9.1%
% of FP17s Relating to Free Repair or Replacements	73	13,023	0.6%	0.8%	0.8%	0.8%
% of FP17s Relating to Continuations	106	13,023	0.8%	1.0%	0.9%	0.9%
% of Patients satisfied with the dentistry they have received	7	8	N/A	93.0%	92.7%	92.5%
% of Patients satisfied with the time they had to wait for an appointment	6	8	N/A	90.8%	87.4%	87.0%

^{*} This is based on patients treated on this contract for their most recent course of treatment.

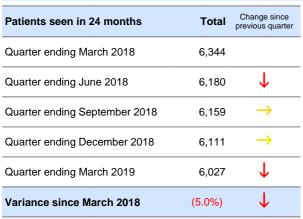


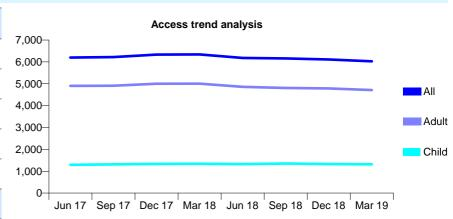
Q53 - Vital Signs At a Glance Contract Report for 101435/0098 - Year end March 2019

Name or company name	IDH Limited
Contract type name	GDS Contract
Purpose of contract	General
Contract start date	01/05/2008
Contract end date	

18/19 Contracted general activity (UDA)	17,250
Carry forward general activity (UDA)	605
18/19 Contracted orthodontic activity (UOA)	0
Carry forward orthodontic activity (UOA)	0
Baseline contract value	£414,595.35

ACCESS*

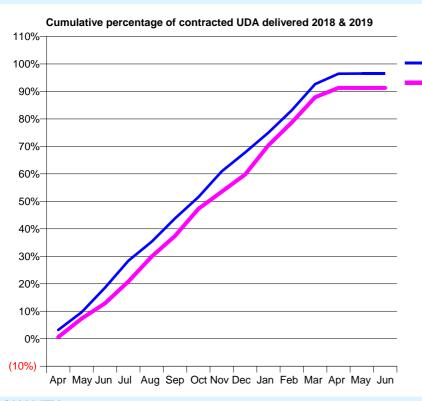




2018

2019

ACTIVITY



	Adjusted Scheduled Acti	vity (UDA)
Month	2018	2019
April	552	105
May	1,664	1,262
June	3,194	2,215
July	4,890	3,592
August	6,091	5,156
September	7,554	6,454
October	8,889	8,151
November	10,510	9,231
December	11,686	10,303
January	12,938	12,147
February	14,342	13,576
March	15,986	15,158
April	16,636	15,747
May	16,645	15,742
June	16,645	15,745
	-	

QUALITY

	Quantity	Base Number	Contract	AT	Region	England
% of FP17s for the same patient ID Re-attending within 3 months - Children	71	1,615	4.4%	9.3%	11.5%	11.8%
% of FP17s for the same patient ID Re-attending within 3 months - Adults	509	4,842	10.5%	12.7%	15.2%	15.7%
% of FP17s for the same patient ID Re-attending between 3 & 9 months - Children	733	1,615	45.4%	59.5%	60.2%	58.9%
% of FP17s for the same patient ID Re-attending between 3 & 9 months - Adults	1,974	4,842	40.8%	50.0%	51.8%	50.8%
% of FP17s for Band 1 Urgent Courses	337	6,425	5.2%	7.1%	8.1%	9.1%
% of FP17s Relating to Free Repair or Replacements	33	6,425	0.5%	0.8%	0.8%	0.8%
% of FP17s Relating to Continuations	111	6,425	1.7%	1.0%	0.9%	0.9%
% of Patients satisfied with the dentistry they have received	6	6	N/A	93.0%	92.7%	92.5%
% of Patients satisfied with the time they had to wait for an appointment	5	6	N/A	90.8%	87.4%	87.0%

^{*} This is based on patients treated on this contract for their most recent course of treatment.



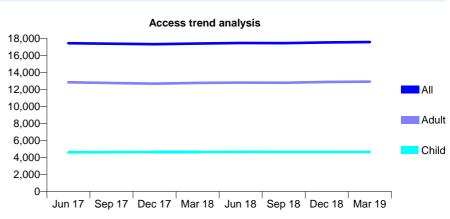
Q53 - Vital Signs At a Glance Contract Report for 101435/0102 - Year end March 2019

Name or company name	IDH Limited
Contract type name	GDS Contract
Purpose of contract	General
Contract start date	01/06/2008
Contract end date	

18/19 Contracted general activity (UDA)	54,777
Carry forward general activity (UDA)	1,940
18/19 Contracted orthodontic activity (UOA)	0
Carry forward orthodontic activity (UOA)	0
Baseline contract value	£1,475,412.44

ACCESS*

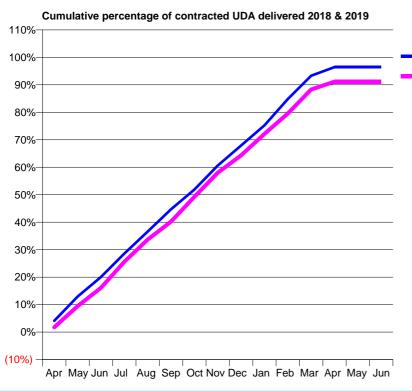




2018

2019

ACTIVITY



Adjusted Scheduled Act	ivity (UDA)
2018	2019
2,254	965
7,097	5,173
10,989	8,832
15,654	14,022
20,038	18,454
24,477	22,014
28,418	26,961
33,193	31,757
37,201	35,230
41,211	39,513
46,468	43,564
51,105	48,350
52,831	49,917
52,835	49,916
52,837	49,917
	2018 2,254 7,097 10,989 15,654 20,038 24,477 28,418 33,193 37,201 41,211 46,468 51,105 52,831 52,835

COALIT						
	Quantity	Base Number	Contract	AT	Region	England
% of FP17s for the same patient ID Re-attending within 3 months - Children	404	6,750	6.0%	9.3%	11.5%	11.8%
% of FP17s for the same patient ID Re-attending within 3 months - Adults	2,123	17,402	12.2%	12.7%	15.2%	15.7%
% of FP17s for the same patient ID Re-attending between 3 & 9 months - Children	4,100	6,750	60.7%	59.5%	60.2%	58.9%
% of FP17s for the same patient ID Re-attending between 3 & 9 months - Adults	9,807	17,402	56.4%	50.0%	51.8%	50.8%
% of FP17s for Band 1 Urgent Courses	1,227	24,128	5.1%	7.1%	8.1%	9.1%
% of FP17s Relating to Free Repair or Replacements	298	24,128	1.2%	0.8%	0.8%	0.8%
% of FP17s Relating to Continuations	494	24,128	2.0%	1.0%	0.9%	0.9%
% of Patients satisfied with the dentistry they have received	4	4	N/A	93.0%	92.7%	92.5%
% of Patients satisfied with the time they had to wait for an appointment	3	4	N/A	90.8%	87.4%	87.0%

^{*} This is based on patients treated on this contract for their most recent course of treatment.

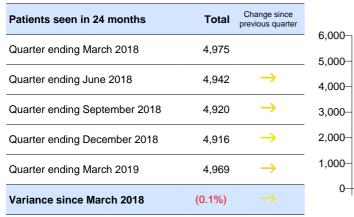


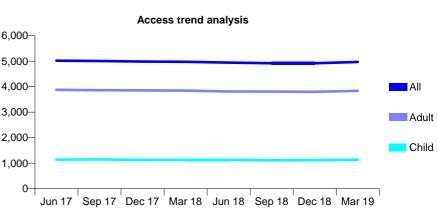
Q53 - Vital Signs At a Glance Contract Report for 101796/0001 - Year end March 2019

Name or company name	Villimaitis/Vilimaitiene
Contract type name	GDS Contract
Purpose of contract	General
Contract start date	01/12/2013
Contract end date	

18/19 Contracted general activity (UDA)	11,200
Carry forward general activity (UDA)	-224
18/19 Contracted orthodontic activity (UOA)	0
Carry forward orthodontic activity (UOA)	0
Baseline contract value	£329,594.65

ACCESS*

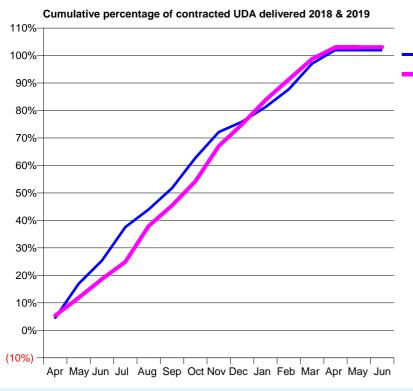




2018

2019

ACTIVITY



	Adjusted Scheduled Activ	vity (UDA)
Month	2018	2019
April	510	601
May	1,895	1,325
June	2,842	2,089
July	4,205	2,790
August	4,929	4,252
September	5,794	5,085
October	7,026	6,074
November	8,082	7,504
December	8,499	8,396
January	9,098	9,383
February	9,826	10,227
March	10,873	11,061
April	11,431	11,539
May	11,431	11,539
June	11,431	11,541

	Quantity	Base Number	Contract	AT	Region	England
% of FP17s for the same patient ID Re-attending within 3 months - Children	50	1,724	2.9%	9.3%	11.5%	11.8%
% of FP17s for the same patient ID Re-attending within 3 months - Adults	196	4,490	4.4%	12.7%	15.2%	15.7%
% of FP17s for the same patient ID Re-attending between 3 & 9 months - Children	1,204	1,724	69.8%	59.5%	60.2%	58.9%
% of FP17s for the same patient ID Re-attending between 3 & 9 months - Adults	1,886	4,490	42.0%	50.0%	51.8%	50.8%
% of FP17s for Band 1 Urgent Courses	270	6,169	4.4%	7.1%	8.1%	9.1%
% of FP17s Relating to Free Repair or Replacements	28	6,169	0.5%	0.8%	0.8%	0.8%
% of FP17s Relating to Continuations	8	6,169	0.1%	1.0%	0.9%	0.9%
% of Patients satisfied with the dentistry they have received	6	6	N/A	93.0%	92.7%	92.5%
% of Patients satisfied with the time they had to wait for an appointment	6	6	N/A	90.8%	87.4%	87.0%

^{*} This is based on patients treated on this contract for their most recent course of treatment.



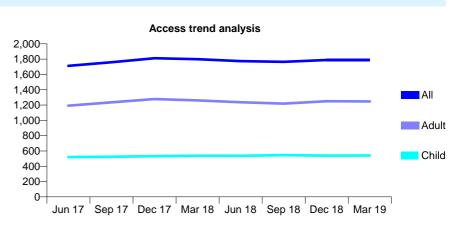
Q53 - Vital Signs At a Glance Contract Report for 103063/0001 - Year end March 2019

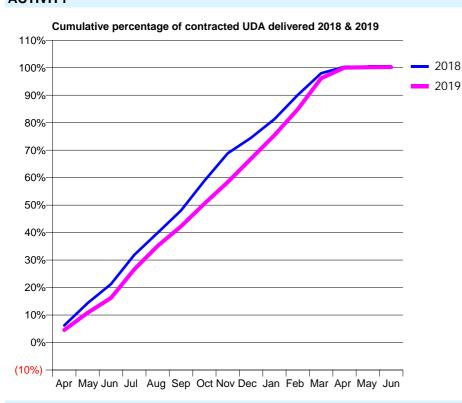
Name or company name	MR KS RATRA
Contract type name	GDS Contract
Purpose of contract	General
Contract start date	01/12/2015
Contract end date	

18/19 Contracted general activity (UDA)	4,910
Carry forward general activity (UDA)	-18
18/19 Contracted orthodontic activity (UOA)	0
Carry forward orthodontic activity (UOA)	0
Baseline contract value	£132,726.75

ACCESS*

Patients seen in 24 months	Total	Change since previous quarter
Quarter ending March 2018	1,799	
Quarter ending June 2018	1,774	\
Quarter ending September 2018	1,764	\rightarrow
Quarter ending December 2018	1,789	\rightarrow
Quarter ending March 2019	1,789	\rightarrow
Variance since March 2018	(0.6%)	\rightarrow





	Adjusted Scheduled Activ	ity (UDA)
Month	2018	2019
April	306	224
May	704	531
June	1,044	795
July	1,566	1,308
August	1,962	1,727
September	2,358	2,076
October	2,889	2,480
November	3,380	2,866
December	3,658	3,286
January	3,991	3,704
February	4,423	4,169
March	4,811	4,722
April	4,926	4,910
May	4,927	4,918
June	4,928	4,921

QUALITY						
	Quantity	Base Number	Contract	AT	Region	England
% of FP17s for the same patient ID Re-attending within 3 months - Children	57	905	6.3%	9.3%	11.5%	11.8%
% of FP17s for the same patient ID Re-attending within 3 months - Adults	367	1,993	18.4%	12.7%	15.2%	15.7%
% of FP17s for the same patient ID Re-attending between 3 & 9 months - Children	653	905	72.2%	59.5%	60.2%	58.9%
% of FP17s for the same patient ID Re-attending between 3 & 9 months - Adults	1,233	1,993	61.9%	50.0%	51.8%	50.8%
% of FP17s for Band 1 Urgent Courses	186	2,892	6.4%	7.1%	8.1%	9.1%
% of FP17s Relating to Free Repair or Replacements	43	2,892	1.5%	0.8%	0.8%	0.8%
% of FP17s Relating to Continuations		2,892	0.5%	1.0%	0.9%	0.9%
% of Patients satisfied with the dentistry they have received	2	2	N/A	93.0%	92.7%	92.5%
% of Patients satisfied with the time they had to wait for an appointment	2	2	N/A	90.8%	87.4%	87.0%

^{*} This is based on patients treated on this contract for their most recent course of treatment.

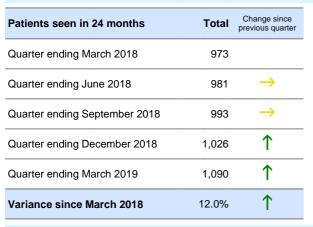


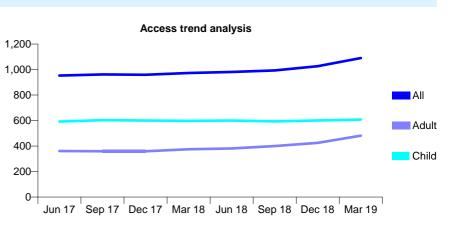
Q53 - Vital Signs At a Glance Contract Report for 105341/0001 - Year end March 2019

Name or company name	Rossmanor Limited
Contract type name	GDS Contract
Purpose of contract	General
Contract start date	01/04/2010
Contract end date	

18/19 Contracted general activity (UDA)	2,800
Carry forward general activity (UDA)	0
18/19 Contracted orthodontic activity (UOA)	0
Carry forward orthodontic activity (UOA)	0
Baseline contract value	£84,263.55

ACCESS*

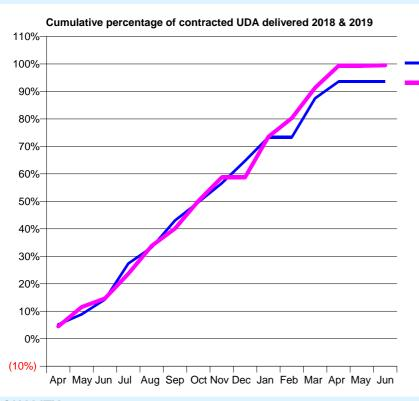




2018

2019

ACTIVITY



	Adjusted Scheduled Activi	ity (UDA)
Month	2018	2019
April	145	125
May	249	323
June	400	411
July	766	662
August	930	946
September	1,205	1,123
October	1,391	1,404
November	1,584	1,644
December	1,813	1,644
January	2,053	2,058
February	2,053	2,247
March	2,450	2,558
April	2,620	2,780
May	2,620	2,780
June	2,620	2,786

QUALITY

	Quantity	Base Number	Contract	AT	Region	England
% of FP17s for the same patient ID Re-attending within 3 months - Children	102	1,055	9.7%	9.3%	11.5%	11.8%
% of FP17s for the same patient ID Re-attending within 3 months - Adults	96	616	15.6%	12.7%	15.2%	15.7%
% of FP17s for the same patient ID Re-attending between 3 & 9 months - Children	689	1,055	65.3%	59.5%	60.2%	58.9%
% of FP17s for the same patient ID Re-attending between 3 & 9 months - Adults	292	616	47.4%	50.0%	51.8%	50.8%
% of FP17s for Band 1 Urgent Courses	109	1,685	6.5%	7.1%	8.1%	9.1%
% of FP17s Relating to Free Repair or Replacements	0	1,685	0.0%	0.8%	0.8%	0.8%
% of FP17s Relating to Continuations	1	1,685	0.1%	1.0%	0.9%	0.9%
% of Patients satisfied with the dentistry they have received	1	1	N/A	93.0%	92.7%	92.5%
% of Patients satisfied with the time they had to wait for an appointment	1	1	N/A	90.8%	87.4%	87.0%

^{*} This is based on patients treated on this contract for their most recent course of treatment.



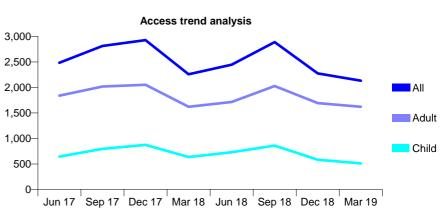
Q53 - Vital Signs At a Glance Contract Report for 109789/0001 - Year end March 2019

Name or company name	Dental Surgery, 60 Long Street
Contract type name	GDS Contract
Purpose of contract	General
Contract start date	01/04/2014
Contract end date	

18/19 Contracted general activity (UDA)	6,414
Carry forward general activity (UDA)	-36
18/19 Contracted orthodontic activity (UOA)	0
Carry forward orthodontic activity (UOA)	0
Baseline contract value	£150,878.17

ACCESS*

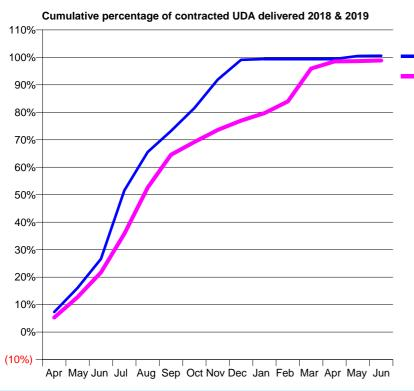




2018

2019

ACTIVITY



	Adjusted Scheduled Activ	rity (UDA)
Month	2018	2019
April	470	342
May	1,035	820
June	1,709	1,392
July	3,305	2,296
August	4,203	3,375
September	4,695	4,141
October	5,230	4,437
November	5,894	4,719
December	6,356	4,936
January	6,374	5,111
February	6,374	5,385
March	6,374	6,151
April	6,374	6,319
May	6,445	6,327
June	6,451	6,341

407.						
	Quantity	Base Number	Contract	AT	Region	England
% of FP17s for the same patient ID Re-attending within 3 months - Children	36	864	4.2%	9.3%	11.5%	11.8%
% of FP17s for the same patient ID Re-attending within 3 months - Adults	192	1,740	11.0%	12.7%	15.2%	15.7%
% of FP17s for the same patient ID Re-attending between 3 & 9 months - Children	286	864	33.1%	59.5%	60.2%	58.9%
% of FP17s for the same patient ID Re-attending between 3 & 9 months - Adults	305	1,740	17.5%	50.0%	51.8%	50.8%
% of FP17s for Band 1 Urgent Courses	194	2,642	7.3%	7.1%	8.1%	9.1%
% of FP17s Relating to Free Repair or Replacements	10	2,642	0.4%	0.8%	0.8%	0.8%
% of FP17s Relating to Continuations	33	2,642	1.2%	1.0%	0.9%	0.9%
% of Patients satisfied with the dentistry they have received	0	0	N/A	93.0%	92.7%	92.5%
% of Patients satisfied with the time they had to wait for an appointment	0	0	N/A	90.8%	87.4%	87.0%

^{*} This is based on patients treated on this contract for their most recent course of treatment.



Adult

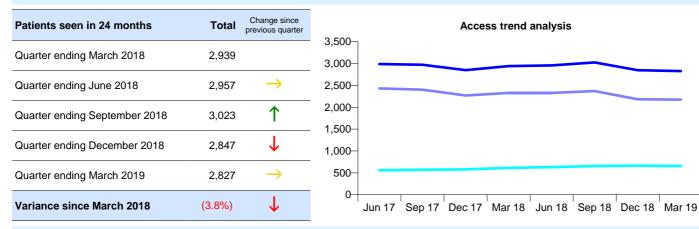
Child

Q53 - Vital Signs At a Glance Contract Report for 109975/0001 - Year end March 2019

Name or company name	165 Long Street, Atherstone
Contract type name	GDS Contract
Purpose of contract	General
Contract start date	01/03/2011
Contract end date	

18/19 Contracted general activity (UDA)	7,887
Carry forward general activity (UDA)	-78
18/19 Contracted orthodontic activity (UOA)	0
Carry forward orthodontic activity (UOA)	0
Baseline contract value	£173,977.77

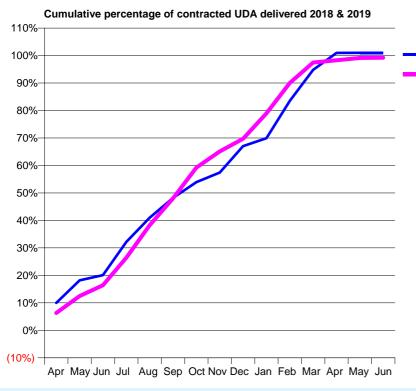
ACCESS*



2018

2019

ACTIVITY



	Adjusted Scheduled Activ	ity (UDA)
Month	2018	2019
April	787	497
May	1,435	984
June	1,584	1,295
July	2,538	2,086
August	3,234	3,017
September	3,800	3,786
October	4,255	4,670
November	4,529	5,134
December	5,285	5,498
January	5,513	6,228
February	6,587	7,099
March	7,474	7,685
April	7,962	7,751
May	7,965	7,817
June	7,965	7,822

	Quantity	Base Number	Contract	AT	Region	England
% of FP17s for the same patient ID Re-attending within 3 months - Children	43	949	4.5%	9.3%	11.5%	11.8%
% of FP17s for the same patient ID Re-attending within 3 months - Adults	281	2,629	10.7%	12.7%	15.2%	15.7%
% of FP17s for the same patient ID Re-attending between 3 & 9 months - Children	561	949	59.1%	59.5%	60.2%	58.9%
% of FP17s for the same patient ID Re-attending between 3 & 9 months - Adults	1,140	2,629	43.4%	50.0%	51.8%	50.8%
% of FP17s for Band 1 Urgent Courses	250	3,350	7.5%	7.1%	8.1%	9.1%
% of FP17s Relating to Free Repair or Replacements	35	3,350	1.0%	0.8%	0.8%	0.8%
% of FP17s Relating to Continuations	35	3,350	1.0%	1.0%	0.9%	0.9%
% of Patients satisfied with the dentistry they have received	3	3	N/A	93.0%	92.7%	92.5%
% of Patients satisfied with the time they had to wait for an appointment	3	3	N/A	90.8%	87.4%	87.0%

^{*} This is based on patients treated on this contract for their most recent course of treatment.

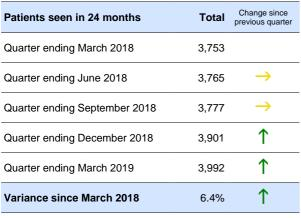


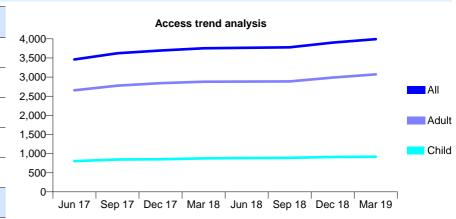
Q53 - Vital Signs At a Glance Contract Report for 113131/0001 - Year end March 2019

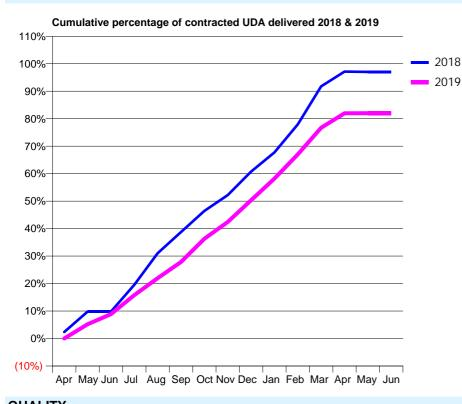
Name or company name	76Dental
Contract type name	GDS Contract
Purpose of contract	General
Contract start date	01/04/2011
Contract end date	

18/19 Contracted general activity (UDA)	11,219
Carry forward general activity (UDA)	336
18/19 Contracted orthodontic activity (UOA)	0
Carry forward orthodontic activity (UOA)	0
Baseline contract value	£326,520.34

ACCESS*







Adjusted Scheduled Activity (UDA				
2018	2019			
267	1			
1,099	585			
1,099	994			
2,192	1,774			
3,484	2,465			
4,347	3,124			
5,209	4,075			
5,858	4,759			
6,812	5,644			
7,598	6,530			
8,742	7,518			
10,292	8,603			
10,897	9,196			
10,884	9,199			
10,883	9,199			
	2018 267 1,099 1,099 2,192 3,484 4,347 5,209 5,858 6,812 7,598 8,742 10,292 10,897 10,884			

QUALITY						
	Quantity	Base Number	Contract	AT	Region	England
% of FP17s for the same patient ID Re-attending within 3 months - Children	113	1,443	7.8%	9.3%	11.5%	11.8%
% of FP17s for the same patient ID Re-attending within 3 months - Adults	482	3,576	13.5%	12.7%	15.2%	15.7%
% of FP17s for the same patient ID Re-attending between 3 & 9 months - Children	894	1,443	62.0%	59.5%	60.2%	58.9%
% of FP17s for the same patient ID Re-attending between 3 & 9 months - Adults	1,901	3,576	53.2%	50.0%	51.8%	50.8%
% of FP17s for Band 1 Urgent Courses	195	4,241	4.6%	7.1%	8.1%	9.1%
% of FP17s Relating to Free Repair or Replacements	57	4,241	1.3%	0.8%	0.8%	0.8%
% of FP17s Relating to Continuations	27	4,241	0.6%	1.0%	0.9%	0.9%
% of Patients satisfied with the dentistry they have received	2	2	N/A	93.0%	92.7%	92.5%
% of Patients satisfied with the time they had to wait for an appointment	2	2	N/A	90.8%	87.4%	87.0%

^{*} This is based on patients treated on this contract for their most recent course of treatment.

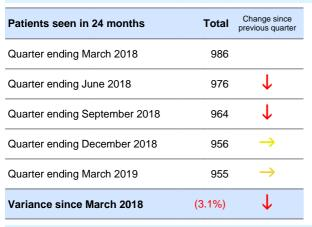


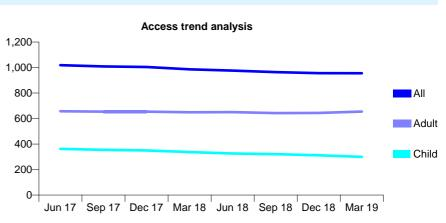
Q53 - Vital Signs At a Glance Contract Report for 115010/0001 - Year end March 2019

Name or company name	Light, Salmon. Davey, Jain and Javaid
Contract type name	GDS Contract
Purpose of contract	General
Contract start date	01/04/2012
Contract end date	

18/19 Contracted general activity (UDA)	3,171
Carry forward general activity (UDA)	0
18/19 Contracted orthodontic activity (UOA)	0
Carry forward orthodontic activity (UOA)	0
Baseline contract value	£76,273.24

ACCESS*

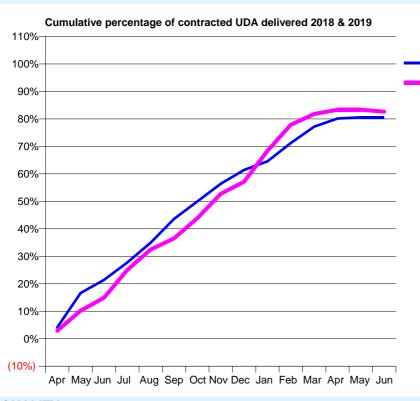




2018

2019

ACTIVITY



	ty (UDA)	
Month	2018	2019
April	131	92
May	528	324
June	678	472
July	880	794
August	1,109	1,029
September	1,382	1,158
October	1,584	1,391
November	1,789	1,672
December	1,947	1,812
January	2,047	2,168
February	2,258	2,469
March	2,447	2,593
April	2,541	2,643
May	2,555	2,643
June	2,555	2,621

QUALITY

	Quantity	Base Number	Contract	AT	Region	England
% of FP17s for the same patient ID Re-attending within 3 months - Children	51	554	9.2%	9.3%	11.5%	11.8%
% of FP17s for the same patient ID Re-attending within 3 months - Adults	157	1,012	15.5%	12.7%	15.2%	15.7%
% of FP17s for the same patient ID Re-attending between 3 & 9 months - Children	359	554	64.8%	59.5%	60.2%	58.9%
% of FP17s for the same patient ID Re-attending between 3 & 9 months - Adults	610	1,012	60.3%	50.0%	51.8%	50.8%
% of FP17s for Band 1 Urgent Courses	134	1,516	8.8%	7.1%	8.1%	9.1%
% of FP17s Relating to Free Repair or Replacements	0	1,516	0.0%	0.8%	0.8%	0.8%
% of FP17s Relating to Continuations	1	1,516	0.1%	1.0%	0.9%	0.9%
% of Patients satisfied with the dentistry they have received	1	1	N/A	93.0%	92.7%	92.5%
% of Patients satisfied with the time they had to wait for an appointment	1	1	N/A	90.8%	87.4%	87.0%

^{*} This is based on patients treated on this contract for their most recent course of treatment.

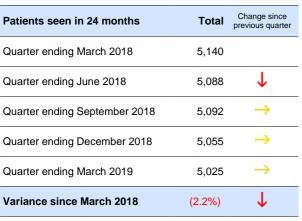


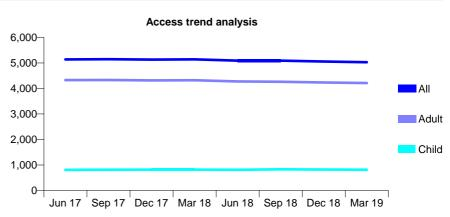
Q53 - Vital Signs At a Glance Contract Report for 116548/0001 - Year end March 2019

Name or company name	Weobley Dental Surgery
Contract type name	GDS Contract
Purpose of contract	General
Contract start date	01/04/2006
Contract end date	

18/19 Contracted general activity (UDA)	17,977
Carry forward general activity (UDA)	0
18/19 Contracted orthodontic activity (UOA)	0
Carry forward orthodontic activity (UOA)	0
Baseline contract value	£513,240.45

ACCESS*

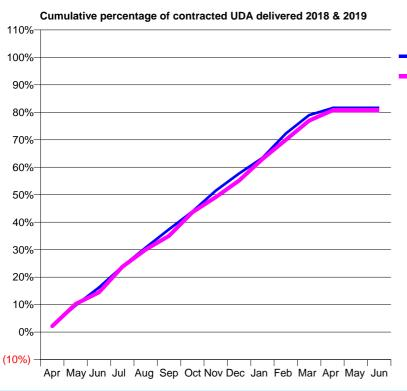




2018

2019

ACTIVITY



	Adjusted Scheduled Activ	vity (UDA)
Month	2018	2019
April	424	389
May	1,746	1,838
June	2,920	2,598
July	4,285	4,268
August	5,529	5,400
September	6,723	6,296
October	7,889	7,843
November	9,255	8,833
December	10,378	9,913
January	11,403	11,324
February	12,991	12,579
March	14,196	13,837
April	14,654	14,507
May	14,655	14,507
June	14,655	14,507

407.						
	Quantity	Base Number	Contract	AT	Region	England
% of FP17s for the same patient ID Re-attending within 3 months - Children	77	1,230	6.3%	9.3%	11.5%	11.8%
% of FP17s for the same patient ID Re-attending within 3 months - Adults	1,309	6,961	18.8%	12.7%	15.2%	15.7%
% of FP17s for the same patient ID Re-attending between 3 & 9 months - Children	649	1,230	52.8%	59.5%	60.2%	58.9%
% of FP17s for the same patient ID Re-attending between 3 & 9 months - Adults	3,392	6,961	48.7%	50.0%	51.8%	50.8%
% of FP17s for Band 1 Urgent Courses	872	8,297	10.5%	7.1%	8.1%	9.1%
% of FP17s Relating to Free Repair or Replacements	103	8,297	1.2%	0.8%	0.8%	0.8%
% of FP17s Relating to Continuations	169	8,297	2.0%	1.0%	0.9%	0.9%
% of Patients satisfied with the dentistry they have received	32	35	91.4%	93.0%	92.7%	92.5%
% of Patients satisfied with the time they had to wait for an appointment	33	35	94.3%	90.8%	87.4%	87.0%

^{*} This is based on patients treated on this contract for their most recent course of treatment.

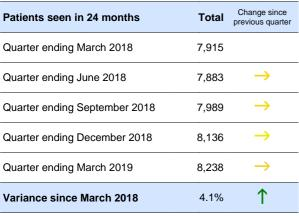


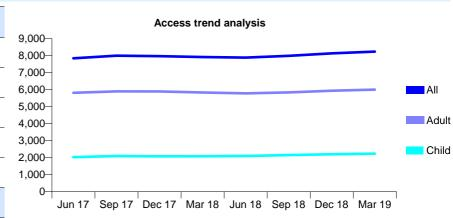
Q53 - Vital Signs At a Glance Contract Report for 124192/0001 - Year end March 2019

Name or company name	The Manor Dental Surgery
Contract type name	GDS Contract
Purpose of contract	General
Contract start date	01/04/2015
Contract end date	

18/19 Contracted general activity (UDA)	22,892
Carry forward general activity (UDA)	68
18/19 Contracted orthodontic activity (UOA)	0
Carry forward orthodontic activity (UOA)	0
Baseline contract value	£686,704.05

ACCESS*

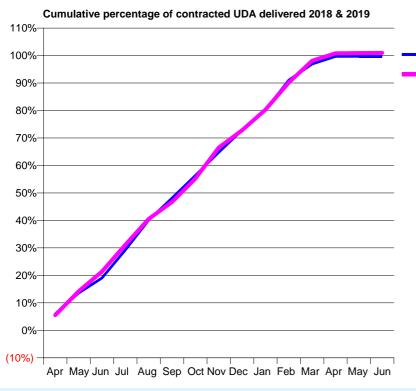




2018

2019

ACTIVITY



	Adjusted Scheduled Act	ivity (UDA)
Month	2018	2019
April	1,368	1,264
May	3,104	3,250
June	4,357	4,894
July	6,690	7,125
August	9,173	9,274
September	11,018	10,690
October	12,896	12,643
November	14,827	15,226
December	16,666	16,665
January	18,354	18,376
February	20,843	20,645
March	22,182	22,456
April	22,819	23,075
May	22,824	23,096
June	22,824	23,111

	Quantity	Base Number	Contract	AT	Region	England
% of FP17s for the same patient ID Re-attending within 3 months - Children	134	3,130	4.3%	9.3%	11.5%	11.8%
% of FP17s for the same patient ID Re-attending within 3 months - Adults	711	7,980	8.9%	12.7%	15.2%	15.7%
% of FP17s for the same patient ID Re-attending between 3 & 9 months - Children	1,938	3,130	61.9%	59.5%	60.2%	58.9%
% of FP17s for the same patient ID Re-attending between 3 & 9 months - Adults	4,822	7,980	60.4%	50.0%	51.8%	50.8%
% of FP17s for Band 1 Urgent Courses	380	11,096	3.4%	7.1%	8.1%	9.1%
% of FP17s Relating to Free Repair or Replacements	18	11,096	0.2%	0.8%	0.8%	0.8%
% of FP17s Relating to Continuations	90	11,096	0.8%	1.0%	0.9%	0.9%
% of Patients satisfied with the dentistry they have received	1	1	N/A	93.0%	92.7%	92.5%
% of Patients satisfied with the time they had to wait for an appointment	1	1	N/A	90.8%	87.4%	87.0%

^{*} This is based on patients treated on this contract for their most recent course of treatment.

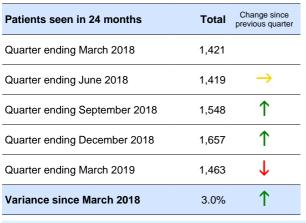


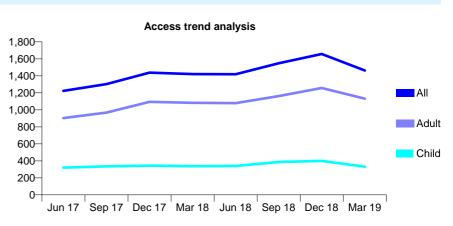
Q53 - Vital Signs At a Glance Contract Report for 129216/0001 - Year end March 2019

Name or company name	Acacia Dental Practice Limited
Contract type name	GDS Contract
Purpose of contract	General
Contract start date	01/11/2012
Contract and date	

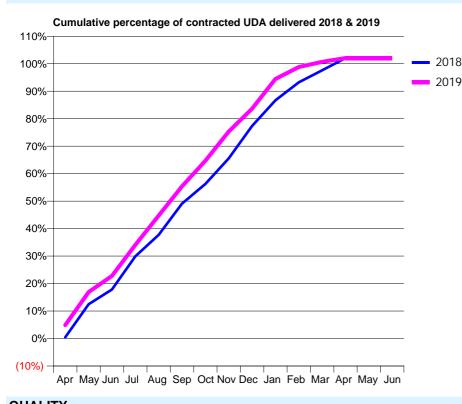
18/19 Contracted general activity (UDA)	3,760
Carry forward general activity (UDA)	-75
18/19 Contracted orthodontic activity (UOA)	0
Carry forward orthodontic activity (UOA)	0
Baseline contract value	£97,841.77

ACCESS*





ACTIVITY



	Adjusted Scheduled Activ	ity (UDA)
Month	2018	2019
April	17	184
May	470	635
June	671	857
July	1,124	1,280
August	1,418	1,683
September	1,846	2,082
October	2,114	2,432
November	2,466	2,832
December	2,908	3,144
January	3,260	3,552
February	3,506	3,715
March	3,670	3,786
April	3,837	3,837
May	3,837	3,837
June	3,837	3,837

QUALITY Quantity **Base Number** Contract ΑT Region **England** 9.3% % of FP17s for the same patient ID Re-attending within 3 months - Children 6.4% 11.5% 11.8% 34 529 % of FP17s for the same patient ID Re-attending within 3 months - Adults 130 1,475 8.8% 12.7% 15.2% 15.7% % of FP17s for the same patient ID Re-attending between 3 $\&\,9$ months - Children 60.2% 58.9% 222 529 42.0% 59.5% 51.8% % of FP17s for the same patient ID Re-attending between 3 & 9 months - Adults 38.1% 50.0% 50.8% 562 1,475 % of FP17s for Band 1 Urgent Courses 59 1,944 3.0% 7.1% 8.1% 9.1% % of FP17s Relating to Free Repair or Replacements 0.8% 0.8% 17 1,944 0.9% 0.8% % of FP17s Relating to Continuations 27 1.944 1.4% 1.0% 0.9% 0.9% % of Patients satisfied with the dentistry they have received N/A 93.0% 92.7% 92.5% 1 % of Patients satisfied with the time they had to wait for an appointment 1 N/A 90.8% 87.4% 87.0%

^{*} This is based on patients treated on this contract for their most recent course of treatment.

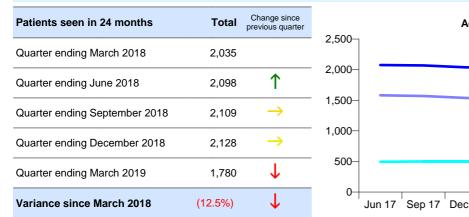


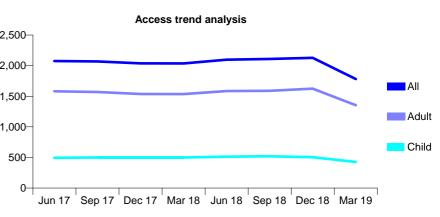
Q53 - Vital Signs At a Glance Contract Report for 130346/0001 - Year end March 2019

Name or company name	Kingsbury Dental Practice
Contract type name	GDS Contract
Purpose of contract	General
Contract start date	01/04/2011
Contract end date	

18/19 Contracted general activity (UDA)	5,800
Carry forward general activity (UDA)	-111
18/19 Contracted orthodontic activity (UOA)	0
Carry forward orthodontic activity (UOA)	0
Baseline contract value	£188,049.05

ACCESS*

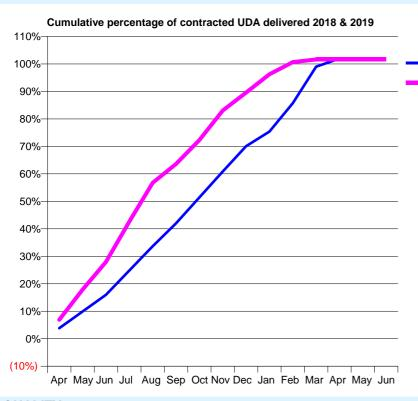




2018

2019

ACTIVITY



	Adjusted Scheduled Activ	ity (UDA)
Month	2018	2019
April	222	400
May	575	1,038
June	927	1,621
July	1,441	2,472
August	1,951	3,292
September	2,436	3,688
October	2,981	4,193
November	3,530	4,817
December	4,062	5,194
January	4,373	5,582
February	4,972	5,838
March	5,741	5,893
April	5,912	5,893
May	5,912	5,893
June	5,912	5,893

	Quantity	Base Number	Contract	AT	Region	England
% of FP17s for the same patient ID Re-attending within 3 months - Children	11	523	2.1%	9.3%	11.5%	11.8%
% of FP17s for the same patient ID Re-attending within 3 months - Adults	104	1,544	6.7%	12.7%	15.2%	15.7%
% of FP17s for the same patient ID Re-attending between 3 & 9 months - Children	279	523	53.3%	59.5%	60.2%	58.9%
% of FP17s for the same patient ID Re-attending between 3 & 9 months - Adults	758	1,544	49.1%	50.0%	51.8%	50.8%
% of FP17s for Band 1 Urgent Courses	31	2,007	1.5%	7.1%	8.1%	9.1%
% of FP17s Relating to Free Repair or Replacements	3	2,007	0.1%	0.8%	0.8%	0.8%
% of FP17s Relating to Continuations	0	2,007	0.0%	1.0%	0.9%	0.9%
% of Patients satisfied with the dentistry they have received	3	3	N/A	93.0%	92.7%	92.5%
% of Patients satisfied with the time they had to wait for an appointment	3	3	N/A	90.8%	87.4%	87.0%

^{*} This is based on patients treated on this contract for their most recent course of treatment.

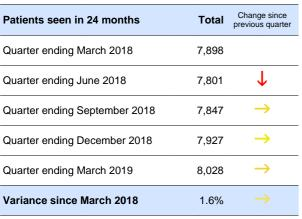


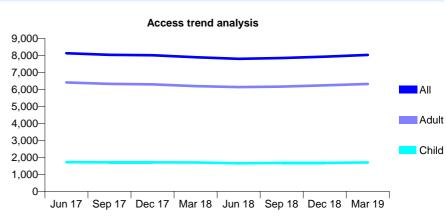
Q53 - Vital Signs At a Glance Contract Report for 134996/0001 - Year end March 2019

Name or company name	Marden House Dental Practice Partnership
Contract type name	GDS Contract
Purpose of contract	General
Contract start date	17/01/2014
Contract end date	

18/19 Contracted general activity (UDA)	18,625
Carry forward general activity (UDA)	0
18/19 Contracted orthodontic activity (UOA)	0
Carry forward orthodontic activity (UOA)	0
Baseline contract value	£586,331.09

ACCESS*

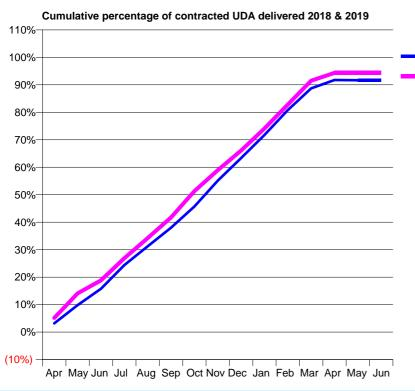




2018

2019

ACTIVITY



Adjusted Scheduled Activity (UDA)				
Month	2018	2019		
April	594	963		
May	1,831	2,629		
June	2,936	3,503		
July	4,545	5,011		
August	5,819	6,375		
September	7,076	7,771		
October	8,513	9,551		
November	10,265	10,977		
December	11,792	12,304		
January	13,360	13,800		
February	15,051	15,423		
March	16,519	17,042		
April	17,086	17,573		
May	17,074	17,571		
June	17,074	17,571		

407.						
	Quantity	Base Number	Contract	AT	Region	England
% of FP17s for the same patient ID Re-attending within 3 months - Children	113	2,352	4.8%	9.3%	11.5%	11.8%
% of FP17s for the same patient ID Re-attending within 3 months - Adults	836	7,765	10.8%	12.7%	15.2%	15.7%
% of FP17s for the same patient ID Re-attending between 3 & 9 months - Children	1,038	2,352	44.1%	59.5%	60.2%	58.9%
% of FP17s for the same patient ID Re-attending between 3 & 9 months - Adults	2,500	7,765	32.2%	50.0%	51.8%	50.8%
% of FP17s for Band 1 Urgent Courses	1,058	10,107	10.5%	7.1%	8.1%	9.1%
% of FP17s Relating to Free Repair or Replacements	28	10,107	0.3%	0.8%	0.8%	0.8%
% of FP17s Relating to Continuations	87	10,107	0.9%	1.0%	0.9%	0.9%
% of Patients satisfied with the dentistry they have received	2	2	N/A	93.0%	92.7%	92.5%
% of Patients satisfied with the time they had to wait for an appointment	1	2	N/A	90.8%	87.4%	87.0%

^{*} This is based on patients treated on this contract for their most recent course of treatment.

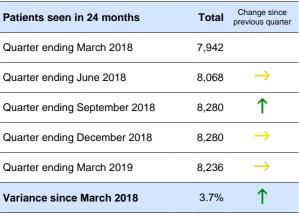


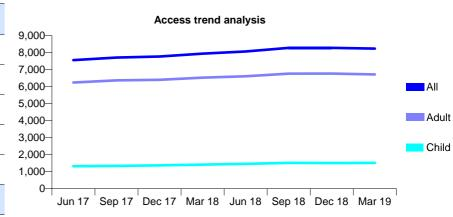
Q53 - Vital Signs At a Glance Contract Report for 135194/0001 - Year end March 2019

Name or company name	S.R. Williams Ltd
Contract type name	GDS Contract
Purpose of contract	General
Contract start date	01/04/2009
Contract end date	

10/10/0 1 1 1 1 1 1 1 1 1 1 1 1 1 1	
18/19 Contracted general activity (UDA)	18,067
Carry forward general activity (UDA)	-135
10/10 0 1 1 1 1 1 1 1 1 1 1 1 1 1 1 1	
18/19 Contracted orthodontic activity (UOA)	0
Carry forward orthodontic activity (UOA)	0
Baseline contract value	£541,709.99

ACCESS*

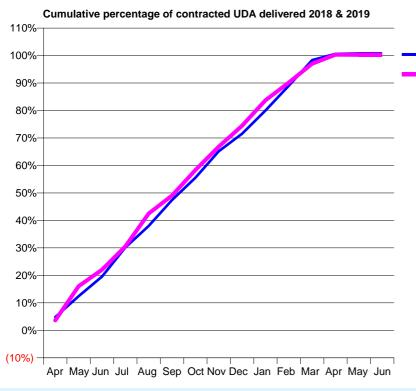




2018

2019

ACTIVITY



Adjusted Scheduled Activity (UDA)				
Month	2018	2019		
April	866	655		
May	2,241	2,902		
June	3,528	3,980		
July	5,441	5,516		
August	6,863	7,680		
September	8,565	8,861		
October	10,036	10,538		
November	11,773	12,076		
December	12,927	13,449		
January	14,450	15,123		
February	16,079	16,296		
March	17,762	17,526		
April	18,176	18,124		
May	18,200	18,116		
June	18,202	18,116		

	Quantity	Base Number	Contract	AT	Region	England
% of FP17s for the same patient ID Re-attending within 3 months - Children	139	2,335	6.0%	9.3%	11.5%	11.8%
% of FP17s for the same patient ID Re-attending within 3 months - Adults	670	7,427	9.0%	12.7%	15.2%	15.7%
% of FP17s for the same patient ID Re-attending between 3 & 9 months - Children	1,521	2,335	65.1%	59.5%	60.2%	58.9%
% of FP17s for the same patient ID Re-attending between 3 & 9 months - Adults	2,460	7,427	33.1%	50.0%	51.8%	50.8%
% of FP17s for Band 1 Urgent Courses	515	9,826	5.2%	7.1%	8.1%	9.1%
% of FP17s Relating to Free Repair or Replacements	81	9,826	0.8%	0.8%	0.8%	0.8%
% of FP17s Relating to Continuations	64	9,826	0.7%	1.0%	0.9%	0.9%
% of Patients satisfied with the dentistry they have received	4	4	N/A	93.0%	92.7%	92.5%
% of Patients satisfied with the time they had to wait for an appointment	4	4	N/A	90.8%	87.4%	87.0%

^{*} This is based on patients treated on this contract for their most recent course of treatment.

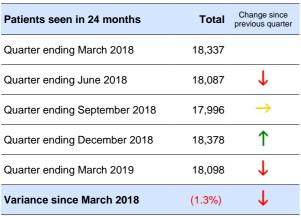


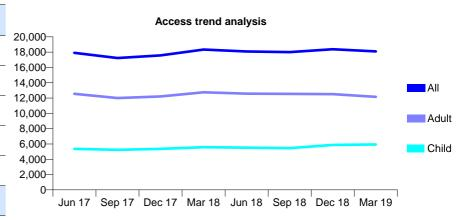
Q53 - Vital Signs At a Glance Contract Report for 137243/0001 - Year end March 2019

Name or company name	Camphill Dental Practice
Contract type name	GDS Contract
Purpose of contract	General
Contract start date	01/04/2014
Contract and date	

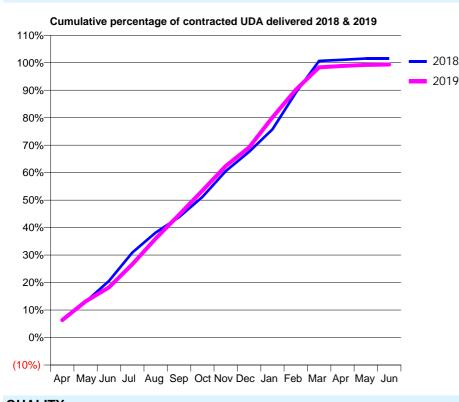
18/19 Contracted general activity (UDA)	41,852
Carry forward general activity (UDA)	-648
18/19 Contracted orthodontic activity (UOA)	0
Carry forward orthodontic activity (UOA)	0
Baseline contract value	£960,965.07

ACCESS*





ACTIVITY



	Adjusted Scheduled Acti	vity (UDA)
Month	2018	2019
April	2,756	2,657
May	5,450	5,502
June	8,620	7,629
July	12,934	11,155
August	15,991	15,081
September	18,322	18,688
October	21,417	22,367
November	25,343	26,123
December	28,277	28,954
January	31,703	33,519
February	37,289	37,737
March	42,131	41,154
April	42,294	41,366
May	42,486	41,514
June	42,500	41,579

QUALITY Quantity **Base Number** Contract ΑT Region **England** 9.3% % of FP17s for the same patient ID Re-attending within 3 months - Children 5.0% 11.5% 11.8% 409 8,226 % of FP17s for the same patient ID Re-attending within 3 months - Adults 928 12,149 7.6% 12.7% 15.2% 15.7% % of FP17s for the same patient ID Re-attending between 3 $\&\,9$ months - Children 60.2% 4,638 8,226 56.4% 59.5% 58.9% 5,349 12,149 % of FP17s for the same patient ID Re-attending between 3 & 9 months - Adults 44.0% 50.0% 51.8% 50.8% % of FP17s for Band 1 Urgent Courses 1,128 20,367 5.5% 7.1% 8.1% 9.1% % of FP17s Relating to Free Repair or Replacements 20,367 0.8% 76 0.4% 0.8% 0.8% % of FP17s Relating to Continuations 168 20.367 0.8% 1.0% 0.9% 0.9% % of Patients satisfied with the dentistry they have received N/A 93.0% 92.7% 92.5% 7 % of Patients satisfied with the time they had to wait for an appointment 6 N/A 90.8% 87.4% 87.0%

^{*} This is based on patients treated on this contract for their most recent course of treatment.

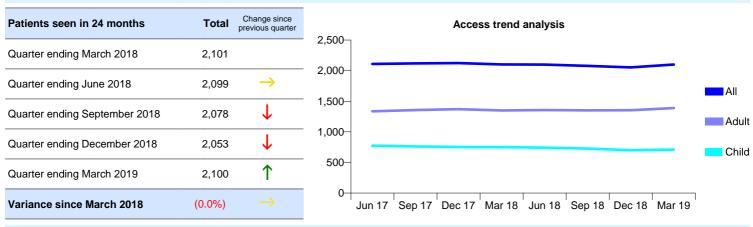


Q53 - Vital Signs At a Glance Contract Report for 141224/0001 - Year end March 2019

Name or company name	Abbey Cottage Dental Practice Ltd
Contract type name	GDS Contract
Purpose of contract	General and Orthodontic
Contract start date	01/04/2009
Contract end date	

18/19 Contracted general activity (UDA)	5,534
Carry forward general activity (UDA)	0
18/19 Contracted orthodontic activity (UOA)	0
Carry forward orthodontic activity (UOA)	0
Baseline contract value	£138,420.98

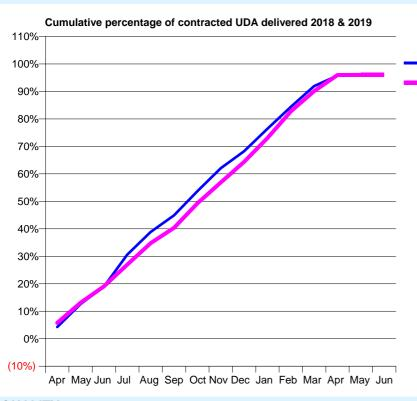
ACCESS*



2018

2019

ACTIVITY



Adjusted Scheduled Activity (UDA)				
Month	2018	2019		
April	236	320		
May	698	726		
June	1,050	1,055		
July	1,695	1,493		
August	2,151	1,925		
September	2,485	2,233		
October	2,972	2,725		
November	3,433	3,148		
December	3,775	3,561		
January	4,228	4,041		
February	4,670	4,577		
March	5,087	4,986		
April	5,300	5,310		
May	5,302	5,313		
June	5,302	5,312		

QUALITY

	Quantity	Base Number	Contract	AT	Region	England
% of FP17s for the same patient ID Re-attending within 3 months - Children	70	1,172	6.0%	9.3%	11.5%	11.8%
% of FP17s for the same patient ID Re-attending within 3 months - Adults	274	1,933	14.2%	12.7%	15.2%	15.7%
% of FP17s for the same patient ID Re-attending between 3 & 9 months - Children	772	1,172	65.9%	59.5%	60.2%	58.9%
% of FP17s for the same patient ID Re-attending between 3 & 9 months - Adults	1,011	1,933	52.3%	50.0%	51.8%	50.8%
% of FP17s for Band 1 Urgent Courses	257	3,150	8.2%	7.1%	8.1%	9.1%
% of FP17s Relating to Free Repair or Replacements	24	3,150	0.8%	0.8%	0.8%	0.8%
% of FP17s Relating to Continuations	14	3,150	0.4%	1.0%	0.9%	0.9%
% of Patients satisfied with the dentistry they have received	0	0	N/A	93.0%	92.7%	92.5%
% of Patients satisfied with the time they had to wait for an appointment	0	0	N/A	90.8%	87.4%	87.0%

^{*} This is based on patients treated on this contract for their most recent course of treatment.



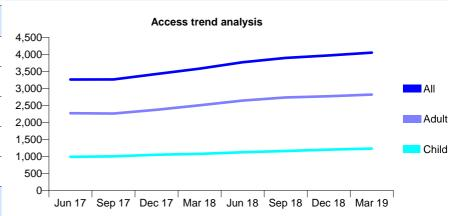
Q53 - Vital Signs At a Glance Contract Report for 142735/0001 - Year end March 2019

Name or company name	Allesley Park Dental Practice
Contract type name	GDS Contract
Purpose of contract	General
Contract start date	01/04/2015
Contract end date	

18/19 Contracted general activity (UDA)	7,784
Carry forward general activity (UDA)	-40
18/19 Contracted orthodontic activity (UOA)	0
Carry forward orthodontic activity (UOA)	0
Baseline contract value	£177,322.28

ACCESS*

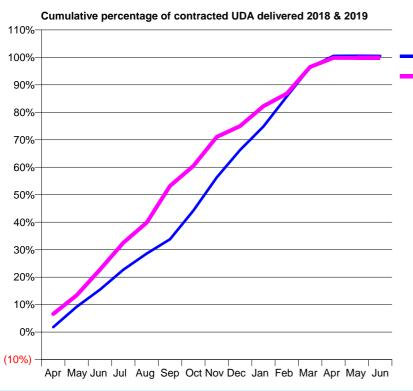
Patients seen in 24 months	Total	Change since previous quarter
Quarter ending March 2018	3,581	
Quarter ending June 2018	3,769	1
Quarter ending September 2018	3,897	1
Quarter ending December 2018	3,972	\rightarrow
Quarter ending March 2019	4,053	1
Variance since March 2018	13.2%	1



2018

2019

ACTIVITY



	Adjusted Scheduled Activ	ity (UDA)
Month	2018	2019
April	142	516
May	719	1,043
June	1,202	1,769
July	1,766	2,532
August	2,224	3,102
September	2,631	4,142
October	3,443	4,706
November	4,382	5,530
December	5,158	5,835
January	5,824	6,400
February	6,674	6,756
March	7,504	7,512
April	7,825	7,770
May	7,829	7,768
June	7,824	7,768

QUALITY

QO/LLITT						
	Quantity	Base Number	Contract	AT	Region	England
% of FP17s for the same patient ID Re-attending within 3 months - Children	72	1,895	3.8%	9.3%	11.5%	11.8%
% of FP17s for the same patient ID Re-attending within 3 months - Adults	387	3,511	11.0%	12.7%	15.2%	15.7%
% of FP17s for the same patient ID Re-attending between 3 & 9 months - Children	1,194	1,895	63.0%	59.5%	60.2%	58.9%
% of FP17s for the same patient ID Re-attending between 3 & 9 months - Adults	1,896	3,511	54.0%	50.0%	51.8%	50.8%
% of FP17s for Band 1 Urgent Courses	229	4,387	5.2%	7.1%	8.1%	9.1%
% of FP17s Relating to Free Repair or Replacements	19	4,387	0.4%	0.8%	0.8%	0.8%
% of FP17s Relating to Continuations	15	4,387	0.3%	1.0%	0.9%	0.9%
% of Patients satisfied with the dentistry they have received	2	2	N/A	93.0%	92.7%	92.5%
% of Patients satisfied with the time they had to wait for an appointment	2	2	N/A	90.8%	87.4%	87.0%

^{*} This is based on patients treated on this contract for their most recent course of treatment.

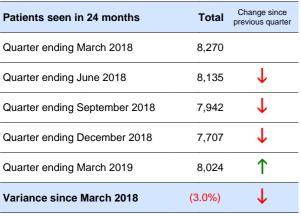


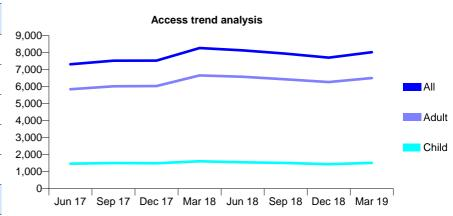
Q53 - Vital Signs At a Glance Contract Report for 143502/0001 - Year end March 2019

Name or company name	Light Lane Dental Practice
Contract type name	GDS Contract
Purpose of contract	General and Orthodontic
Contract start date	01/10/2015
Contract end date	

18/19 Contracted general activity (UDA)	22,006
Carry forward general activity (UDA)	0
18/19 Contracted orthodontic activity (UOA)	290
Carry forward orthodontic activity (UOA)	11
Baseline contract value	£627,276.27

ACCESS*

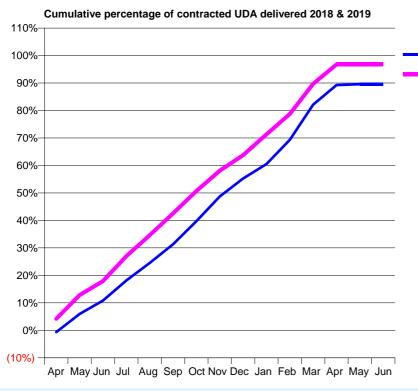




2018

2019

ACTIVITY



Adjusted Scheduled Activity (UDA)			
Month	2018	2019	
April	-146	922	
May	1,311	2,821	
June	2,382	3,937	
July	3,990	5,938	
August	5,397	7,616	
September	6,888	9,361	
October	8,738	11,154	
November	10,722	12,780	
December	12,150	14,025	
January	13,318	15,694	
February	15,253	17,325	
March	18,070	19,736	
April	19,638	21,292	
May	19,709	21,294	
June	19,706	21,294	

	Quantity	Base Number	Contract	AT	Region	England
% of FP17s for the same patient ID Re-attending within 3 months - Children	78	1,756	4.4%	9.3%	11.5%	11.8%
% of FP17s for the same patient ID Re-attending within 3 months - Adults	1,213	8,041	15.1%	12.7%	15.2%	15.7%
% of FP17s for the same patient ID Re-attending between 3 & 9 months - Children	920	1,756	52.4%	59.5%	60.2%	58.9%
% of FP17s for the same patient ID Re-attending between 3 & 9 months - Adults	3,803	8,041	47.3%	50.0%	51.8%	50.8%
% of FP17s for Band 1 Urgent Courses	498	9,794	5.1%	7.1%	8.1%	9.1%
% of FP17s Relating to Free Repair or Replacements	43	9,794	0.4%	0.8%	0.8%	0.8%
% of FP17s Relating to Continuations	38	9,794	0.4%	1.0%	0.9%	0.9%
% of Patients satisfied with the dentistry they have received	3	3	N/A	93.0%	92.7%	92.5%
% of Patients satisfied with the time they had to wait for an appointment	3	3	N/A	90.8%	87.4%	87.0%

^{*} This is based on patients treated on this contract for their most recent course of treatment.



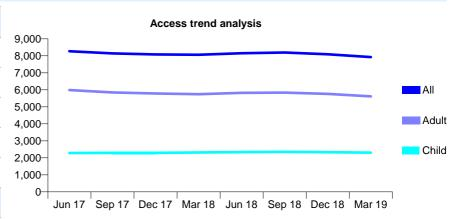
Q53 - Vital Signs At a Glance Contract Report for 143561/0001 - Year end March 2019

Name or company name	New Road Dental Practice
Contract type name	GDS Contract
Purpose of contract	General
Contract start date	01/06/2008
Contract end date	

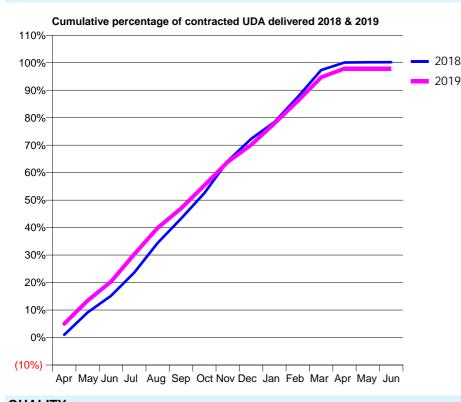
18/19 Contracted general activity (UDA)	21,350
Carry forward general activity (UDA)	-41
18/19 Contracted orthodontic activity (UOA)	0
Carry forward orthodontic activity (UOA)	0
Baseline contract value	£487,582.75

ACCESS*

Patients seen in 24 months	Total	Change since previous quarter
Quarter ending March 2018	8,063	
Quarter ending June 2018	8,156	\rightarrow
Quarter ending September 2018	8,194	\rightarrow
Quarter ending December 2018	8,094	1
Quarter ending March 2019	7,927	1
Variance since March 2018	(1.7%)	Ţ



ACTIVITY



Adjusted Scheduled Activity (UDA			
2018	2019		
217	1,065		
1,949	2,875		
3,237	4,341		
5,053	6,474		
7,352	8,523		
9,236	10,030		
11,219	11,825		
13,710	13,647		
15,427	14,957		
16,742	16,634		
18,688	18,382		
20,776	20,216		
21,368	20,897		
21,386	20,905		
21,391	20,905		
	2018 217 1,949 3,237 5,053 7,352 9,236 11,219 13,710 15,427 16,742 18,688 20,776 21,368 21,386		

QUALITY Quantity **Base Number** Contract ΑT Region **England** 9.3% % of FP17s for the same patient ID Re-attending within 3 months - Children 5.8% 11.5% 11.8% 241 4,161 15.7% % of FP17s for the same patient ID Re-attending within 3 months - Adults 1,019 8,523 12.0% 12.7% 15.2% % of FP17s for the same patient ID Re-attending between 3 $\&\,9$ months - Children 60.2% 58.9% 2,976 4,161 71.5% 59.5% % of FP17s for the same patient ID Re-attending between 3 & 9 months - Adults 5,544 65.0% 50.0% 51.8% 50.8% 8,523 % of FP17s for Band 1 Urgent Courses 710 11,705 6.1% 7.1% 8.1% 9.1% % of FP17s Relating to Free Repair or Replacements 209 11,705 1.8% 0.8% 0.8% 0.8% 0.3% % of FP17s Relating to Continuations 40 11.705 1.0% 0.9% 0.9% % of Patients satisfied with the dentistry they have received 5 5 N/A 93.0% 92.7% 92.5% % of Patients satisfied with the time they had to wait for an appointment 5 N/A 90.8% 87.4% 87.0%

^{*} This is based on patients treated on this contract for their most recent course of treatment.



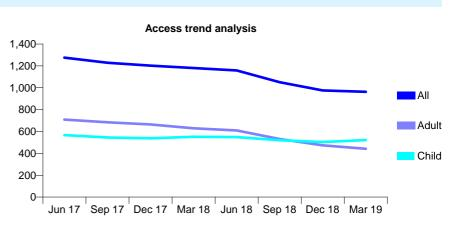
Q53 - Vital Signs At a Glance Contract Report for 147222/0001 - Year end March 2019

Name or company name	Hudson & Mileson
Contract type name	GDS Contract
Purpose of contract	General
Contract start date	01/04/2006
Contract end date	

18/19 Contracted general activity (UDA)	2,600
Carry forward general activity (UDA)	0
18/19 Contracted orthodontic activity (UOA)	0
Carry forward orthodontic activity (UOA)	0
Baseline contract value	£79,724.95

ACCESS*

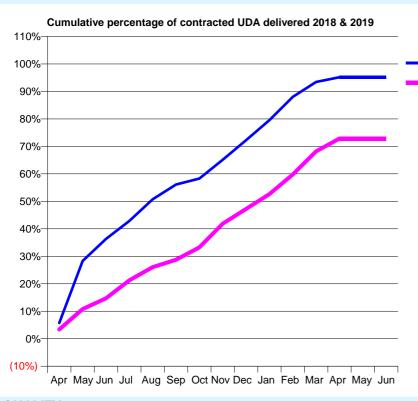




2018

2019

ACTIVITY



Adjusted Scheduled Activity (UDA)			
Month	2018	2019	
April	149	87	
May	736	281	
June	944	382	
July	1,114	552	
August	1,320	677	
September	1,458	747	
October	1,516	865	
November	1,694	1,089	
December	1,878	1,228	
January	2,068	1,369	
February	2,289	1,554	
March	2,429	1,773	
April	2,474	1,894	
May	2,474	1,894	
June	2,474	1,894	

QUALITY

	Quantity	Base Number	Contract	AT	Region	England
% of FP17s for the same patient ID Re-attending within 3 months - Children	56	793	7.1%	9.3%	11.5%	11.8%
% of FP17s for the same patient ID Re-attending within 3 months - Adults	46	392	11.7%	12.7%	15.2%	15.7%
% of FP17s for the same patient ID Re-attending between 3 & 9 months - Children	500	793	63.1%	59.5%	60.2%	58.9%
% of FP17s for the same patient ID Re-attending between 3 & 9 months - Adults	238	392	60.7%	50.0%	51.8%	50.8%
% of FP17s for Band 1 Urgent Courses	19	1,200	1.6%	7.1%	8.1%	9.1%
% of FP17s Relating to Free Repair or Replacements	0	1,200	0.0%	0.8%	0.8%	0.8%
% of FP17s Relating to Continuations	23	1,200	1.9%	1.0%	0.9%	0.9%
% of Patients satisfied with the dentistry they have received	1	1	N/A	93.0%	92.7%	92.5%
% of Patients satisfied with the time they had to wait for an appointment	1	1	N/A	90.8%	87.4%	87.0%

^{*} This is based on patients treated on this contract for their most recent course of treatment.

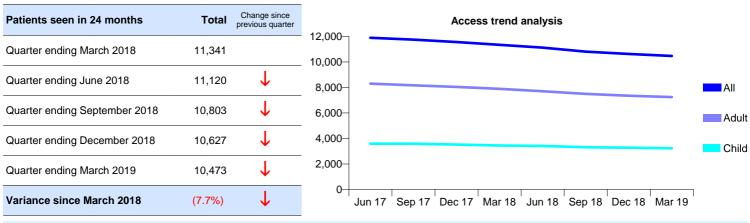


Q53 - Vital Signs At a Glance Contract Report for 148571/0001 - Year end March 2019

Name or company name	Lyppard Dental Centre
Contract type name	GDS Contract
Purpose of contract	General
Contract start date	01/04/2014
Contract end date	

18/19 Contracted general activity (UDA)	26,414
Carry forward general activity (UDA)	607
18/19 Contracted orthodontic activity (UOA)	0
Carry forward orthodontic activity (UOA)	0
Baseline contract value	£850,138.10

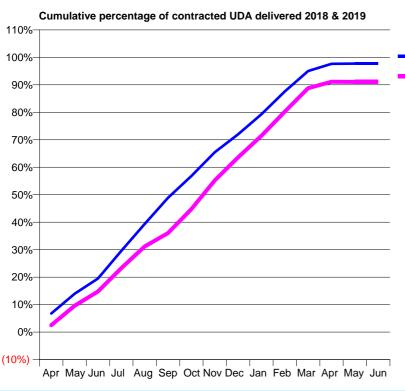
ACCESS*



2018

2019

ACTIVITY



	Adjusted Scheduled Acti	ivity (UDA)
Month	2018	2019
April	1,791	673
May	3,688	2,536
June	5,151	3,909
July	7,813	6,148
August	10,395	8,233
September	12,911	9,520
October	15,003	11,832
November	17,289	14,578
December	19,007	16,794
January	20,945	18,875
February	23,137	21,194
March	25,100	23,453
April	25,788	24,066
May	25,807	24,044
June	25,807	24,044

	Quantity	Base Number	Contract	AT	Region	England
% of FP17s for the same patient ID Re-attending within 3 months - Children	255	4,710	5.4%	9.3%	11.5%	11.8%
% of FP17s for the same patient ID Re-attending within 3 months - Adults	904	8,300	10.9%	12.7%	15.2%	15.7%
% of FP17s for the same patient ID Re-attending between 3 & 9 months - Children	2,449	4,710	52.0%	59.5%	60.2%	58.9%
% of FP17s for the same patient ID Re-attending between 3 & 9 months - Adults	2,886	8,300	34.8%	50.0%	51.8%	50.8%
% of FP17s for Band 1 Urgent Courses	858	12,965	6.6%	7.1%	8.1%	9.1%
% of FP17s Relating to Free Repair or Replacements	117	12,965	0.9%	0.8%	0.8%	0.8%
% of FP17s Relating to Continuations	179	12,965	1.4%	1.0%	0.9%	0.9%
% of Patients satisfied with the dentistry they have received	5	5	N/A	93.0%	92.7%	92.5%
% of Patients satisfied with the time they had to wait for an appointment	5	5	N/A	90.8%	87.4%	87.0%

^{*} This is based on patients treated on this contract for their most recent course of treatment.



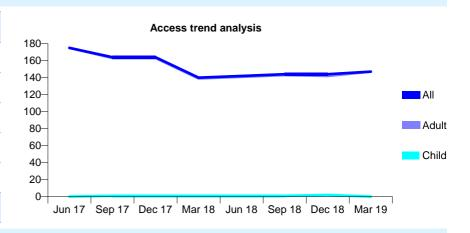
Q53 - Vital Signs At a Glance Contract Report for 148571/0002 - Year end March 2019

Name or company name	Lyppard Dental Centre
Contract type name	GDS Contract
Purpose of contract	General
Contract start date	01/04/2014
Contract end date	

18/19 Contracted general activity (UDA)	750
Carry forward general activity (UDA)	-15
18/19 Contracted orthodontic activity (UOA)	0
Carry forward orthodontic activity (UOA)	0
Baseline contract value	£283,170.84

ACCESS*

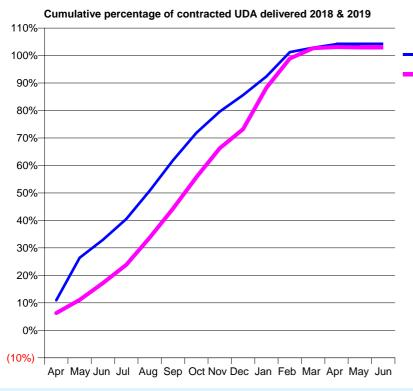
Patients seen in 24 months	Total	Change since previous quarter
Quarter ending March 2018	140	
Quarter ending June 2018	142	\rightarrow
Quarter ending September 2018	144	\rightarrow
Quarter ending December 2018	144	\rightarrow
Quarter ending March 2019	147	1
Variance since March 2018	5.0%	1



2018

2019

ACTIVITY



Adjusted Scheduled Activity (UDA)			
Month	2018	2019	
April	82	47	
May	198	83	
June	247	129	
July	304	179	
August	381	253	
September	464	332	
October	539	418	
November	597	497	
December	642	549	
January	693	662	
February	759	742	
March	771	770	
April	781	773	
May	781	772	
June	781	772	

	Quantity	Base Number	Contract	AT	Region	England
% of FP17s for the same patient ID Re-attending within 3 months - Children	0	1	0.0%	9.3%	11.5%	11.8%
% of FP17s for the same patient ID Re-attending within 3 months - Adults	6	283	2.1%	12.7%	15.2%	15.7%
% of FP17s for the same patient ID Re-attending between 3 & 9 months - Children	0	1	0.0%	59.5%	60.2%	58.9%
% of FP17s for the same patient ID Re-attending between 3 & 9 months - Adults	9	283	3.2%	50.0%	51.8%	50.8%
% of FP17s for Band 1 Urgent Courses	0	281	0.0%	7.1%	8.1%	9.1%
% of FP17s Relating to Free Repair or Replacements	0	281	0.0%	0.8%	0.8%	0.8%
% of FP17s Relating to Continuations	5	281	1.8%	1.0%	0.9%	0.9%
% of Patients satisfied with the dentistry they have received	0	0	N/A	93.0%	92.7%	92.5%
% of Patients satisfied with the time they had to wait for an appointment	0	0	N/A	90.8%	87.4%	87.0%

^{*} This is based on patients treated on this contract for their most recent course of treatment.

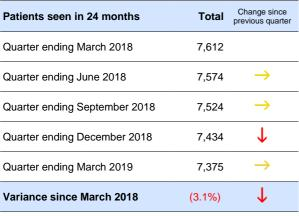


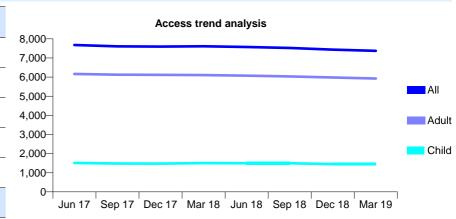
Q53 - Vital Signs At a Glance Contract Report for 150312/0001 - Year end March 2019

Name or company name	Dorset House Dental
Contract type name	GDS Contract
Purpose of contract	General and Orthodontic
Contract start date	01/04/2015
Contract end date	

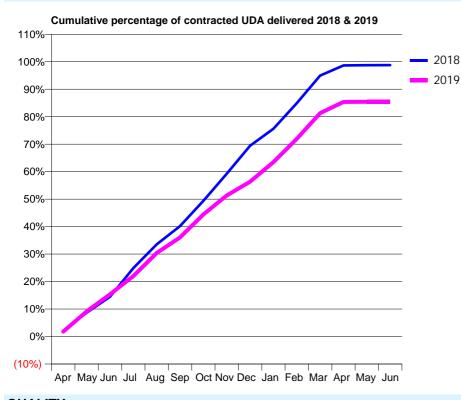
18/19 Contracted general activity (UDA)	21,588
Carry forward general activity (UDA)	268
18/19 Contracted orthodontic activity (UOA)	628
Carry forward orthodontic activity (UOA)	-12
Baseline contract value	£709,275.92

ACCESS*





ACTIVITY



	Adjusted Scheduled Acti	vity (UDA)
Month	2018	2019
April	445	389
May	1,871	1,973
June	3,119	3,310
July	5,371	4,750
August	7,245	6,563
September	8,675	7,785
October	10,657	9,587
November	12,789	11,084
December	14,983	12,163
January	16,326	13,704
February	18,339	15,528
March	20,496	17,555
April	21,297	18,432
May	21,315	18,441
June	21,319	18,444

QUALITY						
	Quantity	Base Number	Contract	AT	Region	England
% of FP17s for the same patient ID Re-attending within 3 months - Children	107	2,209	4.8%	9.3%	11.5%	11.8%
% of FP17s for the same patient ID Re-attending within 3 months - Adults	898	7,444	12.1%	12.7%	15.2%	15.7%
% of FP17s for the same patient ID Re-attending between 3 & 9 months - Children	1,235	2,209	55.9%	59.5%	60.2%	58.9%
% of FP17s for the same patient ID Re-attending between 3 & 9 months - Adults	2,673	7,444	35.9%	50.0%	51.8%	50.8%
% of FP17s for Band 1 Urgent Courses	534	9,629	5.5%	7.1%	8.1%	9.1%
% of FP17s Relating to Free Repair or Replacements	89	9,629	0.9%	0.8%	0.8%	0.8%
% of FP17s Relating to Continuations	210	9,629	2.2%	1.0%	0.9%	0.9%
% of Patients satisfied with the dentistry they have received	6	6	N/A	93.0%	92.7%	92.5%
% of Patients satisfied with the time they had to wait for an appointment	6	6	N/A	90.8%	87.4%	87.0%

^{*} This is based on patients treated on this contract for their most recent course of treatment.

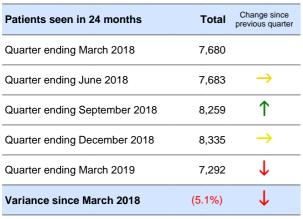


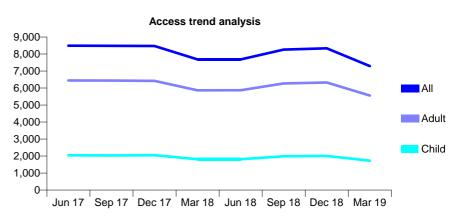
Q53 - Vital Signs At a Glance Contract Report for 152358/0001 - Year end March 2019

Name or company name	Ombersley Road Dental Practice
Contract type name	GDS Contract
Purpose of contract	General
Contract start date	22/03/2011
Contract end date	

18/19 Contracted general activity (UDA)	25,610
Carry forward general activity (UDA)	-375
18/19 Contracted orthodontic activity (UOA)	0
Carry forward orthodontic activity (UOA)	0
Baseline contract value	£653,261.30

ACCESS*

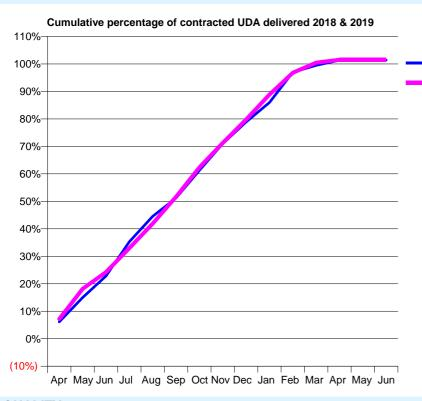




2018

2019

ACTIVITY



	Adjusted Scheduled Activity (UDA)			
Month	2018	2019		
April	1,629	1,840		
May	3,988	4,653		
June	6,064	6,201		
July	9,393	8,444		
August	11,854	10,727		
September	13,622	13,224		
October	16,301	15,962		
November	18,891	18,243		
December	20,985	20,428		
January	22,870	22,750		
February	25,799	24,791		
March	26,468	25,724		
April	26,968	25,992		
May	26,987	25,995		
June	26,985	25,996		

QUALITY

	Quantity	Base Number	Contract	AT	Region	England
% of FP17s for the same patient ID Re-attending within 3 months - Children	115	2,648	4.3%	9.3%	11.5%	11.8%
% of FP17s for the same patient ID Re-attending within 3 months - Adults	663	8,111	8.2%	12.7%	15.2%	15.7%
% of FP17s for the same patient ID Re-attending between 3 & 9 months - Children	1,476	2,648	55.7%	59.5%	60.2%	58.9%
% of FP17s for the same patient ID Re-attending between 3 & 9 months - Adults	4,646	8,111	57.3%	50.0%	51.8%	50.8%
% of FP17s for Band 1 Urgent Courses	399	10,724	3.7%	7.1%	8.1%	9.1%
% of FP17s Relating to Free Repair or Replacements	38	10,724	0.4%	0.8%	0.8%	0.8%
% of FP17s Relating to Continuations	9	10,724	0.1%	1.0%	0.9%	0.9%
% of Patients satisfied with the dentistry they have received	6	6	N/A	93.0%	92.7%	92.5%
% of Patients satisfied with the time they had to wait for an appointment	6	6	N/A	90.8%	87.4%	87.0%

^{*} This is based on patients treated on this contract for their most recent course of treatment.

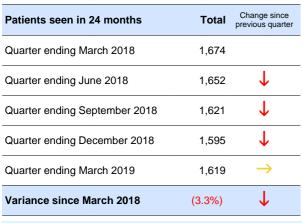


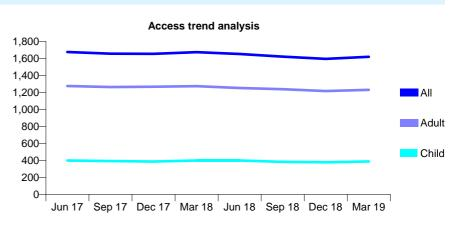
Q53 - Vital Signs At a Glance Contract Report for 152366/0001 - Year end March 2019

Name or company name	Damani Dental Practice.
Contract type name	GDS Contract
Purpose of contract	General
Contract start date	08/12/2010
Contract end date	

18/19 Contracted general activity (UDA)	5,961
Carry forward general activity (UDA)	-20
18/19 Contracted orthodontic activity (UOA)	0
Carry forward orthodontic activity (UOA)	0
Baseline contract value	£155,887.93

ACCESS*

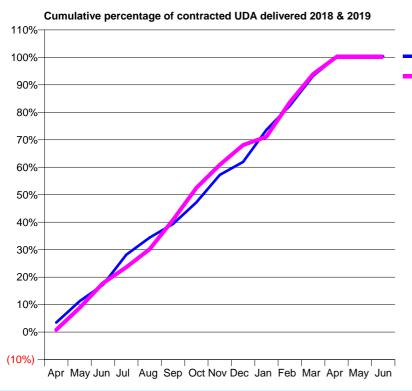




2018

2019

ACTIVITY



Adjusted Scheduled Activ	ity (UDA)
2018	2019
208	49
671	527
1,025	1,063
1,680	1,408
2,052	1,802
2,347	2,433
2,816	3,129
3,410	3,628
3,691	4,058
4,389	4,237
4,910	4,988
5,560	5,598
5,968	5,971
5,980	5,971
5,981	5,971
	2018 208 671 1,025 1,680 2,052 2,347 2,816 3,410 3,691 4,389 4,910 5,560 5,968 5,980

407.						
	Quantity	Base Number	Contract	AT	Region	England
% of FP17s for the same patient ID Re-attending within 3 months - Children	40	638	6.3%	9.3%	11.5%	11.8%
% of FP17s for the same patient ID Re-attending within 3 months - Adults	254	1,952	13.0%	12.7%	15.2%	15.7%
% of FP17s for the same patient ID Re-attending between 3 & 9 months - Children	409	638	64.1%	59.5%	60.2%	58.9%
% of FP17s for the same patient ID Re-attending between 3 & 9 months - Adults	1,272	1,952	65.2%	50.0%	51.8%	50.8%
% of FP17s for Band 1 Urgent Courses	114	2,557	4.5%	7.1%	8.1%	9.1%
% of FP17s Relating to Free Repair or Replacements	37	2,557	1.4%	0.8%	0.8%	0.8%
% of FP17s Relating to Continuations	48	2,557	1.9%	1.0%	0.9%	0.9%
% of Patients satisfied with the dentistry they have received	1	1	N/A	93.0%	92.7%	92.5%
% of Patients satisfied with the time they had to wait for an appointment	1	1	N/A	90.8%	87.4%	87.0%

^{*} This is based on patients treated on this contract for their most recent course of treatment.

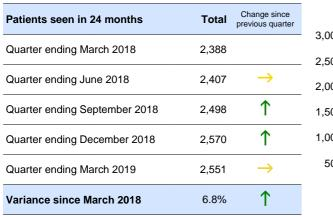


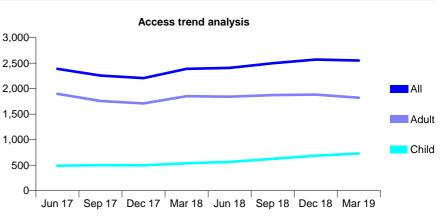
Q53 - Vital Signs At a Glance Contract Report for 152854/0001 - Year end March 2019

Name or company name	Cottage Dental Practice
Contract type name	GDS Contract
Purpose of contract	General
Contract start date	01/07/2015
Contract end date	

18/19 Contracted general activity (UDA)	6,331
Carry forward general activity (UDA)	-64
18/19 Contracted orthodontic activity (UOA)	0
Carry forward orthodontic activity (UOA)	0
Baseline contract value	£183,054.68

ACCESS*

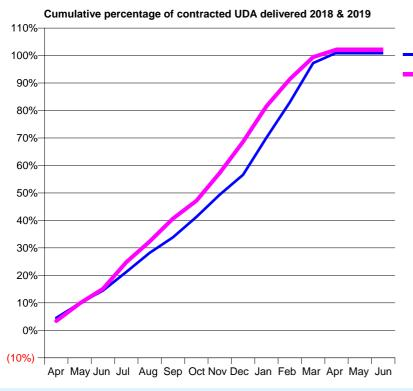




2018

2019

ACTIVITY



Adjusted Scheduled Activity (UDA)				
Month	2018	2019		
April	287	214		
May	622	618		
June	916	956		
July	1,345	1,570		
August	1,786	2,048		
September	2,143	2,573		
October	2,611	2,984		
November	3,126	3,628		
December	3,584	4,344		
January	4,440	5,161		
February	5,253	5,786		
March	6,156	6,294		
April	6,396	6,468		
May	6,396	6,468		
June	6,396	6,468		

	Quantity	Base Number	Contract	AT	Region	England
% of FP17s for the same patient ID Re-attending within 3 months - Children	48	1,048	4.6%	9.3%	11.5%	11.8%
% of FP17s for the same patient ID Re-attending within 3 months - Adults	113	1,314	8.6%	12.7%	15.2%	15.7%
% of FP17s for the same patient ID Re-attending between 3 & 9 months - Children	592	1,048	56.5%	59.5%	60.2%	58.9%
% of FP17s for the same patient ID Re-attending between 3 & 9 months - Adults	338	1,314	25.7%	50.0%	51.8%	50.8%
% of FP17s for Band 1 Urgent Courses	51	2,357	2.2%	7.1%	8.1%	9.1%
% of FP17s Relating to Free Repair or Replacements	5	2,357	0.2%	0.8%	0.8%	0.8%
% of FP17s Relating to Continuations	10	2,357	0.4%	1.0%	0.9%	0.9%
% of Patients satisfied with the dentistry they have received	2	2	N/A	93.0%	92.7%	92.5%
% of Patients satisfied with the time they had to wait for an appointment	2	2	N/A	90.8%	87.4%	87.0%

^{*} This is based on patients treated on this contract for their most recent course of treatment.

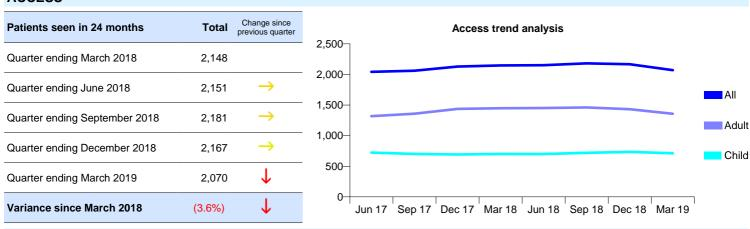


Q53 - Vital Signs At a Glance Contract Report for 153486/0001 - Year end March 2019

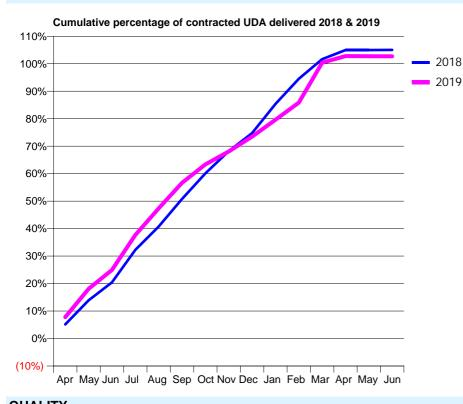
Name or company name	Gosford Lodge Dental Surgery
Contract type name	GDS Contract
Purpose of contract	General
Contract start date	21/04/2012
Contract end date	

18/19 Contracted general activity (UDA)	5,515
Carry forward general activity (UDA)	-110
18/19 Contracted orthodontic activity (UOA)	0
Carry forward orthodontic activity (UOA)	0
Baseline contract value	£153,402.43

ACCESS*



ACTIVITY



	Adjusted Scheduled Activ	ity (UDA)
Month	2018	2019
April	283	431
May	767	998
June	1,128	1,377
July	1,780	2,077
August	2,248	2,611
September	2,800	3,124
October	3,314	3,494
November	3,762	3,755
December	4,123	4,052
January	4,706	4,391
February	5,212	4,734
March	5,605	5,535
April	5,788	5,668
May	5,789	5,665
June	5,791	5,664

QUALITY						
	Quantity	Base Number	Contract	AT	Region	England
% of FP17s for the same patient ID Re-attending within 3 months - Children		939	8.5%	9.3%	11.5%	11.8%
% of FP17s for the same patient ID Re-attending within 3 months - Adults	226	1,473	15.3%	12.7%	15.2%	15.7%
% of FP17s for the same patient ID Re-attending between 3 & 9 months - Children	480	939	51.1%	59.5%	60.2%	58.9%
% of FP17s for the same patient ID Re-attending between 3 & 9 months - Adults		1,473	41.2%	50.0%	51.8%	50.8%
% of FP17s for Band 1 Urgent Courses		2,374	9.9%	7.1%	8.1%	9.1%
% of FP17s Relating to Free Repair or Replacements		2,374	0.4%	0.8%	0.8%	0.8%
% of FP17s Relating to Continuations	3	2,374	0.1%	1.0%	0.9%	0.9%
% of Patients satisfied with the dentistry they have received	0	0	N/A	93.0%	92.7%	92.5%
% of Patients satisfied with the time they had to wait for an appointment	0	0	N/A	90.8%	87.4%	87.0%

^{*} This is based on patients treated on this contract for their most recent course of treatment.



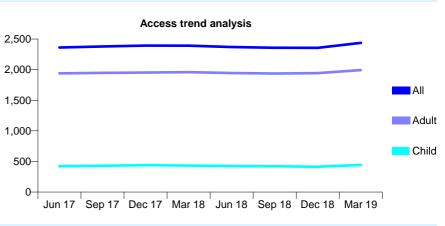
Q53 - Vital Signs At a Glance Contract Report for 158380/0001 - Year end March 2019

Name or company name	Callowbrook Dental Surgery	
Contract type name	GDS Contract	
Purpose of contract	General	
Contract start date	06/12/2010	
Contract end date		

18/19 Contracted general activity (UDA)	7,424
Carry forward general activity (UDA)	203
18/19 Contracted orthodontic activity (UOA)	0
Carry forward orthodontic activity (UOA)	0
Baseline contract value	£175,896.79

ACCESS*

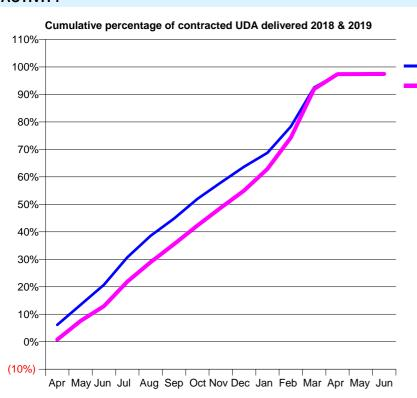




2018

2019

ACTIVITY



	Adjusted Scheduled Activ	rity (UDA)
Month	2018	2019
April	455	57
May	1,000	562
June	1,540	961
July	2,280	1,622
August	2,864	2,150
September	3,326	2,635
October	3,858	3,138
November	4,300	3,618
December	4,728	4,083
January	5,102	4,669
February	5,812	5,515
March	6,868	6,827
April	7,220	7,229
May	7,220	7,231
June	7,220	7,235

QUALITY

407.11.1						
	Quantity	Base Number	Contract	AT	Region	England
% of FP17s for the same patient ID Re-attending within 3 months - Children	49	720	6.8%	9.3%	11.5%	11.8%
% of FP17s for the same patient ID Re-attending within 3 months - Adults	514	3,267	15.7%	12.7%	15.2%	15.7%
% of FP17s for the same patient ID Re-attending between 3 & 9 months - Children	443	720	61.5%	59.5%	60.2%	58.9%
% of FP17s for the same patient ID Re-attending between 3 & 9 months - Adults	1,823	3,267	55.8%	50.0%	51.8%	50.8%
% of FP17s for Band 1 Urgent Courses	207	3,979	5.2%	7.1%	8.1%	9.1%
% of FP17s Relating to Free Repair or Replacements	148	3,979	3.7%	0.8%	0.8%	0.8%
% of FP17s Relating to Continuations	94	3,979	2.4%	1.0%	0.9%	0.9%
% of Patients satisfied with the dentistry they have received	1	1	N/A	93.0%	92.7%	92.5%
% of Patients satisfied with the time they had to wait for an appointment	1	1	N/A	90.8%	87.4%	87.0%

^{*} This is based on patients treated on this contract for their most recent course of treatment.

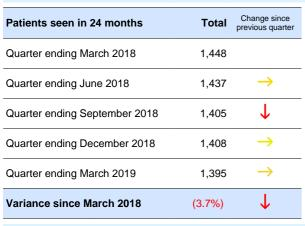


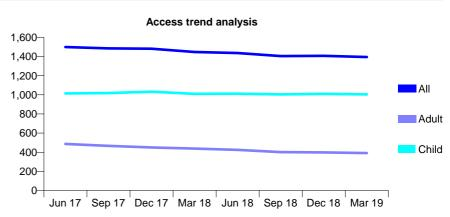
Q53 - Vital Signs At a Glance Contract Report for 159344/0001 - Year end March 2019

Name or company name	Whitehouse Partners and Associates
Contract type name	GDS Contract
Purpose of contract	General
Contract start date	03/03/2011
Contract end date	

18/19 Contracted general activity (UDA)	2,600
Carry forward general activity (UDA)	83
18/19 Contracted orthodontic activity (UOA)	0
Carry forward orthodontic activity (UOA)	0
Baseline contract value	£67,403.83

ACCESS*

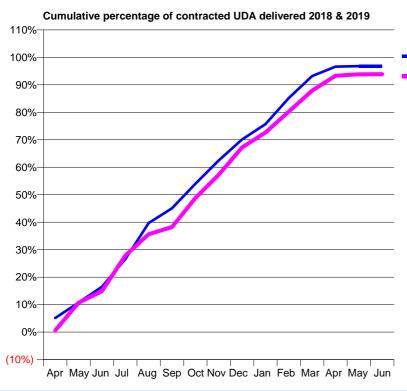




2018

2019

ACTIVITY



	Adjusted Scheduled Activi	ty (UDA)
Month	2018	2019
April	133	17
May	280	278
June	429	388
July	690	724
August	1,033	927
September	1,172	994
October	1,403	1,268
November	1,624	1,490
December	1,823	1,747
January	1,967	1,888
February	2,215	2,086
March	2,423	2,285
April	2,512	2,426
May	2,517	2,439
June	2,517	2,441

	Quantity	Base Number	Contract	AT	Region	England
% of FP17s for the same patient ID Re-attending within 3 months - Children	67	1,318	5.1%	9.3%	11.5%	11.8%
% of FP17s for the same patient ID Re-attending within 3 months - Adults	28	364	7.7%	12.7%	15.2%	15.7%
% of FP17s for the same patient ID Re-attending between 3 & 9 months - Children	687	1,318	52.1%	59.5%	60.2%	58.9%
% of FP17s for the same patient ID Re-attending between 3 & 9 months - Adults	195	364	53.6%	50.0%	51.8%	50.8%
% of FP17s for Band 1 Urgent Courses	65	1,723	3.8%	7.1%	8.1%	9.1%
% of FP17s Relating to Free Repair or Replacements	0	1,723	0.0%	0.8%	0.8%	0.8%
% of FP17s Relating to Continuations	1	1,723	0.1%	1.0%	0.9%	0.9%
% of Patients satisfied with the dentistry they have received	0	0	N/A	93.0%	92.7%	92.5%
% of Patients satisfied with the time they had to wait for an appointment	0	0	N/A	90.8%	87.4%	87.0%

^{*} This is based on patients treated on this contract for their most recent course of treatment.

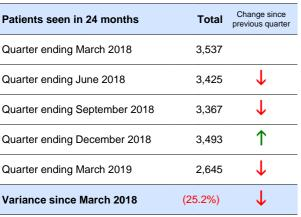


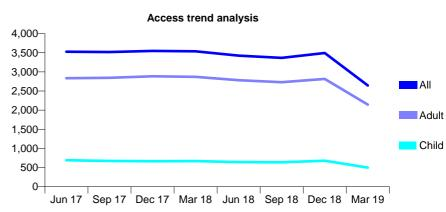
Q53 - Vital Signs At a Glance Contract Report for 161748/0001 - Year end March 2019

Name or company name	The Cottage Dental Surgery	
Contract type name	GDS Contract	
Purpose of contract	General	
Contract start date	04/01/2011	
Contract end date		

18/19 Contracted general activity (UDA)	10,195
Carry forward general activity (UDA)	-169
18/19 Contracted orthodontic activity (UOA)	0
Carry forward orthodontic activity (UOA)	0
Baseline contract value	£223,054.21

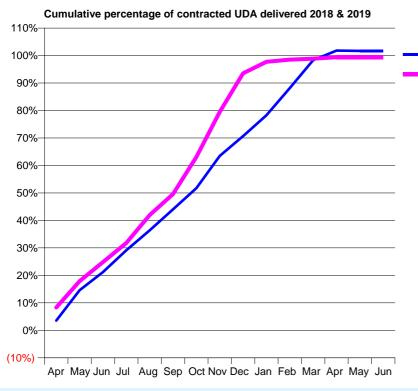
ACCESS*





2019

ACTIVITY



Adjusted Scheduled Activity (UDA)			
Month	2018	2019	
April	360	846	
May	1,491	1,824	
June	2,161	2,533	
July	2,970	3,241	
August	3,710	4,277	
September	4,485	5,055	
October	5,275	6,430	
November	6,471	8,105	
December	7,205	9,534	
January	7,979	9,962	
February	8,990	10,043	
March	10,022	10,079	
April	10,377	10,132	
May	10,365	10,132	
June	10,365	10,132	

	Quantity	Base Number	Contract	AT	Region	England
% of FP17s for the same patient ID Re-attending within 3 months - Children	31	747	4.1%	9.3%	11.5%	11.8%
% of FP17s for the same patient ID Re-attending within 3 months - Adults	343	3,094	11.1%	12.7%	15.2%	15.7%
% of FP17s for the same patient ID Re-attending between 3 & 9 months - Children	409	747	54.8%	59.5%	60.2%	58.9%
% of FP17s for the same patient ID Re-attending between 3 & 9 months - Adults	1,639	3,094	53.0%	50.0%	51.8%	50.8%
% of FP17s for Band 1 Urgent Courses	206	3,709	5.6%	7.1%	8.1%	9.1%
% of FP17s Relating to Free Repair or Replacements	44	3,709	1.2%	0.8%	0.8%	0.8%
% of FP17s Relating to Continuations	15	3,709	0.4%	1.0%	0.9%	0.9%
% of Patients satisfied with the dentistry they have received	2	2	N/A	93.0%	92.7%	92.5%
% of Patients satisfied with the time they had to wait for an appointment	2	2	N/A	90.8%	87.4%	87.0%

^{*} This is based on patients treated on this contract for their most recent course of treatment.

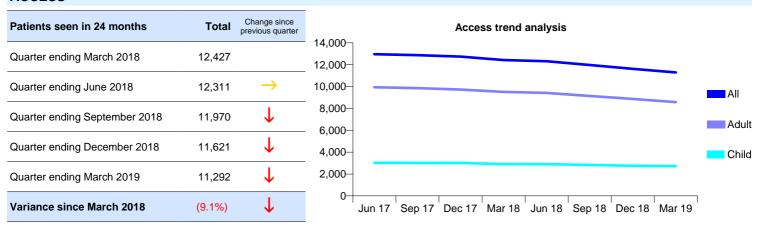


Q53 - Vital Signs At a Glance Contract Report for 164062/0001 - Year end March 2019

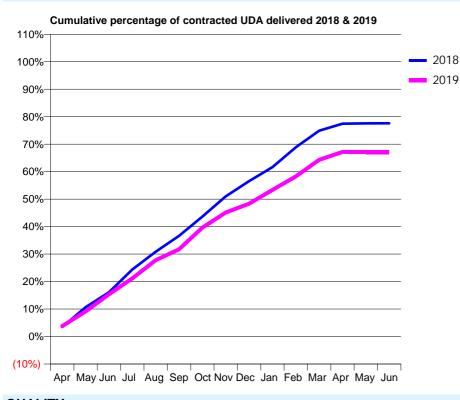
Name or company name	Integrated Dental Holdings Limited (IDH 476
Contract type name	GDS Contract
Purpose of contract	General
Contract start date	18/01/2011
Contract end date	

18/19 Contracted general activity (UDA)	38,500
Carry forward general activity (UDA)	0
18/19 Contracted orthodontic activity (UOA)	
Carry forward orthodontic activity (UOA)	
Baseline contract value	£852,013.50
Baseline contract value	£852,013.50

ACCESS*



ACTIVITY



	Adjusted Scheduled Acti	vity (UDA)
Month	2018	2019
April	1,331	1,461
May	4,106	3,518
June	6,196	5,919
July	9,399	8,143
August	11,882	10,694
September	14,107	12,219
October	16,805	15,253
November	19,646	17,373
December	21,764	18,603
January	23,721	20,537
February	26,512	22,432
March	28,839	24,755
April	29,819	25,858
Мау	29,868	25,847
June	29,876	25,845

QUALITY						
	Quantity	Base Number	Contract	AT	Region	England
% of FP17s for the same patient ID Re-attending within 3 months - Children	202	3,624	5.6%	9.3%	11.5%	11.8%
% of FP17s for the same patient ID Re-attending within 3 months - Adults	1,191	10,083	11.8%	12.7%	15.2%	15.7%
% of FP17s for the same patient ID Re-attending between 3 $&9$ months - Children	2,301	3,624	63.5%	59.5%	60.2%	58.9%
% of FP17s for the same patient ID Re-attending between 3 $&9$ months - Adults	5,109	10,083	50.7%	50.0%	51.8%	50.8%
% of FP17s for Band 1 Urgent Courses	1,047	13,690	7.6%	7.1%	8.1%	9.1%
% of FP17s Relating to Free Repair or Replacements	148	13,690	1.1%	0.8%	0.8%	0.8%
% of FP17s Relating to Continuations	213	13,690	1.6%	1.0%	0.9%	0.9%
% of Patients satisfied with the dentistry they have received	2	4	N/A	93.0%	92.7%	92.5%
% of Patients satisfied with the time they had to wait for an appointment	4	4	N/A	90.8%	87.4%	87.0%

^{*} This is based on patients treated on this contract for their most recent course of treatment.

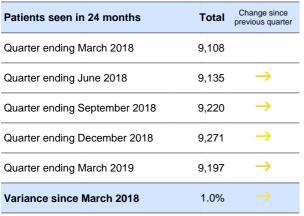


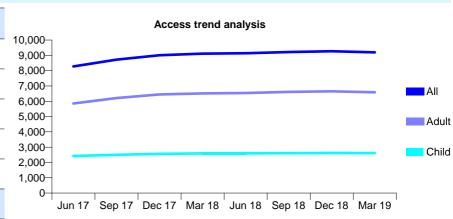
Q53 - Vital Signs At a Glance Contract Report for 165182/0001 - Year end March 2019

Name or company name	Dentist at Redhouse Ltd
Contract type name	GDS Contract
Purpose of contract	General
Contract start date	01/02/2016
Contract end date	

18/19 Contracted general activity (UDA)	21,849
Carry forward general activity (UDA)	-404
18/19 Contracted orthodontic activity (UOA)	0
Carry forward orthodontic activity (UOA)	0
Baseline contract value	£720,533.42

ACCESS*

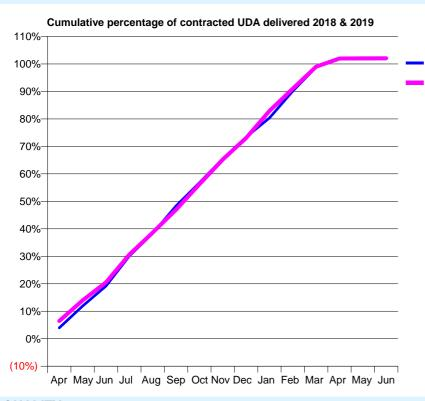




2018

2019

ACTIVITY



	Adjusted Scheduled Acti	vity (UDA)
Month	2018	2019
April	859	1,406
May	2,599	3,053
June	4,183	4,478
July	6,570	6,691
August	8,379	8,436
September	10,553	10,255
October	12,400	12,276
November	14,315	14,243
December	16,025	15,959
January	17,552	18,114
February	19,690	19,885
March	21,594	21,632
April	22,256	22,278
May	22,251	22,293
June	22,253	22,297

QUALITY

	Quantity	Base Number	Contract	AT	Region	England
% of FP17s for the same patient ID Re-attending within 3 months - Children	207	4,076	5.1%	9.3%	11.5%	11.8%
% of FP17s for the same patient ID Re-attending within 3 months - Adults	728	7,906	9.2%	12.7%	15.2%	15.7%
% of FP17s for the same patient ID Re-attending between 3 & 9 months - Children	2,785	4,076	68.3%	59.5%	60.2%	58.9%
% of FP17s for the same patient ID Re-attending between 3 & 9 months - Adults	3,424	7,906	43.3%	50.0%	51.8%	50.8%
% of FP17s for Band 1 Urgent Courses	494	10,568	4.7%	7.1%	8.1%	9.1%
% of FP17s Relating to Free Repair or Replacements	103	10,568	1.0%	0.8%	0.8%	0.8%
% of FP17s Relating to Continuations	46	10,568	0.4%	1.0%	0.9%	0.9%
% of Patients satisfied with the dentistry they have received	4	4	N/A	93.0%	92.7%	92.5%
% of Patients satisfied with the time they had to wait for an appointment	4	4	N/A	90.8%	87.4%	87.0%

^{*} This is based on patients treated on this contract for their most recent course of treatment.



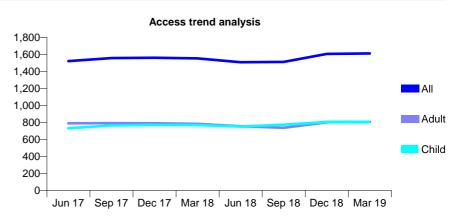
Q53 - Vital Signs At a Glance Contract Report for 166170/0001 - Year end March 2019

Name or company name	Rubery Dental Surgery Limited
Contract type name	GDS Contract
Purpose of contract	General
Contract start date	01/11/2007
Contract end date	

18/19 Contracted general activity (UDA)	7,372
Carry forward general activity (UDA)	-147
18/19 Contracted orthodontic activity (UOA)	0
Carry forward orthodontic activity (UOA)	0
Baseline contract value	£179,428.65

ACCESS*

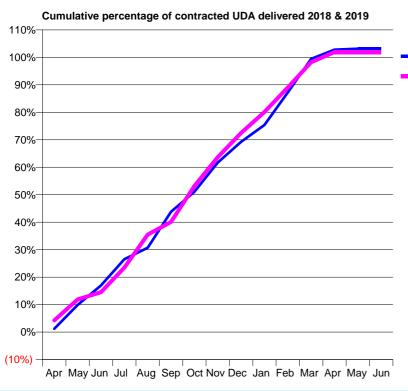




2018

2019

ACTIVITY



	Adjusted Scheduled Activ	vity (UDA)
Month	2018	2019
April	91	314
May	728	877
June	1,252	1,071
July	1,954	1,730
August	2,264	2,616
September	3,228	2,954
October	3,764	3,919
November	4,549	4,693
December	5,106	5,344
January	5,557	5,905
February	6,431	6,565
March	7,329	7,241
April	7,578	7,513
May	7,603	7,513
June	7,603	7,513

	Quantity	Base Number	Contract	AT	Region	England
% of FP17s for the same patient ID Re-attending within 3 months - Children	41	1,316	3.1%	9.3%	11.5%	11.8%
% of FP17s for the same patient ID Re-attending within 3 months - Adults	64	1,290	5.0%	12.7%	15.2%	15.7%
% of FP17s for the same patient ID Re-attending between 3 & 9 months - Children	864	1,316	65.7%	59.5%	60.2%	58.9%
% of FP17s for the same patient ID Re-attending between 3 & 9 months - Adults	876	1,290	67.9%	50.0%	51.8%	50.8%
% of FP17s for Band 1 Urgent Courses	119	2,601	4.6%	7.1%	8.1%	9.1%
% of FP17s Relating to Free Repair or Replacements	1	2,601	0.0%	0.8%	0.8%	0.8%
% of FP17s Relating to Continuations	0	2,601	0.0%	1.0%	0.9%	0.9%
% of Patients satisfied with the dentistry they have received	2	3	N/A	93.0%	92.7%	92.5%
% of Patients satisfied with the time they had to wait for an appointment	3	3	N/A	90.8%	87.4%	87.0%

^{*} This is based on patients treated on this contract for their most recent course of treatment.



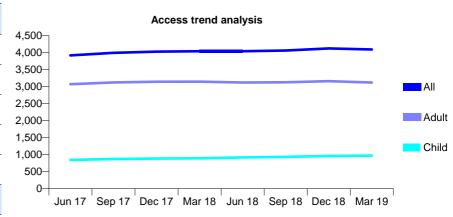
Q53 - Vital Signs At a Glance Contract Report for 167444/0001 - Year end March 2019

Name or company name	Eachway Dental Practice
Contract type name	GDS Contract
Purpose of contract	General
Contract start date	01/04/2012
Contract end date	

18/19 Contracted general activity (UDA)	9,534
Carry forward general activity (UDA)	0
18/19 Contracted orthodontic activity (UOA)	0
Carry forward orthodontic activity (UOA)	0
Baseline contract value	£223,105.17

ACCESS*

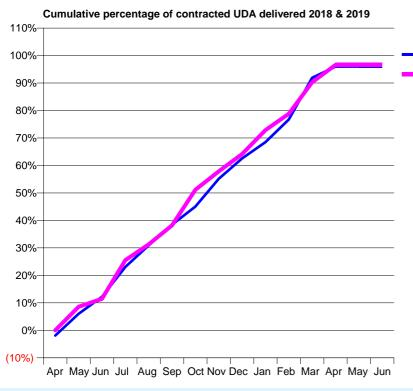
Patients seen in 24 months	Total	Change since previous quarter
Quarter ending March 2018	4,043	
Quarter ending June 2018	4,040	\rightarrow
Quarter ending September 2018	4,062	\rightarrow
Quarter ending December 2018	4,123	\rightarrow
Quarter ending March 2019	4,093	\rightarrow
Variance since March 2018	1.2%	\rightarrow



2018

2019

ACTIVITY



Month 2018 2019 April -184 0 May 572 819 June 1,163 1,092 July 2,196 2,435 August 2,948 2,984 September 3,664 3,642 October 4,293 4,875 November 5,257 5,517 December 5,963 6,116 January 6,527 6,947 February 7,315 7,516 March 8,760 8,605 April 9,149 9,207		Adjusted Scheduled Activ	ity (UDA)
May 572 819 June 1,163 1,092 July 2,196 2,435 August 2,948 2,984 September 3,664 3,642 October 4,293 4,875 November 5,257 5,517 December 5,963 6,116 January 6,527 6,947 February 7,315 7,516 March 8,760 8,605	Month	2018	2019
June 1,163 1,092 July 2,196 2,435 August 2,948 2,984 September 3,664 3,642 October 4,293 4,875 November 5,257 5,517 December 5,963 6,116 January 6,527 6,947 February 7,315 7,516 March 8,760 8,605	April	-184	0
July 2,196 2,435 August 2,948 2,984 September 3,664 3,642 October 4,293 4,875 November 5,257 5,517 December 5,963 6,116 January 6,527 6,947 February 7,315 7,516 March 8,760 8,605	May	572	819
August 2,948 2,984 September 3,664 3,642 October 4,293 4,875 November 5,257 5,517 December 5,963 6,116 January 6,527 6,947 February 7,315 7,516 March 8,760 8,605	June	1,163	1,092
September 3,664 3,642 October 4,293 4,875 November 5,257 5,517 December 5,963 6,116 January 6,527 6,947 February 7,315 7,516 March 8,760 8,605	July	2,196	2,435
October 4,293 4,875 November 5,257 5,517 December 5,963 6,116 January 6,527 6,947 February 7,315 7,516 March 8,760 8,605	August	2,948	2,984
November 5,257 5,517 December 5,963 6,116 January 6,527 6,947 February 7,315 7,516 March 8,760 8,605	September	3,664	3,642
December 5,963 6,116 January 6,527 6,947 February 7,315 7,516 March 8,760 8,605	October	4,293	4,875
January 6,527 6,947 February 7,315 7,516 March 8,760 8,605	November	5,257	5,517
February 7,315 7,516 March 8,760 8,605	December	5,963	6,116
March 8,760 8,605	January	6,527	6,947
	February	7,315	7,516
April 9,149 9,207	March	8,760	8,605
	April	9,149	9,207
May 9,151 9,207	May	9,151	9,207
June 9,151 9,209	June	9,151	9,209

	Quantity	Base Number	Contract	AT	Region	England
% of FP17s for the same patient ID Re-attending within 3 months - Children	37	1,293	2.9%	9.3%	11.5%	11.8%
% of FP17s for the same patient ID Re-attending within 3 months - Adults	359	4,206	8.5%	12.7%	15.2%	15.7%
% of FP17s for the same patient ID Re-attending between 3 & 9 months - Children	811	1,293	62.7%	59.5%	60.2%	58.9%
% of FP17s for the same patient ID Re-attending between 3 & 9 months - Adults	2,456	4,206	58.4%	50.0%	51.8%	50.8%
% of FP17s for Band 1 Urgent Courses	300	5,647	5.3%	7.1%	8.1%	9.1%
% of FP17s Relating to Free Repair or Replacements	27	5,647	0.5%	0.8%	0.8%	0.8%
% of FP17s Relating to Continuations	10	5,647	0.2%	1.0%	0.9%	0.9%
% of Patients satisfied with the dentistry they have received	1	1	N/A	93.0%	92.7%	92.5%
% of Patients satisfied with the time they had to wait for an appointment	1	1	N/A	90.8%	87.4%	87.0%

^{*} This is based on patients treated on this contract for their most recent course of treatment.

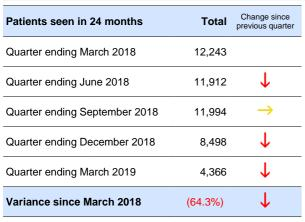


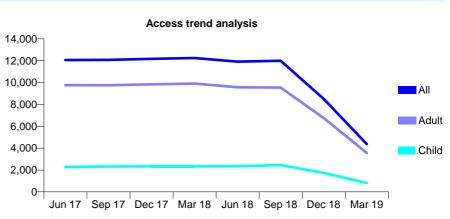
Q53 - Vital Signs At a Glance Contract Report for 167797/0002 - Year end March 2019

Name or company name	Grafton House Dental Practice
Contract type name	PDS Plus Contract
Purpose of contract	General
Contract start date	01/04/2011
Contract end date	30/09/2018

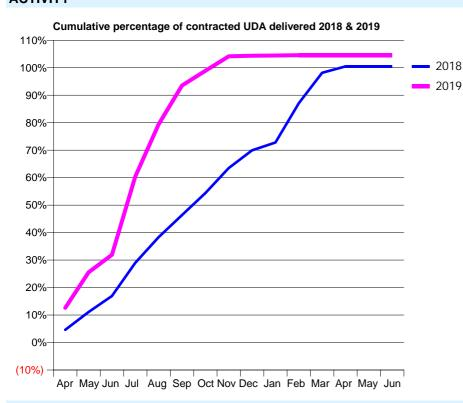
18/19 Contracted general activity (UDA)	16,042
Carry forward general activity (UDA)	-153
18/19 Contracted orthodontic activity (UOA)	0
Carry forward orthodontic activity (UOA)	0
Baseline contract value	£348,657.45

ACCESS*





ACTIVITY



	Adjusted Scheduled Acti	vity (UDA)
Month	2018	2019
April	1,480	2,028
May	3,562	4,102
June	5,439	5,127
July	9,307	9,696
August	12,312	12,749
September	14,881	15,002
October	17,450	15,862
November	20,369	16,707
December	22,444	16,741
January	23,351	16,754
February	27,941	16,772
March	31,489	16,774
April	32,237	16,774
May	32,237	16,774
June	32,237	16,774

QUALITY						
	Quantity	Base Number	Contract	AT	Region	England
% of FP17s for the same patient ID Re-attending within 3 months - Children	88	1,978	4.4%	9.3%	11.5%	11.8%
% of FP17s for the same patient ID Re-attending within 3 months - Adults	509	7,054	7.2%	12.7%	15.2%	15.7%
% of FP17s for the same patient ID Re-attending between 3 & 9 months - Children	1,219	1,978	61.6%	59.5%	60.2%	58.9%
% of FP17s for the same patient ID Re-attending between 3 & 9 months - Adults	4,679	7,054	66.3%	50.0%	51.8%	50.8%
% of FP17s for Band 1 Urgent Courses	315	8,694	3.6%	7.1%	8.1%	9.1%
% of FP17s Relating to Free Repair or Replacements	27	8,694	0.3%	0.8%	0.8%	0.8%
% of FP17s Relating to Continuations	51	8,694	0.6%	1.0%	0.9%	0.9%
% of Patients satisfied with the dentistry they have received	1	1	N/A	93.0%	92.7%	92.5%
% of Patients satisfied with the time they had to wait for an appointment	1	1	N/A	90.8%	87.4%	87.0%

^{*} This is based on patients treated on this contract for their most recent course of treatment.



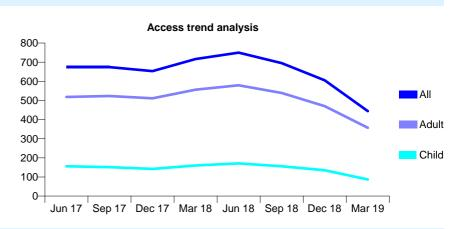
Q53 - Vital Signs At a Glance Contract Report for 169536/0001 - Year end March 2019

Mrs Tait and Mr Parsons
GDS Contract
General
01/11/2012
21/12/2018

18/19 Contracted general activity (UDA)	1,358
Carry forward general activity (UDA)	11
18/19 Contracted orthodontic activity (UOA)	0
Carry forward orthodontic activity (UOA)	0
Baseline contract value	£34,519.18

ACCESS*

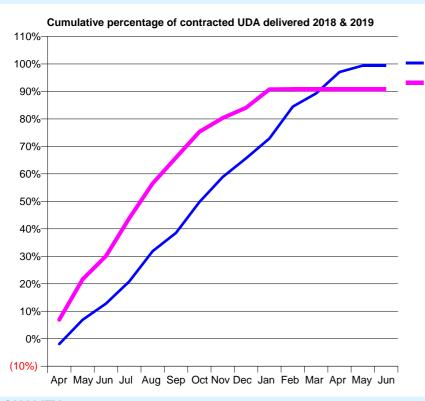
Patients seen in 24 months	Total	Change since previous quarter
Quarter ending March 2018	716	
Quarter ending June 2018	750	1
Quarter ending September 2018	695	$\overline{\downarrow}$
Quarter ending December 2018	605	\
Quarter ending March 2019	444	\
Variance since March 2018	(38.0%)	\



2018

2019

ACTIVITY



	Adjusted Scheduled Acti	vity (UDA)
Month	2018	2019
April	-37	94
May	130	294
June	240	409
July	392	596
August	599	768
September	724	895
October	934	1,022
November	1,106	1,091
December	1,233	1,142
January	1,369	1,233
February	1,586	1,234
March	1,676	1,234
April	1,823	1,234
May	1,867	1,234
June	1,867	1,234

	Quantity	Base Number	Contract	AT	Region	England
% of FP17s for the same patient ID Re-attending within 3 months - Children	5	182	2.7%	9.3%	11.5%	11.8%
% of FP17s for the same patient ID Re-attending within 3 months - Adults	52	616	8.4%	12.7%	15.2%	15.7%
% of FP17s for the same patient ID Re-attending between 3 & 9 months - Children	92	182	50.5%	59.5%	60.2%	58.9%
% of FP17s for the same patient ID Re-attending between 3 & 9 months - Adults	286	616	46.4%	50.0%	51.8%	50.8%
% of FP17s for Band 1 Urgent Courses	63	705	8.9%	7.1%	8.1%	9.1%
% of FP17s Relating to Free Repair or Replacements	8	705	1.1%	0.8%	0.8%	0.8%
% of FP17s Relating to Continuations	8	705	1.1%	1.0%	0.9%	0.9%
% of Patients satisfied with the dentistry they have received	0	0	N/A	93.0%	92.7%	92.5%
% of Patients satisfied with the time they had to wait for an appointment	0	0	N/A	90.8%	87.4%	87.0%

^{*} This is based on patients treated on this contract for their most recent course of treatment.

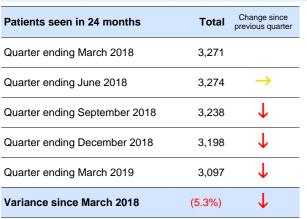


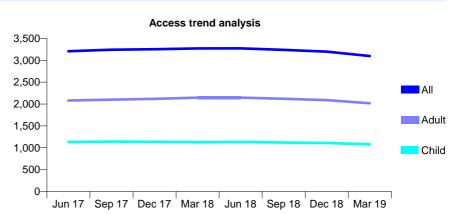
Q53 - Vital Signs At a Glance Contract Report for 169994/0002 - Year end March 2019

Name or company name	Abbotsbury Court Practice Limited
Contract type name	GDS Contract
Purpose of contract	General
Contract start date	02/09/2012
Contract end date	

18/19 Contracted general activity (UDA)	6,527
Carry forward general activity (UDA)	23
18/19 Contracted orthodontic activity (UOA)	0
Carry forward orthodontic activity (UOA)	0
Baseline contract value	£172,512.88

ACCESS*

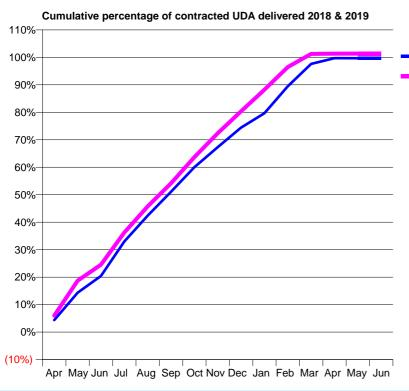




2018

2019

ACTIVITY



Adjusted Scheduled Activ	ity (UDA)
2018	2019
319	392
1,045	1,222
1,487	1,603
2,400	2,365
3,084	2,988
3,716	3,534
4,367	4,155
4,899	4,724
5,415	5,244
5,797	5,758
6,512	6,296
7,104	6,608
7,256	6,614
7,254	6,615
7,254	6,615
	2018 319 1,045 1,487 2,400 3,084 3,716 4,367 4,899 5,415 5,797 6,512 7,104 7,256 7,254

QUALITY

QO/LETT 1						
	Quantity	Base Number	Contract	AT	Region	England
% of FP17s for the same patient ID Re-attending within 3 months - Children	133	1,634	8.1%	9.3%	11.5%	11.8%
% of FP17s for the same patient ID Re-attending within 3 months - Adults	421	2,554	16.5%	12.7%	15.2%	15.7%
% of FP17s for the same patient ID Re-attending between 3 & 9 months - Children	957	1,634	58.6%	59.5%	60.2%	58.9%
% of FP17s for the same patient ID Re-attending between 3 & 9 months - Adults	1,149	2,554	45.0%	50.0%	51.8%	50.8%
% of FP17s for Band 1 Urgent Courses	289	4,102	7.0%	7.1%	8.1%	9.1%
% of FP17s Relating to Free Repair or Replacements	51	4,102	1.2%	0.8%	0.8%	0.8%
% of FP17s Relating to Continuations	27	4,102	0.7%	1.0%	0.9%	0.9%
% of Patients satisfied with the dentistry they have received	0	0	N/A	93.0%	92.7%	92.5%
% of Patients satisfied with the time they had to wait for an appointment	0	0	N/A	90.8%	87.4%	87.0%

^{*} This is based on patients treated on this contract for their most recent course of treatment.

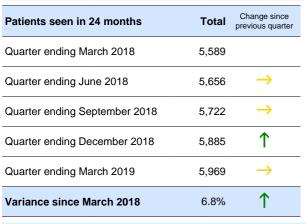


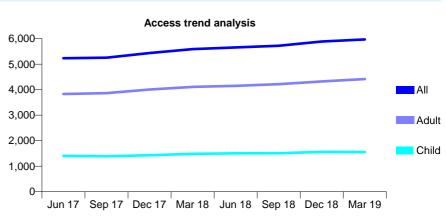
Q53 - Vital Signs At a Glance Contract Report for 174009/0001 - Year end March 2019

Name or company name	Droitwich Spa Dental Practice
Contract type name	GDS Contract
Purpose of contract	General
Contract start date	01/03/2012
Contract end date	

18/19 Contracted general activity (UDA)	17,772
Carry forward general activity (UDA)	6
18/19 Contracted orthodontic activity (UOA)	0
Carry forward orthodontic activity (UOA)	0
Baseline contract value	£509,906.67

ACCESS*

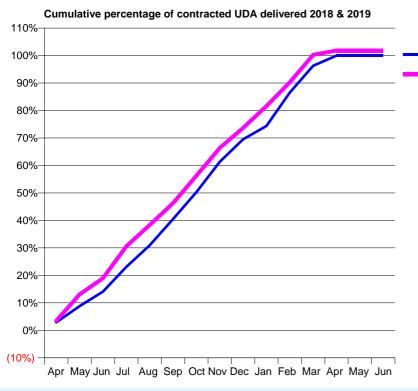




2018

2019

ACTIVITY



Adjusted Scheduled Activity (UDA				
Month	2018	2019		
April	516	618		
May	1,567	2,323		
June	2,505	3,371		
July	4,102	5,431		
August	5,500	6,817		
September	7,191	8,224		
October	8,934	10,000		
November	10,897	11,795		
December	12,356	13,088		
January	13,218	14,502		
February	15,375	16,043		
March	17,107	17,811		
April	17,765	18,094		
May	17,766	18,094		
June	17,766	18,094		

	Quantity	Base Number	Contract	AT	Region	England
% of FP17s for the same patient ID Re-attending within 3 months - Children	144	2,356	6.1%	9.3%	11.5%	11.8%
% of FP17s for the same patient ID Re-attending within 3 months - Adults	951	6,607	14.4%	12.7%	15.2%	15.7%
% of FP17s for the same patient ID Re-attending between 3 & 9 months - Children	1,445	2,356	61.3%	59.5%	60.2%	58.9%
% of FP17s for the same patient ID Re-attending between 3 & 9 months - Adults	3,826	6,607	57.9%	50.0%	51.8%	50.8%
% of FP17s for Band 1 Urgent Courses	602	7,898	7.6%	7.1%	8.1%	9.1%
% of FP17s Relating to Free Repair or Replacements	87	7,898	1.1%	0.8%	0.8%	0.8%
% of FP17s Relating to Continuations	92	7,898	1.2%	1.0%	0.9%	0.9%
% of Patients satisfied with the dentistry they have received	4	4	N/A	93.0%	92.7%	92.5%
% of Patients satisfied with the time they had to wait for an appointment	3	4	N/A	90.8%	87.4%	87.0%

^{*} This is based on patients treated on this contract for their most recent course of treatment.

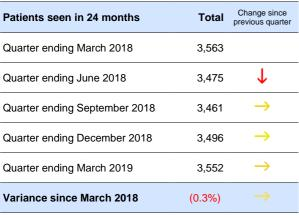


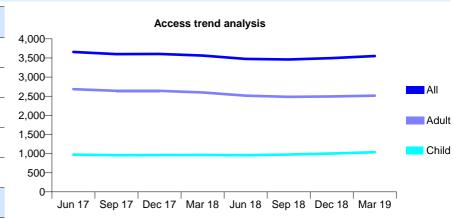
Q53 - Vital Signs At a Glance Contract Report for 174203/0001 - Year end March 2019

Name or company name	Brighton Villa Dental Practice
Contract type name	GDS Contract
Purpose of contract	General
Contract start date	01/04/2006
Contract and date	

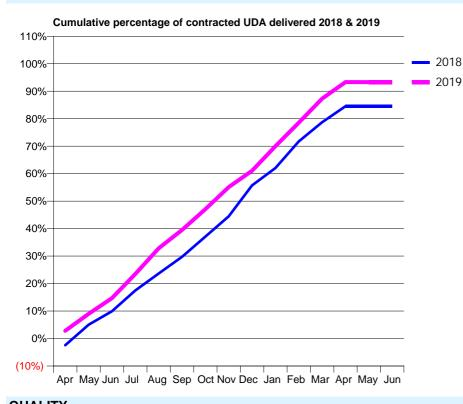
18/19 Contracted general activity (UDA)	10,754
Carry forward general activity (UDA)	500
18/19 Contracted orthodontic activity (UOA)	0
Carry forward orthodontic activity (UOA)	0
Baseline contract value	£268,945.53

ACCESS*





ACTIVITY



	Adjusted Scheduled Activity (UDA)				
Month	2018	2019			
April	-290	305			
May	593	966			
June	1,164	1,580			
July	2,054	2,527			
August	2,781	3,532			
September	3,494	4,251			
October	4,361	5,061			
November	5,229	5,928			
December	6,551	6,566			
January	7,292	7,527			
February	8,433	8,448			
March	9,250	9,389			
April	9,936	10,034			
May	9,936	10,033			
June	9,936	10,033			

QUALITY						
	Quantity	Base Number	Contract	AT	Region	England
% of FP17s for the same patient ID Re-attending within 3 months - Children	180	1,838	9.8%	9.3%	11.5%	11.8%
% of FP17s for the same patient ID Re-attending within 3 months - Adults	616	3,909	15.8%	12.7%	15.2%	15.7%
% of FP17s for the same patient ID Re-attending between 3 & 9 months - Children	1,221	1,838	66.4%	59.5%	60.2%	58.9%
% of FP17s for the same patient ID Re-attending between 3 & 9 months - Adults	2,459	3,909	62.9%	50.0%	51.8%	50.8%
% of FP17s for Band 1 Urgent Courses	442	5,695	7.8%	7.1%	8.1%	9.1%
% of FP17s Relating to Free Repair or Replacements	49	5,695	0.9%	0.8%	0.8%	0.8%
% of FP17s Relating to Continuations	124	5,695	2.2%	1.0%	0.9%	0.9%
% of Patients satisfied with the dentistry they have received	1	1	N/A	93.0%	92.7%	92.5%
% of Patients satisfied with the time they had to wait for an appointment	0	1	N/A	90.8%	87.4%	87.0%

^{*} This is based on patients treated on this contract for their most recent course of treatment.



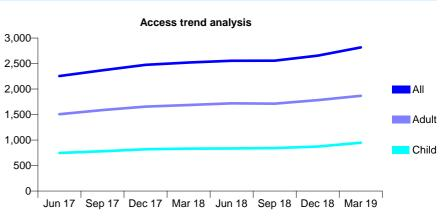
Q53 - Vital Signs At a Glance Contract Report for 175668/0001 - Year end March 2019

Name or company name	Mr J Arhi
Contract type name	GDS Contract
Purpose of contract	General
Contract start date	01/11/2015
Contract end date	

18/19 Contracted general activity (UDA)	7,993
Carry forward general activity (UDA)	99
18/19 Contracted orthodontic activity (UOA)	0
Carry forward orthodontic activity (UOA)	0
Baseline contract value	£202,216.68

ACCESS*

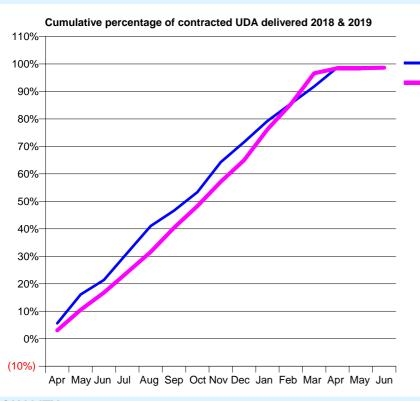




2018

2019

ACTIVITY



Adjusted Scheduled Activity (UDA)				
Month	2018	2019		
April	449	243		
May	1,287	839		
June	1,710	1,342		
July	2,497	1,931		
August	3,279	2,525		
September	3,726	3,229		
October	4,262	3,858		
November	5,135	4,568		
December	5,720	5,191		
January	6,333	6,087		
February	6,835	6,822		
March	7,337	7,718		
April	7,892	7,868		
May	7,891	7,868		
June	7,894	7,883		

QUALITY

	Quantity	Base Number	Contract	AT	Region	England
% of FP17s for the same patient ID Re-attending within 3 months - Children	94	1,461	6.4%	9.3%	11.5%	11.8%
% of FP17s for the same patient ID Re-attending within 3 months - Adults	237	2,427	9.8%	12.7%	15.2%	15.7%
% of FP17s for the same patient ID Re-attending between 3 & 9 months - Children	891	1,461	61.0%	59.5%	60.2%	58.9%
% of FP17s for the same patient ID Re-attending between 3 & 9 months - Adults	1,441	2,427	59.4%	50.0%	51.8%	50.8%
% of FP17s for Band 1 Urgent Courses	165	3,772	4.4%	7.1%	8.1%	9.1%
% of FP17s Relating to Free Repair or Replacements	41	3,772	1.1%	0.8%	0.8%	0.8%
% of FP17s Relating to Continuations	4	3,772	0.1%	1.0%	0.9%	0.9%
% of Patients satisfied with the dentistry they have received	4	6	N/A	93.0%	92.7%	92.5%
% of Patients satisfied with the time they had to wait for an appointment	4	6	N/A	90.8%	87.4%	87.0%

^{*} This is based on patients treated on this contract for their most recent course of treatment.



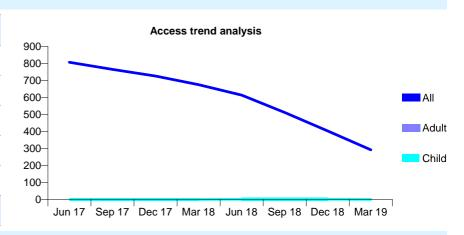
Q53 - Vital Signs At a Glance Contract Report for 175951/0001 - Year end March 2019

Name or company name	Gentle Dental Care (WORCESTER)LTD. C
Contract type name	PDS Plus Contract
Purpose of contract	General
Contract start date	01/04/2012
Contract end date	30/06/2018

18/19 Contracted general activity (UDA)	1,500
Carry forward general activity (UDA)	0
18/19 Contracted orthodontic activity (UOA)	0
Carry forward orthodontic activity (UOA)	0
Baseline contract value	£23,849.80

ACCESS*

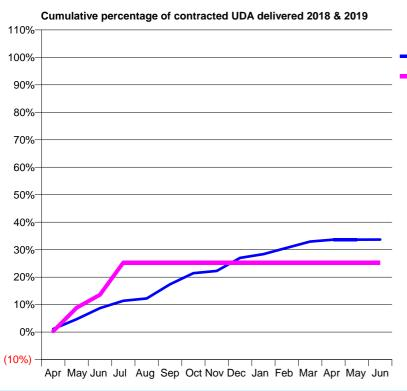
Patients seen in 24 months	Total	Change since previous quarter
Quarter ending March 2018	675	
Quarter ending June 2018	614	1
Quarter ending September 2018	512	1
Quarter ending December 2018	403	1
Quarter ending March 2019	292	1
Variance since March 2018	(56.7%)	1



2018

2019

ACTIVITY



	Adjusted Scheduled Activit	ty (UDA)
Month	2018	2019
April	69	5
May	283	133
June	524	204
July	685	380
August	735	380
September	1,045	380
October	1,286	380
November	1,336	380
December	1,621	380
January	1,702	380
February	1,841	380
March	1,976	380
April	2,018	380
May	2,019	380
June	2,020	380

QUALITY

	Quantity	Base Number	Contract	AT	Region	England
% of FP17s for the same patient ID Re-attending within 3 months - Children	0	1	0.0%	9.3%	11.5%	11.8%
% of FP17s for the same patient ID Re-attending within 3 months - Adults	5	95	5.3%	12.7%	15.2%	15.7%
% of FP17s for the same patient ID Re-attending between 3 & 9 months - Children	0	1	0.0%	59.5%	60.2%	58.9%
% of FP17s for the same patient ID Re-attending between 3 & 9 months - Adults	10	95	10.5%	50.0%	51.8%	50.8%
% of FP17s for Band 1 Urgent Courses	0	77	0.0%	7.1%	8.1%	9.1%
% of FP17s Relating to Free Repair or Replacements	0	77	0.0%	0.8%	0.8%	0.8%
% of FP17s Relating to Continuations	1	77	1.3%	1.0%	0.9%	0.9%
% of Patients satisfied with the dentistry they have received	0	0	N/A	93.0%	92.7%	92.5%
% of Patients satisfied with the time they had to wait for an appointment	0	0	N/A	90.8%	87.4%	87.0%

^{*} This is based on patients treated on this contract for their most recent course of treatment.

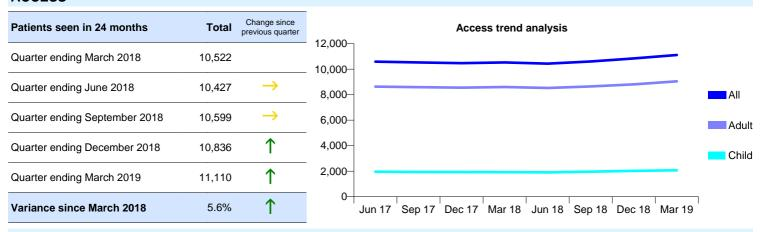


Q53 - Vital Signs At a Glance Contract Report for 176370/0001 - Year end March 2019

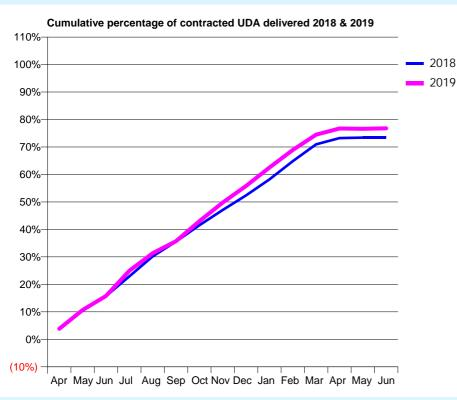
Name or company name	Kyrle Street Dental Practice
Contract type name	Pilot Contract
Purpose of contract	General
Contract start date	01/04/2006
Contract end date	

18/19 Contracted general activity (UDA)	29,000
	25,000
Carry forward general activity (UDA)	0
18/19 Contracted orthodontic activity (UOA)	0
Carry forward orthodontic activity (UOA)	0
Baseline contract value	£771,920.64

ACCESS*



ACTIVITY



	Adjusted Scheduled Act	ivity (UDA)
Month	2018	2019
April	1,053	1,113
May	3,045	3,094
June	4,557	4,575
July	6,644	7,229
August	8,760	9,098
September	10,313	10,353
October	12,035	12,468
November	13,655	14,434
December	15,189	16,183
January	16,879	18,128
February	18,797	19,988
March	20,584	21,600
April	21,233	22,247
May	21,284	22,216
June	21,285	22,262

	Quantity	Base Number	Contract	AT	Region	England
% of FP17s for the same patient ID Re-attending within 3 months - Children	102	2,470	4.1%	9.3%	11.5%	11.8%
% of FP17s for the same patient ID Re-attending within 3 months - Adults	1,270	9,960	12.8%	12.7%	15.2%	15.7%
% of FP17s for the same patient ID Re-attending between 3 & 9 months - Children	875	2,470	35.4%	59.5%	60.2%	58.9%
% of FP17s for the same patient ID Re-attending between 3 & 9 months - Adults	2,673	9,960	26.8%	50.0%	51.8%	50.8%
% of FP17s for Band 1 Urgent Courses	1,394	11,978	11.6%	7.1%	8.1%	9.1%
% of FP17s Relating to Free Repair or Replacements	68	11,978	0.6%	0.8%	0.8%	0.8%
% of FP17s Relating to Continuations	12	11,978	0.1%	1.0%	0.9%	0.9%
% of Patients satisfied with the dentistry they have received	4	4	N/A	93.0%	92.7%	92.5%
% of Patients satisfied with the time they had to wait for an appointment	4	4	N/A	90.8%	87.4%	87.0%

^{*} This is based on patients treated on this contract for their most recent course of treatment.

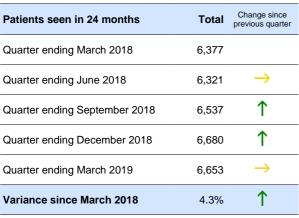


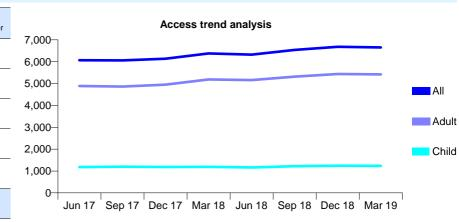
Q53 - Vital Signs At a Glance Contract Report for 176834/0001 - Year end March 2019

Name or company name	Bewdley Dental Partnership
Contract type name	GDS Contract
Purpose of contract	General
Contract start date	01/02/2009
Contract end date	

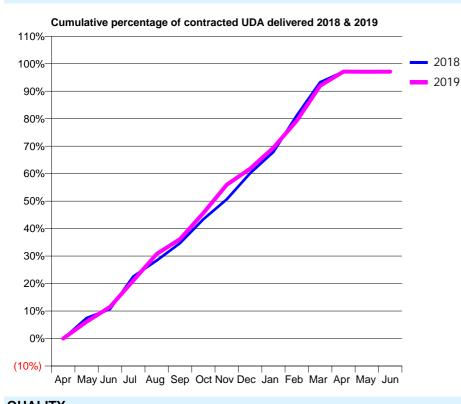
18/19 Contracted general activity (UDA)	20,370
Carry forward general activity (UDA)	585
18/19 Contracted orthodontic activity (UOA)	0
Carry forward orthodontic activity (UOA)	0
Baseline contract value	£680,737.57

ACCESS*





ACTIVITY



	Adjusted Scheduled Acti	vity (UDA)
Month	2018	2019
April	-16	3
May	1,526	1,248
June	2,179	2,336
July	4,600	4,300
August	5,779	6,266
September	7,071	7,375
October	8,840	9,308
November	10,321	11,402
December	12,245	12,581
January	13,833	14,145
February	16,544	16,151
March	18,998	18,738
April	19,782	19,786
May	19,776	19,778
June	19,785	19,780

QUALITY						
	Quantity	Base Number	Contract	AT	Region	England
% of FP17s for the same patient ID Re-attending within 3 months - Children	75	1,819	4.1%	9.3%	11.5%	11.8%
% of FP17s for the same patient ID Re-attending within 3 months - Adults	636	6,840	9.3%	12.7%	15.2%	15.7%
% of FP17s for the same patient ID Re-attending between 3 & 9 months - Children	1,191	1,819	65.5%	59.5%	60.2%	58.9%
% of FP17s for the same patient ID Re-attending between 3 & 9 months - Adults	3,580	6,840	52.3%	50.0%	51.8%	50.8%
% of FP17s for Band 1 Urgent Courses	188	8,717	2.2%	7.1%	8.1%	9.1%
% of FP17s Relating to Free Repair or Replacements	132	8,717	1.5%	0.8%	0.8%	0.8%
% of FP17s Relating to Continuations	68	8,717	0.8%	1.0%	0.9%	0.9%
% of Patients satisfied with the dentistry they have received	5	6	N/A	93.0%	92.7%	92.5%
% of Patients satisfied with the time they had to wait for an appointment	4	6	N/A	90.8%	87.4%	87.0%

^{*} This is based on patients treated on this contract for their most recent course of treatment.

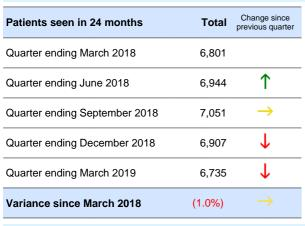


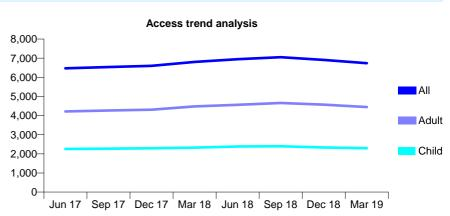
Q53 - Vital Signs At a Glance Contract Report for 177040/0001 - Year end March 2019

Name or company name	Mr S B Ahmed Mulgund and Mrs S S Mulgu
Contract type name	GDS Contract
Purpose of contract	General
Contract start date	01/12/2014
Contract end date	

18/19 Contracted general activity (UDA)	14,774
Carry forward general activity (UDA)	176
18/19 Contracted orthodontic activity (UOA)	0
Carry forward orthodontic activity (UOA)	0
Baseline contract value	£394,606.03

ACCESS*

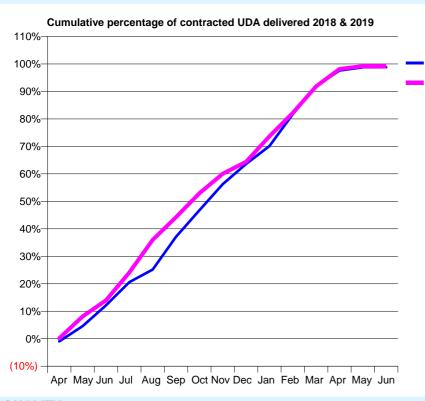




2018

2019

ACTIVITY



	Adjusted Scheduled Activ	vity (UDA)
Month	2018	2019
April	-146	22
May	680	1,200
June	1,796	2,062
July	3,041	3,562
August	3,720	5,316
September	5,478	6,534
October	6,905	7,822
November	8,312	8,870
December	9,395	9,509
January	10,360	10,883
February	12,076	12,146
March	13,572	13,567
April	14,419	14,501
May	14,594	14,659
June	14,597	14,659
	· · · · · · · · · · · · · · · · · · ·	

QUALITY

	Quantity	Base Number	Contract	AT	Region	England
% of FP17s for the same patient ID Re-attending within 3 months - Children	128	2,764	4.6%	9.3%	11.5%	11.8%
% of FP17s for the same patient ID Re-attending within 3 months - Adults	371	4,426	8.4%	12.7%	15.2%	15.7%
% of FP17s for the same patient ID Re-attending between 3 & 9 months - Children	1,560	2,764	56.4%	59.5%	60.2%	58.9%
% of FP17s for the same patient ID Re-attending between 3 & 9 months - Adults	1,967	4,426	44.4%	50.0%	51.8%	50.8%
% of FP17s for Band 1 Urgent Courses	26	6,418	0.4%	7.1%	8.1%	9.1%
% of FP17s Relating to Free Repair or Replacements	7	6,418	0.1%	0.8%	0.8%	0.8%
% of FP17s Relating to Continuations	5	6,418	0.1%	1.0%	0.9%	0.9%
% of Patients satisfied with the dentistry they have received	3	3	N/A	93.0%	92.7%	92.5%
% of Patients satisfied with the time they had to wait for an appointment	2	3	N/A	90.8%	87.4%	87.0%

^{*} This is based on patients treated on this contract for their most recent course of treatment.

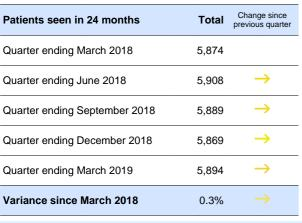


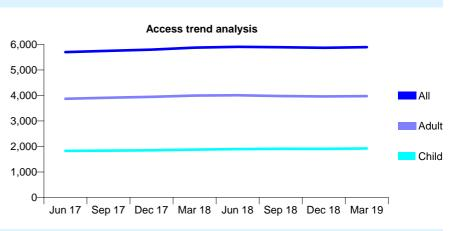
Q53 - Vital Signs At a Glance Contract Report for 179531/0001 - Year end March 2019

Name or company name	Mr & Mrs Parvis
Contract type name	GDS Contract
Purpose of contract	General and Orthodontic
Contract start date	01/07/2013
Contract end date	

18/19 Contracted general activity (UDA)	14,510
Carry forward general activity (UDA)	-1
18/19 Contracted orthodontic activity (UOA)	106
Carry forward orthodontic activity (UOA)	-1
Baseline contract value	£371,912.24

ACCESS*

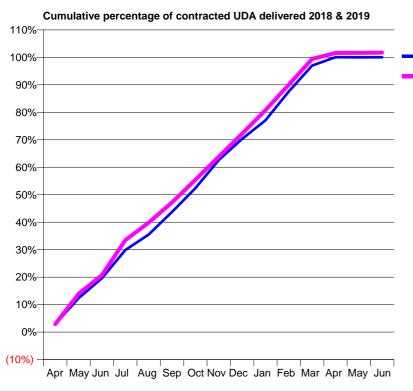




2018

2019

ACTIVITY



	Adjusted Scheduled Activ	ity (UDA)
Month	2018	2019
April	421	421
May	1,795	2,026
June	2,848	3,011
July	4,332	4,859
August	5,155	5,783
September	6,347	6,848
October	7,601	8,043
November	9,088	9,265
December	10,200	10,479
January	11,187	11,719
February	12,710	13,068
March	14,073	14,424
April	14,516	14,741
May	14,508	14,746
June	14,511	14,760

QO/LETT 1						
	Quantity	Base Number	Contract	AT	Region	England
% of FP17s for the same patient ID Re-attending within 3 months - Children	254	3,074	8.3%	9.3%	11.5%	11.8%
% of FP17s for the same patient ID Re-attending within 3 months - Adults	709	5,082	14.0%	12.7%	15.2%	15.7%
% of FP17s for the same patient ID Re-attending between 3 & 9 months - Children	1,935	3,074	62.9%	59.5%	60.2%	58.9%
% of FP17s for the same patient ID Re-attending between 3 & 9 months - Adults	2,759	5,082	54.3%	50.0%	51.8%	50.8%
% of FP17s for Band 1 Urgent Courses	260	8,036	3.2%	7.1%	8.1%	9.1%
% of FP17s Relating to Free Repair or Replacements	27	8,036	0.3%	0.8%	0.8%	0.8%
% of FP17s Relating to Continuations	10	8,036	0.1%	1.0%	0.9%	0.9%
% of Patients satisfied with the dentistry they have received	0	2	N/A	93.0%	92.7%	92.5%
% of Patients satisfied with the time they had to wait for an appointment	1	2	N/A	90.8%	87.4%	87.0%

^{*} This is based on patients treated on this contract for their most recent course of treatment.

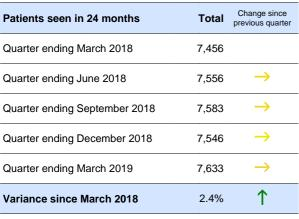


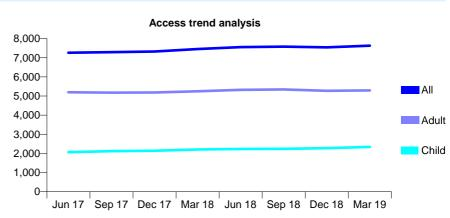
Q53 - Vital Signs At a Glance Contract Report for 179531/0002 - Year end March 2019

Name or company name	Mr & Mrs Parvis
Contract type name	GDS Contract
Purpose of contract	General and Orthodontic
Contract start date	01/07/2013
Contract end date	

18/19 Contracted general activity (UDA)	16,334
Carry forward general activity (UDA)	-35
18/19 Contracted orthodontic activity (UOA)	264
Carry forward orthodontic activity (UOA)	7
Baseline contract value	£440,477.36

ACCESS*

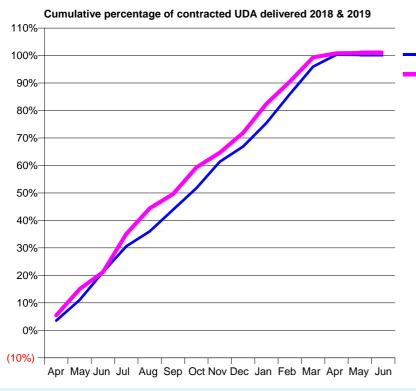




2018

2019

ACTIVITY



	Adjusted Scheduled Acti	ivity (UDA)
Month	2018	2019
April	582	894
May	1,807	2,453
June	3,464	3,464
July	4,995	5,733
August	5,882	7,252
September	7,164	8,099
October	8,449	9,681
November	10,022	10,559
December	10,925	11,740
January	12,325	13,464
February	14,036	14,782
March	15,677	16,223
April	16,386	16,471
May	16,372	16,484
June	16,369	16,482

	Quantity	Base Number	Contract	AT	Region	England
% of FP17s for the same patient ID Re-attending within 3 months - Children	249	3,588	6.9%	9.3%	11.5%	11.8%
% of FP17s for the same patient ID Re-attending within 3 months - Adults	947	6,909	13.7%	12.7%	15.2%	15.7%
% of FP17s for the same patient ID Re-attending between 3 & 9 months - Children	2,302	3,588	64.2%	59.5%	60.2%	58.9%
% of FP17s for the same patient ID Re-attending between 3 & 9 months - Adults	3,706	6,909	53.6%	50.0%	51.8%	50.8%
% of FP17s for Band 1 Urgent Courses	419	9,518	4.4%	7.1%	8.1%	9.1%
% of FP17s Relating to Free Repair or Replacements	39	9,518	0.4%	0.8%	0.8%	0.8%
% of FP17s Relating to Continuations	9	9,518	0.1%	1.0%	0.9%	0.9%
% of Patients satisfied with the dentistry they have received	6	7	N/A	93.0%	92.7%	92.5%
% of Patients satisfied with the time they had to wait for an appointment	6	7	N/A	90.8%	87.4%	87.0%

^{*} This is based on patients treated on this contract for their most recent course of treatment.

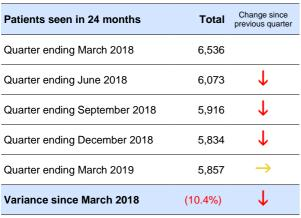


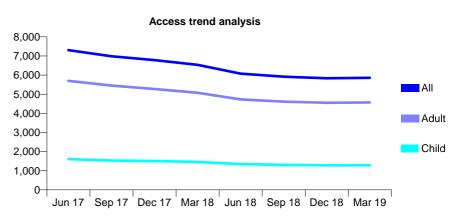
Q53 - Vital Signs At a Glance Contract Report for 180122/0002 - Year end March 2019

Name or company name	IDH Limited
Contract type name	GDS Contract
Purpose of contract	General
Contract start date	01/09/2008
Contract and date	

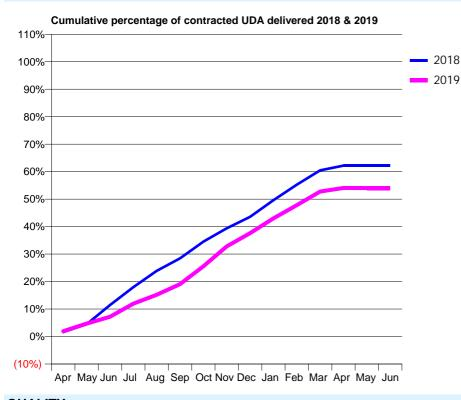
18/19 Contracted general activity (UDA)	24,615
Carry forward general activity (UDA)	0
18/19 Contracted orthodontic activity (UOA)	0
Carry forward orthodontic activity (UOA)	0
Baseline contract value	£734,846.25

ACCESS*





ACTIVITY



Adjusted Scheduled Act	ivity (UDA)
2018	2019
398	474
1,103	1,164
2,819	1,767
4,423	2,940
5,880	3,742
7,000	4,693
8,495	6,293
9,698	8,071
10,718	9,259
12,210	10,579
13,602	11,768
14,881	12,983
15,305	13,313
15,305	13,301
15,305	13,301
	2018 398 1,103 2,819 4,423 5,880 7,000 8,495 9,698 10,718 12,210 13,602 14,881 15,305 15,305

QUALITY						
	Quantity	Base Number	Contract	AT	Region	England
% of FP17s for the same patient ID Re-attending within 3 months - Children	90	1,699	5.3%	9.3%	11.5%	11.8%
% of FP17s for the same patient ID Re-attending within 3 months - Adults	545	5,783	9.4%	12.7%	15.2%	15.7%
% of FP17s for the same patient ID Re-attending between 3 & 9 months - Children	751	1,699	44.2%	59.5%	60.2%	58.9%
% of FP17s for the same patient ID Re-attending between 3 & 9 months - Adults		5,783	42.8%	50.0%	51.8%	50.8%
% of FP17s for Band 1 Urgent Courses		7,438	8.1%	7.1%	8.1%	9.1%
% of FP17s Relating to Free Repair or Replacements		7,438	0.8%	0.8%	0.8%	0.8%
% of FP17s Relating to Continuations	53	7,438	0.7%	1.0%	0.9%	0.9%
% of Patients satisfied with the dentistry they have received	3	4	N/A	93.0%	92.7%	92.5%
% of Patients satisfied with the time they had to wait for an appointment	2	4	N/A	90.8%	87.4%	87.0%

^{*} This is based on patients treated on this contract for their most recent course of treatment.



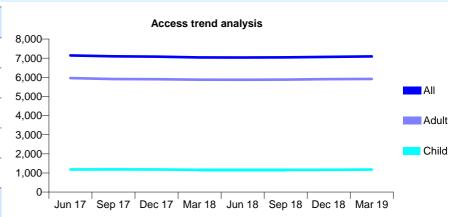
Q53 - Vital Signs At a Glance Contract Report for 180793/0001 - Year end March 2019

Name or company name	Coleshill Smile Care Limited
Contract type name	GDS Contract
Purpose of contract	General
Contract start date	01/04/2014
Contract end date	

18/19 Contracted general activity (UDA)	20,993
Carry forward general activity (UDA)	0
18/19 Contracted orthodontic activity (UOA)	0
Carry forward orthodontic activity (UOA)	0
Baseline contract value	£617,843.44

ACCESS*

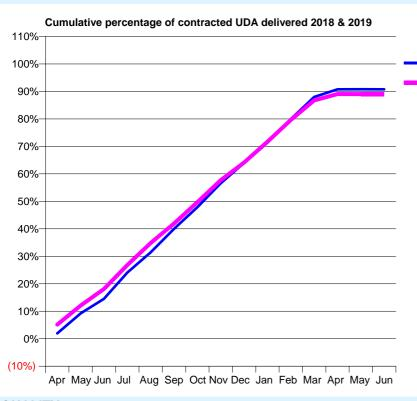




2018

2019

ACTIVITY



	Adjusted Scheduled Activity (UDA)				
Month	2018	2019			
April	408	1,083			
May	1,940	2,533			
June	3,049	3,802			
July	5,056	5,627			
August	6,598	7,315			
September	8,392	8,800			
October	10,046	10,435			
November	11,879	12,113			
December	13,427	13,462			
January	14,977	15,047			
February	16,778	16,712			
March	18,462	18,205			
April	19,056	18,694			
May	19,061	18,690			
June	19,055	18,681			

QUALITY

	Quantity	Base Number	Contract	AT	Region	England
% of FP17s for the same patient ID Re-attending within 3 months - Children	135	1,749	7.7%	9.3%	11.5%	11.8%
% of FP17s for the same patient ID Re-attending within 3 months - Adults	1,293	8,831	14.6%	12.7%	15.2%	15.7%
% of FP17s for the same patient ID Re-attending between 3 & 9 months - Children	1,060	1,749	60.6%	59.5%	60.2%	58.9%
% of FP17s for the same patient ID Re-attending between 3 & 9 months - Adults	5,198	8,831	58.9%	50.0%	51.8%	50.8%
% of FP17s for Band 1 Urgent Courses	1,081	10,502	10.3%	7.1%	8.1%	9.1%
% of FP17s Relating to Free Repair or Replacements	169	10,502	1.6%	0.8%	0.8%	0.8%
% of FP17s Relating to Continuations	89	10,502	0.8%	1.0%	0.9%	0.9%
% of Patients satisfied with the dentistry they have received	4	4	N/A	93.0%	92.7%	92.5%
% of Patients satisfied with the time they had to wait for an appointment	3	4	N/A	90.8%	87.4%	87.0%

^{*} This is based on patients treated on this contract for their most recent course of treatment.

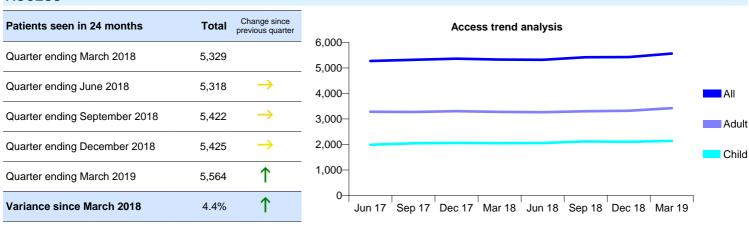


Q53 - Vital Signs At a Glance Contract Report for 181307/0001 - Year end March 2019

Name or company name	Willenhall Dental Care
Contract type name	GDS Contract
Purpose of contract	General
Contract start date	01/09/2011
Contract end date	

18/19 Contracted general activity (UDA)	12,679
Carry forward general activity (UDA)	-55
18/19 Contracted orthodontic activity (UOA)	0
Carry forward orthodontic activity (UOA)	0
Baseline contract value	£325,951.69

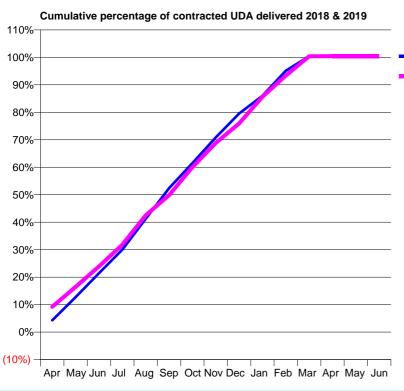
ACCESS*



2018

2019

ACTIVITY



Adjusted Scheduled Activity (U				
Month	2018	2019		
April	546	1,170		
May	1,618	2,087		
June	2,715	3,029		
July	3,805	4,037		
August	5,225	5,388		
September	6,637	6,313		
October	7,795	7,606		
November	8,984	8,726		
December	10,082	9,624		
January	10,904	10,856		
February	12,063	11,834		
March	12,730	12,725		
April	12,735	12,734		
May	12,735	12,734		
June	12,735	12,734		

COALIT						
	Quantity	Base Number	Contract	AT	Region	England
% of FP17s for the same patient ID Re-attending within 3 months - Children	19	2,873	0.7%	9.3%	11.5%	11.8%
% of FP17s for the same patient ID Re-attending within 3 months - Adults	49	4,007	1.2%	12.7%	15.2%	15.7%
% of FP17s for the same patient ID Re-attending between 3 & 9 months - Children	1,830	2,873	63.7%	59.5%	60.2%	58.9%
% of FP17s for the same patient ID Re-attending between 3 & 9 months - Adults	2,280	4,007	56.9%	50.0%	51.8%	50.8%
% of FP17s for Band 1 Urgent Courses	11	6,605	0.2%	7.1%	8.1%	9.1%
% of FP17s Relating to Free Repair or Replacements	1	6,605	0.0%	0.8%	0.8%	0.8%
% of FP17s Relating to Continuations	0	6,605	0.0%	1.0%	0.9%	0.9%
% of Patients satisfied with the dentistry they have received	2	3	N/A	93.0%	92.7%	92.5%
% of Patients satisfied with the time they had to wait for an appointment	3	3	N/A	90.8%	87.4%	87.0%

^{*} This is based on patients treated on this contract for their most recent course of treatment.



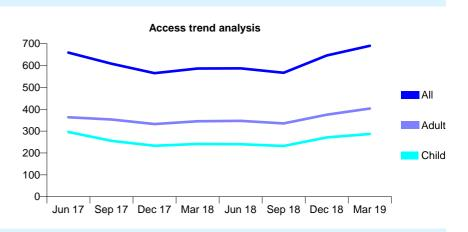
Q53 - Vital Signs At a Glance Contract Report for 182109/0001 - Year end March 2019

Name or company name	Evesham Place Limited
Contract type name	GDS Contract
Purpose of contract	General
Contract start date	01/04/2015
Contract end date	

18/19 Contracted general activity (UDA)	1,452		
Carry forward general activity (UDA)	-1		
18/19 Contracted orthodontic activity (UOA)	0		
Carry forward orthodontic activity (UOA)	0		
Baseline contract value	£36,424.51		

ACCESS*

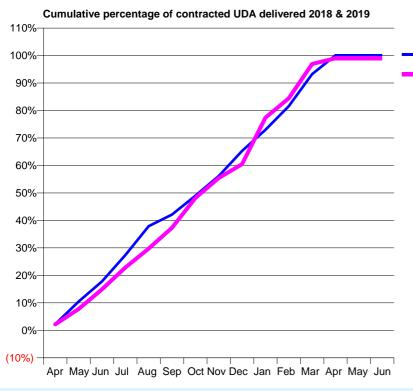
Patients seen in 24 months	Total	Change since previous quarter
Quarter ending March 2018	586	
Quarter ending June 2018	587	\rightarrow
Quarter ending September 2018	567	1
Quarter ending December 2018	646	1
Quarter ending March 2019	690	1
Variance since March 2018	17.7%	1



2018

2019

ACTIVITY



Adjusted Scheduled Activity (UDA)					
Month	2018	2019			
April	33	32			
May	152	113			
June	258	216			
July	397	332			
August	551	432			
September	612	542			
October	711	699			
November	816	805			
December	948	878			
January	1,059	1,124			
February	1,184	1,226			
March	1,354	1,407			
April	1,453	1,438			
May	1,453	1,438			
June	1,453	1,438			

	Quantity	Base Number	Contract	AT	Region	England
% of FP17s for the same patient ID Re-attending within 3 months - Children		471	4.5%	9.3%	11.5%	11.8%
% of FP17s for the same patient ID Re-attending within 3 months - Adults	37	519	7.1%	12.7%	15.2%	15.7%
% of FP17s for the same patient ID Re-attending between 3 & 9 months - Children	254	471	53.9%	59.5%	60.2%	58.9%
% of FP17s for the same patient ID Re-attending between 3 & 9 months - Adults	161	519	31.0%	50.0%	51.8%	50.8%
% of FP17s for Band 1 Urgent Courses	93	954	9.7%	7.1%	8.1%	9.1%
% of FP17s Relating to Free Repair or Replacements	5	954	0.5%	0.8%	0.8%	0.8%
% of FP17s Relating to Continuations	6	954	0.6%	1.0%	0.9%	0.9%
% of Patients satisfied with the dentistry they have received	2	2	N/A	93.0%	92.7%	92.5%
% of Patients satisfied with the time they had to wait for an appointment	2	2	N/A	90.8%	87.4%	87.0%

^{*} This is based on patients treated on this contract for their most recent course of treatment.

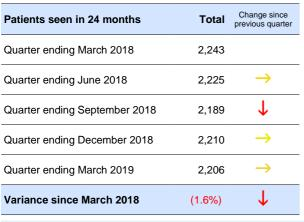


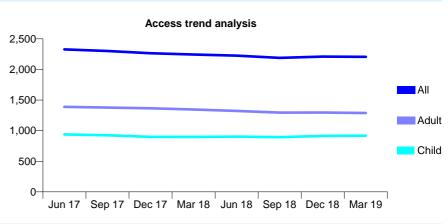
Q53 - Vital Signs At a Glance Contract Report for 187860/0001 - Year end March 2019

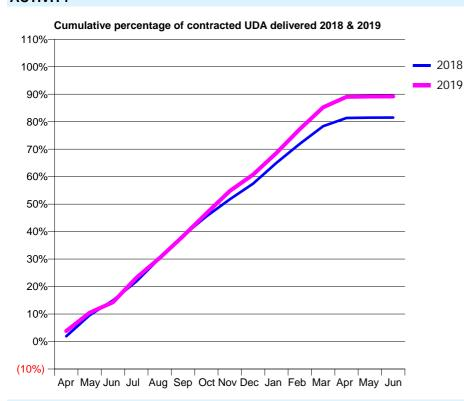
Name or company name	Collins House Dental Surgery
Contract type name	GDS Contract
Purpose of contract	General
Contract start date	01/04/2006
Contract end date	

18/19 Contracted general activity (UDA)	7,000
Carry forward general activity (UDA)	0
18/19 Contracted orthodontic activity (UOA)	0
Carry forward orthodontic activity (UOA)	0
Baseline contract value	£212,707.74

ACCESS*







Adjusted Scheduled Activ	rity (UDA)
2018	2019
133	269
670	734
1,048	999
1,529	1,623
2,122	2,130
2,694	2,681
3,188	3,266
3,622	3,833
4,022	4,251
4,551	4,804
5,036	5,411
5,483	5,967
5,695	6,233
5,703	6,242
5,706	6,243
	133 670 1,048 1,529 2,122 2,694 3,188 3,622 4,022 4,551 5,036 5,483 5,695 5,703

QUALITY						
	Quantity	Base Number	Contract	AT	Region	England
% of FP17s for the same patient ID Re-attending within 3 months - Children	83	1,664	5.0%	9.3%	11.5%	11.8%
% of FP17s for the same patient ID Re-attending within 3 months - Adults	228	2,163	10.5%	12.7%	15.2%	15.7%
% of FP17s for the same patient ID Re-attending between 3 & 9 months - Children	1,203	1,664	72.3%	59.5%	60.2%	58.9%
% of FP17s for the same patient ID Re-attending between 3 & 9 months - Adults	1,611	2,163	74.5%	50.0%	51.8%	50.8%
% of FP17s for Band 1 Urgent Courses	142	3,838	3.7%	7.1%	8.1%	9.1%
% of FP17s Relating to Free Repair or Replacements	1	3,838	0.0%	0.8%	0.8%	0.8%
% of FP17s Relating to Continuations	37	3,838	1.0%	1.0%	0.9%	0.9%
% of Patients satisfied with the dentistry they have received	1	1	N/A	93.0%	92.7%	92.5%
% of Patients satisfied with the time they had to wait for an appointment	0	1	N/A	90.8%	87.4%	87.0%

^{*} This is based on patients treated on this contract for their most recent course of treatment.



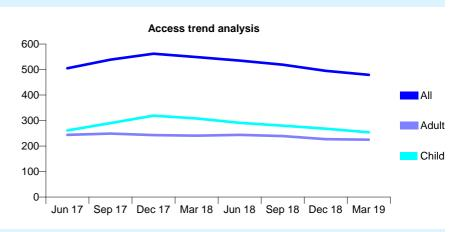
Q53 - Vital Signs At a Glance Contract Report for 189863/0001 - Year end March 2019

Name or company name	David Holloman Dentistry Ltd
Contract type name	GDS Contract
Purpose of contract	General
Contract start date	01/04/2012
Contract end date	

18/19 Contracted general activity (UDA)	1,678
Carry forward general activity (UDA)	-6
18/19 Contracted orthodontic activity (UOA)	0
Carry forward orthodontic activity (UOA)	0
Baseline contract value	£41,977.29

ACCESS*

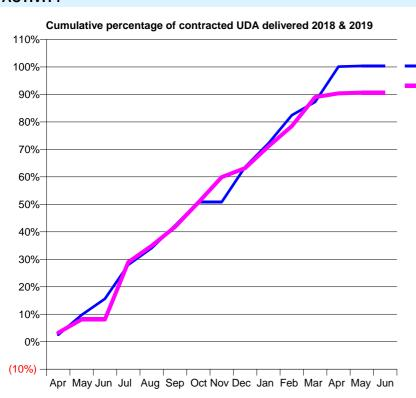
Patients seen in 24 months	Total	Change since previous quarter
Quarter ending March 2018	549	
Quarter ending June 2018	535	1
Quarter ending September 2018	519	1
Quarter ending December 2018	495	1
Quarter ending March 2019	479	1
Variance since March 2018	(12.8%)	Ţ



2018

2019

ACTIVITY



Adjusted Scheduled Activ	ity (UDA)
2018	2019
42	55
164	136
262	136
470	486
572	586
709	701
853	850
853	1,005
1,067	1,060
1,211	1,193
1,383	1,317
1,464	1,494
1,680	1,517
1,684	1,521
1,684	1,521
	2018 42 164 262 470 572 709 853 853 1,067 1,211 1,383 1,464 1,680 1,684

	Quantity	Base Number	Contract	AT	Region	England
% of FP17s for the same patient ID Re-attending within 3 months - Children	85	530	16.0%	9.3%	11.5%	11.8%
% of FP17s for the same patient ID Re-attending within 3 months - Adults	79	384	20.6%	12.7%	15.2%	15.7%
% of FP17s for the same patient ID Re-attending between 3 & 9 months - Children	337	530	63.6%	59.5%	60.2%	58.9%
% of FP17s for the same patient ID Re-attending between 3 & 9 months - Adults	219	384	57.0%	50.0%	51.8%	50.8%
% of FP17s for Band 1 Urgent Courses	45	815	5.5%	7.1%	8.1%	9.1%
% of FP17s Relating to Free Repair or Replacements	0	815	0.0%	0.8%	0.8%	0.8%
% of FP17s Relating to Continuations	4	815	0.5%	1.0%	0.9%	0.9%
% of Patients satisfied with the dentistry they have received	0	0	N/A	93.0%	92.7%	92.5%
% of Patients satisfied with the time they had to wait for an appointment	0	0	N/A	90.8%	87.4%	87.0%

^{*} This is based on patients treated on this contract for their most recent course of treatment.

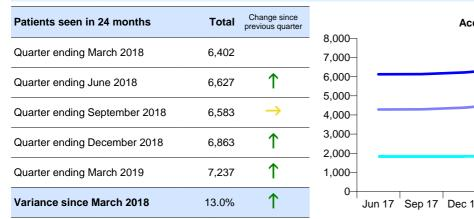


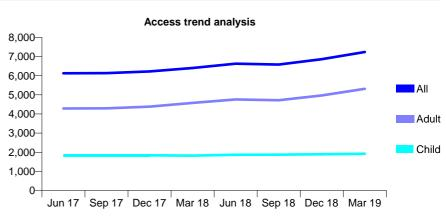
Q53 - Vital Signs At a Glance Contract Report for 190454/0001 - Year end March 2019

Name or company name	Malvern Hills Dental Care
Contract type name	GDS Contract
Purpose of contract	General
Contract start date	01/11/2012
Contract end date	

18/19 Contracted general activity (UDA)	18,773
Carry forward general activity (UDA)	533
18/19 Contracted orthodontic activity (UOA)	0
Carry forward orthodontic activity (UOA)	0
Baseline contract value	£429,880.11

ACCESS*

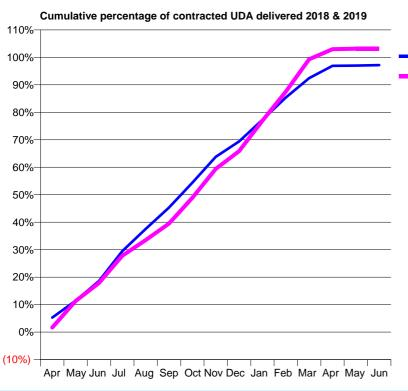




2018

2019

ACTIVITY



Adjusted Scheduled Activ	ity (UDA)
2018	2019
992	318
2,148	2,126
3,494	3,357
5,536	5,217
7,051	6,291
8,509	7,413
10,210	9,182
11,976	11,151
13,029	12,362
14,508	14,441
16,024	16,430
17,348	18,639
18,191	19,327
18,209	19,359
18,240	19,360
	2018 992 2,148 3,494 5,536 7,051 8,509 10,210 11,976 13,029 14,508 16,024 17,348 18,191 18,209

QO/LETT						
	Quantity	Base Number	Contract	AT	Region	England
% of FP17s for the same patient ID Re-attending within 3 months - Children	223	2,937	7.6%	9.3%	11.5%	11.8%
% of FP17s for the same patient ID Re-attending within 3 months - Adults	812	6,457	12.6%	12.7%	15.2%	15.7%
% of FP17s for the same patient ID Re-attending between 3 & 9 months - Children	1,629	2,937	55.5%	59.5%	60.2%	58.9%
% of FP17s for the same patient ID Re-attending between 3 & 9 months - Adults	2,574	6,457	39.9%	50.0%	51.8%	50.8%
% of FP17s for Band 1 Urgent Courses	443	9,215	4.8%	7.1%	8.1%	9.1%
% of FP17s Relating to Free Repair or Replacements	97	9,215	1.1%	0.8%	0.8%	0.8%
% of FP17s Relating to Continuations	95	9,215	1.0%	1.0%	0.9%	0.9%
% of Patients satisfied with the dentistry they have received	4	5	N/A	93.0%	92.7%	92.5%
% of Patients satisfied with the time they had to wait for an appointment	5	5	N/A	90.8%	87.4%	87.0%

^{*} This is based on patients treated on this contract for their most recent course of treatment.

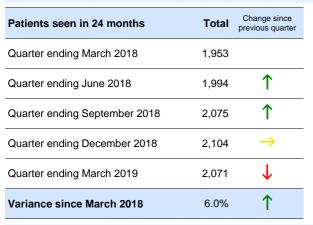


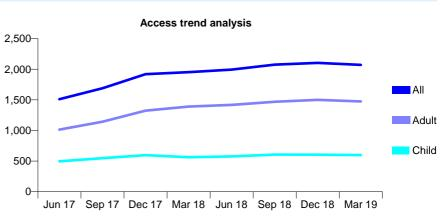
Q53 - Vital Signs At a Glance Contract Report for 190594/0002 - Year end March 2019

Name or company name	Mercian House Dental Practice
Contract type name	GDS Contract
Purpose of contract	General
Contract start date	01/06/2012
Contract end date	

18/19 Contracted general activity (UDA)	3,374
Carry forward general activity (UDA)	-67
18/19 Contracted orthodontic activity (UOA)	0
Carry forward orthodontic activity (UOA)	0
Baseline contract value	£136,936.32

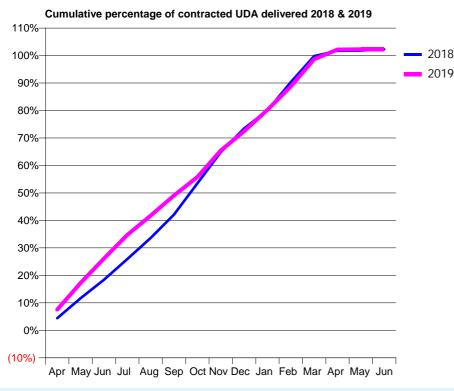
ACCESS*





2019

ACTIVITY



Adjusted Scheduled Activity (UDA)				
Month	2018	2019		
April	148	255		
May	395	583		
June	620	881		
July	875	1,172		
August	1,135	1,409		
September	1,421	1,655		
October	1,804	1,882		
November	2,187	2,207		
December	2,477	2,443		
January	2,700	2,706		
February	3,048	2,994		
March	3,367	3,329		
April	3,433	3,448		
May	3,435	3,450		
June	3,450	3,451		

	Quantity	Base Number	Contract	AT	Region	England
% of FP17s for the same patient ID Re-attending within 3 months - Children	24	961	2.5%	9.3%	11.5%	11.8%
% of FP17s for the same patient ID Re-attending within 3 months - Adults	159	2,029	7.8%	12.7%	15.2%	15.7%
% of FP17s for the same patient ID Re-attending between 3 & 9 months - Children	699	961	72.7%	59.5%	60.2%	58.9%
% of FP17s for the same patient ID Re-attending between 3 & 9 months - Adults	1,275	2,029	62.8%	50.0%	51.8%	50.8%
% of FP17s for Band 1 Urgent Courses	131	2,246	5.8%	7.1%	8.1%	9.1%
% of FP17s Relating to Free Repair or Replacements	8	2,246	0.4%	0.8%	0.8%	0.8%
% of FP17s Relating to Continuations	2	2,246	0.1%	1.0%	0.9%	0.9%
% of Patients satisfied with the dentistry they have received	4	4	N/A	93.0%	92.7%	92.5%
% of Patients satisfied with the time they had to wait for an appointment	4	4	N/A	90.8%	87.4%	87.0%

^{*} This is based on patients treated on this contract for their most recent course of treatment.



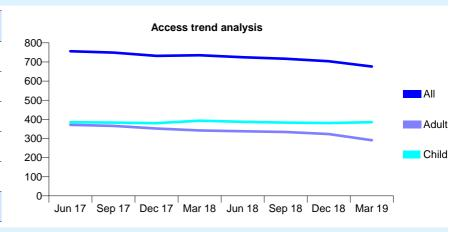
Q53 - Vital Signs At a Glance Contract Report for 192120/0001 - Year end March 2019

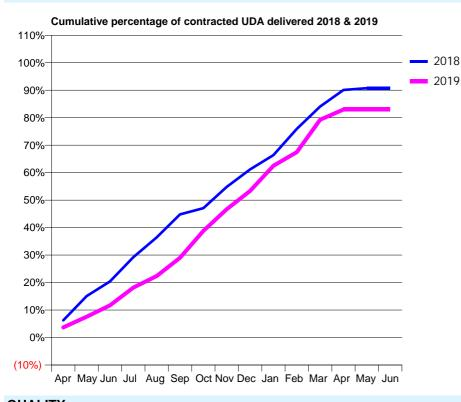
Name or company name	Parkside Bromsgrove Ltd
Contract type name	GDS Contract
Purpose of contract	General
Contract start date	01/06/2015
Contract end date	

18/19 Contracted general activity (UDA)	1,866
Carry forward general activity (UDA)	0
18/19 Contracted orthodontic activity (UOA)	0
Carry forward orthodontic activity (UOA)	0
Baseline contract value	£42,235.27

ACCESS*

Patients seen in 24 months	Total	Change since previous quarter
Quarter ending March 2018	735	
Quarter ending June 2018	725	1
Quarter ending September 2018	717	1
Quarter ending December 2018	704	1
Quarter ending March 2019	676	1
Variance since March 2018	(8.0%)	Ţ





Adjusted Scheduled Activity (UDA)				
Month	2018	2019		
April	116	69		
May	281	141		
June	381	219		
July	546	339		
August	680	418		
September	836	542		
October	879	724		
November	1,023	871		
December	1,141	995		
January	1,239	1,167		
February	1,417	1,258		
March	1,568	1,479		
April	1,681	1,548		
May	1,693	1,548		
June	1,693	1,548		

QUALITY						
	Quantity	Base Number	Contract	AT	Region	England
% of FP17s for the same patient ID Re-attending within 3 months - Children	37	675	5.5%	9.3%	11.5%	11.8%
% of FP17s for the same patient ID Re-attending within 3 months - Adults	84	368	22.8%	12.7%	15.2%	15.7%
% of FP17s for the same patient ID Re-attending between 3 & 9 months - Children	479	675	71.0%	59.5%	60.2%	58.9%
% of FP17s for the same patient ID Re-attending between 3 & 9 months - Adults	195	368	53.0%	50.0%	51.8%	50.8%
% of FP17s for Band 1 Urgent Courses	42	1,018	4.1%	7.1%	8.1%	9.1%
% of FP17s Relating to Free Repair or Replacements	0	1,018	0.0%	0.8%	0.8%	0.8%
% of FP17s Relating to Continuations	2	1,018	0.2%	1.0%	0.9%	0.9%
% of Patients satisfied with the dentistry they have received	0	0	N/A	93.0%	92.7%	92.5%
% of Patients satisfied with the time they had to wait for an appointment	0	0	N/A	90.8%	87.4%	87.0%

^{*} This is based on patients treated on this contract for their most recent course of treatment.

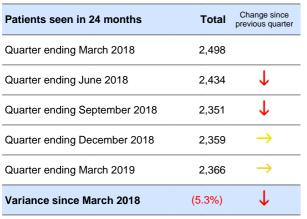


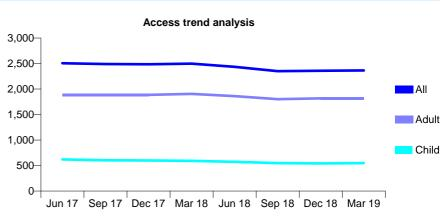
Q53 - Vital Signs At a Glance Contract Report for 198773/0001 - Year end March 2019

Name or company name	Crabbs Cross Dental Surgery
Contract type name	GDS Contract
Purpose of contract	General
Contract start date	01/11/2012
Contract end date	

18/19 Contracted general activity (UDA)	9,300
Carry forward general activity (UDA)	49
18/19 Contracted orthodontic activity (UOA)	0
Carry forward orthodontic activity (UOA)	0
Baseline contract value	£209,056.28

ACCESS*

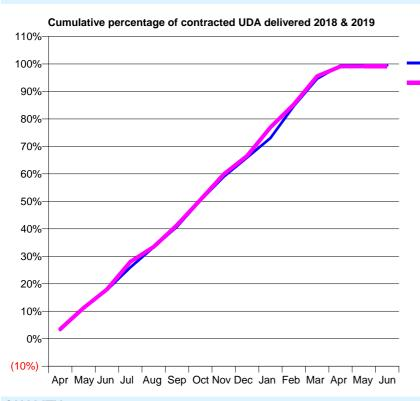




2018

2019

ACTIVITY



	Adjusted Scheduled Activi	ity (UDA)
Month	2018	2019
April	295	325
May	1,066	1,044
June	1,649	1,672
July	2,415	2,603
August	3,097	3,111
September	3,790	3,846
October	4,676	4,701
November	5,484	5,567
December	6,131	6,187
January	6,792	7,152
February	7,875	7,932
March	8,799	8,884
April	9,248	9,217
May	9,250	9,218
June	9,251	9,218

QUALITY

	Quantity	Base Number	Contract	AT	Region	England
% of FP17s for the same patient ID Re-attending within 3 months - Children	50	961	5.2%	9.3%	11.5%	11.8%
% of FP17s for the same patient ID Re-attending within 3 months - Adults	476	3,084	15.4%	12.7%	15.2%	15.7%
% of FP17s for the same patient ID Re-attending between 3 & 9 months - Children	675	961	70.2%	59.5%	60.2%	58.9%
% of FP17s for the same patient ID Re-attending between 3 & 9 months - Adults	1,965	3,084	63.7%	50.0%	51.8%	50.8%
% of FP17s for Band 1 Urgent Courses	222	4,025	5.5%	7.1%	8.1%	9.1%
% of FP17s Relating to Free Repair or Replacements	22	4,025	0.5%	0.8%	0.8%	0.8%
% of FP17s Relating to Continuations	46	4,025	1.1%	1.0%	0.9%	0.9%
% of Patients satisfied with the dentistry they have received	3	3	N/A	93.0%	92.7%	92.5%
% of Patients satisfied with the time they had to wait for an appointment	3	3	N/A	90.8%	87.4%	87.0%

^{*} This is based on patients treated on this contract for their most recent course of treatment.



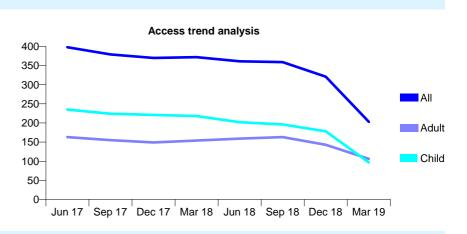
Q53 - Vital Signs At a Glance Contract Report for 224472/0001 - Year end March 2019

Name or company name	MRS AC HADDON
Contract type name	GDS Contract
Purpose of contract	General
Contract start date	21/09/2011
Contract end date	30/11/2018

18/19 Contracted general activity (UDA)	827
Carry forward general activity (UDA)	0
18/19 Contracted orthodontic activity (UOA)	0
Carry forward orthodontic activity (UOA)	0
Baseline contract value	£19,708.21

ACCESS*

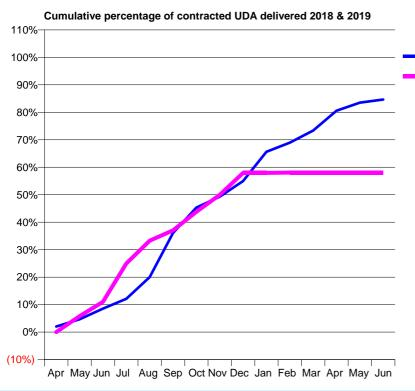
Patients seen in 24 months	Total	Change since previous quarter
Quarter ending March 2018	372	
Quarter ending June 2018	361	$\overline{}$
Quarter ending September 2018	359	\rightarrow
Quarter ending December 2018	321	→
Quarter ending March 2019	203	$\overline{}$
Variance since March 2018	(45.4%)	1



2018

2019

ACTIVITY



Adjusted Scheduled Activity (UDA)			
Month	2018	2019	
April	25	0	
May	58	48	
June	106	91	
July	150	207	
August	248	275	
September	447	306	
October	562	362	
November	611	413	
December	682	479	
January	814	479	
February	855	480	
March	909	480	
April	999	480	
May	1,036	480	
June	1,050	480	

407.						
	Quantity	Base Number	Contract	AT	Region	England
% of FP17s for the same patient ID Re-attending within 3 months - Children	20	245	8.2%	9.3%	11.5%	11.8%
% of FP17s for the same patient ID Re-attending within 3 months - Adults	24	134	17.9%	12.7%	15.2%	15.7%
% of FP17s for the same patient ID Re-attending between 3 & 9 months - Children	168	245	68.6%	59.5%	60.2%	58.9%
% of FP17s for the same patient ID Re-attending between 3 & 9 months - Adults	62	134	46.3%	50.0%	51.8%	50.8%
% of FP17s for Band 1 Urgent Courses	7	298	2.3%	7.1%	8.1%	9.1%
% of FP17s Relating to Free Repair or Replacements	0	298	0.0%	0.8%	0.8%	0.8%
% of FP17s Relating to Continuations	1	298	0.3%	1.0%	0.9%	0.9%
% of Patients satisfied with the dentistry they have received	0	0	N/A	93.0%	92.7%	92.5%
% of Patients satisfied with the time they had to wait for an appointment	0	0	N/A	90.8%	87.4%	87.0%

^{*} This is based on patients treated on this contract for their most recent course of treatment.



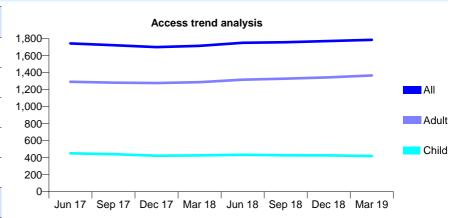
Q53 - Vital Signs At a Glance Contract Report for 232424/0001 - Year end March 2019

Name or company name	MRS SL RAGSDALE
Contract type name	GDS Contract
Purpose of contract	General
Contract start date	01/04/2006
Contract end date	

18/19 Contracted general activity (UDA)	4,503
Carry forward general activity (UDA)	-71
18/19 Contracted orthodontic activity (UOA)	0
Carry forward orthodontic activity (UOA)	0
Baseline contract value	£121,031.59

ACCESS*

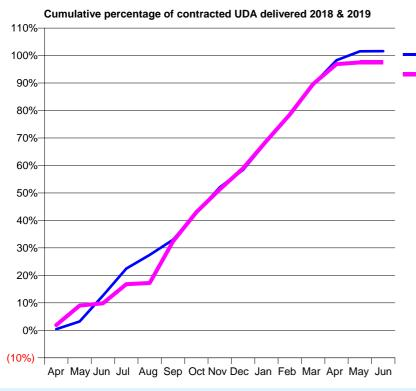
Patients seen in 24 months	Total	Change since previous quarter
Quarter ending March 2018	1,715	
Quarter ending June 2018	1,751	1
Quarter ending September 2018	1,757	\rightarrow
Quarter ending December 2018	1,772	\rightarrow
Quarter ending March 2019	1,786	\rightarrow
Variance since March 2018	4.1%	↑



2018

2019

ACTIVITY



	Adjusted Scheduled Activ	vity (UDA)
Month	2018	2019
April	19	85
May	145	406
June	568	443
July	1,012	756
August	1,237	775
September	1,483	1,456
October	1,922	1,937
November	2,343	2,308
December	2,628	2,655
January	3,091	3,103
February	3,527	3,535
March	4,025	4,036
April	4,425	4,363
May	4,573	4,390
June	4,575	4,390

	Quantity	Base Number	Contract	AT	Region	England
% of FP17s for the same patient ID Re-attending within 3 months - Children	57	629	9.1%	9.3%	11.5%	11.8%
% of FP17s for the same patient ID Re-attending within 3 months - Adults	360	2,086	17.3%	12.7%	15.2%	15.7%
% of FP17s for the same patient ID Re-attending between 3 & 9 months - Children	310	629	49.3%	59.5%	60.2%	58.9%
% of FP17s for the same patient ID Re-attending between 3 & 9 months - Adults	1,033	2,086	49.5%	50.0%	51.8%	50.8%
% of FP17s for Band 1 Urgent Courses	314	2,644	11.9%	7.1%	8.1%	9.1%
% of FP17s Relating to Free Repair or Replacements	74	2,644	2.8%	0.8%	0.8%	0.8%
% of FP17s Relating to Continuations	10	2,644	0.4%	1.0%	0.9%	0.9%
% of Patients satisfied with the dentistry they have received	0	0	N/A	93.0%	92.7%	92.5%
% of Patients satisfied with the time they had to wait for an appointment	0	0	N/A	90.8%	87.4%	87.0%

^{*} This is based on patients treated on this contract for their most recent course of treatment.

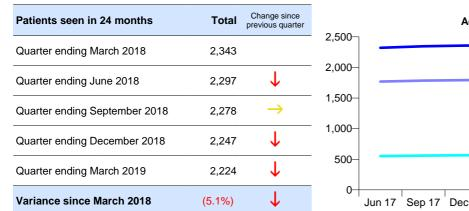


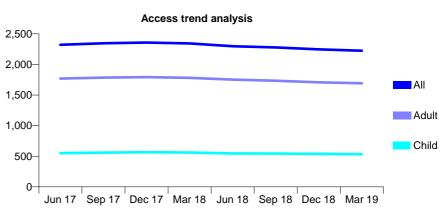
Q53 - Vital Signs At a Glance Contract Report for 234753/0001 - Year end March 2019

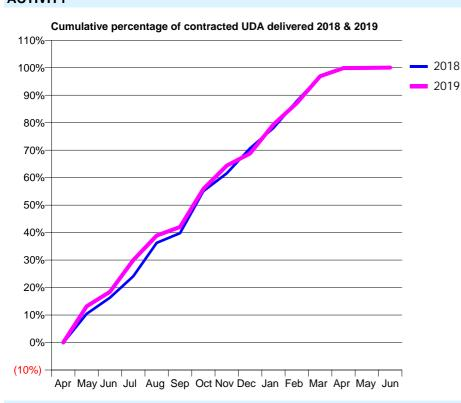
Name or company name	MRS F SMART
Contract type name	GDS Contract
Purpose of contract	General
Contract start date	01/04/2006
Contract end date	

18/19 Contracted general activity (UDA)	6,000
Carry forward general activity (UDA)	0
18/19 Contracted orthodontic activity (UOA)	0
Carry forward orthodontic activity (UOA)	0
Baseline contract value	£181,865.64

ACCESS*







	Adjusted Scheduled Activ	ity (UDA)
Month	2018	2019
April	-7	0
May	627	791
June	979	1,107
July	1,448	1,801
August	2,176	2,334
September	2,387	2,522
October	3,305	3,353
November	3,695	3,862
December	4,240	4,128
January	4,685	4,761
February	5,273	5,229
March	5,803	5,814
April	6,002	5,993
May	6,000	5,997
June	6,000	6,002

QUALITY						
	Quantity	Base Number	Contract	AT	Region	England
% of FP17s for the same patient ID Re-attending within 3 months - Children	59	849	6.9%	9.3%	11.5%	11.8%
% of FP17s for the same patient ID Re-attending within 3 months - Adults	364	2,398	15.2%	12.7%	15.2%	15.7%
% of FP17s for the same patient ID Re-attending between 3 $&9$ months - Children	611	849	72.0%	59.5%	60.2%	58.9%
% of FP17s for the same patient ID Re-attending between 3 $&9$ months - Adults	1,260	2,398	52.5%	50.0%	51.8%	50.8%
% of FP17s for Band 1 Urgent Courses	159	3,211	5.0%	7.1%	8.1%	9.1%
% of FP17s Relating to Free Repair or Replacements	33	3,211	1.0%	0.8%	0.8%	0.8%
% of FP17s Relating to Continuations	37	3,211	1.2%	1.0%	0.9%	0.9%
% of Patients satisfied with the dentistry they have received	7	7	N/A	93.0%	92.7%	92.5%
% of Patients satisfied with the time they had to wait for an appointment	7	7	N/A	90.8%	87.4%	87.0%

^{*} This is based on patients treated on this contract for their most recent course of treatment.



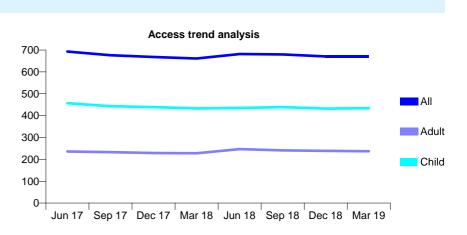
Q53 - Vital Signs At a Glance Contract Report for 250554/0001 - Year end March 2019

Name or company name	MRS CJ PRINT
Contract type name	GDS Contract
Purpose of contract	General
Contract start date	01/04/2006
Contract end date	

18/19 Contracted general activity (UDA)	1,790
Carry forward general activity (UDA)	0
18/19 Contracted orthodontic activity (UOA)	0
Carry forward orthodontic activity (UOA)	0
Baseline contract value	£41,528.39

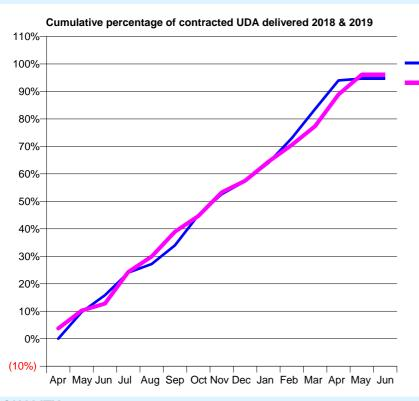
ACCESS*

Patients seen in 24 months	Total	Change since previous quarter
Quarter ending March 2018	661	
Quarter ending June 2018	682	1
Quarter ending September 2018	680	\rightarrow
Quarter ending December 2018	671	1
Quarter ending March 2019	671	\rightarrow
Variance since March 2018	1.5%	\rightarrow



2018

ACTIVITY



Adjusted Scheduled Activity (UDA)		
Month	2018	2019
April	0	67
May	173	184
June	283	229
July	431	435
August	487	536
September	609	697
October	805	800
November	941	954
December	1,026	1,029
January	1,146	1,153
February	1,306	1,263
March	1,496	1,385
April	1,682	1,590
May	1,694	1,721
June	1,694	1,721

QUALITY

	Quantity	Base Number	Contract	AT	Region	England
% of FP17s for the same patient ID Re-attending within 3 months - Children	88	775	11.4%	9.3%	11.5%	11.8%
% of FP17s for the same patient ID Re-attending within 3 months - Adults	23	226	10.2%	12.7%	15.2%	15.7%
% of FP17s for the same patient ID Re-attending between 3 & 9 months - Children	516	775	66.6%	59.5%	60.2%	58.9%
% of FP17s for the same patient ID Re-attending between 3 & 9 months - Adults	122	226	54.0%	50.0%	51.8%	50.8%
% of FP17s for Band 1 Urgent Courses	17	1,039	1.6%	7.1%	8.1%	9.1%
% of FP17s Relating to Free Repair or Replacements	0	1,039	0.0%	0.8%	0.8%	0.8%
% of FP17s Relating to Continuations	3	1,039	0.3%	1.0%	0.9%	0.9%
% of Patients satisfied with the dentistry they have received	0	0	N/A	93.0%	92.7%	92.5%
% of Patients satisfied with the time they had to wait for an appointment	0	0	N/A	90.8%	87.4%	87.0%

^{*} This is based on patients treated on this contract for their most recent course of treatment.

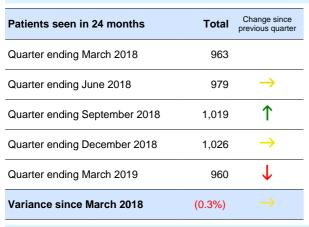


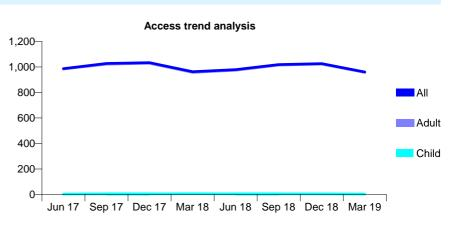
Q53 - Vital Signs At a Glance Contract Report for 250554/0002 - Year end March 2019

Name or company name	MRS CJ PRINT
Contract type name	GDS Contract
Purpose of contract	General
Contract start date	01/06/2009
Contract end date	

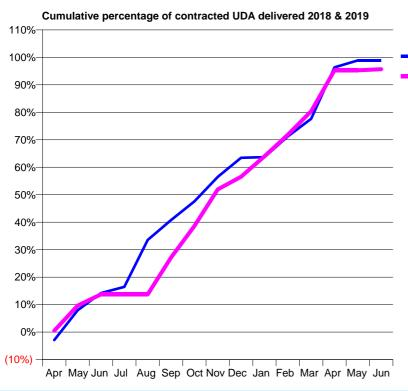
18/19 Contracted general activity (UDA)	3,000
Carry forward general activity (UDA)	35
18/19 Contracted orthodontic activity (UOA)	0
Carry forward orthodontic activity (UOA)	0
Baseline contract value	£87,867.88

ACCESS*





ACTIVITY



	Adjusted Scheduled Acti	vity (UDA)
Month	2018	2019
April	-88	15
May	238	290
June	426	412
July	494	412
August	1,006	412
September	1,223	814
October	1,427	1,158
November	1,694	1,559
December	1,904	1,696
January	1,911	1,919
February	2,136	2,155
March	2,329	2,411
April	2,890	2,858
May	2,966	2,858
June	2,966	2,870

46.1						
	Quantity	Base Number	Contract	AT	Region	England
% of FP17s for the same patient ID Re-attending within 3 months - Children	0	0	N/A	9.3%	11.5%	11.8%
% of FP17s for the same patient ID Re-attending within 3 months - Adults	29	1,049	2.8%	12.7%	15.2%	15.7%
% of FP17s for the same patient ID Re-attending between 3 & 9 months - Children	0	0	N/A	59.5%	60.2%	58.9%
% of FP17s for the same patient ID Re-attending between 3 & 9 months - Adults	536	1,049	51.1%	50.0%	51.8%	50.8%
% of FP17s for Band 1 Urgent Courses	65	977	6.7%	7.1%	8.1%	9.1%
% of FP17s Relating to Free Repair or Replacements	0	977	0.0%	0.8%	0.8%	0.8%
% of FP17s Relating to Continuations	1	977	0.1%	1.0%	0.9%	0.9%
% of Patients satisfied with the dentistry they have received	0	0	N/A	93.0%	92.7%	92.5%
% of Patients satisfied with the time they had to wait for an appointment	0	0	N/A	90.8%	87.4%	87.0%

^{*} This is based on patients treated on this contract for their most recent course of treatment.



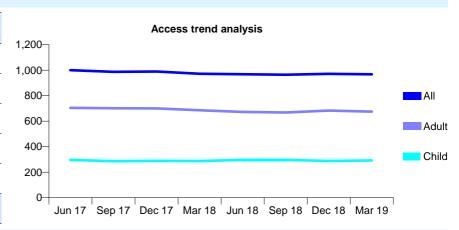
Q53 - Vital Signs At a Glance Contract Report for 254649/0001 - Year end March 2019

Name or company name	MR MD JONES
Contract type name	GDS Contract
Purpose of contract	General
Contract start date	06/04/2009
Contract end date	

18/19 Contracted general activity (UDA)	3,000
Carry forward general activity (UDA)	99
18/19 Contracted orthodontic activity (UOA)	0
Carry forward orthodontic activity (UOA)	0
Baseline contract value	£82,894.23

ACCESS*

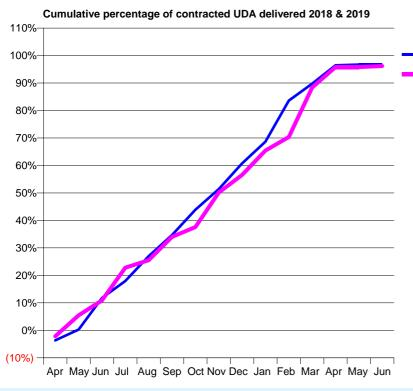
Patients seen in 24 months	Total	Change since previous quarter
Quarter ending March 2018	972	
Quarter ending June 2018	968	\rightarrow
Quarter ending September 2018	964	\rightarrow
Quarter ending December 2018	971	\rightarrow
Quarter ending March 2019	967	\rightarrow
Variance since March 2018	(0.5%)	\rightarrow



2018

2019

ACTIVITY



	Adjusted Scheduled Activity (UDA)			
Month	2018	2019		
April	-110	-66		
May	8	164		
June	353	326		
July	539	684		
August	809	766		
September	1,040	1,020		
October	1,317	1,127		
November	1,542	1,503		
December	1,822	1,696		
January	2,060	1,963		
February	2,507	2,110		
March	2,692	2,651		
April	2,893	2,874		
May	2,901	2,874		
June	2,901	2,886		

	Quantity	Base Number	Contract	AT	Region	England
% of FP17s for the same patient ID Re-attending within 3 months - Children	14	464	3.0%	9.3%	11.5%	11.8%
% of FP17s for the same patient ID Re-attending within 3 months - Adults	203	1,192	17.0%	12.7%	15.2%	15.7%
% of FP17s for the same patient ID Re-attending between 3 & 9 months - Children	320	464	69.0%	59.5%	60.2%	58.9%
% of FP17s for the same patient ID Re-attending between 3 & 9 months - Adults	764	1,192	64.1%	50.0%	51.8%	50.8%
% of FP17s for Band 1 Urgent Courses	24	1,635	1.5%	7.1%	8.1%	9.1%
% of FP17s Relating to Free Repair or Replacements	5	1,635	0.3%	0.8%	0.8%	0.8%
% of FP17s Relating to Continuations	78	1,635	4.8%	1.0%	0.9%	0.9%
% of Patients satisfied with the dentistry they have received	0	0	N/A	93.0%	92.7%	92.5%
% of Patients satisfied with the time they had to wait for an appointment	0	0	N/A	90.8%	87.4%	87.0%

^{*} This is based on patients treated on this contract for their most recent course of treatment.

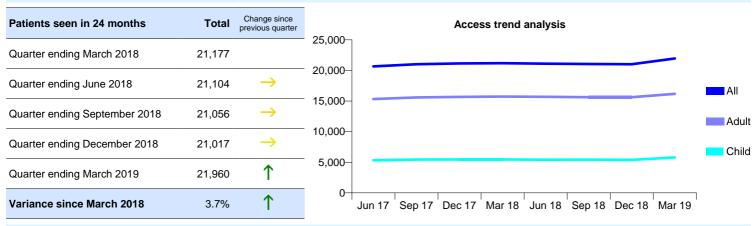


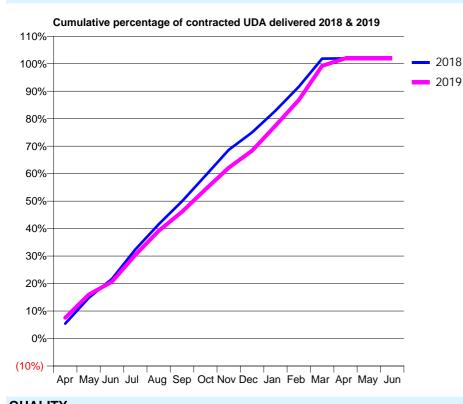
Q53 - Vital Signs At a Glance Contract Report for 256781/0001 - Year end March 2019

Name or company name	MR AS DEOL
Contract type name	GDS Contract
Purpose of contract	General
Contract start date	01/04/2006
Contract end date	

18/19 Contracted general activity (UDA)	51,974
Carry forward general activity (UDA)	-1,003
18/19 Contracted orthodontic activity (UOA)	0
Carry forward orthodontic activity (UOA)	0
Baseline contract value	£1,473,313.56

ACCESS*





	Adjusted Scheduled Activ	vity (UDA)
Month	2018	2019
April	2,829	3,926
May	7,656	8,296
June	11,275	10,736
July	16,844	15,815
August	21,611	20,367
September	25,952	23,965
October	30,792	28,200
November	35,686	32,302
December	38,979	35,512
January	43,087	40,248
February	47,634	45,112
March	52,943	51,579
April	52,978	52,986
May	52,977	52,987
June	52,977	52,989

QUALITY						
	Quantity	Base Number	Contract	AT	Region	England
% of FP17s for the same patient ID Re-attending within 3 months - Children	310	7,460	4.2%	9.3%	11.5%	11.8%
% of FP17s for the same patient ID Re-attending within 3 months - Adults	1,236	19,560	6.3%	12.7%	15.2%	15.7%
% of FP17s for the same patient ID Re-attending between 3 & 9 months - Children	4,227	7,460	56.7%	59.5%	60.2%	58.9%
% of FP17s for the same patient ID Re-attending between 3 & 9 months - Adults	11,258	19,560	57.6%	50.0%	51.8%	50.8%
% of FP17s for Band 1 Urgent Courses	1,427	26,994	5.3%	7.1%	8.1%	9.1%
% of FP17s Relating to Free Repair or Replacements	83	26,994	0.3%	0.8%	0.8%	0.8%
% of FP17s Relating to Continuations	62	26,994	0.2%	1.0%	0.9%	0.9%
% of Patients satisfied with the dentistry they have received	7	8	N/A	93.0%	92.7%	92.5%
% of Patients satisfied with the time they had to wait for an appointment	8	8	N/A	90.8%	87.4%	87.0%

^{*} This is based on patients treated on this contract for their most recent course of treatment.



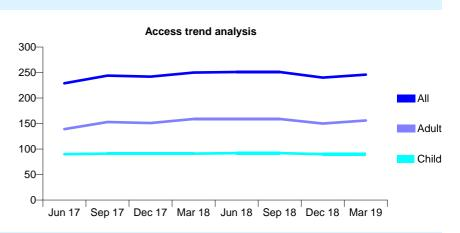
Q53 - Vital Signs At a Glance Contract Report for 261785/0002 - Year end March 2019

Name or company name	MR P SABHARWAL
Contract type name	GDS Contract
Purpose of contract	General
Contract start date	01/05/2013
Contract end date	

18/19 Contracted general activity (UDA)	812
Carry forward general activity (UDA)	-16
18/19 Contracted orthodontic activity (UOA)	0
Carry forward orthodontic activity (UOA)	0
Baseline contract value	£19,811.00

ACCESS*

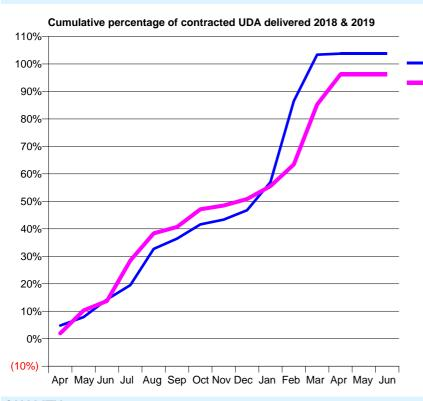
Patients seen in 24 months	Total	Change since previous quarter
Quarter ending March 2018	250	
Quarter ending June 2018	251	\rightarrow
Quarter ending September 2018	251	\rightarrow
Quarter ending December 2018	240	1
Quarter ending March 2019	246	1
Variance since March 2018	(1.6%)	↓



2018

2019

ACTIVITY



	Adjusted	d Scheduled A	ctivity (UDA)
Month		2018	2019
April		39	16
May		64	84
June		116	111
July		158	231
August		266	311
September		296	330
October		338	383
November		352	394
December		380	413
January		463	451
February		702	515
March		839	692
April		842	781
May		842	781
June		842	781

QUALITY

	Quantity	Base Number	Contract	AT	Region	England
% of FP17s for the same patient ID Re-attending within 3 months - Children	1	114	0.9%	9.3%	11.5%	11.8%
% of FP17s for the same patient ID Re-attending within 3 months - Adults	8	183	4.4%	12.7%	15.2%	15.7%
% of FP17s for the same patient ID Re-attending between 3 & 9 months - Children	63	114	55.3%	59.5%	60.2%	58.9%
% of FP17s for the same patient ID Re-attending between 3 & 9 months - Adults	115	183	62.8%	50.0%	51.8%	50.8%
% of FP17s for Band 1 Urgent Courses		307	5.2%	7.1%	8.1%	9.1%
% of FP17s Relating to Free Repair or Replacements	0	307	0.0%	0.8%	0.8%	0.8%
% of FP17s Relating to Continuations	0	307	0.0%	1.0%	0.9%	0.9%
% of Patients satisfied with the dentistry they have received	0	0	N/A	93.0%	92.7%	92.5%
% of Patients satisfied with the time they had to wait for an appointment	0	0	N/A	90.8%	87.4%	87.0%

^{*} This is based on patients treated on this contract for their most recent course of treatment.

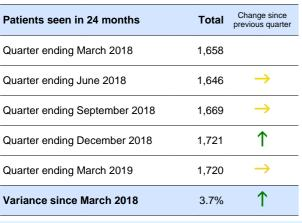


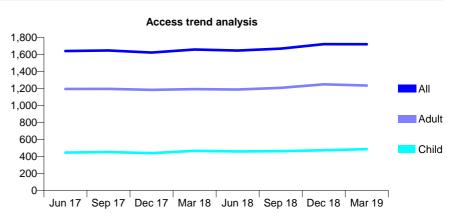
Q53 - Vital Signs At a Glance Contract Report for 262307/0001 - Year end March 2019

Name or company name	MR PA MOYO
Contract type name	GDS Contract
Purpose of contract	General
Contract start date	01/08/2015
Contract end date	

18/19 Contracted general activity (UDA)	4,577
Carry forward general activity (UDA)	18
18/19 Contracted orthodontic activity (UOA)	0
Carry forward orthodontic activity (UOA)	0
Baseline contract value	£139,319.97

ACCESS*

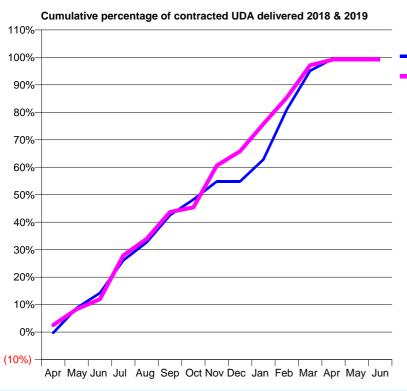




2018

2019

ACTIVITY



	Adjusted Scheduled Activi	ty (UDA)
Month	2018	2019
April	-13	118
May	402	381
June	651	549
July	1,196	1,278
August	1,496	1,556
September	1,948	2,000
October	2,208	2,077
November	2,510	2,773
December	2,510	3,013
January	2,876	3,467
February	3,707	3,909
March	4,352	4,444
April	4,558	4,542
May	4,558	4,542
June	4,558	4,542

407.						
	Quantity	Base Number	Contract	AT	Region	England
% of FP17s for the same patient ID Re-attending within 3 months - Children	47	720	6.5%	9.3%	11.5%	11.8%
% of FP17s for the same patient ID Re-attending within 3 months - Adults	202	1,763	11.5%	12.7%	15.2%	15.7%
% of FP17s for the same patient ID Re-attending between 3 & 9 months - Children	419	720	58.2%	59.5%	60.2%	58.9%
% of FP17s for the same patient ID Re-attending between 3 & 9 months - Adults	995	1,763	56.4%	50.0%	51.8%	50.8%
% of FP17s for Band 1 Urgent Courses	72	2,436	3.0%	7.1%	8.1%	9.1%
% of FP17s Relating to Free Repair or Replacements	14	2,436	0.6%	0.8%	0.8%	0.8%
% of FP17s Relating to Continuations	44	2,436	1.8%	1.0%	0.9%	0.9%
% of Patients satisfied with the dentistry they have received	0	1	N/A	93.0%	92.7%	92.5%
% of Patients satisfied with the time they had to wait for an appointment	0	1	N/A	90.8%	87.4%	87.0%

^{*} This is based on patients treated on this contract for their most recent course of treatment.

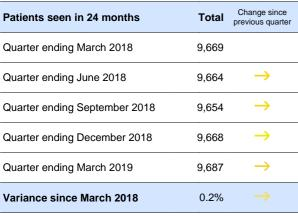


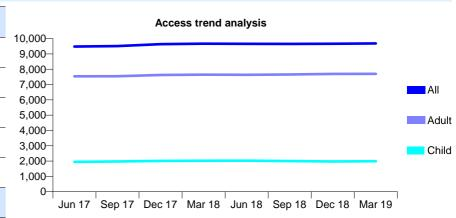
Q53 - Vital Signs At a Glance Contract Report for 262919/0001 - Year end March 2019

Name or company name	Prestige Dental Care
Contract type name	GDS Contract
Purpose of contract	General
Contract start date	01/04/2006
Contract end date	

18/19 Contracted general activity (UDA)	37,353
Carry forward general activity (UDA)	0
18/19 Contracted orthodontic activity (UOA)	0
Carry forward orthodontic activity (UOA)	0
Baseline contract value	£959,181.11

ACCESS*

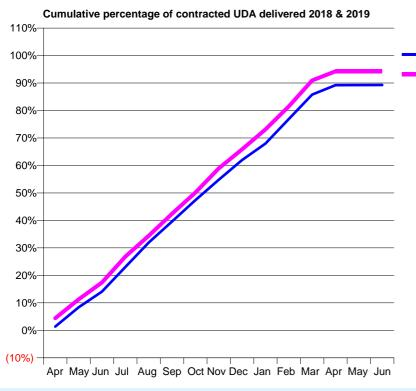




2018

2019

ACTIVITY



2018 511 3,129 5,259 8,599	1,644 4,199 6,503
3,129 5,259	4,199
5,259	
	6,503
8.599	
- ,	10,009
11,933	12,845
14,792	15,841
17,690	18,727
20,468	22,015
23,144	24,595
25,382	27,309
28,725	30,446
32,042	33,973
33,327	35,213
33,335	35,199
33,347	35,199
	14,792 17,690 20,468 23,144 25,382 28,725 32,042 33,327 33,335

	Quantity	Base Number	Contract	AT	Region	England
% of FP17s for the same patient ID Re-attending within 3 months - Children	222	3,222	6.9%	9.3%	11.5%	11.8%
% of FP17s for the same patient ID Re-attending within 3 months - Adults	2,123	12,913	16.4%	12.7%	15.2%	15.7%
% of FP17s for the same patient ID Re-attending between 3 & 9 months - Children	2,107	3,222	65.4%	59.5%	60.2%	58.9%
% of FP17s for the same patient ID Re-attending between 3 & 9 months - Adults	8,394	12,913	65.0%	50.0%	51.8%	50.8%
% of FP17s for Band 1 Urgent Courses	664	16,072	4.1%	7.1%	8.1%	9.1%
% of FP17s Relating to Free Repair or Replacements	325	16,072	2.0%	0.8%	0.8%	0.8%
% of FP17s Relating to Continuations	440	16,072	2.7%	1.0%	0.9%	0.9%
% of Patients satisfied with the dentistry they have received	9	9	N/A	93.0%	92.7%	92.5%
% of Patients satisfied with the time they had to wait for an appointment	9	9	N/A	90.8%	87.4%	87.0%

^{*} This is based on patients treated on this contract for their most recent course of treatment.

Figures in italics indicate the base number of FP17s or Patient Questionnaire responses are less than 100. N/A is shown where the base number of responses is less than 10 during the period. % is calculated as Quantity/Base number*100



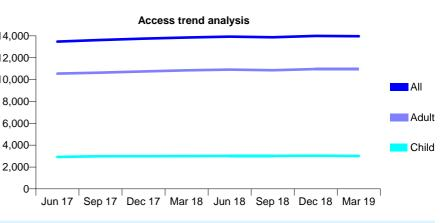
Q53 - Vital Signs At a Glance Contract Report for 269654/0001 - Year end March 2019

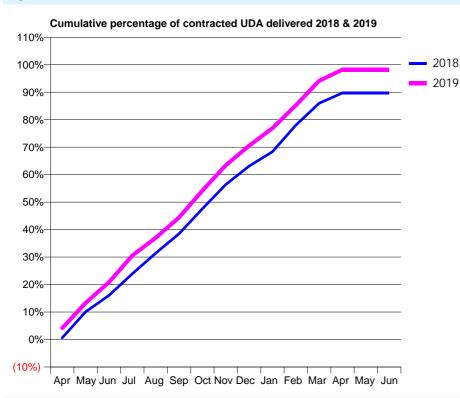
Name or company name	MR H SANGHERA
Contract type name	GDS Contract
Purpose of contract	General
Contract start date	01/04/2006
Contract end date	

18/19 Contracted general activity (UDA)	36,773
Carry forward general activity (UDA)	0
18/19 Contracted orthodontic activity (UOA)	0
Carry forward orthodontic activity (UOA)	0
Baseline contract value	£1,049,245.64

ACCESS*







	Adjusted Scheduled Act	ivity (UDA)
Month	2018	2019
April	238	1,543
May	3,714	4,902
June	5,897	7,664
July	8,800	11,243
August	11,553	13,600
September	14,159	16,328
October	17,495	19,919
November	20,738	23,321
December	23,200	25,928
January	25,129	28,288
February	28,684	31,344
March	31,618	34,623
April	33,001	36,116
May	33,001	36,116
June	33,001	36,116

QUALITY						
	Quantity	Base Number	Contract	AT	Region	England
% of FP17s for the same patient ID Re-attending within 3 months - Children	173	3,568	4.8%	9.3%	11.5%	11.8%
% of FP17s for the same patient ID Re-attending within 3 months - Adults	938	11,148	8.4%	12.7%	15.2%	15.7%
% of FP17s for the same patient ID Re-attending between 3 & 9 months - Children	1,248	3,568	35.0%	59.5%	60.2%	58.9%
% of FP17s for the same patient ID Re-attending between 3 & 9 months - Adults	2,497	11,148	22.4%	50.0%	51.8%	50.8%
% of FP17s for Band 1 Urgent Courses	267	14,706	1.8%	7.1%	8.1%	9.1%
% of FP17s Relating to Free Repair or Replacements	139	14,706	0.9%	0.8%	0.8%	0.8%
% of FP17s Relating to Continuations	316	14,706	2.1%	1.0%	0.9%	0.9%
% of Patients satisfied with the dentistry they have received	9	10	90.0%	93.0%	92.7%	92.5%
% of Patients satisfied with the time they had to wait for an appointment	8	10	80.0%	90.8%	87.4%	87.0%

^{*} This is based on patients treated on this contract for their most recent course of treatment.



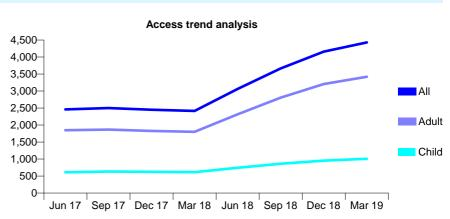
Q53 - Vital Signs At a Glance Contract Report for 273600/0003 - Year end March 2019

Name or company name	MISS H ANJAM
Contract type name	GDS Contract
Purpose of contract	General
Contract start date	01/04/2007
Contract end date	

18/19 Contracted general activity (UDA)	13,216
Carry forward general activity (UDA)	232
18/19 Contracted orthodontic activity (UOA)	0
Carry forward orthodontic activity (UOA)	0
Baseline contract value	£303,286.86

ACCESS*

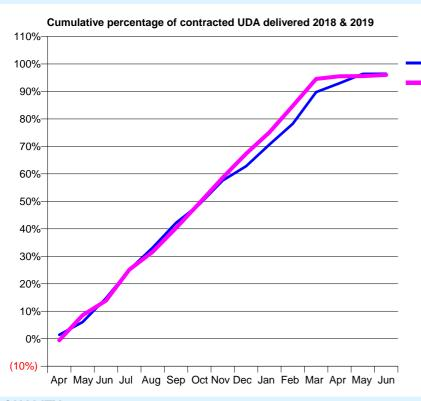
Patients seen in 24 months	Total	Change since previous quarter
Quarter ending March 2018	2,414	
Quarter ending June 2018	3,062	1
Quarter ending September 2018	3,666	1
Quarter ending December 2018	4,159	1
Quarter ending March 2019	4,428	1
Variance since March 2018	83.4%	↑



2018

2019

ACTIVITY



	Adjusted Scheduled Acti	vity (UDA)
Month	2018	2019
April	91	-78
May	391	1,130
June	946	1,830
July	1,614	3,321
August	2,133	4,184
September	2,713	5,322
October	3,145	6,522
November	3,706	7,749
December	4,039	8,898
January	4,545	9,926
February	5,035	11,199
March	5,773	12,497
April	5,982	12,622
May	6,201	12,628
June	6,202	12,685

	Quantity	Base Number	Contract	AT	Region	England
% of FP17s for the same patient ID Re-attending within 3 months - Children	59	1,342	4.4%	9.3%	11.5%	11.8%
% of FP17s for the same patient ID Re-attending within 3 months - Adults	681	5,099	13.4%	12.7%	15.2%	15.7%
% of FP17s for the same patient ID Re-attending between 3 & 9 months - Children	476	1,342	35.5%	59.5%	60.2%	58.9%
% of FP17s for the same patient ID Re-attending between 3 & 9 months - Adults	1,766	5,099	34.6%	50.0%	51.8%	50.8%
% of FP17s for Band 1 Urgent Courses	759	6,332	12.0%	7.1%	8.1%	9.1%
% of FP17s Relating to Free Repair or Replacements	73	6,332	1.2%	0.8%	0.8%	0.8%
% of FP17s Relating to Continuations	85	6,332	1.3%	1.0%	0.9%	0.9%
% of Patients satisfied with the dentistry they have received	3	3	N/A	93.0%	92.7%	92.5%
% of Patients satisfied with the time they had to wait for an appointment	2	3	N/A	90.8%	87.4%	87.0%

^{*} This is based on patients treated on this contract for their most recent course of treatment.



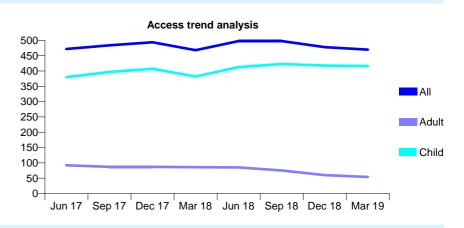
Q53 - Vital Signs At a Glance Contract Report for 296163/0001 - Year end March 2019

Name or company name	MR S DHANDA
Contract type name	GDS Contract
Purpose of contract	General
Contract start date	01/01/2015
Contract end date	

18/19 Contracted general activity (UDA)	1,021
Carry forward general activity (UDA)	-10
18/19 Contracted orthodontic activity (UOA)	0
Carry forward orthodontic activity (UOA)	0
Baseline contract value	£24,111.22

ACCESS*

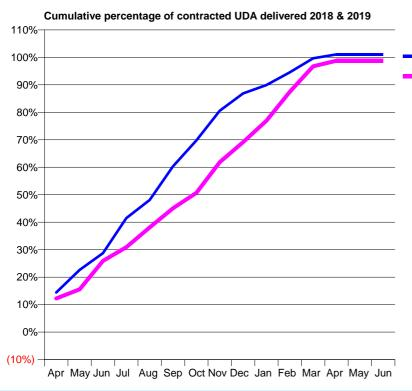
Patients seen in 24 months	Total	Change since previous quarter
Quarter ending March 2018	468	
Quarter ending June 2018	498	1
Quarter ending September 2018	498	\rightarrow
Quarter ending December 2018	478	1
Quarter ending March 2019	470	1
Variance since March 2018	0.4%	\rightarrow



2018

2019

ACTIVITY



Adjusted Scheduled Activ	ity (UDA)
2018	2019
147	125
231	159
294	264
424	316
491	389
616	460
712	517
823	631
887	706
918	786
965	893
1,017	987
1,032	1,009
1,032	1,009
1,032	1,009
	2018 147 231 294 424 491 616 712 823 887 918 965 1,017 1,032 1,032

QUALITY

46.1						
	Quantity	Base Number	Contract	AT	Region	England
% of FP17s for the same patient ID Re-attending within 3 months - Children	39	715	5.5%	9.3%	11.5%	11.8%
% of FP17s for the same patient ID Re-attending within 3 months - Adults	4	55	7.3%	12.7%	15.2%	15.7%
% of FP17s for the same patient ID Re-attending between 3 & 9 months - Children	480	715	67.1%	59.5%	60.2%	58.9%
% of FP17s for the same patient ID Re-attending between 3 & 9 months - Adults	38	55	69.1%	50.0%	51.8%	50.8%
% of FP17s for Band 1 Urgent Courses	23	775	3.0%	7.1%	8.1%	9.1%
% of FP17s Relating to Free Repair or Replacements	0	775	0.0%	0.8%	0.8%	0.8%
% of FP17s Relating to Continuations	0	775	0.0%	1.0%	0.9%	0.9%
% of Patients satisfied with the dentistry they have received	1	1	N/A	93.0%	92.7%	92.5%
% of Patients satisfied with the time they had to wait for an appointment	1	1	N/A	90.8%	87.4%	87.0%

^{*} This is based on patients treated on this contract for their most recent course of treatment.

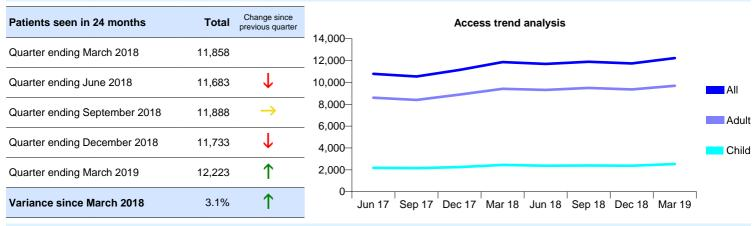


Q53 - Vital Signs At a Glance Contract Report for 309699/0001 - Year end March 2019

Name or company name	MR DJ LANGMAN
Contract type name	GDS Contract
Purpose of contract	General
Contract start date	01/04/2006
Contract end date	

18/19 Contracted general activity (UDA)	29,745
Carry forward general activity (UDA)	251
18/19 Contracted orthodontic activity (UOA)	0
Carry forward orthodontic activity (UOA)	0
Baseline contract value	£973,729.47

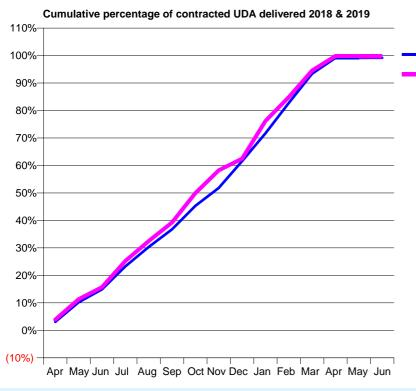
ACCESS*



2018

2019

ACTIVITY



912 3,038	1,155
	
3,038	2.266
	3,366
4,427	4,668
6,918	7,509
9,023	9,662
10,933	11,676
13,471	14,855
15,414	17,317
18,311	18,579
21,328	22,657
24,615	25,247
27,783	28,115
29,492	29,697
29,492	29,694
29,494	29,694
	4,427 6,918 9,023 10,933 13,471 15,414 18,311 21,328 24,615 27,783 29,492 29,492

	Quantity	Base Number	Contract	AT	Region	England
% of FP17s for the same patient ID Re-attending within 3 months - Children	250	3,940	6.3%	9.3%	11.5%	11.8%
% of FP17s for the same patient ID Re-attending within 3 months - Adults	1,883	13,176	14.3%	12.7%	15.2%	15.7%
% of FP17s for the same patient ID Re-attending between 3 & 9 months - Children	2,411	3,940	61.2%	59.5%	60.2%	58.9%
% of FP17s for the same patient ID Re-attending between 3 & 9 months - Adults	5,220	13,176	39.6%	50.0%	51.8%	50.8%
% of FP17s for Band 1 Urgent Courses	1,129	16,990	6.6%	7.1%	8.1%	9.1%
% of FP17s Relating to Free Repair or Replacements	173	16,990	1.0%	0.8%	0.8%	0.8%
% of FP17s Relating to Continuations	163	16,990	1.0%	1.0%	0.9%	0.9%
% of Patients satisfied with the dentistry they have received	10	10	100.0%	93.0%	92.7%	92.5%
% of Patients satisfied with the time they had to wait for an appointment	10	10	100.0%	90.8%	87.4%	87.0%

^{*} This is based on patients treated on this contract for their most recent course of treatment.

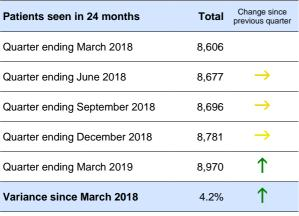


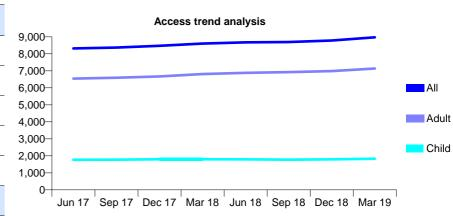
Q53 - Vital Signs At a Glance Contract Report for 309699/0002 - Year end March 2019

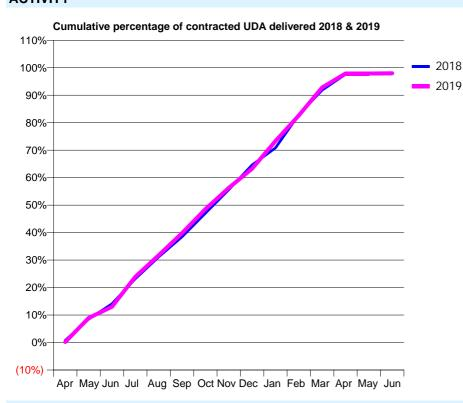
Name or company name	MR DJ LANGMAN
Contract type name	GDS Contract
Purpose of contract	General
Contract start date	01/04/2006
Contract end date	

18/19 Contracted general activity (UDA)	22,500
Carry forward general activity (UDA)	500
18/19 Contracted orthodontic activity (UOA)	0
Carry forward orthodontic activity (UOA)	0
Baseline contract value	£736,557.84

ACCESS*







	Adjusted Scheduled Acti	vity (UDA)
Month	2018	2019
April	182	47
May	1,906	2,013
June	3,168	2,923
July	5,219	5,380
August	7,007	7,146
September	8,652	8,953
October	10,585	10,925
November	12,512	12,662
December	14,535	14,225
January	15,933	16,496
February	18,651	18,593
March	20,663	20,879
April	21,961	22,030
May	21,997	22,031
June	22,000	22,047

QUALITY						
	Quantity	Base Number	Contract	AT	Region	England
% of FP17s for the same patient ID Re-attending within 3 months - Children	207	2,977	7.0%	9.3%	11.5%	11.8%
% of FP17s for the same patient ID Re-attending within 3 months - Adults	1,451	10,397	14.0%	12.7%	15.2%	15.7%
% of FP17s for the same patient ID Re-attending between 3 & 9 months - Children	2,036	2,977	68.4%	59.5%	60.2%	58.9%
% of FP17s for the same patient ID Re-attending between 3 $&9$ months - Adults	5,579	10,397	53.7%	50.0%	51.8%	50.8%
% of FP17s for Band 1 Urgent Courses	700	13,280	5.3%	7.1%	8.1%	9.1%
% of FP17s Relating to Free Repair or Replacements	185	13,280	1.4%	0.8%	0.8%	0.8%
% of FP17s Relating to Continuations	180	13,280	1.4%	1.0%	0.9%	0.9%
% of Patients satisfied with the dentistry they have received	11	11	100.0%	93.0%	92.7%	92.5%
% of Patients satisfied with the time they had to wait for an appointment	11	11	100.0%	90.8%	87.4%	87.0%

^{*} This is based on patients treated on this contract for their most recent course of treatment.



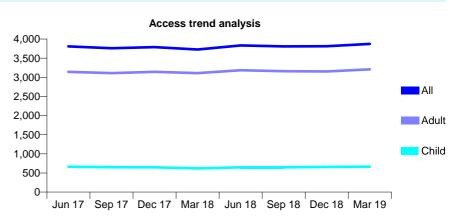
Q53 - Vital Signs At a Glance Contract Report for 324531/0001 - Year end March 2019

Name or company name	Light, Salmon, Davey, Javaid, Jain
Contract type name	GDS Contract
Purpose of contract	General
Contract start date	01/04/2006
Contract end date	

18/19 Contracted general activity (UDA)	10,389
Carry forward general activity (UDA)	0
18/19 Contracted orthodontic activity (UOA)	0
Carry forward orthodontic activity (UOA)	0
Baseline contract value	£229,022.17

ACCESS*

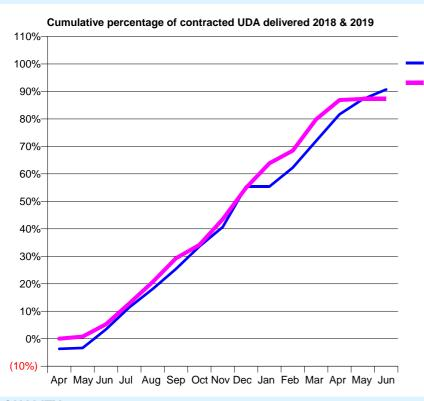




2018

2019

ACTIVITY



	Adjusted Scheduled Activ	ity (UDA)
Month	2018	2019
April	-384	0
May	-353	80
June	351	545
July	1,185	1,336
August	1,879	2,147
September	2,641	3,043
October	3,487	3,547
November	4,228	4,520
December	5,752	5,708
January	5,752	6,634
February	6,472	7,111
March	7,475	8,296
April	8,481	9,024
May	9,058	9,065
June	9,422	9,066
	,	

QUALITY

	Quantity	Base Number	Contract	AT	Region	England
% of FP17s for the same patient ID Re-attending within 3 months - Children	81	1,200	6.8%	9.3%	11.5%	11.8%
% of FP17s for the same patient ID Re-attending within 3 months - Adults	547	4,512	12.1%	12.7%	15.2%	15.7%
% of FP17s for the same patient ID Re-attending between 3 & 9 months - Children	704	1,200	58.7%	59.5%	60.2%	58.9%
% of FP17s for the same patient ID Re-attending between 3 & 9 months - Adults	1,764	4,512	39.1%	50.0%	51.8%	50.8%
% of FP17s for Band 1 Urgent Courses	340	5,075	6.7%	7.1%	8.1%	9.1%
% of FP17s Relating to Free Repair or Replacements	57	5,075	1.1%	0.8%	0.8%	0.8%
% of FP17s Relating to Continuations	54	5,075	1.1%	1.0%	0.9%	0.9%
% of Patients satisfied with the dentistry they have received	7	7	N/A	93.0%	92.7%	92.5%
% of Patients satisfied with the time they had to wait for an appointment	6	7	N/A	90.8%	87.4%	87.0%

^{*} This is based on patients treated on this contract for their most recent course of treatment.

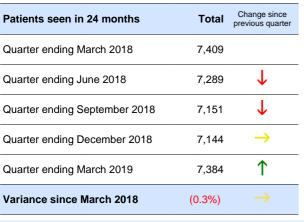


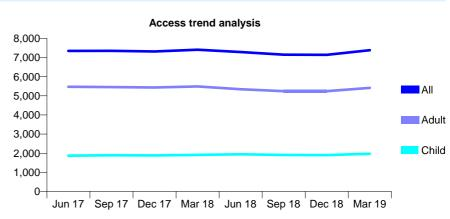
Q53 - Vital Signs At a Glance Contract Report for 325708/0006 - Year end March 2019

Name or company name	Balbir S Bhandal, Amrik S Bhandal & Baljit
Contract type name	GDS Contract
Purpose of contract	General and Orthodontic
Contract start date	01/04/2006
Contract end date	

18/19 Contracted general activity (UDA)	23,158
Carry forward general activity (UDA)	264
18/19 Contracted orthodontic activity (UOA)	203
Carry forward orthodontic activity (UOA)	8
Baseline contract value	£564,747.65

ACCESS*

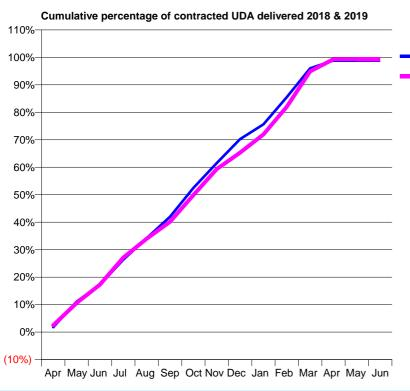




2018

2019

ACTIVITY



	Adjusted Scheduled Activ	ity (UDA)
Month	2018	2019
April	421	576
May	2,570	2,456
June	3,983	4,006
July	6,108	6,286
August	7,922	7,877
September	9,726	9,297
October	12,151	11,550
November	14,251	13,743
December	16,265	15,124
January	17,515	16,660
February	19,808	18,996
March	22,236	21,977
April	22,891	23,000
May	22,891	23,007
June	22,894	23,007

40.1E.1						
	Quantity	Base Number	Contract	AT	Region	England
% of FP17s for the same patient ID Re-attending within 3 months - Children	152	2,659	5.7%	9.3%	11.5%	11.8%
% of FP17s for the same patient ID Re-attending within 3 months - Adults	1,027	7,674	13.4%	12.7%	15.2%	15.7%
% of FP17s for the same patient ID Re-attending between 3 & 9 months - Children	1,557	2,659	58.6%	59.5%	60.2%	58.9%
% of FP17s for the same patient ID Re-attending between 3 & 9 months - Adults	4,340	7,674	56.6%	50.0%	51.8%	50.8%
% of FP17s for Band 1 Urgent Courses	634	10,506	6.0%	7.1%	8.1%	9.1%
% of FP17s Relating to Free Repair or Replacements	129	10,506	1.2%	0.8%	0.8%	0.8%
% of FP17s Relating to Continuations	104	10,506	1.0%	1.0%	0.9%	0.9%
% of Patients satisfied with the dentistry they have received	5	5	N/A	93.0%	92.7%	92.5%
% of Patients satisfied with the time they had to wait for an appointment	5	5	N/A	90.8%	87.4%	87.0%

^{*} This is based on patients treated on this contract for their most recent course of treatment.

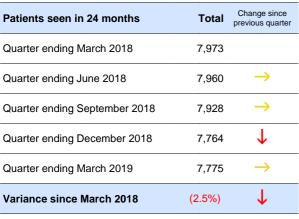


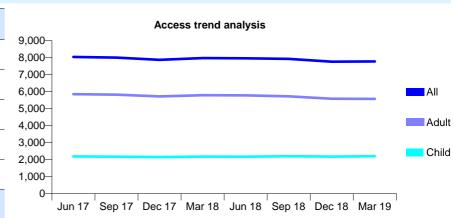
Q53 - Vital Signs At a Glance Contract Report for 331805/0002 - Year end March 2019

Name or company name	MR JS SHERGILL
Contract type name	GDS Contract
Purpose of contract	General
Contract start date	01/04/2006
Contract end date	

18/19 Contracted general activity (UDA)	19,165
Carry forward general activity (UDA)	-383
18/19 Contracted orthodontic activity (UOA)	0
Carry forward orthodontic activity (UOA)	0
Baseline contract value	£489,033.71

ACCESS*

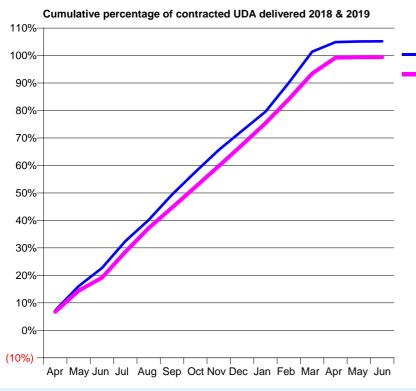




2018

2019

ACTIVITY



Adjusted Scheduled Activity (UDA)				
Month	2018	2019		
April	1,389	1,294		
May	3,077	2,765		
June	4,347	3,670		
July	6,215	5,469		
August	7,701	7,131		
September	9,462	8,557		
October	11,047	10,000		
November	12,580	11,457		
December	13,917	12,928		
January	15,248	14,448		
February	17,265	16,122		
March	19,431	17,909		
April	20,099	19,016		
May	20,145	19,046		
June	20,155	19,052		

	Quantity	Base Number	Contract	AT	Region	England
% of FP17s for the same patient ID Re-attending within 3 months - Children	178	3,069	5.8%	9.3%	11.5%	11.8%
% of FP17s for the same patient ID Re-attending within 3 months - Adults	532	6,578	8.1%	12.7%	15.2%	15.7%
% of FP17s for the same patient ID Re-attending between 3 & 9 months - Children	1,805	3,069	58.8%	59.5%	60.2%	58.9%
% of FP17s for the same patient ID Re-attending between 3 & 9 months - Adults	3,366	6,578	51.2%	50.0%	51.8%	50.8%
% of FP17s for Band 1 Urgent Courses	619	9,814	6.3%	7.1%	8.1%	9.1%
% of FP17s Relating to Free Repair or Replacements	64	9,814	0.7%	0.8%	0.8%	0.8%
% of FP17s Relating to Continuations	111	9,814	1.1%	1.0%	0.9%	0.9%
% of Patients satisfied with the dentistry they have received	3	3	N/A	93.0%	92.7%	92.5%
% of Patients satisfied with the time they had to wait for an appointment	3	3	N/A	90.8%	87.4%	87.0%

^{*} This is based on patients treated on this contract for their most recent course of treatment.

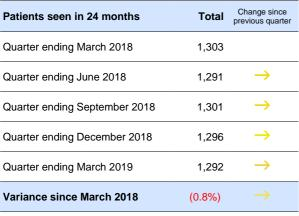


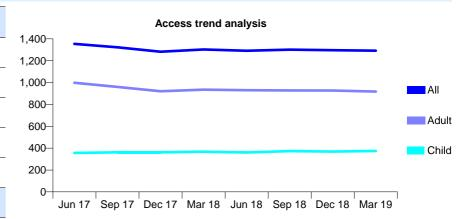
Q53 - Vital Signs At a Glance Contract Report for 331805/0003 - Year end March 2019

Name or company name	MR JS SHERGILL
Contract type name	GDS Contract
Purpose of contract	General
Contract start date	01/04/2006
Contract and date	

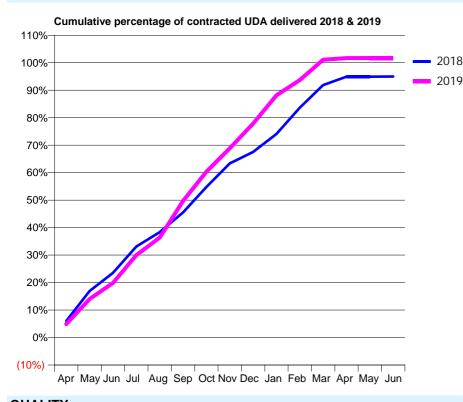
18/19 Contracted general activity (UDA)	3,550
Carry forward general activity (UDA)	0
18/19 Contracted orthodontic activity (UOA)	0
Carry forward orthodontic activity (UOA)	0
Baseline contract value	£91,559.75

ACCESS*





ACTIVITY



Adjusted Scheduled Activ	ity (UDA)
2018	2019
213	174
602	497
835	704
1,175	1,064
1,361	1,291
1,615	1,763
1,944	2,141
2,249	2,444
2,397	2,763
2,630	3,129
2,970	3,327
3,261	3,590
3,370	3,610
3,370	3,611
3,372	3,611
	2018 213 602 835 1,175 1,361 1,615 1,944 2,249 2,397 2,630 2,970 3,261 3,370 3,370

QUALITY Quantity **Base Number** Contract ΑT Region **England** 9.3% % of FP17s for the same patient ID Re-attending within 3 months - Children 5.4% 11.5% 11.8% 29 536 % of FP17s for the same patient ID Re-attending within 3 months - Adults 178 1,255 14.2% 12.7% 15.2% 15.7% % of FP17s for the same patient ID Re-attending between 3 $\&\,9$ months - Children 60.2% 324 536 60.4% 59.5% 58.9% % of FP17s for the same patient ID Re-attending between 3 & 9 months - Adults 49.6% 50.0% 51.8% 50.8% 622 1,255 % of FP17s for Band 1 Urgent Courses 141 1,738 8.1% 7.1% 8.1% 9.1% % of FP17s Relating to Free Repair or Replacements 0.8% 0.8% 16 1,738 0.9% 0.8% % of FP17s Relating to Continuations 8 1,738 0.5% 1.0% 0.9% 0.9% % of Patients satisfied with the dentistry they have received 2 3 N/A 93.0% 92.7% 92.5% % of Patients satisfied with the time they had to wait for an appointment 3 N/A 90.8% 87.4% 87.0%

^{*} This is based on patients treated on this contract for their most recent course of treatment.



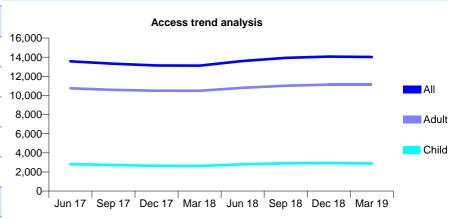
Q53 - Vital Signs At a Glance Contract Report for 334820/0001 - Year end March 2019

Name or company name	MR AS DULKU	
Contract type name	GDS Contract	
Purpose of contract	General	
Contract start date	01/04/2006	
Contract end date		

18/19 Contracted general activity (UDA)	44,202
Carry forward general activity (UDA)	-871
18/19 Contracted orthodontic activity (UOA)	0
Carry forward orthodontic activity (UOA)	0
Baseline contract value	£1,367,437.00

ACCESS*

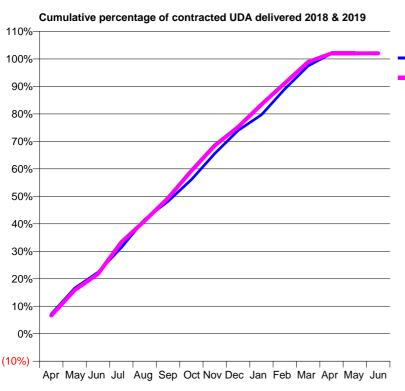




2018

2019

ACTIVITY



Adjusted Scheduled Activity (UDA)				
Month	2018	2019		
April	3,196	2,932		
May	7,330	7,011		
June	9,887	9,606		
July	13,859	14,733		
August	18,391	18,165		
September	21,285	21,819		
October	24,786	26,214		
November	28,993	30,284		
December	32,687	33,261		
January	35,206	36,868		
February	39,368	40,303		
March	43,081	43,729		
April	45,094	45,100		
May	45,077	45,096		
June	45,074	45,115		

QUALITY

	Quantity	Base Number	Contract	AT	Region	England
% of FP17s for the same patient ID Re-attending within 3 months - Children	268	5,167	5.2%	9.3%	11.5%	11.8%
% of FP17s for the same patient ID Re-attending within 3 months - Adults	2,315	20,646	11.2%	12.7%	15.2%	15.7%
% of FP17s for the same patient ID Re-attending between 3 & 9 months - Children	3,539	5,167	68.5%	59.5%	60.2%	58.9%
% of FP17s for the same patient ID Re-attending between 3 & 9 months - Adults	14,492	20,646	70.2%	50.0%	51.8%	50.8%
% of FP17s for Band 1 Urgent Courses	686	26,032	2.6%	7.1%	8.1%	9.1%
% of FP17s Relating to Free Repair or Replacements	180	26,032	0.7%	0.8%	0.8%	0.8%
% of FP17s Relating to Continuations	377	26,032	1.4%	1.0%	0.9%	0.9%
% of Patients satisfied with the dentistry they have received	14	14	100.0%	93.0%	92.7%	92.5%
% of Patients satisfied with the time they had to wait for an appointment	13	14	92.9%	90.8%	87.4%	87.0%

^{*} This is based on patients treated on this contract for their most recent course of treatment.



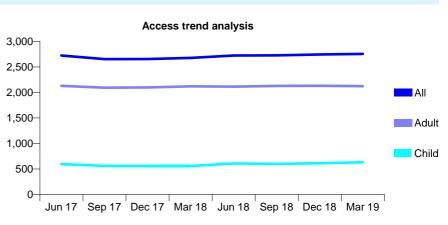
Q53 - Vital Signs At a Glance Contract Report for 339202/0001 - Year end March 2019

Name or company name	MR M FIAZ
Contract type name	GDS Contract
Purpose of contract	General
Contract start date	01/04/2006
Contract end date	

18/19 Contracted general activity (UDA)	12,500
Carry forward general activity (UDA)	0
18/19 Contracted orthodontic activity (UOA)	0
Carry forward orthodontic activity (UOA)	0
Baseline contract value	£355,515.20

ACCESS*

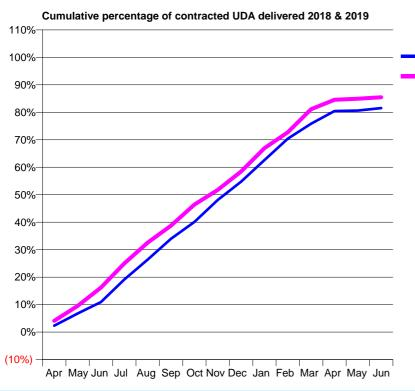




2018

2019

ACTIVITY



Adjusted Scheduled Activity (UDA				
Month	2018	2019		
April	294	514		
May	847	1,195		
June	1,365	2,025		
July	2,395	3,127		
August	3,301	4,072		
September	4,247	4,843		
October	5,012	5,802		
November	6,015	6,472		
December	6,841	7,305		
January	7,825	8,368		
February	8,800	9,092		
March	9,479	10,140		
April	10,058	10,571		
May	10,079	10,614		
June	10,190	10,683		

QO/LLITT						
	Quantity	Base Number	Contract	AT	Region	England
% of FP17s for the same patient ID Re-attending within 3 months - Children	115	740	15.5%	9.3%	11.5%	11.8%
% of FP17s for the same patient ID Re-attending within 3 months - Adults	471	2,227	21.1%	12.7%	15.2%	15.7%
% of FP17s for the same patient ID Re-attending between 3 & 9 months - Children	204	740	27.6%	59.5%	60.2%	58.9%
% of FP17s for the same patient ID Re-attending between 3 & 9 months - Adults	563	2,227	25.3%	50.0%	51.8%	50.8%
% of FP17s for Band 1 Urgent Courses	426	2,905	14.7%	7.1%	8.1%	9.1%
% of FP17s Relating to Free Repair or Replacements	56	2,905	1.9%	0.8%	0.8%	0.8%
% of FP17s Relating to Continuations	64	2,905	2.2%	1.0%	0.9%	0.9%
% of Patients satisfied with the dentistry they have received	8	8	N/A	93.0%	92.7%	92.5%
% of Patients satisfied with the time they had to wait for an appointment	8	8	N/A	90.8%	87.4%	87.0%

^{*} This is based on patients treated on this contract for their most recent course of treatment.

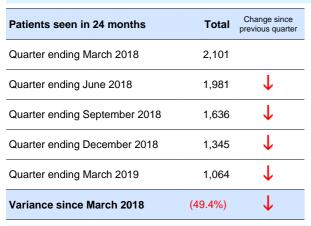


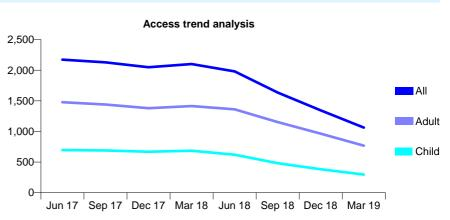
Q53 - Vital Signs At a Glance Contract Report for 339245/0001 - Year end March 2019

Name or company name	MR SS TIWANA
Contract type name	GDS Contract
Purpose of contract	General
Contract start date	01/04/2006
Contract end date	10/05/2018

18/19 Contracted general activity (UDA)	763
Carry forward general activity (UDA)	0
18/19 Contracted orthodontic activity (UOA)	0
Carry forward orthodontic activity (UOA)	0
Baseline contract value	£16,751.51

ACCESS*

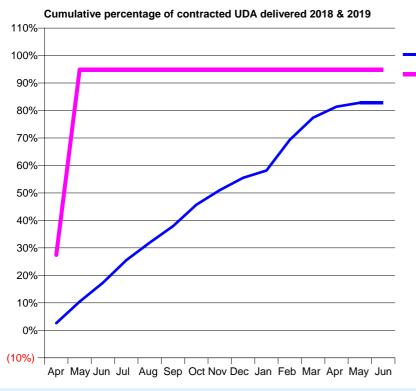




2018

2019

ACTIVITY



Adjusted Scheduled Activity (UDA)					
Month	2018	2019			
April	181	209			
May	722	724			
June	1,198	724			
July	1,765	724			
August	2,206	724			
September	2,622	724			
October	3,161	724			
November	3,529	724			
December	3,836	724			
January	4,021	724			
February	4,793	724			
March	5,353	724			
April	5,628	724			
May	5,726	724			
June	5,726	724			

	Quantity	Base Number	Contract	AT	Region	England
% of FP17s for the same patient ID Re-attending within 3 months - Children	13	130	10.0%	9.3%	11.5%	11.8%
% of FP17s for the same patient ID Re-attending within 3 months - Adults	50	339	14.7%	12.7%	15.2%	15.7%
% of FP17s for the same patient ID Re-attending between 3 & 9 months - Children	85	130	65.4%	59.5%	60.2%	58.9%
% of FP17s for the same patient ID Re-attending between 3 & 9 months - Adults	158	339	46.6%	50.0%	51.8%	50.8%
% of FP17s for Band 1 Urgent Courses	20	329	6.1%	7.1%	8.1%	9.1%
% of FP17s Relating to Free Repair or Replacements	0	329	0.0%	0.8%	0.8%	0.8%
% of FP17s Relating to Continuations	9	329	2.7%	1.0%	0.9%	0.9%
% of Patients satisfied with the dentistry they have received	0	0	N/A	93.0%	92.7%	92.5%
% of Patients satisfied with the time they had to wait for an appointment	0	0	N/A	90.8%	87.4%	87.0%

^{*} This is based on patients treated on this contract for their most recent course of treatment.



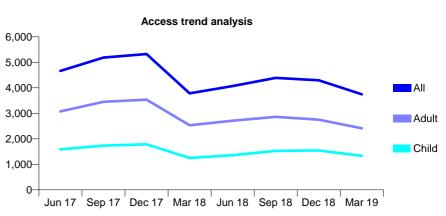
Q53 - Vital Signs At a Glance Contract Report for 339830/0001 - Year end March 2019

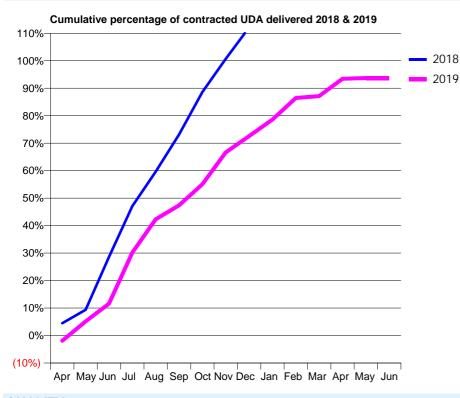
Name or company name	Dehal, Thandi and Chana
Contract type name	GDS Contract
Purpose of contract	General
Contract start date	01/04/2006
Contract end date	

18/19 Contracted general activity (UDA)	10,525
Carry forward general activity (UDA)	421
18/19 Contracted orthodontic activity (UOA)	0
Carry forward orthodontic activity (UOA)	0
Baseline contract value	£254,272.39

ACCESS*







	Adjusted Scheduled Activity (UDA)		
Month	2018	2019	
April	470	-204	
May	988	543	
June	3,006	1,218	
July	4,955	3,176	
August	6,277	4,453	
September	7,695	4,985	
October	9,326	5,795	
November	10,598	7,016	
December	11,796	7,638	
January	11,901	8,272	
February	11,931	9,098	
March	11,976	9,168	
April	11,983	9,836	
May	11,983	9,864	
June	11,983	9,864	

QUALITY						
	Quantity	Base Number	Contract	AT	Region	England
% of FP17s for the same patient ID Re-attending within 3 months - Children	86	2,002	4.3%	9.3%	11.5%	11.8%
% of FP17s for the same patient ID Re-attending within 3 months - Adults	218	2,958	7.4%	12.7%	15.2%	15.7%
% of FP17s for the same patient ID Re-attending between 3 & 9 months - Children	684	2,002	34.2%	59.5%	60.2%	58.9%
% of FP17s for the same patient ID Re-attending between 3 & 9 months - Adults	936	2,958	31.6%	50.0%	51.8%	50.8%
% of FP17s for Band 1 Urgent Courses	151	5,271	2.9%	7.1%	8.1%	9.1%
% of FP17s Relating to Free Repair or Replacements	41	5,271	0.8%	0.8%	0.8%	0.8%
% of FP17s Relating to Continuations	88	5,271	1.7%	1.0%	0.9%	0.9%
% of Patients satisfied with the dentistry they have received	2	2	N/A	93.0%	92.7%	92.5%
% of Patients satisfied with the time they had to wait for an appointment	2	2	N/A	90.8%	87.4%	87.0%

^{*} This is based on patients treated on this contract for their most recent course of treatment.



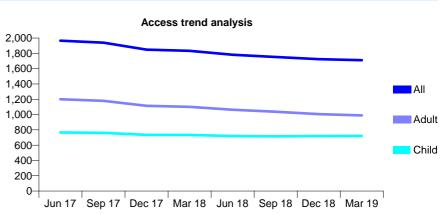
Q53 - Vital Signs At a Glance Contract Report for 340936/0001 - Year end March 2019

Name or company name	MRS S RAHIMI
Contract type name	GDS Contract
Purpose of contract	General
Contract start date	01/04/2006
Contract end date	

18/19 Contracted general activity (UDA)	5,948
Carry forward general activity (UDA)	-65
18/19 Contracted orthodontic activity (UOA)	0
Carry forward orthodontic activity (UOA)	0
Baseline contract value	£179,176.44

ACCESS*

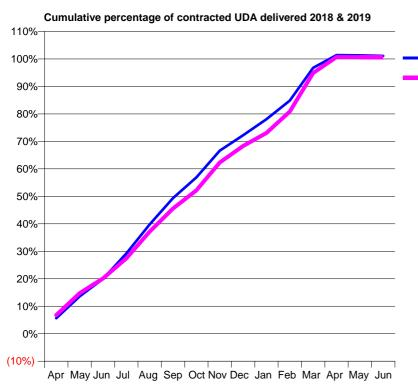




2018

2019

ACTIVITY



	Adjusted Scheduled Activ	ity (UDA)
Month	2018	2019
April	336	404
May	808	879
June	1,186	1,196
July	1,737	1,631
August	2,368	2,211
September	2,935	2,710
October	3,384	3,103
November	3,962	3,706
December	4,295	4,063
January	4,642	4,346
February	5,046	4,808
March	5,755	5,644
April	6,030	5,990
May	6,026	5,987
June	6,014	5,987

QUALITY

QO/LETT						
	Quantity	Base Number	Contract	AT	Region	England
% of FP17s for the same patient ID Re-attending within 3 months - Children	125	1,272	9.8%	9.3%	11.5%	11.8%
% of FP17s for the same patient ID Re-attending within 3 months - Adults	293	1,632	18.0%	12.7%	15.2%	15.7%
% of FP17s for the same patient ID Re-attending between 3 & 9 months - Children	879	1,272	69.1%	59.5%	60.2%	58.9%
% of FP17s for the same patient ID Re-attending between 3 & 9 months - Adults	1,067	1,632	65.4%	50.0%	51.8%	50.8%
% of FP17s for Band 1 Urgent Courses	174	2,908	6.0%	7.1%	8.1%	9.1%
% of FP17s Relating to Free Repair or Replacements	72	2,908	2.5%	0.8%	0.8%	0.8%
% of FP17s Relating to Continuations	10	2,908	0.3%	1.0%	0.9%	0.9%
% of Patients satisfied with the dentistry they have received	1	1	N/A	93.0%	92.7%	92.5%
% of Patients satisfied with the time they had to wait for an appointment	1	1	N/A	90.8%	87.4%	87.0%

^{*} This is based on patients treated on this contract for their most recent course of treatment.



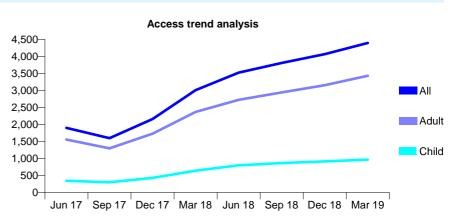
Q53 - Vital Signs At a Glance Contract Report for 342807/0001 - Year end March 2019

Name or company name	MR HM MOSTAFA
Contract type name	GDS Contract
Purpose of contract	General
Contract start date	21/08/2006
Contract end date	

18/19 Contracted general activity (UDA)	14,716
Carry forward general activity (UDA)	0
18/19 Contracted orthodontic activity (UOA)	0
Carry forward orthodontic activity (UOA)	0
Baseline contract value	£363,052.75

ACCESS*

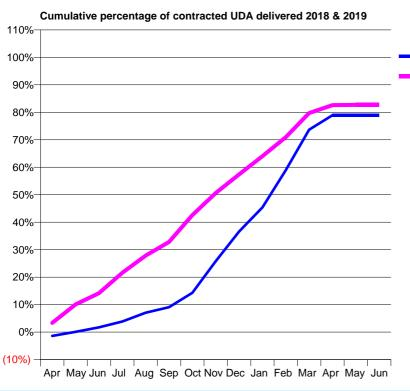
Patients seen in 24 months	Total	Change since previous quarter
Quarter ending March 2018	3,008	
Quarter ending June 2018	3,524	1
Quarter ending September 2018	3,808	1
Quarter ending December 2018	4,068	1
Quarter ending March 2019	4,398	1
Variance since March 2018	46.2%	↑



2018

2019

ACTIVITY



	Adjusted Scheduled Act	ivity (UDA)
Month	2018	2019
April	-114	494
May	8	1,485
June	140	2,084
July	312	3,176
August	572	4,098
September	732	4,828
October	1,156	6,268
November	2,085	7,451
December	2,955	8,442
January	3,665	9,424
February	4,760	10,444
March	5,949	11,734
April	6,373	12,158
May	6,374	12,168
June	6,374	12,170

46.1						
	Quantity	Base Number	Contract	AT	Region	England
% of FP17s for the same patient ID Re-attending within 3 months - Children	90	1,468	6.1%	9.3%	11.5%	11.8%
% of FP17s for the same patient ID Re-attending within 3 months - Adults	729	4,989	14.6%	12.7%	15.2%	15.7%
% of FP17s for the same patient ID Re-attending between 3 & 9 months - Children	758	1,468	51.6%	59.5%	60.2%	58.9%
% of FP17s for the same patient ID Re-attending between 3 & 9 months - Adults	2,137	4,989	42.8%	50.0%	51.8%	50.8%
% of FP17s for Band 1 Urgent Courses	599	6,403	9.4%	7.1%	8.1%	9.1%
% of FP17s Relating to Free Repair or Replacements	54	6,403	0.8%	0.8%	0.8%	0.8%
% of FP17s Relating to Continuations	21	6,403	0.3%	1.0%	0.9%	0.9%
% of Patients satisfied with the dentistry they have received	0	0	N/A	93.0%	92.7%	92.5%
% of Patients satisfied with the time they had to wait for an appointment	0	0	N/A	90.8%	87.4%	87.0%

^{*} This is based on patients treated on this contract for their most recent course of treatment.



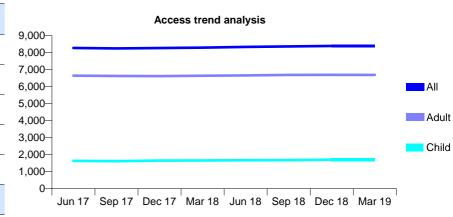
Q53 - Vital Signs At a Glance Contract Report for 343609/0001 - Year end March 2019

Name or company name	MR A SAGHIR
Contract type name	GDS Contract
Purpose of contract	General
Contract start date	01/04/2006
Contract end date	

18/19 Contracted general activity (UDA)	22,885
Carry forward general activity (UDA)	0
18/19 Contracted orthodontic activity (UOA)	0
Carry forward orthodontic activity (UOA)	0
Baseline contract value	£653,844.43

ACCESS*

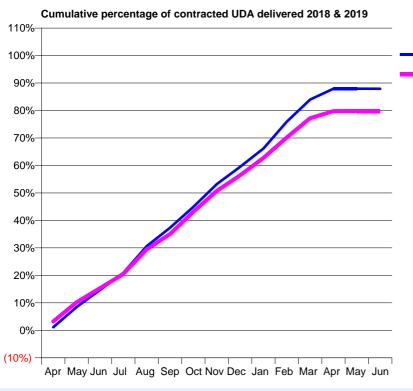
Patients seen in 24 months	Total	Change since previous quarter
Quarter ending March 2018	8,297	
Quarter ending June 2018	8,335	\rightarrow
Quarter ending September 2018	8,368	\rightarrow
Quarter ending December 2018	8,395	\rightarrow
Quarter ending March 2019	8,396	\rightarrow
Variance since March 2018	1.2%	\rightarrow



2018

2019

ACTIVITY



Adjusted Scheduled Activity (UDA			
Month	2018	2019	
April	257	746	
May	1,945	2,334	
June	3,355	3,508	
July	4,786	4,689	
August	7,004	6,746	
September	8,537	8,017	
October	10,280	9,879	
November	12,172	11,605	
December	13,615	12,902	
January	15,144	14,357	
February	17,382	16,061	
March	19,219	17,665	
April	20,121	18,255	
May	20,122	18,265	
June	20,118	18,263	

	Quantity	Base Number	Contract	AT	Region	England
% of FP17s for the same patient ID Re-attending within 3 months - Children	139	2,370	5.9%	9.3%	11.5%	11.8%
% of FP17s for the same patient ID Re-attending within 3 months - Adults	1,121	8,428	13.3%	12.7%	15.2%	15.7%
% of FP17s for the same patient ID Re-attending between 3 & 9 months - Children	1,198	2,370	50.5%	59.5%	60.2%	58.9%
% of FP17s for the same patient ID Re-attending between 3 & 9 months - Adults	3,815	8,428	45.3%	50.0%	51.8%	50.8%
% of FP17s for Band 1 Urgent Courses	705	9,974	7.1%	7.1%	8.1%	9.1%
% of FP17s Relating to Free Repair or Replacements	144	9,974	1.4%	0.8%	0.8%	0.8%
% of FP17s Relating to Continuations	39	9,974	0.4%	1.0%	0.9%	0.9%
% of Patients satisfied with the dentistry they have received	1	2	N/A	93.0%	92.7%	92.5%
% of Patients satisfied with the time they had to wait for an appointment	1	2	N/A	90.8%	87.4%	87.0%

^{*} This is based on patients treated on this contract for their most recent course of treatment.



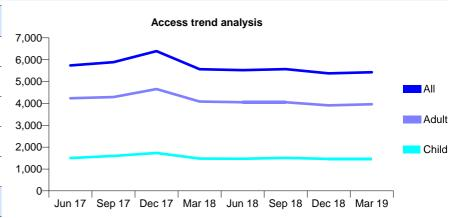
Q53 - Vital Signs At a Glance Contract Report for 345423/0001 - Year end March 2019

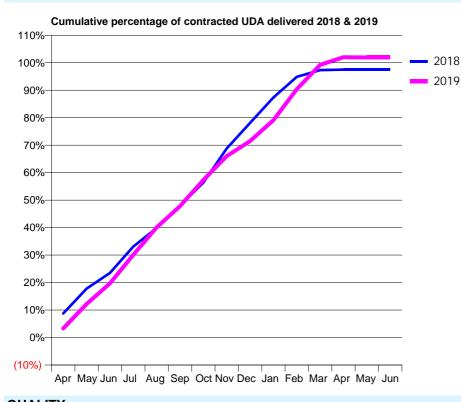
Name or company name	MR T MOODLEY
Contract type name	GDS Contract
Purpose of contract	General
Contract start date	01/04/2006
Contract and date	

18/19 Contracted general activity (UDA)	14,129
Carry forward general activity (UDA)	354
18/19 Contracted orthodontic activity (UOA)	0
Carry forward orthodontic activity (UOA)	0
Baseline contract value	£377,999.09

ACCESS*

Patients seen in 24 months	Total	Change since previous quarter
Quarter ending March 2018	5,564	
Quarter ending June 2018	5,522	\rightarrow
Quarter ending September 2018	5,567	\rightarrow
Quarter ending December 2018	5,375	1
Quarter ending March 2019	5,428	\rightarrow
Variance since March 2018	(2.4%)	Ţ





	Adjusted Scheduled Activ	ity (UDA)
Month	2018	2019
April	1,235	468
May	2,515	1,727
June	3,321	2,784
July	4,679	4,254
August	5,634	5,662
September	6,771	6,754
October	7,965	8,101
November	9,721	9,323
December	11,034	10,100
January	12,342	11,180
February	13,405	12,772
March	13,751	14,021
April	13,775	14,413
May	13,775	14,399
June	13,775	14,399

QUALITY						
	Quantity	Base Number	Contract	AT	Region	England
% of FP17s for the same patient ID Re-attending within 3 months - Children	133	2,183	6.1%	9.3%	11.5%	11.8%
% of FP17s for the same patient ID Re-attending within 3 months - Adults	464	4,799	9.7%	12.7%	15.2%	15.7%
% of FP17s for the same patient ID Re-attending between 3 & 9 months - Children	1,047	2,183	48.0%	59.5%	60.2%	58.9%
% of FP17s for the same patient ID Re-attending between 3 & 9 months - Adults	1,701	4,799	35.4%	50.0%	51.8%	50.8%
% of FP17s for Band 1 Urgent Courses	339	7,159	4.7%	7.1%	8.1%	9.1%
% of FP17s Relating to Free Repair or Replacements	65	7,159	0.9%	0.8%	0.8%	0.8%
% of FP17s Relating to Continuations	153	7,159	2.1%	1.0%	0.9%	0.9%
% of Patients satisfied with the dentistry they have received	2	2	N/A	93.0%	92.7%	92.5%
% of Patients satisfied with the time they had to wait for an appointment	2	2	N/A	90.8%	87.4%	87.0%

^{*} This is based on patients treated on this contract for their most recent course of treatment.



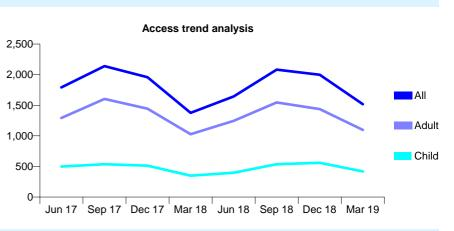
Q53 - Vital Signs At a Glance Contract Report for 358584/0001 - Year end March 2019

Name or company name	MR A PANDEY
Contract type name	GDS Contract
Purpose of contract	General
Contract start date	01/04/2006
Contract end date	

18/19 Contracted general activity (UDA)	7,523
Carry forward general activity (UDA)	-150
18/19 Contracted orthodontic activity (UOA)	0
Carry forward orthodontic activity (UOA)	0
Baseline contract value	£282,560.90

ACCESS*

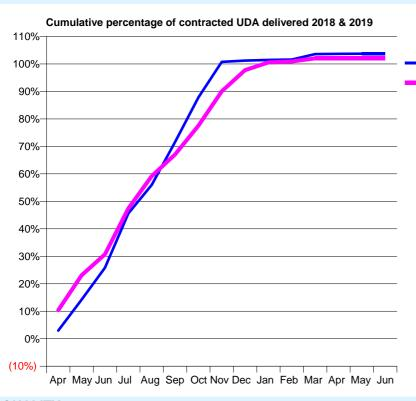




2018

2019

ACTIVITY



Adjusted Scheduled Activity (UDA)					
Month	2018	2019			
April	222	782			
May	1,071	1,738			
June	1,943	2,310			
July	3,430	3,566			
August	4,209	4,451			
September	5,383	5,042			
October	6,604	5,832			
November	7,580	6,772			
December	7,614	7,354			
January	7,633	7,565			
February	7,643	7,590			
March	7,792	7,675			
April	7,797	7,675			
May	7,804	7,675			
June	7,804	7,675			

QUALITY

407.						
	Quantity	Base Number	Contract	AT	Region	England
% of FP17s for the same patient ID Re-attending within 3 months - Children	37	656	5.6%	9.3%	11.5%	11.8%
% of FP17s for the same patient ID Re-attending within 3 months - Adults	162	1,788	9.1%	12.7%	15.2%	15.7%
% of FP17s for the same patient ID Re-attending between 3 & 9 months - Children	191	656	29.1%	59.5%	60.2%	58.9%
% of FP17s for the same patient ID Re-attending between 3 & 9 months - Adults	504	1,788	28.2%	50.0%	51.8%	50.8%
% of FP17s for Band 1 Urgent Courses	301	2,433	12.4%	7.1%	8.1%	9.1%
% of FP17s Relating to Free Repair or Replacements	27	2,433	1.1%	0.8%	0.8%	0.8%
% of FP17s Relating to Continuations	17	2,433	0.7%	1.0%	0.9%	0.9%
% of Patients satisfied with the dentistry they have received	0	0	N/A	93.0%	92.7%	92.5%
% of Patients satisfied with the time they had to wait for an appointment	0	0	N/A	90.8%	87.4%	87.0%

^{*} This is based on patients treated on this contract for their most recent course of treatment.



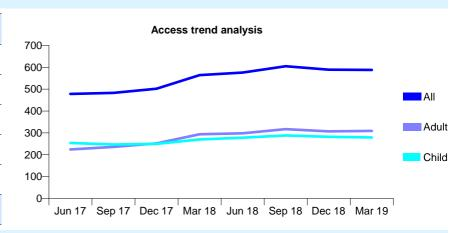
Q53 - Vital Signs At a Glance Contract Report for 499579/0001 - Year end March 2019

Name or company name	MR SR GIBSON-SEXTON
Contract type name	GDS Contract
Purpose of contract	General
Contract start date	01/12/2015
Contract end date	

18/19 Contracted general activity (UDA)	1,192
Carry forward general activity (UDA)	0
18/19 Contracted orthodontic activity (UOA)	0
Carry forward orthodontic activity (UOA)	0
Baseline contract value	£26,294.08

ACCESS*

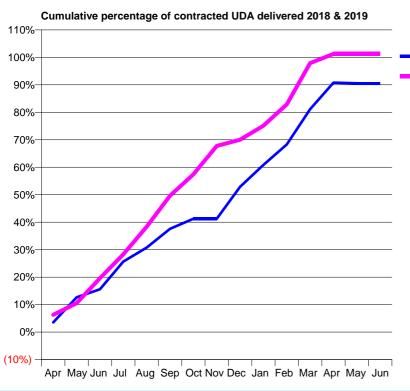
Patients seen in 24 months	Total	Change since previous quarter
Quarter ending March 2018	564	
Quarter ending June 2018	576	1
Quarter ending September 2018	605	1
Quarter ending December 2018	589	1
Quarter ending March 2019	588	\rightarrow
Variance since March 2018	4.3%	1



2018

2019

ACTIVITY



Adjusted Scheduled Activity (UDA)				
Month	2018	2019		
April	42	75		
May	151	126		
June	186	234		
July	306	338		
August	367	457		
September	448	592		
October	492	685		
November	492	808		
December	630	835		
January	725	895		
February	814	988		
March	967	1,167		
April	1,082	1,207		
May	1,079	1,207		
June	1,079	1,207		

QUALITY

QO/LETT 1						
	Quantity	Base Number	Contract	AT	Region	England
% of FP17s for the same patient ID Re-attending within 3 months - Children	19	464	4.1%	9.3%	11.5%	11.8%
% of FP17s for the same patient ID Re-attending within 3 months - Adults	58	450	12.9%	12.7%	15.2%	15.7%
% of FP17s for the same patient ID Re-attending between 3 & 9 months - Children	325	464	70.0%	59.5%	60.2%	58.9%
% of FP17s for the same patient ID Re-attending between 3 & 9 months - Adults	283	450	62.9%	50.0%	51.8%	50.8%
% of FP17s for Band 1 Urgent Courses	44	893	4.9%	7.1%	8.1%	9.1%
% of FP17s Relating to Free Repair or Replacements	4	893	0.4%	0.8%	0.8%	0.8%
% of FP17s Relating to Continuations	2	893	0.2%	1.0%	0.9%	0.9%
% of Patients satisfied with the dentistry they have received	1	1	N/A	93.0%	92.7%	92.5%
% of Patients satisfied with the time they had to wait for an appointment	0	1	N/A	90.8%	87.4%	87.0%

^{*} This is based on patients treated on this contract for their most recent course of treatment.

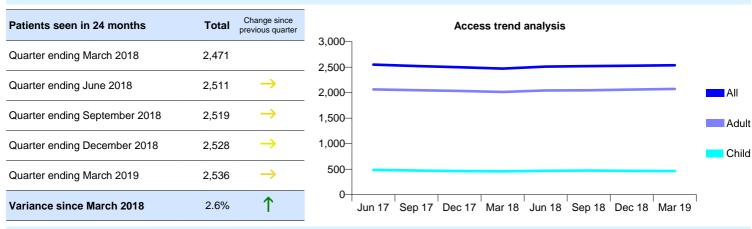


Q53 - Vital Signs At a Glance Contract Report for 564931/0001 - Year end March 2019

Name or company name	MR PC SEE
Contract type name	GDS Contract
Purpose of contract	General
Contract start date	01/04/2006
Contract end date	

18/19 Contracted general activity (UDA)	7,635
Carry forward general activity (UDA)	-152
18/19 Contracted orthodontic activity (UOA)	0
Carry forward orthodontic activity (UOA)	0
Baseline contract value	£192,130.09

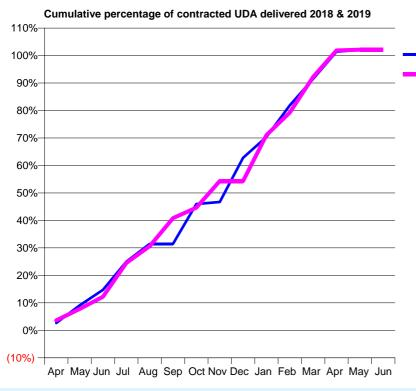
ACCESS*



2018

2019

ACTIVITY



Adjusted Scheduled Activity (UDA)				
Month	2018	2019		
April	203	277		
May	692	593		
June	1,123	933		
July	1,907	1,870		
August	2,402	2,340		
September	2,402	3,115		
October	3,510	3,410		
November	3,565	4,147		
December	4,792	4,147		
January	5,375	5,424		
February	6,251	6,052		
March	6,985	7,040		
April	7,739	7,776		
May	7,798	7,798		
June	7,798	7,798		

	Quantity	Base Number	Contract	AT	Region	England
% of FP17s for the same patient ID Re-attending within 3 months - Children	34	594	5.7%	9.3%	11.5%	11.8%
% of FP17s for the same patient ID Re-attending within 3 months - Adults	788	3,286	24.0%	12.7%	15.2%	15.7%
% of FP17s for the same patient ID Re-attending between 3 & 9 months - Children	286	594	48.1%	59.5%	60.2%	58.9%
% of FP17s for the same patient ID Re-attending between 3 & 9 months - Adults	1,497	3,286	45.6%	50.0%	51.8%	50.8%
% of FP17s for Band 1 Urgent Courses	552	3,842	14.4%	7.1%	8.1%	9.1%
% of FP17s Relating to Free Repair or Replacements	196	3,842	5.1%	0.8%	0.8%	0.8%
% of FP17s Relating to Continuations	134	3,842	3.5%	1.0%	0.9%	0.9%
% of Patients satisfied with the dentistry they have received	7	7	N/A	93.0%	92.7%	92.5%
% of Patients satisfied with the time they had to wait for an appointment	7	7	N/A	90.8%	87.4%	87.0%

^{*} This is based on patients treated on this contract for their most recent course of treatment.

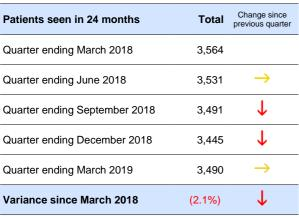


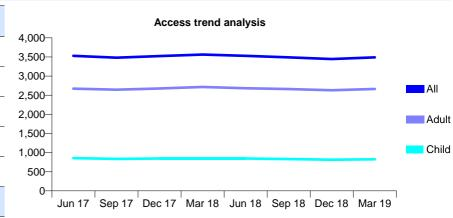
Q53 - Vital Signs At a Glance Contract Report for 569925/0001 - Year end March 2019

Name or company name	MR AR ASHTON
Contract type name	GDS Contract
Purpose of contract	General
Contract start date	01/04/2006
Contract and date	

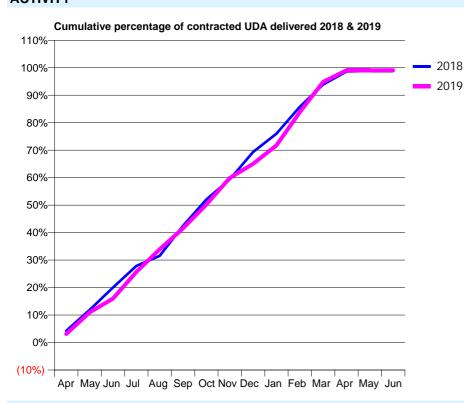
18/19 Contracted general activity (UDA)	9,986
Carry forward general activity (UDA)	117
18/19 Contracted orthodontic activity (UOA)	0
Carry forward orthodontic activity (UOA)	0
Baseline contract value	£248,332.69

ACCESS*





ACTIVITY



	Adjusted Scheduled Activi	ty (UDA)
Month	2018	2019
April	425	308
May	1,185	1,094
June	1,998	1,596
July	2,784	2,563
August	3,152	3,390
September	4,241	4,149
October	5,200	5,014
November	5,927	5,981
December	6,922	6,492
January	7,588	7,165
February	8,564	8,372
March	9,376	9,469
April	9,847	9,894
May	9,868	9,894
June	9,868	9,895

QUALITY						
	Quantity	Base Number	Contract	AT	Region	England
% of FP17s for the same patient ID Re-attending within 3 months - Children	54	1,152	4.7%	9.3%	11.5%	11.8%
% of FP17s for the same patient ID Re-attending within 3 months - Adults	285	3,439	8.3%	12.7%	15.2%	15.7%
% of FP17s for the same patient ID Re-attending between 3 & 9 months - Children	645	1,152	56.0%	59.5%	60.2%	58.9%
% of FP17s for the same patient ID Re-attending between 3 & 9 months - Adults	1,994	3,439	58.0%	50.0%	51.8%	50.8%
% of FP17s for Band 1 Urgent Courses	219	4,564	4.8%	7.1%	8.1%	9.1%
% of FP17s Relating to Free Repair or Replacements	27	4,564	0.6%	0.8%	0.8%	0.8%
% of FP17s Relating to Continuations	74	4,564	1.6%	1.0%	0.9%	0.9%
% of Patients satisfied with the dentistry they have received	1	1	N/A	93.0%	92.7%	92.5%
% of Patients satisfied with the time they had to wait for an appointment	0	1	N/A	90.8%	87.4%	87.0%

^{*} This is based on patients treated on this contract for their most recent course of treatment.

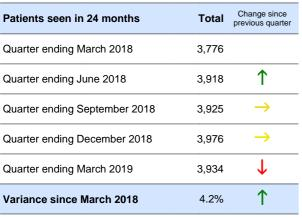


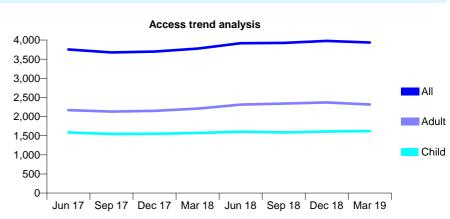
Q53 - Vital Signs At a Glance Contract Report for 574422/0001 - Year end March 2019

Name or company name	MR R OSMAN
Contract type name	GDS Contract
Purpose of contract	General and Orthodontic
Contract start date	01/04/2006
Contract end date	

18/19 Contracted general activity (UDA)	5,528
Carry forward general activity (UDA)	176
18/19 Contracted orthodontic activity (UOA)	1,188
Carry forward orthodontic activity (UOA)	9
Baseline contract value	£211,722.91

ACCESS*

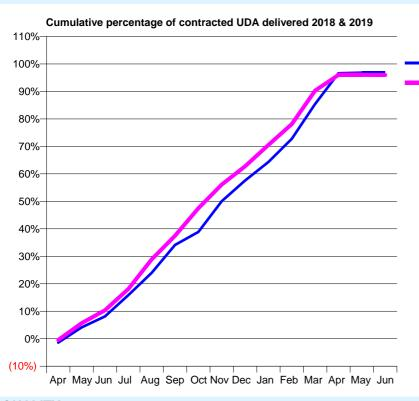




2018

2019

ACTIVITY



	Adjusted Scheduled Activ	ity (UDA)
Month	2018	2019
April	-78	-26
May	228	314
June	449	572
July	876	1,000
August	1,327	1,595
September	1,886	2,070
October	2,149	2,625
November	2,766	3,101
December	3,182	3,468
January	3,556	3,899
February	4,022	4,319
March	4,722	4,991
April	5,341	5,306
May	5,351	5,307
June	5,351	5,305

QUALITY

	Quantity	Base Number	Contract	AT	Region	England
% of FP17s for the same patient ID Re-attending within 3 months - Children	313	2,516	12.4%	9.3%	11.5%	11.8%
% of FP17s for the same patient ID Re-attending within 3 months - Adults	530	3,072	17.3%	12.7%	15.2%	15.7%
% of FP17s for the same patient ID Re-attending between 3 & 9 months - Children	1,406	2,516	55.9%	59.5%	60.2%	58.9%
% of FP17s for the same patient ID Re-attending between 3 & 9 months - Adults	1,499	3,072	48.8%	50.0%	51.8%	50.8%
% of FP17s for Band 1 Urgent Courses	160	2,853	5.6%	7.1%	8.1%	9.1%
% of FP17s Relating to Free Repair or Replacements	28	2,853	1.0%	0.8%	0.8%	0.8%
% of FP17s Relating to Continuations	57	2,853	2.0%	1.0%	0.9%	0.9%
% of Patients satisfied with the dentistry they have received	6	6	N/A	93.0%	92.7%	92.5%
% of Patients satisfied with the time they had to wait for an appointment	6	6	N/A	90.8%	87.4%	87.0%

^{*} This is based on patients treated on this contract for their most recent course of treatment.

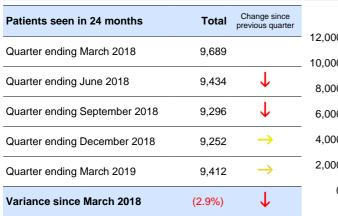


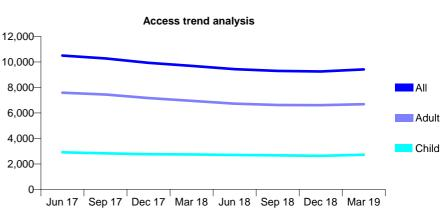
Q53 - Vital Signs At a Glance Contract Report for 574422/0002 - Year end March 2019

Name or company name	MR R OSMAN
Contract type name	GDS Contract
Purpose of contract	General and Orthodontic
Contract start date	01/04/2006
Contract end date	

18/19 Contracted general activity (UDA)	30,693
Carry forward general activity (UDA)	0
18/19 Contracted orthodontic activity (UOA)	1,672
Carry forward orthodontic activity (UOA)	-1
Baseline contract value	£913,267.46

ACCESS*

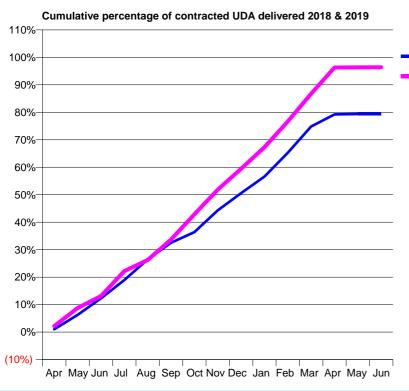




2018

2019

ACTIVITY



	Adjusted Scheduled Activ	vity (UDA)
Month	2018	2019
April	320	676
May	1,923	2,698
June	3,771	4,023
July	5,813	6,820
August	8,121	8,065
September	9,974	10,340
October	11,171	13,158
November	13,594	15,915
December	15,519	18,235
January	17,371	20,651
February	20,038	23,530
March	22,968	26,625
April	24,317	29,559
May	24,363	29,571
June	24,363	29,581

QO/LETT 1						
	Quantity	Base Number	Contract	AT	Region	England
% of FP17s for the same patient ID Re-attending within 3 months - Children	609	4,039	15.1%	9.3%	11.5%	11.8%
% of FP17s for the same patient ID Re-attending within 3 months - Adults	1,865	8,414	22.2%	12.7%	15.2%	15.7%
% of FP17s for the same patient ID Re-attending between 3 & 9 months - Children	1,724	4,039	42.7%	59.5%	60.2%	58.9%
% of FP17s for the same patient ID Re-attending between 3 & 9 months - Adults	3,307	8,414	39.3%	50.0%	51.8%	50.8%
% of FP17s for Band 1 Urgent Courses	1,135	12,309	9.2%	7.1%	8.1%	9.1%
% of FP17s Relating to Free Repair or Replacements	270	12,309	2.2%	0.8%	0.8%	0.8%
% of FP17s Relating to Continuations	263	12,309	2.1%	1.0%	0.9%	0.9%
% of Patients satisfied with the dentistry they have received	11	12	91.7%	93.0%	92.7%	92.5%
% of Patients satisfied with the time they had to wait for an appointment	11	12	91.7%	90.8%	87.4%	87.0%

^{*} This is based on patients treated on this contract for their most recent course of treatment.

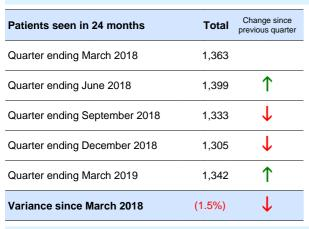


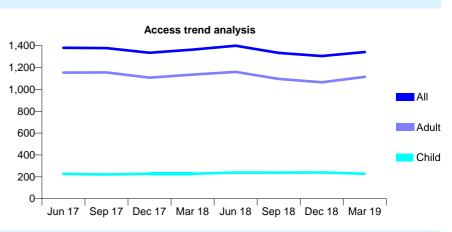
Q53 - Vital Signs At a Glance Contract Report for 574546/0001 - Year end March 2019

Name or company name	MR PS THIARA
Contract type name	GDS Contract
Purpose of contract	General
Contract start date	01/04/2006
Contract end date	

18/19 Contracted general activity (UDA)	2,900
Carry forward general activity (UDA)	0
18/19 Contracted orthodontic activity (UOA)	0
Carry forward orthodontic activity (UOA)	0
Baseline contract value	£74,493.69

ACCESS*

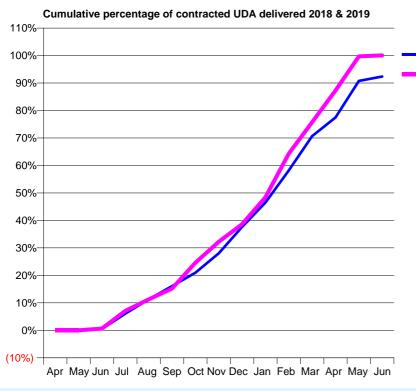




2018

2019

ACTIVITY



Adjusted Scheduled Activity (UDA)					
Month		2018	2019		
April		0	0		
May		0	0		
June		14	18		
July		176	206		
August		326	326		
September		467	440		
October		608	713		
November		813	934		
December		1,091	1,121		
January		1,349	1,405		
February		1,688	1,865		
March		2,049	2,196		
April		2,246	2,530		
May		2,632	2,891		
June		2,679	2,901		

	Quantity	Base Number	Contract	AT	Region	England
% of FP17s for the same patient ID Re-attending within 3 months - Children	3	203	1.5%	9.3%	11.5%	11.8%
% of FP17s for the same patient ID Re-attending within 3 months - Adults	26	912	2.9%	12.7%	15.2%	15.7%
% of FP17s for the same patient ID Re-attending between 3 & 9 months - Children	60	203	29.6%	59.5%	60.2%	58.9%
% of FP17s for the same patient ID Re-attending between 3 & 9 months - Adults	235	912	25.8%	50.0%	51.8%	50.8%
% of FP17s for Band 1 Urgent Courses	0	1,128	0.0%	7.1%	8.1%	9.1%
% of FP17s Relating to Free Repair or Replacements	0	1,128	0.0%	0.8%	0.8%	0.8%
% of FP17s Relating to Continuations	0	1,128	0.0%	1.0%	0.9%	0.9%
% of Patients satisfied with the dentistry they have received	1	1	N/A	93.0%	92.7%	92.5%
% of Patients satisfied with the time they had to wait for an appointment	1	1	N/A	90.8%	87.4%	87.0%

^{*} This is based on patients treated on this contract for their most recent course of treatment.



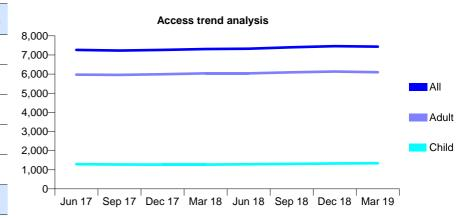
Q53 - Vital Signs At a Glance Contract Report for 575186/0002 - Year end March 2019

Name or company name	A Khetia and S Mehra
Contract type name	Pilot Contract
Purpose of contract	General
Contract start date	01/04/2006
Contract end date	

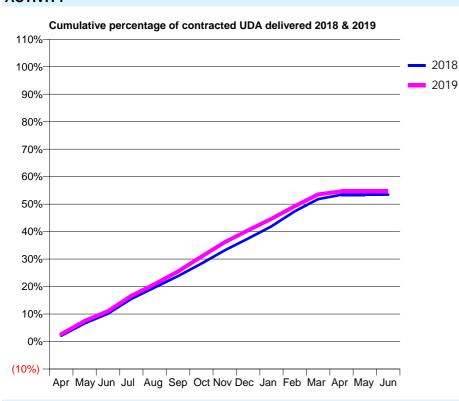
18/19 Contracted general activity (UDA)	23,300
Carry forward general activity (UDA)	0
18/19 Contracted orthodontic activity (UOA)	0
Carry forward orthodontic activity (UOA)	0
Baseline contract value	£702,257.41

ACCESS*





ACTIVITY



Adjusted Scheduled Activity (UDA)					
2018	2019				
495	618				
1,536	1,746				
2,368	2,577				
3,617	3,869				
4,582	4,870				
5,550	5,939				
6,605	7,193				
7,734	8,425				
8,730	9,427				
9,770	10,404				
11,048	11,475				
12,072	12,474				
12,446	12,736				
12,446	12,737				
12,454	12,737				
	2018 495 1,536 2,368 3,617 4,582 5,550 6,605 7,734 8,730 9,770 11,048 12,072 12,446 12,446				

QUALITY						
	Quantity	Base Number	Contract	AT	Region	England
% of FP17s for the same patient ID Re-attending within 3 months - Children	28	1,802	1.6%	9.3%	11.5%	11.8%
% of FP17s for the same patient ID Re-attending within 3 months - Adults	241	6,613	3.6%	12.7%	15.2%	15.7%
% of FP17s for the same patient ID Re-attending between 3 & 9 months - Children	901	1,802	50.0%	59.5%	60.2%	58.9%
% of FP17s for the same patient ID Re-attending between 3 & 9 months - Adults	2,185	6,613	33.0%	50.0%	51.8%	50.8%
% of FP17s for Band 1 Urgent Courses	269	8,272	3.3%	7.1%	8.1%	9.1%
% of FP17s Relating to Free Repair or Replacements	9	8,272	0.1%	0.8%	0.8%	0.8%
% of FP17s Relating to Continuations	19	8,272	0.2%	1.0%	0.9%	0.9%
% of Patients satisfied with the dentistry they have received	3	3	N/A	93.0%	92.7%	92.5%
% of Patients satisfied with the time they had to wait for an appointment	3	3	N/A	90.8%	87.4%	87.0%

^{*} This is based on patients treated on this contract for their most recent course of treatment.



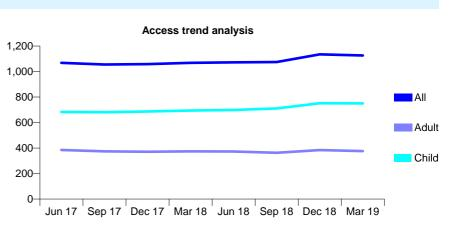
Q53 - Vital Signs At a Glance Contract Report for 575798/0001 - Year end March 2019

Name or company name	Hughes & Meixner
Contract type name	GDS Contract
Purpose of contract	General
Contract start date	01/04/2006
Contract end date	

18/19 Contracted general activity (UDA)	2,750
Carry forward general activity (UDA)	-46
18/19 Contracted orthodontic activity (UOA)	0
Carry forward orthodontic activity (UOA)	0
Baseline contract value	£72,733.39

ACCESS*

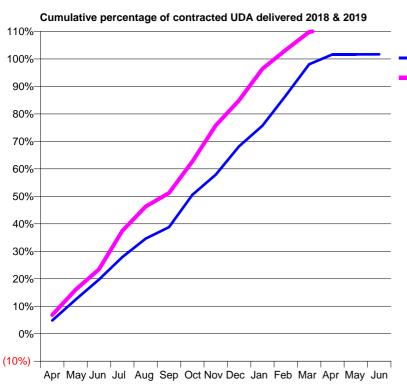




2018

2019

ACTIVITY



	Adjusted Scheduled Activ	ity (UDA)
Month	2018	2019
April	132	188
May	342	441
June	542	644
July	767	1,030
August	952	1,273
September	1,067	1,408
October	1,390	1,724
November	1,592	2,084
December	1,876	2,335
January	2,082	2,651
February	2,384	2,840
March	2,696	3,020
April	2,795	3,060
May	2,795	3,062
June	2,796	3,064

	Quantity	Base Number	Contract	AT	Region	England
% of FP17s for the same patient ID Re-attending within 3 months - Children	103	1,247	8.3%	9.3%	11.5%	11.8%
% of FP17s for the same patient ID Re-attending within 3 months - Adults	114	483	23.6%	12.7%	15.2%	15.7%
% of FP17s for the same patient ID Re-attending between 3 & 9 months - Children	837	1,247	67.1%	59.5%	60.2%	58.9%
% of FP17s for the same patient ID Re-attending between 3 & 9 months - Adults	235	483	48.7%	50.0%	51.8%	50.8%
% of FP17s for Band 1 Urgent Courses	122	1,691	7.2%	7.1%	8.1%	9.1%
% of FP17s Relating to Free Repair or Replacements	1	1,691	0.1%	0.8%	0.8%	0.8%
% of FP17s Relating to Continuations	0	1,691	0.0%	1.0%	0.9%	0.9%
% of Patients satisfied with the dentistry they have received	2	2	N/A	93.0%	92.7%	92.5%
% of Patients satisfied with the time they had to wait for an appointment	2	2	N/A	90.8%	87.4%	87.0%

^{*} This is based on patients treated on this contract for their most recent course of treatment.

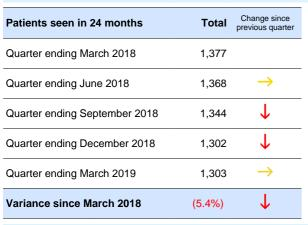


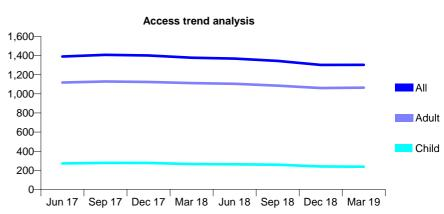
Q53 - Vital Signs At a Glance Contract Report for 619744/0005 - Year end March 2019

Name or company name	MR AM WILLIAMS
Contract type name	GDS Contract
Purpose of contract	General
Contract start date	02/07/2012
Contract end date	

18/19 Contracted general activity (UDA)	3,761
Carry forward general activity (UDA)	0
18/19 Contracted orthodontic activity (UOA)	0
Carry forward orthodontic activity (UOA)	0
Baseline contract value	£80,307.88

ACCESS*

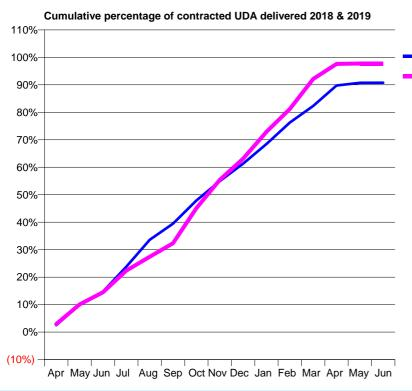




2018

2019

ACTIVITY



	Adjusted Scheduled Activ	vity (UDA)
Month	2018	2019
April	96	111
May	380	380
June	554	545
July	896	842
August	1,264	1,032
September	1,485	1,216
October	1,802	1,696
November	2,066	2,084
December	2,305	2,372
January	2,574	2,741
February	2,868	3,054
March	3,095	3,464
April	3,375	3,671
May	3,412	3,677
June	3,413	3,677

QUALITY

	Quantity	Base Number	Contract	AT	Region	England
% of FP17s for the same patient ID Re-attending within 3 months - Children	9	348	2.6%	9.3%	11.5%	11.8%
% of FP17s for the same patient ID Re-attending within 3 months - Adults	228	1,752	13.0%	12.7%	15.2%	15.7%
% of FP17s for the same patient ID Re-attending between 3 & 9 months - Children	219	348	62.9%	59.5%	60.2%	58.9%
% of FP17s for the same patient ID Re-attending between 3 & 9 months - Adults	1,112	1,752	63.5%	50.0%	51.8%	50.8%
% of FP17s for Band 1 Urgent Courses	136	2,096	6.5%	7.1%	8.1%	9.1%
% of FP17s Relating to Free Repair or Replacements	24	2,096	1.1%	0.8%	0.8%	0.8%
% of FP17s Relating to Continuations	47	2,096	2.2%	1.0%	0.9%	0.9%
% of Patients satisfied with the dentistry they have received	4	4	N/A	93.0%	92.7%	92.5%
% of Patients satisfied with the time they had to wait for an appointment	3	4	N/A	90.8%	87.4%	87.0%

^{*} This is based on patients treated on this contract for their most recent course of treatment.



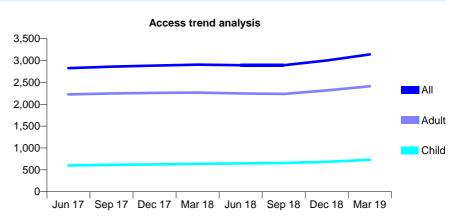
Q53 - Vital Signs At a Glance Contract Report for 619744/0006 - Year end March 2019

Name or company name	MR AM WILLIAMS
Contract type name	GDS Contract
Purpose of contract	General and Orthodontic
Contract start date	02/07/2012
Contract end date	

18/19 Contracted general activity (UDA)	7,452
Carry forward general activity (UDA)	41
18/19 Contracted orthodontic activity (UOA)	409
Carry forward orthodontic activity (UOA)	0
Baseline contract value	£183,686.14

ACCESS*

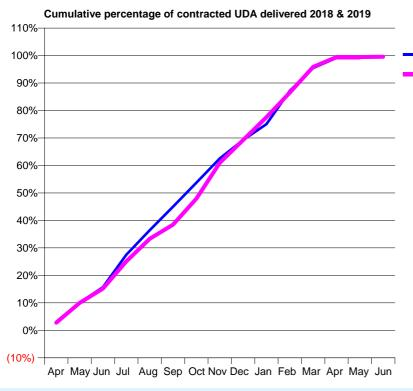




2018

2019

ACTIVITY



	Adjusted Scheduled Activ	rity (UDA)
Month	2018	2019
April	232	206
May	748	744
June	1,171	1,132
July	2,051	1,871
August	2,714	2,482
September	3,352	2,866
October	4,003	3,571
November	4,661	4,542
December	5,161	5,156
January	5,591	5,780
February	6,495	6,446
March	7,113	7,144
April	7,388	7,410
May	7,407	7,410
June	7,411	7,419

1						
	Quantity	Base Number	Contract	AT	Region	England
% of FP17s for the same patient ID Re-attending within 3 months - Children	84	1,082	7.8%	9.3%	11.5%	11.8%
% of FP17s for the same patient ID Re-attending within 3 months - Adults	479	3,719	12.9%	12.7%	15.2%	15.7%
% of FP17s for the same patient ID Re-attending between 3 & 9 months - Children	628	1,082	58.0%	59.5%	60.2%	58.9%
% of FP17s for the same patient ID Re-attending between 3 & 9 months - Adults	2,229	3,719	59.9%	50.0%	51.8%	50.8%
% of FP17s for Band 1 Urgent Courses	399	4,786	8.3%	7.1%	8.1%	9.1%
% of FP17s Relating to Free Repair or Replacements	60	4,786	1.3%	0.8%	0.8%	0.8%
% of FP17s Relating to Continuations	78	4,786	1.6%	1.0%	0.9%	0.9%
% of Patients satisfied with the dentistry they have received	3	3	N/A	93.0%	92.7%	92.5%
% of Patients satisfied with the time they had to wait for an appointment	3	3	N/A	90.8%	87.4%	87.0%

^{*} This is based on patients treated on this contract for their most recent course of treatment.

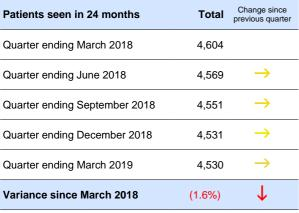


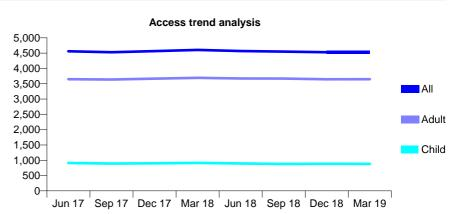
Q53 - Vital Signs At a Glance Contract Report for 626171/0001 - Year end March 2019

Name or company name	M Simwanza
Contract type name	GDS Contract
Purpose of contract	General
Contract start date	01/04/2006
Contract and date	

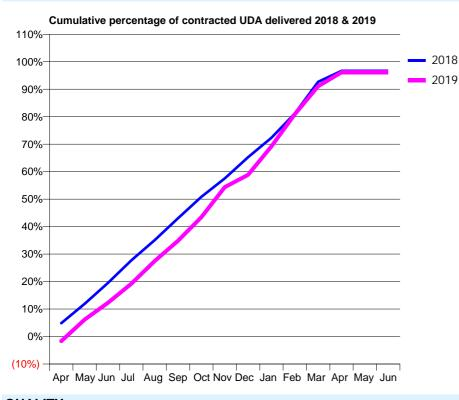
18/19 Contracted general activity (UDA)	12,950
Carry forward general activity (UDA)	431
18/19 Contracted orthodontic activity (UOA)	0
Carry forward orthodontic activity (UOA)	0
Baseline contract value	£276,518.76

ACCESS*





ACTIVITY



	Adjusted Scheduled Activ	vity (UDA)
Month	2018	2019
April	630	-217
May	1,543	800
June	2,524	1,587
July	3,592	2,486
August	4,543	3,558
September	5,573	4,513
October	6,582	5,623
November	7,451	7,041
December	8,448	7,621
January	9,366	8,965
February	10,513	10,475
March	12,004	11,797
April	12,519	12,453
May	12,519	12,453
June	12,519	12,453

QUALITY						
	Quantity	Base Number	Contract	AT	Region	England
% of FP17s for the same patient ID Re-attending within 3 months - Children	42	1,171	3.6%	9.3%	11.5%	11.8%
% of FP17s for the same patient ID Re-attending within 3 months - Adults	507	4,961	10.2%	12.7%	15.2%	15.7%
% of FP17s for the same patient ID Re-attending between 3 & 9 months - Children	497	1,171	42.4%	59.5%	60.2%	58.9%
% of FP17s for the same patient ID Re-attending between 3 & 9 months - Adults	1,920	4,961	38.7%	50.0%	51.8%	50.8%
% of FP17s for Band 1 Urgent Courses	176	6,188	2.8%	7.1%	8.1%	9.1%
% of FP17s Relating to Free Repair or Replacements	53	6,188	0.9%	0.8%	0.8%	0.8%
% of FP17s Relating to Continuations	85	6,188	1.4%	1.0%	0.9%	0.9%
% of Patients satisfied with the dentistry they have received	2	2	N/A	93.0%	92.7%	92.5%
% of Patients satisfied with the time they had to wait for an appointment	1	2	N/A	90.8%	87.4%	87.0%

^{*} This is based on patients treated on this contract for their most recent course of treatment.



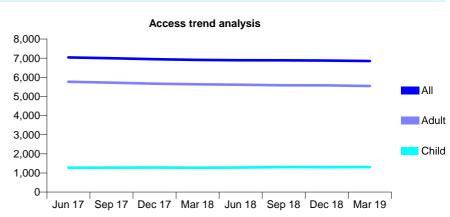
Q53 - Vital Signs At a Glance Contract Report for 630152/0001 - Year end March 2019

Name or company name	T Lewin and G Lyall
Contract type name	GDS Contract
Purpose of contract	General
Contract start date	01/04/2006
Contract end date	

18/19 Contracted general activity (UDA)	18,059
Carry forward general activity (UDA)	-40
18/19 Contracted orthodontic activity (UOA)	0
Carry forward orthodontic activity (UOA)	0
Baseline contract value	£462,359.39

ACCESS*

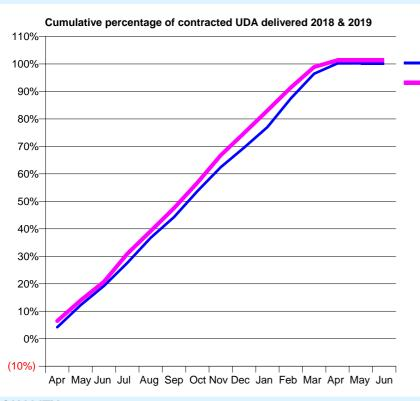




2018

2019

ACTIVITY



Adjusted Scheduled Activity (UDA)				
Month	2018	2019		
April	755	1,166		
May	2,207	2,521		
June	3,468	3,750		
July	4,984	5,579		
August	6,632	7,077		
September	7,993	8,578		
October	9,696	10,254		
November	11,275	12,059		
December	12,558	13,513		
January	13,909	14,998		
February	15,791	16,504		
March	17,412	17,855		
April	18,092	18,301		
May	18,095	18,301		
June	18,099	18,301		

	Quantity	Base Number	Contract	AT	Region	England
% of FP17s for the same patient ID Re-attending within 3 months - Children	105	1,906	5.5%	9.3%	11.5%	11.8%
% of FP17s for the same patient ID Re-attending within 3 months - Adults	1,258	7,908	15.9%	12.7%	15.2%	15.7%
% of FP17s for the same patient ID Re-attending between 3 & 9 months - Children	1,118	1,906	58.7%	59.5%	60.2%	58.9%
% of FP17s for the same patient ID Re-attending between 3 & 9 months - Adults	3,106	7,908	39.3%	50.0%	51.8%	50.8%
% of FP17s for Band 1 Urgent Courses	794	9,278	8.6%	7.1%	8.1%	9.1%
% of FP17s Relating to Free Repair or Replacements	103	9,278	1.1%	0.8%	0.8%	0.8%
% of FP17s Relating to Continuations	131	9,278	1.4%	1.0%	0.9%	0.9%
% of Patients satisfied with the dentistry they have received	4	4	N/A	93.0%	92.7%	92.5%
% of Patients satisfied with the time they had to wait for an appointment	4	4	N/A	90.8%	87.4%	87.0%

^{*} This is based on patients treated on this contract for their most recent course of treatment.



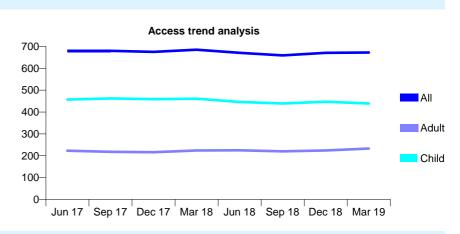
Q53 - Vital Signs At a Glance Contract Report for 630470/0001 - Year end March 2019

Name or company name	Arthurell, Airdrie, Wellington
Contract type name	GDS Contract
Purpose of contract	General
Contract start date	01/08/2012
Contract end date	

18/19 Contracted general activity (UDA)	1,630
Carry forward general activity (UDA)	0
18/19 Contracted orthodontic activity (UOA)	0
Carry forward orthodontic activity (UOA)	0
Baseline contract value	£37,281.24

ACCESS*

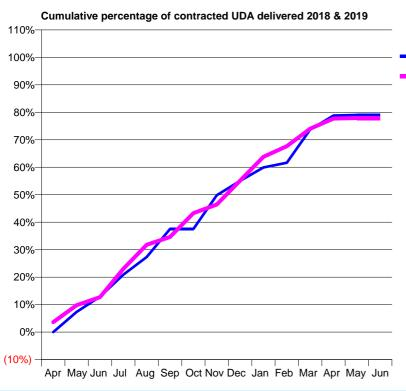
Patients seen in 24 months	Total	Change since previous quarter
Quarter ending March 2018	685	
Quarter ending June 2018	671	\
Quarter ending September 2018	659	$\overline{}$
Quarter ending December 2018	671	\rightarrow
Quarter ending March 2019	672	\rightarrow
Variance since March 2018	(1.9%)	\



2018

2019

ACTIVITY



Adjusted Scheduled Activity (UDA)			
Month	2018	2019	
April	0	59	
May	120	160	
June	210	207	
July	341	375	
August	446	518	
September	612	564	
October	612	706	
November	812	757	
December	897	898	
January	977	1,040	
February	1,005	1,103	
March	1,201	1,207	
April	1,285	1,267	
May	1,288	1,270	
June	1,288	1,270	

QUALITY

	Quantity	Base Number	Contract	AT	Region	England
% of FP17s for the same patient ID Re-attending within 3 months - Children	32	709	4.5%	9.3%	11.5%	11.8%
% of FP17s for the same patient ID Re-attending within 3 months - Adults	25	238	10.5%	12.7%	15.2%	15.7%
% of FP17s for the same patient ID Re-attending between 3 & 9 months - Children	537	709	75.7%	59.5%	60.2%	58.9%
% of FP17s for the same patient ID Re-attending between 3 & 9 months - Adults	154	238	64.7%	50.0%	51.8%	50.8%
% of FP17s for Band 1 Urgent Courses	24	932	2.6%	7.1%	8.1%	9.1%
% of FP17s Relating to Free Repair or Replacements	0	932	0.0%	0.8%	0.8%	0.8%
% of FP17s Relating to Continuations	1	932	0.1%	1.0%	0.9%	0.9%
% of Patients satisfied with the dentistry they have received	0	0	N/A	93.0%	92.7%	92.5%
% of Patients satisfied with the time they had to wait for an appointment	0	0	N/A	90.8%	87.4%	87.0%

^{*} This is based on patients treated on this contract for their most recent course of treatment.



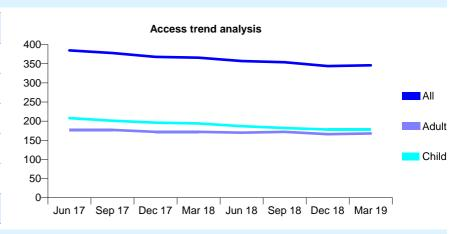
Q53 - Vital Signs At a Glance Contract Report for 634794/0001 - Year end March 2019

Name or company name	MR MA FELLER
Contract type name	GDS Contract
Purpose of contract	General
Contract start date	01/04/2006
Contract end date	

18/19 Contracted general activity (UDA)	1,049
Carry forward general activity (UDA)	36
18/19 Contracted orthodontic activity (UOA)	0
Carry forward orthodontic activity (UOA)	0
Baseline contract value	£26,847.00

ACCESS*

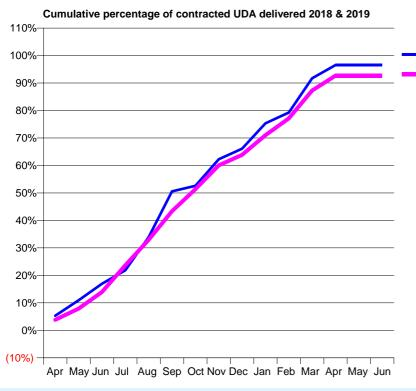
Patients seen in 24 months	Total	Change since previous quarter
Quarter ending March 2018	366	
Quarter ending June 2018	357	\
Quarter ending September 2018	354	\rightarrow
Quarter ending December 2018	344	1
Quarter ending March 2019	346	\rightarrow
Variance since March 2018	(5.5%)	↓



2018

2019

ACTIVITY



Adjusted Scheduled Activity (UDA)			
Month	2018	2019	
April	56	40	
May	115	83	
June	178	146	
July	229	248	
August	356	346	
September	531	455	
October	552	539	
November	653	630	
December	693	670	
January	790	745	
February	832	809	
March	962	915	
April	1,013	972	
May	1,013	972	
June	1,013	972	

	Quantity	Base Number	Contract	AT	Region	England
% of FP17s for the same patient ID Re-attending within 3 months - Children	10	271	3.7%	9.3%	11.5%	11.8%
% of FP17s for the same patient ID Re-attending within 3 months - Adults	6	139	4.3%	12.7%	15.2%	15.7%
% of FP17s for the same patient ID Re-attending between 3 & 9 months - Children	162	271	59.8%	59.5%	60.2%	58.9%
% of FP17s for the same patient ID Re-attending between 3 & 9 months - Adults	32	139	23.0%	50.0%	51.8%	50.8%
% of FP17s for Band 1 Urgent Courses	7	402	1.7%	7.1%	8.1%	9.1%
% of FP17s Relating to Free Repair or Replacements	0	402	0.0%	0.8%	0.8%	0.8%
% of FP17s Relating to Continuations	0	402	0.0%	1.0%	0.9%	0.9%
% of Patients satisfied with the dentistry they have received	0	0	N/A	93.0%	92.7%	92.5%
% of Patients satisfied with the time they had to wait for an appointment	0	0	N/A	90.8%	87.4%	87.0%

^{*} This is based on patients treated on this contract for their most recent course of treatment.

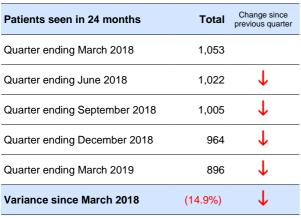


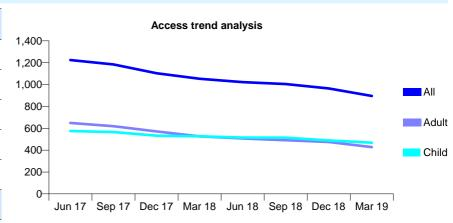
Q53 - Vital Signs At a Glance Contract Report for 635138/0001 - Year end March 2019

Name or company name	MR FM RAHMAN
Contract type name	GDS Contract
Purpose of contract	General
Contract start date	01/04/2006
Contract and date	

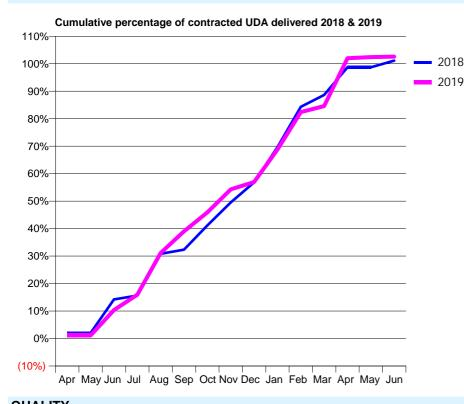
40/40 Contracted managed activity (LIDA)	2.040
18/19 Contracted general activity (UDA)	3,619
Carry forward general activity (UDA)	-41
18/19 Contracted orthodontic activity (UOA)	0
Carry forward orthodontic activity (UOA)	0
Baseline contract value	£109,183.63

ACCESS*





ACTIVITY



	Adjusted Scheduled Activity (UDA)		
Month	2018	2019	
April	73	41	
May	73	41	
June	515	374	
July	565	578	
August	1,116	1,127	
September	1,170	1,412	
October	1,490	1,662	
November	1,792	1,964	
December	2,056	2,061	
January	2,519	2,487	
February	3,051	2,982	
March	3,208	3,061	
April	3,572	3,691	
May	3,572	3,706	
June	3,660	3,712	

QUALITY Quantity **Base Number** Contract ΑT Region **England** 9.3% % of FP17s for the same patient ID Re-attending within 3 months - Children 5.5% 11.5% 11.8% 32 582 15.7% % of FP17s for the same patient ID Re-attending within 3 months - Adults 47 436 10.8% 12.7% 15.2% % of FP17s for the same patient ID Re-attending between 3 $\&\,9$ months - Children 60.2% 58.9% 290 582 49.8% 59.5% % of FP17s for the same patient ID Re-attending between 3 & 9 months - Adults 148 33.9% 50.0% 51.8% 50.8% 436 % of FP17s for Band 1 Urgent Courses 39 1,081 3.6% 7.1% 8.1% 9.1% % of FP17s Relating to Free Repair or Replacements 0.8% 0.8% 1 1,081 0.1% 0.8% % of FP17s Relating to Continuations 0 1.081 0.0% 1.0% 0.9% 0.9% % of Patients satisfied with the dentistry they have received N/A 93.0% 92.7% 92.5% 1 % of Patients satisfied with the time they had to wait for an appointment 1 N/A 90.8% 87.4% 87.0%

^{*} This is based on patients treated on this contract for their most recent course of treatment.



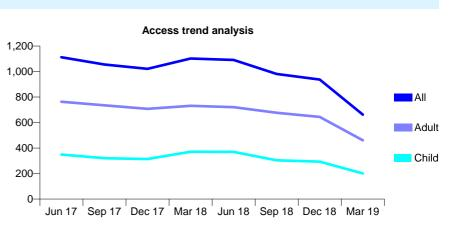
Q53 - Vital Signs At a Glance Contract Report for 641960/0002 - Year end March 2019

Name or company name	Evesham Place Limited
Contract type name	GDS Contract
Purpose of contract	General
Contract start date	01/01/2014
Contract end date	31/12/2018

18/19 Contracted general activity (UDA)	1,875
Carry forward general activity (UDA)	1
18/19 Contracted orthodontic activity (UOA)	0
Carry forward orthodontic activity (UOA)	0
Baseline contract value	£42,615.14

ACCESS*

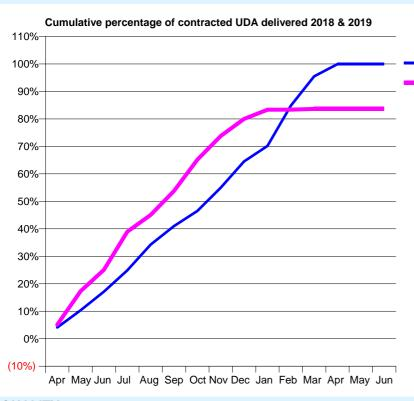




2018

2019

ACTIVITY



	Adjusted Scheduled Activ	ity (UDA)
Month	2018	2019
April	102	96
May	259	325
June	429	470
July	622	730
August	857	845
September	1,025	1,008
October	1,163	1,222
November	1,374	1,383
December	1,613	1,499
January	1,754	1,562
February	2,120	1,563
March	2,387	1,568
April	2,498	1,568
May	2,498	1,568
June	2,498	1,568

	Quantity	Base Number	Contract	AT	Region	England
% of FP17s for the same patient ID Re-attending within 3 months - Children	31	399	7.8%	9.3%	11.5%	11.8%
% of FP17s for the same patient ID Re-attending within 3 months - Adults	80	690	11.6%	12.7%	15.2%	15.7%
% of FP17s for the same patient ID Re-attending between 3 & 9 months - Children	271	399	67.9%	59.5%	60.2%	58.9%
% of FP17s for the same patient ID Re-attending between 3 & 9 months - Adults	374	690	54.2%	50.0%	51.8%	50.8%
% of FP17s for Band 1 Urgent Courses	66	1,020	6.5%	7.1%	8.1%	9.1%
% of FP17s Relating to Free Repair or Replacements	11	1,020	1.1%	0.8%	0.8%	0.8%
% of FP17s Relating to Continuations	12	1,020	1.2%	1.0%	0.9%	0.9%
% of Patients satisfied with the dentistry they have received	1	1	N/A	93.0%	92.7%	92.5%
% of Patients satisfied with the time they had to wait for an appointment	1	1	N/A	90.8%	87.4%	87.0%

^{*} This is based on patients treated on this contract for their most recent course of treatment.



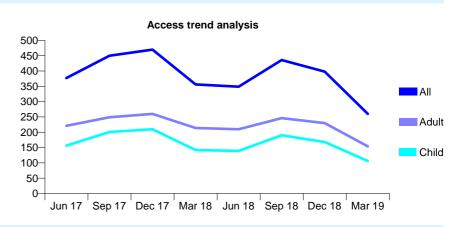
Q53 - Vital Signs At a Glance Contract Report for 641960/0003 - Year end March 2019

Name or company name	Evesham Place Limited
Contract type name	GDS Contract
Purpose of contract	General
Contract start date	01/09/2015
Contract end date	31/12/2018

18/19 Contracted general activity (UDA)	605
Carry forward general activity (UDA)	2
18/19 Contracted orthodontic activity (UOA)	0
Carry forward orthodontic activity (UOA)	0
Baseline contract value	£15,336.55

ACCESS*

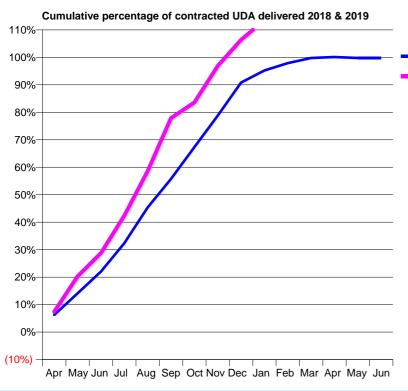
Patients seen in 24 months	Total	Change since previous quarter
Quarter ending March 2018	356	
Quarter ending June 2018	349	$\overline{}$
Quarter ending September 2018	436	1
Quarter ending December 2018	398	\
Quarter ending March 2019	260	\
Variance since March 2018	(27.0%)	1



2018

2019

ACTIVITY



Adjusted Scheduled Activity (UDA)					
Month	2018	2019			
April	51	45			
May	114	123			
June	178	174			
July	261	256			
August	366	355			
September	450	471			
October	543	506			
November	636	586			
December	733	644			
January	768	687			
February	790	687			
March	805	687			
April	808	687			
May	805	687			
June	805	687			

QUALITY

	Quantity	Base Number	Contract	AT	Region	England
% of FP17s for the same patient ID Re-attending within 3 months - Children		230	5.7%	9.3%	11.5%	11.8%
% of FP17s for the same patient ID Re-attending within 3 months - Adults	11	233	4.7%	12.7%	15.2%	15.7%
% of FP17s for the same patient ID Re-attending between 3 & 9 months - Children	99	230	43.0%	59.5%	60.2%	58.9%
% of FP17s for the same patient ID Re-attending between 3 & 9 months - Adults	84	233	36.1%	50.0%	51.8%	50.8%
% of FP17s for Band 1 Urgent Courses	24	463	5.2%	7.1%	8.1%	9.1%
% of FP17s Relating to Free Repair or Replacements	0	463	0.0%	0.8%	0.8%	0.8%
% of FP17s Relating to Continuations	6	463	1.3%	1.0%	0.9%	0.9%
% of Patients satisfied with the dentistry they have received	0	0	N/A	93.0%	92.7%	92.5%
% of Patients satisfied with the time they had to wait for an appointment	0	0	N/A	90.8%	87.4%	87.0%

^{*} This is based on patients treated on this contract for their most recent course of treatment.

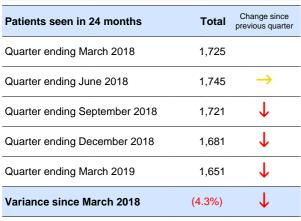


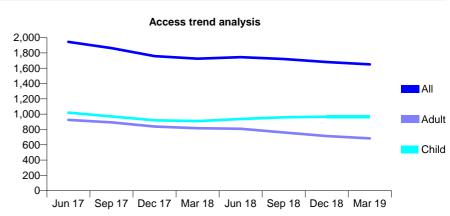
Q53 - Vital Signs At a Glance Contract Report for 650072/0001 - Year end March 2019

Name or company name	MR PR BRADLEY
Contract type name	GDS Contract
Purpose of contract	General
Contract start date	01/04/2006
Contract end date	

18/19 Contracted general activity (UDA)	3,800
Carry forward general activity (UDA)	0
18/19 Contracted orthodontic activity (UOA)	0
Carry forward orthodontic activity (UOA)	0
Baseline contract value	£96,866.47

ACCESS*

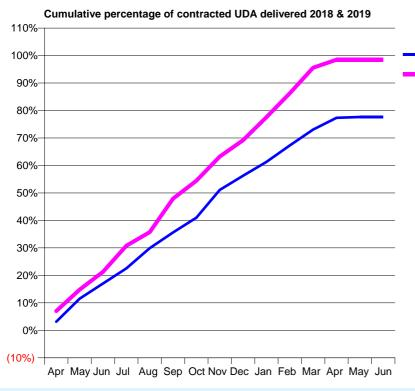




2018

2019

ACTIVITY



Adjusted Scheduled Activity (UDA)					
Month	2018	2019			
April	151	266			
May	553	563			
June	817	808			
July	1,081	1,168			
August	1,436	1,357			
September	1,710	1,820			
October	1,968	2,069			
November	2,453	2,403			
December	2,699	2,629			
January	2,942	2,948			
February	3,230	3,279			
March	3,507	3,632			
April	3,712	3,742			
May	3,725	3,742			
June	3,725	3,742			

	Quantity	Base Number	Contract	AT	Region	England
% of FP17s for the same patient ID Re-attending within 3 months - Children	67	1,665	4.0%	9.3%	11.5%	11.8%
% of FP17s for the same patient ID Re-attending within 3 months - Adults	119	961	12.4%	12.7%	15.2%	15.7%
% of FP17s for the same patient ID Re-attending between 3 & 9 months - Children	1,218	1,665	73.2%	59.5%	60.2%	58.9%
% of FP17s for the same patient ID Re-attending between 3 & 9 months - Adults	645	961	67.1%	50.0%	51.8%	50.8%
% of FP17s for Band 1 Urgent Courses	77	2,518	3.1%	7.1%	8.1%	9.1%
% of FP17s Relating to Free Repair or Replacements	11	2,518	0.4%	0.8%	0.8%	0.8%
% of FP17s Relating to Continuations	2	2,518	0.1%	1.0%	0.9%	0.9%
% of Patients satisfied with the dentistry they have received	0	0	N/A	93.0%	92.7%	92.5%
% of Patients satisfied with the time they had to wait for an appointment	0	0	N/A	90.8%	87.4%	87.0%

^{*} This is based on patients treated on this contract for their most recent course of treatment.

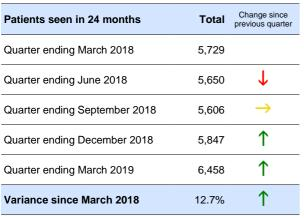


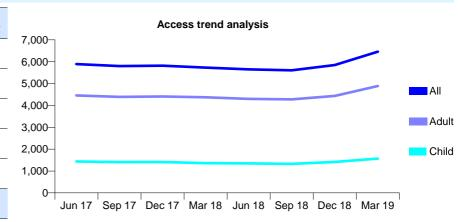
Q53 - Vital Signs At a Glance Contract Report for 650579/0001 - Year end March 2019

Name or company name	A Stanley and N Kalidas
Contract type name	GDS Contract
Purpose of contract	General
Contract start date	01/04/2006
Contract end date	

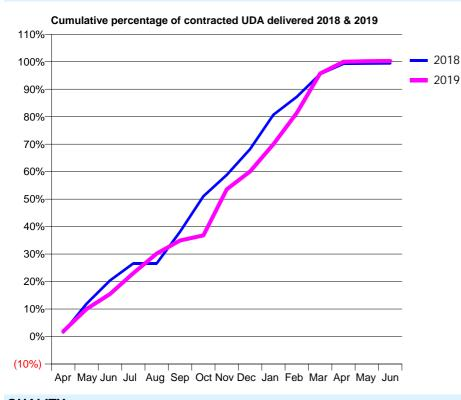
18/19 Contracted general activity (UDA)	17,035
Carry forward general activity (UDA)	99
18/19 Contracted orthodontic activity (UOA)	0
Carry forward orthodontic activity (UOA)	0
Baseline contract value	£592,586.08

ACCESS*





ACTIVITY



	Adjusted Scheduled Acti	vity (UDA)
Month	2018	2019
April	260	322
May	2,035	1,711
June	3,469	2,630
July	4,532	3,928
August	4,532	5,145
September	6,491	5,950
October	8,694	6,268
November	10,019	9,124
December	11,613	10,235
January	13,752	11,924
February	14,859	13,862
March	16,270	16,301
April	16,909	17,033
May	16,926	17,067
June	16,935	17,084

QUALITY						
	Quantity	Base Number	Contract	AT	Region	England
% of FP17s for the same patient ID Re-attending within 3 months - Children	139	2,388	5.8%	9.3%	11.5%	11.8%
% of FP17s for the same patient ID Re-attending within 3 months - Adults	825	6,805	12.1%	12.7%	15.2%	15.7%
% of FP17s for the same patient ID Re-attending between 3 & 9 months - Children	1,401	2,388	58.7%	59.5%	60.2%	58.9%
% of FP17s for the same patient ID Re-attending between 3 & 9 months - Adults	2,931	6,805	43.1%	50.0%	51.8%	50.8%
% of FP17s for Band 1 Urgent Courses	360	8,315	4.3%	7.1%	8.1%	9.1%
% of FP17s Relating to Free Repair or Replacements	66	8,315	0.8%	0.8%	0.8%	0.8%
% of FP17s Relating to Continuations	109	8,315	1.3%	1.0%	0.9%	0.9%
% of Patients satisfied with the dentistry they have received	6	7	N/A	93.0%	92.7%	92.5%
% of Patients satisfied with the time they had to wait for an appointment	6	7	N/A	90.8%	87.4%	87.0%

^{*} This is based on patients treated on this contract for their most recent course of treatment.

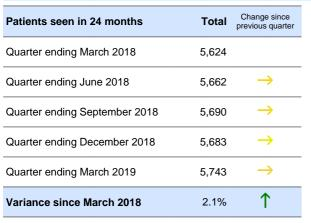


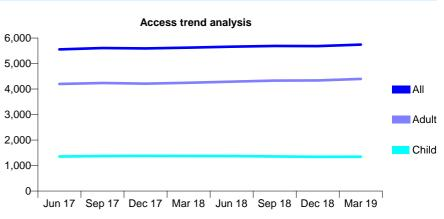
Q53 - Vital Signs At a Glance Contract Report for 653071/0002 - Year end March 2019

Name or company name	MISS SS KHAIRA
Contract type name	GDS Contract
Purpose of contract	General
Contract start date	01/04/2013
Contract end date	

18/19 Contracted general activity (UDA)	16,115
Carry forward general activity (UDA)	428
18/19 Contracted orthodontic activity (UOA)	0
Carry forward orthodontic activity (UOA)	0
Baseline contract value	£379,377.57

ACCESS*

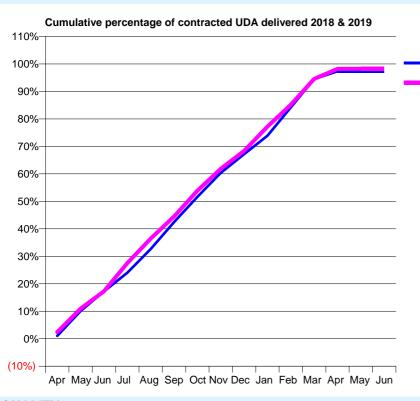




2018

2019

ACTIVITY



	Adjusted Scheduled Act	ivity (UDA)
Month	2018	2019
April	165	390
May	1,627	1,768
June	2,771	2,784
July	3,869	4,434
August	5,258	5,870
September	6,840	7,164
October	8,318	8,678
November	9,727	9,967
December	10,819	11,015
January	11,900	12,439
February	13,563	13,723
March	15,223	15,240
April	15,686	15,826
May	15,686	15,834
June	15,686	15,834

QUALITY

	Quantity	Base Number	Contract	AT	Region	England
% of FP17s for the same patient ID Re-attending within 3 months - Children	121	2,090	5.8%	9.3%	11.5%	11.8%
% of FP17s for the same patient ID Re-attending within 3 months - Adults	918	6,634	13.8%	12.7%	15.2%	15.7%
% of FP17s for the same patient ID Re-attending between 3 & 9 months - Children	1,426	2,090	68.2%	59.5%	60.2%	58.9%
% of FP17s for the same patient ID Re-attending between 3 & 9 months - Adults	4,047	6,634	61.0%	50.0%	51.8%	50.8%
% of FP17s for Band 1 Urgent Courses	786	8,764	9.0%	7.1%	8.1%	9.1%
% of FP17s Relating to Free Repair or Replacements	219	8,764	2.5%	0.8%	0.8%	0.8%
% of FP17s Relating to Continuations	51	8,764	0.6%	1.0%	0.9%	0.9%
% of Patients satisfied with the dentistry they have received	5	5	N/A	93.0%	92.7%	92.5%
% of Patients satisfied with the time they had to wait for an appointment	5	5	N/A	90.8%	87.4%	87.0%

^{*} This is based on patients treated on this contract for their most recent course of treatment.



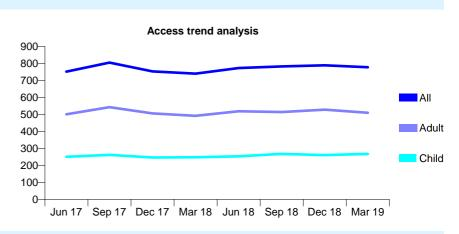
Q53 - Vital Signs At a Glance Contract Report for 654221/0001 - Year end March 2019

Name or company name	MR SP HUNDAL
Contract type name	GDS Contract
Purpose of contract	General
Contract start date	01/04/2006
Contract end date	

18/19 Contracted general activity (UDA)	6,000
Carry forward general activity (UDA)	0
18/19 Contracted orthodontic activity (UOA)	0
Carry forward orthodontic activity (UOA)	0
Baseline contract value	£175,335.76

ACCESS*

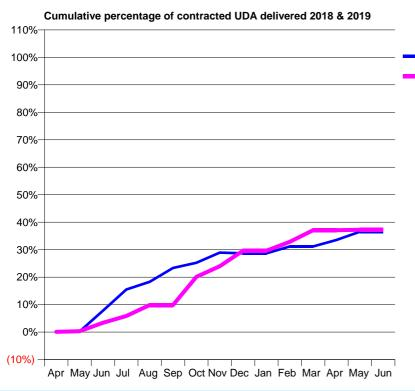
Patients seen in 24 months	Total	Change since previous quarter
Quarter ending March 2018	740	
Quarter ending June 2018	773	1
Quarter ending September 2018	782	\rightarrow
Quarter ending December 2018	789	\rightarrow
Quarter ending March 2019	778	1
Variance since March 2018	5.1%	1



2018

2019

ACTIVITY



	Adjusted Scheduled Activ	vity (UDA)
Month	2018	2019
April	0	7
May	16	19
June	468	203
July	932	352
August	1,099	591
September	1,400	591
October	1,515	1,206
November	1,737	1,439
December	1,721	1,779
January	1,721	1,779
February	1,870	1,972
March	1,870	2,225
April	2,011	2,225
May	2,192	2,235
June	2,192	2,235

	Quantity	Base Number	Contract	AT	Region	England
% of FP17s for the same patient ID Re-attending within 3 months - Children	5	256	2.0%	9.3%	11.5%	11.8%
% of FP17s for the same patient ID Re-attending within 3 months - Adults	7	420	1.7%	12.7%	15.2%	15.7%
% of FP17s for the same patient ID Re-attending between 3 & 9 months - Children	38	256	14.8%	59.5%	60.2%	58.9%
% of FP17s for the same patient ID Re-attending between 3 & 9 months - Adults	37	420	8.8%	50.0%	51.8%	50.8%
% of FP17s for Band 1 Urgent Courses	0	563	0.0%	7.1%	8.1%	9.1%
% of FP17s Relating to Free Repair or Replacements	1	563	0.2%	0.8%	0.8%	0.8%
% of FP17s Relating to Continuations	0	563	0.0%	1.0%	0.9%	0.9%
% of Patients satisfied with the dentistry they have received	0	0	N/A	93.0%	92.7%	92.5%
% of Patients satisfied with the time they had to wait for an appointment	0	0	N/A	90.8%	87.4%	87.0%

^{*} This is based on patients treated on this contract for their most recent course of treatment.



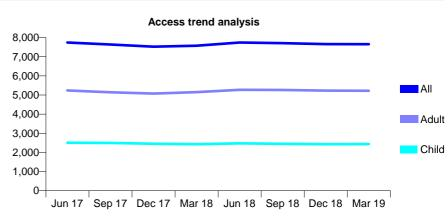
Q53 - Vital Signs At a Glance Contract Report for 658480/0001 - Year end March 2019

Name or company name	MISS TJ WHITMORE
Contract type name	GDS Contract
Purpose of contract	General
Contract start date	01/09/2006
Contract end date	

18/19 Contracted general activity (UDA)	15,317
Carry forward general activity (UDA)	-151
18/19 Contracted orthodontic activity (UOA)	0
Carry forward orthodontic activity (UOA)	0
Baseline contract value	£442,427.02

ACCESS*

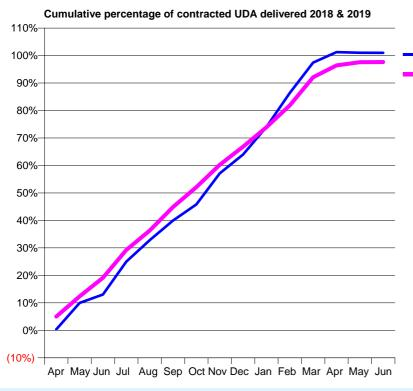




2018

2019

ACTIVITY



Adjusted Scheduled Acti	vity (UDA)
2018	2019
55	769
1,530	1,893
1,999	2,930
3,832	4,482
5,023	5,564
6,118	6,873
7,020	7,983
8,753	9,229
9,799	10,236
11,334	11,319
13,236	12,538
14,923	14,108
15,510	14,764
15,472	14,942
15,468	14,954
	2018 55 1,530 1,999 3,832 5,023 6,118 7,020 8,753 9,799 11,334 13,236 14,923 15,510 15,472

	Quantity	Base Number	Contract	AT	Region	England
% of FP17s for the same patient ID Re-attending within 3 months - Children	265	4,222	6.3%	9.3%	11.5%	11.8%
% of FP17s for the same patient ID Re-attending within 3 months - Adults	311	6,047	5.1%	12.7%	15.2%	15.7%
% of FP17s for the same patient ID Re-attending between 3 & 9 months - Children	3,039	4,222	72.0%	59.5%	60.2%	58.9%
% of FP17s for the same patient ID Re-attending between 3 & 9 months - Adults	2,722	6,047	45.0%	50.0%	51.8%	50.8%
% of FP17s for Band 1 Urgent Courses	515	9,639	5.3%	7.1%	8.1%	9.1%
% of FP17s Relating to Free Repair or Replacements	43	9,639	0.4%	0.8%	0.8%	0.8%
% of FP17s Relating to Continuations	16	9,639	0.2%	1.0%	0.9%	0.9%
% of Patients satisfied with the dentistry they have received	3	3	N/A	93.0%	92.7%	92.5%
% of Patients satisfied with the time they had to wait for an appointment	3	3	N/A	90.8%	87.4%	87.0%

^{*} This is based on patients treated on this contract for their most recent course of treatment.



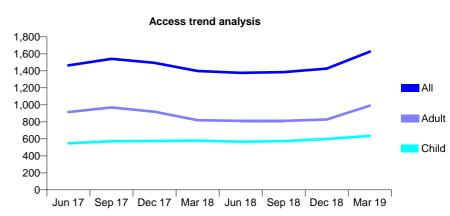
Q53 - Vital Signs At a Glance Contract Report for 658995/0002 - Year end March 2019

Name or company name	MR SR MEHTA
Contract type name	GDS Contract
Purpose of contract	General
Contract start date	03/07/2013
Contract end date	

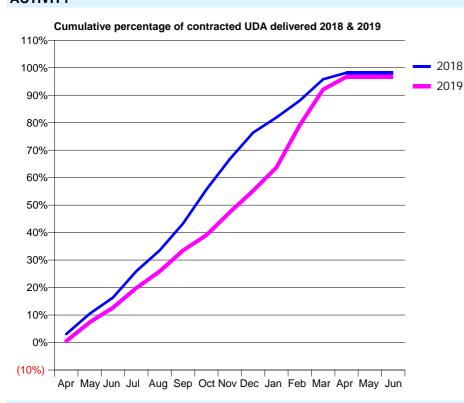
18/19 Contracted general activity (UDA)	4,000
Carry forward general activity (UDA)	72
18/19 Contracted orthodontic activity (UOA)	0
Carry forward orthodontic activity (UOA)	0
Baseline contract value	£118,499.23

ACCESS*

Patients seen in 24 months	Total	Change since previous quarter
Quarter ending March 2018	1,398	
Quarter ending June 2018	1,377	↓
Quarter ending September 2018	1,385	\rightarrow
Quarter ending December 2018	1,426	1
Quarter ending March 2019	1,626	1
Variance since March 2018	16.3%	1



ACTIVITY



	Adjusted Scheduled Activi	ity (UDA)
Month	2018	2019
April	123	21
May	419	295
June	654	507
July	1,039	793
August	1,342	1,036
September	1,732	1,340
October	2,227	1,563
November	2,670	1,896
December	3,055	2,209
January	3,277	2,549
February	3,522	3,167
March	3,832	3,682
April	3,928	3,869
May	3,928	3,869
June	3,928	3,869

QUALITY						
	Quantity	Base Number	Contract	AT	Region	England
% of FP17s for the same patient ID Re-attending within 3 months - Children	43	954	4.5%	9.3%	11.5%	11.8%
% of FP17s for the same patient ID Re-attending within 3 months - Adults	76	725	10.5%	12.7%	15.2%	15.7%
% of FP17s for the same patient ID Re-attending between 3 & 9 months - Children	601	954	63.0%	59.5%	60.2%	58.9%
% of FP17s for the same patient ID Re-attending between 3 & 9 months - Adults		725	31.3%	50.0%	51.8%	50.8%
% of FP17s for Band 1 Urgent Courses	34	1,717	2.0%	7.1%	8.1%	9.1%
% of FP17s Relating to Free Repair or Replacements		1,717	0.1%	0.8%	0.8%	0.8%
% of FP17s Relating to Continuations		1,717	0.6%	1.0%	0.9%	0.9%
% of Patients satisfied with the dentistry they have received		0	N/A	93.0%	92.7%	92.5%
% of Patients satisfied with the time they had to wait for an appointment	0	0	N/A	90.8%	87.4%	87.0%

^{*} This is based on patients treated on this contract for their most recent course of treatment.

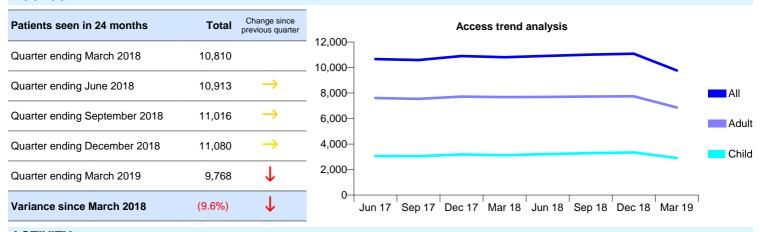


Q53 - Vital Signs At a Glance Contract Report for 676349/0001 - Year end March 2019

Name or company name	MRS MK DEOL
Contract type name	GDS Contract
Purpose of contract	General
Contract start date	01/04/2006
Contract end date	

18/19 Contracted general activity (UDA)	22,272
Carry forward general activity (UDA)	-20
18/19 Contracted orthodontic activity (UOA)	0
Carry forward orthodontic activity (UOA)	0
Baseline contract value	£675,405.37

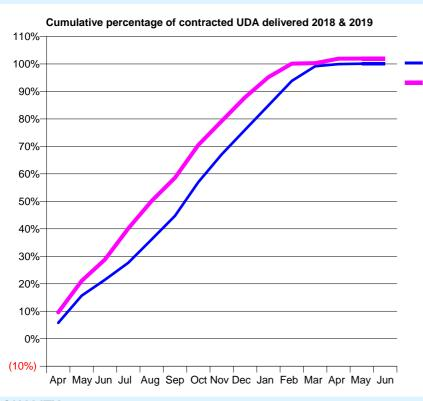
ACCESS*



2018

2019

ACTIVITY



	Adjusted Scheduled Acti	vity (UDA)
Month	2018	2019
April	1,291	2,140
May	3,489	4,688
June	4,775	6,416
July	6,157	8,941
August	8,054	11,175
September	9,957	13,051
October	12,697	15,705
November	14,945	17,644
December	16,933	19,567
January	18,911	21,200
February	20,896	22,295
March	22,083	22,334
April	22,252	22,695
May	22,293	22,701
June	22,292	22,705

QUALITY

407.						
	Quantity	Base Number	Contract	AT	Region	England
% of FP17s for the same patient ID Re-attending within 3 months - Children	120	3,922	3.1%	9.3%	11.5%	11.8%
% of FP17s for the same patient ID Re-attending within 3 months - Adults	437	7,851	5.6%	12.7%	15.2%	15.7%
% of FP17s for the same patient ID Re-attending between 3 & 9 months - Children	2,204	3,922	56.2%	59.5%	60.2%	58.9%
% of FP17s for the same patient ID Re-attending between 3 & 9 months - Adults	4,294	7,851	54.7%	50.0%	51.8%	50.8%
% of FP17s for Band 1 Urgent Courses	146	11,152	1.3%	7.1%	8.1%	9.1%
% of FP17s Relating to Free Repair or Replacements	16	11,152	0.1%	0.8%	0.8%	0.8%
% of FP17s Relating to Continuations	37	11,152	0.3%	1.0%	0.9%	0.9%
% of Patients satisfied with the dentistry they have received	5	5	N/A	93.0%	92.7%	92.5%
% of Patients satisfied with the time they had to wait for an appointment	5	5	N/A	90.8%	87.4%	87.0%

^{*} This is based on patients treated on this contract for their most recent course of treatment.

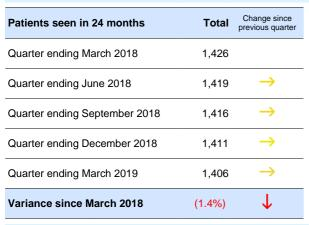


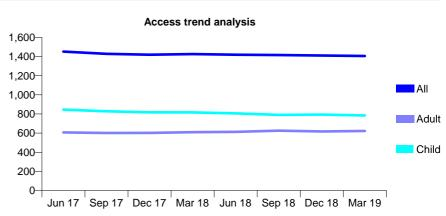
Q53 - Vital Signs At a Glance Contract Report for 679836/0001 - Year end March 2019

Name or company name	MR P MULLIGAN
Contract type name	GDS Contract
Purpose of contract	General
Contract start date	01/04/2006
Contract end date	

18/19 Contracted general activity (UDA)	3,500
Carry forward general activity (UDA)	0
18/19 Contracted orthodontic activity (UOA)	0
Carry forward orthodontic activity (UOA)	0
Baseline contract value	£109,320.90

ACCESS*

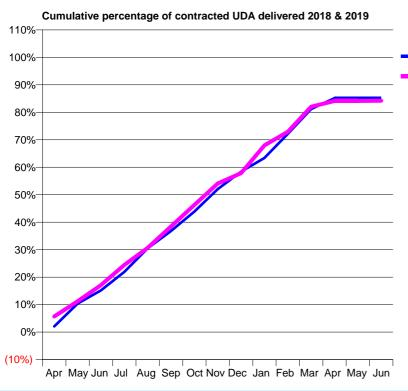




2018

2019

ACTIVITY



	Adjusted Scheduled Activity (UDA)				
Month	2018	2019			
April	72	199			
May	364	393			
June	532	599			
July	767	855			
August	1,068	1,074			
September	1,288	1,345			
October	1,536	1,620			
November	1,822	1,893			
December	2,043	2,024			
January	2,218	2,378			
February	2,526	2,552			
March	2,842	2,871			
April	2,980	2,944			
May	2,980	2,944			
June	2,980	2,947			

QUALITY

	Quantity	Base Number	Contract	AT	Region	England
% of FP17s for the same patient ID Re-attending within 3 months - Children	55	1,508	3.6%	9.3%	11.5%	11.8%
% of FP17s for the same patient ID Re-attending within 3 months - Adults	50	767	6.5%	12.7%	15.2%	15.7%
% of FP17s for the same patient ID Re-attending between 3 & 9 months - Children	1,146	1,508	76.0%	59.5%	60.2%	58.9%
% of FP17s for the same patient ID Re-attending between 3 & 9 months - Adults	510	767	66.5%	50.0%	51.8%	50.8%
% of FP17s for Band 1 Urgent Courses	47	2,256	2.1%	7.1%	8.1%	9.1%
% of FP17s Relating to Free Repair or Replacements	2	2,256	0.1%	0.8%	0.8%	0.8%
% of FP17s Relating to Continuations	1	2,256	0.0%	1.0%	0.9%	0.9%
% of Patients satisfied with the dentistry they have received	1	1	N/A	93.0%	92.7%	92.5%
% of Patients satisfied with the time they had to wait for an appointment	1	1	N/A	90.8%	87.4%	87.0%

^{*} This is based on patients treated on this contract for their most recent course of treatment.

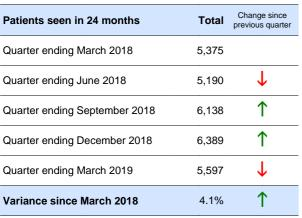


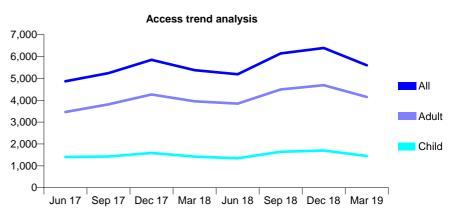
Q53 - Vital Signs At a Glance Contract Report for 681202/0003 - Year end March 2019

Name or company name	MR M EBRAHIM
Contract type name	GDS Contract
Purpose of contract	General
Contract start date	17/01/2013
Contract end date	

18/19 Contracted general activity (UDA)	17,400
Carry forward general activity (UDA)	0
18/19 Contracted orthodontic activity (UOA)	0
Carry forward orthodontic activity (UOA)	0
Baseline contract value	£472,889.84

ACCESS*

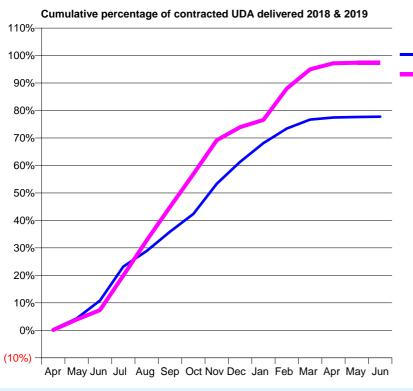




2018

2019

ACTIVITY



	Adjusted Scheduled Act	ivity (UDA)
Month	2018	2019
April	66	25
May	755	684
June	1,880	1,281
July	4,038	3,469
August	5,023	5,699
September	6,246	7,811
October	7,370	9,896
November	9,285	12,035
December	10,662	12,865
January	11,854	13,326
February	12,777	15,311
March	13,344	16,525
April	13,476	16,912
May	13,505	16,943
June	13,525	16,943

	Quantity	Base Number	Contract	AT	Region	England
% of FP17s for the same patient ID Re-attending within 3 months - Children	109	2,031	5.4%	9.3%	11.5%	11.8%
% of FP17s for the same patient ID Re-attending within 3 months - Adults	551	5,321	10.4%	12.7%	15.2%	15.7%
% of FP17s for the same patient ID Re-attending between 3 & 9 months - Children	621	2,031	30.6%	59.5%	60.2%	58.9%
% of FP17s for the same patient ID Re-attending between 3 & 9 months - Adults	1,308	5,321	24.6%	50.0%	51.8%	50.8%
% of FP17s for Band 1 Urgent Courses	599	7,426	8.1%	7.1%	8.1%	9.1%
% of FP17s Relating to Free Repair or Replacements	62	7,426	0.8%	0.8%	0.8%	0.8%
% of FP17s Relating to Continuations	64	7,426	0.9%	1.0%	0.9%	0.9%
% of Patients satisfied with the dentistry they have received	2	3	N/A	93.0%	92.7%	92.5%
% of Patients satisfied with the time they had to wait for an appointment	3	3	N/A	90.8%	87.4%	87.0%

^{*} This is based on patients treated on this contract for their most recent course of treatment.

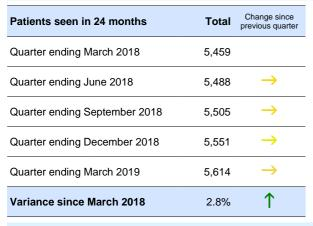


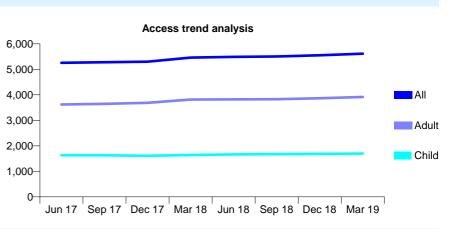
Q53 - Vital Signs At a Glance Contract Report for 682500/0001 - Year end March 2019

Name or company name	MR MN GAMBROUDES
Contract type name	GDS Contract
Purpose of contract	General
Contract start date	01/04/2006
Contract end date	

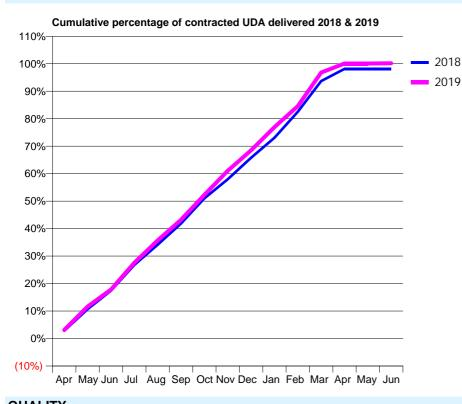
18/19 Contracted general activity (UDA)	14,071
Carry forward general activity (UDA)	265
18/19 Contracted orthodontic activity (UOA)	0
Carry forward orthodontic activity (UOA)	0
Baseline contract value	£426,511.24

ACCESS*





ACTIVITY



	Adjusted Scheduled Acti	vity (UDA)
Month	2018	2019
April	396	444
May	1,509	1,636
June	2,448	2,504
July	3,769	3,877
August	4,807	5,023
September	5,884	6,078
October	7,178	7,355
November	8,157	8,589
December	9,256	9,639
January	10,279	10,824
February	11,610	11,900
March	13,182	13,620
April	13,806	14,079
May	13,806	14,082
June	13,806	14,094

QUALITY						
	Quantity	Base Number	Contract	AT	Region	England
% of FP17s for the same patient ID Re-attending within 3 months - Children	194	2,826	6.9%	9.3%	11.5%	11.8%
% of FP17s for the same patient ID Re-attending within 3 months - Adults	644	5,628	11.4%	12.7%	15.2%	15.7%
% of FP17s for the same patient ID Re-attending between 3 & 9 months - Children	1,925	2,826	68.1%	59.5%	60.2%	58.9%
% of FP17s for the same patient ID Re-attending between 3 & 9 months - Adults	3,432	5,628	61.0%	50.0%	51.8%	50.8%
% of FP17s for Band 1 Urgent Courses	310	8,403	3.7%	7.1%	8.1%	9.1%
% of FP17s Relating to Free Repair or Replacements	33	8,403	0.4%	0.8%	0.8%	0.8%
% of FP17s Relating to Continuations	30	8,403	0.4%	1.0%	0.9%	0.9%
% of Patients satisfied with the dentistry they have received	4	4	N/A	93.0%	92.7%	92.5%
% of Patients satisfied with the time they had to wait for an appointment	4	4	N/A	90.8%	87.4%	87.0%

^{*} This is based on patients treated on this contract for their most recent course of treatment.



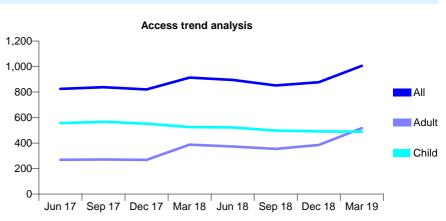
Q53 - Vital Signs At a Glance Contract Report for 688142/0001 - Year end March 2019

Name or company name	MR P GOVENDER	
Contract type name	GDS Contract	
Purpose of contract	General	
Contract start date	01/04/2010	
Contract end date		

18/19 Contracted general activity (UDA)	1,400
Carry forward general activity (UDA)	7
18/19 Contracted orthodontic activity (UOA)	0
Carry forward orthodontic activity (UOA)	0
Baseline contract value	£34,633.37

ACCESS*

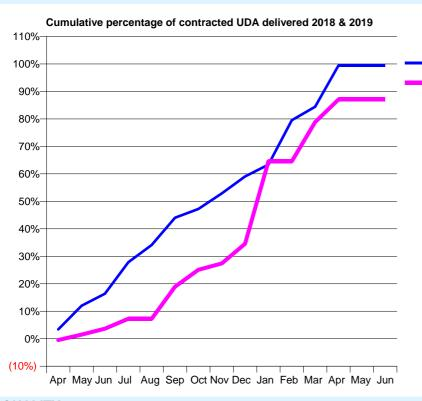




2018

2019

ACTIVITY



	Adjusted Scheduled Activity (UDA)				
Month	2018	2019			
April	48	-7			
May	168	21			
June	229	51			
July	390	102			
August	478	102			
September	616	265			
October	661	351			
November	740	383			
December	827	484			
January	887	904			
February	1,113	904			
March	1,182	1,103			
April	1,392	1,219			
May	1,392	1,219			
June	1,392	1,219			
	·				

QUALITY

QO/LETT						
	Quantity	Base Number	Contract	AT	Region	England
% of FP17s for the same patient ID Re-attending within 3 months - Children	15	443	3.4%	9.3%	11.5%	11.8%
% of FP17s for the same patient ID Re-attending within 3 months - Adults	35	443	7.9%	12.7%	15.2%	15.7%
% of FP17s for the same patient ID Re-attending between 3 & 9 months - Children	69	443	15.6%	59.5%	60.2%	58.9%
% of FP17s for the same patient ID Re-attending between 3 & 9 months - Adults	33	443	7.4%	50.0%	51.8%	50.8%
% of FP17s for Band 1 Urgent Courses	36	870	4.1%	7.1%	8.1%	9.1%
% of FP17s Relating to Free Repair or Replacements	0	870	0.0%	0.8%	0.8%	0.8%
% of FP17s Relating to Continuations	0	870	0.0%	1.0%	0.9%	0.9%
% of Patients satisfied with the dentistry they have received	3	3	N/A	93.0%	92.7%	92.5%
% of Patients satisfied with the time they had to wait for an appointment	3	3	N/A	90.8%	87.4%	87.0%

^{*} This is based on patients treated on this contract for their most recent course of treatment.



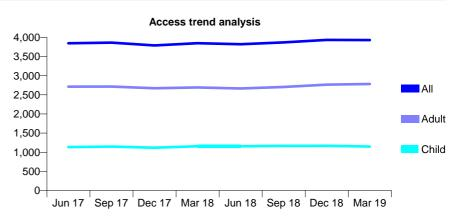
Q53 - Vital Signs At a Glance Contract Report for 693162/0002 - Year end March 2019

Name or company name	MR RK BOJ
Contract type name	GDS Contract
Purpose of contract	General
Contract start date	16/06/2006
Contract end date	

18/19 Contracted general activity (UDA)	10,400
Carry forward general activity (UDA)	371
18/19 Contracted orthodontic activity (UOA)	0
Carry forward orthodontic activity (UOA)	0
Baseline contract value	£302,297.40

ACCESS*

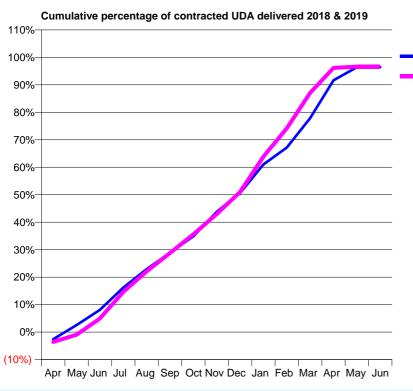




2018

2019

ACTIVITY



Adjusted Scheduled Activity (UDA)		
Month	2018	2019
April	-272	-371
May	270	-100
June	845	517
July	1,688	1,523
August	2,383	2,301
September	3,003	2,995
October	3,627	3,705
November	4,553	4,469
December	5,263	5,307
January	6,347	6,645
February	6,983	7,716
March	8,097	9,055
April	9,529	10,001
May	10,025	10,047
June	10,029	10,047

407.						
	Quantity	Base Number	Contract	AT	Region	England
% of FP17s for the same patient ID Re-attending within 3 months - Children	54	1,090	5.0%	9.3%	11.5%	11.8%
% of FP17s for the same patient ID Re-attending within 3 months - Adults	309	2,461	12.6%	12.7%	15.2%	15.7%
% of FP17s for the same patient ID Re-attending between 3 & 9 months - Children	289	1,090	26.5%	59.5%	60.2%	58.9%
% of FP17s for the same patient ID Re-attending between 3 & 9 months - Adults	490	2,461	19.9%	50.0%	51.8%	50.8%
% of FP17s for Band 1 Urgent Courses	120	3,315	3.6%	7.1%	8.1%	9.1%
% of FP17s Relating to Free Repair or Replacements	25	3,315	0.8%	0.8%	0.8%	0.8%
% of FP17s Relating to Continuations	94	3,315	2.8%	1.0%	0.9%	0.9%
% of Patients satisfied with the dentistry they have received	4	4	N/A	93.0%	92.7%	92.5%
% of Patients satisfied with the time they had to wait for an appointment	4	4	N/A	90.8%	87.4%	87.0%

^{*} This is based on patients treated on this contract for their most recent course of treatment.

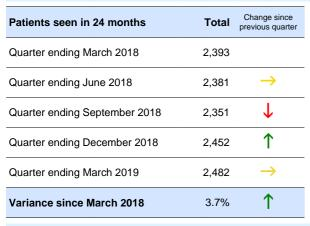


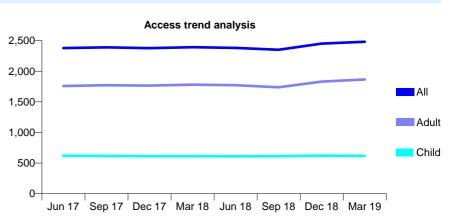
Q53 - Vital Signs At a Glance Contract Report for 698253/0001 - Year end March 2019

Name or company name	MR NS MALHI
Contract type name	GDS Contract
Purpose of contract	General
Contract start date	01/06/2015
Contract end date	

18/19 Contracted general activity (UDA)	6,395
Carry forward general activity (UDA)	132
18/19 Contracted orthodontic activity (UOA)	0
Carry forward orthodontic activity (UOA)	0
Baseline contract value	£185,453.48

ACCESS*

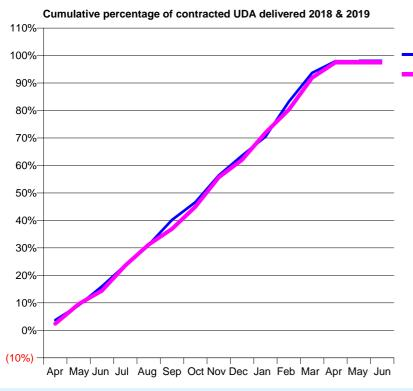




2018

2019

ACTIVITY



Adjusted Scheduled Activity (UDA)		
Month	2018	2019
April	238	155
May	580	611
June	1,024	923
July	1,517	1,509
August	1,992	1,996
September	2,569	2,361
October	2,981	2,876
November	3,604	3,560
December	4,066	3,967
January	4,505	4,598
February	5,319	5,132
March	5,993	5,879
April	6,264	6,236
May	6,263	6,236
June	6,263	6,236

	Quantity	Base Number	Contract	AT	Region	England
% of FP17s for the same patient ID Re-attending within 3 months - Children	43	693	6.2%	9.3%	11.5%	11.8%
% of FP17s for the same patient ID Re-attending within 3 months - Adults	139	1,773	7.8%	12.7%	15.2%	15.7%
% of FP17s for the same patient ID Re-attending between 3 & 9 months - Children	340	693	49.1%	59.5%	60.2%	58.9%
% of FP17s for the same patient ID Re-attending between 3 & 9 months - Adults	593	1,773	33.4%	50.0%	51.8%	50.8%
% of FP17s for Band 1 Urgent Courses	206	2,472	8.3%	7.1%	8.1%	9.1%
% of FP17s Relating to Free Repair or Replacements	12	2,472	0.5%	0.8%	0.8%	0.8%
% of FP17s Relating to Continuations	7	2,472	0.3%	1.0%	0.9%	0.9%
% of Patients satisfied with the dentistry they have received	0	0	N/A	93.0%	92.7%	92.5%
% of Patients satisfied with the time they had to wait for an appointment	0	0	N/A	90.8%	87.4%	87.0%

^{*} This is based on patients treated on this contract for their most recent course of treatment.



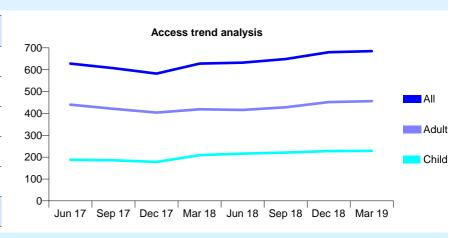
Q53 - Vital Signs At a Glance Contract Report for 716820/0001 - Year end March 2019

Name or company name	MRS HM KOTLINSKA - STASZKOWS
Contract type name	GDS Contract
Purpose of contract	General
Contract start date	21/06/2010
Contract and date	

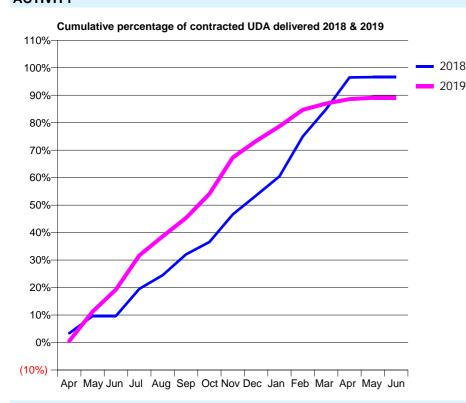
18/19 Contracted general activity (UDA)	1,813
Carry forward general activity (UDA)	62
18/19 Contracted orthodontic activity (UOA)	0
Carry forward orthodontic activity (UOA)	0
Baseline contract value	£46,666.29

ACCESS*

Patients seen in 24 months	Total	Change since previous quarter
Quarter ending March 2018	628	
Quarter ending June 2018	632	\rightarrow
Quarter ending September 2018	649	1
Quarter ending December 2018	680	1
Quarter ending March 2019	685	\rightarrow
Variance since March 2018	9.1%	↑



ACTIVITY



Adjusted Scheduled Activity (UDA)		
Month	2018	2019
April	61	10
May	175	204
June	175	350
July	354	575
August	444	700
September	581	822
October	663	980
November	845	1,220
December	970	1,329
January	1,097	1,426
February	1,360	1,536
March	1,539	1,577
April	1,749	1,606
May	1,751	1,615
June	1,751	1,615

QUALITY Quantity **Base Number** Contract ΑT Region **England** 9.3% % of FP17s for the same patient ID Re-attending within 3 months - Children 20 294 6.8% 11.5% 11.8% 15.7% % of FP17s for the same patient ID Re-attending within 3 months - Adults 76 503 15.1% 12.7% 15.2% % of FP17s for the same patient ID Re-attending between 3 & 9 months - Children 60.2% 58.9% 165 294 56.1% 59.5% % of FP17s for the same patient ID Re-attending between 3 & 9 months - Adults 206 41.0% 50.0% 51.8% 50.8% 503 % of FP17s for Band 1 Urgent Courses 5 741 0.7% 7.1% 8.1% 9.1% 7 % of FP17s Relating to Free Repair or Replacements 741 0.8% 0.8% 0.8% 0.9% % of FP17s Relating to Continuations 13 741 1.8% 1.0% 0.9% 0.9% % of Patients satisfied with the dentistry they have received 0 0 N/A 93.0% 92.7% 92.5% % of Patients satisfied with the time they had to wait for an appointment 0 N/A 90.8% 87.4% 87.0%

^{*} This is based on patients treated on this contract for their most recent course of treatment.

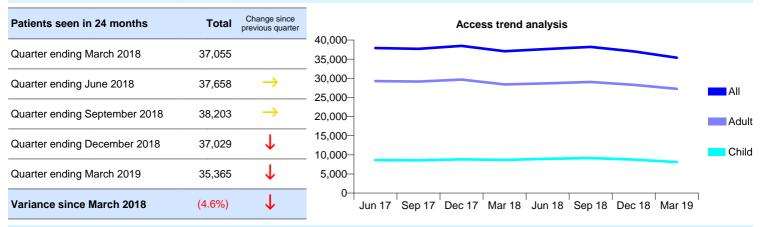


Q53 - Vital Signs At a Glance Contract Report for 732052/0003 - Year end March 2019

Name or company name	Balbir S Bhandal, Amrik S Bhandal & Baljit
Contract type name	GDS Contract
Purpose of contract	General and Orthodontic
Contract start date	01/04/2006
Contract end date	

18/19 Contracted general activity (UDA)	100,734
Carry forward general activity (UDA)	1,889
18/19 Contracted orthodontic activity (UOA)	6,573
Carry forward orthodontic activity (UOA)	91
Baseline contract value	£3,149,088.49

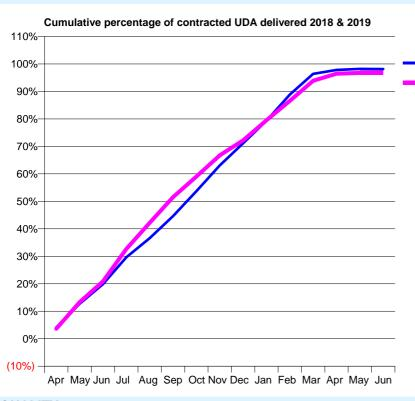
ACCESS*



2018

2019

ACTIVITY



	Adjusted Scheduled Activ	vity (UDA)
Month	2018	2019
April	4,109	3,665
May	12,792	13,385
June	19,984	21,025
July	29,866	32,898
August	36,883	42,495
September	44,946	51,893
October	54,080	59,431
November	63,521	67,205
December	71,628	72,709
January	79,888	80,072
February	89,492	87,159
March	97,073	94,558
April	98,528	97,158
May	98,885	97,448
June	98,845	97,425
	,	

QUALITY

407.						
	Quantity	Base Number	Contract	AT	Region	England
% of FP17s for the same patient ID Re-attending within 3 months - Children	596	10,106	5.9%	9.3%	11.5%	11.8%
% of FP17s for the same patient ID Re-attending within 3 months - Adults	2,002	26,960	7.4%	12.7%	15.2%	15.7%
% of FP17s for the same patient ID Re-attending between 3 & 9 months - Children	4,059	10,106	40.2%	59.5%	60.2%	58.9%
% of FP17s for the same patient ID Re-attending between 3 & 9 months - Adults	9,014	26,960	33.4%	50.0%	51.8%	50.8%
% of FP17s for Band 1 Urgent Courses	982	37,120	2.6%	7.1%	8.1%	9.1%
% of FP17s Relating to Free Repair or Replacements	121	37,120	0.3%	0.8%	0.8%	0.8%
% of FP17s Relating to Continuations	22	37,120	0.1%	1.0%	0.9%	0.9%
% of Patients satisfied with the dentistry they have received	15	15	100.0%	93.0%	92.7%	92.5%
% of Patients satisfied with the time they had to wait for an appointment	15	15	100.0%	90.8%	87.4%	87.0%

^{*} This is based on patients treated on this contract for their most recent course of treatment.



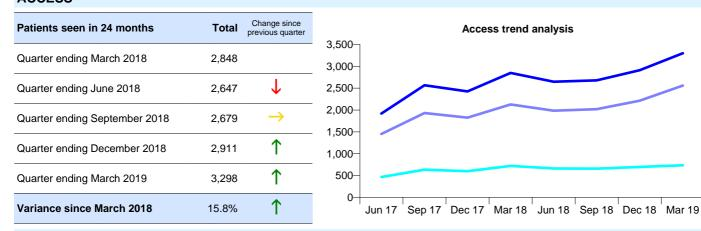
Child

Q53 - Vital Signs At a Glance Contract Report for 732052/0004 - Year end March 2019

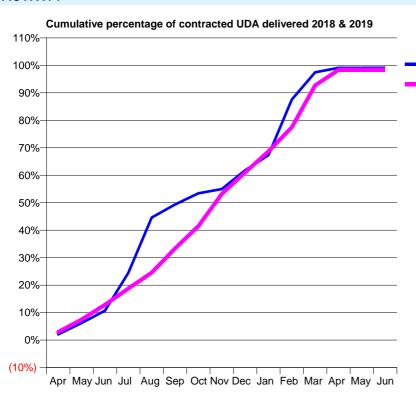
Name or company name	Balbir S Bhandal, Amrik S Bhandal & Baljit
Contract type name	GDS Contract
Purpose of contract	General
Contract start date	01/04/2006
Contract end date	

18/19 Contracted general activity (UDA)	7,618
Carry forward general activity (UDA)	70
18/19 Contracted orthodontic activity (UOA)	0
Carry forward orthodontic activity (UOA)	0
Baseline contract value	£193,989.98

ACCESS*



ACTIVITY



Adjusted Scheduled Activity (UDA)					
Month	2018	2019			
April	157	224			
May	475	573			
June	816	978			
July	1,865	1,430			
August	3,398	1,871			
September	3,758	2,540			
October	4,070	3,160			
November	4,189	4,052			
December	4,707	4,647			
January	5,130	5,233			
February	6,669	5,900			
March	7,426	7,063			
April	7,549	7,489			
May	7,548	7,489			
June	7,548	7,489			

QUALITY

46.1						
	Quantity	Base Number	Contract	AT	Region	England
% of FP17s for the same patient ID Re-attending within 3 months - Children	46	802	5.7%	9.3%	11.5%	11.8%
% of FP17s for the same patient ID Re-attending within 3 months - Adults	130	2,569	5.1%	12.7%	15.2%	15.7%
% of FP17s for the same patient ID Re-attending between 3 & 9 months - Children	316	802	39.4%	59.5%	60.2%	58.9%
% of FP17s for the same patient ID Re-attending between 3 & 9 months - Adults	923	2,569	35.9%	50.0%	51.8%	50.8%
% of FP17s for Band 1 Urgent Courses	115	3,463	3.3%	7.1%	8.1%	9.1%
% of FP17s Relating to Free Repair or Replacements	5	3,463	0.1%	0.8%	0.8%	0.8%
% of FP17s Relating to Continuations	6	3,463	0.2%	1.0%	0.9%	0.9%
% of Patients satisfied with the dentistry they have received	0	0	N/A	93.0%	92.7%	92.5%
% of Patients satisfied with the time they had to wait for an appointment	0	0	N/A	90.8%	87.4%	87.0%

2018

2019

^{*} This is based on patients treated on this contract for their most recent course of treatment.

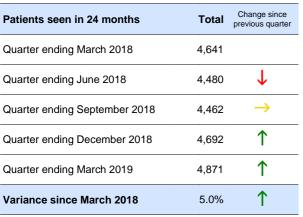


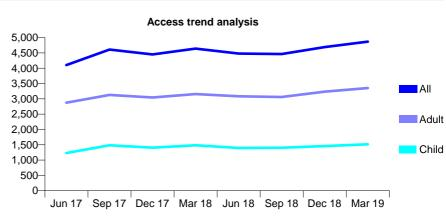
Q53 - Vital Signs At a Glance Contract Report for 732052/0005 - Year end March 2019

Name or company name	Balbir S Bhandal, Amrik S Bhandal & Baljit
Contract type name	GDS Contract
Purpose of contract	General
Contract start date	18/05/2009
Contract end date	

18/19 Contracted general activity (UDA)	11,000
Carry forward general activity (UDA)	141
18/19 Contracted orthodontic activity (UOA)	0
Carry forward orthodontic activity (UOA)	0
Baseline contract value	£272,977.65

ACCESS*

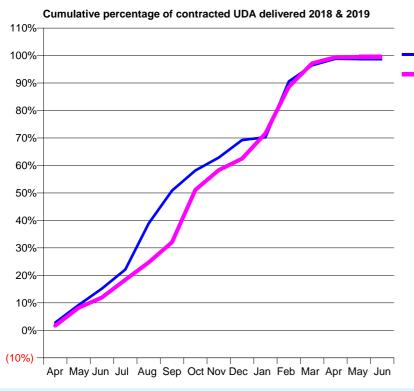




2018

2019

ACTIVITY



Adjusted Scheduled Activity (UDA)					
Month	2018	2019			
April	308	187			
May	1,012	904			
June	1,670	1,314			
July	2,433	2,023			
August	4,278	2,720			
September	5,592	3,524			
October	6,401	5,623			
November	6,916	6,410			
December	7,617	6,873			
January	7,730	7,880			
February	9,961	9,746			
March	10,608	10,688			
April	10,871	10,932			
May	10,859	10,940			
June	10,859	10,940			

	Quantity	Base Number	Contract	AT	Region	England
% of FP17s for the same patient ID Re-attending within 3 months - Children	15	1,419	1.1%	9.3%	11.5%	11.8%
% of FP17s for the same patient ID Re-attending within 3 months - Adults	92	3,099	3.0%	12.7%	15.2%	15.7%
% of FP17s for the same patient ID Re-attending between 3 & 9 months - Children	374	1,419	26.4%	59.5%	60.2%	58.9%
% of FP17s for the same patient ID Re-attending between 3 & 9 months - Adults	868	3,099	28.0%	50.0%	51.8%	50.8%
% of FP17s for Band 1 Urgent Courses	136	4,559	3.0%	7.1%	8.1%	9.1%
% of FP17s Relating to Free Repair or Replacements	2	4,559	0.0%	0.8%	0.8%	0.8%
% of FP17s Relating to Continuations	2	4,559	0.0%	1.0%	0.9%	0.9%
% of Patients satisfied with the dentistry they have received	0	0	N/A	93.0%	92.7%	92.5%
% of Patients satisfied with the time they had to wait for an appointment	0	0	N/A	90.8%	87.4%	87.0%

^{*} This is based on patients treated on this contract for their most recent course of treatment.

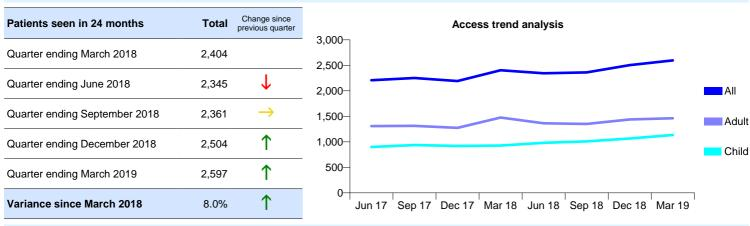


Q53 - Vital Signs At a Glance Contract Report for 732052/0006 - Year end March 2019

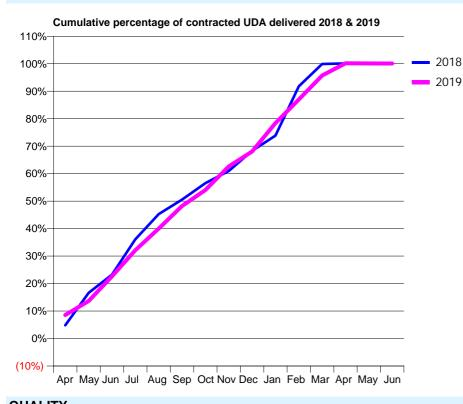
Name or company name	Balbir S Bhandal, Amrik S Bhandal & Baljit
Contract type name	GDS Contract
Purpose of contract	General
Contract start date	18/05/2009
Contract end date	

18/19 Contracted general activity (UDA)	6,600
Carry forward general activity (UDA)	-19
18/19 Contracted orthodontic activity (UOA)	0
Carry forward orthodontic activity (UOA)	0
Baseline contract value	£163,786.59

ACCESS*



ACTIVITY



	Adjusted Scheduled Activ	ity (UDA)
Month	2018	2019
April	318	564
May	1,096	902
June	1,533	1,494
July	2,383	2,121
August	2,988	2,640
September	3,335	3,181
October	3,731	3,566
November	4,024	4,133
December	4,506	4,490
January	4,873	5,174
February	6,057	5,741
March	6,594	6,317
April	6,608	6,611
May	6,621	6,607
June	6,620	6,605

QUALITY						
	Quantity	Base Number	Contract	AT	Region	England
% of FP17s for the same patient ID Re-attending within 3 months - Children	42	1,113	3.8%	9.3%	11.5%	11.8%
% of FP17s for the same patient ID Re-attending within 3 months - Adults	86	1,230	7.0%	12.7%	15.2%	15.7%
% of FP17s for the same patient ID Re-attending between 3 & 9 months - Children	365	1,113	32.8%	59.5%	60.2%	58.9%
% of FP17s for the same patient ID Re-attending between 3 & 9 months - Adults	374	1,230	30.4%	50.0%	51.8%	50.8%
% of FP17s for Band 1 Urgent Courses	11	2,436	0.5%	7.1%	8.1%	9.1%
% of FP17s Relating to Free Repair or Replacements	5	2,436	0.2%	0.8%	0.8%	0.8%
% of FP17s Relating to Continuations	0	2,436	0.0%	1.0%	0.9%	0.9%
% of Patients satisfied with the dentistry they have received	1	1	N/A	93.0%	92.7%	92.5%
% of Patients satisfied with the time they had to wait for an appointment	1	1	N/A	90.8%	87.4%	87.0%

^{*} This is based on patients treated on this contract for their most recent course of treatment.

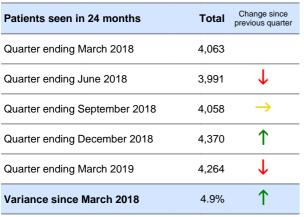


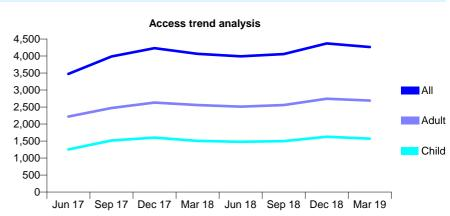
Q53 - Vital Signs At a Glance Contract Report for 732052/0007 - Year end March 2019

Name or company name	Balbir S Bhandal, Amrik S Bhandal & Baljit
Contract type name	GDS Contract
Purpose of contract	General
Contract start date	18/05/2009
Contract end date	

18/19 Contracted general activity (UDA)	11,000
Carry forward general activity (UDA)	-62
18/19 Contracted orthodontic activity (UOA)	0
Carry forward orthodontic activity (UOA)	0
Baseline contract value	£272,977.65

ACCESS*

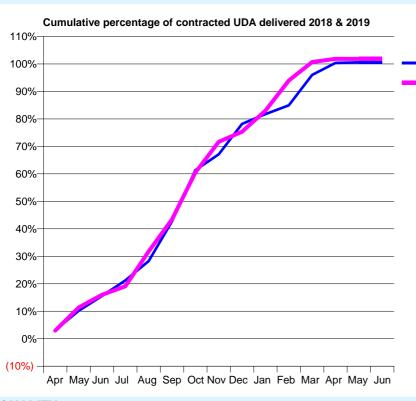




2018

2019

ACTIVITY



	Adjusted Scheduled Acti	vity (UDA)
Month	2018	2019
April	349	327
May	1,117	1,248
June	1,709	1,758
July	2,335	2,100
August	3,109	3,496
September	4,699	4,781
October	6,747	6,652
November	7,383	7,882
December	8,599	8,286
January	8,989	9,130
February	9,342	10,334
March	10,562	11,077
April	11,041	11,204
May	11,062	11,202
June	11,062	11,201

QUALITY

	Quantity	Base Number	Contract	AT	Region	England
% of FP17s for the same patient ID Re-attending within 3 months - Children	54	1,939	2.8%	9.3%	11.5%	11.8%
% of FP17s for the same patient ID Re-attending within 3 months - Adults	78	2,704	2.9%	12.7%	15.2%	15.7%
% of FP17s for the same patient ID Re-attending between 3 & 9 months - Children	1,021	1,939	52.7%	59.5%	60.2%	58.9%
% of FP17s for the same patient ID Re-attending between 3 & 9 months - Adults	1,066	2,704	39.4%	50.0%	51.8%	50.8%
% of FP17s for Band 1 Urgent Courses	31	4,536	0.7%	7.1%	8.1%	9.1%
% of FP17s Relating to Free Repair or Replacements	16	4,536	0.4%	0.8%	0.8%	0.8%
% of FP17s Relating to Continuations	3	4,536	0.1%	1.0%	0.9%	0.9%
% of Patients satisfied with the dentistry they have received	2	2	N/A	93.0%	92.7%	92.5%
% of Patients satisfied with the time they had to wait for an appointment	2	2	N/A	90.8%	87.4%	87.0%

^{*} This is based on patients treated on this contract for their most recent course of treatment.



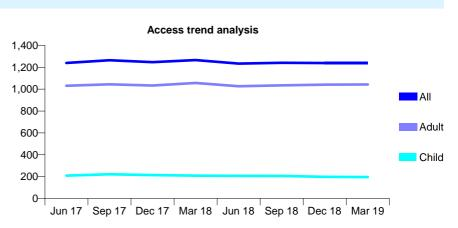
Q53 - Vital Signs At a Glance Contract Report for 735868/0001 - Year end March 2019

Name or company name	MRS JA WARHAM
Contract type name	GDS Contract
Purpose of contract	General
Contract start date	01/04/2006
Contract end date	

18/19 Contracted general activity (UDA)	4,154
Carry forward general activity (UDA)	-26
18/19 Contracted orthodontic activity (UOA)	0
Carry forward orthodontic activity (UOA)	0
Baseline contract value	£108,097.52

ACCESS*

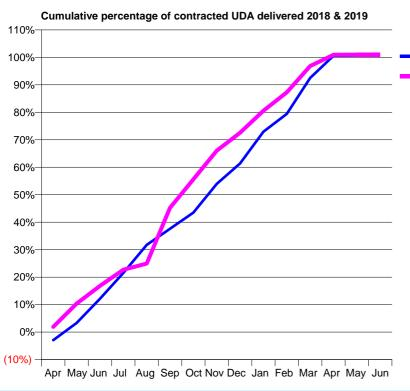
Patients seen in 24 months	Total	Change since previous quarter
Quarter ending March 2018	1,266	
Quarter ending June 2018	1,234	\
Quarter ending September 2018	1,241	\rightarrow
Quarter ending December 2018	1,239	\rightarrow
Quarter ending March 2019	1,239	\rightarrow
Variance since March 2018	(2.1%)	\



2018

2019

ACTIVITY



Adjusted Scheduled Activity (UDA)		
Month	2018	2019
April	-122	79
May	139	432
June	504	699
July	895	943
August	1,318	1,036
September	1,562	1,880
October	1,807	2,310
November	2,242	2,744
December	2,550	3,014
January	3,030	3,347
February	3,300	3,625
March	3,841	4,022
April	4,178	4,192
May	4,180	4,195
June	4,180	4,195

QO/LLITT						
	Quantity	Base Number	Contract	AT	Region	England
% of FP17s for the same patient ID Re-attending within 3 months - Children	20	300	6.7%	9.3%	11.5%	11.8%
% of FP17s for the same patient ID Re-attending within 3 months - Adults	264	1,546	17.1%	12.7%	15.2%	15.7%
% of FP17s for the same patient ID Re-attending between 3 & 9 months - Children	218	300	72.7%	59.5%	60.2%	58.9%
% of FP17s for the same patient ID Re-attending between 3 & 9 months - Adults	767	1,546	49.6%	50.0%	51.8%	50.8%
% of FP17s for Band 1 Urgent Courses	251	1,776	14.1%	7.1%	8.1%	9.1%
% of FP17s Relating to Free Repair or Replacements	62	1,776	3.5%	0.8%	0.8%	0.8%
% of FP17s Relating to Continuations	40	1,776	2.3%	1.0%	0.9%	0.9%
% of Patients satisfied with the dentistry they have received	2	2	N/A	93.0%	92.7%	92.5%
% of Patients satisfied with the time they had to wait for an appointment	2	2	N/A	90.8%	87.4%	87.0%

^{*} This is based on patients treated on this contract for their most recent course of treatment.

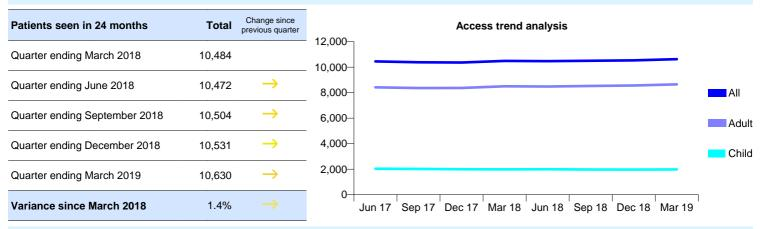


Q53 - Vital Signs At a Glance Contract Report for 740179/0001 - Year end March 2019

Name or company name	MR JC ALLEN
Contract type name	GDS Contract
Purpose of contract	General and Orthodontic
Contract start date	01/04/2006
Contract end date	

18/19 Contracted general activity (UDA)	28,247		
Carry forward general activity (UDA)	-8		
18/19 Contracted orthodontic activity (UOA)	645		
Carry forward orthodontic activity (UOA)	-4		
Baseline contract value	£944,261.27		

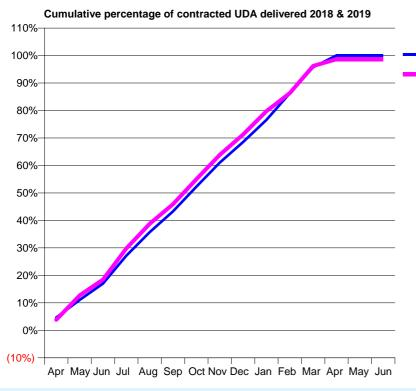
ACCESS*



2018

2019

ACTIVITY



	Adjusted Scheduled Activity (UDA)					
Month	2018	2019				
April	1,311	1,077				
May	3,121	3,586				
June	4,802	5,216				
July	7,672	8,421				
August	10,097	10,960				
September	12,225	12,965				
October	14,761	15,539				
November	17,238	18,039				
December	19,354	20,122				
January	21,628	22,528				
February	24,356	24,383				
March	27,046	27,178				
April	28,256	27,865				
May	28,256	27,865				
June	28,256	27,865				

	Quantity	Base Number	Contract	AT	Region	England
% of FP17s for the same patient ID Re-attending within 3 months - Children	187	3,269	5.7%	9.3%	11.5%	11.8%
% of FP17s for the same patient ID Re-attending within 3 months - Adults	1,826	12,815	14.2%	12.7%	15.2%	15.7%
% of FP17s for the same patient ID Re-attending between 3 & 9 months - Children	2,296	3,269	70.2%	59.5%	60.2%	58.9%
% of FP17s for the same patient ID Re-attending between 3 & 9 months - Adults	6,670	12,815	52.0%	50.0%	51.8%	50.8%
% of FP17s for Band 1 Urgent Courses	898	15,773	5.7%	7.1%	8.1%	9.1%
% of FP17s Relating to Free Repair or Replacements	130	15,773	0.8%	0.8%	0.8%	0.8%
% of FP17s Relating to Continuations	384	15,773	2.4%	1.0%	0.9%	0.9%
% of Patients satisfied with the dentistry they have received	1	1	N/A	93.0%	92.7%	92.5%
% of Patients satisfied with the time they had to wait for an appointment	1	1	N/A	90.8%	87.4%	87.0%

^{*} This is based on patients treated on this contract for their most recent course of treatment.



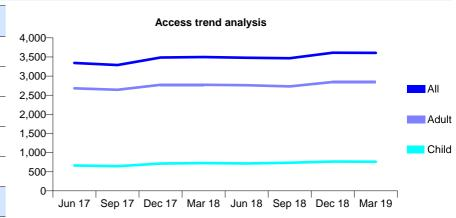
Q53 - Vital Signs At a Glance Contract Report for 742597/0001 - Year end March 2019

Name or company name	MR SS UBHI
Contract type name	GDS Contract
Purpose of contract	General
Contract start date	01/04/2006
Contract end date	

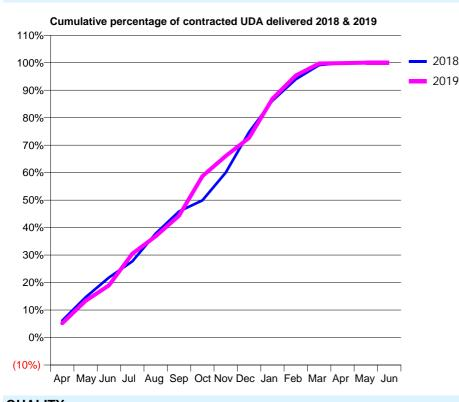
18/19 Contracted general activity (UDA)	7,983
Carry forward general activity (UDA)	-6
18/19 Contracted orthodontic activity (UOA)	0
Carry forward orthodontic activity (UOA)	0
Baseline contract value	£241,957.66

ACCESS*





ACTIVITY



	Adjusted Scheduled Activity (UDA)			
Month	2018	2019		
April	493	416		
May	1,170	1,067		
June	1,743	1,516		
July	2,213	2,436		
August	3,021	2,943		
September	3,662	3,536		
October	3,984	4,684		
November	4,791	5,273		
December	5,967	5,800		
January	6,880	6,937		
February	7,503	7,613		
March	7,914	7,961		
April	7,974	7,971		
May	7,989	7,985		
June	7,989	7,985		

QUALITY Quantity **Base Number** Contract ΑT Region **England** 9.3% % of FP17s for the same patient ID Re-attending within 3 months - Children 7.1% 11.5% 11.8% 69 977 % of FP17s for the same patient ID Re-attending within 3 months - Adults 393 2,973 13.2% 12.7% 15.2% 15.7% % of FP17s for the same patient ID Re-attending between 3 $\&\,9$ months - Children 60.2% 58.9% 498 977 51.0% 59.5% 51.8% % of FP17s for the same patient ID Re-attending between 3 & 9 months - Adults 817 27.5% 50.0% 50.8% 2,973 % of FP17s for Band 1 Urgent Courses 483 3,916 12.3% 7.1% 8.1% 9.1% % of FP17s Relating to Free Repair or Replacements 0.8% 0.8% 10 3,916 0.3% 0.8% % of FP17s Relating to Continuations 42 3.916 1.1% 1.0% 0.9% 0.9% % of Patients satisfied with the dentistry they have received N/A 93.0% 92.7% 92.5% 6 % of Patients satisfied with the time they had to wait for an appointment 7 N/A 90.8% 87.4% 87.0%

^{*} This is based on patients treated on this contract for their most recent course of treatment.



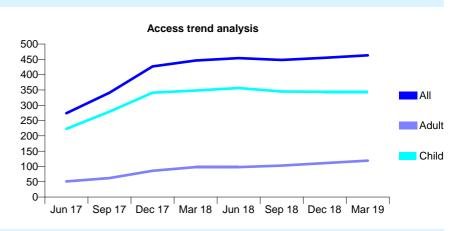
Q53 - Vital Signs At a Glance Contract Report for 746371/0001 - Year end March 2019

Name or company name	Mr Walker and Mr Craven
Contract type name	GDS Contract
Purpose of contract	General
Contract start date	01/04/2006
Contract end date	

18/19 Contracted general activity (UDA)	1,000
Carry forward general activity (UDA)	0
18/19 Contracted orthodontic activity (UOA)	0
Carry forward orthodontic activity (UOA)	0
Baseline contract value	£24,691.86

ACCESS*

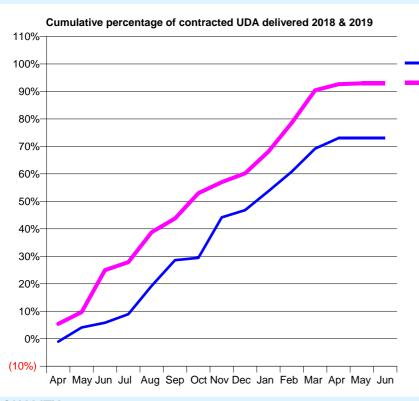
Patients seen in 24 months	Total	Change since previous quarter
Quarter ending March 2018	446	
Quarter ending June 2018	454	\rightarrow
Quarter ending September 2018	448	\
Quarter ending December 2018	455	\rightarrow
Quarter ending March 2019	463	\rightarrow
Variance since March 2018	3.8%	↑



2018

2019

ACTIVITY



	Adjusted Scheduled Activity (UDA)				
Month	2018	2019			
April	-12	54			
May	45	97			
June	64	250			
July	98	279			
August	212	388			
September	315	438			
October	324	530			
November	486	570			
December	515	602			
January	591	681			
February	669	786			
March	761	904			
April	803	926			
May	803	929			
June	803	929			
	,				

QUALITY

	Quantity	Base Number	Contract	AT	Region	England
% of FP17s for the same patient ID Re-attending within 3 months - Children	36	571	6.3%	9.3%	11.5%	11.8%
% of FP17s for the same patient ID Re-attending within 3 months - Adults	4	87	4.6%	12.7%	15.2%	15.7%
% of FP17s for the same patient ID Re-attending between 3 & 9 months - Children	410	571	71.8%	59.5%	60.2%	58.9%
% of FP17s for the same patient ID Re-attending between 3 & 9 months - Adults	59	87	67.8%	50.0%	51.8%	50.8%
% of FP17s for Band 1 Urgent Courses	13	712	1.8%	7.1%	8.1%	9.1%
% of FP17s Relating to Free Repair or Replacements	0	712	0.0%	0.8%	0.8%	0.8%
% of FP17s Relating to Continuations	0	712	0.0%	1.0%	0.9%	0.9%
% of Patients satisfied with the dentistry they have received	1	1	N/A	93.0%	92.7%	92.5%
% of Patients satisfied with the time they had to wait for an appointment	1	1	N/A	90.8%	87.4%	87.0%

^{*} This is based on patients treated on this contract for their most recent course of treatment.

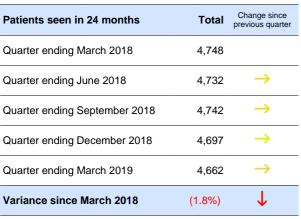


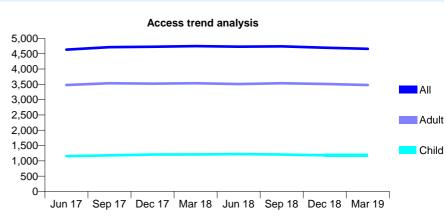
Q53 - Vital Signs At a Glance Contract Report for 749419/0001 - Year end March 2019

Name or company name	MR SA CHALKER
Contract type name	GDS Contract
Purpose of contract	General
Contract start date	01/04/2006
Contract end date	

18/19 Contracted general activity (UDA)	10,827
Carry forward general activity (UDA)	-77
18/19 Contracted orthodontic activity (UOA)	0
Carry forward orthodontic activity (UOA)	0
Baseline contract value	£257,452.24

ACCESS*

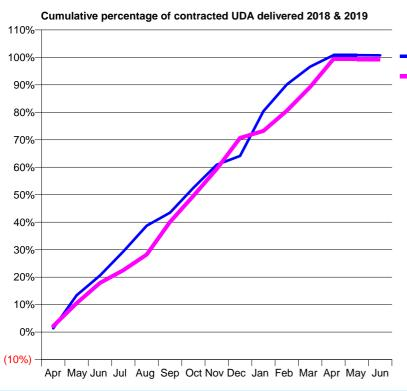




2018

2019

ACTIVITY



	Adjusted Scheduled Activ	vity (UDA)
Month	2018	2019
April	152	239
May	1,450	1,142
June	2,226	1,939
July	3,179	2,440
August	4,192	3,057
September	4,708	4,342
October	5,683	5,369
November	6,593	6,428
December	6,939	7,651
January	8,702	7,927
February	9,757	8,724
March	10,459	9,658
April	10,909	10,763
May	10,910	10,761
June	10,904	10,760

QO/LETT						
	Quantity	Base Number	Contract	AT	Region	England
% of FP17s for the same patient ID Re-attending within 3 months - Children	96	1,837	5.2%	9.3%	11.5%	11.8%
% of FP17s for the same patient ID Re-attending within 3 months - Adults	496	4,187	11.8%	12.7%	15.2%	15.7%
% of FP17s for the same patient ID Re-attending between 3 & 9 months - Children	1,312	1,837	71.4%	59.5%	60.2%	58.9%
% of FP17s for the same patient ID Re-attending between 3 & 9 months - Adults	1,769	4,187	42.2%	50.0%	51.8%	50.8%
% of FP17s for Band 1 Urgent Courses	644	6,450	10.0%	7.1%	8.1%	9.1%
% of FP17s Relating to Free Repair or Replacements	46	6,450	0.7%	0.8%	0.8%	0.8%
% of FP17s Relating to Continuations	19	6,450	0.3%	1.0%	0.9%	0.9%
% of Patients satisfied with the dentistry they have received	3	3	N/A	93.0%	92.7%	92.5%
% of Patients satisfied with the time they had to wait for an appointment	3	3	N/A	90.8%	87.4%	87.0%

^{*} This is based on patients treated on this contract for their most recent course of treatment.



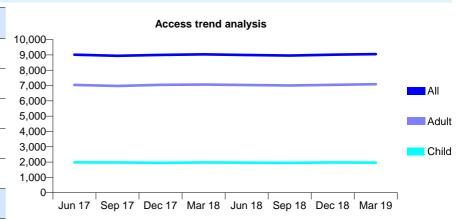
Q53 - Vital Signs At a Glance Contract Report for 753955/0001 - Year end March 2019

Name or company name	MR AM RAJPUT
Contract type name	GDS Contract
Purpose of contract	General
Contract start date	01/04/2006
Contract end date	

18/19 Contracted general activity (UDA)	27,792
Carry forward general activity (UDA)	0
18/19 Contracted orthodontic activity (UOA)	0
Carry forward orthodontic activity (UOA)	0
Baseline contract value	£737,508.74

ACCESS*

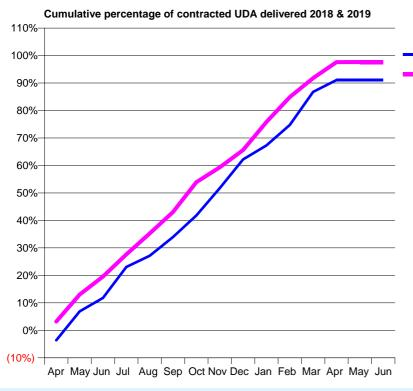




2018

2019

ACTIVITY



	Adjusted Scheduled Acti	vity (UDA)
Month	2018	2019
April	-1,012	886
May	1,915	3,617
June	3,272	5,431
July	6,408	7,677
August	7,538	9,799
September	9,430	11,970
October	11,620	14,989
November	14,383	16,482
December	17,285	18,235
January	18,698	21,074
February	20,777	23,586
March	24,116	25,506
April	25,317	27,129
May	25,312	27,136
June	25,312	27,136

	Quantity	Base Number	Contract	AT	Region	England
% of FP17s for the same patient ID Re-attending within 3 months - Children	186	3,159	5.9%	9.3%	11.5%	11.8%
% of FP17s for the same patient ID Re-attending within 3 months - Adults	1,388	11,401	12.2%	12.7%	15.2%	15.7%
% of FP17s for the same patient ID Re-attending between 3 & 9 months - Children	2,194	3,159	69.5%	59.5%	60.2%	58.9%
% of FP17s for the same patient ID Re-attending between 3 & 9 months - Adults	7,703	11,401	67.6%	50.0%	51.8%	50.8%
% of FP17s for Band 1 Urgent Courses	458	14,859	3.1%	7.1%	8.1%	9.1%
% of FP17s Relating to Free Repair or Replacements	96	14,859	0.6%	0.8%	0.8%	0.8%
% of FP17s Relating to Continuations	381	14,859	2.6%	1.0%	0.9%	0.9%
% of Patients satisfied with the dentistry they have received	12	13	92.3%	93.0%	92.7%	92.5%
% of Patients satisfied with the time they had to wait for an appointment	10	13	76.9%	90.8%	87.4%	87.0%

^{*} This is based on patients treated on this contract for their most recent course of treatment.



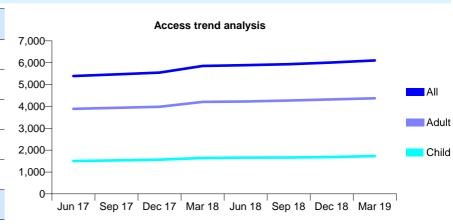
Q53 - Vital Signs At a Glance Contract Report for 763225/0001 - Year end March 2019

Name or company name	MR SS MATHAROO
Contract type name	GDS Contract
Purpose of contract	General
Contract start date	01/04/2006
Contract end date	

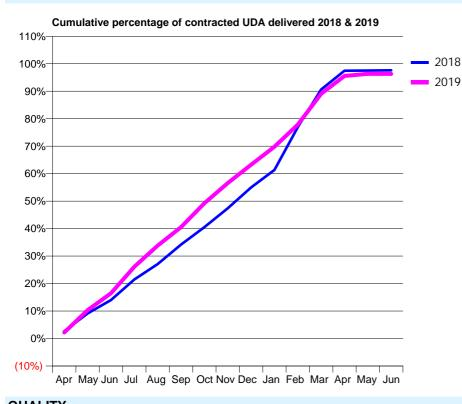
18/19 Contracted general activity (UDA)	11,255
Carry forward general activity (UDA)	271
18/19 Contracted orthodontic activity (UOA)	0
Carry forward orthodontic activity (UOA)	0
Baseline contract value	£341,144.74

ACCESS*





ACTIVITY



	Adjusted Scheduled Activity (UDA)		
Month	2018	2019	
April	302	248	
May	1,029	1,163	
June	1,575	1,853	
July	2,419	2,936	
August	3,050	3,810	
September	3,847	4,559	
October	4,564	5,541	
November	5,336	6,368	
December	6,188	7,120	
January	6,906	7,856	
February	8,657	8,764	
March	10,201	10,021	
April	10,967	10,757	
May	10,976	10,843	
June	10,984	10,839	

QUALITY Quantity **Base Number** Contract ΑT Region **England** 9.3% % of FP17s for the same patient ID Re-attending within 3 months - Children 4.1% 11.5% 11.8% 91 2,218 15.7% % of FP17s for the same patient ID Re-attending within 3 months - Adults 458 4,862 9.4% 12.7% 15.2% % of FP17s for the same patient ID Re-attending between 3 $\&\,9$ months - Children 60.2% 58.9% 1,373 2,218 61.9% 59.5% 2,405 51.8% % of FP17s for the same patient ID Re-attending between 3 & 9 months - Adults 49.5% 50.0% 50.8% 4,862 % of FP17s for Band 1 Urgent Courses 223 6,013 3.7% 7.1% 8.1% 9.1% % of FP17s Relating to Free Repair or Replacements 6,013 0.2% 0.8% 0.8% 13 0.8% % of FP17s Relating to Continuations 54 6.013 0.9% 1.0% 0.9% 0.9% % of Patients satisfied with the dentistry they have received 3 3 N/A 93.0% 92.7% 92.5% % of Patients satisfied with the time they had to wait for an appointment 2 N/A 90.8% 87.4% 87.0%

^{*} This is based on patients treated on this contract for their most recent course of treatment.



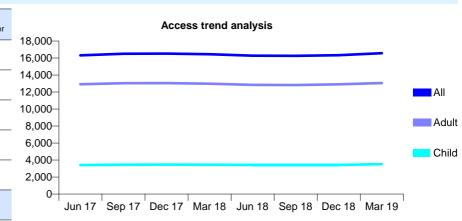
Q53 - Vital Signs At a Glance Contract Report for 764353/0001 - Year end March 2019

Name or company name	MRS RP ATWAL
Contract type name	GDS Contract
Purpose of contract	General
Contract start date	01/04/2006
Contract end date	

18/19 Contracted general activity (UDA)	41,132
Carry forward general activity (UDA)	-128
18/19 Contracted orthodontic activity (UOA)	0
Carry forward orthodontic activity (UOA)	0
Baseline contract value	£1,269,672.17

ACCESS*

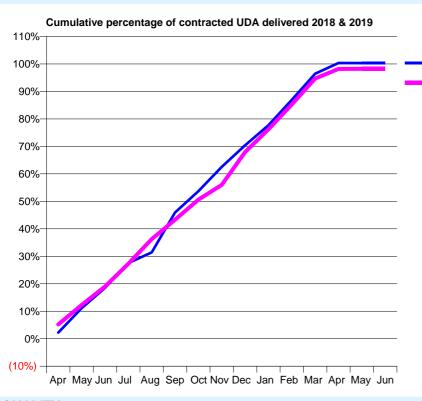




2018

2019

ACTIVITY



	Adjusted Scheduled Activity (UDA)		
Month	2018	2019	
April	925	2,143	
May	4,568	5,042	
June	7,603	7,807	
July	11,329	11,223	
August	12,922	14,906	
September	18,893	17,816	
October	22,081	20,821	
November	25,724	23,036	
December	28,942	27,919	
January	31,960	31,336	
February	35,763	35,045	
March	39,657	38,937	
April	41,264	40,378	
May	41,262	40,399	
June	41,260	40,398	

QUALITY

	Quantity	Base Number	Contract	AT	Region	England
% of FP17s for the same patient ID Re-attending within 3 months - Children	193	5,878	3.3%	9.3%	11.5%	11.8%
% of FP17s for the same patient ID Re-attending within 3 months - Adults	957	18,313	5.2%	12.7%	15.2%	15.7%
% of FP17s for the same patient ID Re-attending between 3 & 9 months - Children	4,465	5,878	76.0%	59.5%	60.2%	58.9%
% of FP17s for the same patient ID Re-attending between 3 & 9 months - Adults	10,830	18,313	59.1%	50.0%	51.8%	50.8%
% of FP17s for Band 1 Urgent Courses	261	24,119	1.1%	7.1%	8.1%	9.1%
% of FP17s Relating to Free Repair or Replacements	45	24,119	0.2%	0.8%	0.8%	0.8%
% of FP17s Relating to Continuations	186	24,119	0.8%	1.0%	0.9%	0.9%
% of Patients satisfied with the dentistry they have received	8	8	N/A	93.0%	92.7%	92.5%
% of Patients satisfied with the time they had to wait for an appointment	8	8	N/A	90.8%	87.4%	87.0%

^{*} This is based on patients treated on this contract for their most recent course of treatment.

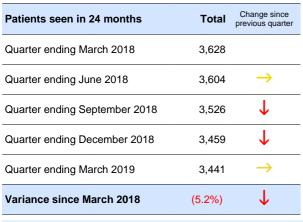


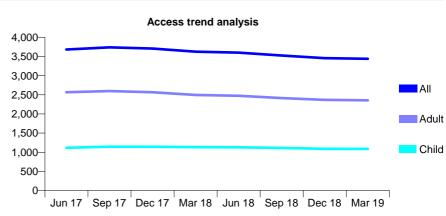
Q53 - Vital Signs At a Glance Contract Report for 765716/0001 - Year end March 2019

Name or company name	MR TO YUNUS
Contract type name	GDS Contract
Purpose of contract	General
Contract start date	01/04/2006
Contract end date	

18/19 Contracted general activity (UDA)	8,281
Carry forward general activity (UDA)	-5
18/19 Contracted orthodontic activity (UOA)	0
Carry forward orthodontic activity (UOA)	0
Baseline contract value	£255,637.57

ACCESS*

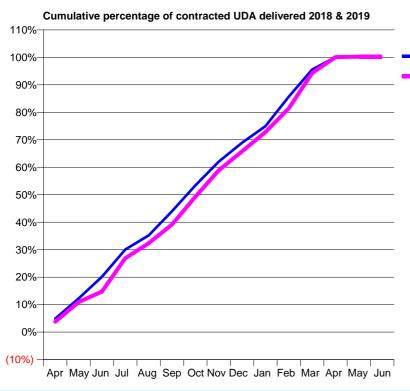




2018

2019

ACTIVITY



	Adjusted Scheduled Activ	ity (UDA)
Month	2018	2019
April	406	313
May	1,013	906
June	1,670	1,221
July	2,490	2,227
August	2,914	2,678
September	3,642	3,242
October	4,422	4,080
November	5,137	4,874
December	5,707	5,447
January	6,207	6,028
February	7,097	6,744
March	7,910	7,803
April	8,286	8,286
May	8,286	8,298
June	8,286	8,298

407.						
	Quantity	Base Number	Contract	AT	Region	England
% of FP17s for the same patient ID Re-attending within 3 months - Children	25	1,356	1.8%	9.3%	11.5%	11.8%
% of FP17s for the same patient ID Re-attending within 3 months - Adults	163	2,616	6.2%	12.7%	15.2%	15.7%
% of FP17s for the same patient ID Re-attending between 3 & 9 months - Children	796	1,356	58.7%	59.5%	60.2%	58.9%
% of FP17s for the same patient ID Re-attending between 3 & 9 months - Adults	991	2,616	37.9%	50.0%	51.8%	50.8%
% of FP17s for Band 1 Urgent Courses	140	4,042	3.5%	7.1%	8.1%	9.1%
% of FP17s Relating to Free Repair or Replacements	6	4,042	0.1%	0.8%	0.8%	0.8%
% of FP17s Relating to Continuations	12	4,042	0.3%	1.0%	0.9%	0.9%
% of Patients satisfied with the dentistry they have received	2	2	N/A	93.0%	92.7%	92.5%
% of Patients satisfied with the time they had to wait for an appointment	2	2	N/A	90.8%	87.4%	87.0%

^{*} This is based on patients treated on this contract for their most recent course of treatment.

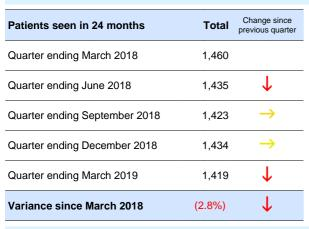


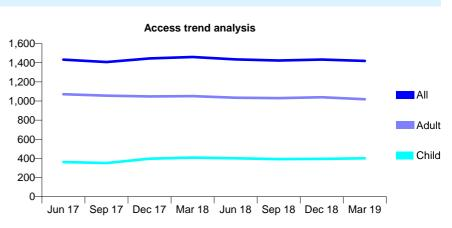
Q53 - Vital Signs At a Glance Contract Report for 768677/0002 - Year end March 2019

Name or company name	MR S MIRFENDERESKI
Contract type name	GDS Contract
Purpose of contract	General
Contract start date	01/04/2006
Contract end date	

18/19 Contracted general activity (UDA)	7,259
Carry forward general activity (UDA)	0
18/19 Contracted orthodontic activity (UOA)	0
Carry forward orthodontic activity (UOA)	0
Baseline contract value	£195,540.28

ACCESS*

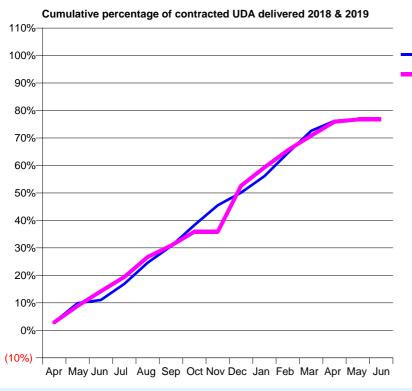




2018

2019

ACTIVITY



	Adjusted Scheduled Activ	ity (UDA)
Month	2018	2019
April	217	211
May	718	645
June	803	1,033
July	1,228	1,409
August	1,786	1,936
September	2,221	2,238
October	2,778	2,604
November	3,304	2,604
December	3,637	3,820
January	4,074	4,302
February	4,683	4,758
March	5,269	5,143
April	5,532	5,511
May	5,577	5,569
June	5,577	5,569

	Quantity	Base Number	Contract	AT	Region	England
% of FP17s for the same patient ID Re-attending within 3 months - Children	48	472	10.2%	9.3%	11.5%	11.8%
% of FP17s for the same patient ID Re-attending within 3 months - Adults	163	1,068	15.3%	12.7%	15.2%	15.7%
% of FP17s for the same patient ID Re-attending between 3 & 9 months - Children	253	472	53.6%	59.5%	60.2%	58.9%
% of FP17s for the same patient ID Re-attending between 3 & 9 months - Adults	474	1,068	44.4%	50.0%	51.8%	50.8%
% of FP17s for Band 1 Urgent Courses	62	1,563	4.0%	7.1%	8.1%	9.1%
% of FP17s Relating to Free Repair or Replacements	8	1,563	0.5%	0.8%	0.8%	0.8%
% of FP17s Relating to Continuations	39	1,563	2.5%	1.0%	0.9%	0.9%
% of Patients satisfied with the dentistry they have received	4	4	N/A	93.0%	92.7%	92.5%
% of Patients satisfied with the time they had to wait for an appointment	4	4	N/A	90.8%	87.4%	87.0%

^{*} This is based on patients treated on this contract for their most recent course of treatment.



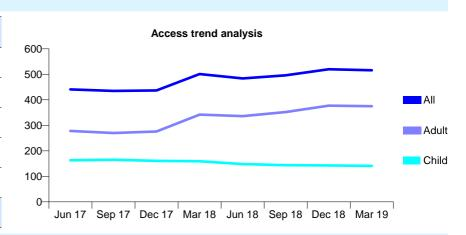
Q53 - Vital Signs At a Glance Contract Report for 770647/0002 - Year end March 2019

Name or company name	MR AI PARUK
Contract type name	GDS Contract
Purpose of contract	General
Contract start date	18/08/2008
Contract and data	

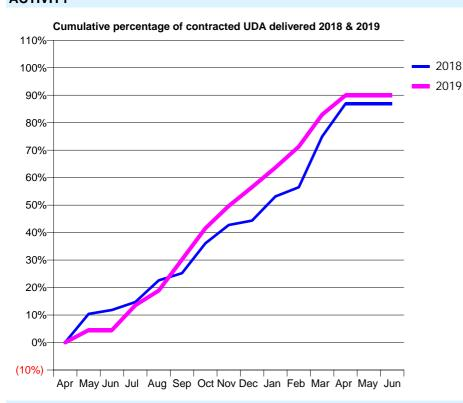
18/19 Contracted general activity (UDA)	1,000
Carry forward general activity (UDA)	0
18/19 Contracted orthodontic activity (UOA)	0
Carry forward orthodontic activity (UOA)	0
Baseline contract value	£25,755.39

ACCESS*

Patients seen in 24 months	Total	Change since previous quarter
Quarter ending March 2018	501	
Quarter ending June 2018	484	1
Quarter ending September 2018	496	1
Quarter ending December 2018	520	1
Quarter ending March 2019	516	\rightarrow
Variance since March 2018	3.0%	1



ACTIVITY



	Adjusted Scheduled Activit	ty (UDA)
Month	2018	2019
April	1	0
May	104	45
June	118	45
July	147	136
August	226	189
September	252	302
October	361	416
November	428	497
December	444	566
January	532	637
February	565	713
March	750	829
April	869	899
May	869	899
June	869	899

QUALITY						
	Quantity	Base Number	Contract	AT	Region	England
% of FP17s for the same patient ID Re-attending within 3 months - Children	21	243	8.6%	9.3%	11.5%	11.8%
% of FP17s for the same patient ID Re-attending within 3 months - Adults	11	388	2.8%	12.7%	15.2%	15.7%
% of FP17s for the same patient ID Re-attending between 3 $&9$ months - Children	177	243	72.8%	59.5%	60.2%	58.9%
% of FP17s for the same patient ID Re-attending between 3 $&9$ months - Adults	185	388	47.7%	50.0%	51.8%	50.8%
% of FP17s for Band 1 Urgent Courses	12	629	1.9%	7.1%	8.1%	9.1%
% of FP17s Relating to Free Repair or Replacements	1	629	0.2%	0.8%	0.8%	0.8%
% of FP17s Relating to Continuations	0	629	0.0%	1.0%	0.9%	0.9%
% of Patients satisfied with the dentistry they have received	0	1	N/A	93.0%	92.7%	92.5%
% of Patients satisfied with the time they had to wait for an appointment	1	1	N/A	90.8%	87.4%	87.0%

^{*} This is based on patients treated on this contract for their most recent course of treatment.



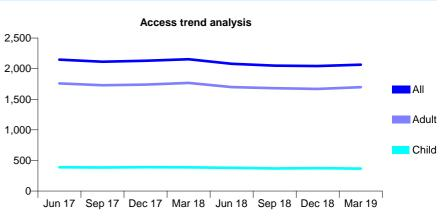
Q53 - Vital Signs At a Glance Contract Report for 773492/0001 - Year end March 2019

Name or company name	MS S KUTTY
Contract type name	GDS Contract
Purpose of contract	General
Contract start date	01/07/2013
Contract end date	

18/19 Contracted general activity (UDA)	7,615
Carry forward general activity (UDA)	0
18/19 Contracted orthodontic activity (UOA)	0
Carry forward orthodontic activity (UOA)	0
Baseline contract value	£230,811.72

ACCESS*

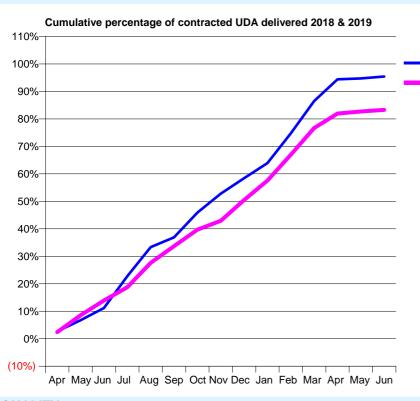




2018

2019

ACTIVITY



	rity (UDA)	
Month	2018	2019
April	205	184
May	515	652
June	850	1,060
July	1,735	1,428
August	2,539	2,103
September	2,809	2,563
October	3,494	3,023
November	4,021	3,268
December	4,447	3,842
January	4,866	4,383
February	5,690	5,099
March	6,586	5,839
April	7,187	6,239
May	7,213	6,297
June	7,268	6,340

QUALITY

	Quantity	Base Number	Contract	AT	Region	England
% of FP17s for the same patient ID Re-attending within 3 months - Children	60	596	10.1%	9.3%	11.5%	11.8%
% of FP17s for the same patient ID Re-attending within 3 months - Adults	316	2,511	12.6%	12.7%	15.2%	15.7%
% of FP17s for the same patient ID Re-attending between 3 & 9 months - Children	370	596	62.1%	59.5%	60.2%	58.9%
% of FP17s for the same patient ID Re-attending between 3 & 9 months - Adults	1,512	2,511	60.2%	50.0%	51.8%	50.8%
% of FP17s for Band 1 Urgent Courses	149	3,028	4.9%	7.1%	8.1%	9.1%
% of FP17s Relating to Free Repair or Replacements	25	3,028	0.8%	0.8%	0.8%	0.8%
% of FP17s Relating to Continuations	45	3,028	1.5%	1.0%	0.9%	0.9%
% of Patients satisfied with the dentistry they have received	2	2	N/A	93.0%	92.7%	92.5%
% of Patients satisfied with the time they had to wait for an appointment	2	2	N/A	90.8%	87.4%	87.0%

^{*} This is based on patients treated on this contract for their most recent course of treatment.

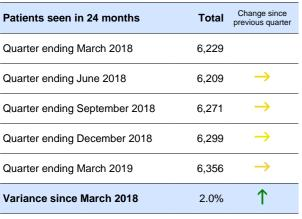


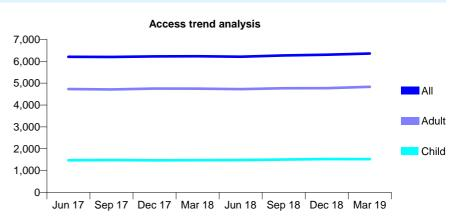
Q53 - Vital Signs At a Glance Contract Report for 781142/0001 - Year end March 2019

Name or company name	MR A KACHHALA
Contract type name	GDS Contract
Purpose of contract	General
Contract start date	01/04/2009
Contract end date	

18/19 Contracted general activity (UDA)	18,442
Carry forward general activity (UDA)	79
18/19 Contracted orthodontic activity (UOA)	0
Carry forward orthodontic activity (UOA)	0
Baseline contract value	£447,389.42

ACCESS*

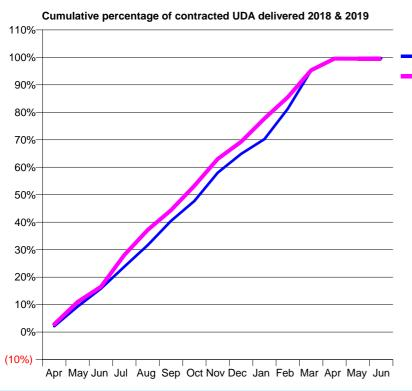




2018

2019

ACTIVITY



Adjusted Scheduled Activity (UDA)				
2018	2019			
395	530			
1,716	2,029			
2,918	3,050			
4,393	5,178			
5,836	6,857			
7,463	8,184			
8,799	9,822			
10,701	11,627			
11,954	12,774			
12,956	14,332			
14,989	15,769			
17,561	17,575			
18,379	18,353			
18,361	18,352			
18,362	18,352			
	2018 395 1,716 2,918 4,393 5,836 7,463 8,799 10,701 11,954 12,956 14,989 17,561 18,379 18,361			

QUALITY

QO/LLITT						
	Quantity	Base Number	Contract	AT	Region	England
% of FP17s for the same patient ID Re-attending within 3 months - Children	152	2,563	5.9%	9.3%	11.5%	11.8%
% of FP17s for the same patient ID Re-attending within 3 months - Adults	608	6,240	9.7%	12.7%	15.2%	15.7%
% of FP17s for the same patient ID Re-attending between 3 & 9 months - Children	1,760	2,563	68.7%	59.5%	60.2%	58.9%
% of FP17s for the same patient ID Re-attending between 3 & 9 months - Adults	3,087	6,240	49.5%	50.0%	51.8%	50.8%
% of FP17s for Band 1 Urgent Courses	418	8,776	4.8%	7.1%	8.1%	9.1%
% of FP17s Relating to Free Repair or Replacements	77	8,776	0.9%	0.8%	0.8%	0.8%
% of FP17s Relating to Continuations	28	8,776	0.3%	1.0%	0.9%	0.9%
% of Patients satisfied with the dentistry they have received	2	3	N/A	93.0%	92.7%	92.5%
% of Patients satisfied with the time they had to wait for an appointment	3	3	N/A	90.8%	87.4%	87.0%

^{*} This is based on patients treated on this contract for their most recent course of treatment.



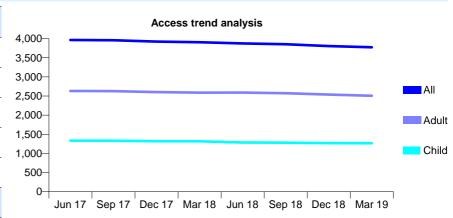
Q53 - Vital Signs At a Glance Contract Report for 782041/0001 - Year end March 2019

Name or company name	MS S MESTRY
Contract type name	GDS Contract
Purpose of contract	General
Contract start date	31/07/2006
Contract end date	

18/19 Contracted general activity (UDA)	10,848
Carry forward general activity (UDA)	-88
18/19 Contracted orthodontic activity (UOA)	0
Carry forward orthodontic activity (UOA)	0
Baseline contract value	£273,934.80

ACCESS*

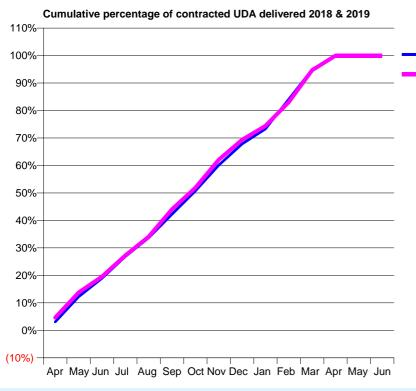




2018

2019

ACTIVITY



Adjusted Scheduled Activity (UDA)					
Month	2018	2019			
April	333	504			
May	1,324	1,493			
June	2,051	2,118			
July	2,911	2,954			
August	3,656	3,697			
September	4,581	4,779			
October	5,503	5,630			
November	6,518	6,733			
December	7,356	7,519			
January	7,952	8,070			
February	9,125	9,013			
March	10,295	10,267			
April	10,848	10,844			
May	10,843	10,844			
June	10,841	10,844			

	Quantity	Base Number	Contract	AT	Region	England
% of FP17s for the same patient ID Re-attending within 3 months - Children	105	1,692	6.2%	9.3%	11.5%	11.8%
% of FP17s for the same patient ID Re-attending within 3 months - Adults	471	3,084	15.3%	12.7%	15.2%	15.7%
% of FP17s for the same patient ID Re-attending between 3 & 9 months - Children	989	1,692	58.5%	59.5%	60.2%	58.9%
% of FP17s for the same patient ID Re-attending between 3 & 9 months - Adults	1,369	3,084	44.4%	50.0%	51.8%	50.8%
% of FP17s for Band 1 Urgent Courses	277	4,294	6.5%	7.1%	8.1%	9.1%
% of FP17s Relating to Free Repair or Replacements	35	4,294	0.8%	0.8%	0.8%	0.8%
% of FP17s Relating to Continuations	18	4,294	0.4%	1.0%	0.9%	0.9%
% of Patients satisfied with the dentistry they have received	1	1	N/A	93.0%	92.7%	92.5%
% of Patients satisfied with the time they had to wait for an appointment	1	1	N/A	90.8%	87.4%	87.0%

^{*} This is based on patients treated on this contract for their most recent course of treatment.



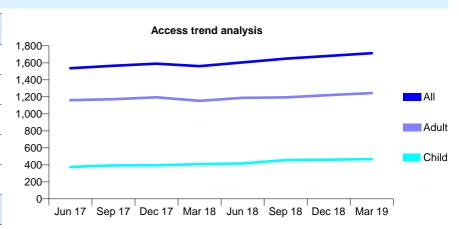
Q53 - Vital Signs At a Glance Contract Report for 794643/0002 - Year end March 2019

Name or company name	MR W SIDHU
Contract type name	GDS Contract
Purpose of contract	General and Orthodontic
Contract start date	03/01/2012
Contract and date	

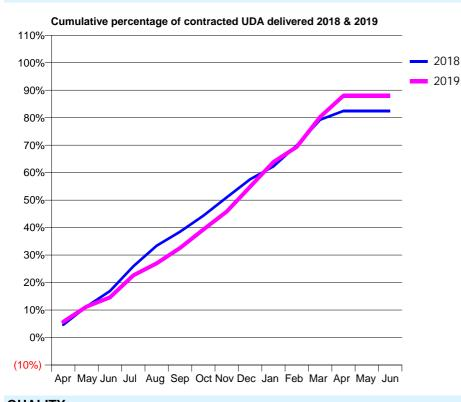
18/19 Contracted general activity (UDA)	6,301
Carry forward general activity (UDA)	0
18/19 Contracted orthodontic activity (UOA)	51
Carry forward orthodontic activity (UOA)	0
Baseline contract value	£163,298.85

ACCESS*

Patients seen in 24 months	Total	Change since previous quarter
Quarter ending March 2018	1,561	
Quarter ending June 2018	1,605	1
Quarter ending September 2018	1,650	1
Quarter ending December 2018	1,681	\rightarrow
Quarter ending March 2019	1,713	\rightarrow
Variance since March 2018	9.7%	1



ACTIVITY



Adjusted Scheduled Activity (UDA			
Month	2018	2019	
April	291	361	
May	711	710	
June	1,065	921	
July	1,632	1,424	
August	2,106	1,702	
September	2,425	2,053	
October	2,795	2,477	
November	3,215	2,889	
December	3,627	3,457	
January	3,924	4,025	
February	4,406	4,372	
March	4,993	5,059	
April	5,195	5,547	
May	5,195	5,547	
June	5,195	5,547	

QUALITY						
	Quantity	Base Number	Contract	AT	Region	England
% of FP17s for the same patient ID Re-attending within 3 months - Children	31	542	5.7%	9.3%	11.5%	11.8%
% of FP17s for the same patient ID Re-attending within 3 months - Adults	139	1,232	11.3%	12.7%	15.2%	15.7%
% of FP17s for the same patient ID Re-attending between 3 & 9 months - Children	235	542	43.4%	59.5%	60.2%	58.9%
% of FP17s for the same patient ID Re-attending between 3 & 9 months - Adults	417	1,232	33.8%	50.0%	51.8%	50.8%
% of FP17s for Band 1 Urgent Courses	11	1,808	0.6%	7.1%	8.1%	9.1%
% of FP17s Relating to Free Repair or Replacements	0	1,808	0.0%	0.8%	0.8%	0.8%
% of FP17s Relating to Continuations	0	1,808	0.0%	1.0%	0.9%	0.9%
% of Patients satisfied with the dentistry they have received	3	4	N/A	93.0%	92.7%	92.5%
% of Patients satisfied with the time they had to wait for an appointment	3	4	N/A	90.8%	87.4%	87.0%

^{*} This is based on patients treated on this contract for their most recent course of treatment.



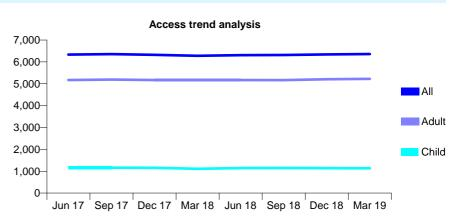
Q53 - Vital Signs At a Glance Contract Report for 814113/0001 - Year end March 2019

Name or company name	MR RA ARROWSMITH
Contract type name	GDS Contract
Purpose of contract	General
Contract start date	01/04/2006
Contract end date	

18/19 Contracted general activity (UDA)	12,778
Carry forward general activity (UDA)	240
18/19 Contracted orthodontic activity (UOA)	0
Carry forward orthodontic activity (UOA)	0
Baseline contract value	£376,098.09

ACCESS*

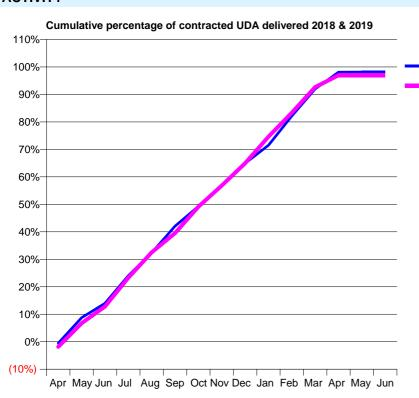




2018

2019

ACTIVITY



Adjusted Scheduled Activity (UDA)		
Month	2018	2019
April	-69	-240
May	1,119	863
June	1,784	1,636
July	3,069	2,974
August	4,136	4,157
September	5,372	5,046
October	6,294	6,279
November	7,251	7,265
December	8,293	8,298
January	9,135	9,529
February	10,495	10,651
March	11,754	11,841
April	12,536	12,388
May	12,539	12,389
June	12,538	12,389

QUALITY

COALIT						
	Quantity	Base Number	Contract	AT	Region	England
% of FP17s for the same patient ID Re-attending within 3 months - Children	79	1,566	5.0%	9.3%	11.5%	11.8%
% of FP17s for the same patient ID Re-attending within 3 months - Adults	641	6,803	9.4%	12.7%	15.2%	15.7%
% of FP17s for the same patient ID Re-attending between 3 & 9 months - Children	712	1,566	45.5%	59.5%	60.2%	58.9%
% of FP17s for the same patient ID Re-attending between 3 & 9 months - Adults	2,853	6,803	41.9%	50.0%	51.8%	50.8%
% of FP17s for Band 1 Urgent Courses	396	7,170	5.5%	7.1%	8.1%	9.1%
% of FP17s Relating to Free Repair or Replacements	31	7,170	0.4%	0.8%	0.8%	0.8%
% of FP17s Relating to Continuations	81	7,170	1.1%	1.0%	0.9%	0.9%
% of Patients satisfied with the dentistry they have received	2	2	N/A	93.0%	92.7%	92.5%
% of Patients satisfied with the time they had to wait for an appointment	2	2	N/A	90.8%	87.4%	87.0%

^{*} This is based on patients treated on this contract for their most recent course of treatment.

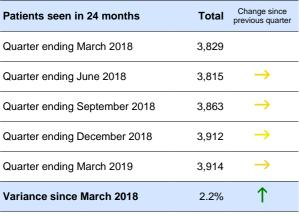


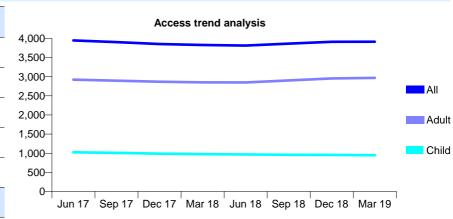
Q53 - Vital Signs At a Glance Contract Report for 817066/0001 - Year end March 2019

Name or company name	MR PR VICKERY
Contract type name	GDS Contract
Purpose of contract	General
Contract start date	01/04/2006
Contract end date	

18/19 Contracted general activity (UDA)	16,087
Carry forward general activity (UDA)	0
18/19 Contracted orthodontic activity (UOA)	0
Carry forward orthodontic activity (UOA)	0
Baseline contract value	£409,839.02

ACCESS*

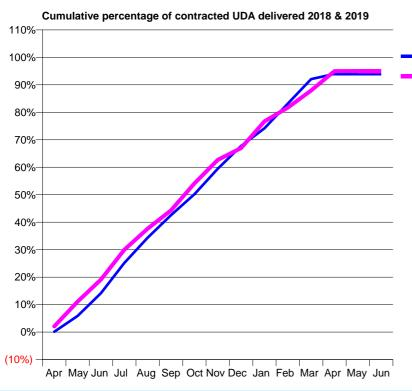




2018

2019

ACTIVITY



Adjusted Scheduled Activity (UDA)		
Month	2018	2019
April	21	339
May	950	1,787
June	2,277	3,080
July	4,052	4,822
August	5,528	6,059
September	6,844	7,128
October	8,070	8,705
November	9,566	10,084
December	10,893	10,773
January	11,933	12,338
February	13,376	13,141
March	14,815	14,144
April	15,116	15,279
May	15,118	15,284
June	15,119	15,287

QUALITY

407.						
	Quantity	Base Number	Contract	AT	Region	England
% of FP17s for the same patient ID Re-attending within 3 months - Children	106	1,683	6.3%	9.3%	11.5%	11.8%
% of FP17s for the same patient ID Re-attending within 3 months - Adults	674	4,879	13.8%	12.7%	15.2%	15.7%
% of FP17s for the same patient ID Re-attending between 3 & 9 months - Children	1,128	1,683	67.0%	59.5%	60.2%	58.9%
% of FP17s for the same patient ID Re-attending between 3 & 9 months - Adults	3,073	4,879	63.0%	50.0%	51.8%	50.8%
% of FP17s for Band 1 Urgent Courses	407	6,907	5.9%	7.1%	8.1%	9.1%
% of FP17s Relating to Free Repair or Replacements	34	6,907	0.5%	0.8%	0.8%	0.8%
% of FP17s Relating to Continuations	76	6,907	1.1%	1.0%	0.9%	0.9%
% of Patients satisfied with the dentistry they have received	3	3	N/A	93.0%	92.7%	92.5%
% of Patients satisfied with the time they had to wait for an appointment	3	3	N/A	90.8%	87.4%	87.0%

^{*} This is based on patients treated on this contract for their most recent course of treatment.

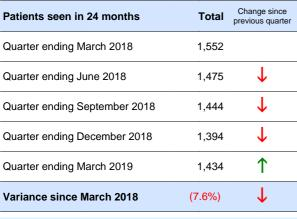


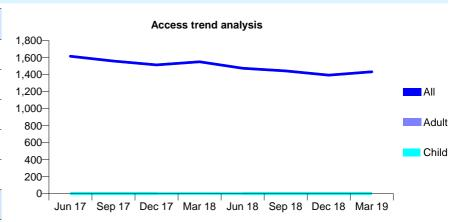
Q53 - Vital Signs At a Glance Contract Report for 819166/0001 - Year end March 2019

Name or company name	MRS CA HARRINGTON
Contract type name	GDS Contract
Purpose of contract	General
Contract start date	18/09/2006
Contract end date	

18/19 Contracted general activity (UDA)	4,264
Carry forward general activity (UDA)	-26
18/19 Contracted orthodontic activity (UOA)	0
Carry forward orthodontic activity (UOA)	0
Baseline contract value	£119,702.90

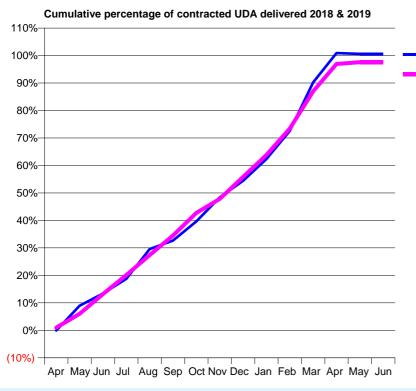
ACCESS*





2019

ACTIVITY



	Adjusted Scheduled Activi	ty (UDA)
Month	2018	2019
April	-4	42
May	383	257
June	571	563
July	800	857
August	1,261	1,168
September	1,392	1,471
October	1,691	1,823
November	2,064	2,040
December	2,321	2,379
January	2,658	2,720
February	3,095	3,130
March	3,847	3,708
April	4,302	4,133
May	4,290	4,160
June	4,290	4,160

1						
	Quantity	Base Number	Contract	AT	Region	England
% of FP17s for the same patient ID Re-attending within 3 months - Children	0	0	N/A	9.3%	11.5%	11.8%
% of FP17s for the same patient ID Re-attending within 3 months - Adults	123	1,408	8.7%	12.7%	15.2%	15.7%
% of FP17s for the same patient ID Re-attending between 3 & 9 months - Children	0	0	N/A	59.5%	60.2%	58.9%
% of FP17s for the same patient ID Re-attending between 3 & 9 months - Adults	585	1,408	41.5%	50.0%	51.8%	50.8%
% of FP17s for Band 1 Urgent Courses	139	1,375	10.1%	7.1%	8.1%	9.1%
% of FP17s Relating to Free Repair or Replacements	3	1,375	0.2%	0.8%	0.8%	0.8%
% of FP17s Relating to Continuations	1	1,375	0.1%	1.0%	0.9%	0.9%
% of Patients satisfied with the dentistry they have received	0	1	N/A	93.0%	92.7%	92.5%
% of Patients satisfied with the time they had to wait for an appointment	1	1	N/A	90.8%	87.4%	87.0%

^{*} This is based on patients treated on this contract for their most recent course of treatment.

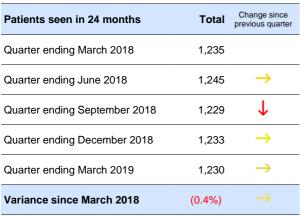


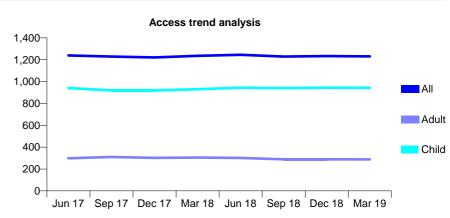
Q53 - Vital Signs At a Glance Contract Report for 825212/0004 - Year end March 2019

Name or company name	MR D DALBY
Contract type name	GDS Contract
Purpose of contract	General
Contract start date	01/08/2012
Contract and data	

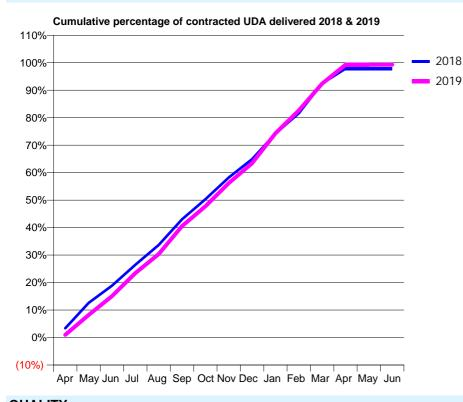
18/19 Contracted general activity (UDA)	2,200
Carry forward general activity (UDA)	47
18/19 Contracted orthodontic activity (UOA)	0
Carry forward orthodontic activity (UOA)	0
Baseline contract value	£65,721.98

ACCESS*





ACTIVITY



	Adjusted Scheduled Activit	ty (UDA)
Month	2018	2019
April	74	22
May	277	181
June	415	331
July	582	516
August	741	668
September	946	892
October	1,107	1,050
November	1,281	1,236
December	1,428	1,395
January	1,632	1,634
February	1,796	1,818
March	2,034	2,033
April	2,152	2,184
May	2,152	2,184
June	2,152	2,185

QUALITY						
	Quantity	Base Number	Contract	AT	Region	England
% of FP17s for the same patient ID Re-attending within 3 months - Children	141	1,516	9.3%	9.3%	11.5%	11.8%
% of FP17s for the same patient ID Re-attending within 3 months - Adults	13	209	6.2%	12.7%	15.2%	15.7%
% of FP17s for the same patient ID Re-attending between 3 & 9 months - Children	822	1,516	54.2%	59.5%	60.2%	58.9%
% of FP17s for the same patient ID Re-attending between 3 & 9 months - Adults	88	209	42.1%	50.0%	51.8%	50.8%
% of FP17s for Band 1 Urgent Courses	63	1,752	3.6%	7.1%	8.1%	9.1%
% of FP17s Relating to Free Repair or Replacements	0	1,752	0.0%	0.8%	0.8%	0.8%
% of FP17s Relating to Continuations	26	1,752	1.5%	1.0%	0.9%	0.9%
% of Patients satisfied with the dentistry they have received	0	0	N/A	93.0%	92.7%	92.5%
% of Patients satisfied with the time they had to wait for an appointment	0	0	N/A	90.8%	87.4%	87.0%

^{*} This is based on patients treated on this contract for their most recent course of treatment.



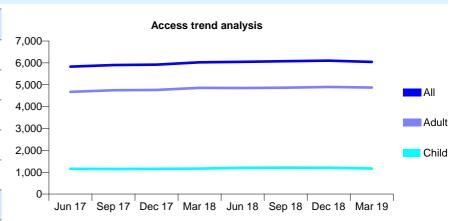
Q53 - Vital Signs At a Glance Contract Report for 831662/0001 - Year end March 2019

Name or company name	MR SJ THOMAS	
Contract type name	GDS Contract	
Purpose of contract	General	
Contract start date	01/04/2006	
Contract end date		

18/19 Contracted general activity (UDA)	18,115
Carry forward general activity (UDA)	0
18/19 Contracted orthodontic activity (UOA)	0
Carry forward orthodontic activity (UOA)	0
Baseline contract value	£533,145.13

ACCESS*

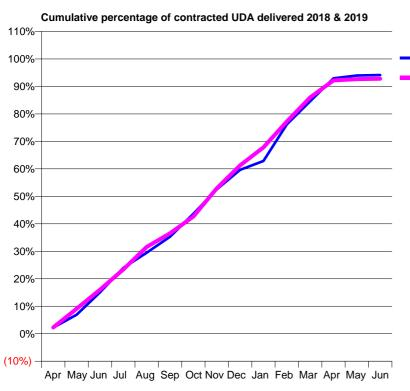




2018

2019

ACTIVITY



	Adjusted Scheduled Activ	vity (UDA)
Month	2018	2019
April	401	415
May	1,256	1,651
June	2,726	2,900
July	4,342	4,238
August	5,344	5,723
September	6,393	6,618
October	7,906	7,726
November	9,514	9,583
December	10,805	11,099
January	11,388	12,286
February	13,797	13,991
March	15,324	15,575
April	16,835	16,696
May	17,020	16,781
June	17,056	16,814

QUALITY

QO/LETT						
	Quantity	Base Number	Contract	AT	Region	England
% of FP17s for the same patient ID Re-attending within 3 months - Children	96	1,766	5.4%	9.3%	11.5%	11.8%
% of FP17s for the same patient ID Re-attending within 3 months - Adults	801	6,234	12.8%	12.7%	15.2%	15.7%
% of FP17s for the same patient ID Re-attending between 3 & 9 months - Children	1,099	1,766	62.2%	59.5%	60.2%	58.9%
% of FP17s for the same patient ID Re-attending between 3 & 9 months - Adults	2,164	6,234	34.7%	50.0%	51.8%	50.8%
% of FP17s for Band 1 Urgent Courses	556	7,922	7.0%	7.1%	8.1%	9.1%
% of FP17s Relating to Free Repair or Replacements	75	7,922	0.9%	0.8%	0.8%	0.8%
% of FP17s Relating to Continuations	172	7,922	2.2%	1.0%	0.9%	0.9%
% of Patients satisfied with the dentistry they have received	4	4	N/A	93.0%	92.7%	92.5%
% of Patients satisfied with the time they had to wait for an appointment	4	4	N/A	90.8%	87.4%	87.0%

^{*} This is based on patients treated on this contract for their most recent course of treatment.



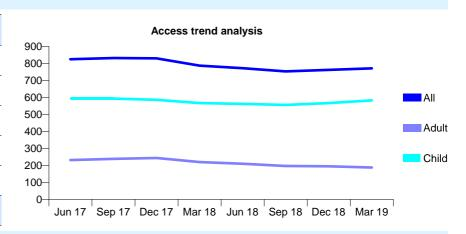
Q53 - Vital Signs At a Glance Contract Report for 835765/0001 - Year end March 2019

Name or company name	MISS P WILKES
Contract type name	GDS Contract
Purpose of contract	General
Contract start date	01/08/2008
Contract end date	

18/19 Contracted general activity (UDA)	1,750
Carry forward general activity (UDA)	0
18/19 Contracted orthodontic activity (UOA)	0
Carry forward orthodontic activity (UOA)	0
Baseline contract value	£41,374.76

ACCESS*

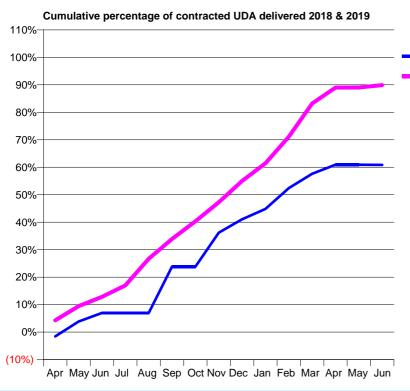
Patients seen in 24 months	Total	Change since previous quarter
Quarter ending March 2018	787	
Quarter ending June 2018	772	\
Quarter ending September 2018	753	1
Quarter ending December 2018	762	\rightarrow
Quarter ending March 2019	771	\rightarrow
Variance since March 2018	(2.0%)	Ţ



2018

2019

ACTIVITY



	Adjusted Scheduled Activ	ity (UDA)
Month	2018	2019
April	-28	75
May	68	165
June	122	224
July	122	297
August	122	467
September	417	593
October	417	705
November	633	827
December	718	963
January	785	1,075
February	917	1,245
March	1,008	1,456
April	1,066	1,557
May	1,066	1,558
June	1,065	1,573

407.						
	Quantity	Base Number	Contract	AT	Region	England
% of FP17s for the same patient ID Re-attending within 3 months - Children	55	924	6.0%	9.3%	11.5%	11.8%
% of FP17s for the same patient ID Re-attending within 3 months - Adults	17	188	9.0%	12.7%	15.2%	15.7%
% of FP17s for the same patient ID Re-attending between 3 & 9 months - Children	534	924	57.8%	59.5%	60.2%	58.9%
% of FP17s for the same patient ID Re-attending between 3 & 9 months - Adults	107	188	56.9%	50.0%	51.8%	50.8%
% of FP17s for Band 1 Urgent Courses	35	1,116	3.1%	7.1%	8.1%	9.1%
% of FP17s Relating to Free Repair or Replacements	0	1,116	0.0%	0.8%	0.8%	0.8%
% of FP17s Relating to Continuations	19	1,116	1.7%	1.0%	0.9%	0.9%
% of Patients satisfied with the dentistry they have received	0	0	N/A	93.0%	92.7%	92.5%
% of Patients satisfied with the time they had to wait for an appointment	0	0	N/A	90.8%	87.4%	87.0%

^{*} This is based on patients treated on this contract for their most recent course of treatment.



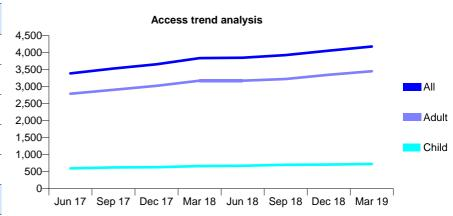
Q53 - Vital Signs At a Glance Contract Report for 836354/0001 - Year end March 2019

Name or company name	MR SS HOTHI
Contract type name	GDS Contract
Purpose of contract	General
Contract start date	01/04/2006
Contract end date	

18/19 Contracted general activity (UDA)	11,116
16/19 Contracted general activity (ODA)	11,110
Carry forward general activity (UDA)	20
18/19 Contracted orthodontic activity (UOA)	0
Carry forward orthodontic activity (UOA)	0
Baseline contract value	£336,944.86

ACCESS*

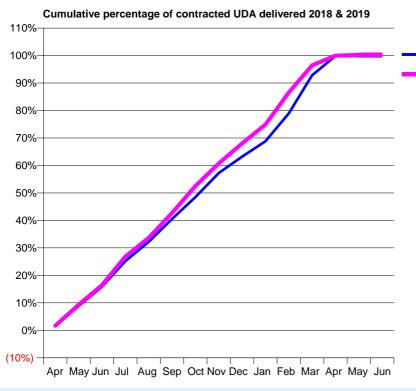
Patients seen in 24 months	Total	Change since previous quarter
Quarter ending March 2018	3,839	
Quarter ending June 2018	3,850	\rightarrow
Quarter ending September 2018	3,928	<u> </u>
Quarter ending December 2018	4,058	1
Quarter ending March 2019	4,179	1
Variance since March 2018	8.9%	1



2018

2019

ACTIVITY



	Adjusted Scheduled Act	ivity (UDA)
Month	2018	2019
April	180	189
May	979	1,035
June	1,765	1,828
July	2,799	2,986
August	3,577	3,747
September	4,506	4,749
October	5,389	5,835
November	6,362	6,750
December	7,024	7,559
January	7,649	8,325
February	8,776	9,623
March	10,320	10,720
April	11,098	11,112
May	11,096	11,139
June	11,096	11,139

	Quantity	Base Number	Contract	AT	Region	England
% of FP17s for the same patient ID Re-attending within 3 months - Children	110	1,191	9.2%	9.3%	11.5%	11.8%
% of FP17s for the same patient ID Re-attending within 3 months - Adults	586	4,597	12.7%	12.7%	15.2%	15.7%
% of FP17s for the same patient ID Re-attending between 3 & 9 months - Children	731	1,191	61.4%	59.5%	60.2%	58.9%
% of FP17s for the same patient ID Re-attending between 3 & 9 months - Adults	2,352	4,597	51.2%	50.0%	51.8%	50.8%
% of FP17s for Band 1 Urgent Courses	328	5,699	5.8%	7.1%	8.1%	9.1%
% of FP17s Relating to Free Repair or Replacements	48	5,699	0.8%	0.8%	0.8%	0.8%
% of FP17s Relating to Continuations	9	5,699	0.2%	1.0%	0.9%	0.9%
% of Patients satisfied with the dentistry they have received	5	5	N/A	93.0%	92.7%	92.5%
% of Patients satisfied with the time they had to wait for an appointment	5	5	N/A	90.8%	87.4%	87.0%

^{*} This is based on patients treated on this contract for their most recent course of treatment.

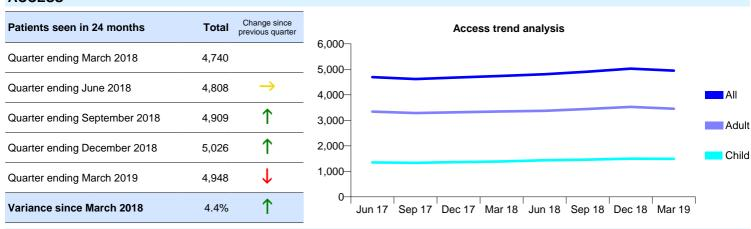


Q53 - Vital Signs At a Glance Contract Report for 841196/0001 - Year end March 2019

Name or company name	MR A KAKAY AFSHARY
Contract type name	GDS Contract
Purpose of contract	General
Contract start date	01/04/2006
Contract end date	

18/19 Contracted general activity (UDA)	11,465
Carry forward general activity (UDA)	-54
18/19 Contracted orthodontic activity (UOA)	0
Carry forward orthodontic activity (UOA)	0
Baseline contract value	£353,923.25

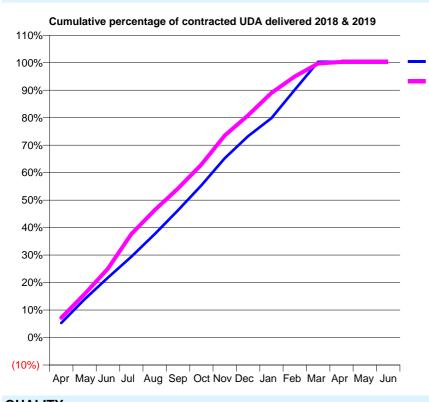
ACCESS*



2018

2019

ACTIVITY



	Adjusted Scheduled Acti	ivity (UDA)
Month	2018	2019
April	609	823
May	1,599	1,814
June	2,500	2,878
July	3,370	4,317
August	4,316	5,319
September	5,306	6,218
October	6,351	7,218
November	7,479	8,428
December	8,397	9,269
January	9,154	10,206
February	10,336	10,893
March	11,504	11,434
April	11,507	11,497
May	11,519	11,499
June	11,519	11,499

QUALITY Quantity **Base Number** Contract ΑT Region **England** 9.3% % of FP17s for the same patient ID Re-attending within 3 months - Children 5.2% 11.5% 11.8% 95 1,844 15.7% % of FP17s for the same patient ID Re-attending within 3 months - Adults 311 3,880 8.0% 12.7% 15.2% % of FP17s for the same patient ID Re-attending between 3 $\&\,9$ months - Children 60.2% 58.9% 993 1,844 53.9% 59.5% % of FP17s for the same patient ID Re-attending between 3 & 9 months - Adults 1,991 51.3% 50.0% 51.8% 50.8% 3,880 % of FP17s for Band 1 Urgent Courses 58 5,745 1.0% 7.1% 8.1% 9.1% % of FP17s Relating to Free Repair or Replacements 0.2% 0.8% 0.8% 11 5,745 0.8% % of FP17s Relating to Continuations 2 5.745 0.0% 1.0% 0.9% 0.9% % of Patients satisfied with the dentistry they have received 3 3 N/A 93.0% 92.7% 92.5% % of Patients satisfied with the time they had to wait for an appointment 3 N/A 90.8% 87.4% 87.0%

^{*} This is based on patients treated on this contract for their most recent course of treatment.



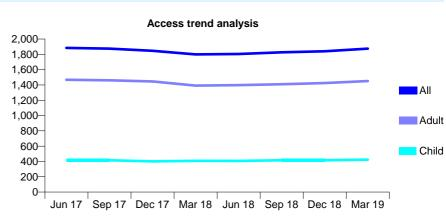
Q53 - Vital Signs At a Glance Contract Report for 841315/0003 - Year end March 2019

Name or company name	MRS S BALKRISHNA
Contract type name	GDS Contract
Purpose of contract	General
Contract start date	01/04/2006
Contract end date	

18/19 Contracted general activity (UDA)	5,472
Carry forward general activity (UDA)	-73
18/19 Contracted orthodontic activity (UOA)	0
Carry forward orthodontic activity (UOA)	0
Baseline contract value	£132,011.41

ACCESS*

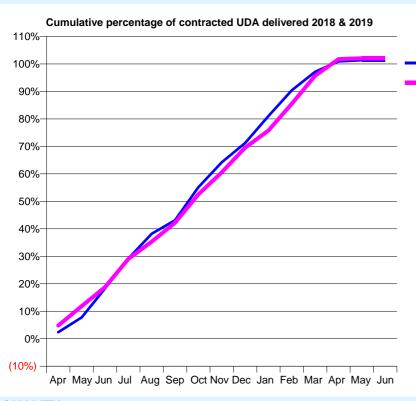




2018

2019

ACTIVITY



	Adjusted Scheduled Activ	ity (UDA)
Month	2018	2019
April	130	262
May	423	649
June	998	1,026
July	1,597	1,588
August	2,090	1,933
September	2,359	2,309
October	3,016	2,874
November	3,513	3,313
December	3,895	3,803
January	4,435	4,145
February	4,947	4,681
March	5,315	5,238
April	5,521	5,567
May	5,545	5,585
June	5,545	5,585

QUALITY

	Quantity	Base Number	Contract	AT	Region	England
% of FP17s for the same patient ID Re-attending within 3 months - Children	31	561	5.5%	9.3%	11.5%	11.8%
% of FP17s for the same patient ID Re-attending within 3 months - Adults	274	1,955	14.0%	12.7%	15.2%	15.7%
% of FP17s for the same patient ID Re-attending between 3 & 9 months - Children	280	561	49.9%	59.5%	60.2%	58.9%
% of FP17s for the same patient ID Re-attending between 3 & 9 months - Adults	973	1,955	49.8%	50.0%	51.8%	50.8%
% of FP17s for Band 1 Urgent Courses	130	2,538	5.1%	7.1%	8.1%	9.1%
% of FP17s Relating to Free Repair or Replacements	18	2,538	0.7%	0.8%	0.8%	0.8%
% of FP17s Relating to Continuations	52	2,538	2.0%	1.0%	0.9%	0.9%
% of Patients satisfied with the dentistry they have received	1	1	N/A	93.0%	92.7%	92.5%
% of Patients satisfied with the time they had to wait for an appointment	1	1	N/A	90.8%	87.4%	87.0%

^{*} This is based on patients treated on this contract for their most recent course of treatment.

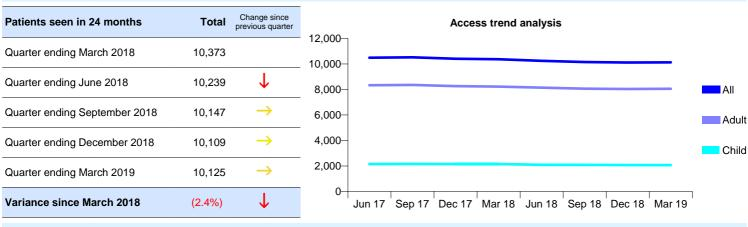


Q53 - Vital Signs At a Glance Contract Report for 847518/0001 - Year end March 2019

Name or company name	MR KS SHOKER
Contract type name	GDS Contract
Purpose of contract	General
Contract start date	01/04/2006
Contract end date	

18/19 Contracted general activity (UDA)	25,422
Carry forward general activity (UDA)	0
18/19 Contracted orthodontic activity (UOA)	0
Carry forward orthodontic activity (UOA)	0
Baseline contract value	£685,773.49

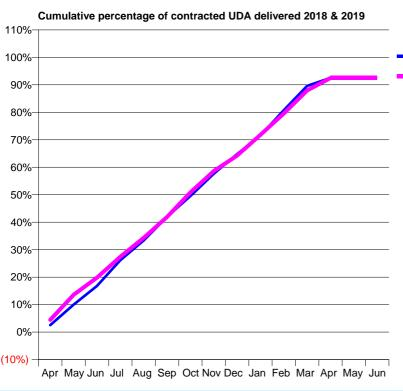
ACCESS*



2018

2019

ACTIVITY



	Adjusted Scheduled Acti	vity (UDA)
Month	2018	2019
April	652	1,138
May	2,547	3,457
June	4,266	5,037
July	6,656	6,975
August	8,481	8,724
September	10,657	10,652
October	12,588	12,922
November	14,648	14,905
December	16,470	16,329
January	18,185	18,250
February	20,536	20,222
March	22,780	22,352
April	23,524	23,507
May	23,534	23,505
June	23,531	23,505

QUALITY

COALIT						
	Quantity	Base Number	Contract	AT	Region	England
% of FP17s for the same patient ID Re-attending within 3 months - Children	216	2,716	8.0%	9.3%	11.5%	11.8%
% of FP17s for the same patient ID Re-attending within 3 months - Adults	1,188	9,573	12.4%	12.7%	15.2%	15.7%
% of FP17s for the same patient ID Re-attending between 3 & 9 months - Children	1,349	2,716	49.7%	59.5%	60.2%	58.9%
% of FP17s for the same patient ID Re-attending between 3 & 9 months - Adults	4,319	9,573	45.1%	50.0%	51.8%	50.8%
% of FP17s for Band 1 Urgent Courses	716	11,817	6.1%	7.1%	8.1%	9.1%
% of FP17s Relating to Free Repair or Replacements	84	11,817	0.7%	0.8%	0.8%	0.8%
% of FP17s Relating to Continuations	153	11,817	1.3%	1.0%	0.9%	0.9%
% of Patients satisfied with the dentistry they have received	4	5	N/A	93.0%	92.7%	92.5%
% of Patients satisfied with the time they had to wait for an appointment	5	5	N/A	90.8%	87.4%	87.0%

^{*} This is based on patients treated on this contract for their most recent course of treatment.



Adult

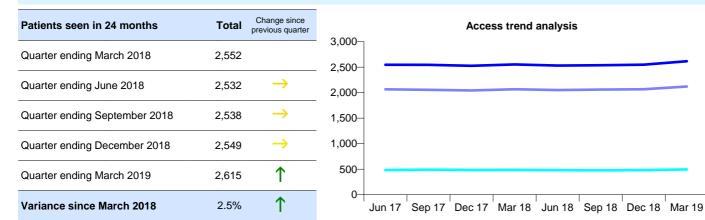
Child

Q53 - Vital Signs At a Glance Contract Report for 848026/0001 - Year end March 2019

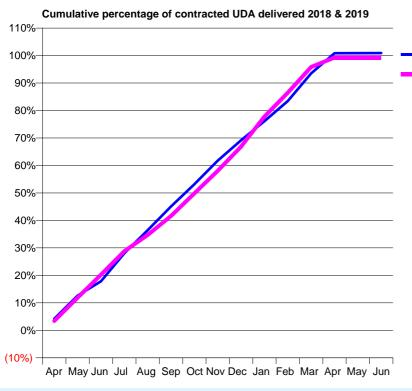
Name or company name	Regent Street Dental Practice
Contract type name	GDS Contract
Purpose of contract	General
Contract start date	01/04/2006
Contract end date	

18/19 Contracted general activity (UDA)	7,468
Carry forward general activity (UDA)	-65
18/19 Contracted orthodontic activity (UOA)	0
Carry forward orthodontic activity (UOA)	0
Baseline contract value	£230,522.67

ACCESS*



ACTIVITY



	Adjusted Scheduled Acti	vity (UDA)
Month	2018	2019
April	314	257
May	944	889
June	1,332	1,510
July	2,095	2,151
August	2,721	2,592
September	3,367	3,108
October	3,970	3,723
November	4,611	4,337
December	5,165	4,992
January	5,685	5,808
February	6,232	6,459
March	6,981	7,155
April	7,530	7,412
May	7,533	7,412
June	7,534	7,412

QUALITY

401.						
	Quantity	Base Number	Contract	AT	Region	England
% of FP17s for the same patient ID Re-attending within 3 months - Children	56	812	6.9%	9.3%	11.5%	11.8%
% of FP17s for the same patient ID Re-attending within 3 months - Adults	283	2,772	10.2%	12.7%	15.2%	15.7%
% of FP17s for the same patient ID Re-attending between 3 & 9 months - Children	432	812	53.2%	59.5%	60.2%	58.9%
% of FP17s for the same patient ID Re-attending between 3 & 9 months - Adults	1,324	2,772	47.8%	50.0%	51.8%	50.8%
% of FP17s for Band 1 Urgent Courses	216	3,436	6.3%	7.1%	8.1%	9.1%
% of FP17s Relating to Free Repair or Replacements	9	3,436	0.3%	0.8%	0.8%	0.8%
% of FP17s Relating to Continuations	20	3,436	0.6%	1.0%	0.9%	0.9%
% of Patients satisfied with the dentistry they have received	1	1	N/A	93.0%	92.7%	92.5%
% of Patients satisfied with the time they had to wait for an appointment	1	1	N/A	90.8%	87.4%	87.0%

2018

2019

^{*} This is based on patients treated on this contract for their most recent course of treatment.



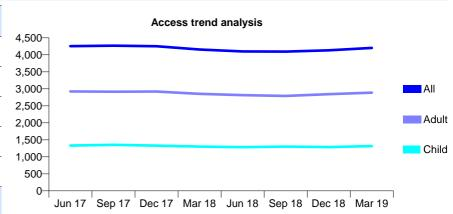
Q53 - Vital Signs At a Glance Contract Report for 852775/0001 - Year end March 2019

Name or company name	MR F JAMALL
Contract type name	GDS Contract
Purpose of contract	General
Contract start date	01/04/2006
Contract end date	

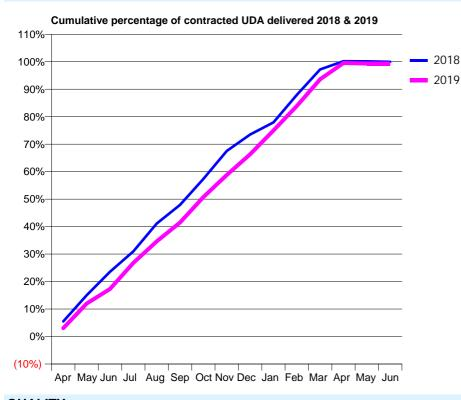
18/19 Contracted general activity (UDA)	10,157
Carry forward general activity (UDA)	2
18/19 Contracted orthodontic activity (UOA)	0
Carry forward orthodontic activity (UOA)	0
Baseline contract value	£307,024.32

ACCESS*

Patients seen in 24 months	Total	Change since previous quarter
Quarter ending March 2018	4,156	
Quarter ending June 2018	4,100	\
Quarter ending September 2018	4,095	\rightarrow
Quarter ending December 2018	4,133	\rightarrow
Quarter ending March 2019	4,203	\rightarrow
Variance since March 2018	1.1%	\rightarrow



ACTIVITY



Adjusted Scheduled Activity (UDA			
Month	2018	2019	
April	558	308	
May	1,523	1,218	
June	2,391	1,755	
July	3,147	2,720	
August	4,174	3,516	
September	4,865	4,213	
October	5,826	5,155	
November	6,859	5,970	
December	7,464	6,732	
January	7,913	7,615	
February	8,931	8,519	
March	9,872	9,508	
April	10,176	10,109	
May	10,172	10,093	
June	10,155	10,093	

QUALITY						
	Quantity	Base Number	Contract	AT	Region	England
% of FP17s for the same patient ID Re-attending within 3 months - Children	160	2,072	7.7%	9.3%	11.5%	11.8%
% of FP17s for the same patient ID Re-attending within 3 months - Adults	339	3,626	9.3%	12.7%	15.2%	15.7%
% of FP17s for the same patient ID Re-attending between 3 & 9 months - Children	1,335	2,072	64.4%	59.5%	60.2%	58.9%
% of FP17s for the same patient ID Re-attending between 3 & 9 months - Adults	2,060	3,626	56.8%	50.0%	51.8%	50.8%
% of FP17s for Band 1 Urgent Courses	385	5,801	6.6%	7.1%	8.1%	9.1%
% of FP17s Relating to Free Repair or Replacements	51	5,801	0.9%	0.8%	0.8%	0.8%
% of FP17s Relating to Continuations	13	5,801	0.2%	1.0%	0.9%	0.9%
% of Patients satisfied with the dentistry they have received	5	5	N/A	93.0%	92.7%	92.5%
% of Patients satisfied with the time they had to wait for an appointment	5	5	N/A	90.8%	87.4%	87.0%

^{*} This is based on patients treated on this contract for their most recent course of treatment.

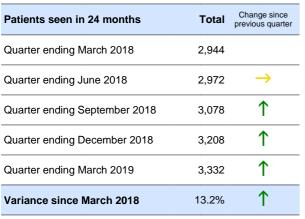


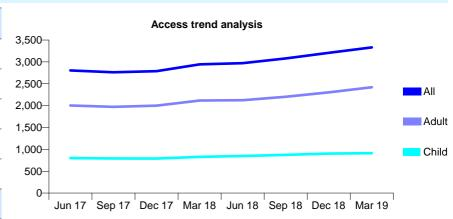
Q53 - Vital Signs At a Glance Contract Report for 852775/0003 - Year end March 2019

Name or company name	Southam Dental Care
Contract type name	GDS Contract
Purpose of contract	General
Contract start date	01/04/2009
Contract end date	

18/19 Contracted general activity (UDA)	8,000
Carry forward general activity (UDA)	0
18/19 Contracted orthodontic activity (UOA)	0
Carry forward orthodontic activity (UOA)	0
Baseline contract value	£221,051.24

ACCESS*

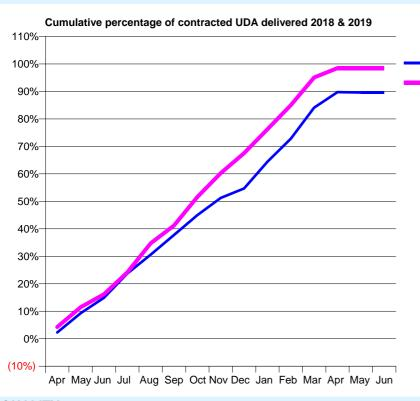




2018

2019

ACTIVITY



	Adjusted Scheduled Activity (UDA)				
Month	2018	2019			
April	184	340			
May	743	917			
June	1,193	1,293			
July	1,898	1,933			
August	2,447	2,780			
September	3,019	3,295			
October	3,599	4,127			
November	4,100	4,821			
December	4,374	5,401			
January	5,151	6,099			
February	5,822	6,800			
March	6,728	7,606			
April	7,179	7,878			
May	7,167	7,878			
June	7,167	7,878			

	Quantity	Base Number	Contract	AT	Region	England
% of FP17s for the same patient ID Re-attending within 3 months - Children	115	1,507	7.6%	9.3%	11.5%	11.8%
% of FP17s for the same patient ID Re-attending within 3 months - Adults	388	3,439	11.3%	12.7%	15.2%	15.7%
% of FP17s for the same patient ID Re-attending between 3 & 9 months - Children	1,001	1,507	66.4%	59.5%	60.2%	58.9%
% of FP17s for the same patient ID Re-attending between 3 & 9 months - Adults	1,892	3,439	55.0%	50.0%	51.8%	50.8%
% of FP17s for Band 1 Urgent Courses	339	4,911	6.9%	7.1%	8.1%	9.1%
% of FP17s Relating to Free Repair or Replacements	37	4,911	0.8%	0.8%	0.8%	0.8%
% of FP17s Relating to Continuations	20	4,911	0.4%	1.0%	0.9%	0.9%
% of Patients satisfied with the dentistry they have received	4	4	N/A	93.0%	92.7%	92.5%
% of Patients satisfied with the time they had to wait for an appointment	3	4	N/A	90.8%	87.4%	87.0%

^{*} This is based on patients treated on this contract for their most recent course of treatment.

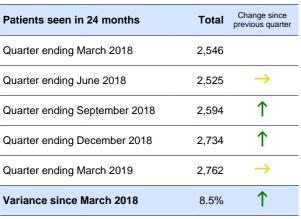


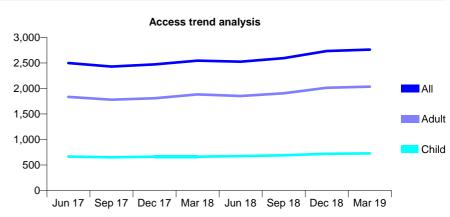
Q53 - Vital Signs At a Glance Contract Report for 852775/0004 - Year end March 2019

Name or company name	MR F JAMALL
Contract type name	GDS Contract
Purpose of contract	General
Contract start date	26/04/2010
Contract end date	

18/19 Contracted general activity (UDA)	8,000
Carry forward general activity (UDA)	181
18/19 Contracted orthodontic activity (UOA)	0
Carry forward orthodontic activity (UOA)	0
Baseline contract value	£218,620.43

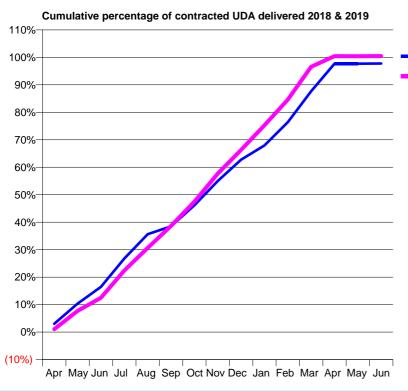
ACCESS*





2019

ACTIVITY



Adjusted Scheduled Activity (UDA)			
Month	2018	2019	
April	244	86	
May	829	618	
June	1,317	1,001	
July	2,143	1,792	
August	2,850	2,453	
September	3,080	3,092	
October	3,691	3,798	
November	4,400	4,613	
December	5,020	5,304	
January	5,435	6,020	
February	6,111	6,769	
March	7,011	7,724	
April	7,814	8,033	
May	7,814	8,031	
June	7,819	8,035	

46.1						
	Quantity	Base Number	Contract	AT	Region	England
% of FP17s for the same patient ID Re-attending within 3 months - Children	58	988	5.9%	9.3%	11.5%	11.8%
% of FP17s for the same patient ID Re-attending within 3 months - Adults	355	2,702	13.1%	12.7%	15.2%	15.7%
% of FP17s for the same patient ID Re-attending between 3 & 9 months - Children	581	988	58.8%	59.5%	60.2%	58.9%
% of FP17s for the same patient ID Re-attending between 3 & 9 months - Adults	1,389	2,702	51.4%	50.0%	51.8%	50.8%
% of FP17s for Band 1 Urgent Courses	447	3,583	12.5%	7.1%	8.1%	9.1%
% of FP17s Relating to Free Repair or Replacements	34	3,583	0.9%	0.8%	0.8%	0.8%
% of FP17s Relating to Continuations	12	3,583	0.3%	1.0%	0.9%	0.9%
% of Patients satisfied with the dentistry they have received	1	1	N/A	93.0%	92.7%	92.5%
% of Patients satisfied with the time they had to wait for an appointment	1	1	N/A	90.8%	87.4%	87.0%

^{*} This is based on patients treated on this contract for their most recent course of treatment.

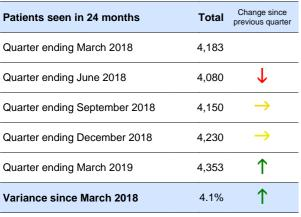


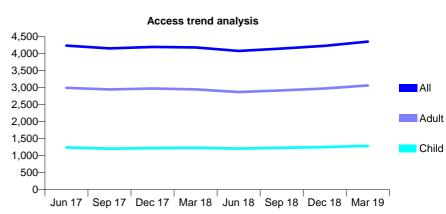
Q53 - Vital Signs At a Glance Contract Report for 857920/0001 - Year end March 2019

Name or company name	MR B JAMAL
Contract type name	GDS Contract
Purpose of contract	General
Contract start date	01/04/2006
Contract end date	

18/19 Contracted general activity (UDA)	11,646
Carry forward general activity (UDA)	-184
18/19 Contracted orthodontic activity (UOA)	0
Carry forward orthodontic activity (UOA)	0
Baseline contract value	£318,362.54

ACCESS*

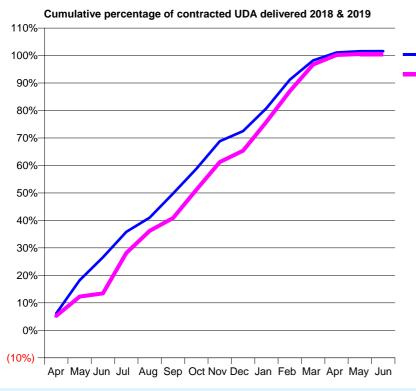




2018

2019

ACTIVITY



	Adjusted Scheduled Activ	vity (UDA)
Month	2018	2019
April	719	611
May	2,120	1,432
June	3,096	1,565
July	4,173	3,276
August	4,778	4,219
September	5,794	4,758
October	6,847	5,956
November	8,014	7,132
December	8,442	7,611
January	9,412	8,836
February	10,619	10,135
March	11,440	11,267
April	11,776	11,668
May	11,829	11,709
June	11,830	11,709

	Quantity	Base Number	Contract	AT	Region	England
% of FP17s for the same patient ID Re-attending within 3 months - Children	75	1,382	5.4%	9.3%	11.5%	11.8%
% of FP17s for the same patient ID Re-attending within 3 months - Adults	384	3,278	11.7%	12.7%	15.2%	15.7%
% of FP17s for the same patient ID Re-attending between 3 & 9 months - Children	573	1,382	41.5%	59.5%	60.2%	58.9%
% of FP17s for the same patient ID Re-attending between 3 & 9 months - Adults	1,354	3,278	41.3%	50.0%	51.8%	50.8%
% of FP17s for Band 1 Urgent Courses	488	4,695	10.4%	7.1%	8.1%	9.1%
% of FP17s Relating to Free Repair or Replacements	30	4,695	0.6%	0.8%	0.8%	0.8%
% of FP17s Relating to Continuations	27	4,695	0.6%	1.0%	0.9%	0.9%
% of Patients satisfied with the dentistry they have received	9	9	N/A	93.0%	92.7%	92.5%
% of Patients satisfied with the time they had to wait for an appointment	9	9	N/A	90.8%	87.4%	87.0%

^{*} This is based on patients treated on this contract for their most recent course of treatment.



Adult

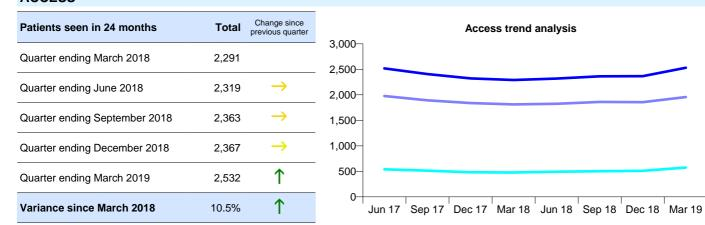
Child

Q53 - Vital Signs At a Glance Contract Report for 898864/0001 - Year end March 2019

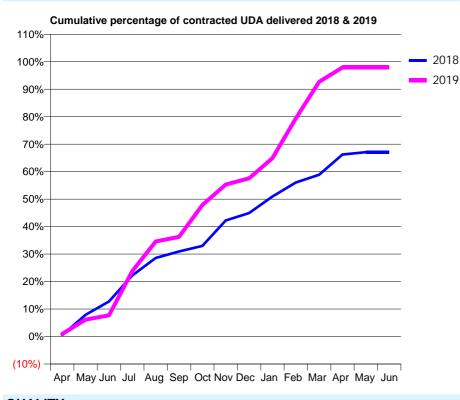
Name or company name	J Smith and K Malapati
Contract type name	GDS Contract
Purpose of contract	General
Contract start date	01/04/2006
Contract and date	

18/19 Contracted general activity (UDA)	9,472
Carry forward general activity (UDA)	0
18/19 Contracted orthodontic activity (UOA)	0
Carry forward orthodontic activity (UOA)	0
Baseline contract value	£241,490.82

ACCESS*



ACTIVITY



	Adjusted Scheduled Activ	ity (UDA)
Month	2018	2019
April	51	91
May	747	584
June	1,207	729
July	2,106	2,256
August	2,709	3,277
September	2,931	3,436
October	3,126	4,535
November	4,000	5,241
December	4,255	5,454
January	4,827	6,147
February	5,310	7,518
March	5,574	8,779
April	6,274	9,277
May	6,355	9,277
June	6,355	9,277

QUALITY						
	Quantity	Base Number	Contract	AT	Region	England
% of FP17s for the same patient ID Re-attending within 3 months - Children	127	1,073	11.8%	9.3%	11.5%	11.8%
% of FP17s for the same patient ID Re-attending within 3 months - Adults	412	2,678	15.4%	12.7%	15.2%	15.7%
% of FP17s for the same patient ID Re-attending between 3 & 9 months - Children	575	1,073	53.6%	59.5%	60.2%	58.9%
% of FP17s for the same patient ID Re-attending between 3 & 9 months - Adults	947	2,678	35.4%	50.0%	51.8%	50.8%
% of FP17s for Band 1 Urgent Courses	390	3,488	11.2%	7.1%	8.1%	9.1%
% of FP17s Relating to Free Repair or Replacements	9	3,488	0.3%	0.8%	0.8%	0.8%
% of FP17s Relating to Continuations	10	3,488	0.3%	1.0%	0.9%	0.9%
% of Patients satisfied with the dentistry they have received	1	1	N/A	93.0%	92.7%	92.5%
% of Patients satisfied with the time they had to wait for an appointment	1	1	N/A	90.8%	87.4%	87.0%

^{*} This is based on patients treated on this contract for their most recent course of treatment.



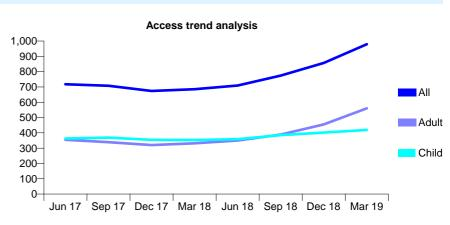
Q53 - Vital Signs At a Glance Contract Report for 905461/0001 - Year end March 2019

Name or company name	Densmile Dental Care
Contract type name	GDS Contract
Purpose of contract	General
Contract start date	01/04/2006
Contract end date	

18/19 Contracted general activity (UDA)	3,245
Carry forward general activity (UDA)	74
18/19 Contracted orthodontic activity (UOA)	0
Carry forward orthodontic activity (UOA)	0
Baseline contract value	£93,958.02

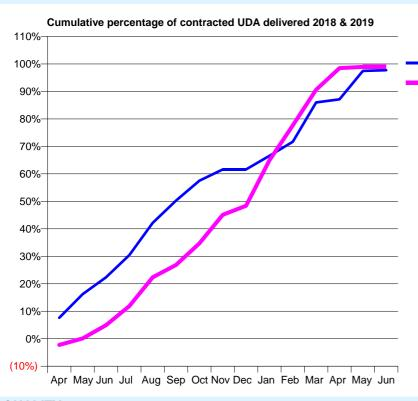
ACCESS*

Patients seen in 24 months	Total	Change since previous quarter
Quarter ending March 2018	685	
Quarter ending June 2018	709	1
Quarter ending September 2018	774	1
Quarter ending December 2018	857	1
Quarter ending March 2019	979	1
Variance since March 2018	42.9%	1



2018

ACTIVITY



Adjusted Scheduled Activity (UDA)						
Month	2018	2019				
April	247	-74				
May	526	3				
June	724	159				
July	987	385				
August	1,369	726				
September	1,630	870				
October	1,866	1,126				
November	1,999	1,463				
December	1,999	1,570				
January	2,159	2,107				
February	2,327	2,520				
March	2,790	2,940				
April	2,827	3,196				
May	3,163	3,209				
June	3,171	3,209				

QUALITY

	Quantity	Base Number	Contract	AT	Region	England
% of FP17s for the same patient ID Re-attending within 3 months - Children	111	729	15.2%	9.3%	11.5%	11.8%
% of FP17s for the same patient ID Re-attending within 3 months - Adults	90	720	12.5%	12.7%	15.2%	15.7%
% of FP17s for the same patient ID Re-attending between 3 & 9 months - Children	397	729	54.5%	59.5%	60.2%	58.9%
% of FP17s for the same patient ID Re-attending between 3 & 9 months - Adults	243	720	33.8%	50.0%	51.8%	50.8%
% of FP17s for Band 1 Urgent Courses	25	1,381	1.8%	7.1%	8.1%	9.1%
% of FP17s Relating to Free Repair or Replacements	0	1,381	0.0%	0.8%	0.8%	0.8%
% of FP17s Relating to Continuations	1	1,381	0.1%	1.0%	0.9%	0.9%
% of Patients satisfied with the dentistry they have received	0	0	N/A	93.0%	92.7%	92.5%
% of Patients satisfied with the time they had to wait for an appointment	0	0	N/A	90.8%	87.4%	87.0%

^{*} This is based on patients treated on this contract for their most recent course of treatment.

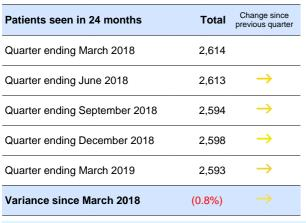


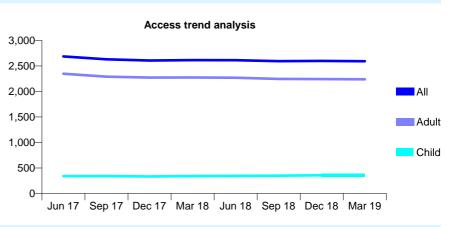
Q53 - Vital Signs At a Glance Contract Report for 906972/0001 - Year end March 2019

Name or company name	MR RS BATE
Contract type name	GDS Contract
Purpose of contract	General
Contract start date	01/04/2006
Contract end date	

18/19 Contracted general activity (UDA)	7,216
Carry forward general activity (UDA)	116
18/19 Contracted orthodontic activity (UOA)	0
Carry forward orthodontic activity (UOA)	0
Baseline contract value	£218,727.37

ACCESS*

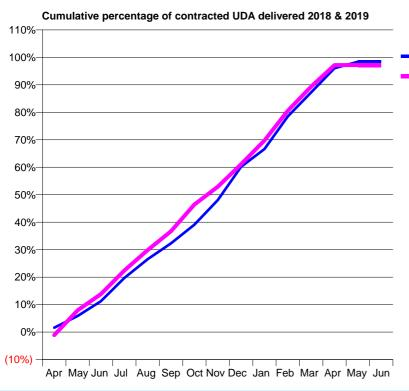




2018

2019

ACTIVITY



Adjusted Scheduled Activ	rity (UDA)
2018	2019
117	-80
424	574
811	998
1,424	1,616
1,917	2,155
2,331	2,649
2,821	3,350
3,466	3,816
4,340	4,409
4,807	5,032
5,663	5,815
6,294	6,447
6,931	7,010
7,100	7,013
7,100	7,013
	2018 117 424 811 1,424 1,917 2,331 2,821 3,466 4,340 4,807 5,663 6,294 6,931 7,100

QO/LLITT						
	Quantity	Base Number	Contract	AT	Region	England
% of FP17s for the same patient ID Re-attending within 3 months - Children	20	421	4.8%	9.3%	11.5%	11.8%
% of FP17s for the same patient ID Re-attending within 3 months - Adults	451	3,040	14.8%	12.7%	15.2%	15.7%
% of FP17s for the same patient ID Re-attending between 3 & 9 months - Children	123	421	29.2%	59.5%	60.2%	58.9%
% of FP17s for the same patient ID Re-attending between 3 & 9 months - Adults	1,347	3,040	44.3%	50.0%	51.8%	50.8%
% of FP17s for Band 1 Urgent Courses	254	3,387	7.5%	7.1%	8.1%	9.1%
% of FP17s Relating to Free Repair or Replacements	38	3,387	1.1%	0.8%	0.8%	0.8%
% of FP17s Relating to Continuations	24	3,387	0.7%	1.0%	0.9%	0.9%
% of Patients satisfied with the dentistry they have received	1	1	N/A	93.0%	92.7%	92.5%
% of Patients satisfied with the time they had to wait for an appointment	1	1	N/A	90.8%	87.4%	87.0%

^{*} This is based on patients treated on this contract for their most recent course of treatment.

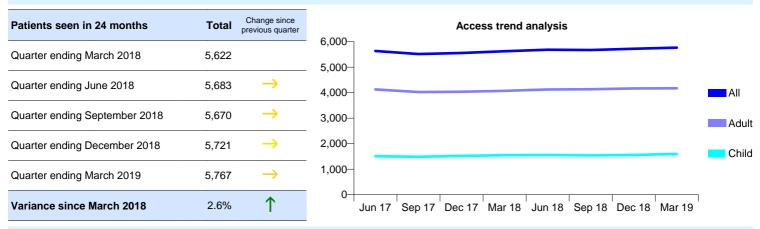


Q53 - Vital Signs At a Glance Contract Report for 910449/0001 - Year end March 2019

Name or company name	MR JA CLARK
Contract type name	GDS Contract
Purpose of contract	General
Contract start date	01/04/2006
Contract end date	

18/19 Contracted general activity (UDA)	12,206
Carry forward general activity (UDA)	-521
18/19 Contracted orthodontic activity (UOA)	0
Carry forward orthodontic activity (UOA)	0
Baseline contract value	£341,677.89

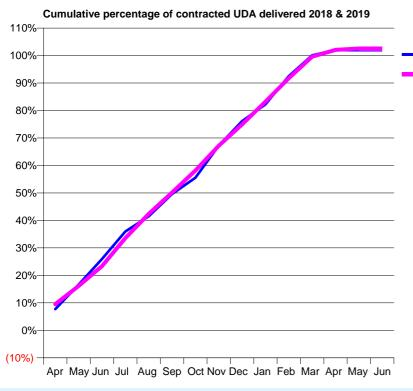
ACCESS*



2018

2019

ACTIVITY



Adjusted Scheduled Activity (UD				
Month	2018	2019		
April	940	1,161		
May	2,033	1,972		
June	3,166	2,851		
July	4,390	4,096		
August	5,063	5,170		
September	6,052	6,122		
October	6,778	7,095		
November	8,204	8,198		
December	9,291	9,146		
January	10,036	10,159		
February	11,292	11,197		
March	12,213	12,153		
April	12,455	12,457		
May	12,455	12,518		
June	12,455	12,518		

	Quantity	Base Number	Contract	AT	Region	England
% of FP17s for the same patient ID Re-attending within 3 months - Children	98	2,257	4.3%	9.3%	11.5%	11.8%
% of FP17s for the same patient ID Re-attending within 3 months - Adults	730	6,002	12.2%	12.7%	15.2%	15.7%
% of FP17s for the same patient ID Re-attending between 3 & 9 months - Children	1,453	2,257	64.4%	59.5%	60.2%	58.9%
% of FP17s for the same patient ID Re-attending between 3 & 9 months - Adults	3,605	6,002	60.1%	50.0%	51.8%	50.8%
% of FP17s for Band 1 Urgent Courses	428	7,554	5.7%	7.1%	8.1%	9.1%
% of FP17s Relating to Free Repair or Replacements	66	7,554	0.9%	0.8%	0.8%	0.8%
% of FP17s Relating to Continuations	78	7,554	1.0%	1.0%	0.9%	0.9%
% of Patients satisfied with the dentistry they have received	3	3	N/A	93.0%	92.7%	92.5%
% of Patients satisfied with the time they had to wait for an appointment	3	3	N/A	90.8%	87.4%	87.0%

^{*} This is based on patients treated on this contract for their most recent course of treatment.

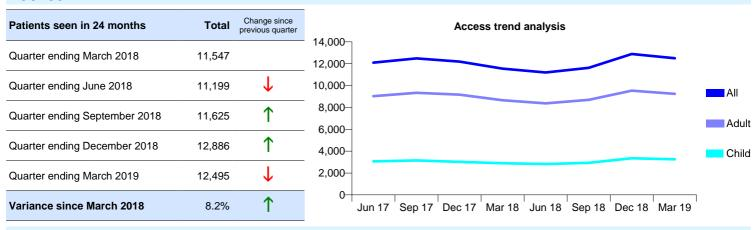


Q53 - Vital Signs At a Glance Contract Report for 910899/0001 - Year end March 2019

Name or company name	MR NJ GIBB
Contract type name	GDS Contract
Purpose of contract	General
Contract start date	01/04/2006
Contract and date	

18/19 Contracted general activity (UDA)	30,266
Carry forward general activity (UDA)	-571
18/19 Contracted orthodontic activity (UOA)	0
Carry forward orthodontic activity (UOA)	0
Baseline contract value	£917,395.82

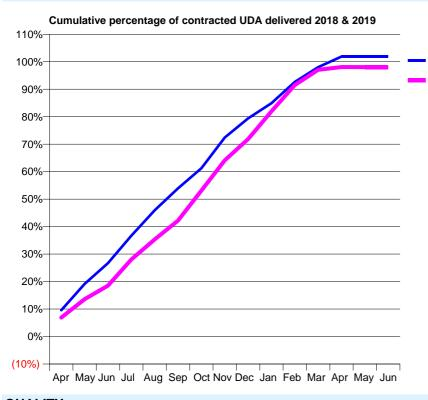
ACCESS*



2018

2019

ACTIVITY



	Adjusted Scheduled Acti	vity (UDA)
Month	2018	2019
April	2,895	2,082
May	5,796	4,114
June	8,081	5,602
July	11,099	8,488
August	13,903	10,695
September	16,327	12,769
October	18,537	16,074
November	21,921	19,399
December	24,021	21,744
January	25,698	24,797
February	28,040	27,702
March	29,658	29,377
April	30,837	29,683
May	30,837	29,680
June	30,837	29,680

QUALITY						
	Quantity	Base Number	Contract	AT	Region	England
% of FP17s for the same patient ID Re-attending within 3 months - Children	259	4,917	5.3%	9.3%	11.5%	11.8%
% of FP17s for the same patient ID Re-attending within 3 months - Adults	1,379	12,640	10.9%	12.7%	15.2%	15.7%
% of FP17s for the same patient ID Re-attending between 3 & 9 months - Children	2,306	4,917	46.9%	59.5%	60.2%	58.9%
% of FP17s for the same patient ID Re-attending between 3 & 9 months - Adults	4,823	12,640	38.2%	50.0%	51.8%	50.8%
% of FP17s for Band 1 Urgent Courses	1,523	17,179	8.9%	7.1%	8.1%	9.1%
% of FP17s Relating to Free Repair or Replacements	123	17,179	0.7%	0.8%	0.8%	0.8%
% of FP17s Relating to Continuations	264	17,179	1.5%	1.0%	0.9%	0.9%
% of Patients satisfied with the dentistry they have received	6	6	N/A	93.0%	92.7%	92.5%
% of Patients satisfied with the time they had to wait for an appointment	5	6	N/A	90.8%	87.4%	87.0%

^{*} This is based on patients treated on this contract for their most recent course of treatment.

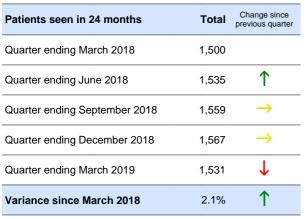


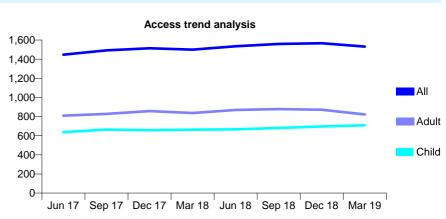
Q53 - Vital Signs At a Glance Contract Report for 911488/0001 - Year end March 2019

Name or company name	MR AD LEE
Contract type name	GDS Contract
Purpose of contract	General
Contract start date	01/04/2006
Contract end date	

18/19 Contracted general activity (UDA)	6,333
Carry forward general activity (UDA)	-124
18/19 Contracted orthodontic activity (UOA)	0
Carry forward orthodontic activity (UOA)	0
Baseline contract value	£194,568.08

ACCESS*

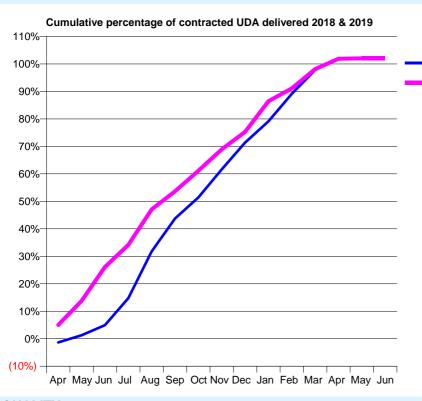




2018

2019

ACTIVITY



	Adjusted Scheduled Activity (UDA)				
Month	2018	2019			
April	-87	316			
May	81	873			
June	313	1,655			
July	935	2,163			
August	2,012	2,980			
September	2,770	3,395			
October	3,256	3,872			
November	3,902	4,364			
December	4,520	4,766			
January	5,010	5,473			
February	5,645	5,771			
March	6,193	6,214			
April	6,461	6,453			
May	6,458	6,462			
June	6,458	6,462			

QUALITY

	Quantity	Base Number	Contract	AT	Region	England
% of FP17s for the same patient ID Re-attending within 3 months - Children	224	1,299	17.2%	9.3%	11.5%	11.8%
% of FP17s for the same patient ID Re-attending within 3 months - Adults	236	1,033	22.8%	12.7%	15.2%	15.7%
% of FP17s for the same patient ID Re-attending between 3 & 9 months - Children	772	1,299	59.4%	59.5%	60.2%	58.9%
% of FP17s for the same patient ID Re-attending between 3 & 9 months - Adults	378	1,033	36.6%	50.0%	51.8%	50.8%
% of FP17s for Band 1 Urgent Courses	143	2,313	6.2%	7.1%	8.1%	9.1%
% of FP17s Relating to Free Repair or Replacements	1	2,313	0.0%	0.8%	0.8%	0.8%
% of FP17s Relating to Continuations	65	2,313	2.8%	1.0%	0.9%	0.9%
% of Patients satisfied with the dentistry they have received	2	2	N/A	93.0%	92.7%	92.5%
% of Patients satisfied with the time they had to wait for an appointment	2	2	N/A	90.8%	87.4%	87.0%

^{*} This is based on patients treated on this contract for their most recent course of treatment.

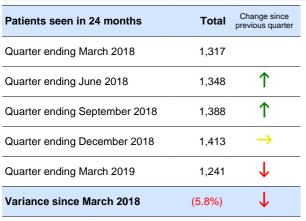


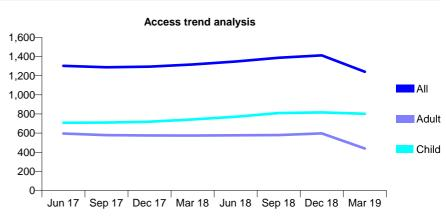
Q53 - Vital Signs At a Glance Contract Report for 913286/0001 - Year end March 2019

Name or company name	Unique Smiles Alcester
Contract type name	GDS Contract
Purpose of contract	General
Contract start date	01/04/2006
Contract end date	

18/19 Contracted general activity (UDA)	3,036
Carry forward general activity (UDA)	-4
18/19 Contracted orthodontic activity (UOA)	0
Carry forward orthodontic activity (UOA)	0
Baseline contract value	£77,245.60

ACCESS*

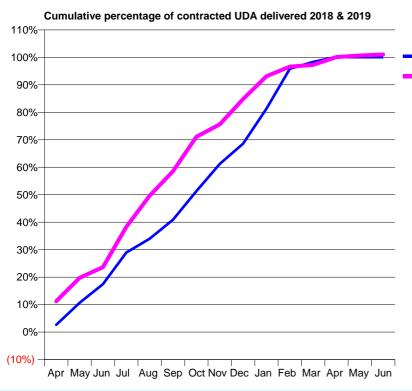




2018

2019

ACTIVITY



	Adjusted Scheduled Activ	vity (UDA)
Month	2018	2019
April	80	342
May	324	600
June	530	718
July	880	1,163
August	1,032	1,507
September	1,242	1,777
October	1,557	2,157
November	1,859	2,296
December	2,082	2,575
January	2,468	2,827
February	2,909	2,934
March	2,985	2,953
April	3,041	3,039
May	3,041	3,055
June	3,041	3,067

407.						
	Quantity	Base Number	Contract	AT	Region	England
% of FP17s for the same patient ID Re-attending within 3 months - Children	111	1,120	9.9%	9.3%	11.5%	11.8%
% of FP17s for the same patient ID Re-attending within 3 months - Adults	121	514	23.5%	12.7%	15.2%	15.7%
% of FP17s for the same patient ID Re-attending between 3 & 9 months - Children	683	1,120	61.0%	59.5%	60.2%	58.9%
% of FP17s for the same patient ID Re-attending between 3 & 9 months - Adults	211	514	41.1%	50.0%	51.8%	50.8%
% of FP17s for Band 1 Urgent Courses	97	1,662	5.8%	7.1%	8.1%	9.1%
% of FP17s Relating to Free Repair or Replacements	0	1,662	0.0%	0.8%	0.8%	0.8%
% of FP17s Relating to Continuations	1	1,662	0.1%	1.0%	0.9%	0.9%
% of Patients satisfied with the dentistry they have received	1	1	N/A	93.0%	92.7%	92.5%
% of Patients satisfied with the time they had to wait for an appointment	1	1	N/A	90.8%	87.4%	87.0%

^{*} This is based on patients treated on this contract for their most recent course of treatment.

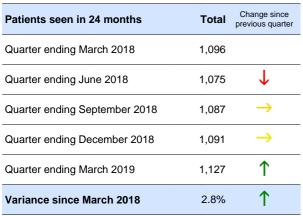


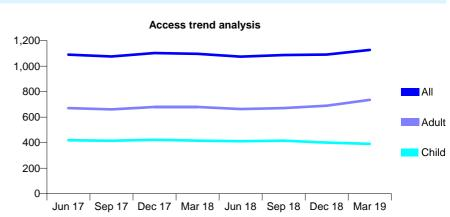
Q53 - Vital Signs At a Glance Contract Report for 917931/0001 - Year end March 2019

Name or company name	MR M MEHRA
Contract type name	GDS Contract
Purpose of contract	General
Contract start date	01/04/2006
Contract end date	

18/19 Contracted general activity (UDA)	2,267
Carry forward general activity (UDA)	-45
18/19 Contracted orthodontic activity (UOA)	0
Carry forward orthodontic activity (UOA)	0
Baseline contract value	£61,900.99

ACCESS*

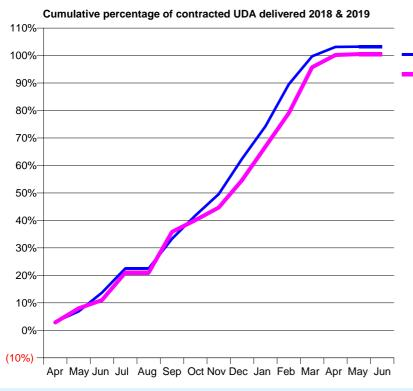




2018

2019

ACTIVITY



Adjusted Scheduled Activity (UDA)						
Month	2018	2019				
April	70	65				
May	156	181				
June	311	250				
July	511	476				
August	511	476				
September	755	812				
October	947	908				
November	1,124	1,013				
December	1,415	1,239				
January	1,683	1,515				
February	2,030	1,792				
March	2,261	2,171				
April	2,338	2,271				
May	2,340	2,278				
June	2,340	2,278				

	Quantity	Base Number	Contract	AT	Region	England
% of FP17s for the same patient ID Re-attending within 3 months - Children		631	2.2%	9.3%	11.5%	11.8%
% of FP17s for the same patient ID Re-attending within 3 months - Adults		616	5.0%	12.7%	15.2%	15.7%
% of FP17s for the same patient ID Re-attending between 3 & 9 months - Children	430	631	68.1%	59.5%	60.2%	58.9%
% of FP17s for the same patient ID Re-attending between 3 & 9 months - Adults	256	616	41.6%	50.0%	51.8%	50.8%
% of FP17s for Band 1 Urgent Courses	41	1,247	3.3%	7.1%	8.1%	9.1%
% of FP17s Relating to Free Repair or Replacements		1,247	0.0%	0.8%	0.8%	0.8%
% of FP17s Relating to Continuations		1,247	0.0%	1.0%	0.9%	0.9%
% of Patients satisfied with the dentistry they have received		0	N/A	93.0%	92.7%	92.5%
% of Patients satisfied with the time they had to wait for an appointment		0	N/A	90.8%	87.4%	87.0%

^{*} This is based on patients treated on this contract for their most recent course of treatment.

Figures in italics indicate the base number of FP17s or Patient Questionnaire responses are less than 100. N/A is shown where the base number of responses is less than 10 during the period. % is calculated as Quantity/Base number*100



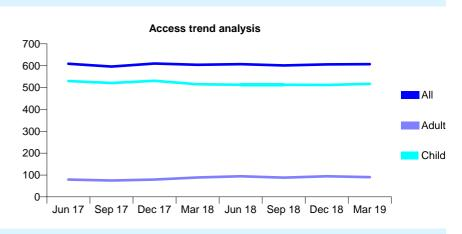
Q53 - Vital Signs At a Glance Contract Report for 920991/0001 - Year end March 2019

Name or company name	MR RA COLEBOURNE
Contract type name	GDS Contract
Purpose of contract	General
Contract start date	01/04/2006
Contract and date	

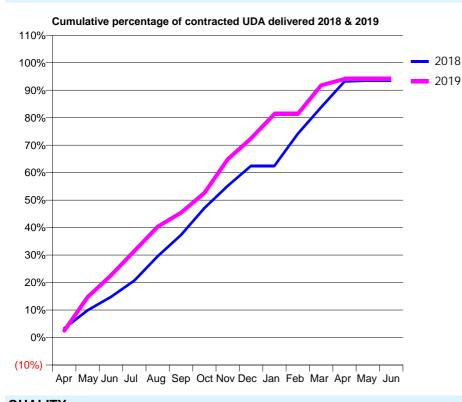
18/19 Contracted general activity (UDA)	1,255
Carry forward general activity (UDA)	0
18/19 Contracted orthodontic activity (UOA)	0
Carry forward orthodontic activity (UOA)	0
Baseline contract value	£34,833.33

ACCESS*

Patients seen in 24 months	Total	Change since previous quarter
Quarter ending March 2018	604	
Quarter ending June 2018	607	\rightarrow
Quarter ending September 2018	601	\rightarrow
Quarter ending December 2018	606	\rightarrow
Quarter ending March 2019	607	\rightarrow
Variance since March 2018	0.5%	\rightarrow



ACTIVITY



	Adjusted Scheduled Activity	ty (UDA)
Month	2018	2019
April	42	31
May	124	185
June	186	284
July	260	395
August	371	506
September	468	570
October	591	660
November	693	814
December	784	910
January	784	1,021
February	931	1,021
March	1,052	1,152
April	1,169	1,181
May	1,173	1,181
June	1,173	1,181

QUALITY						
	Quantity	Base Number	Contract	AT	Region	England
% of FP17s for the same patient ID Re-attending within 3 months - Children	41	900	4.6%	9.3%	11.5%	11.8%
% of FP17s for the same patient ID Re-attending within 3 months - Adults	4	55	7.3%	12.7%	15.2%	15.7%
% of FP17s for the same patient ID Re-attending between 3 & 9 months - Children	711	900	79.0%	59.5%	60.2%	58.9%
% of FP17s for the same patient ID Re-attending between 3 & 9 months - Adults	41	55	74.5%	50.0%	51.8%	50.8%
% of FP17s for Band 1 Urgent Courses	30	884	3.4%	7.1%	8.1%	9.1%
% of FP17s Relating to Free Repair or Replacements	0	884	0.0%	0.8%	0.8%	0.8%
% of FP17s Relating to Continuations	0	884	0.0%	1.0%	0.9%	0.9%
% of Patients satisfied with the dentistry they have received	1	1	N/A	93.0%	92.7%	92.5%
% of Patients satisfied with the time they had to wait for an appointment	1	1	N/A	90.8%	87.4%	87.0%

^{*} This is based on patients treated on this contract for their most recent course of treatment.

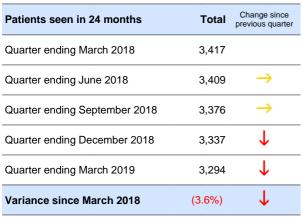


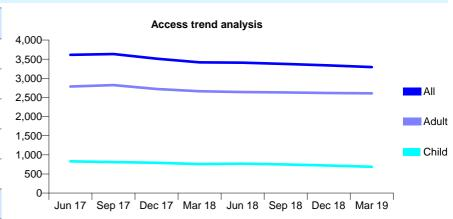
Q53 - Vital Signs At a Glance Contract Report for 923168/0001 - Year end March 2019

Name or company name	MR ME WINT
Contract type name	GDS Contract
Purpose of contract	General
Contract start date	01/04/2006
Contract end date	

18/19 Contracted general activity (UDA)	7,833
Carry forward general activity (UDA)	-156
18/19 Contracted orthodontic activity (UOA)	0
Carry forward orthodontic activity (UOA)	0
Baseline contract value	£238,930.19

ACCESS*

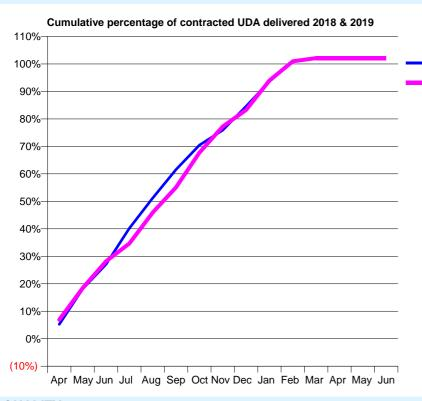




2018

2019

ACTIVITY



·	Adjusted Scheduled Activity (UDA)		
Month	2018	2019	
April	410	543	
May	1,416	1,444	
June	2,119	2,204	
July	3,147	2,713	
August	4,010	3,597	
September	4,821	4,316	
October	5,518	5,302	
November	5,946	6,047	
December	6,624	6,521	
January	7,332	7,360	
February	7,917	7,907	
March	7,993	7,999	
April	8,002	7,999	
May	8,002	7,999	
June	8,002	7,999	

QUALITY

	Quantity	Base Number	Contract	AT	Region	England
% of FP17s for the same patient ID Re-attending within 3 months - Children	65	1,039	6.3%	9.3%	11.5%	11.8%
% of FP17s for the same patient ID Re-attending within 3 months - Adults	705	3,517	20.0%	12.7%	15.2%	15.7%
% of FP17s for the same patient ID Re-attending between 3 & 9 months - Children	625	1,039	60.2%	59.5%	60.2%	58.9%
% of FP17s for the same patient ID Re-attending between 3 & 9 months - Adults	1,291	3,517	36.7%	50.0%	51.8%	50.8%
% of FP17s for Band 1 Urgent Courses	463	4,549	10.2%	7.1%	8.1%	9.1%
% of FP17s Relating to Free Repair or Replacements	71	4,549	1.6%	0.8%	0.8%	0.8%
% of FP17s Relating to Continuations	59	4,549	1.3%	1.0%	0.9%	0.9%
% of Patients satisfied with the dentistry they have received	3	3	N/A	93.0%	92.7%	92.5%
% of Patients satisfied with the time they had to wait for an appointment	3	3	N/A	90.8%	87.4%	87.0%

^{*} This is based on patients treated on this contract for their most recent course of treatment.

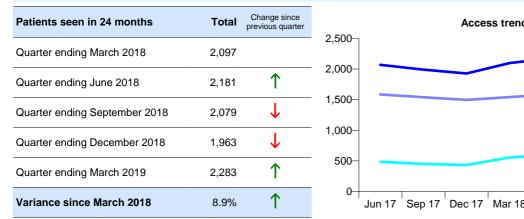


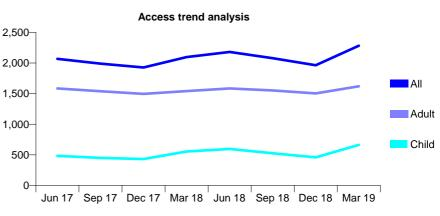
Q53 - Vital Signs At a Glance Contract Report for 925926/0001 - Year end March 2019

Name or company name	MR PK MAHAPATRA
Contract type name	GDS Contract
Purpose of contract	General
Contract start date	01/04/2006
Contract end date	

18/19 Contracted general activity (UDA)	6,138
Carry forward general activity (UDA)	214
18/19 Contracted orthodontic activity (UOA)	0
Carry forward orthodontic activity (UOA)	0
Baseline contract value	£186,046.12

ACCESS*

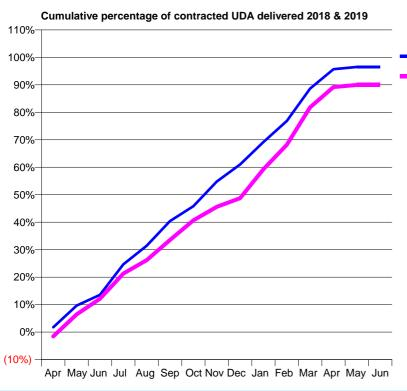




2018

2019

ACTIVITY



	Adjusted Scheduled Act	ivity (UDA)
Month	2018	2019
April	108	-97
May	593	396
June	832	744
July	1,513	1,307
August	1,930	1,607
September	2,480	2,058
October	2,813	2,495
November	3,363	2,798
December	3,744	2,992
January	4,246	3,638
February	4,717	4,185
March	5,441	5,022
April	5,873	5,475
May	5,923	5,521
June	5,923	5,521

QUALITY

QO/LETT 1						
	Quantity	Base Number	Contract	AT	Region	England
% of FP17s for the same patient ID Re-attending within 3 months - Children	22	860	2.6%	9.3%	11.5%	11.8%
% of FP17s for the same patient ID Re-attending within 3 months - Adults	341	2,154	15.8%	12.7%	15.2%	15.7%
% of FP17s for the same patient ID Re-attending between 3 & 9 months - Children	325	860	37.8%	59.5%	60.2%	58.9%
% of FP17s for the same patient ID Re-attending between 3 & 9 months - Adults	1,039	2,154	48.2%	50.0%	51.8%	50.8%
% of FP17s for Band 1 Urgent Courses	223	3,023	7.4%	7.1%	8.1%	9.1%
% of FP17s Relating to Free Repair or Replacements	50	3,023	1.7%	0.8%	0.8%	0.8%
% of FP17s Relating to Continuations	21	3,023	0.7%	1.0%	0.9%	0.9%
% of Patients satisfied with the dentistry they have received	5	5	N/A	93.0%	92.7%	92.5%
% of Patients satisfied with the time they had to wait for an appointment	5	5	N/A	90.8%	87.4%	87.0%

^{*} This is based on patients treated on this contract for their most recent course of treatment.

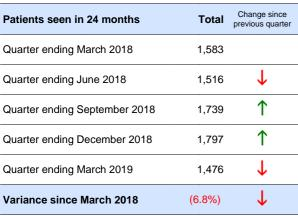


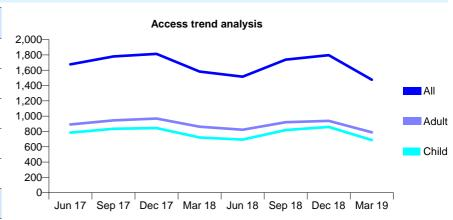
Q53 - Vital Signs At a Glance Contract Report for 925926/0002 - Year end March 2019

Name or company name	MR PK MAHAPATRA
Contract type name	GDS Contract
Purpose of contract	General and Orthodontic
Contract start date	01/02/2013
Contract end date	

18/19 Contracted general activity (UDA)	3,200
Carry forward general activity (UDA)	-64
18/19 Contracted orthodontic activity (UOA)	2,404
Carry forward orthodontic activity (UOA)	0
Baseline contract value	£267,386.18

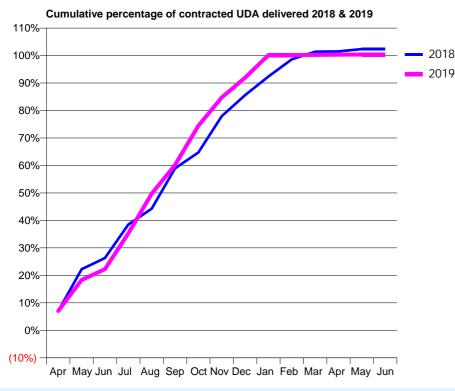
ACCESS*





2019

ACTIVITY



Adjusted Scheduled Activity (UDA)				
Month	2018	2019		
April	225	225		
May	711	587		
June	842	712		
July	1,231	1,130		
August	1,417	1,591		
September	1,886	1,925		
October	2,072	2,382		
November	2,495	2,712		
December	2,738	2,941		
January	2,955	3,205		
February	3,156	3,205		
March	3,245	3,207		
April	3,248	3,210		
May	3,275	3,212		
June	3,275	3,212		

	Quantity	Base Number	Contract	AT	Region	England
% of FP17s for the same patient ID Re-attending within 3 months - Children	88	1,248	7.1%	9.3%	11.5%	11.8%
% of FP17s for the same patient ID Re-attending within 3 months - Adults	84	911	9.2%	12.7%	15.2%	15.7%
% of FP17s for the same patient ID Re-attending between 3 & 9 months - Children	392	1,248	31.4%	59.5%	60.2%	58.9%
% of FP17s for the same patient ID Re-attending between 3 & 9 months - Adults	335	911	36.8%	50.0%	51.8%	50.8%
% of FP17s for Band 1 Urgent Courses	85	1,746	4.9%	7.1%	8.1%	9.1%
% of FP17s Relating to Free Repair or Replacements	1	1,746	0.1%	0.8%	0.8%	0.8%
% of FP17s Relating to Continuations	3	1,746	0.2%	1.0%	0.9%	0.9%
% of Patients satisfied with the dentistry they have received	5	6	N/A	93.0%	92.7%	92.5%
% of Patients satisfied with the time they had to wait for an appointment	4	6	N/A	90.8%	87.4%	87.0%

^{*} This is based on patients treated on this contract for their most recent course of treatment.



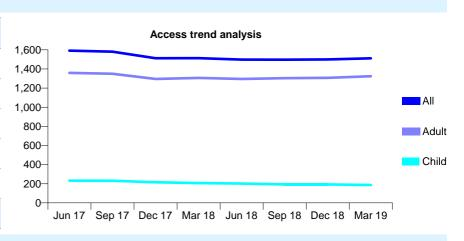
Q53 - Vital Signs At a Glance Contract Report for 926914/0001 - Year end March 2019

Name or company name	MR LZ BRYNIARSKI
Contract type name	GDS Contract
Purpose of contract	General
Contract start date	01/02/2008
Contract end date	

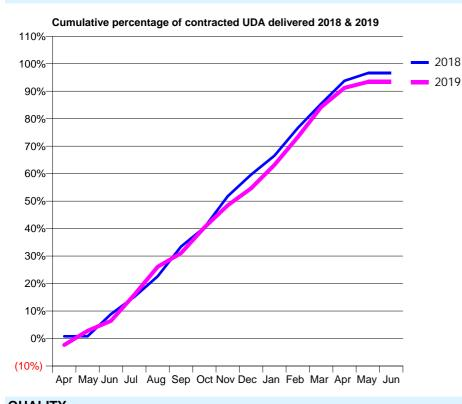
18/19 Contracted general activity (UDA)	5,000
Carry forward general activity (UDA)	170
18/19 Contracted orthodontic activity (UOA)	0
Carry forward orthodontic activity (UOA)	0
Baseline contract value	£142,854.37

ACCESS*

Patients seen in 24 months	Total	Change since previous quarter
Quarter ending March 2018	1,513	
Quarter ending June 2018	1,498	\rightarrow
Quarter ending September 2018	1,497	\rightarrow
Quarter ending December 2018	1,500	\rightarrow
Quarter ending March 2019	1,511	\rightarrow
Variance since March 2018	(0.1%)	\rightarrow



ACTIVITY



	Adjusted Scheduled Activ	vity (UDA)
Month	2018	2019
April	41	-118
May	42	140
June	444	321
July	758	796
August	1,132	1,307
September	1,672	1,553
October	2,020	2,020
November	2,589	2,423
December	2,982	2,733
January	3,326	3,159
February	3,832	3,666
March	4,271	4,211
April	4,689	4,561
May	4,830	4,670
June	4,830	4,670

QUALITY						
	Quantity	Base Number	Contract	AT	Region	England
% of FP17s for the same patient ID Re-attending within 3 months - Children	9	287	3.1%	9.3%	11.5%	11.8%
% of FP17s for the same patient ID Re-attending within 3 months - Adults	339	2,077	16.3%	12.7%	15.2%	15.7%
% of FP17s for the same patient ID Re-attending between 3 & 9 months - Children	172	287	59.9%	59.5%	60.2%	58.9%
% of FP17s for the same patient ID Re-attending between 3 & 9 months - Adults	1,232	2,077	59.3%	50.0%	51.8%	50.8%
% of FP17s for Band 1 Urgent Courses	172	2,359	7.3%	7.1%	8.1%	9.1%
% of FP17s Relating to Free Repair or Replacements	13	2,359	0.6%	0.8%	0.8%	0.8%
% of FP17s Relating to Continuations	40	2,359	1.7%	1.0%	0.9%	0.9%
% of Patients satisfied with the dentistry they have received	3	3	N/A	93.0%	92.7%	92.5%
% of Patients satisfied with the time they had to wait for an appointment	3	3	N/A	90.8%	87.4%	87.0%

^{*} This is based on patients treated on this contract for their most recent course of treatment.

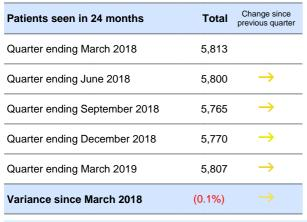


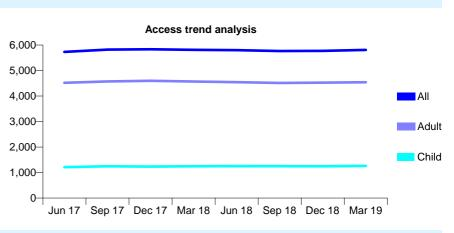
Q53 - Vital Signs At a Glance Contract Report for 927724/0001 - Year end March 2019

Name or company name	MR SS DEHAL
Contract type name	GDS Contract
Purpose of contract	General
Contract start date	01/04/2006
Contract end date	

18/19 Contracted general activity (UDA)	18,430
Carry forward general activity (UDA)	0
18/19 Contracted orthodontic activity (UOA)	0
Carry forward orthodontic activity (UOA)	0
Baseline contract value	£558,297.26

ACCESS*

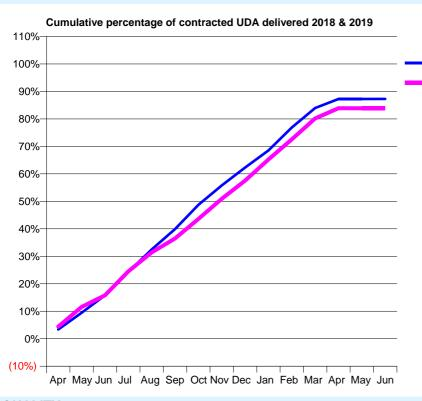




2018

2019

ACTIVITY



	Adjusted Scheduled Act	ivity (UDA)
Month	2018	2019
April	619	813
May	1,744	2,134
June	2,907	2,906
July	4,481	4,515
August	5,985	5,790
September	7,350	6,723
October	8,979	8,034
November	10,280	9,387
December	11,477	10,600
January	12,629	12,021
February	14,166	13,369
March	15,473	14,777
April	16,077	15,459
May	16,074	15,453
June	16,086	15,453

QUALITY

	Quantity	Base Number	Contract	AT	Region	England
% of FP17s for the same patient ID Re-attending within 3 months - Children		1,858	7.6%	9.3%	11.5%	11.8%
% of FP17s for the same patient ID Re-attending within 3 months - Adults	783	6,239	12.6%	12.7%	15.2%	15.7%
% of FP17s for the same patient ID Re-attending between 3 & 9 months - Children	1,180	1,858	63.5%	59.5%	60.2%	58.9%
% of FP17s for the same patient ID Re-attending between 3 & 9 months - Adults	3,752	6,239	60.1%	50.0%	51.8%	50.8%
% of FP17s for Band 1 Urgent Courses	620	8,122	7.6%	7.1%	8.1%	9.1%
% of FP17s Relating to Free Repair or Replacements	108	8,122	1.3%	0.8%	0.8%	0.8%
% of FP17s Relating to Continuations	47	8,122	0.6%	1.0%	0.9%	0.9%
% of Patients satisfied with the dentistry they have received	2	2	N/A	93.0%	92.7%	92.5%
% of Patients satisfied with the time they had to wait for an appointment	2	2	N/A	90.8%	87.4%	87.0%

^{*} This is based on patients treated on this contract for their most recent course of treatment.



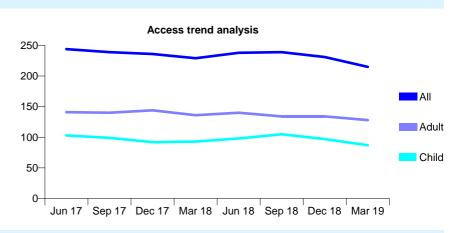
Q53 - Vital Signs At a Glance Contract Report for 931438/0001 - Year end March 2019

Name or company name	MR JS HEER
Contract type name	GDS Contract
Purpose of contract	General
Contract start date	01/04/2006
Contract end date	

18/19 Contracted general activity (UDA)	447
Carry forward general activity (UDA)	-8
18/19 Contracted orthodontic activity (UOA)	0
Carry forward orthodontic activity (UOA)	0
Baseline contract value	£11,726.50

ACCESS*

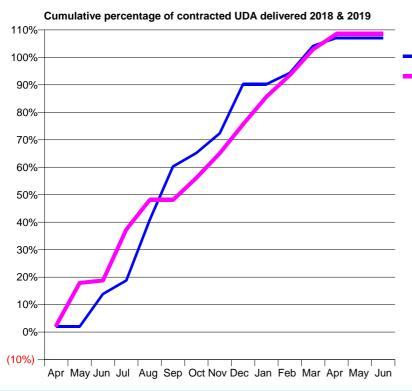
Patients seen in 24 months	Total	Change since previous quarter
Quarter ending March 2018	229	
Quarter ending June 2018	238	1
Quarter ending September 2018	239	\rightarrow
Quarter ending December 2018	231	
Quarter ending March 2019	215	
Variance since March 2018	(6.1%)	1



2018

2019

ACTIVITY



	Adjusted Scheduled Activi	ty (UDA)
Month	2018	2019
April	9	11
May	9	80
June	62	84
July	84	167
August	182	215
September	269	215
October	291	251
November	323	291
December	403	338
January	403	383
February	422	418
March	466	460
April	479	485
May	479	485
June	479	485

QUALITY

QO/LETT						
	Quantity	Base Number	Contract	AT	Region	England
% of FP17s for the same patient ID Re-attending within 3 months - Children	3	100	3.0%	9.3%	11.5%	11.8%
% of FP17s for the same patient ID Re-attending within 3 months - Adults	6	129	4.7%	12.7%	15.2%	15.7%
% of FP17s for the same patient ID Re-attending between 3 & 9 months - Children	26	100	26.0%	59.5%	60.2%	58.9%
% of FP17s for the same patient ID Re-attending between 3 & 9 months - Adults	50	129	38.8%	50.0%	51.8%	50.8%
% of FP17s for Band 1 Urgent Courses	0	225	0.0%	7.1%	8.1%	9.1%
% of FP17s Relating to Free Repair or Replacements	1	225	0.4%	0.8%	0.8%	0.8%
% of FP17s Relating to Continuations	0	225	0.0%	1.0%	0.9%	0.9%
% of Patients satisfied with the dentistry they have received	0	0	N/A	93.0%	92.7%	92.5%
% of Patients satisfied with the time they had to wait for an appointment	0	0	N/A	90.8%	87.4%	87.0%

^{*} This is based on patients treated on this contract for their most recent course of treatment.

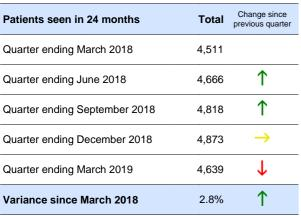


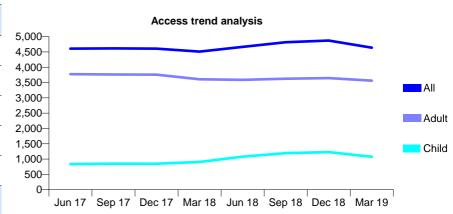
Q53 - Vital Signs At a Glance Contract Report for 931632/0001 - Year end March 2019

Name or company name	MR T MIRZA
Contract type name	GDS Contract
Purpose of contract	General
Contract start date	10/07/2006
Contract end date	

18/19 Contracted general activity (UDA)	16,398
Carry forward general activity (UDA)	285
18/19 Contracted orthodontic activity (UOA)	0
Carry forward orthodontic activity (UOA)	0
Baseline contract value	£432,933.17

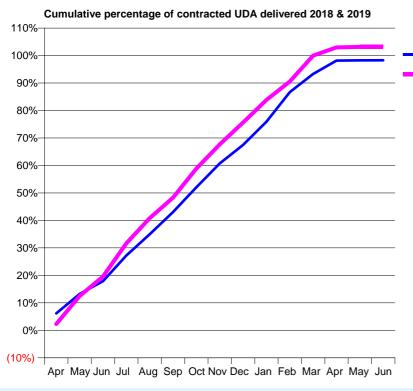
ACCESS*





2019

ACTIVITY



	ivity (UDA)
2018	2019
1,010	378
2,169	2,045
2,931	3,208
4,463	5,189
5,732	6,693
7,058	7,918
8,539	9,651
9,956	11,095
11,059	12,399
12,446	13,746
14,212	14,847
15,296	16,391
16,094	16,881
16,110	16,914
16,112	16,915
	1,010 2,169 2,931 4,463 5,732 7,058 8,539 9,956 11,059 12,446 14,212 15,296 16,094 16,110

	Quantity	Base Number	Contract	AT	Region	England
% of FP17s for the same patient ID Re-attending within 3 months - Children	71	1,808	3.9%	9.3%	11.5%	11.8%
% of FP17s for the same patient ID Re-attending within 3 months - Adults	603	5,631	10.7%	12.7%	15.2%	15.7%
% of FP17s for the same patient ID Re-attending between 3 & 9 months - Children	904	1,808	50.0%	59.5%	60.2%	58.9%
% of FP17s for the same patient ID Re-attending between 3 & 9 months - Adults	3,450	5,631	61.3%	50.0%	51.8%	50.8%
% of FP17s for Band 1 Urgent Courses	367	7,338	5.0%	7.1%	8.1%	9.1%
% of FP17s Relating to Free Repair or Replacements	106	7,338	1.4%	0.8%	0.8%	0.8%
% of FP17s Relating to Continuations	120	7,338	1.6%	1.0%	0.9%	0.9%
% of Patients satisfied with the dentistry they have received	4	4	N/A	93.0%	92.7%	92.5%
% of Patients satisfied with the time they had to wait for an appointment	3	4	N/A	90.8%	87.4%	87.0%

^{*} This is based on patients treated on this contract for their most recent course of treatment.



Adult

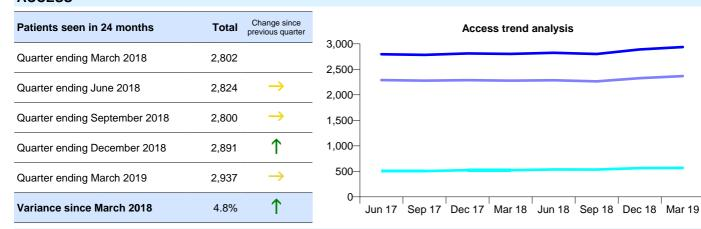
Child

Q53 - Vital Signs At a Glance Contract Report for 932833/0001 - Year end March 2019

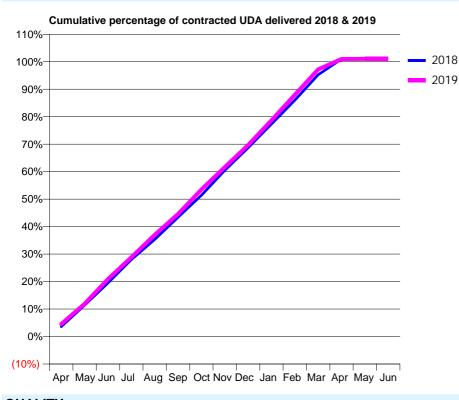
Name or company name	MR B RAHNAMA
Contract type name	GDS Contract
Purpose of contract	General
Contract start date	01/04/2006
Contract end date	

18/19 Contracted general activity (UDA)	7,591
Carry forward general activity (UDA)	-70
18/19 Contracted orthodontic activity (UOA)	0
Carry forward orthodontic activity (UOA)	0
Baseline contract value	£234,334.55

ACCESS*



ACTIVITY



	Adjusted Scheduled Activ	vity (UDA)
Month	2018	2019
April	273	348
May	867	903
June	1,478	1,588
July	2,124	2,188
August	2,681	2,808
September	3,292	3,383
October	3,901	4,062
November	4,588	4,680
December	5,212	5,286
January	5,868	5,971
February	6,528	6,677
March	7,229	7,379
April	7,665	7,667
May	7,662	7,670
June	7,662	7,670

QUALITY						
	Quantity	Base Number	Contract	AT	Region	England
% of FP17s for the same patient ID Re-attending within 3 months - Children	39	853	4.6%	9.3%	11.5%	11.8%
% of FP17s for the same patient ID Re-attending within 3 months - Adults	207	3,082	6.7%	12.7%	15.2%	15.7%
% of FP17s for the same patient ID Re-attending between 3 & 9 months - Children	449	853	52.6%	59.5%	60.2%	58.9%
% of FP17s for the same patient ID Re-attending between 3 & 9 months - Adults	1,548	3,082	50.2%	50.0%	51.8%	50.8%
% of FP17s for Band 1 Urgent Courses	283	3,845	7.4%	7.1%	8.1%	9.1%
% of FP17s Relating to Free Repair or Replacements	1	3,845	0.0%	0.8%	0.8%	0.8%
% of FP17s Relating to Continuations	6	3,845	0.2%	1.0%	0.9%	0.9%
% of Patients satisfied with the dentistry they have received	4	4	N/A	93.0%	92.7%	92.5%
% of Patients satisfied with the time they had to wait for an appointment	4	4	N/A	90.8%	87.4%	87.0%

2019

^{*} This is based on patients treated on this contract for their most recent course of treatment.

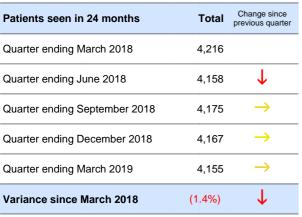


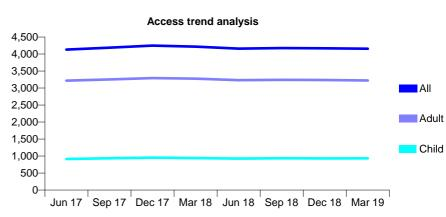
Q53 - Vital Signs At a Glance Contract Report for 960128/0001 - Year end March 2019

Name or company name	MR Z SACRANIE
Contract type name	GDS Contract
Purpose of contract	General
Contract start date	01/04/2009
Contract end date	

18/19 Contracted general activity (UDA)	12,000
Carry forward general activity (UDA)	216
18/19 Contracted orthodontic activity (UOA)	0
Carry forward orthodontic activity (UOA)	0
Baseline contract value	£367,387.17

ACCESS*

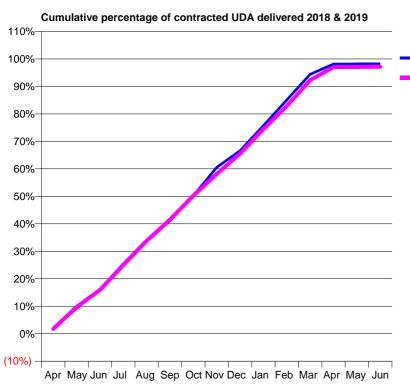




2018

2019

ACTIVITY



	Adjusted Scheduled Activity (UDA)				
Month	2018	2019			
April	224	211			
May	1,111	1,168			
June	1,937	1,910			
July	3,053	2,998			
August	4,090	4,054			
September	4,933	4,980			
October	6,029	6,030			
November	7,264	6,975			
December	7,989	7,860			
January	9,087	8,937			
February	10,211	9,944			
March	11,330	11,069			
April	11,776	11,642			
May	11,782	11,650			
June	11,784	11,656			

QUALITY

	Quantity	Base Number	Contract	AT	Region	England
% of FP17s for the same patient ID Re-attending within 3 months - Children	148	1,548	9.6%	9.3%	11.5%	11.8%
% of FP17s for the same patient ID Re-attending within 3 months - Adults	787	4,847	16.2%	12.7%	15.2%	15.7%
% of FP17s for the same patient ID Re-attending between 3 & 9 months - Children	1,027	1,548	66.3%	59.5%	60.2%	58.9%
% of FP17s for the same patient ID Re-attending between 3 & 9 months - Adults	2,944	4,847	60.7%	50.0%	51.8%	50.8%
% of FP17s for Band 1 Urgent Courses	601	5,875	10.2%	7.1%	8.1%	9.1%
% of FP17s Relating to Free Repair or Replacements	69	5,875	1.2%	0.8%	0.8%	0.8%
% of FP17s Relating to Continuations	31	5,875	0.5%	1.0%	0.9%	0.9%
% of Patients satisfied with the dentistry they have received	2	2	N/A	93.0%	92.7%	92.5%
% of Patients satisfied with the time they had to wait for an appointment	2	2	N/A	90.8%	87.4%	87.0%

^{*} This is based on patients treated on this contract for their most recent course of treatment.

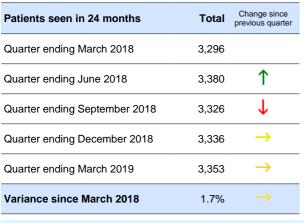


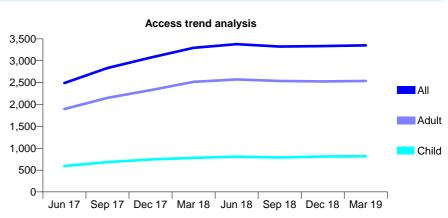
Q54 - Vital Signs At a Glance Contract Report for 100085/0000 - Year end March 2019

Name or company name	Broadway Dental Suite
Contract type name	GDS Contract
Purpose of contract	General
Contract start date	01/04/2016
Contract end date	

18/19 Contracted general activity (UDA)	11,239
Carry forward general activity (UDA)	-56
18/19 Contracted orthodontic activity (UOA)	0
Carry forward orthodontic activity (UOA)	0
Baseline contract value	£379,256.49

ACCESS*

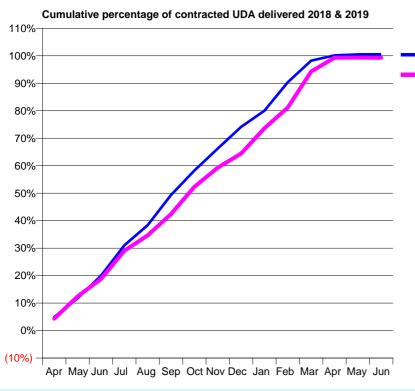




2018

2019

ACTIVITY



Adjusted Scheduled Activity (UD)				
Month	2018	2019		
April	558	486		
May	1,321	1,399		
June	2,240	2,106		
July	3,487	3,264		
August	4,312	3,892		
September	5,543	4,767		
October	6,545	5,878		
November	7,446	6,664		
December	8,327	7,240		
January	8,993	8,273		
February	10,157	9,124		
March	11,040	10,595		
April	11,253	11,160		
May	11,296	11,165		
June	11,296	11,155		

	Quantity	Base Number	Contract	AT	Region	England
% of FP17s for the same patient ID Re-attending within 3 months - Children	46	806	5.7%	9.8%	11.5%	11.8%
% of FP17s for the same patient ID Re-attending within 3 months - Adults	244	2,301	10.6%	14.8%	15.2%	15.7%
% of FP17s for the same patient ID Re-attending between 3 & 9 months - Children	253	806	31.4%	53.3%	60.2%	58.9%
% of FP17s for the same patient ID Re-attending between 3 & 9 months - Adults	621	2,301	27.0%	47.6%	51.8%	50.8%
% of FP17s for Band 1 Urgent Courses	182	3,166	5.7%	8.0%	8.1%	9.1%
% of FP17s Relating to Free Repair or Replacements	19	3,166	0.6%	0.7%	0.8%	0.8%
% of FP17s Relating to Continuations	3	3,166	0.1%	0.8%	0.9%	0.9%
% of Patients satisfied with the dentistry they have received	0	0	N/A	91.9%	92.7%	92.5%
% of Patients satisfied with the time they had to wait for an appointment	0	0	N/A	89.6%	87.4%	87.0%

^{*} This is based on patients treated on this contract for their most recent course of treatment.



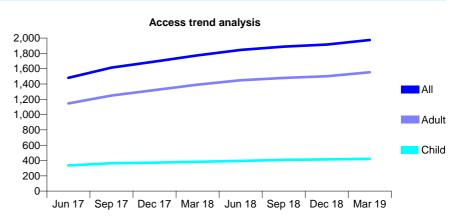
Q54 - Vital Signs At a Glance Contract Report for 100162/0000 - Year end March 2019

Name or company name	Jandu Dental Surgery
Contract type name	GDS Contract
Purpose of contract	General
Contract start date	01/06/2016
Contract and data	

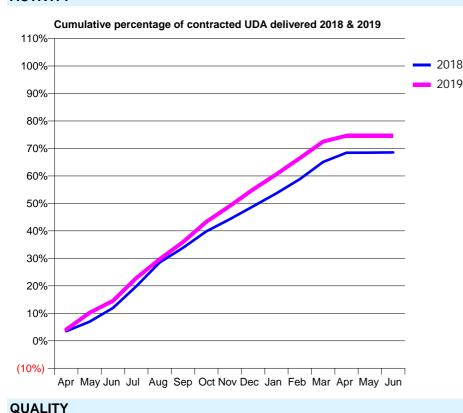
18/19 Contracted general activity (UDA)	7,200
Carry forward general activity (UDA)	0
18/19 Contracted orthodontic activity (UOA)	0
Carry forward orthodontic activity (UOA)	0
Baseline contract value	£157,540.70

ACCESS*





ACTIVITY



	Adjusted Scheduled Activ	ity (UDA)
Month	2018	2019
April	252	296
May	500	737
June	859	1,046
July	1,430	1,646
August	2,052	2,138
September	2,437	2,587
October	2,868	3,119
November	3,185	3,530
December	3,521	3,965
January	3,865	4,365
February	4,236	4,786
March	4,686	5,219
April	4,926	5,373
May	4,929	5,373
June	4,934	5,373

Quantity **Base Number** Contract ΑT Region **England** 4.2% 11.8% % of FP17s for the same patient ID Re-attending within 3 months - Children 9.8% 11.5% 26 615 15.7% % of FP17s for the same patient ID Re-attending within 3 months - Adults 355 2,353 15.1% 14.8% 15.2% % of FP17s for the same patient ID Re-attending between 3 $\&\,9$ months - Children 60.2% 58.9% 395 615 64.2% 53.3% 1,353 51.8% % of FP17s for the same patient ID Re-attending between 3 & 9 months - Adults 57.5% 47.6% 50.8% 2,353 % of FP17s for Band 1 Urgent Courses 137 2,918 4.7% 8.0% 8.1% 9.1% % of FP17s Relating to Free Repair or Replacements 34 2,918 1.2% 0.7% 0.8% 0.8% % of FP17s Relating to Continuations 61 2.918 2.1% 0.8% 0.9% 0.9% % of Patients satisfied with the dentistry they have received N/A 91.9% 92.7% 92.5% 1 % of Patients satisfied with the time they had to wait for an appointment 1 N/A 89.6% 87.4% 87.0%

^{*} This is based on patients treated on this contract for their most recent course of treatment. Figures in italics indicate the base number of FP17s or Patient Questionnaire responses are



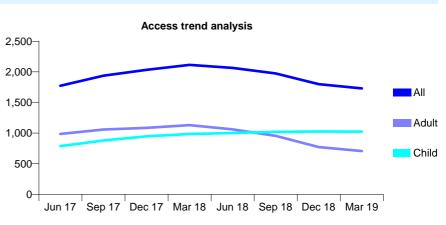
Q54 - Vital Signs At a Glance Contract Report for 100164/0000 - Year end March 2019

Name or company name	Princes End Dental Practice
Contract type name	GDS Contract
Purpose of contract	General
Contract start date	01/06/2016
Contract end date	

18/19 Contracted general activity (UDA)	4,890
Carry forward general activity (UDA)	-4
18/19 Contracted orthodontic activity (UOA)	0
Carry forward orthodontic activity (UOA)	0
Baseline contract value	£121,481.80

ACCESS*

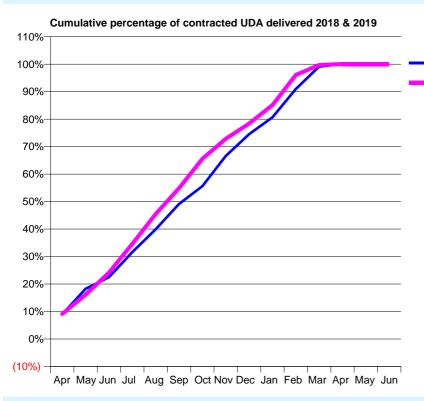




2018

2019

ACTIVITY



	vity (UDA)
2018	2019
441	445
893	791
1,099	1,180
1,547	1,693
1,953	2,224
2,403	2,682
2,719	3,206
3,257	3,563
3,644	3,833
3,945	4,162
4,448	4,699
4,846	4,875
4,895	4,893
4,895	4,893
4,895	4,893
	441 893 1,099 1,547 1,953 2,403 2,719 3,257 3,644 3,945 4,448 4,846 4,895 4,895

	Quantity	Base Number	Contract	AT	Region	England
% of FP17s for the same patient ID Re-attending within 3 months - Children	76	1,295	5.9%	9.8%	11.5%	11.8%
% of FP17s for the same patient ID Re-attending within 3 months - Adults	96	748	12.8%	14.8%	15.2%	15.7%
% of FP17s for the same patient ID Re-attending between 3 & 9 months - Children	663	1,295	51.2%	53.3%	60.2%	58.9%
% of FP17s for the same patient ID Re-attending between 3 & 9 months - Adults	367	748	49.1%	47.6%	51.8%	50.8%
% of FP17s for Band 1 Urgent Courses	95	2,014	4.7%	8.0%	8.1%	9.1%
% of FP17s Relating to Free Repair or Replacements	1	2,014	0.0%	0.7%	0.8%	0.8%
% of FP17s Relating to Continuations	0	2,014	0.0%	0.8%	0.9%	0.9%
% of Patients satisfied with the dentistry they have received	1	1	N/A	91.9%	92.7%	92.5%
% of Patients satisfied with the time they had to wait for an appointment	1	1	N/A	89.6%	87.4%	87.0%

^{*} This is based on patients treated on this contract for their most recent course of treatment.

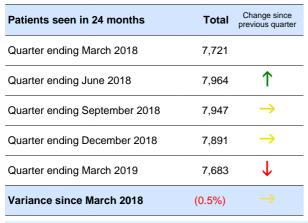


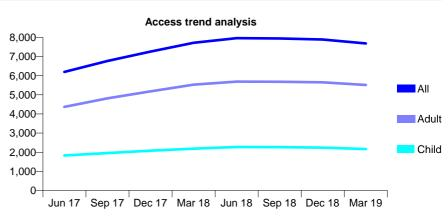
Q54 - Vital Signs At a Glance Contract Report for 100165/0000 - Year end March 2019

Name or company name	Family Dental Centre Partnership
Contract type name	GDS Contract
Purpose of contract	General
Contract start date	01/06/2016
Contract end date	

18/19 Contracted general activity (UDA)	17,884
Carry forward general activity (UDA)	-2
18/19 Contracted orthodontic activity (UOA)	0
Carry forward orthodontic activity (UOA)	0
Baseline contract value	£514,166.80

ACCESS*

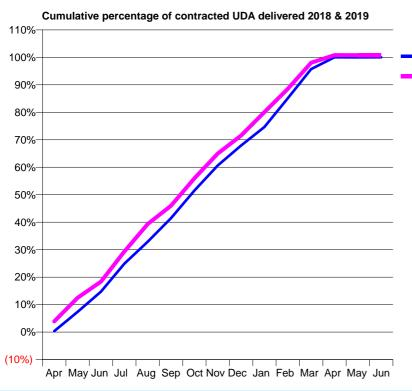




2018

2019

ACTIVITY



	Adjusted Scheduled Activ	ity (UDA)
Month	2018	2019
April	68	701
May	1,320	2,237
June	2,632	3,281
July	4,449	5,241
August	5,881	7,034
September	7,414	8,224
October	9,211	10,005
November	10,849	11,625
December	12,144	12,793
January	13,352	14,319
February	15,222	15,836
March	17,115	17,536
April	17,885	18,027
May	17,884	18,022
June	17,886	18,022

QO/LETT 1						
	Quantity	Base Number	Contract	AT	Region	England
% of FP17s for the same patient ID Re-attending within 3 months - Children	227	2,947	7.7%	9.8%	11.5%	11.8%
% of FP17s for the same patient ID Re-attending within 3 months - Adults	1,028	7,479	13.7%	14.8%	15.2%	15.7%
% of FP17s for the same patient ID Re-attending between 3 & 9 months - Children	1,496	2,947	50.8%	53.3%	60.2%	58.9%
% of FP17s for the same patient ID Re-attending between 3 & 9 months - Adults	4,038	7,479	54.0%	47.6%	51.8%	50.8%
% of FP17s for Band 1 Urgent Courses	797	9,723	8.2%	8.0%	8.1%	9.1%
% of FP17s Relating to Free Repair or Replacements	98	9,723	1.0%	0.7%	0.8%	0.8%
% of FP17s Relating to Continuations	24	9,723	0.2%	0.8%	0.9%	0.9%
% of Patients satisfied with the dentistry they have received	2	2	N/A	91.9%	92.7%	92.5%
% of Patients satisfied with the time they had to wait for an appointment	2	2	N/A	89.6%	87.4%	87.0%

^{*} This is based on patients treated on this contract for their most recent course of treatment.

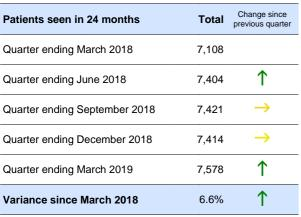


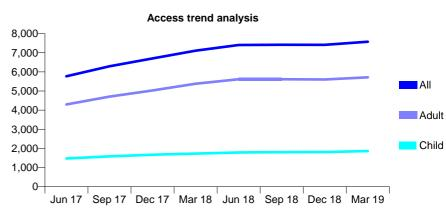
Q54 - Vital Signs At a Glance Contract Report for 100173/0000 - Year end March 2019

Name or company name	Hilltop Dental Spa
Contract type name	GDS Contract
Purpose of contract	General
<u> </u>	
Contract start date	01/07/2016
Contract end date	

18/19 Contracted general activity (UDA)	23,164
Carry forward general activity (UDA)	62
18/19 Contracted orthodontic activity (UOA)	0
Carry forward orthodontic activity (UOA)	0
Baseline contract value	£645,354.43

ACCESS*

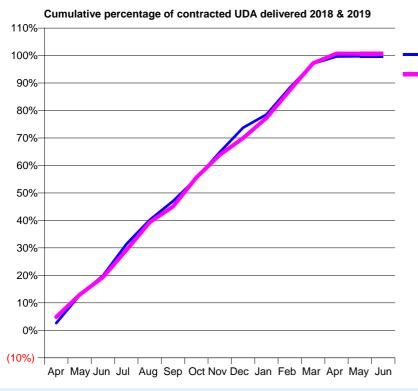




2018

2019

ACTIVITY



	Adjusted Scheduled Acti	vity (UDA)
Month	2018	2019
April	611	1,122
May	2,962	2,997
June	4,609	4,479
July	7,257	6,754
August	9,304	9,107
September	10,893	10,428
October	12,802	12,883
November	15,024	14,795
December	17,077	16,195
January	18,188	17,903
February	20,449	20,237
March	22,486	22,515
April	23,078	23,330
May	23,102	23,319
June	23,102	23,319

	Quantity	Base Number	Contract	AT	Region	England
% of FP17s for the same patient ID Re-attending within 3 months - Children	163	2,649	6.2%	9.8%	11.5%	11.8%
% of FP17s for the same patient ID Re-attending within 3 months - Adults	1,111	8,030	13.8%	14.8%	15.2%	15.7%
% of FP17s for the same patient ID Re-attending between 3 & 9 months - Children	1,589	2,649	60.0%	53.3%	60.2%	58.9%
% of FP17s for the same patient ID Re-attending between 3 & 9 months - Adults	4,567	8,030	56.9%	47.6%	51.8%	50.8%
% of FP17s for Band 1 Urgent Courses	651	10,764	6.0%	8.0%	8.1%	9.1%
% of FP17s Relating to Free Repair or Replacements	77	10,764	0.7%	0.7%	0.8%	0.8%
% of FP17s Relating to Continuations	263	10,764	2.4%	0.8%	0.9%	0.9%
% of Patients satisfied with the dentistry they have received	1	1	N/A	91.9%	92.7%	92.5%
% of Patients satisfied with the time they had to wait for an appointment	1	1	N/A	89.6%	87.4%	87.0%

^{*} This is based on patients treated on this contract for their most recent course of treatment.



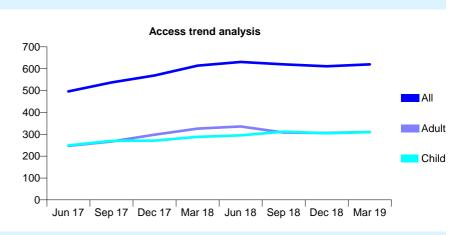
Q54 - Vital Signs At a Glance Contract Report for 100176/0000 - Year end March 2019

Name or company name	Mr S Merali
Contract type name	GDS Contract
Purpose of contract	General
Contract start date	01/07/2016
Contract and date	

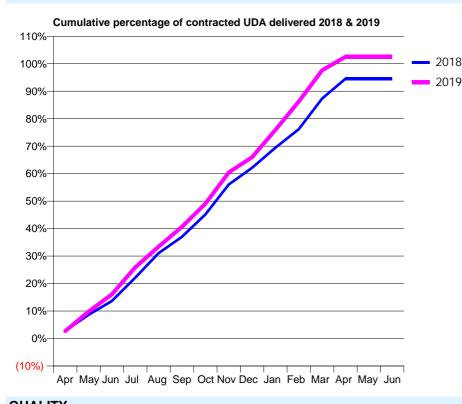
18/19 Contracted general activity (UDA)	2,323
Carry forward general activity (UDA)	0
18/19 Contracted orthodontic activity (UOA)	0
Carry forward orthodontic activity (UOA)	0
Baseline contract value	£54,955.09

ACCESS*

Patients seen in 24 months	Total	Change since previous quarter
Quarter ending March 2018	614	
Quarter ending June 2018	631	1
Quarter ending September 2018	620	<u> </u>
Quarter ending December 2018	611	1
Quarter ending March 2019	620	\rightarrow
Variance since March 2018	1.0%	\rightarrow



ACTIVITY



Adjusted Scheduled Activity (UDA)				
Month	2018	2019		
April	65	63		
May	200	228		
June	318	375		
July	516	603		
August	723	777		
September	861	945		
October	1,049	1,140		
November	1,302	1,404		
December	1,443	1,532		
January	1,613	1,764		
February	1,770	2,003		
March	2,029	2,268		
April	2,197	2,382		
May	2,197	2,382		
June	2,197	2,382		

QUALITY Quantity **Base Number** Contract ΑT Region **England** 9.8% % of FP17s for the same patient ID Re-attending within 3 months - Children 41 492 8.3% 11.5% 11.8% 15.7% % of FP17s for the same patient ID Re-attending within 3 months - Adults 64 383 16.7% 14.8% 15.2% % of FP17s for the same patient ID Re-attending between 3 $\&\,9$ months - Children 492 60.2% 58.9% 271 55.1% 53.3% % of FP17s for the same patient ID Re-attending between 3 & 9 months - Adults 190 383 49.6% 47.6% 51.8% 50.8% % of FP17s for Band 1 Urgent Courses 57 846 6.7% 8.0% 8.1% 9.1% % of FP17s Relating to Free Repair or Replacements 2 0.2% 0.7% 0.8% 846 0.8% % of FP17s Relating to Continuations 2 846 0.2% 0.8% 0.9% 0.9% % of Patients satisfied with the dentistry they have received 0 N/A 91.9% 92.7% 92.5% % of Patients satisfied with the time they had to wait for an appointment 0 N/A 89.6% 87.4% 87.0%

^{*} This is based on patients treated on this contract for their most recent course of treatment.

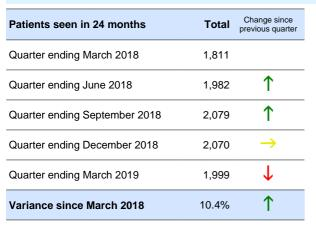


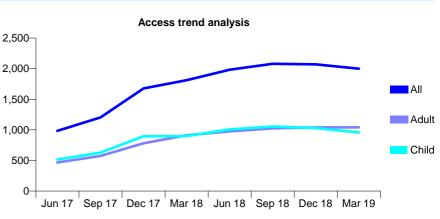
Q54 - Vital Signs At a Glance Contract Report for 100227/0000 - Year end March 2019

Name or company name	Wolverhampton Community Dental Services
Contract type name	PDS Contract
Purpose of contract	General
Contract start date	01/11/2016
Contract end date	31/03/2019

18/19 Contracted general activity (UDA)	4,500
Carry forward general activity (UDA)	0
18/19 Contracted orthodontic activity (UOA)	0
Carry forward orthodontic activity (UOA)	0
Baseline contract value	£0.00

ACCESS*

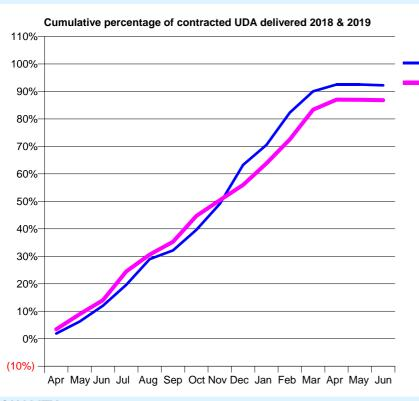




2018

2019

ACTIVITY



	Adjusted Scheduled Activity (UDA)			
Month	2018	2019		
April	85	155		
May	281	402		
June	541	631		
July	884	1,102		
August	1,303	1,379		
September	1,447	1,589		
October	1,782	2,011		
November	2,208	2,267		
December	2,845	2,518		
January	3,173	2,873		
February	3,703	3,264		
March	4,051	3,751		
April	4,162	3,915		
May	4,162	3,913		
June	4,150	3,905		

QUALITY

	Quantity	Base Number	Contract	AT	Region	England
% of FP17s for the same patient ID Re-attending within 3 months - Children	90	1,235	7.3%	9.8%	11.5%	11.8%
% of FP17s for the same patient ID Re-attending within 3 months - Adults	179	1,126	15.9%	14.8%	15.2%	15.7%
% of FP17s for the same patient ID Re-attending between 3 & 9 months - Children	310	1,235	25.1%	53.3%	60.2%	58.9%
% of FP17s for the same patient ID Re-attending between 3 & 9 months - Adults	349	1,126	31.0%	47.6%	51.8%	50.8%
% of FP17s for Band 1 Urgent Courses	270	2,369	11.4%	8.0%	8.1%	9.1%
% of FP17s Relating to Free Repair or Replacements	1	2,369	0.0%	0.7%	0.8%	0.8%
% of FP17s Relating to Continuations	2	2,369	0.1%	0.8%	0.9%	0.9%
% of Patients satisfied with the dentistry they have received	0	0	N/A	91.9%	92.7%	92.5%
% of Patients satisfied with the time they had to wait for an appointment	0	0	N/A	89.6%	87.4%	87.0%

^{*} This is based on patients treated on this contract for their most recent course of treatment.



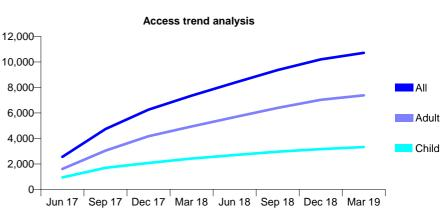
Q54 - Vital Signs At a Glance Contract Report for 100267/0000 - Year end March 2019

Name or company name	Dudley Road Dental Practice
Contract type name	GDS Contract
Purpose of contract	General
Contract start date	01/02/2017
Contract end date	

18/19 Contracted general activity (UDA)	33,459
Carry forward general activity (UDA)	0
18/19 Contracted orthodontic activity (UOA)	0
Carry forward orthodontic activity (UOA)	0
Baseline contract value	£906,322.40

ACCESS*

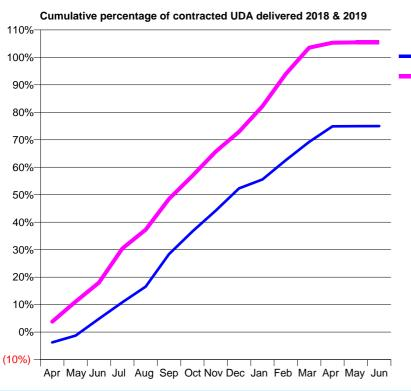




2018

2019

ACTIVITY



	Adjusted Scheduled Act	ivity (UDA)
Month	2018	2019
April	-1,259	1,271
May	-433	3,713
June	1,617	6,029
July	3,630	10,177
August	5,531	12,478
September	9,481	16,218
October	12,241	19,024
November	14,782	21,994
December	17,489	24,405
January	18,563	27,503
February	20,911	31,432
March	23,127	34,634
April	25,022	35,243
May	25,044	35,274
June	25,056	35,275

QUALITY

QO/LLITT						
	Quantity	Base Number	Contract	AT	Region	England
% of FP17s for the same patient ID Re-attending within 3 months - Children	295	4,595	6.4%	9.8%	11.5%	11.8%
% of FP17s for the same patient ID Re-attending within 3 months - Adults	1,032	8,187	12.6%	14.8%	15.2%	15.7%
% of FP17s for the same patient ID Re-attending between 3 & 9 months - Children	2,175	4,595	47.3%	53.3%	60.2%	58.9%
% of FP17s for the same patient ID Re-attending between 3 & 9 months - Adults	2,830	8,187	34.6%	47.6%	51.8%	50.8%
% of FP17s for Band 1 Urgent Courses	865	12,319	7.0%	8.0%	8.1%	9.1%
% of FP17s Relating to Free Repair or Replacements	66	12,319	0.5%	0.7%	0.8%	0.8%
% of FP17s Relating to Continuations	144	12,319	1.2%	0.8%	0.9%	0.9%
% of Patients satisfied with the dentistry they have received	1	2	N/A	91.9%	92.7%	92.5%
% of Patients satisfied with the time they had to wait for an appointment	2	2	N/A	89.6%	87.4%	87.0%

^{*} This is based on patients treated on this contract for their most recent course of treatment.



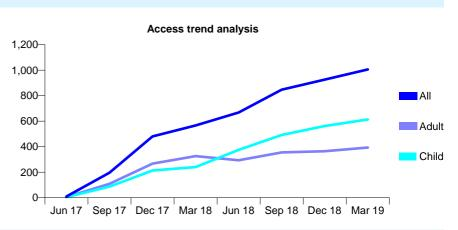
Q54 - Vital Signs At a Glance Contract Report for 100398/0000 - Year end March 2019

Name or company name	Priory Dental Practice (Leamore) Ltd
Contract type name	GDS Contract
Purpose of contract	General
Contract start date	01/06/2017
Contract end date	

18/19 Contracted general activity (UDA)	2,000
Carry forward general activity (UDA)	-22
18/19 Contracted orthodontic activity (UOA)	0
Carry forward orthodontic activity (UOA)	0
Baseline contract value	£46,791.81

ACCESS*

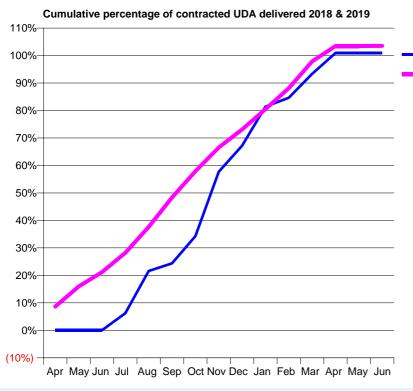
Patients seen in 24 months	Total	Change since previous quarter
Quarter ending March 2018	566	
Quarter ending June 2018	668	1
Quarter ending September 2018	847	1
Quarter ending December 2018	926	1
Quarter ending March 2019	1,006	1
Variance since March 2018	77.7%	1



2018

2019

ACTIVITY



	Adjusted Scheduled	Activity (UDA)
Month	2018	2019
April	0	173
May	0	319
June	0	423
July	105	564
August	363	753
September	410	966
October	577	1,158
November	971	1,331
December	1,130	1,462
January	1,370	1,610
February	1,425	1,763
March	1,571	1,957
April	1,698	2,069
May	1,698	2,069
June	1,698	2,070

	Quantity	Base Number	Contract	AT	Region	England
% of FP17s for the same patient ID Re-attending within 3 months - Children	30	807	3.7%	9.8%	11.5%	11.8%
% of FP17s for the same patient ID Re-attending within 3 months - Adults	28	389	7.2%	14.8%	15.2%	15.7%
% of FP17s for the same patient ID Re-attending between 3 & 9 months - Children	241	807	29.9%	53.3%	60.2%	58.9%
% of FP17s for the same patient ID Re-attending between 3 & 9 months - Adults	53	389	13.6%	47.6%	51.8%	50.8%
% of FP17s for Band 1 Urgent Courses	80	1,203	6.7%	8.0%	8.1%	9.1%
% of FP17s Relating to Free Repair or Replacements	0	1,203	0.0%	0.7%	0.8%	0.8%
% of FP17s Relating to Continuations	4	1,203	0.3%	0.8%	0.9%	0.9%
% of Patients satisfied with the dentistry they have received	0	0	N/A	91.9%	92.7%	92.5%
% of Patients satisfied with the time they had to wait for an appointment	0	0	N/A	89.6%	87.4%	87.0%

^{*} This is based on patients treated on this contract for their most recent course of treatment.



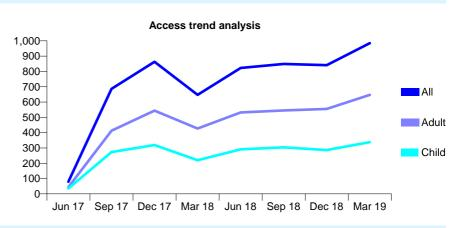
Q54 - Vital Signs At a Glance Contract Report for 100400/0000 - Year end March 2019

Name or company name	Priory Dental Practice
Contract type name	GDS Contract
Purpose of contract	General
Contract start date	01/05/2017
Contract end date	

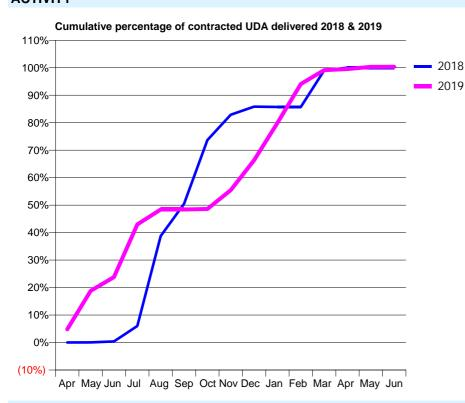
18/19 Contracted general activity (UDA)	3,000
Carry forward general activity (UDA)	0
18/19 Contracted orthodontic activity (UOA)	0
Carry forward orthodontic activity (UOA)	0
Baseline contract value	£71,884.57

ACCESS*

Patients seen in 24 months	Total	Change since previous quarter
Quarter ending March 2018	647	
Quarter ending June 2018	823	1
Quarter ending September 2018	849	1
Quarter ending December 2018	841	\rightarrow
Quarter ending March 2019	985	1
Variance since March 2018	52.2%	1



ACTIVITY



	Adjusted Scheduled Ac	tivity (UDA)
Month	2018	2019
April	0	145
May	1	564
June	11	714
July	164	1,289
August	1,052	1,452
September	1,369	1,452
October	2,000	1,458
November	2,251	1,664
December	2,330	1,990
January	2,327	2,397
February	2,327	2,822
March	2,688	2,974
April	2,716	2,986
May	2,716	3,009
June	2,716	3,010

QUALITY						
	Quantity	Base Number	Contract	AT	Region	England
% of FP17s for the same patient ID Re-attending within 3 months - Children	14	540	2.6%	9.8%	11.5%	11.8%
% of FP17s for the same patient ID Re-attending within 3 months - Adults	38	660	5.8%	14.8%	15.2%	15.7%
% of FP17s for the same patient ID Re-attending between 3 & 9 months - Children	168	540	31.1%	53.3%	60.2%	58.9%
% of FP17s for the same patient ID Re-attending between 3 & 9 months - Adults	129	660	19.5%	47.6%	51.8%	50.8%
% of FP17s for Band 1 Urgent Courses	111	1,199	9.3%	8.0%	8.1%	9.1%
% of FP17s Relating to Free Repair or Replacements	22	1,199	1.8%	0.7%	0.8%	0.8%
% of FP17s Relating to Continuations	0	1,199	0.0%	0.8%	0.9%	0.9%
% of Patients satisfied with the dentistry they have received	0	0	N/A	91.9%	92.7%	92.5%
% of Patients satisfied with the time they had to wait for an appointment	0	0	N/A	89.6%	87.4%	87.0%

^{*} This is based on patients treated on this contract for their most recent course of treatment.



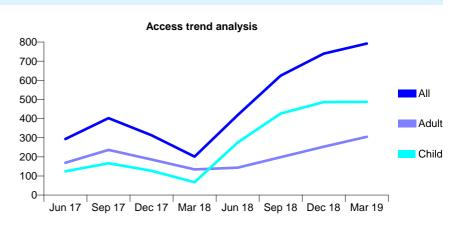
Q54 - Vital Signs At a Glance Contract Report for 100404/0000 - Year end March 2019

Name or company name	New Road Dental Practice	
Contract type name	GDS Contract	
Purpose of contract	General	
Contract start date	01/05/2017	
Contract end date		

18/19 Contracted general activity (UDA)	2,000
Carry forward general activity (UDA)	3
18/19 Contracted orthodontic activity (UOA)	0
Carry forward orthodontic activity (UOA)	0
Baseline contract value	£28,136.79

ACCESS*

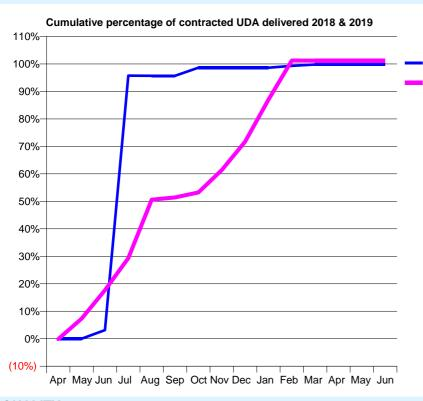
Patients seen in 24 months	Total	Change since previous quarter
Quarter ending March 2018	201	
Quarter ending June 2018	418	<u> </u>
Quarter ending September 2018	624	1
Quarter ending December 2018	739	1
Quarter ending March 2019	792	1
Variance since March 2018	294.0%	1



2018

2019

ACTIVITY



2018	
2010	2019
0	-3
0	146
58	353
1,780	587
1,779	1,012
1,779	1,028
1,834	1,064
1,834	1,228
1,834	1,434
1,834	1,740
1,846	2,024
1,855	2,023
1,855	2,023
1,855	2,023
1,855	2,023
	0 0 58 1,780 1,779 1,779 1,834 1,834 1,834 1,834 1,834 1,846 1,855 1,855

	Quantity	Base Number	Contract	AT	Region	England
% of FP17s for the same patient ID Re-attending within 3 months - Children	11	718	1.5%	9.8%	11.5%	11.8%
% of FP17s for the same patient ID Re-attending within 3 months - Adults	3	303	1.0%	14.8%	15.2%	15.7%
% of FP17s for the same patient ID Re-attending between 3 & 9 months - Children	104	718	14.5%	53.3%	60.2%	58.9%
% of FP17s for the same patient ID Re-attending between 3 & 9 months - Adults	6	303	2.0%	47.6%	51.8%	50.8%
% of FP17s for Band 1 Urgent Courses	47	1,021	4.6%	8.0%	8.1%	9.1%
% of FP17s Relating to Free Repair or Replacements	1	1,021	0.1%	0.7%	0.8%	0.8%
% of FP17s Relating to Continuations	0	1,021	0.0%	0.8%	0.9%	0.9%
% of Patients satisfied with the dentistry they have received	0	0	N/A	91.9%	92.7%	92.5%
% of Patients satisfied with the time they had to wait for an appointment	0	0	N/A	89.6%	87.4%	87.0%

^{*} This is based on patients treated on this contract for their most recent course of treatment.



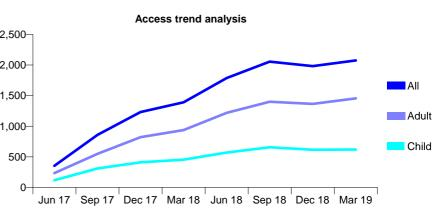
Q54 - Vital Signs At a Glance Contract Report for 100405/0000 - Year end March 2019

Name or company name	OHC Dental Practice Partnership
Contract type name	GDS Contract
Purpose of contract	General
Contract start date	01/04/2017
Contract end date	

18/19 Contracted general activity (UDA)	6,000
Carry forward general activity (UDA)	161
18/19 Contracted orthodontic activity (UOA)	0
Carry forward orthodontic activity (UOA)	0
Baseline contract value	£132,662.51

ACCESS*

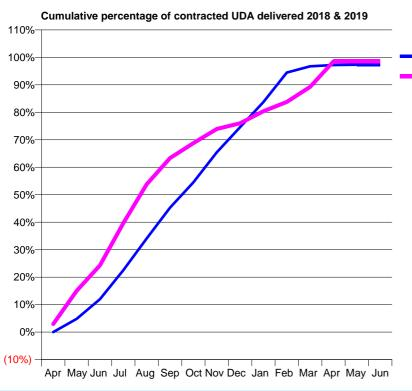




2018

2019

ACTIVITY



	Adjusted Scheduled Activity (UDA)		
Month	2018	2019	
April	0	176	
May	288	900	
June	720	1,458	
July	1,352	2,379	
August	2,045	3,229	
September	2,716	3,800	
October	3,269	4,126	
November	3,926	4,436	
December	4,474	4,559	
January	5,023	4,823	
February	5,668	5,025	
March	5,804	5,355	
April	5,832	5,911	
May	5,839	5,911	
June	5,839	5,911	

407.						
	Quantity	Base Number	Contract	AT	Region	England
% of FP17s for the same patient ID Re-attending within 3 months - Children		629	6.7%	9.8%	11.5%	11.8%
% of FP17s for the same patient ID Re-attending within 3 months - Adults	180	1,306	13.8%	14.8%	15.2%	15.7%
% of FP17s for the same patient ID Re-attending between 3 & 9 months - Children	195	629	31.0%	53.3%	60.2%	58.9%
% of FP17s for the same patient ID Re-attending between 3 & 9 months - Adults	342	1,306	26.2%	47.6%	51.8%	50.8%
% of FP17s for Band 1 Urgent Courses	102	2,113	4.8%	8.0%	8.1%	9.1%
% of FP17s Relating to Free Repair or Replacements	65	2,113	3.1%	0.7%	0.8%	0.8%
% of FP17s Relating to Continuations	41	2,113	1.9%	0.8%	0.9%	0.9%
% of Patients satisfied with the dentistry they have received	0	0	N/A	91.9%	92.7%	92.5%
% of Patients satisfied with the time they had to wait for an appointment	0	0	N/A	89.6%	87.4%	87.0%

^{*} This is based on patients treated on this contract for their most recent course of treatment.



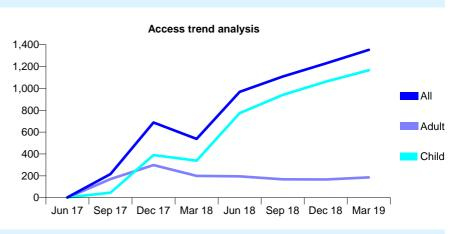
Q54 - Vital Signs At a Glance Contract Report for 100419/0000 - Year end March 2019

Name or company name	MR AA DUGGAL
Contract type name	GDS Contract
Purpose of contract	General
Contract start date	01/05/2017
Contract end date	

18/19 Contracted general activity (UDA)	2,000
Carry forward general activity (UDA)	0
18/19 Contracted orthodontic activity (UOA)	0
Carry forward orthodontic activity (UOA)	0
Baseline contract value	£46,750.67

ACCESS*

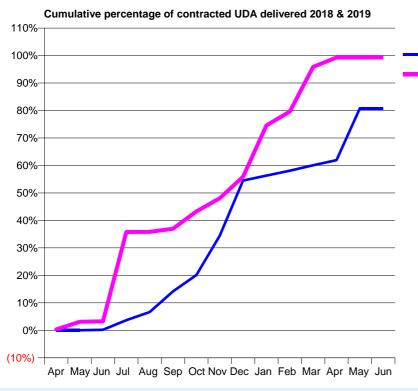
Patients seen in 24 months	Total	Change since previous quarter
Quarter ending March 2018	538	
Quarter ending June 2018	968	1
Quarter ending September 2018	1,108	1
Quarter ending December 2018	1,228	1
Quarter ending March 2019	1,352	1
Variance since March 2018	151.3%	1



2018

2019

ACTIVITY



Adjusted Scheduled Activity (UDA		
Month	2018	2019
April	0	7
May	0	62
June	4	66
July	68	715
August	122	716
September	259	739
October	369	865
November	631	961
December	999	1,118
January	1,032	1,491
February	1,065	1,592
March	1,101	1,917
April	1,135	1,986
May	1,481	1,986
June	1,481	1,986

	Quantity	Base Number	Contract	AT	Region	England
% of FP17s for the same patient ID Re-attending within 3 months - Children	6	1,746	0.3%	9.8%	11.5%	11.8%
% of FP17s for the same patient ID Re-attending within 3 months - Adults	16	304	5.3%	14.8%	15.2%	15.7%
% of FP17s for the same patient ID Re-attending between 3 & 9 months - Children	42	1,746	2.4%	53.3%	60.2%	58.9%
% of FP17s for the same patient ID Re-attending between 3 & 9 months - Adults	34	304	11.2%	47.6%	51.8%	50.8%
% of FP17s for Band 1 Urgent Courses	9	1,747	0.5%	8.0%	8.1%	9.1%
% of FP17s Relating to Free Repair or Replacements	0	1,747	0.0%	0.7%	0.8%	0.8%
% of FP17s Relating to Continuations	0	1,747	0.0%	0.8%	0.9%	0.9%
% of Patients satisfied with the dentistry they have received	0	0	N/A	91.9%	92.7%	92.5%
% of Patients satisfied with the time they had to wait for an appointment	0	0	N/A	89.6%	87.4%	87.0%

^{*} This is based on patients treated on this contract for their most recent course of treatment.

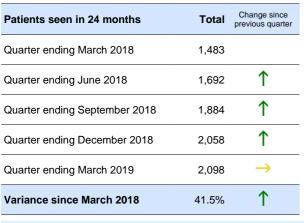


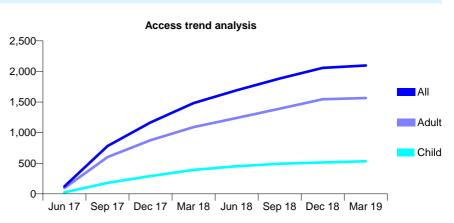
Q54 - Vital Signs At a Glance Contract Report for 100459/0000 - Year end March 2019

Name or company name	Richmond House Dental Practice
Contract type name	GDS Contract
Purpose of contract	General and Orthodontic
Contract start date	01/06/2017
Contract end date	

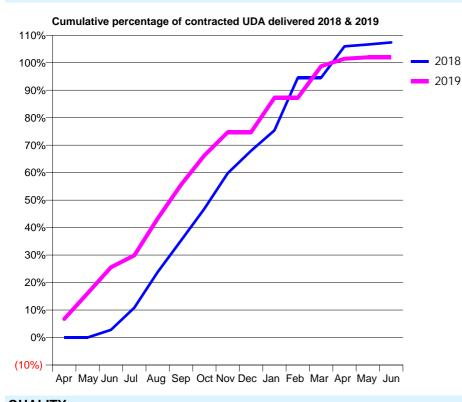
18/19 Contracted general activity (UDA)	8,918
Carry forward general activity (UDA)	-112
18/19 Contracted orthodontic activity (UOA)	90
Carry forward orthodontic activity (UOA)	-1
Baseline contract value	£270,006.18

ACCESS*





ACTIVITY



	Adjusted Scheduled Activity (UDA		
Month	2018	2019	
April	0	604	
May	0	1,439	
June	206	2,280	
July	802	2,664	
August	1,763	3,864	
September	2,610	4,957	
October	3,466	5,910	
November	4,422	6,663	
December	5,025	6,663	
January	5,575	7,779	
February	6,994	7,779	
March	6,994	8,805	
April	7,838	9,048	
May	7,886	9,095	
June	7,943	9,095	

QUALITY						
	Quantity	Base Number	Contract	AT	Region	England
% of FP17s for the same patient ID Re-attending within 3 months - Children	115	1,239	9.3%	9.8%	11.5%	11.8%
% of FP17s for the same patient ID Re-attending within 3 months - Adults	273	2,400	11.4%	14.8%	15.2%	15.7%
% of FP17s for the same patient ID Re-attending between 3 & 9 months - Children	788	1,239	63.6%	53.3%	60.2%	58.9%
% of FP17s for the same patient ID Re-attending between 3 & 9 months - Adults	1,360	2,400	56.7%	47.6%	51.8%	50.8%
% of FP17s for Band 1 Urgent Courses	394	3,416	11.5%	8.0%	8.1%	9.1%
% of FP17s Relating to Free Repair or Replacements	25	3,416	0.7%	0.7%	0.8%	0.8%
% of FP17s Relating to Continuations	9	3,416	0.3%	0.8%	0.9%	0.9%
% of Patients satisfied with the dentistry they have received	2	2	N/A	91.9%	92.7%	92.5%
% of Patients satisfied with the time they had to wait for an appointment	2	2	N/A	89.6%	87.4%	87.0%

^{*} This is based on patients treated on this contract for their most recent course of treatment.



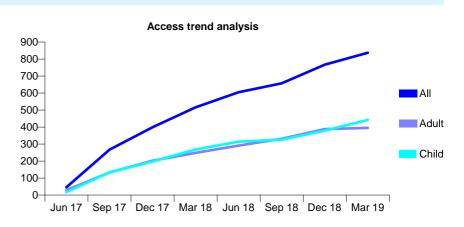
Q54 - Vital Signs At a Glance Contract Report for 100463/0000 - Year end March 2019

Name or company name	MR SB MAHALEKAM	
Contract type name	GDS Contract	
Purpose of contract	General	
Contract start date	01/05/2017	
Contract end date		

18/19 Contracted general activity (UDA)	2,000
Carry forward general activity (UDA)	-15
18/19 Contracted orthodontic activity (UOA)	0
Carry forward orthodontic activity (UOA)	0
Baseline contract value	£26,491.36

ACCESS*

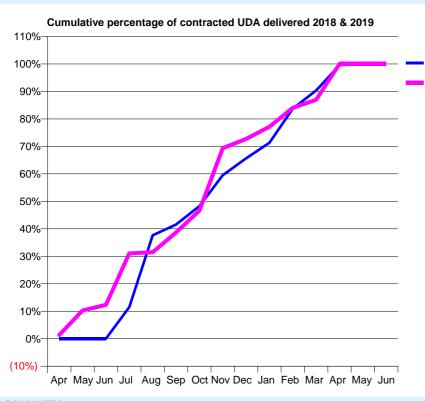
Patients seen in 24 months	Total	Change since previous quarter
Quarter ending March 2018	516	
Quarter ending June 2018	605	1
Quarter ending September 2018	657	1
Quarter ending December 2018	767	1
Quarter ending March 2019	837	1
Variance since March 2018	62.2%	↑



2018

2019

ACTIVITY



	Adjusted Scheduled Activity (UDA)		
Month	2018	2019	
April	0	27	
May	0	206	
June	0	247	
July	211	621	
August	689	629	
September	760	773	
October	882	932	
November	1,089	1,387	
December	1,200	1,454	
January	1,304	1,543	
February	1,532	1,680	
March	1,652	1,739	
April	1,821	2,000	
May	1,833	2,000	
June	1,833	2,000	

	Quantity	Base Number	Contract	AT	Region	England
% of FP17s for the same patient ID Re-attending within 3 months - Children	11	470	2.3%	9.8%	11.5%	11.8%
% of FP17s for the same patient ID Re-attending within 3 months - Adults	10	399	2.5%	14.8%	15.2%	15.7%
% of FP17s for the same patient ID Re-attending between 3 & 9 months - Children	48	470	10.2%	53.3%	60.2%	58.9%
% of FP17s for the same patient ID Re-attending between 3 & 9 months - Adults	20	399	5.0%	47.6%	51.8%	50.8%
% of FP17s for Band 1 Urgent Courses	69	884	7.8%	8.0%	8.1%	9.1%
% of FP17s Relating to Free Repair or Replacements	1	884	0.1%	0.7%	0.8%	0.8%
% of FP17s Relating to Continuations	0	884	0.0%	0.8%	0.9%	0.9%
% of Patients satisfied with the dentistry they have received	0	0	N/A	91.9%	92.7%	92.5%
% of Patients satisfied with the time they had to wait for an appointment	0	0	N/A	89.6%	87.4%	87.0%

^{*} This is based on patients treated on this contract for their most recent course of treatment.



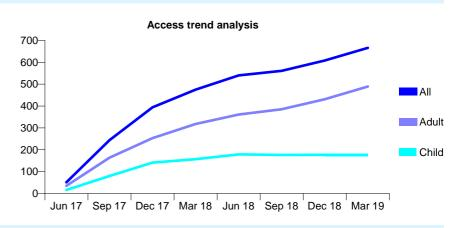
Q54 - Vital Signs At a Glance Contract Report for 100465/0000 - Year end March 2019

Name or company name	MR KS GILL
Contract type name	GDS Contract
Purpose of contract	General
Contract start date	01/05/2017
Contract end date	

18/19 Contracted general activity (UDA)	2,000
Carry forward general activity (UDA)	27
18/19 Contracted orthodontic activity (UOA)	0
Carry forward orthodontic activity (UOA)	0
Baseline contract value	£44,796.73

ACCESS*

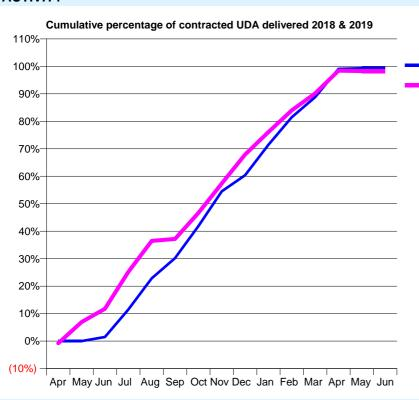
Patients seen in 24 months	Total	Change since previous quarter
Quarter ending March 2018	475	
Quarter ending June 2018	540	1
Quarter ending September 2018	561	1
Quarter ending December 2018	608	1
Quarter ending March 2019	666	1
Variance since March 2018	40.2%	1



2018

2019

ACTIVITY



Adjusted Scheduled Activity (UDA)		
Month	2018	2019
April	0	-16
May	0	139
June	28	235
July	210	504
August	419	730
September	554	744
October	767	932
November	999	1,147
December	1,106	1,358
January	1,310	1,522
February	1,494	1,680
March	1,627	1,803
April	1,816	1,968
May	1,820	1,965
June	1,820	1,965

QUALITY

40.1E.1						
	Quantity	Base Number	Contract	AT	Region	England
% of FP17s for the same patient ID Re-attending within 3 months - Children	3	282	1.1%	9.8%	11.5%	11.8%
% of FP17s for the same patient ID Re-attending within 3 months - Adults	29	591	4.9%	14.8%	15.2%	15.7%
% of FP17s for the same patient ID Re-attending between 3 & 9 months - Children	104	282	36.9%	53.3%	60.2%	58.9%
% of FP17s for the same patient ID Re-attending between 3 & 9 months - Adults	131	591	22.2%	47.6%	51.8%	50.8%
% of FP17s for Band 1 Urgent Courses	26	866	3.0%	8.0%	8.1%	9.1%
% of FP17s Relating to Free Repair or Replacements	7	866	0.8%	0.7%	0.8%	0.8%
% of FP17s Relating to Continuations	1	866	0.1%	0.8%	0.9%	0.9%
% of Patients satisfied with the dentistry they have received	0	0	N/A	91.9%	92.7%	92.5%
% of Patients satisfied with the time they had to wait for an appointment	0	0	N/A	89.6%	87.4%	87.0%

^{*} This is based on patients treated on this contract for their most recent course of treatment.



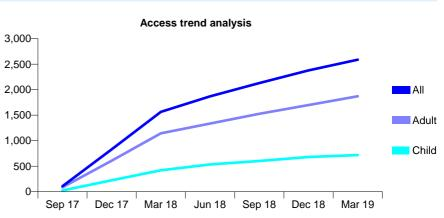
Q54 - Vital Signs At a Glance Contract Report for 100517/0000 - Year end March 2019

Name or company name	BST Partnership
Contract type name	PDS Plus Contract
Purpose of contract	General
Contract start date	01/09/2017
Contract end date	31/03/2019

18/19 Contracted general activity (UDA)	7,000
Carry forward general activity (UDA)	-4
18/19 Contracted orthodontic activity (UOA)	0
Carry forward orthodontic activity (UOA)	0
Baseline contract value	£90,749.40

ACCESS*

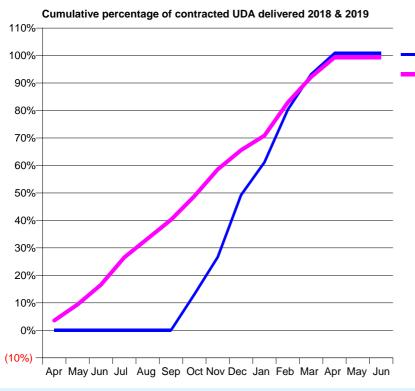




2018

2019

ACTIVITY



Adjusted Schedule	d Activity (UDA)
2018	2019
0	251
0	660
0	1,162
0	1,859
0	2,337
0	2,815
522	3,417
1,062	4,102
1,963	4,591
2,437	4,962
3,201	5,805
3,714	6,452
4,020	6,949
4,020	6,949
4,020	6,949
	2018 0 0 0 0 0 0 0 0 522 1,062 1,963 2,437 3,201 3,714 4,020 4,020

	Quantity	Base Number	Contract	AT	Region	England
% of FP17s for the same patient ID Re-attending within 3 months - Children	35	908	3.9%	9.8%	11.5%	11.8%
% of FP17s for the same patient ID Re-attending within 3 months - Adults	329	2,458	13.4%	14.8%	15.2%	15.7%
% of FP17s for the same patient ID Re-attending between 3 & 9 months - Children	403	908	44.4%	53.3%	60.2%	58.9%
% of FP17s for the same patient ID Re-attending between 3 & 9 months - Adults	1,087	2,458	44.2%	47.6%	51.8%	50.8%
% of FP17s for Band 1 Urgent Courses	285	3,435	8.3%	8.0%	8.1%	9.1%
% of FP17s Relating to Free Repair or Replacements	27	3,435	0.8%	0.7%	0.8%	0.8%
% of FP17s Relating to Continuations	70	3,435	2.0%	0.8%	0.9%	0.9%
% of Patients satisfied with the dentistry they have received	0	0	N/A	91.9%	92.7%	92.5%
% of Patients satisfied with the time they had to wait for an appointment	0	0	N/A	89.6%	87.4%	87.0%

^{*} This is based on patients treated on this contract for their most recent course of treatment.



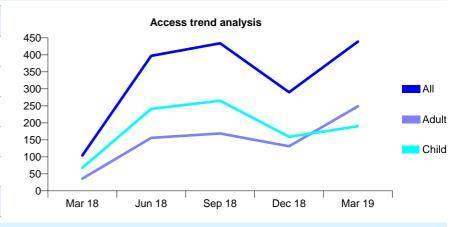
Q54 - Vital Signs At a Glance Contract Report for 100600/0000 - Year end March 2019

Name or company name	New Light DA Limited
Contract type name	GDS Contract
Purpose of contract	General
Contract start date	17/05/2017
Contract and date	

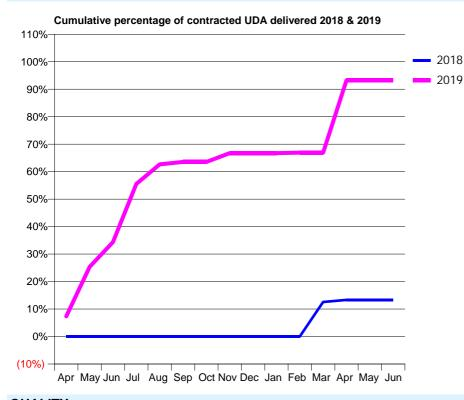
18/19 Contracted general activity (UDA)	2,000
Carry forward general activity (UDA)	0
18/19 Contracted orthodontic activity (UOA)	0
Carry forward orthodontic activity (UOA)	0
Baseline contract value	£45,249.23

ACCESS*

Patients seen in 24 months	Total	Change since previous quarter
Quarter ending March 2018	104	
Quarter ending June 2018	397	1
Quarter ending September 2018	434	1
Quarter ending December 2018	290	1
Quarter ending March 2019	439	1
Variance since March 2018	322.1%	1



ACTIVITY



	Adjusted Schedul	ed Activity (UDA)
Month	2018	2019
April	0	147
May	0	507
June	0	687
July	0	1,110
August	0	1,253
September	0	1,270
October	0	1,270
November	0	1,334
December	0	1,334
January	0	1,334
February	0	1,338
March	220	1,338
April	233	1,864
May	233	1,864
June	233	1,864

QUALITY						
	Quantity	Base Number	Contract	AT	Region	England
% of FP17s for the same patient ID Re-attending within 3 months - Children	5	261	1.9%	9.8%	11.5%	11.8%
% of FP17s for the same patient ID Re-attending within 3 months - Adults	10	194	5.2%	14.8%	15.2%	15.7%
% of FP17s for the same patient ID Re-attending between 3 & 9 months - Children		261	1.9%	53.3%	60.2%	58.9%
% of FP17s for the same patient ID Re-attending between 3 & 9 months - Adults		194	4.1%	47.6%	51.8%	50.8%
% of FP17s for Band 1 Urgent Courses		679	1.6%	8.0%	8.1%	9.1%
% of FP17s Relating to Free Repair or Replacements		679	0.0%	0.7%	0.8%	0.8%
% of FP17s Relating to Continuations	5	679	0.7%	0.8%	0.9%	0.9%
% of Patients satisfied with the dentistry they have received	0	0	N/A	91.9%	92.7%	92.5%
% of Patients satisfied with the time they had to wait for an appointment	0	0	N/A	89.6%	87.4%	87.0%

^{*} This is based on patients treated on this contract for their most recent course of treatment.



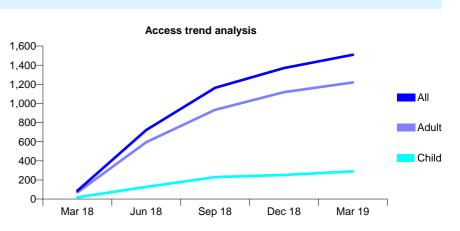
Q54 - Vital Signs At a Glance Contract Report for 100622/0000 - Year end March 2019

Name or company name	MR SL REES
Contract type name	GDS Contract
Purpose of contract	General and Orthodontic
Contract start date	01/12/2017
Contract end date	

18/19 Contracted general activity (UDA)	6,811
Carry forward general activity (UDA)	-136
18/19 Contracted orthodontic activity (UOA)	450
Carry forward orthodontic activity (UOA)	-9
Baseline contract value	£255,168.19

ACCESS*

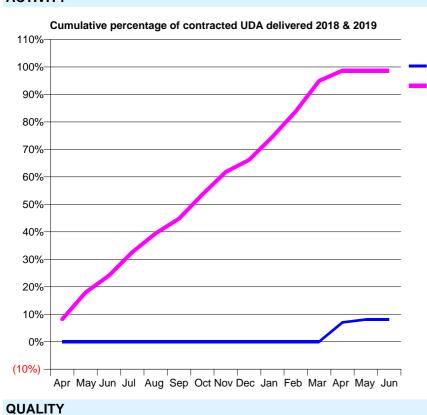
Patients seen in 24 months	Total	Change since previous quarter
Quarter ending March 2018	87	
Quarter ending June 2018	721	1
Quarter ending September 2018	1,163	1
Quarter ending December 2018	1,370	1
Quarter ending March 2019	1,509	1
Variance since March 2018	1634.5%	1



2018

2019

ACTIVITY



	Adjusted Scheduled Activity (UDA)		
Month	2018	2019	
April	0	558	
May	0	1,223	
June	0	1,639	
July	0	2,221	
August	0	2,686	
September	0	3,051	
October	0	3,649	
November	0	4,207	
December	0	4,505	
January	0	5,078	
February	0	5,712	
March	0	6,466	
April	160	6,722	
May	184	6,722	
June	184	6,722	
	•		

	Quantity	Base Number	Contract	AT	Region	England
% of FP17s for the same patient ID Re-attending within 3 months - Children	37	586	6.3%	9.8%	11.5%	11.8%
% of FP17s for the same patient ID Re-attending within 3 months - Adults	280	2,217	12.6%	14.8%	15.2%	15.7%
% of FP17s for the same patient ID Re-attending between 3 & 9 months - Children	155	586	26.5%	53.3%	60.2%	58.9%
% of FP17s for the same patient ID Re-attending between 3 & 9 months - Adults	679	2,217	30.6%	47.6%	51.8%	50.8%
% of FP17s for Band 1 Urgent Courses	50	2,730	1.8%	8.0%	8.1%	9.1%
% of FP17s Relating to Free Repair or Replacements	33	2,730	1.2%	0.7%	0.8%	0.8%
% of FP17s Relating to Continuations	54	2,730	2.0%	0.8%	0.9%	0.9%
% of Patients satisfied with the dentistry they have received	0	0	N/A	91.9%	92.7%	92.5%
% of Patients satisfied with the time they had to wait for an appointment	0	0	N/A	89.6%	87.4%	87.0%

^{*} This is based on patients treated on this contract for their most recent course of treatment.



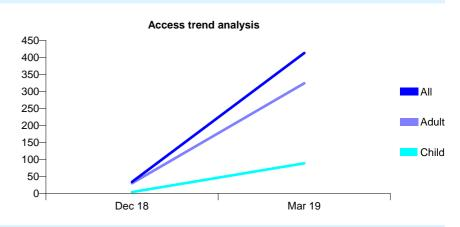
Q54 - Vital Signs At a Glance Contract Report for 100878/0000 - Year end March 2019

Name or company name	MR V SUDRA
Contract type name	GDS Contract
Purpose of contract	General
Contract start date	01/10/2018
Contract end date	

18/19 Contracted general activity (UDA)	1,000
Carry forward general activity (UDA)	0
18/19 Contracted orthodontic activity (UOA)	0
Carry forward orthodontic activity (UOA)	0
Baseline contract value	£32,057.37

ACCESS*

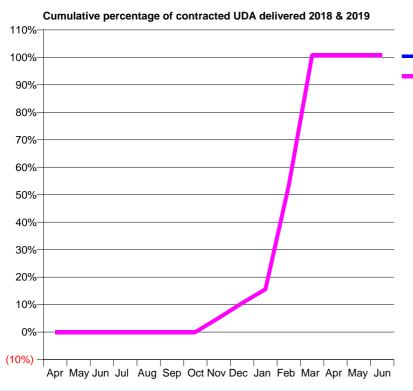
Patients seen in 24 months	Total	Change since previous quarter
Quarter ending March 2018	0	
Quarter ending June 2018	0	
Quarter ending September 2018	0	
Quarter ending December 2018	34	1
Quarter ending March 2019	413	1
Variance since March 2018	N/A	



2018

2019

ACTIVITY



	Adjusted Scheduled Activity (UDA)		
Month	2018	2019	
April	0	0	
May	0	0	
June	0	0	
July	0	0	
August	0	0	
September	0	0	
October	0	0	
November	0	52	
December	0	106	
January	0	156	
February	0	534	
March	0	1,007	
April	0	1,007	
May	0	1,007	
June	0	1,007	

QUALITY

QO/LETT						
	Quantity	Base Number	Contract	AT	Region	England
% of FP17s for the same patient ID Re-attending within 3 months - Children	2	94	2.1%	9.8%	11.5%	11.8%
% of FP17s for the same patient ID Re-attending within 3 months - Adults	9	358	2.5%	14.8%	15.2%	15.7%
% of FP17s for the same patient ID Re-attending between 3 & 9 months - Children	0	94	0.0%	53.3%	60.2%	58.9%
% of FP17s for the same patient ID Re-attending between 3 & 9 months - Adults	2	358	0.6%	47.6%	51.8%	50.8%
% of FP17s for Band 1 Urgent Courses	27	452	6.0%	8.0%	8.1%	9.1%
% of FP17s Relating to Free Repair or Replacements	0	452	0.0%	0.7%	0.8%	0.8%
% of FP17s Relating to Continuations	0	452	0.0%	0.8%	0.9%	0.9%
% of Patients satisfied with the dentistry they have received	0	0	N/A	91.9%	92.7%	92.5%
% of Patients satisfied with the time they had to wait for an appointment	0	0	N/A	89.6%	87.4%	87.0%

^{*} This is based on patients treated on this contract for their most recent course of treatment.



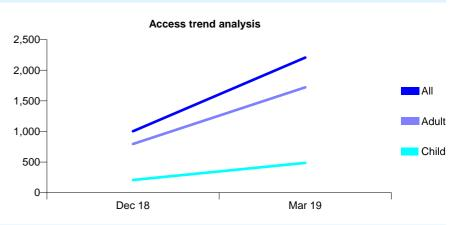
Q54 - Vital Signs At a Glance Contract Report for 100895/0000 - Year end March 2019

Name or company name	MR RS KUDHAIL
Contract type name	GDS Contract
Purpose of contract	General
Contract start date	01/10/2018
Contract end date	

18/19 Contracted general activity (UDA)	6,474
Carry forward general activity (UDA)	0
18/19 Contracted orthodontic activity (UOA)	0
Carry forward orthodontic activity (UOA)	0
Baseline contract value	£192,893.15

ACCESS*

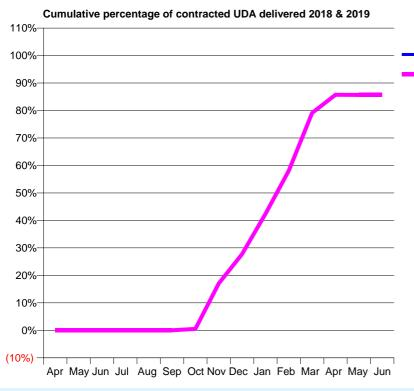
Patients seen in 24 months	Total	Change since previous quarter
Quarter ending March 2018	0	
Quarter ending June 2018	0	
Quarter ending September 2018	0	
Quarter ending December 2018	1,003	1
Quarter ending March 2019	2,207	1
Variance since March 2018	N/A	



2018

2019

ACTIVITY



	Adjusted Scheduled Ac	tivity (UDA)
Month	2018	2019
April	0	0
May	0	0
June	0	0
July	0	0
August	0	0
September	0	0
October	0	34
November	0	1,104
December	0	1,796
January	0	2,742
February	0	3,763
March	0	5,123
April	0	5,550
May	0	5,545
June	0	5,545
	The state of the s	

	Quantity	Base Number	Contract	AT	Region	England
% of FP17s for the same patient ID Re-attending within 3 months - Children	15	516	2.9%	9.8%	11.5%	11.8%
% of FP17s for the same patient ID Re-attending within 3 months - Adults	180	1,951	9.2%	14.8%	15.2%	15.7%
% of FP17s for the same patient ID Re-attending between 3 & 9 months - Children	7	516	1.4%	53.3%	60.2%	58.9%
% of FP17s for the same patient ID Re-attending between 3 & 9 months - Adults	66	1,951	3.4%	47.6%	51.8%	50.8%
% of FP17s for Band 1 Urgent Courses	164	2,415	6.8%	8.0%	8.1%	9.1%
% of FP17s Relating to Free Repair or Replacements	27	2,415	1.1%	0.7%	0.8%	0.8%
% of FP17s Relating to Continuations	13	2,415	0.5%	0.8%	0.9%	0.9%
% of Patients satisfied with the dentistry they have received	1	1	N/A	91.9%	92.7%	92.5%
% of Patients satisfied with the time they had to wait for an appointment	1	1	N/A	89.6%	87.4%	87.0%

^{*} This is based on patients treated on this contract for their most recent course of treatment.

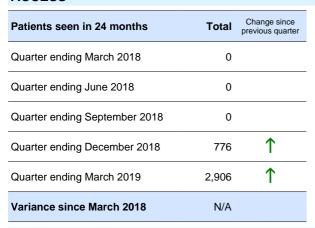


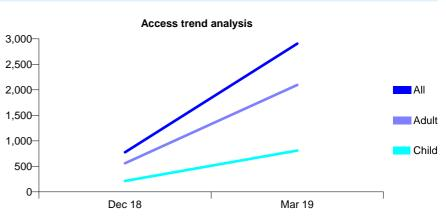
Q54 - Vital Signs At a Glance Contract Report for 100898/0000 - Year end March 2019

Name or company name	MR KS AULAK
Contract type name	GDS Contract
Purpose of contract	General
Contract start date	01/11/2018
Contract and date	

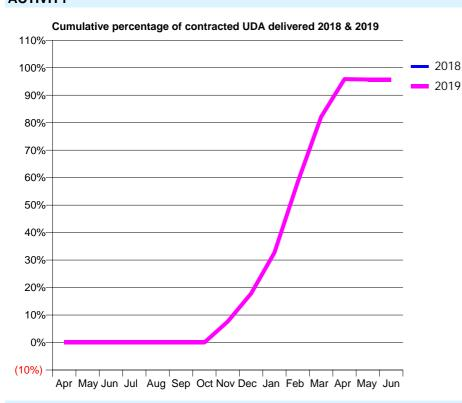
18/19 Contracted general activity (UDA)	9,167
Carry forward general activity (UDA)	0
18/19 Contracted orthodontic activity (UOA)	0
Carry forward orthodontic activity (UOA)	0
Baseline contract value	£232,991.25

ACCESS*





ACTIVITY



Adjusted Scheduled	d Activity (UDA)
2018	2019
0	0
0	0
0	0
0	0
0	0
0	0
0	0
0	701
0	1,631
0	2,999
0	5,360
0	7,527
0	8,786
0	8,773
0	8,773
	2018 0 0 0 0 0 0 0 0 0 0 0 0 0 0 0 0 0 0

QUALITY						
	Quantity	Base Number	Contract	AT	Region	England
% of FP17s for the same patient ID Re-attending within 3 months - Children	27	833	3.2%	9.8%	11.5%	11.8%
% of FP17s for the same patient ID Re-attending within 3 months - Adults	213	2,299	9.3%	14.8%	15.2%	15.7%
% of FP17s for the same patient ID Re-attending between 3 & 9 months - Children	7	833	0.8%	53.3%	60.2%	58.9%
% of FP17s for the same patient ID Re-attending between 3 & 9 months - Adults	32	2,299	1.4%	47.6%	51.8%	50.8%
% of FP17s for Band 1 Urgent Courses	602	3,546	17.0%	8.0%	8.1%	9.1%
% of FP17s Relating to Free Repair or Replacements	16	3,546	0.5%	0.7%	0.8%	0.8%
% of FP17s Relating to Continuations	45	3,546	1.3%	0.8%	0.9%	0.9%
% of Patients satisfied with the dentistry they have received	0	0	N/A	91.9%	92.7%	92.5%
% of Patients satisfied with the time they had to wait for an appointment	0	0	N/A	89.6%	87.4%	87.0%

^{*} This is based on patients treated on this contract for their most recent course of treatment.



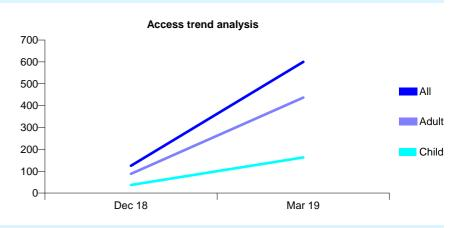
Q54 - Vital Signs At a Glance Contract Report for 100916/0000 - Year end March 2019

Name or company name	The Fold & Fairfield Dental Surgery's partne
Contract type name	GDS Contract
Purpose of contract	General
Contract start date	01/12/2018
Contract end date	

18/19 Contracted general activity (UDA)	2,795
Carry forward general activity (UDA)	0
18/19 Contracted orthodontic activity (UOA)	0
Carry forward orthodontic activity (UOA)	0
Baseline contract value	£84,830.62

ACCESS*

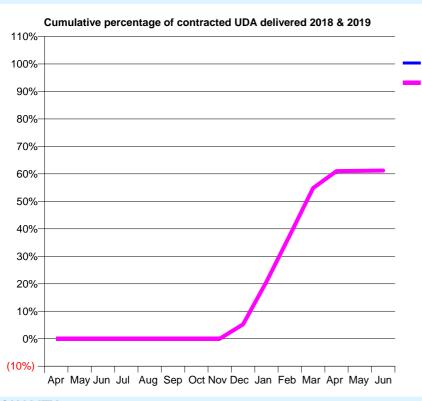
Patients seen in 24 months	Total	Change since previous quarter
Quarter ending March 2018	0	
Quarter ending June 2018	0	
Quarter ending September 2018	0	
Quarter ending December 2018	125	1
Quarter ending March 2019	600	1
Variance since March 2018	N/A	



2018

2019

ACTIVITY



	Adjusted Scheduled Act	ivity (UDA)
Month	2018	2019
April	0	0
May	0	0
June	0	0
July	0	0
August	0	0
September	0	0
October	0	0
November	0	0
December	0	146
January	0	580
February	0	1,052
March	0	1,533
April	0	1,705
May	0	1,708
June	0	1,711

QUALITY

	Quantity	Base Number	Contract	AT	Region	England
% of FP17s for the same patient ID Re-attending within 3 months - Children	9	165	5.5%	9.8%	11.5%	11.8%
% of FP17s for the same patient ID Re-attending within 3 months - Adults	30	450	6.7%	14.8%	15.2%	15.7%
% of FP17s for the same patient ID Re-attending between 3 & 9 months - Children	0	165	0.0%	53.3%	60.2%	58.9%
% of FP17s for the same patient ID Re-attending between 3 & 9 months - Adults	7	450	1.6%	47.6%	51.8%	50.8%
% of FP17s for Band 1 Urgent Courses	34	681	5.0%	8.0%	8.1%	9.1%
% of FP17s Relating to Free Repair or Replacements	3	681	0.4%	0.7%	0.8%	0.8%
% of FP17s Relating to Continuations	1	681	0.1%	0.8%	0.9%	0.9%
% of Patients satisfied with the dentistry they have received	0	0	N/A	91.9%	92.7%	92.5%
% of Patients satisfied with the time they had to wait for an appointment	0	0	N/A	89.6%	87.4%	87.0%

^{*} This is based on patients treated on this contract for their most recent course of treatment.

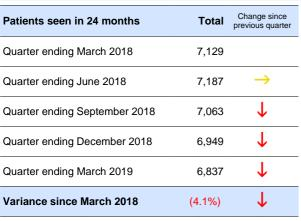


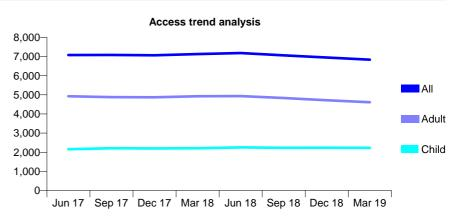
Q54 - Vital Signs At a Glance Contract Report for 101281/0126 - Year end March 2019

Name or company name	OASIS DENTAL CARE LTD
Contract type name	GDS Contract
Purpose of contract	General
Contract start date	01/04/2006
Contract end date	

18/19 Contracted general activity (UDA)	21,700
Carry forward general activity (UDA)	0
18/19 Contracted orthodontic activity (UOA)	0
Carry forward orthodontic activity (UOA)	0
Baseline contract value	£482,717.18

ACCESS*

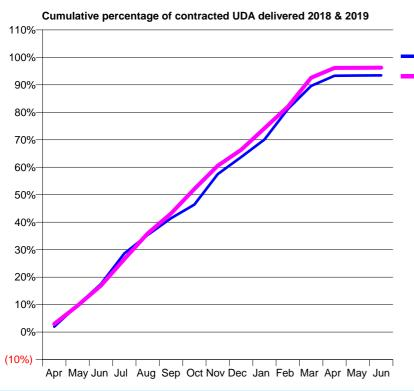




2018

2019

ACTIVITY



	Adjusted Scheduled Activ	vity (UDA)
Month	2018	2019
April	434	651
May	2,127	2,091
June	3,800	3,672
July	6,210	5,764
August	7,676	7,794
September	8,994	9,371
October	10,071	11,306
November	12,479	13,143
December	13,821	14,392
January	15,204	16,095
February	17,604	17,795
March	19,441	20,088
April	20,243	20,868
May	20,261	20,873
June	20,276	20,885

46.1						
	Quantity	Base Number	Contract	AT	Region	England
% of FP17s for the same patient ID Re-attending within 3 months - Children	202	2,591	7.8%	9.8%	11.5%	11.8%
% of FP17s for the same patient ID Re-attending within 3 months - Adults	1,164	5,495	21.2%	14.8%	15.2%	15.7%
% of FP17s for the same patient ID Re-attending between 3 & 9 months - Children	1,158	2,591	44.7%	53.3%	60.2%	58.9%
% of FP17s for the same patient ID Re-attending between 3 & 9 months - Adults	2,064	5,495	37.6%	47.6%	51.8%	50.8%
% of FP17s for Band 1 Urgent Courses	899	8,083	11.1%	8.0%	8.1%	9.1%
% of FP17s Relating to Free Repair or Replacements	76	8,083	0.9%	0.7%	0.8%	0.8%
% of FP17s Relating to Continuations	207	8,083	2.6%	0.8%	0.9%	0.9%
% of Patients satisfied with the dentistry they have received	0	0	N/A	91.9%	92.7%	92.5%
% of Patients satisfied with the time they had to wait for an appointment	0	0	N/A	89.6%	87.4%	87.0%

^{*} This is based on patients treated on this contract for their most recent course of treatment.

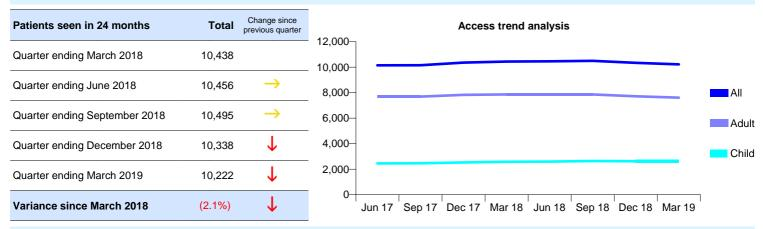


Q54 - Vital Signs At a Glance Contract Report for 101281/0176 - Year end March 2019

Name or company name	OASIS DENTAL CARE LTD
Contract type name	GDS Contract
Purpose of contract	General
Contract start date	27/12/2007
Contract end date	

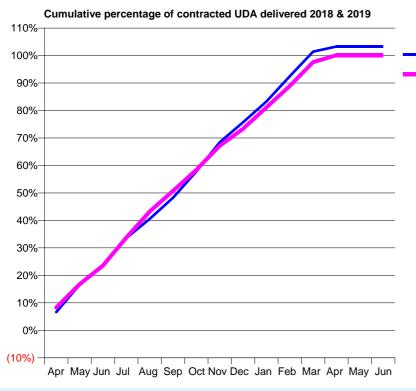
18/19 Contracted general activity (UDA)	29,000
Carry forward general activity (UDA)	-580
18/19 Contracted orthodontic activity (UOA)	0
Carry forward orthodontic activity (UOA)	0
Baseline contract value	£619,231.20

ACCESS*



2019

ACTIVITY



	Adjusted Scheduled Acti	vity (UDA)
Month	2018	2019
April	1,924	2,412
May	4,807	4,871
June	6,755	6,838
July	9,735	9,788
August	11,766	12,539
September	13,989	14,721
October	16,768	16,952
November	19,850	19,471
December	21,954	21,271
January	24,147	23,525
February	26,814	25,796
March	29,412	28,304
April	29,952	29,038
May	29,950	29,041
June	29,950	29,041

	Quantity	Base Number	Contract	AT	Region	England
% of FP17s for the same patient ID Re-attending within 3 months - Children	214	3,568	6.0%	9.8%	11.5%	11.8%
% of FP17s for the same patient ID Re-attending within 3 months - Adults	1,308	9,753	13.4%	14.8%	15.2%	15.7%
% of FP17s for the same patient ID Re-attending between 3 & 9 months - Children	2,075	3,568	58.2%	53.3%	60.2%	58.9%
% of FP17s for the same patient ID Re-attending between 3 & 9 months - Adults	5,232	9,753	53.6%	47.6%	51.8%	50.8%
% of FP17s for Band 1 Urgent Courses	1,277	13,390	9.5%	8.0%	8.1%	9.1%
% of FP17s Relating to Free Repair or Replacements	134	13,390	1.0%	0.7%	0.8%	0.8%
% of FP17s Relating to Continuations	90	13,390	0.7%	0.8%	0.9%	0.9%
% of Patients satisfied with the dentistry they have received	6	6	N/A	91.9%	92.7%	92.5%
% of Patients satisfied with the time they had to wait for an appointment	6	6	N/A	89.6%	87.4%	87.0%

^{*} This is based on patients treated on this contract for their most recent course of treatment.

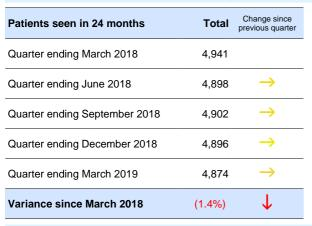


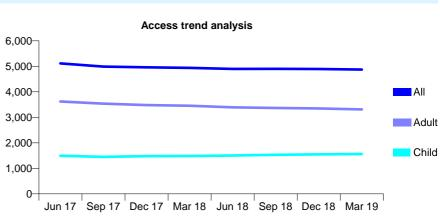
Q54 - Vital Signs At a Glance Contract Report for 101281/0228 - Year end March 2019

Name or company name	OASIS DENTAL CARE LTD
Contract type name	PDS Plus Contract
Purpose of contract	General
Contract start date	24/10/2010
Contract end date	31/10/2020

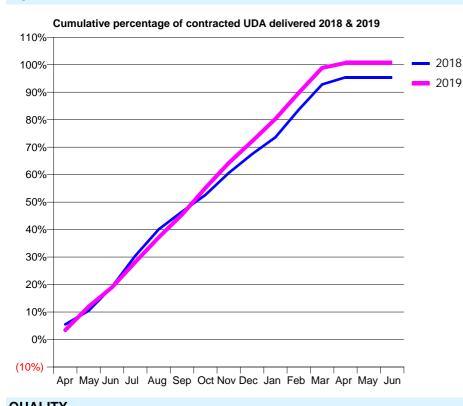
18/19 Contracted general activity (UDA)	14,250
Carry forward general activity (UDA)	0
18/19 Contracted orthodontic activity (UOA)	0
Carry forward orthodontic activity (UOA)	0
Baseline contract value	£225,633.66

ACCESS*





ACTIVITY



	Adjusted Scheduled Acti	vity (UDA)
Month	2018	2019
April	783	489
May	1,492	1,709
June	2,732	2,705
July	4,345	4,020
August	5,714	5,300
September	6,631	6,474
October	7,498	7,860
November	8,641	9,158
December	9,616	10,280
January	10,491	11,446
February	11,922	12,796
March	13,228	14,086
April	13,595	14,345
Мау	13,595	14,347
June	13,595	14,347

QUALITY Quantity **Base Number** Contract ΑT Region **England** 9.8% % of FP17s for the same patient ID Re-attending within 3 months - Children 9.3% 11.5% 11.8% 179 1,933 % of FP17s for the same patient ID Re-attending within 3 months - Adults 882 4,008 22.0% 14.8% 15.2% 15.7% % of FP17s for the same patient ID Re-attending between 3 $\&\,9$ months - Children 848 1,933 43.9% 53.3% 60.2% 58.9% % of FP17s for the same patient ID Re-attending between 3 & 9 months - Adults 1,419 35.4% 47.6% 51.8% 50.8% 4,008 % of FP17s for Band 1 Urgent Courses 1,120 5,877 19.1% 8.0% 8.1% 9.1% % of FP17s Relating to Free Repair or Replacements 0.7% 73 5,877 1.2% 0.8% 0.8% % of FP17s Relating to Continuations 79 5.877 1.3% 0.8% 0.9% 0.9% % of Patients satisfied with the dentistry they have received N/A 91.9% 92.7% 92.5% 1 % of Patients satisfied with the time they had to wait for an appointment 1 N/A 89.6% 87.4% 87.0%

^{*} This is based on patients treated on this contract for their most recent course of treatment.

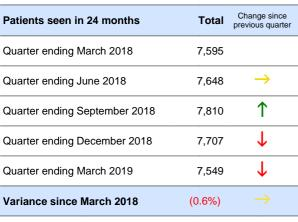


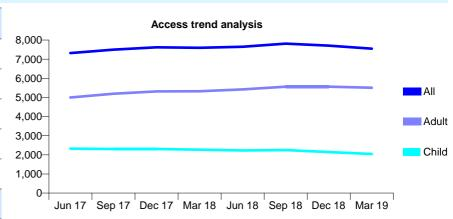
Q54 - Vital Signs At a Glance Contract Report for 101362/0025 - Year end March 2019

Name or company name	Rodericks Dental Limited
Contract type name	GDS Contract
Purpose of contract	General
Contract start date	01/09/2009
Contract end date	

18/19 Contracted general activity (UDA)	20,000
Carry forward general activity (UDA)	-124
18/19 Contracted orthodontic activity (UOA)	0
Carry forward orthodontic activity (UOA)	0
Baseline contract value	£507,352.41

ACCESS*

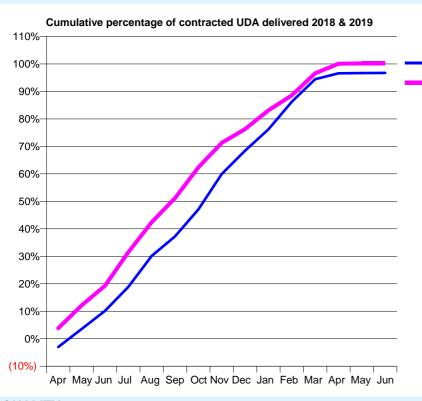




2018

2019

ACTIVITY



	Adjusted Scheduled Activity (UDA				
Month	2018	2019			
April	-608	763			
May	711	2,431			
June	2,025	3,852			
July	3,771	6,294			
August	6,023	8,481			
September	7,448	10,227			
October	9,410	12,478			
November	11,991	14,255			
December	13,686	15,259			
January	15,237	16,619			
February	17,250	17,719			
March	18,885	19,318			
April	19,318	20,018			
May	19,332	20,037			
June	19,341	20,037			

QUALITY

	Quantity	Base Number	Contract	AT	Region	England
% of FP17s for the same patient ID Re-attending within 3 months - Children	199	2,526	7.9%	9.8%	11.5%	11.8%
% of FP17s for the same patient ID Re-attending within 3 months - Adults	1,399	7,614	18.4%	14.8%	15.2%	15.7%
% of FP17s for the same patient ID Re-attending between 3 & 9 months - Children	1,395	2,526	55.2%	53.3%	60.2%	58.9%
% of FP17s for the same patient ID Re-attending between 3 & 9 months - Adults	4,041	7,614	53.1%	47.6%	51.8%	50.8%
% of FP17s for Band 1 Urgent Courses	1,078	10,234	10.5%	8.0%	8.1%	9.1%
% of FP17s Relating to Free Repair or Replacements	182	10,234	1.8%	0.7%	0.8%	0.8%
% of FP17s Relating to Continuations	73	10,234	0.7%	0.8%	0.9%	0.9%
% of Patients satisfied with the dentistry they have received	1	1	N/A	91.9%	92.7%	92.5%
% of Patients satisfied with the time they had to wait for an appointment	1	1	N/A	89.6%	87.4%	87.0%

^{*} This is based on patients treated on this contract for their most recent course of treatment.

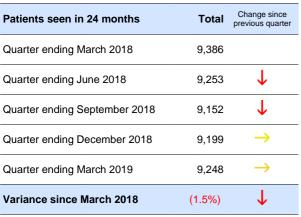


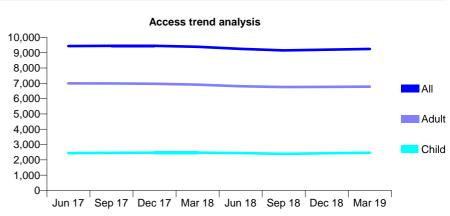
Q54 - Vital Signs At a Glance Contract Report for 101370/0096 - Year end March 2019

Name or company name	Petrie Tucker & Partners Ltd
Contract type name	GDS Contract
Purpose of contract	General and Orthodontic
Contract start date	01/04/2007
Contract end date	

18/19 Contracted general activity (UDA)	26,000
Carry forward general activity (UDA)	0
18/19 Contracted orthodontic activity (UOA)	644
Carry forward orthodontic activity (UOA)	0
Baseline contract value	£692,074.81

ACCESS*

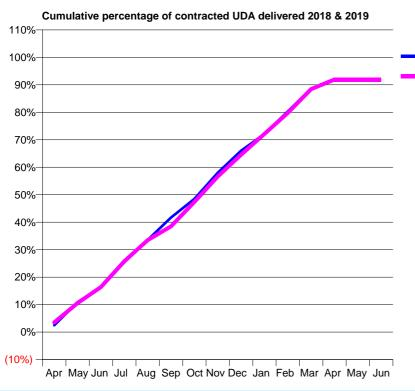




2018

2019

ACTIVITY



	Adjusted Scheduled Activ	vity (UDA)
Month	2018	2019
April	645	915
May	2,836	2,757
June	4,246	4,271
July	6,617	6,703
August	8,732	8,707
September	10,836	10,011
October	12,603	12,317
November	15,074	14,721
December	17,167	16,786
January	18,753	18,751
February	20,887	20,743
March	23,023	22,988
April	23,947	23,894
May	23,952	23,894
June	23,954	23,895

QUALITY

QO/LLITT						
	Quantity	Base Number	Contract	AT	Region	England
% of FP17s for the same patient ID Re-attending within 3 months - Children	188	3,525	5.3%	9.8%	11.5%	11.8%
% of FP17s for the same patient ID Re-attending within 3 months - Adults	863	8,268	10.4%	14.8%	15.2%	15.7%
% of FP17s for the same patient ID Re-attending between 3 & 9 months - Children	1,841	3,525	52.2%	53.3%	60.2%	58.9%
% of FP17s for the same patient ID Re-attending between 3 & 9 months - Adults	3,589	8,268	43.4%	47.6%	51.8%	50.8%
% of FP17s for Band 1 Urgent Courses	448	11,723	3.8%	8.0%	8.1%	9.1%
% of FP17s Relating to Free Repair or Replacements	65	11,723	0.6%	0.7%	0.8%	0.8%
% of FP17s Relating to Continuations	176	11,723	1.5%	0.8%	0.9%	0.9%
% of Patients satisfied with the dentistry they have received	4	4	N/A	91.9%	92.7%	92.5%
% of Patients satisfied with the time they had to wait for an appointment	4	4	N/A	89.6%	87.4%	87.0%

^{*} This is based on patients treated on this contract for their most recent course of treatment.



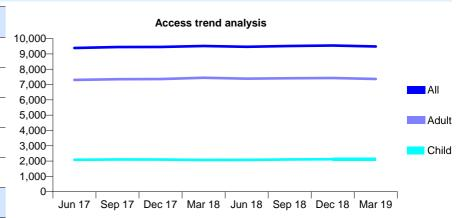
Q54 - Vital Signs At a Glance Contract Report for 101370/0111 - Year end March 2019

Name or company name	Petrie Tucker & Partners Ltd
Contract type name	GDS Contract
Purpose of contract	General
Contract start date	01/01/2009
Contract end date	

18/19 Contracted general activity (UDA)	29,024
Carry forward general activity (UDA)	0
18/19 Contracted orthodontic activity (UOA)	0
Carry forward orthodontic activity (UOA)	0
Baseline contract value	£707,541.25

ACCESS*

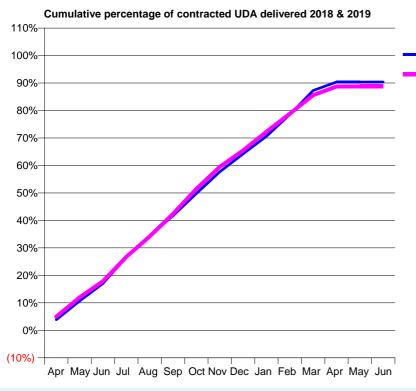




2018

2019

ACTIVITY



	Adjusted Scheduled Acti	vity (UDA)
Month	2018	2019
April	1,122	1,438
May	3,101	3,474
June	4,949	5,187
July	7,706	7,756
August	9,946	9,917
September	12,094	12,292
October	14,448	14,945
November	16,738	17,268
December	18,635	18,998
January	20,489	20,972
February	22,797	22,878
March	25,334	24,841
April	26,224	25,752
May	26,228	25,760
June	26,231	25,761

	Quantity	Base Number	Contract	AT	Region	England
% of FP17s for the same patient ID Re-attending within 3 months - Children	149	3,264	4.6%	9.8%	11.5%	11.8%
% of FP17s for the same patient ID Re-attending within 3 months - Adults	1,278	10,883	11.7%	14.8%	15.2%	15.7%
% of FP17s for the same patient ID Re-attending between 3 & 9 months - Children	2,152	3,264	65.9%	53.3%	60.2%	58.9%
% of FP17s for the same patient ID Re-attending between 3 & 9 months - Adults	6,516	10,883	59.9%	47.6%	51.8%	50.8%
% of FP17s for Band 1 Urgent Courses	626	14,174	4.4%	8.0%	8.1%	9.1%
% of FP17s Relating to Free Repair or Replacements	84	14,174	0.6%	0.7%	0.8%	0.8%
% of FP17s Relating to Continuations	317	14,174	2.2%	0.8%	0.9%	0.9%
% of Patients satisfied with the dentistry they have received	5	6	N/A	91.9%	92.7%	92.5%
% of Patients satisfied with the time they had to wait for an appointment	6	6	N/A	89.6%	87.4%	87.0%

^{*} This is based on patients treated on this contract for their most recent course of treatment.

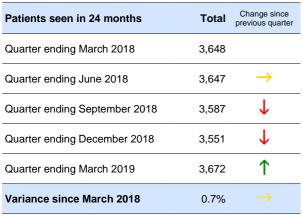


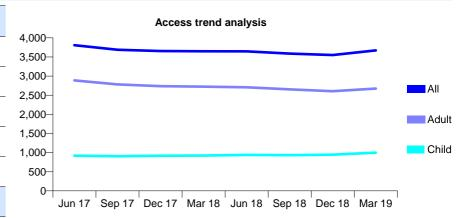
Q54 - Vital Signs At a Glance Contract Report for 102032/0001 - Year end March 2019

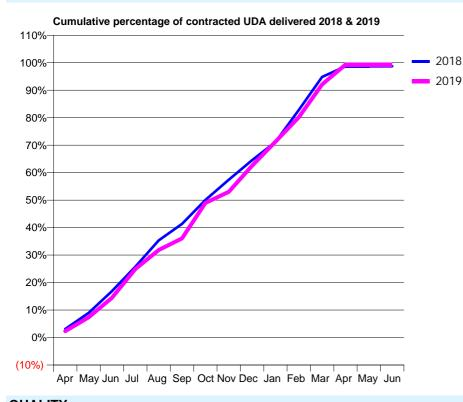
Name or company name	Sutton Dental Care
Contract type name	GDS Contract
Purpose of contract	General
Contract start date	01/04/2006
Contract and date	

18/19 Contracted general activity (UDA)	7,800
Carry forward general activity (UDA)	100
18/19 Contracted orthodontic activity (UOA)	0
Carry forward orthodontic activity (UOA)	0
Baseline contract value	£267,776.23

ACCESS*







	Adjusted Scheduled Activ	ity (UDA)
Month	2018	2019
April	244	180
May	699	575
June	1,317	1,127
July	2,010	1,942
August	2,757	2,484
September	3,224	2,814
October	3,903	3,821
November	4,479	4,135
December	5,032	4,875
January	5,551	5,559
February	6,459	6,253
March	7,398	7,184
April	7,696	7,746
May	7,696	7,746
June	7,699	7,746

QUALITY						
	Quantity	Base Number	Contract	AT	Region	England
% of FP17s for the same patient ID Re-attending within 3 months - Children	77	1,526	5.0%	9.8%	11.5%	11.8%
% of FP17s for the same patient ID Re-attending within 3 months - Adults	586	4,182	14.0%	14.8%	15.2%	15.7%
% of FP17s for the same patient ID Re-attending between 3 & 9 months - Children	1,042	1,526	68.3%	53.3%	60.2%	58.9%
% of FP17s for the same patient ID Re-attending between 3 & 9 months - Adults	2,663	4,182	63.7%	47.6%	51.8%	50.8%
% of FP17s for Band 1 Urgent Courses	334	4,855	6.9%	8.0%	8.1%	9.1%
% of FP17s Relating to Free Repair or Replacements	41	4,855	0.8%	0.7%	0.8%	0.8%
% of FP17s Relating to Continuations	11	4,855	0.2%	0.8%	0.9%	0.9%
% of Patients satisfied with the dentistry they have received	2	2	N/A	91.9%	92.7%	92.5%
% of Patients satisfied with the time they had to wait for an appointment	2	2	N/A	89.6%	87.4%	87.0%

^{*} This is based on patients treated on this contract for their most recent course of treatment.

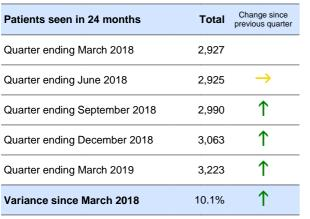


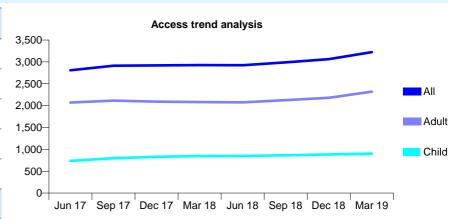
Q54 - Vital Signs At a Glance Contract Report for 104264/0001 - Year end March 2019

Name or company name	High Street Dental Practice	
Contract type name	GDS Contract	
Purpose of contract	General	
Contract start date	01/09/2015	
Contract end date		

18/19 Contracted general activity (UDA)	8,128
Carry forward general activity (UDA)	-64
18/19 Contracted orthodontic activity (UOA)	0
Carry forward orthodontic activity (UOA)	0
Baseline contract value	£197,637.49

ACCESS*

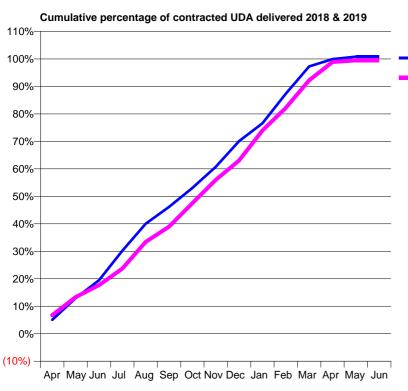




2018

2019

ACTIVITY



	Adjusted Scheduled Activi	ity (UDA)
Month	2018	2019
April	411	548
May	1,053	1,084
June	1,581	1,434
July	2,456	1,926
August	3,254	2,718
September	3,751	3,167
October	4,314	3,861
November	4,936	4,552
December	5,697	5,123
January	6,225	6,010
February	7,100	6,681
March	7,904	7,495
April	8,124	8,036
May	8,193	8,084
June	8,193	8,084

QUALITY

COLLIT						
	Quantity	Base Number	Contract	AT	Region	England
% of FP17s for the same patient ID Re-attending within 3 months - Children	47	1,144	4.1%	9.8%	11.5%	11.8%
% of FP17s for the same patient ID Re-attending within 3 months - Adults	220	2,281	9.6%	14.8%	15.2%	15.7%
% of FP17s for the same patient ID Re-attending between 3 & 9 months - Children	633	1,144	55.3%	53.3%	60.2%	58.9%
% of FP17s for the same patient ID Re-attending between 3 & 9 months - Adults	829	2,281	36.3%	47.6%	51.8%	50.8%
% of FP17s for Band 1 Urgent Courses	231	3,514	6.6%	8.0%	8.1%	9.1%
% of FP17s Relating to Free Repair or Replacements	25	3,514	0.7%	0.7%	0.8%	0.8%
% of FP17s Relating to Continuations	30	3,514	0.9%	0.8%	0.9%	0.9%
% of Patients satisfied with the dentistry they have received	0	0	N/A	91.9%	92.7%	92.5%
% of Patients satisfied with the time they had to wait for an appointment	0	0	N/A	89.6%	87.4%	87.0%

^{*} This is based on patients treated on this contract for their most recent course of treatment.

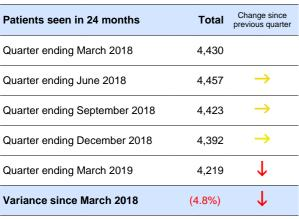


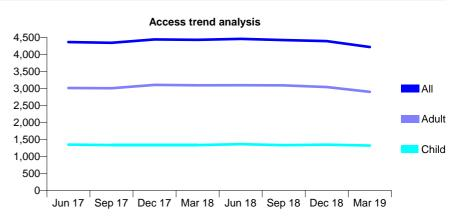
Q54 - Vital Signs At a Glance Contract Report for 106623/0001 - Year end March 2019

Name or company name	Rookery Road Dental
Contract type name	GDS Contract
Purpose of contract	General
Contract start date	01/06/2011
Contract end date	

18/19 Contracted general activity (UDA)	16,436
Carry forward general activity (UDA)	-92
18/19 Contracted orthodontic activity (UOA)	0
Carry forward orthodontic activity (UOA)	0
Baseline contract value	£419,646.37

ACCESS*

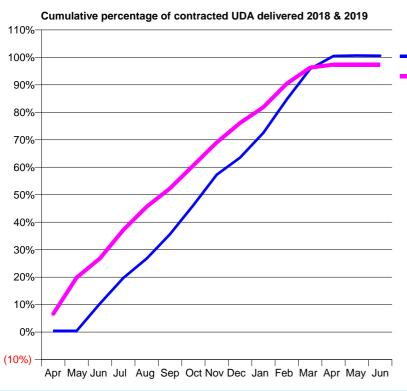




2018

2019

ACTIVITY



	Adjusted Scheduled Acti	ivity (UDA)
Month	2018	2019
April	74	1,095
May	74	3,261
June	1,705	4,411
July	3,235	6,112
August	4,402	7,506
September	5,856	8,603
October	7,592	9,975
November	9,418	11,347
December	10,437	12,509
January	11,928	13,461
February	13,922	14,863
March	15,742	15,822
April	16,514	15,999
May	16,541	15,999
June	16,529	15,999

407.						
	Quantity	Base Number	Contract	AT	Region	England
% of FP17s for the same patient ID Re-attending within 3 months - Children	73	1,513	4.8%	9.8%	11.5%	11.8%
% of FP17s for the same patient ID Re-attending within 3 months - Adults	327	2,998	10.9%	14.8%	15.2%	15.7%
% of FP17s for the same patient ID Re-attending between 3 & 9 months - Children	622	1,513	41.1%	53.3%	60.2%	58.9%
% of FP17s for the same patient ID Re-attending between 3 & 9 months - Adults	946	2,998	31.6%	47.6%	51.8%	50.8%
% of FP17s for Band 1 Urgent Courses	355	4,385	8.1%	8.0%	8.1%	9.1%
% of FP17s Relating to Free Repair or Replacements	13	4,385	0.3%	0.7%	0.8%	0.8%
% of FP17s Relating to Continuations	2	4,385	0.0%	0.8%	0.9%	0.9%
% of Patients satisfied with the dentistry they have received	0	1	N/A	91.9%	92.7%	92.5%
% of Patients satisfied with the time they had to wait for an appointment	1	1	N/A	89.6%	87.4%	87.0%

^{*} This is based on patients treated on this contract for their most recent course of treatment.



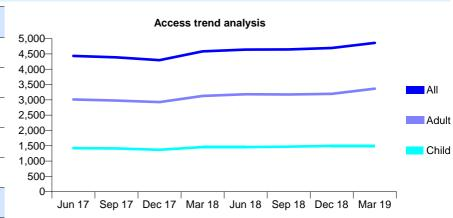
Q54 - Vital Signs At a Glance Contract Report for 106860/0001 - Year end March 2019

Name or company name	Smile Stylist Ltd
Contract type name	PDS Plus Contract
Purpose of contract	General
Contract start date	01/09/2010
Contract end date	31/10/2020

18/19 Contracted general activity (UDA)	12,000
Carry forward general activity (UDA)	452
18/19 Contracted orthodontic activity (UOA)	0
Carry forward orthodontic activity (UOA)	0
Baseline contract value	£222,992.56

ACCESS*

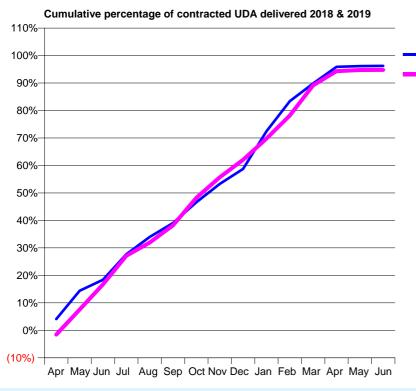
Patients seen in 24 months	Total	Change since previous quarter
Quarter ending March 2018	4,586	
Quarter ending June 2018	4,642	\rightarrow
Quarter ending September 2018	4,645	\rightarrow
Quarter ending December 2018	4,693	\rightarrow
Quarter ending March 2019	4,862	1
Variance since March 2018	6.0%	1



2018

2019

ACTIVITY



	Adjusted Scheduled Act	ivity (UDA)
Month	2018	2019
April	492	-186
May	1,729	907
June	2,210	2,005
July	3,321	3,256
August	4,077	3,833
September	4,685	4,581
October	5,592	5,791
November	6,394	6,684
December	7,049	7,445
January	8,690	8,370
February	10,006	9,382
March	10,779	10,697
April	11,508	11,319
May	11,538	11,366
June	11,548	11,374

	Quantity	Base Number	Contract	AT	Region	England
% of FP17s for the same patient ID Re-attending within 3 months - Children	75	1,703	4.4%	9.8%	11.5%	11.8%
% of FP17s for the same patient ID Re-attending within 3 months - Adults	475	3,502	13.6%	14.8%	15.2%	15.7%
% of FP17s for the same patient ID Re-attending between 3 & 9 months - Children	620	1,703	36.4%	53.3%	60.2%	58.9%
% of FP17s for the same patient ID Re-attending between 3 & 9 months - Adults	1,104	3,502	31.5%	47.6%	51.8%	50.8%
% of FP17s for Band 1 Urgent Courses	675	5,219	12.9%	8.0%	8.1%	9.1%
% of FP17s Relating to Free Repair or Replacements	7	5,219	0.1%	0.7%	0.8%	0.8%
% of FP17s Relating to Continuations	7	5,219	0.1%	0.8%	0.9%	0.9%
% of Patients satisfied with the dentistry they have received	0	0	N/A	91.9%	92.7%	92.5%
% of Patients satisfied with the time they had to wait for an appointment	0	0	N/A	89.6%	87.4%	87.0%

^{*} This is based on patients treated on this contract for their most recent course of treatment.



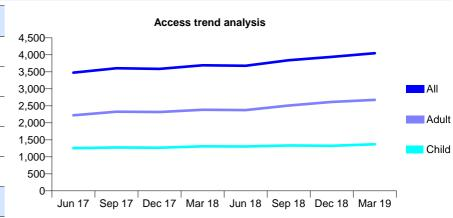
Q54 - Vital Signs At a Glance Contract Report for 106860/0002 - Year end March 2019

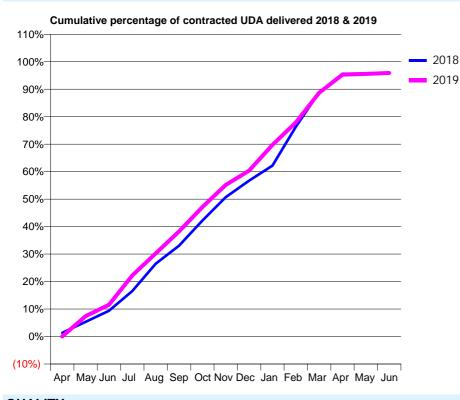
Name or company name	Smile Stylist Ltd
Contract type name	PDS Plus Contract
Purpose of contract	General
Contract start date	30/09/2010
Contract end date	31/10/2020

18/19 Contracted general activity (UDA)	12,000
Carry forward general activity (UDA)	466
18/19 Contracted orthodontic activity (UOA)	0
Carry forward orthodontic activity (UOA)	0
Baseline contract value	£222,992.56

ACCESS*







	Adjusted Scheduled Activ	ity (UDA)
Month	2018	2019
April	163	7
May	642	889
June	1,126	1,385
July	1,987	2,669
August	3,179	3,629
September	3,964	4,588
October	5,063	5,654
November	6,086	6,622
December	6,808	7,244
January	7,462	8,367
February	9,158	9,346
March	10,658	10,641
April	11,474	11,437
May	11,481	11,470
June	11,499	11,509

QUALITY						
	Quantity	Base Number	Contract	AT	Region	England
% of FP17s for the same patient ID Re-attending within 3 months - Children	79	1,486	5.3%	9.8%	11.5%	11.8%
% of FP17s for the same patient ID Re-attending within 3 months - Adults	279	2,571	10.9%	14.8%	15.2%	15.7%
% of FP17s for the same patient ID Re-attending between 3 & 9 months - Children	598	1,486	40.2%	53.3%	60.2%	58.9%
% of FP17s for the same patient ID Re-attending between 3 & 9 months - Adults	730	2,571	28.4%	47.6%	51.8%	50.8%
% of FP17s for Band 1 Urgent Courses	494	4,126	12.0%	8.0%	8.1%	9.1%
% of FP17s Relating to Free Repair or Replacements	6	4,126	0.1%	0.7%	0.8%	0.8%
% of FP17s Relating to Continuations	14	4,126	0.3%	0.8%	0.9%	0.9%
% of Patients satisfied with the dentistry they have received	0	0	N/A	91.9%	92.7%	92.5%
% of Patients satisfied with the time they had to wait for an appointment	0	0	N/A	89.6%	87.4%	87.0%

^{*} This is based on patients treated on this contract for their most recent course of treatment.

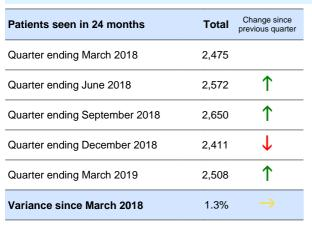


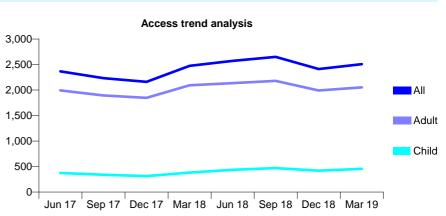
Q54 - Vital Signs At a Glance Contract Report for 107409/0001 - Year end March 2019

Name or company name	Mr Sukhbir Singh & Mr David George Pears
Contract type name	GDS Contract
Purpose of contract	General
Contract start date	01/12/2011
Contract end date	

18/19 Contracted general activity (UDA)	7,087
Carry forward general activity (UDA)	0
18/19 Contracted orthodontic activity (UOA)	0
Carry forward orthodontic activity (UOA)	0
Baseline contract value	£156,104.97

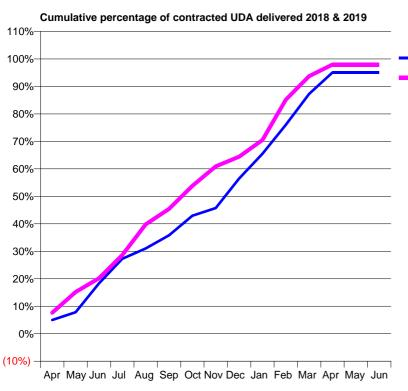
ACCESS*





2018

ACTIVITY



Adjusted Scheduled Activity (UDA)		
Month	2018	2019
April	355	542
May	554	1,078
June	1,297	1,431
July	1,934	2,031
August	2,199	2,820
September	2,538	3,219
October	3,044	3,813
November	3,241	4,315
December	4,001	4,564
January	4,641	4,995
February	5,388	6,035
March	6,186	6,643
April	6,737	6,942
May	6,737	6,942
June	6,737	6,942

QUALITY

	Quantity	Base Number	Contract	AT	Region	England
% of FP17s for the same patient ID Re-attending within 3 months - Children	19	667	2.8%	9.8%	11.5%	11.8%
% of FP17s for the same patient ID Re-attending within 3 months - Adults	189	2,649	7.1%	14.8%	15.2%	15.7%
% of FP17s for the same patient ID Re-attending between 3 & 9 months - Children	208	667	31.2%	53.3%	60.2%	58.9%
% of FP17s for the same patient ID Re-attending between 3 & 9 months - Adults	1,074	2,649	40.5%	47.6%	51.8%	50.8%
% of FP17s for Band 1 Urgent Courses	92	3,206	2.9%	8.0%	8.1%	9.1%
% of FP17s Relating to Free Repair or Replacements	7	3,206	0.2%	0.7%	0.8%	0.8%
% of FP17s Relating to Continuations	45	3,206	1.4%	0.8%	0.9%	0.9%
% of Patients satisfied with the dentistry they have received	0	0	N/A	91.9%	92.7%	92.5%
% of Patients satisfied with the time they had to wait for an appointment	0	0	N/A	89.6%	87.4%	87.0%

^{*} This is based on patients treated on this contract for their most recent course of treatment.

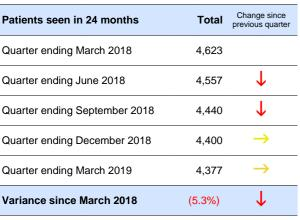


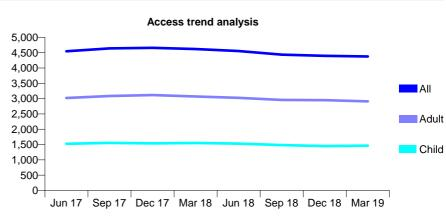
Q54 - Vital Signs At a Glance Contract Report for 108162/0001 - Year end March 2019

Name or company name	Gupta & Gupta
Contract type name	GDS Contract
Purpose of contract	General and Orthodontic
Contract start date	01/04/2006
Contract end date	

18/19 Contracted general activity (UDA)	16,327
Carry forward general activity (UDA)	0
18/19 Contracted orthodontic activity (UOA)	337
Carry forward orthodontic activity (UOA)	-6
Baseline contract value	£397,383.87

ACCESS*

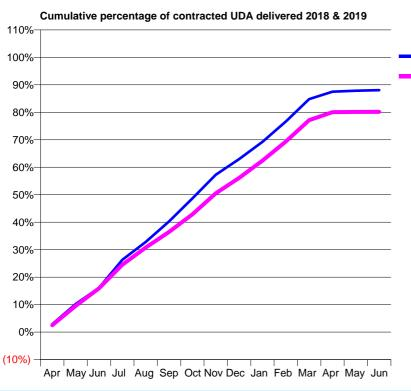




2018

2019

ACTIVITY



Adjusted Scheduled Activity (UDA)				
Month	2018	2019		
April	473	411		
May	1,666	1,560		
June	2,628	2,600		
July	4,298	4,000		
August	5,353	5,021		
September	6,573	5,952		
October	7,941	6,997		
November	9,353	8,248		
December	10,275	9,164		
January	11,307	10,190		
February	12,509	11,326		
March	13,844	12,594		
April	14,286	13,071		
May	14,343	13,085		
June	14,375	13,091		

46.1						
	Quantity	Base Number	Contract	AT	Region	England
% of FP17s for the same patient ID Re-attending within 3 months - Children	248	2,425	10.2%	9.8%	11.5%	11.8%
% of FP17s for the same patient ID Re-attending within 3 months - Adults	744	3,978	18.7%	14.8%	15.2%	15.7%
% of FP17s for the same patient ID Re-attending between 3 & 9 months - Children	1,631	2,425	67.3%	53.3%	60.2%	58.9%
% of FP17s for the same patient ID Re-attending between 3 & 9 months - Adults	2,242	3,978	56.4%	47.6%	51.8%	50.8%
% of FP17s for Band 1 Urgent Courses	380	6,302	6.0%	8.0%	8.1%	9.1%
% of FP17s Relating to Free Repair or Replacements	37	6,302	0.6%	0.7%	0.8%	0.8%
% of FP17s Relating to Continuations	37	6,302	0.6%	0.8%	0.9%	0.9%
% of Patients satisfied with the dentistry they have received	0	0	N/A	91.9%	92.7%	92.5%
% of Patients satisfied with the time they had to wait for an appointment	0	0	N/A	89.6%	87.4%	87.0%

^{*} This is based on patients treated on this contract for their most recent course of treatment.



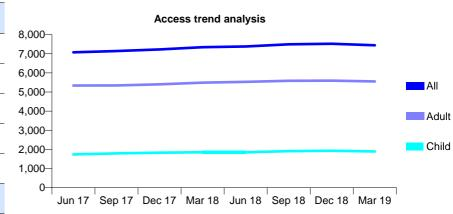
Q54 - Vital Signs At a Glance Contract Report for 109096/0001 - Year end March 2019

Name or company name	Cottams Dental Practice
Contract type name	GDS Contract
Purpose of contract	General
Contract start date	01/04/2012
Contract end date	

18/19 Contracted general activity (UDA)	19,422
Carry forward general activity (UDA)	0
18/19 Contracted orthodontic activity (UOA)	0
Carry forward orthodontic activity (UOA)	0
Baseline contract value	£421,138.23

ACCESS*

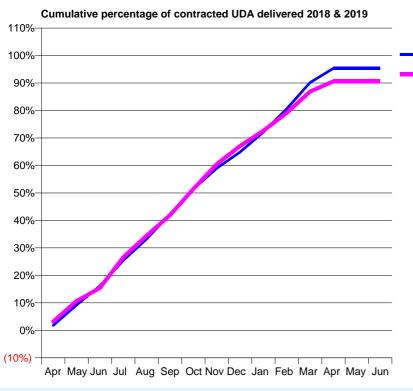
Patients seen in 24 months	Total	Change since previous quarter
Quarter ending March 2018	7,344	
Quarter ending June 2018	7,382	\rightarrow
Quarter ending September 2018	7,494	\rightarrow
Quarter ending December 2018	7,524	\rightarrow
Quarter ending March 2019	7,445	1
Variance since March 2018	1.4%	\rightarrow



2018

2019

ACTIVITY



Adjusted Scheduled Activity (UDA)					
Month	2018	2019			
April	352	621			
May	1,798	2,076			
June	3,139	2,995			
July	4,940	5,169			
August	6,464	6,696			
September	8,211	8,135			
October	9,974	9,993			
November	11,453	11,748			
December	12,601	13,029			
January	14,016	14,110			
February	15,664	15,370			
March	17,510	16,873			
April	18,522	17,600			
May	18,520	17,597			
June	18,521	17,600			

	Quantity	Base Number	Contract	AT	Region	England
% of FP17s for the same patient ID Re-attending within 3 months - Children	166	2,520	6.6%	9.8%	11.5%	11.8%
% of FP17s for the same patient ID Re-attending within 3 months - Adults	850	6,912	12.3%	14.8%	15.2%	15.7%
% of FP17s for the same patient ID Re-attending between 3 & 9 months - Children	1,459	2,520	57.9%	53.3%	60.2%	58.9%
% of FP17s for the same patient ID Re-attending between 3 & 9 months - Adults	3,640	6,912	52.7%	47.6%	51.8%	50.8%
% of FP17s for Band 1 Urgent Courses	764	9,365	8.2%	8.0%	8.1%	9.1%
% of FP17s Relating to Free Repair or Replacements	52	9,365	0.6%	0.7%	0.8%	0.8%
% of FP17s Relating to Continuations	48	9,365	0.5%	0.8%	0.9%	0.9%
% of Patients satisfied with the dentistry they have received	1	1	N/A	91.9%	92.7%	92.5%
% of Patients satisfied with the time they had to wait for an appointment	1	1	N/A	89.6%	87.4%	87.0%

^{*} This is based on patients treated on this contract for their most recent course of treatment.



All

Adult

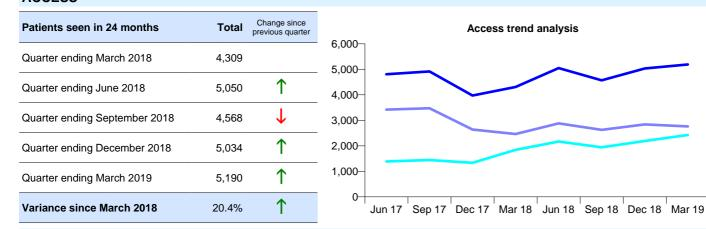
Child

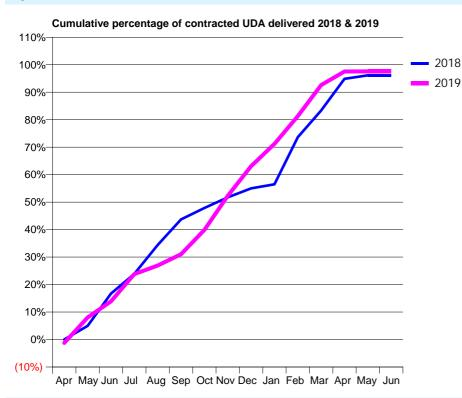
Q54 - Vital Signs At a Glance Contract Report for 109843/0001 - Year end March 2019

Name or company name	Amit A Duggal & Gurpreet K Duggal
Contract type name	GDS Contract
Purpose of contract	General
Contract start date	01/04/2013
Contract end date	

18/19 Contracted general activity (UDA)	11,000
Carry forward general activity (UDA)	421
18/19 Contracted orthodontic activity (UOA)	0
Carry forward orthodontic activity (UOA)	0
Baseline contract value	£291,176.17

ACCESS*





Adjusted Scheduled Ac	tivity (UDA)
2018	2019
2	-138
547	882
1,837	1,527
2,629	2,621
3,785	2,961
4,806	3,414
5,264	4,387
5,692	5,752
6,050	6,937
6,213	7,830
8,100	8,942
9,168	10,185
10,435	10,730
10,579	10,731
10,579	10,731
	2018 2 547 1,837 2,629 3,785 4,806 5,264 5,692 6,050 6,213 8,100 9,168 10,435 10,579

QUALITY						
	Quantity	Base Number	Contract	AT	Region	England
% of FP17s for the same patient ID Re-attending within 3 months - Children	82	3,244	2.5%	9.8%	11.5%	11.8%
% of FP17s for the same patient ID Re-attending within 3 months - Adults	298	3,870	7.7%	14.8%	15.2%	15.7%
% of FP17s for the same patient ID Re-attending between 3 & 9 months - Children	387	3,244	11.9%	53.3%	60.2%	58.9%
% of FP17s for the same patient ID Re-attending between 3 & 9 months - Adults	896	3,870	23.2%	47.6%	51.8%	50.8%
% of FP17s for Band 1 Urgent Courses	197	6,498	3.0%	8.0%	8.1%	9.1%
% of FP17s Relating to Free Repair or Replacements	34	6,498	0.5%	0.7%	0.8%	0.8%
% of FP17s Relating to Continuations	27	6,498	0.4%	0.8%	0.9%	0.9%
% of Patients satisfied with the dentistry they have received	1	1	N/A	91.9%	92.7%	92.5%
% of Patients satisfied with the time they had to wait for an appointment	1	1	N/A	89.6%	87.4%	87.0%

^{*} This is based on patients treated on this contract for their most recent course of treatment.

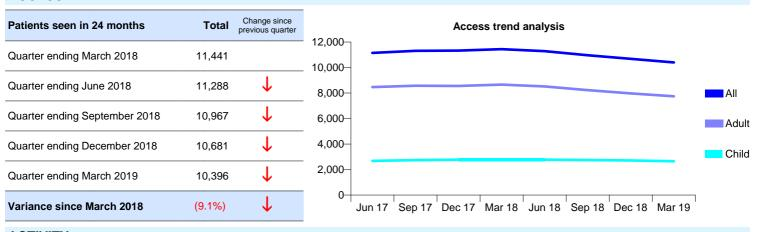


Q54 - Vital Signs At a Glance Contract Report for 110272/0001 - Year end March 2019

Name or company name	Purity Dental Surgery
Contract type name	Pilot Contract
Purpose of contract	General and Orthodontic
Contract start date	01/04/2010
Contract end date	

18/19 Contracted general activity (UDA)	33,454
Carry forward general activity (UDA)	0
18/19 Contracted orthodontic activity (UOA)	1,250
Carry forward orthodontic activity (UOA)	0
Baseline contract value	£887,398.46

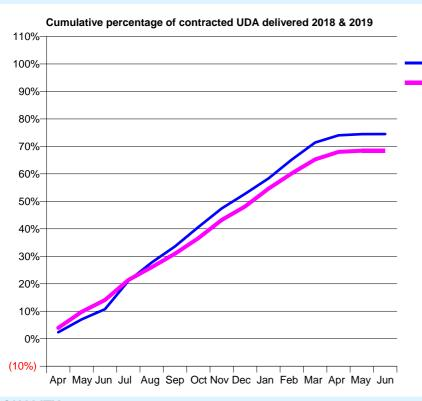
ACCESS*



2018

2019

ACTIVITY



	Adjusted Scheduled Act	tivity (UDA)
Month	2018	2019
April	783	1,316
May	2,354	3,270
June	3,590	4,711
July	7,028	7,149
August	9,286	8,708
September	11,239	10,352
October	13,591	12,239
November	15,867	14,461
December	17,640	16,100
January	19,512	18,261
February	21,813	20,135
March	23,880	21,823
April	24,764	22,741
May	24,906	22,890
June	24,920	22,889

QUALITY

	Quantity	Base Number	Contract	AT	Region	England
% of FP17s for the same patient ID Re-attending within 3 months - Children	235	3,673	6.4%	9.8%	11.5%	11.8%
% of FP17s for the same patient ID Re-attending within 3 months - Adults	1,535	8,514	18.0%	14.8%	15.2%	15.7%
% of FP17s for the same patient ID Re-attending between 3 & 9 months - Children	2,130	3,673	58.0%	53.3%	60.2%	58.9%
% of FP17s for the same patient ID Re-attending between 3 & 9 months - Adults	3,201	8,514	37.6%	47.6%	51.8%	50.8%
% of FP17s for Band 1 Urgent Courses	695	11,543	6.0%	8.0%	8.1%	9.1%
% of FP17s Relating to Free Repair or Replacements	195	11,543	1.7%	0.7%	0.8%	0.8%
% of FP17s Relating to Continuations	64	11,543	0.6%	0.8%	0.9%	0.9%
% of Patients satisfied with the dentistry they have received	2	2	N/A	91.9%	92.7%	92.5%
% of Patients satisfied with the time they had to wait for an appointment	1	2	N/A	89.6%	87.4%	87.0%

^{*} This is based on patients treated on this contract for their most recent course of treatment.



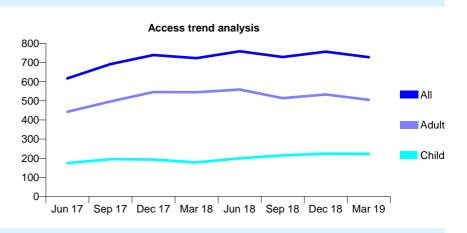
Q54 - Vital Signs At a Glance Contract Report for 114421/0001 - Year end March 2019

Name or company name	Hanji and Goel Partnership t/a Waterloo De
Contract type name	GDS Contract
Purpose of contract	General
Contract start date	01/09/2014
Contract end date	

18/19 Contracted general activity (UDA)	3,078
Carry forward general activity (UDA)	-60
18/19 Contracted orthodontic activity (UOA)	0
Carry forward orthodontic activity (UOA)	0
Baseline contract value	£89,380.87

ACCESS*

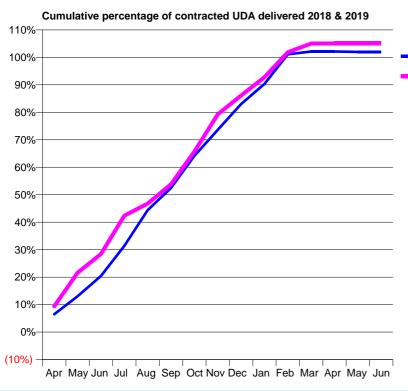
Patients seen in 24 months	Total	Change since previous quarter
Quarter ending March 2018	723	
Quarter ending June 2018	759	1
Quarter ending September 2018	729	→
Quarter ending December 2018	757	1
Quarter ending March 2019	728	→
Variance since March 2018	0.7%	\rightarrow



2018

2019

ACTIVITY



Adjusted Scheduled Activity (UDA		
Month	2018	2019
April	200	290
May	402	666
June	629	875
July	966	1,304
August	1,366	1,440
September	1,614	1,656
October	1,974	2,023
November	2,266	2,439
December	2,554	2,650
January	2,781	2,855
February	3,112	3,135
March	3,142	3,233
April	3,142	3,234
May	3,138	3,234
June	3,138	3,234

	Quantity	Base Number	Contract	AT	Region	England
% of FP17s for the same patient ID Re-attending within 3 months - Children	14	269	5.2%	9.8%	11.5%	11.8%
% of FP17s for the same patient ID Re-attending within 3 months - Adults	82	563	14.6%	14.8%	15.2%	15.7%
% of FP17s for the same patient ID Re-attending between 3 & 9 months - Children	42	269	15.6%	53.3%	60.2%	58.9%
% of FP17s for the same patient ID Re-attending between 3 & 9 months - Adults	124	563	22.0%	47.6%	51.8%	50.8%
% of FP17s for Band 1 Urgent Courses	119	830	14.3%	8.0%	8.1%	9.1%
% of FP17s Relating to Free Repair or Replacements	0	830	0.0%	0.7%	0.8%	0.8%
% of FP17s Relating to Continuations	0	830	0.0%	0.8%	0.9%	0.9%
% of Patients satisfied with the dentistry they have received	0	0	N/A	91.9%	92.7%	92.5%
% of Patients satisfied with the time they had to wait for an appointment	0	0	N/A	89.6%	87.4%	87.0%

^{*} This is based on patients treated on this contract for their most recent course of treatment.



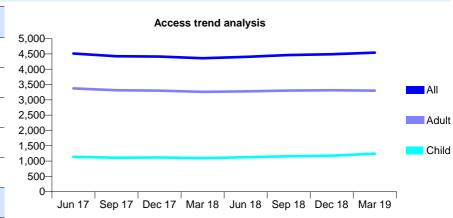
Q54 - Vital Signs At a Glance Contract Report for 114634/0001 - Year end March 2019

Name or company name	Addison Dental Practice
Contract type name	GDS Contract
Purpose of contract	General
Contract start date	01/04/2012
Contract end date	

18/19 Contracted general activity (UDA)	11,547
Carry forward general activity (UDA)	-141
18/19 Contracted orthodontic activity (UOA)	0
Carry forward orthodontic activity (UOA)	0
Baseline contract value	£296,177.88

ACCESS*

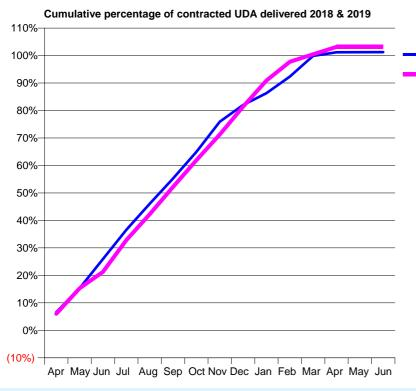




2018

2019

ACTIVITY



Adjusted Scheduled Activity (UDA)				
Month	2018	2019		
April	762	696		
May	1,773	1,767		
June	2,993	2,457		
July	4,221	3,789		
August	5,319	4,876		
September	6,379	6,026		
October	7,496	7,146		
November	8,763	8,228		
December	9,466	9,398		
January	9,966	10,495		
February	10,661	11,282		
March	11,531	11,598		
April	11,683	11,907		
May	11,687	11,907		
June	11,688	11,907		

	Quantity	Base Number	Contract	AT	Region	England
% of FP17s for the same patient ID Re-attending within 3 months - Children	80	1,821	4.4%	9.8%	11.5%	11.8%
% of FP17s for the same patient ID Re-attending within 3 months - Adults	611	4,620	13.2%	14.8%	15.2%	15.7%
% of FP17s for the same patient ID Re-attending between 3 & 9 months - Children	1,128	1,821	61.9%	53.3%	60.2%	58.9%
% of FP17s for the same patient ID Re-attending between 3 & 9 months - Adults	2,331	4,620	50.5%	47.6%	51.8%	50.8%
% of FP17s for Band 1 Urgent Courses	342	6,573	5.2%	8.0%	8.1%	9.1%
% of FP17s Relating to Free Repair or Replacements	17	6,573	0.3%	0.7%	0.8%	0.8%
% of FP17s Relating to Continuations	68	6,573	1.0%	0.8%	0.9%	0.9%
% of Patients satisfied with the dentistry they have received	2	2	N/A	91.9%	92.7%	92.5%
% of Patients satisfied with the time they had to wait for an appointment	2	2	N/A	89.6%	87.4%	87.0%

^{*} This is based on patients treated on this contract for their most recent course of treatment.

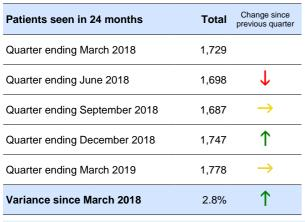


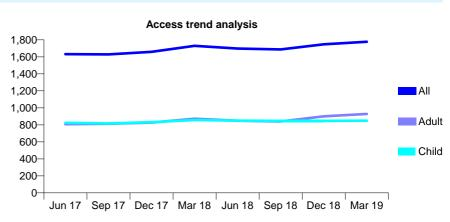
Q54 - Vital Signs At a Glance Contract Report for 116343/0001 - Year end March 2019

Name or company name	The Dental Surgery
Contract type name	GDS Contract
Purpose of contract	General
Contract start date	22/12/2010
Contract end date	

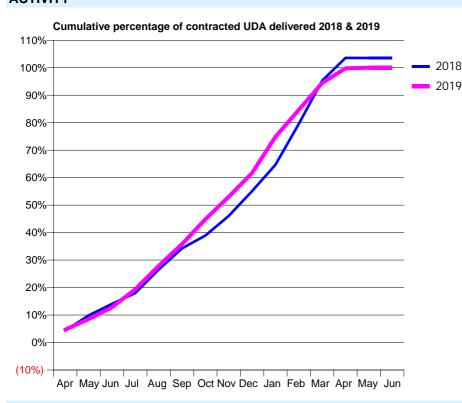
18/19 Contracted general activity (UDA)	6,221
Carry forward general activity (UDA)	-124
18/19 Contracted orthodontic activity (UOA)	0
Carry forward orthodontic activity (UOA)	0
Baseline contract value	£168,029.33

ACCESS*





ACTIVITY



	Adjusted Scheduled Activ	ity (UDA)
Month	2018	2019
April	270	292
May	613	531
June	875	796
July	1,122	1,209
August	1,652	1,736
September	2,132	2,228
October	2,422	2,789
November	2,867	3,301
December	3,426	3,836
January	4,026	4,657
February	4,951	5,268
March	5,926	5,875
April	6,443	6,209
May	6,442	6,221
June	6,442	6,221

QUALITY Quantity **Base Number** Contract ΑT Region **England** % of FP17s for the same patient ID Re-attending within 3 months - Children 3.5% 9.8% 11.5% 11.8% 54 1,533 % of FP17s for the same patient ID Re-attending within 3 months - Adults 110 1,324 8.3% 14.8% 15.2% 15.7% % of FP17s for the same patient ID Re-attending between 3 $\&\,9$ months - Children 60.2% 1,132 1,533 73.8% 53.3% 58.9% % of FP17s for the same patient ID Re-attending between 3 & 9 months - Adults 848 64.0% 47.6% 51.8% 50.8% 1,324 % of FP17s for Band 1 Urgent Courses 110 2,512 4.4% 8.0% 8.1% 9.1% % of FP17s Relating to Free Repair or Replacements 0.7% 1 2,512 0.0% 0.8% 0.8% % of FP17s Relating to Continuations 1 2.512 0.0% 0.8% 0.9% 0.9% % of Patients satisfied with the dentistry they have received N/A 91.9% 92.7% 92.5% 0 0 % of Patients satisfied with the time they had to wait for an appointment 0 N/A 89.6% 87.4% 87.0%

^{*} This is based on patients treated on this contract for their most recent course of treatment.



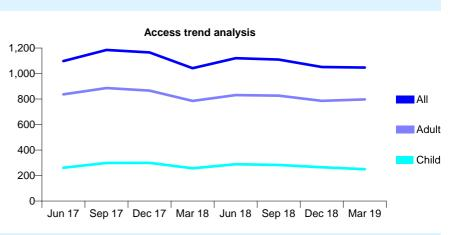
Q54 - Vital Signs At a Glance Contract Report for 116351/0001 - Year end March 2019

Name or company name	Hillary Street Dental Practice
Contract type name	GDS Contract
Purpose of contract	General
Contract start date	01/04/2011
Contract end date	

18/19 Contracted general activity (UDA)	3,560
Carry forward general activity (UDA)	-33
18/19 Contracted orthodontic activity (UOA)	0
Carry forward orthodontic activity (UOA)	0
Baseline contract value	£86,310.99

ACCESS*

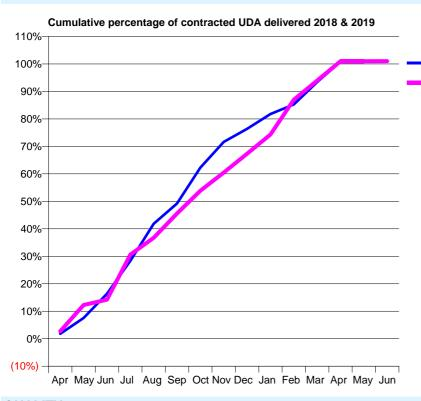




2018

2019

ACTIVITY



	Adjusted Scheduled Activ	ity (UDA)
Month	2018	2019
April	64	97
May	269	436
June	582	505
July	1,008	1,089
August	1,489	1,309
September	1,752	1,622
October	2,217	1,917
November	2,550	2,152
December	2,719	2,397
January	2,911	2,645
February	3,035	3,095
March	3,324	3,344
April	3,589	3,595
May	3,594	3,595
June	3,594	3,596

QUALITY

	Quantity	Base Number	Contract	AT	Region	England
% of FP17s for the same patient ID Re-attending within 3 months - Children		309	2.6%	9.8%	11.5%	11.8%
% of FP17s for the same patient ID Re-attending within 3 months - Adults	93	894	10.4%	14.8%	15.2%	15.7%
% of FP17s for the same patient ID Re-attending between 3 & 9 months - Children	61	309	19.7%	53.3%	60.2%	58.9%
% of FP17s for the same patient ID Re-attending between 3 & 9 months - Adults	172	894	19.2%	47.6%	51.8%	50.8%
% of FP17s for Band 1 Urgent Courses	161	1,202	13.4%	8.0%	8.1%	9.1%
% of FP17s Relating to Free Repair or Replacements	10	1,202	0.8%	0.7%	0.8%	0.8%
% of FP17s Relating to Continuations	23	1,202	1.9%	0.8%	0.9%	0.9%
% of Patients satisfied with the dentistry they have received	1	1	N/A	91.9%	92.7%	92.5%
% of Patients satisfied with the time they had to wait for an appointment	1	1	N/A	89.6%	87.4%	87.0%

^{*} This is based on patients treated on this contract for their most recent course of treatment.

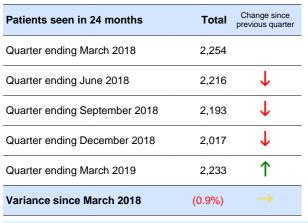


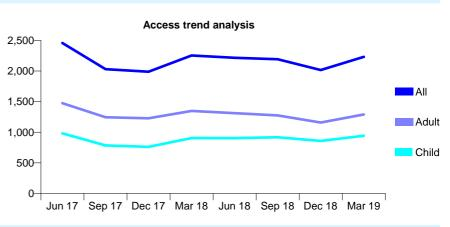
Q54 - Vital Signs At a Glance Contract Report for 116661/0001 - Year end March 2019

Name or company name	Springfield Dental Practice
Contract type name	GDS Contract
Purpose of contract	General
Contract start date	01/01/2009
Contract end date	

18/19 Contracted general activity (UDA)	8,176
Carry forward general activity (UDA)	-158
18/19 Contracted orthodontic activity (UOA)	0
Carry forward orthodontic activity (UOA)	0
Baseline contract value	£174,852.09

ACCESS*

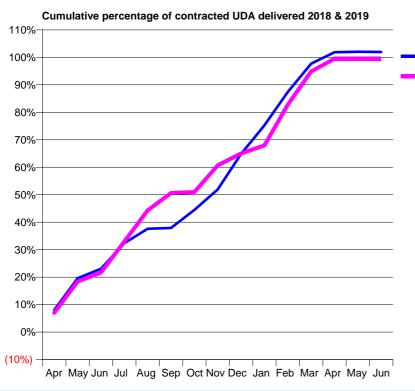




2018

2019

ACTIVITY



	Adjusted Scheduled Activ	ity (UDA)
Month	2018	2019
April	655	574
May	1,604	1,508
June	1,886	1,771
July	2,645	2,693
August	3,077	3,622
September	3,099	4,139
October	3,636	4,168
November	4,247	4,963
December	5,301	5,317
January	6,154	5,556
February	7,148	6,769
March	7,986	7,753
April	8,329	8,137
May	8,342	8,137
June	8,334	8,137
·		

QO/LETT 1						
	Quantity	Base Number	Contract	AT	Region	England
% of FP17s for the same patient ID Re-attending within 3 months - Children	47	1,119	4.2%	9.8%	11.5%	11.8%
% of FP17s for the same patient ID Re-attending within 3 months - Adults	191	1,453	13.1%	14.8%	15.2%	15.7%
% of FP17s for the same patient ID Re-attending between 3 & 9 months - Children	387	1,119	34.6%	53.3%	60.2%	58.9%
% of FP17s for the same patient ID Re-attending between 3 & 9 months - Adults	484	1,453	33.3%	47.6%	51.8%	50.8%
% of FP17s for Band 1 Urgent Courses	98	2,509	3.9%	8.0%	8.1%	9.1%
% of FP17s Relating to Free Repair or Replacements	2	2,509	0.1%	0.7%	0.8%	0.8%
% of FP17s Relating to Continuations	18	2,509	0.7%	0.8%	0.9%	0.9%
% of Patients satisfied with the dentistry they have received	1	1	N/A	91.9%	92.7%	92.5%
% of Patients satisfied with the time they had to wait for an appointment	1	1	N/A	89.6%	87.4%	87.0%

^{*} This is based on patients treated on this contract for their most recent course of treatment.

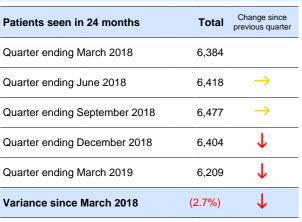


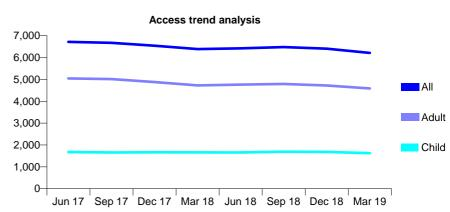
Q54 - Vital Signs At a Glance Contract Report for 120707/0001 - Year end March 2019

Name or company name	Kings Norton Dental Practice
Contract type name	GDS Contract
Purpose of contract	General
Contract start date	28/06/2013
Contract end date	

18/19 Contracted general activity (UDA)	18,339
Carry forward general activity (UDA)	-366
18/19 Contracted orthodontic activity (UOA)	0
Carry forward orthodontic activity (UOA)	0
Baseline contract value	£468,624.28

ACCESS*

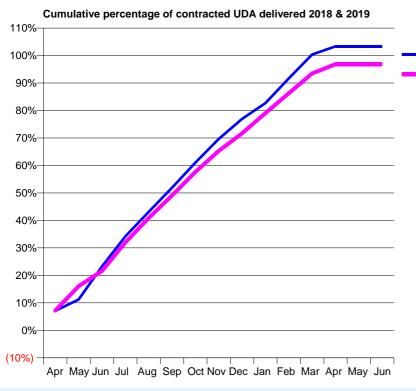




2018

2019

ACTIVITY



	Adjusted Scheduled Activ	ity (UDA)
Month	2018	2019
April	1,299	1,320
May	2,059	2,947
June	4,260	3,961
July	6,270	5,863
August	7,903	7,498
September	9,516	8,998
October	11,192	10,568
November	12,771	11,978
December	14,109	13,149
January	15,166	14,495
February	16,814	15,823
March	18,404	17,139
April	18,953	17,758
May	18,953	17,761
June	18,953	17,761

	Quantity	Base Number	Contract	AT	Region	England
% of FP17s for the same patient ID Re-attending within 3 months - Children	121	2,297	5.3%	9.8%	11.5%	11.8%
% of FP17s for the same patient ID Re-attending within 3 months - Adults	837	6,396	13.1%	14.8%	15.2%	15.7%
% of FP17s for the same patient ID Re-attending between 3 & 9 months - Children	1,413	2,297	61.5%	53.3%	60.2%	58.9%
% of FP17s for the same patient ID Re-attending between 3 & 9 months - Adults	3,408	6,396	53.3%	47.6%	51.8%	50.8%
% of FP17s for Band 1 Urgent Courses	711	8,725	8.1%	8.0%	8.1%	9.1%
% of FP17s Relating to Free Repair or Replacements	47	8,725	0.5%	0.7%	0.8%	0.8%
% of FP17s Relating to Continuations	73	8,725	0.8%	0.8%	0.9%	0.9%
% of Patients satisfied with the dentistry they have received	4	6	N/A	91.9%	92.7%	92.5%
% of Patients satisfied with the time they had to wait for an appointment	5	6	N/A	89.6%	87.4%	87.0%

^{*} This is based on patients treated on this contract for their most recent course of treatment.

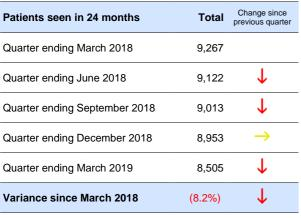


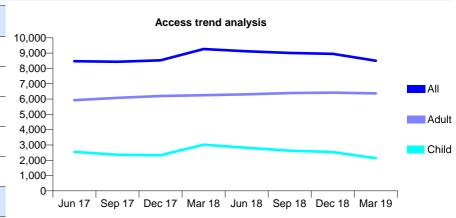
Q54 - Vital Signs At a Glance Contract Report for 121444/0001 - Year end March 2019

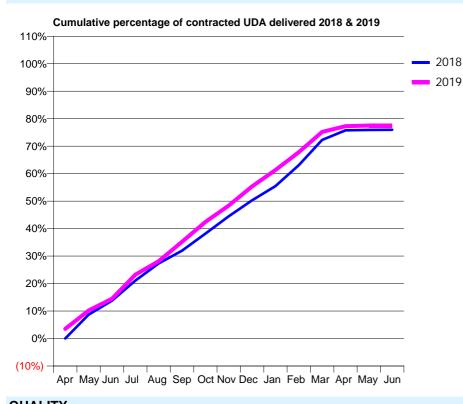
Name or company name	South Road Dental Practice
Contract type name	Pilot Contract
Purpose of contract	General
Contract start date	01/04/2009
Contract end date	

18/19 Contracted general activity (UDA)	25,349
Carry forward general activity (UDA)	0
18/19 Contracted orthodontic activity (UOA)	0
Carry forward orthodontic activity (UOA)	0
Baseline contract value	£625,915.61

ACCESS*







Adjusted Scheduled Activity (UDA)				
2018	2019			
0	888			
2,203	2,584			
3,488	3,669			
5,345	5,893			
6,927	7,134			
8,106	8,924			
9,671	10,753			
11,281	12,263			
12,743	14,026			
14,059	15,543			
15,999	17,189			
18,318	19,057			
19,207	19,586			
19,246	19,646			
19,255	19,649			
	2018 0 2,203 3,488 5,345 6,927 8,106 9,671 11,281 12,743 14,059 15,999 18,318 19,207 19,246			

QUALITY						
	Quantity	Base Number	Contract	AT	Region	England
% of FP17s for the same patient ID Re-attending within 3 months - Children	163	3,003	5.4%	9.8%	11.5%	11.8%
% of FP17s for the same patient ID Re-attending within 3 months - Adults	1,162	9,085	12.8%	14.8%	15.2%	15.7%
% of FP17s for the same patient ID Re-attending between 3 & 9 months - Children	1,740	3,003	57.9%	53.3%	60.2%	58.9%
% of FP17s for the same patient ID Re-attending between 3 & 9 months - Adults	4,938	9,085	54.4%	47.6%	51.8%	50.8%
% of FP17s for Band 1 Urgent Courses	842	11,576	7.3%	8.0%	8.1%	9.1%
% of FP17s Relating to Free Repair or Replacements	110	11,576	1.0%	0.7%	0.8%	0.8%
% of FP17s Relating to Continuations	103	11,576	0.9%	0.8%	0.9%	0.9%
% of Patients satisfied with the dentistry they have received	3	3	N/A	91.9%	92.7%	92.5%
% of Patients satisfied with the time they had to wait for an appointment	1	3	N/A	89.6%	87.4%	87.0%

^{*} This is based on patients treated on this contract for their most recent course of treatment.



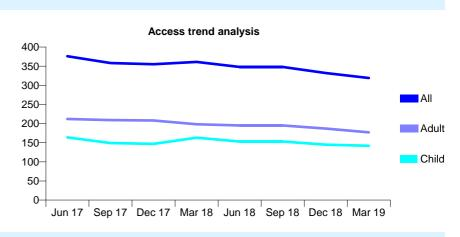
Q54 - Vital Signs At a Glance Contract Report for 121452/0001 - Year end March 2019

Name or company name	Kassam GDS Contract Partnership
Contract type name	GDS Contract
Purpose of contract	General
Contract start date	01/02/2013
Contract end date	

18/19 Contracted general activity (UDA)	750
Carry forward general activity (UDA)	0
18/19 Contracted orthodontic activity (UOA)	0
Carry forward orthodontic activity (UOA)	0
Baseline contract value	£21,548.69

ACCESS*

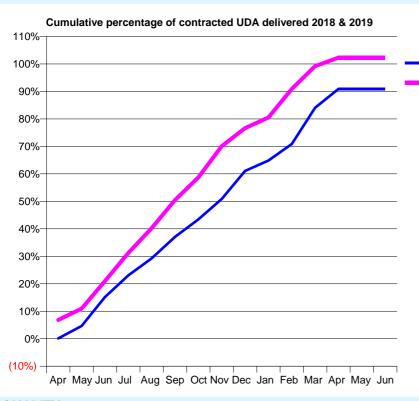
Patients seen in 24 months	Total	Change since previous quarter
Quarter ending March 2018	361	
Quarter ending June 2018	348	1
Quarter ending September 2018	348	\rightarrow
Quarter ending December 2018	332	1
Quarter ending March 2019	319	1
Variance since March 2018	(11.6%)	Ţ



2018

2019

ACTIVITY



	Adjusted Scheduled Activit	y (UDA)
Month	2018	2019
April	1	51
May	46	82
June	152	157
July	231	234
August	293	302
September	371	378
October	435	441
November	509	526
December	611	575
January	649	604
February	709	682
March	841	744
April	909	767
May	909	767
June	909	767

QUALITY

QO/LETT						
	Quantity	Base Number	Contract	AT	Region	England
% of FP17s for the same patient ID Re-attending within 3 months - Children	8	159	5.0%	9.8%	11.5%	11.8%
% of FP17s for the same patient ID Re-attending within 3 months - Adults	14	186	7.5%	14.8%	15.2%	15.7%
% of FP17s for the same patient ID Re-attending between 3 & 9 months - Children	76	159	47.8%	53.3%	60.2%	58.9%
% of FP17s for the same patient ID Re-attending between 3 & 9 months - Adults	94	186	50.5%	47.6%	51.8%	50.8%
% of FP17s for Band 1 Urgent Courses	11	330	3.3%	8.0%	8.1%	9.1%
% of FP17s Relating to Free Repair or Replacements	2	330	0.6%	0.7%	0.8%	0.8%
% of FP17s Relating to Continuations	5	330	1.5%	0.8%	0.9%	0.9%
% of Patients satisfied with the dentistry they have received	0	0	N/A	91.9%	92.7%	92.5%
% of Patients satisfied with the time they had to wait for an appointment	0	0	N/A	89.6%	87.4%	87.0%

^{*} This is based on patients treated on this contract for their most recent course of treatment.



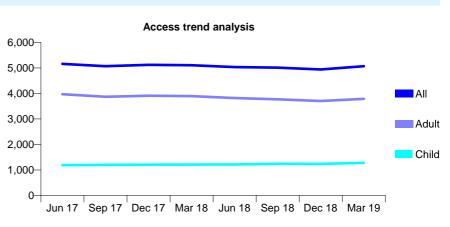
Q54 - Vital Signs At a Glance Contract Report for 121460/0001 - Year end March 2019

Name or company name	Rooprai-Rooprai and Associates
Contract type name	GDS Contract
Purpose of contract	General
Contract start date	01/12/2011
Contract end date	

18/19 Contracted general activity (UDA)	14,616
Carry forward general activity (UDA)	-292
18/19 Contracted orthodontic activity (UOA)	0
Carry forward orthodontic activity (UOA)	0
Baseline contract value	£409,011.62

ACCESS*

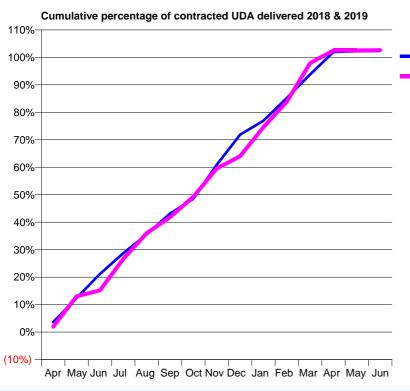




2018

2019

ACTIVITY



Adjusted Scheduled Activity (UDA)				
Month	2018	2019		
April	535	292		
May	1,821	1,905		
June	3,093	2,219		
July	4,200	3,897		
August	5,197	5,265		
September	6,301	6,109		
October	7,091	7,199		
November	8,905	8,701		
December	10,501	9,354		
January	11,242	10,904		
February	12,451	12,255		
March	13,705	14,311		
April	14,900	14,979		
May	14,939	14,979		
June	14,955	14,998		

QO/LETT 1						
	Quantity	Base Number	Contract	AT	Region	England
% of FP17s for the same patient ID Re-attending within 3 months - Children	53	1,576	3.4%	9.8%	11.5%	11.8%
% of FP17s for the same patient ID Re-attending within 3 months - Adults	566	5,067	11.2%	14.8%	15.2%	15.7%
% of FP17s for the same patient ID Re-attending between 3 & 9 months - Children	783	1,576	49.7%	53.3%	60.2%	58.9%
% of FP17s for the same patient ID Re-attending between 3 & 9 months - Adults	2,543	5,067	50.2%	47.6%	51.8%	50.8%
% of FP17s for Band 1 Urgent Courses	203	6,450	3.1%	8.0%	8.1%	9.1%
% of FP17s Relating to Free Repair or Replacements	50	6,450	0.8%	0.7%	0.8%	0.8%
% of FP17s Relating to Continuations	35	6,450	0.5%	0.8%	0.9%	0.9%
% of Patients satisfied with the dentistry they have received	0	0	N/A	91.9%	92.7%	92.5%
% of Patients satisfied with the time they had to wait for an appointment	0	0	N/A	89.6%	87.4%	87.0%

^{*} This is based on patients treated on this contract for their most recent course of treatment.



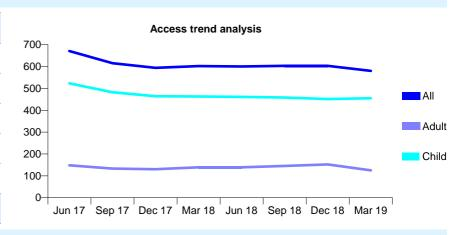
Q54 - Vital Signs At a Glance Contract Report for 122068/0001 - Year end March 2019

Name or company name	Jandu, Bhambra and Payne
Contract type name	GDS Contract
Purpose of contract	General and Orthodontic
Contract start date	01/04/2014
Contract end date	

18/19 Contracted general activity (UDA)	1,413
Carry forward general activity (UDA)	0
18/19 Contracted orthodontic activity (UOA)	534
Carry forward orthodontic activity (UOA)	7
Baseline contract value	£72,446.99

ACCESS*

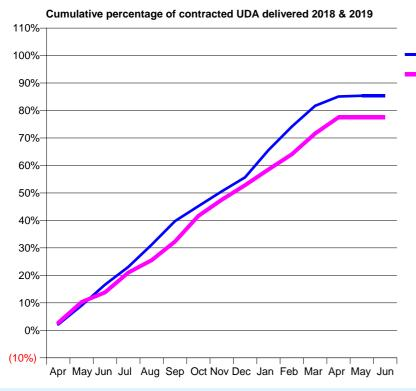
Patients seen in 24 months	Total	Change since previous quarter
Quarter ending March 2018	602	
Quarter ending June 2018	600	\rightarrow
Quarter ending September 2018	603	\rightarrow
Quarter ending December 2018	603	\rightarrow
Quarter ending March 2019	580	1
Variance since March 2018	(3.7%)	↓



2018

2019

ACTIVITY



Adjusted Scheduled Activity (UDA)				
Month	2018	2019		
April	30	39		
May	128	145		
June	234	195		
July	326	297		
August	440	361		
September	562	456		
October	638	588		
November	715	671		
December	787	746		
January	926	827		
February	1,047	905		
March	1,154	1,012		
April	1,202	1,095		
May	1,206	1,095		
June	1,206	1,095		

QUALITY

	Quantity	Base Number	Contract	AT	Region	England
% of FP17s for the same patient ID Re-attending within 3 months - Children	72	793	9.1%	9.8%	11.5%	11.8%
% of FP17s for the same patient ID Re-attending within 3 months - Adults	17	100	17.0%	14.8%	15.2%	15.7%
% of FP17s for the same patient ID Re-attending between 3 & 9 months - Children	496	793	62.5%	53.3%	60.2%	58.9%
% of FP17s for the same patient ID Re-attending between 3 & 9 months - Adults	49	100	49.0%	47.6%	51.8%	50.8%
% of FP17s for Band 1 Urgent Courses	22	814	2.7%	8.0%	8.1%	9.1%
% of FP17s Relating to Free Repair or Replacements	0	814	0.0%	0.7%	0.8%	0.8%
% of FP17s Relating to Continuations	17	814	2.1%	0.8%	0.9%	0.9%
% of Patients satisfied with the dentistry they have received	0	0	N/A	91.9%	92.7%	92.5%
% of Patients satisfied with the time they had to wait for an appointment	0	0	N/A	89.6%	87.4%	87.0%

^{*} This is based on patients treated on this contract for their most recent course of treatment.

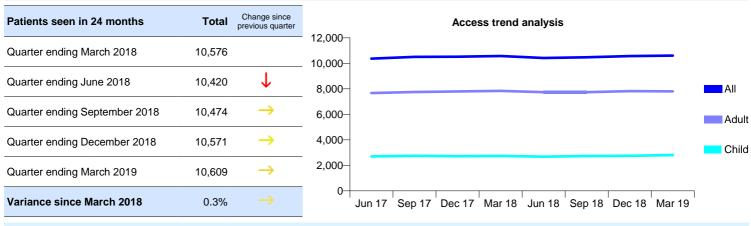


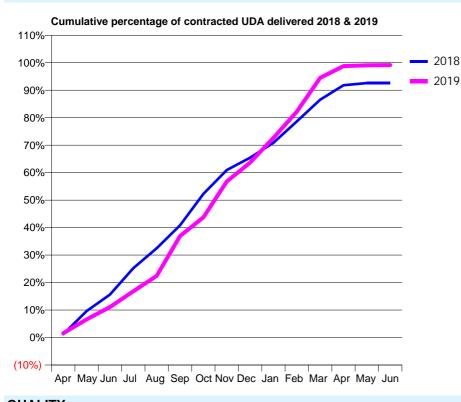
Q54 - Vital Signs At a Glance Contract Report for 122084/0001 - Year end March 2019

Name or company name	Antrim House Dental Practice
Contract type name	GDS Contract
Purpose of contract	General
Contract start date	01/08/2012
Contract end date	

18/19 Contracted general activity (UDA)	36,131
Carry forward general activity (UDA)	0
18/19 Contracted orthodontic activity (UOA)	0
Carry forward orthodontic activity (UOA)	0
Baseline contract value	£959,932.22

ACCESS*





	Adjusted Scheduled Activ	vity (UDA)
Month	2018	2019
April	445	562
May	3,477	2,377
June	5,646	4,003
July	9,114	6,085
August	11,736	8,108
September	14,751	13,337
October	18,885	15,797
November	22,023	20,513
December	23,642	22,994
January	25,608	26,245
February	28,411	29,698
March	31,264	34,140
April	33,169	35,685
May	33,452	35,789
June	33,455	35,822

QUALITY						
	Quantity	Base Number	Contract	AT	Region	England
% of FP17s for the same patient ID Re-attending within 3 months - Children	350	4,192	8.3%	9.8%	11.5%	11.8%
% of FP17s for the same patient ID Re-attending within 3 months - Adults	1,848	11,277	16.4%	14.8%	15.2%	15.7%
% of FP17s for the same patient ID Re-attending between 3 $&9$ months - Children	2,454	4,192	58.5%	53.3%	60.2%	58.9%
% of FP17s for the same patient ID Re-attending between 3 $&9$ months - Adults	6,093	11,277	54.0%	47.6%	51.8%	50.8%
% of FP17s for Band 1 Urgent Courses	1,420	14,891	9.5%	8.0%	8.1%	9.1%
% of FP17s Relating to Free Repair or Replacements	95	14,891	0.6%	0.7%	0.8%	0.8%
% of FP17s Relating to Continuations	46	14,891	0.3%	0.8%	0.9%	0.9%
% of Patients satisfied with the dentistry they have received	4	4	N/A	91.9%	92.7%	92.5%
% of Patients satisfied with the time they had to wait for an appointment	4	4	N/A	89.6%	87.4%	87.0%

^{*} This is based on patients treated on this contract for their most recent course of treatment.



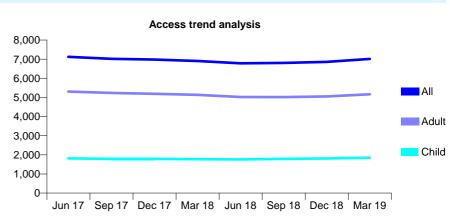
Q54 - Vital Signs At a Glance Contract Report for 122769/0001 - Year end March 2019

Name or company name	Rees Dental Practice
Contract type name	GDS Contract
Purpose of contract	General
Contract start date	01/12/2010
Contract end date	

18/19 Contracted general activity (UDA)	22,098
Carry forward general activity (UDA)	411
18/19 Contracted orthodontic activity (UOA)	0
Carry forward orthodontic activity (UOA)	0
Baseline contract value	£575,934.89

ACCESS*

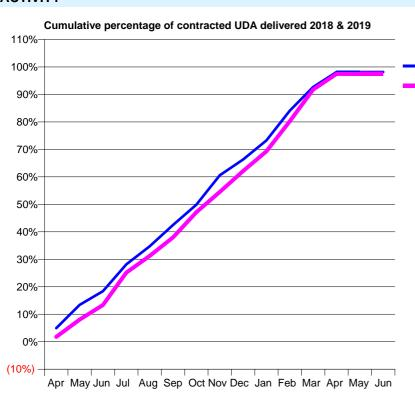




2018

2019

ACTIVITY



	Adjusted Scheduled Activ	ity (UDA)
Month	2018	2019
April	1,092	389
May	2,965	1,783
June	4,061	2,954
July	6,217	5,557
August	7,676	6,903
September	9,389	8,388
October	11,023	10,415
November	13,384	12,040
December	14,648	13,727
January	16,185	15,311
February	18,584	17,732
March	20,482	20,273
April	21,684	21,531
May	21,684	21,530
June	21,687	21,529

	Quantity	Base Number	Contract	AT	Region	England
% of FP17s for the same patient ID Re-attending within 3 months - Children	157	2,545	6.2%	9.8%	11.5%	11.8%
% of FP17s for the same patient ID Re-attending within 3 months - Adults	755	6,566	11.5%	14.8%	15.2%	15.7%
% of FP17s for the same patient ID Re-attending between 3 & 9 months - Children	1,413	2,545	55.5%	53.3%	60.2%	58.9%
% of FP17s for the same patient ID Re-attending between 3 & 9 months - Adults	3,342	6,566	50.9%	47.6%	51.8%	50.8%
% of FP17s for Band 1 Urgent Courses	316	9,129	3.5%	8.0%	8.1%	9.1%
% of FP17s Relating to Free Repair or Replacements	99	9,129	1.1%	0.7%	0.8%	0.8%
% of FP17s Relating to Continuations	147	9,129	1.6%	0.8%	0.9%	0.9%
% of Patients satisfied with the dentistry they have received	0	0	N/A	91.9%	92.7%	92.5%
% of Patients satisfied with the time they had to wait for an appointment	0	0	N/A	89.6%	87.4%	87.0%

^{*} This is based on patients treated on this contract for their most recent course of treatment.

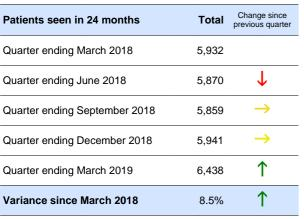


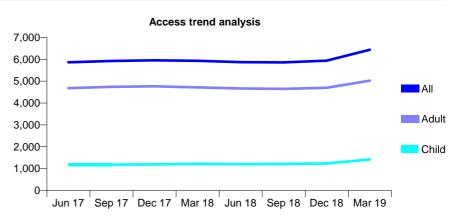
Q54 - Vital Signs At a Glance Contract Report for 125008/0001 - Year end March 2019

Name or company name	Briars Dental Practice
Contract type name	GDS Contract
Purpose of contract	General and Orthodontic
Contract start date	01/04/2006
Contract end date	

18/19 Contracted general activity (UDA)	18,492
Carry forward general activity (UDA)	-298
18/19 Contracted orthodontic activity (UOA)	1,763
Carry forward orthodontic activity (UOA)	25
Baseline contract value	£570,446.34

ACCESS*

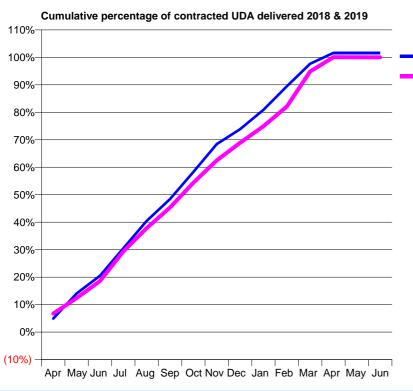




2018

2019

ACTIVITY



	Adjusted Scheduled Activ	vity (UDA)
Month	2018	2019
April	915	1,249
May	2,604	2,289
June	3,789	3,433
July	5,645	5,427
August	7,484	6,999
September	8,953	8,384
October	10,778	10,053
November	12,653	11,554
December	13,654	12,738
January	14,957	13,857
February	16,537	15,181
March	18,061	17,533
April	18,789	18,498
May	18,790	18,494
June	18,790	18,490

	Quantity	Base Number	Contract	AT	Region	England
% of FP17s for the same patient ID Re-attending within 3 months - Children	116	1,926	6.0%	9.8%	11.5%	11.8%
% of FP17s for the same patient ID Re-attending within 3 months - Adults	744	6,591	11.3%	14.8%	15.2%	15.7%
% of FP17s for the same patient ID Re-attending between 3 & 9 months - Children	903	1,926	46.9%	53.3%	60.2%	58.9%
% of FP17s for the same patient ID Re-attending between 3 & 9 months - Adults	3,466	6,591	52.6%	47.6%	51.8%	50.8%
% of FP17s for Band 1 Urgent Courses	432	8,442	5.1%	8.0%	8.1%	9.1%
% of FP17s Relating to Free Repair or Replacements	69	8,442	0.8%	0.7%	0.8%	0.8%
% of FP17s Relating to Continuations	57	8,442	0.7%	0.8%	0.9%	0.9%
% of Patients satisfied with the dentistry they have received	4	4	N/A	91.9%	92.7%	92.5%
% of Patients satisfied with the time they had to wait for an appointment	4	4	N/A	89.6%	87.4%	87.0%

^{*} This is based on patients treated on this contract for their most recent course of treatment.

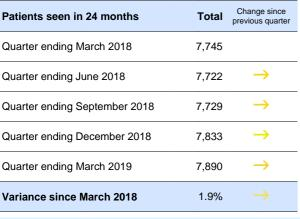


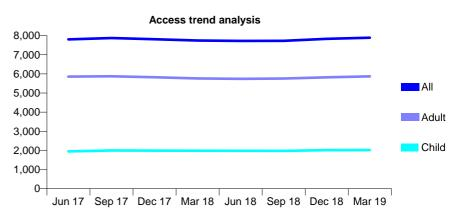
Q54 - Vital Signs At a Glance Contract Report for 126543/0001 - Year end March 2019

Name or company name	Amblecote Dental Care
Contract type name	Pilot Contract
Purpose of contract	General and Orthodontic
Contract start date	01/10/2014
Contract end date	

18/19 Contracted general activity (UDA)	21,139
Carry forward general activity (UDA)	0
18/19 Contracted orthodontic activity (UOA)	1,699
Carry forward orthodontic activity (UOA)	-35
Baseline contract value	£798,368.95

ACCESS*

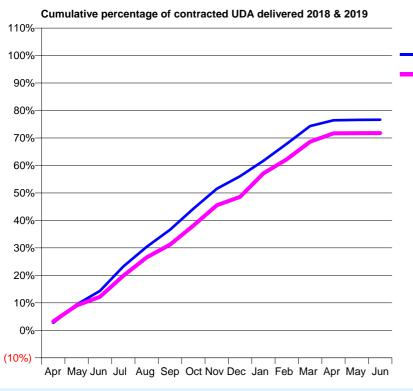




2018

2019

ACTIVITY



Adjusted Scheduled Activity (UDA)				
Month	2018	2019		
April	577	682		
May	1,989	1,909		
June	3,033	2,576		
July	4,913	4,192		
August	6,426	5,613		
September	7,739	6,587		
October	9,352	8,054		
November	10,887	9,623		
December	11,852	10,268		
January	13,041	12,078		
February	14,351	13,162		
March	15,713	14,506		
April	16,156	15,153		
May	16,187	15,167		
June	16,198	15,170		

	Quantity	Base Number	Contract	AT	Region	England
% of FP17s for the same patient ID Re-attending within 3 months - Children	220	3,245	6.8%	9.8%	11.5%	11.8%
% of FP17s for the same patient ID Re-attending within 3 months - Adults	638	6,667	9.6%	14.8%	15.2%	15.7%
% of FP17s for the same patient ID Re-attending between 3 & 9 months - Children	1,838	3,245	56.6%	53.3%	60.2%	58.9%
% of FP17s for the same patient ID Re-attending between 3 & 9 months - Adults	2,344	6,667	35.2%	47.6%	51.8%	50.8%
% of FP17s for Band 1 Urgent Courses	164	9,610	1.7%	8.0%	8.1%	9.1%
% of FP17s Relating to Free Repair or Replacements	58	9,610	0.6%	0.7%	0.8%	0.8%
% of FP17s Relating to Continuations	73	9,610	0.8%	0.8%	0.9%	0.9%
% of Patients satisfied with the dentistry they have received	1	1	N/A	91.9%	92.7%	92.5%
% of Patients satisfied with the time they had to wait for an appointment	1	1	N/A	89.6%	87.4%	87.0%

^{*} This is based on patients treated on this contract for their most recent course of treatment.



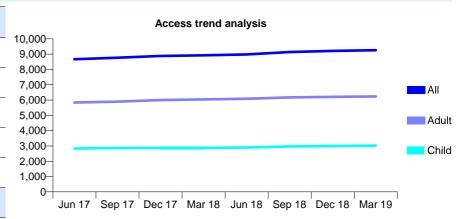
Q54 - Vital Signs At a Glance Contract Report for 127930/0001 - Year end March 2019

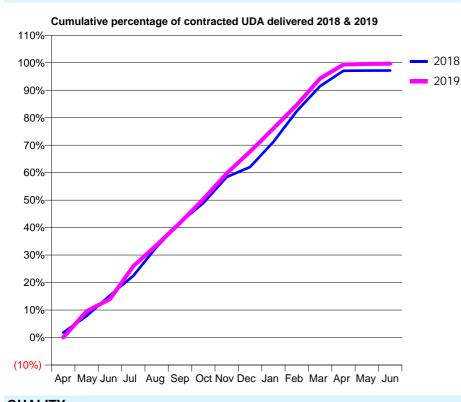
Name or company name	Dr R Patel & Dr D Patel & Dr P S Dogra
Contract type name	GDS Contract
Purpose of contract	General
Contract start date	02/07/2010
Contract end date	

18/19 Contracted general activity (UDA)	23,248
Carry forward general activity (UDA)	662
18/19 Contracted orthodontic activity (UOA)	0
Carry forward orthodontic activity (UOA)	0
Baseline contract value	£642,710.68

ACCESS*







	Adjusted Scheduled Activity (UDA)				
Month	2018	2019			
April	413	14			
May	1,824	2,227			
June	3,557	3,254			
July	5,228	6,041			
August	7,677	7,830			
September	9,723	9,698			
October	11,380	11,711			
November	13,590	13,885			
December	14,423	15,730			
January	16,555	17,688			
February	19,157	19,685			
March	21,268	21,919			
April	22,569	23,102			
May	22,582	23,143			
June	22,585	23,166			

QUALITY						
	Quantity	Base Number	Contract	AT	Region	England
% of FP17s for the same patient ID Re-attending within 3 months - Children	189	3,921	4.8%	9.8%	11.5%	11.8%
% of FP17s for the same patient ID Re-attending within 3 months - Adults	906	7,492	12.1%	14.8%	15.2%	15.7%
% of FP17s for the same patient ID Re-attending between 3 & 9 months - Children	1,985	3,921	50.6%	53.3%	60.2%	58.9%
% of FP17s for the same patient ID Re-attending between 3 & 9 months - Adults	3,562	7,492	47.5%	47.6%	51.8%	50.8%
% of FP17s for Band 1 Urgent Courses	1,009	11,320	8.9%	8.0%	8.1%	9.1%
% of FP17s Relating to Free Repair or Replacements	21	11,320	0.2%	0.7%	0.8%	0.8%
% of FP17s Relating to Continuations	28	11,320	0.2%	0.8%	0.9%	0.9%
% of Patients satisfied with the dentistry they have received	3	3	N/A	91.9%	92.7%	92.5%
% of Patients satisfied with the time they had to wait for an appointment	2	3	N/A	89.6%	87.4%	87.0%

^{*} This is based on patients treated on this contract for their most recent course of treatment.

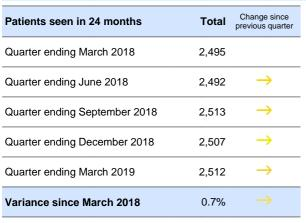


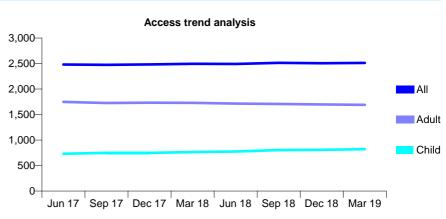
Q54 - Vital Signs At a Glance Contract Report for 129321/0001 - Year end March 2019

Name or company name	Smile By Smile Dental
Contract type name	GDS Contract
Purpose of contract	General and Orthodontic
Contract start date	01/08/2011
Contract end date	

18/19 Contracted general activity (UDA)	8,806
Carry forward general activity (UDA)	70
18/19 Contracted orthodontic activity (UOA)	227
Carry forward orthodontic activity (UOA)	-4
Baseline contract value	£220,573.87

ACCESS*

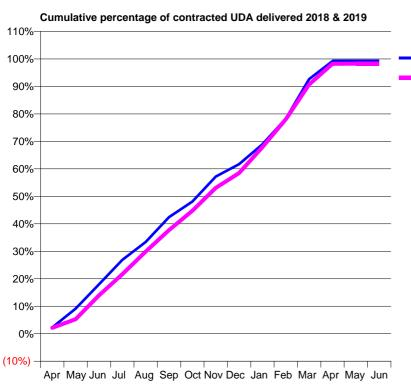




2018

2019

ACTIVITY



Adjusted Scheduled Activity (UDA)					
Month	2018	2019			
April	203	188			
May	804	467			
June	1,582	1,228			
July	2,366	1,906			
August	2,940	2,634			
September	3,736	3,320			
October	4,237	3,940			
November	5,036	4,675			
December	5,433	5,149			
January	6,073	5,980			
February	6,893	6,872			
March	8,159	7,987			
April	8,734	8,649			
May	8,734	8,654			
June	8,736	8,654			

QUALITY

	Quantity	Base Number	Contract	AT	Region	England
% of FP17s for the same patient ID Re-attending within 3 months - Children	168	1,537	10.9%	9.8%	11.5%	11.8%
% of FP17s for the same patient ID Re-attending within 3 months - Adults	379	2,893	13.1%	14.8%	15.2%	15.7%
% of FP17s for the same patient ID Re-attending between 3 & 9 months - Children	1,034	1,537	67.3%	53.3%	60.2%	58.9%
% of FP17s for the same patient ID Re-attending between 3 & 9 months - Adults	2,003	2,893	69.2%	47.6%	51.8%	50.8%
% of FP17s for Band 1 Urgent Courses	202	4,405	4.6%	8.0%	8.1%	9.1%
% of FP17s Relating to Free Repair or Replacements	5	4,405	0.1%	0.7%	0.8%	0.8%
% of FP17s Relating to Continuations	1	4,405	0.0%	0.8%	0.9%	0.9%
% of Patients satisfied with the dentistry they have received	1	1	N/A	91.9%	92.7%	92.5%
% of Patients satisfied with the time they had to wait for an appointment	1	1	N/A	89.6%	87.4%	87.0%

^{*} This is based on patients treated on this contract for their most recent course of treatment.



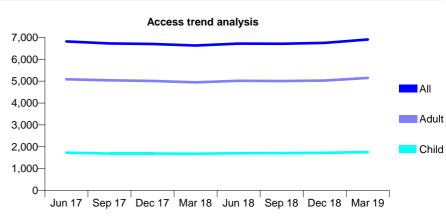
Q54 - Vital Signs At a Glance Contract Report for 130257/0001 - Year end March 2019

Name or company name	Knowle & Dorridge Dental Practice
Contract type name	GDS Contract
Purpose of contract	General
Contract start date	01/04/2015
Contract end date	

18/19 Contracted general activity (UDA)	14,442
Carry forward general activity (UDA)	-78
18/19 Contracted orthodontic activity (UOA)	0
Carry forward orthodontic activity (UOA)	0
Baseline contract value	£359,456.98

ACCESS*

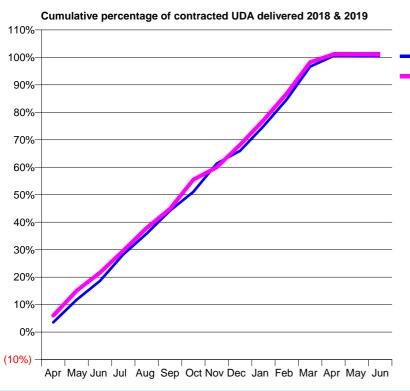




2018

2019

ACTIVITY



	Adjusted Scheduled Activ	ity (UDA)
Month	2018	2019
April	509	868
May	1,702	2,177
June	2,691	3,124
July	4,089	4,284
August	5,181	5,481
September	6,383	6,481
October	7,377	8,014
November	8,858	8,660
December	9,526	9,845
January	10,822	11,137
February	12,232	12,549
March	13,955	14,187
April	14,518	14,603
May	14,520	14,602
June	14,520	14,599

QUALITY

QO/LLITT						
	Quantity	Base Number	Contract	AT	Region	England
% of FP17s for the same patient ID Re-attending within 3 months - Children	177	2,618	6.8%	9.8%	11.5%	11.8%
% of FP17s for the same patient ID Re-attending within 3 months - Adults	1,018	6,947	14.7%	14.8%	15.2%	15.7%
% of FP17s for the same patient ID Re-attending between 3 & 9 months - Children	1,564	2,618	59.7%	53.3%	60.2%	58.9%
% of FP17s for the same patient ID Re-attending between 3 & 9 months - Adults	3,496	6,947	50.3%	47.6%	51.8%	50.8%
% of FP17s for Band 1 Urgent Courses	874	8,588	10.2%	8.0%	8.1%	9.1%
% of FP17s Relating to Free Repair or Replacements	72	8,588	0.8%	0.7%	0.8%	0.8%
% of FP17s Relating to Continuations	36	8,588	0.4%	0.8%	0.9%	0.9%
% of Patients satisfied with the dentistry they have received	2	2	N/A	91.9%	92.7%	92.5%
% of Patients satisfied with the time they had to wait for an appointment	2	2	N/A	89.6%	87.4%	87.0%

^{*} This is based on patients treated on this contract for their most recent course of treatment.



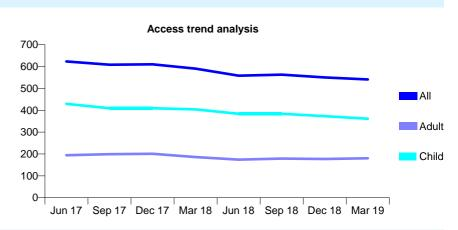
Q54 - Vital Signs At a Glance Contract Report for 130842/0001 - Year end March 2019

Name or company name	Mr P H McCullough & Mrs S J McCullough
Contract type name	GDS Contract
Purpose of contract	General
Contract start date	01/04/2006
Contract end date	

18/19 Contracted general activity (UDA)	1,290
Carry forward general activity (UDA)	0
18/19 Contracted orthodontic activity (UOA)	0
Carry forward orthodontic activity (UOA)	0
Baseline contract value	£37,067.33

ACCESS*

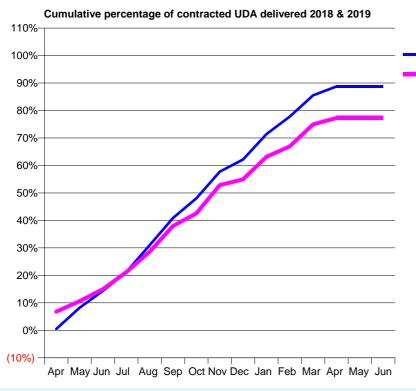
Patients seen in 24 months	Total	Change since previous quarter
Quarter ending March 2018	590	
Quarter ending June 2018	558	1
Quarter ending September 2018	563	\rightarrow
Quarter ending December 2018	550	1
Quarter ending March 2019	541	1
Variance since March 2018	(8.3%)	\



2018

2019

ACTIVITY



	Adjusted Scheduled Activi	ty (UDA)
Month	2018	2019
April	6	88
May	106	137
June	185	193
July	274	273
August	400	369
September	527	490
October	620	549
November	745	682
December	802	709
January	921	815
February	1,004	863
March	1,103	967
April	1,145	997
May	1,145	997
June	1,145	997

	Quantity	Base Number	Contract	AT	Region	England
% of FP17s for the same patient ID Re-attending within 3 months - Children	39	572	6.8%	9.8%	11.5%	11.8%
% of FP17s for the same patient ID Re-attending within 3 months - Adults	6	130	4.6%	14.8%	15.2%	15.7%
% of FP17s for the same patient ID Re-attending between 3 & 9 months - Children	382	572	66.8%	53.3%	60.2%	58.9%
% of FP17s for the same patient ID Re-attending between 3 & 9 months - Adults	83	130	63.8%	47.6%	51.8%	50.8%
% of FP17s for Band 1 Urgent Courses	24	696	3.4%	8.0%	8.1%	9.1%
% of FP17s Relating to Free Repair or Replacements	0	696	0.0%	0.7%	0.8%	0.8%
% of FP17s Relating to Continuations	8	696	1.1%	0.8%	0.9%	0.9%
% of Patients satisfied with the dentistry they have received	0	0	N/A	91.9%	92.7%	92.5%
% of Patients satisfied with the time they had to wait for an appointment	0	0	N/A	89.6%	87.4%	87.0%

^{*} This is based on patients treated on this contract for their most recent course of treatment.

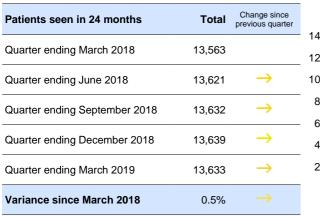


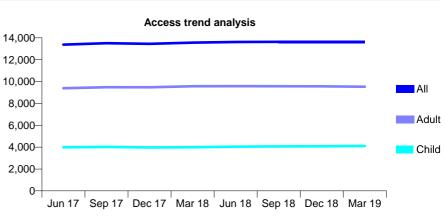
Q54 - Vital Signs At a Glance Contract Report for 131342/0001 - Year end March 2019

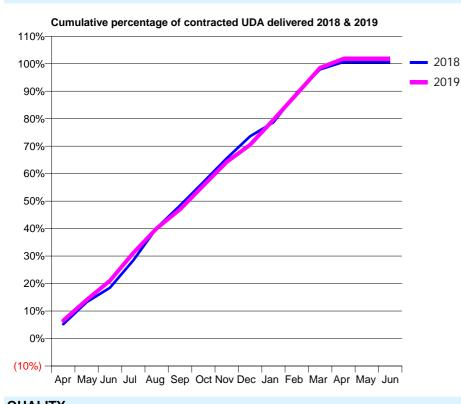
Name or company name	Camila Pema Dhaya & Jatinder Kaur
Contract type name	GDS Contract
Purpose of contract	General and Orthodontic
Contract start date	01/04/2010
Contract end date	

18/19 Contracted general activity (UDA)	44,254
Carry forward general activity (UDA)	-273
18/19 Contracted orthodontic activity (UOA)	1,091
Carry forward orthodontic activity (UOA)	16
Baseline contract value	£1,351,951.97

ACCESS*







	Adjusted Scheduled Acti	ivity (UDA)
Month	2018	2019
April	2,308	2,893
May	5,863	6,225
June	8,174	9,317
July	12,607	13,788
August	17,803	17,742
September	21,418	20,794
October	25,184	24,628
November	29,034	28,439
December	32,554	31,190
January	34,807	35,226
February	39,597	39,380
March	43,348	43,608
April	44,534	45,060
Мау	44,528	45,057
June	44,527	45,056

QUALITY						
	Quantity	Base Number	Contract	AT	Region	England
% of FP17s for the same patient ID Re-attending within 3 months - Children	779	6,025	12.9%	9.8%	11.5%	11.8%
% of FP17s for the same patient ID Re-attending within 3 months - Adults	2,561	13,368	19.2%	14.8%	15.2%	15.7%
% of FP17s for the same patient ID Re-attending between 3 & 9 months - Children	3,076	6,025	51.1%	53.3%	60.2%	58.9%
% of FP17s for the same patient ID Re-attending between 3 & 9 months - Adults	6,567	13,368	49.1%	47.6%	51.8%	50.8%
% of FP17s for Band 1 Urgent Courses	1,199	17,847	6.7%	8.0%	8.1%	9.1%
% of FP17s Relating to Free Repair or Replacements	257	17,847	1.4%	0.7%	0.8%	0.8%
% of FP17s Relating to Continuations	88	17,847	0.5%	0.8%	0.9%	0.9%
% of Patients satisfied with the dentistry they have received	1	1	N/A	91.9%	92.7%	92.5%
% of Patients satisfied with the time they had to wait for an appointment	1	1	N/A	89.6%	87.4%	87.0%

^{*} This is based on patients treated on this contract for their most recent course of treatment.

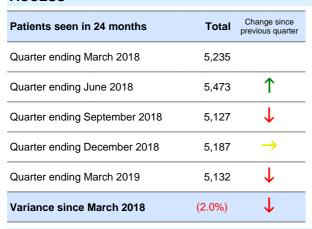


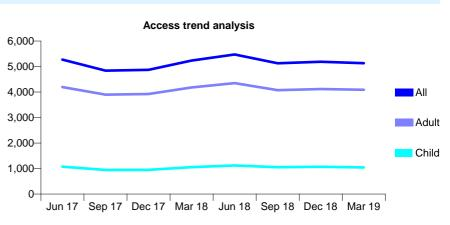
Q54 - Vital Signs At a Glance Contract Report for 132780/0001 - Year end March 2019

Name or company name	Kingswinford Health Centre 1
Contract type name	GDS Contract
Purpose of contract	General
Contract start date	01/09/2014
Contract end date	

18/19 Contracted general activity (UDA)	14,554
Carry forward general activity (UDA)	429
18/19 Contracted orthodontic activity (UOA)	0
Carry forward orthodontic activity (UOA)	0
Baseline contract value	£357,497.84

ACCESS*

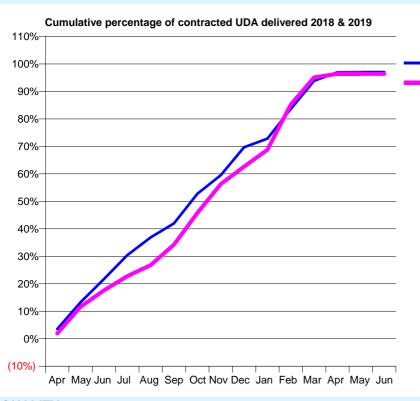




2018

2019

ACTIVITY



	Adjusted Scheduled Activ	rity (UDA)
Month	2018	2019
April	518	279
May	1,935	1,698
June	3,159	2,560
July	4,429	3,316
August	5,368	3,901
September	6,111	4,986
October	7,679	6,661
November	8,663	8,193
December	10,141	9,114
January	10,599	10,013
February	12,169	12,404
March	13,663	13,838
April	14,113	14,029
May	14,123	14,030
June	14,125	14,026
	,	

QUALITY

407.						
	Quantity	Base Number	Contract	AT	Region	England
% of FP17s for the same patient ID Re-attending within 3 months - Children	110	1,664	6.6%	9.8%	11.5%	11.8%
% of FP17s for the same patient ID Re-attending within 3 months - Adults	609	5,869	10.4%	14.8%	15.2%	15.7%
% of FP17s for the same patient ID Re-attending between 3 & 9 months - Children	809	1,664	48.6%	53.3%	60.2%	58.9%
% of FP17s for the same patient ID Re-attending between 3 & 9 months - Adults	2,820	5,869	48.0%	47.6%	51.8%	50.8%
% of FP17s for Band 1 Urgent Courses	411	7,365	5.6%	8.0%	8.1%	9.1%
% of FP17s Relating to Free Repair or Replacements	40	7,365	0.5%	0.7%	0.8%	0.8%
% of FP17s Relating to Continuations	18	7,365	0.2%	0.8%	0.9%	0.9%
% of Patients satisfied with the dentistry they have received	2	3	N/A	91.9%	92.7%	92.5%
% of Patients satisfied with the time they had to wait for an appointment	3	3	N/A	89.6%	87.4%	87.0%

^{*} This is based on patients treated on this contract for their most recent course of treatment.

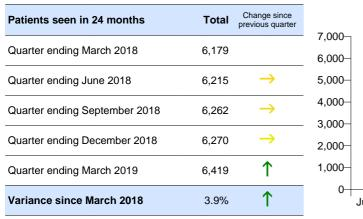


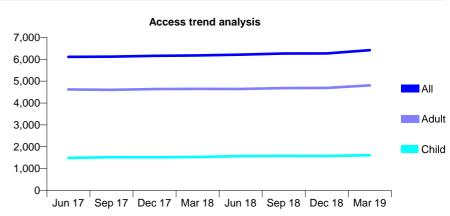
Q54 - Vital Signs At a Glance Contract Report for 133507/0001 - Year end March 2019

Name or company name	Castle Bromwich Dental Care
Contract type name	GDS Contract
Purpose of contract	General
Contract start date	01/10/2012
Contract end date	

18/19 Contracted general activity (UDA)	17,362
Carry forward general activity (UDA)	-267
18/19 Contracted orthodontic activity (UOA)	0
Carry forward orthodontic activity (UOA)	0
Baseline contract value	£427,873.98

ACCESS*

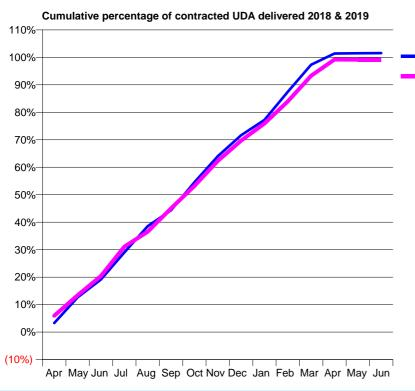




2018

2019

ACTIVITY



	Adjusted Scheduled Activ	vity (UDA)
Month	2018	2019
April	577	1,034
May	2,195	2,328
June	3,327	3,548
July	5,031	5,400
August	6,693	6,344
September	7,701	7,813
October	9,467	9,227
November	11,110	10,813
December	12,435	12,099
January	13,409	13,176
February	15,186	14,579
March	16,893	16,199
April	17,605	17,227
May	17,617	17,215
June	17,630	17,212

407.						
	Quantity	Base Number	Contract	AT	Region	England
% of FP17s for the same patient ID Re-attending within 3 months - Children	124	2,157	5.7%	9.8%	11.5%	11.8%
% of FP17s for the same patient ID Re-attending within 3 months - Adults	783	6,018	13.0%	14.8%	15.2%	15.7%
% of FP17s for the same patient ID Re-attending between 3 & 9 months - Children	1,218	2,157	56.5%	53.3%	60.2%	58.9%
% of FP17s for the same patient ID Re-attending between 3 & 9 months - Adults	3,075	6,018	51.1%	47.6%	51.8%	50.8%
% of FP17s for Band 1 Urgent Courses	555	8,077	6.9%	8.0%	8.1%	9.1%
% of FP17s Relating to Free Repair or Replacements	59	8,077	0.7%	0.7%	0.8%	0.8%
% of FP17s Relating to Continuations	69	8,077	0.9%	0.8%	0.9%	0.9%
% of Patients satisfied with the dentistry they have received	0	0	N/A	91.9%	92.7%	92.5%
% of Patients satisfied with the time they had to wait for an appointment	0	0	N/A	89.6%	87.4%	87.0%

^{*} This is based on patients treated on this contract for their most recent course of treatment.

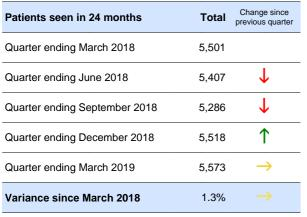


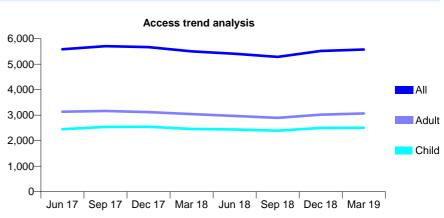
Q54 - Vital Signs At a Glance Contract Report for 133698/0001 - Year end March 2019

Name or company name	Synergy Dental Practice Limited
Contract type name	PDS Plus Contract
Purpose of contract	General
Contract start date	01/10/2010
Contract end date	31/10/2020

18/19 Contracted general activity (UDA)	12,000
Carry forward general activity (UDA)	118
18/19 Contracted orthodontic activity (UOA)	0
Carry forward orthodontic activity (UOA)	0
Baseline contract value	£236,110.02

ACCESS*

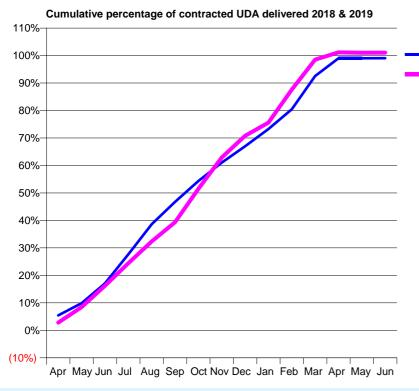




2018

2019

ACTIVITY



	Adjusted Scheduled Activ	ity (UDA)
Month	2018	2019
April	651	336
May	1,188	1,015
June	2,049	1,943
July	3,318	2,930
August	4,632	3,881
September	5,606	4,720
October	6,519	6,178
November	7,323	7,546
December	8,036	8,493
January	8,790	9,069
February	9,656	10,515
March	11,105	11,822
April	11,879	12,138
May	11,881	12,123
June	11,882	12,124

	Quantity	Base Number	Contract	AT	Region	England
% of FP17s for the same patient ID Re-attending within 3 months - Children	112	3,008	3.7%	9.8%	11.5%	11.8%
% of FP17s for the same patient ID Re-attending within 3 months - Adults	304	3,400	8.9%	14.8%	15.2%	15.7%
% of FP17s for the same patient ID Re-attending between 3 & 9 months - Children	1,480	3,008	49.2%	53.3%	60.2%	58.9%
% of FP17s for the same patient ID Re-attending between 3 & 9 months - Adults	1,358	3,400	39.9%	47.6%	51.8%	50.8%
% of FP17s for Band 1 Urgent Courses	429	6,173	6.9%	8.0%	8.1%	9.1%
% of FP17s Relating to Free Repair or Replacements	22	6,173	0.4%	0.7%	0.8%	0.8%
% of FP17s Relating to Continuations	2	6,173	0.0%	0.8%	0.9%	0.9%
% of Patients satisfied with the dentistry they have received	1	1	N/A	91.9%	92.7%	92.5%
% of Patients satisfied with the time they had to wait for an appointment	1	1	N/A	89.6%	87.4%	87.0%

^{*} This is based on patients treated on this contract for their most recent course of treatment.

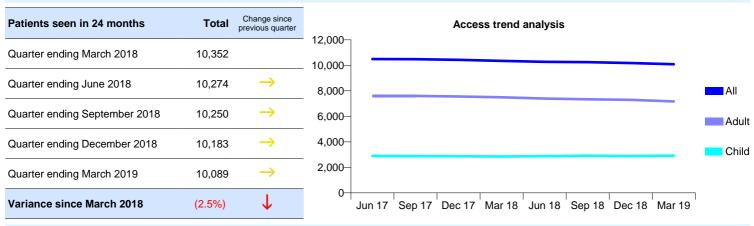


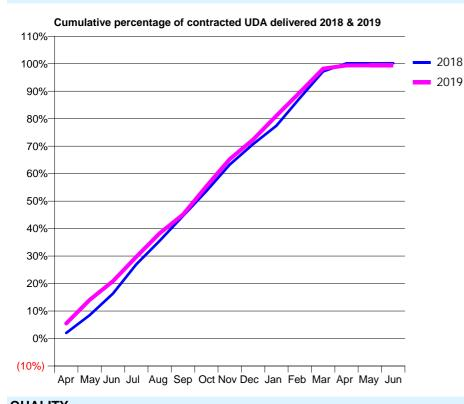
Q54 - Vital Signs At a Glance Contract Report for 135356/0001 - Year end March 2019

Name or company name	Asden House Dental Clinic
Contract type name	GDS Contract
Purpose of contract	General
Contract start date	01/08/2012
Contract and date	

18/19 Contracted general activity (UDA)	29,744
Carry forward general activity (UDA)	-45
18/19 Contracted orthodontic activity (UOA)	0
Carry forward orthodontic activity (UOA)	0
Baseline contract value	£869,440.12

ACCESS*





	Adjusted Scheduled Activity (UDA)				
Month	2018	2019			
April	602	1,637			
May	2,533	4,179			
June	4,859	6,209			
July	8,040	8,856			
August	10,578	11,391			
September	13,267	13,423			
October	15,957	16,480			
November	18,828	19,409			
December	21,038	21,526			
January	23,036	24,120			
February	26,027	26,636			
March	28,913	29,213			
April	29,782	29,561			
May	29,788	29,569			
June	29,790	29,569			
		•			

QUALITY						
	Quantity	Base Number	Contract	AT	Region	England
% of FP17s for the same patient ID Re-attending within 3 months - Children	347	3,657	9.5%	9.8%	11.5%	11.8%
% of FP17s for the same patient ID Re-attending within 3 months - Adults	1,341	7,943	16.9%	14.8%	15.2%	15.7%
% of FP17s for the same patient ID Re-attending between 3 & 9 months - Children	1,530	3,657	41.8%	53.3%	60.2%	58.9%
% of FP17s for the same patient ID Re-attending between 3 & 9 months - Adults	2,806	7,943	35.3%	47.6%	51.8%	50.8%
% of FP17s for Band 1 Urgent Courses	1,339	10,284	13.0%	8.0%	8.1%	9.1%
% of FP17s Relating to Free Repair or Replacements	87	10,284	0.8%	0.7%	0.8%	0.8%
% of FP17s Relating to Continuations	20	10,284	0.2%	0.8%	0.9%	0.9%
% of Patients satisfied with the dentistry they have received	0	0	N/A	91.9%	92.7%	92.5%
% of Patients satisfied with the time they had to wait for an appointment	0	0	N/A	89.6%	87.4%	87.0%

^{*} This is based on patients treated on this contract for their most recent course of treatment.



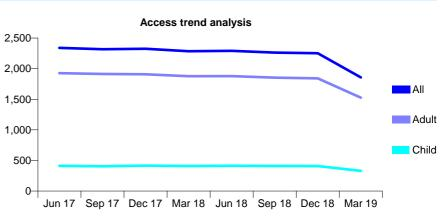
Q54 - Vital Signs At a Glance Contract Report for 135623/0001 - Year end March 2019

Name or company name	New Coventry Road Dental Practice
Contract type name	GDS Contract
Purpose of contract	General
Contract start date	01/09/2011
Contract end date	

18/19 Contracted general activity (UDA)	7,068
Carry forward general activity (UDA)	-141
18/19 Contracted orthodontic activity (UOA)	0
Carry forward orthodontic activity (UOA)	0
Baseline contract value	£177,415.98

ACCESS*

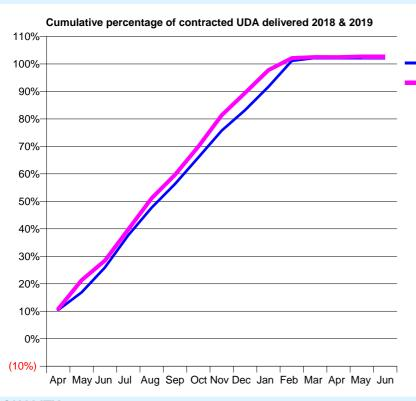




2018

2019

ACTIVITY



Adjusted Scheduled Activity (UDA)					
Month	2018	2019			
April	740	768			
May	1,193	1,505			
June	1,833	2,010			
July	2,662	2,812			
August	3,373	3,617			
September	3,979	4,216			
October	4,662	4,943			
November	5,355	5,750			
December	5,880	6,323			
January	6,481	6,908			
February	7,148	7,218			
March	7,221	7,244			
April	7,221	7,243			
May	7,221	7,258			
June	7,221	7,258			

QUALITY

	Quantity	Base Number	Contract	AT	Region	England
% of FP17s for the same patient ID Re-attending within 3 months - Children	36	585	6.2%	9.8%	11.5%	11.8%
% of FP17s for the same patient ID Re-attending within 3 months - Adults	402	2,830	14.2%	14.8%	15.2%	15.7%
% of FP17s for the same patient ID Re-attending between 3 & 9 months - Children	383	585	65.5%	53.3%	60.2%	58.9%
% of FP17s for the same patient ID Re-attending between 3 & 9 months - Adults	1,829	2,830	64.6%	47.6%	51.8%	50.8%
% of FP17s for Band 1 Urgent Courses	128	3,417	3.7%	8.0%	8.1%	9.1%
% of FP17s Relating to Free Repair or Replacements	9	3,417	0.3%	0.7%	0.8%	0.8%
% of FP17s Relating to Continuations	6	3,417	0.2%	0.8%	0.9%	0.9%
% of Patients satisfied with the dentistry they have received	0	0	N/A	91.9%	92.7%	92.5%
% of Patients satisfied with the time they had to wait for an appointment	0	0	N/A	89.6%	87.4%	87.0%

^{*} This is based on patients treated on this contract for their most recent course of treatment.



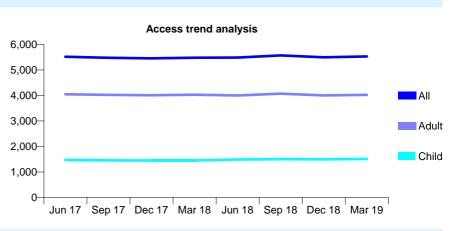
Q54 - Vital Signs At a Glance Contract Report for 136662/0001 - Year end March 2019

Name or company name	Mr Hiren Yagnik Mr Prasad Vishnupurikar
Contract type name	GDS Contract
Purpose of contract	General
Contract start date	01/09/2008
Contract end date	

18/19 Contracted general activity (UDA)	13,545
Carry forward general activity (UDA)	132
18/19 Contracted orthodontic activity (UOA)	0
Carry forward orthodontic activity (UOA)	0
Baseline contract value	£319,226.02

ACCESS*

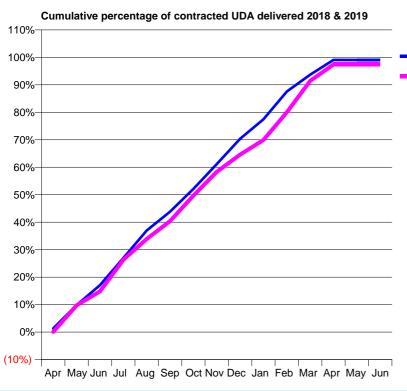




2018

2019

ACTIVITY



	Adjusted Scheduled Activ	vity (UDA)
Month	2018	2019
April	184	15
May	1,337	1,321
June	2,316	2,007
July	3,652	3,564
August	5,007	4,591
September	5,936	5,468
October	7,058	6,725
November	8,283	7,902
December	9,527	8,749
January	10,491	9,468
February	11,857	10,835
March	12,686	12,380
April	13,414	13,194
May	13,413	13,194
June	13,412	13,194

QUALITY

QO/LETT 1						
	Quantity	Base Number	Contract	AT	Region	England
% of FP17s for the same patient ID Re-attending within 3 months - Children	165	1,977	8.3%	9.8%	11.5%	11.8%
% of FP17s for the same patient ID Re-attending within 3 months - Adults	626	4,848	12.9%	14.8%	15.2%	15.7%
% of FP17s for the same patient ID Re-attending between 3 & 9 months - Children	936	1,977	47.3%	53.3%	60.2%	58.9%
% of FP17s for the same patient ID Re-attending between 3 & 9 months - Adults	2,358	4,848	48.6%	47.6%	51.8%	50.8%
% of FP17s for Band 1 Urgent Courses	723	6,100	11.9%	8.0%	8.1%	9.1%
% of FP17s Relating to Free Repair or Replacements	31	6,100	0.5%	0.7%	0.8%	0.8%
% of FP17s Relating to Continuations	12	6,100	0.2%	0.8%	0.9%	0.9%
% of Patients satisfied with the dentistry they have received	1	1	N/A	91.9%	92.7%	92.5%
% of Patients satisfied with the time they had to wait for an appointment	1	1	N/A	89.6%	87.4%	87.0%

^{*} This is based on patients treated on this contract for their most recent course of treatment.



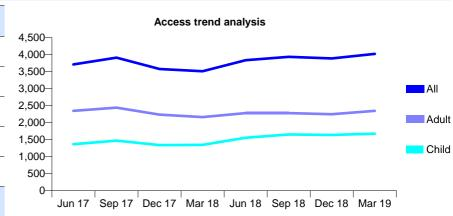
Q54 - Vital Signs At a Glance Contract Report for 137537/0001 - Year end March 2019

Name or company name	Mr N.R.W Whitling & Mr Kiran Hanji
Contract type name	GDS Contract
Purpose of contract	General
Contract start date	01/05/2015
Contract end date	

18/19 Contracted general activity (UDA)	10,882
Carry forward general activity (UDA)	-217
18/19 Contracted orthodontic activity (UOA)	0
Carry forward orthodontic activity (UOA)	0
Baseline contract value	£322,349.01

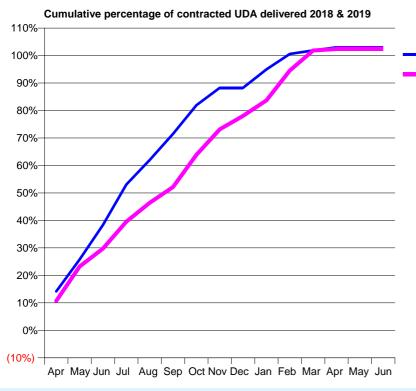
ACCESS*





2019

ACTIVITY



Adjusted Scheduled Activity (UDA				
2018	2019			
1,541	1,167			
2,806	2,529			
4,172	3,239			
5,774	4,302			
6,747	5,049			
7,778	5,673			
8,915	6,950			
9,604	7,959			
9,604	8,490			
10,331	9,108			
10,945	10,289			
11,084	11,081			
11,207	11,139			
11,207	11,141			
11,207	11,141			
	2018 1,541 2,806 4,172 5,774 6,747 7,778 8,915 9,604 9,604 10,331 10,945 11,084 11,207 11,207			

	Quantity	Base Number	Contract	AT	Region	England
% of FP17s for the same patient ID Re-attending within 3 months - Children	125	2,256	5.5%	9.8%	11.5%	11.8%
% of FP17s for the same patient ID Re-attending within 3 months - Adults	277	2,439	11.4%	14.8%	15.2%	15.7%
% of FP17s for the same patient ID Re-attending between 3 & 9 months - Children	691	2,256	30.6%	53.3%	60.2%	58.9%
% of FP17s for the same patient ID Re-attending between 3 & 9 months - Adults	615	2,439	25.2%	47.6%	51.8%	50.8%
% of FP17s for Band 1 Urgent Courses	314	4,671	6.7%	8.0%	8.1%	9.1%
% of FP17s Relating to Free Repair or Replacements	1	4,671	0.0%	0.7%	0.8%	0.8%
% of FP17s Relating to Continuations	0	4,671	0.0%	0.8%	0.9%	0.9%
% of Patients satisfied with the dentistry they have received	0	0	N/A	91.9%	92.7%	92.5%
% of Patients satisfied with the time they had to wait for an appointment	0	0	N/A	89.6%	87.4%	87.0%

^{*} This is based on patients treated on this contract for their most recent course of treatment.



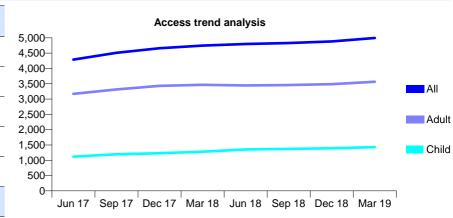
Q54 - Vital Signs At a Glance Contract Report for 138657/0001 - Year end March 2019

Name or company name	Coalway Road Dental Practice
Contract type name	GDS Contract
Purpose of contract	General and Orthodontic
Contract start date	01/06/2011
Contract end date	

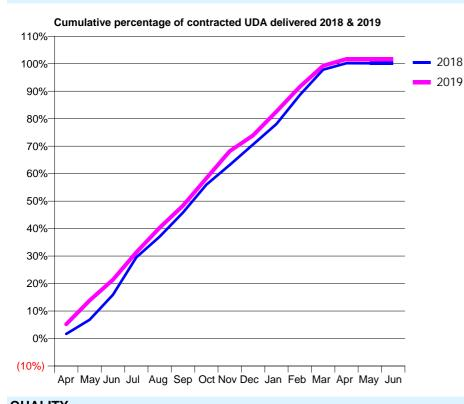
18/19 Contracted general activity (UDA)	15,000
Carry forward general activity (UDA)	-24
18/19 Contracted orthodontic activity (UOA)	546
Carry forward orthodontic activity (UOA)	-4
Baseline contract value	£326,506.67

ACCESS*





ACTIVITY



	Adjusted Scheduled Acti	vity (UDA)
Month	2018	2019
April	253	782
May	1,023	2,077
June	2,389	3,210
July	4,431	4,700
August	5,564	6,050
September	6,878	7,254
October	8,399	8,749
November	9,475	10,229
December	10,590	11,090
January	11,708	12,392
February	13,293	13,739
March	14,676	14,888
April	15,028	15,257
May	15,024	15,257
June	15,024	15,257

QUALITY						
	Quantity	Base Number	Contract	AT	Region	England
% of FP17s for the same patient ID Re-attending within 3 months - Children	155	1,894	8.2%	9.8%	11.5%	11.8%
% of FP17s for the same patient ID Re-attending within 3 months - Adults	792	4,430	17.9%	14.8%	15.2%	15.7%
% of FP17s for the same patient ID Re-attending between 3 & 9 months - Children	914	1,894	48.3%	53.3%	60.2%	58.9%
% of FP17s for the same patient ID Re-attending between 3 & 9 months - Adults	1,925	4,430	43.5%	47.6%	51.8%	50.8%
% of FP17s for Band 1 Urgent Courses	578	6,262	9.2%	8.0%	8.1%	9.1%
% of FP17s Relating to Free Repair or Replacements	76	6,262	1.2%	0.7%	0.8%	0.8%
% of FP17s Relating to Continuations	49	6,262	0.8%	0.8%	0.9%	0.9%
% of Patients satisfied with the dentistry they have received	1	1	N/A	91.9%	92.7%	92.5%
% of Patients satisfied with the time they had to wait for an appointment	1	1	N/A	89.6%	87.4%	87.0%

^{*} This is based on patients treated on this contract for their most recent course of treatment.

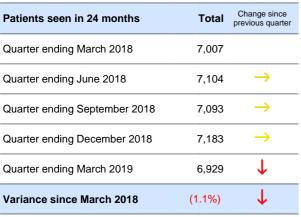


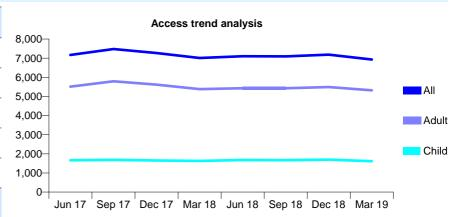
Q54 - Vital Signs At a Glance Contract Report for 139955/0001 - Year end March 2019

Name or company name	Wilkinson Dental Surgery
Contract type name	GDS Contract
Purpose of contract	General
Contract start date	01/10/2015
Contract end date	

18/19 Contracted general activity (UDA)	23,902
Carry forward general activity (UDA)	-478
18/19 Contracted orthodontic activity (UOA)	0
Carry forward orthodontic activity (UOA)	0
Baseline contract value	£537,105.32

ACCESS*

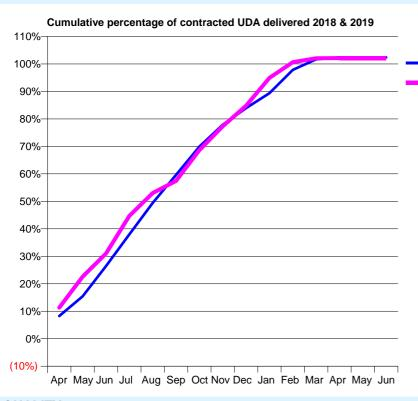




2018

2019

ACTIVITY



	Adjusted Scheduled Acti	vity (UDA)
Month	2018	2019
April	1,976	2,708
May	3,686	5,397
June	6,306	7,406
July	9,077	10,680
August	11,812	12,670
September	14,241	13,720
October	16,706	16,409
November	18,609	18,478
December	20,052	20,261
January	21,359	22,688
February	23,386	24,051
March	24,306	24,393
April	24,473	24,408
May	24,472	24,408
June	24,471	24,408

QUALITY

	Quantity	Base Number	Contract	AT	Region	England
% of FP17s for the same patient ID Re-attending within 3 months - Children	309	2,508	12.3%	9.8%	11.5%	11.8%
% of FP17s for the same patient ID Re-attending within 3 months - Adults	871	6,439	13.5%	14.8%	15.2%	15.7%
% of FP17s for the same patient ID Re-attending between 3 & 9 months - Children	1,398	2,508	55.7%	53.3%	60.2%	58.9%
% of FP17s for the same patient ID Re-attending between 3 & 9 months - Adults	2,974	6,439	46.2%	47.6%	51.8%	50.8%
% of FP17s for Band 1 Urgent Courses	695	8,876	7.8%	8.0%	8.1%	9.1%
% of FP17s Relating to Free Repair or Replacements	23	8,876	0.3%	0.7%	0.8%	0.8%
% of FP17s Relating to Continuations	25	8,876	0.3%	0.8%	0.9%	0.9%
% of Patients satisfied with the dentistry they have received	0	0	N/A	91.9%	92.7%	92.5%
% of Patients satisfied with the time they had to wait for an appointment	0	0	N/A	89.6%	87.4%	87.0%

^{*} This is based on patients treated on this contract for their most recent course of treatment.

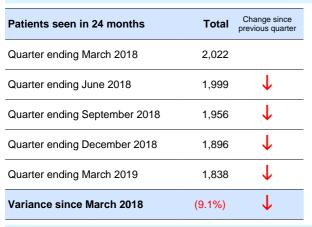


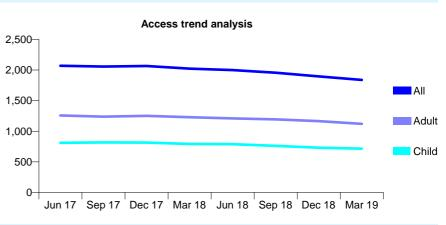
Q54 - Vital Signs At a Glance Contract Report for 140260/0001 - Year end March 2019

Name or company name	Thornley & Thornley
Contract type name	GDS Contract
Purpose of contract	General and Orthodontic
Contract start date	01/04/2006
Contract end date	

18/19 Contracted general activity (UDA)	3,132
Carry forward general activity (UDA)	-62
18/19 Contracted orthodontic activity (UOA)	791
Carry forward orthodontic activity (UOA)	-24
Baseline contract value	£137,635.83

ACCESS*

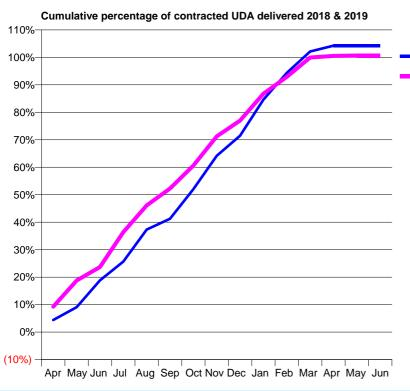




2018

2019

ACTIVITY



	Adjusted Scheduled Activ	ity (UDA)
Month	2018	2019
April	138	291
May	284	588
June	590	742
July	803	1,140
August	1,168	1,445
September	1,292	1,637
October	1,630	1,898
November	2,010	2,231
December	2,239	2,411
January	2,650	2,718
February	2,955	2,909
March	3,199	3,130
April	3,265	3,149
May	3,265	3,153
June	3,265	3,153

QUALITY

401						
	Quantity	Base Number	Contract	AT	Region	England
% of FP17s for the same patient ID Re-attending within 3 months - Children	88	1,158	7.6%	9.8%	11.5%	11.8%
% of FP17s for the same patient ID Re-attending within 3 months - Adults	224	1,450	15.4%	14.8%	15.2%	15.7%
% of FP17s for the same patient ID Re-attending between 3 & 9 months - Children	698	1,158	60.3%	53.3%	60.2%	58.9%
% of FP17s for the same patient ID Re-attending between 3 & 9 months - Adults	783	1,450	54.0%	47.6%	51.8%	50.8%
% of FP17s for Band 1 Urgent Courses	139	1,741	8.0%	8.0%	8.1%	9.1%
% of FP17s Relating to Free Repair or Replacements	0	1,741	0.0%	0.7%	0.8%	0.8%
% of FP17s Relating to Continuations	17	1,741	1.0%	0.8%	0.9%	0.9%
% of Patients satisfied with the dentistry they have received	1	1	N/A	91.9%	92.7%	92.5%
% of Patients satisfied with the time they had to wait for an appointment	1	1	N/A	89.6%	87.4%	87.0%

^{*} This is based on patients treated on this contract for their most recent course of treatment.

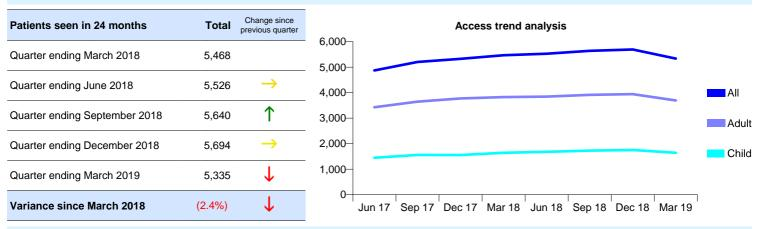


Q54 - Vital Signs At a Glance Contract Report for 140996/0001 - Year end March 2019

Name or company name	Darlaston Dental Practice	
Contract type name	GDS Contract	
Purpose of contract	General	
Contract start date	01/10/2008	
Contract end date		

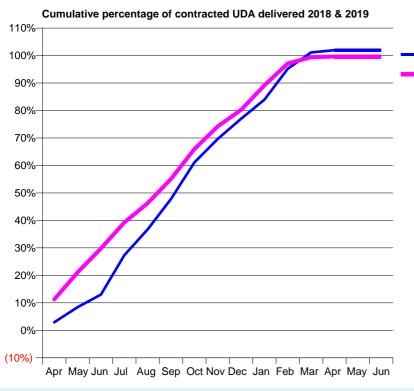
18/19 Contracted general activity (UDA)	15,411
Carry forward general activity (UDA)	-296
18/19 Contracted orthodontic activity (UOA)	0
Carry forward orthodontic activity (UOA)	0
Baseline contract value	£381,965.66

ACCESS*



2019

ACTIVITY



Adjusted Scheduled Activity (UDA)					
Month	2018	2019			
April	450	1,734			
May	1,300	3,253			
June	2,003	4,595			
July	4,214	6,050			
August	5,662	7,134			
September	7,370	8,487			
October	9,413	10,164			
November	10,736	11,437			
December	11,864	12,363			
January	12,937	13,743			
February	14,672	14,967			
March	15,586	15,317			
April	15,708	15,358			
May	15,707	15,359			
June	15,707	15,359			

	Quantity	Base Number	Contract	AT	Region	England
% of FP17s for the same patient ID Re-attending within 3 months - Children	57	1,908	3.0%	9.8%	11.5%	11.8%
% of FP17s for the same patient ID Re-attending within 3 months - Adults	246	3,840	6.4%	14.8%	15.2%	15.7%
% of FP17s for the same patient ID Re-attending between 3 & 9 months - Children	805	1,908	42.2%	53.3%	60.2%	58.9%
% of FP17s for the same patient ID Re-attending between 3 & 9 months - Adults	1,537	3,840	40.0%	47.6%	51.8%	50.8%
% of FP17s for Band 1 Urgent Courses	239	5,673	4.2%	8.0%	8.1%	9.1%
% of FP17s Relating to Free Repair or Replacements	45	5,673	0.8%	0.7%	0.8%	0.8%
% of FP17s Relating to Continuations	8	5,673	0.1%	0.8%	0.9%	0.9%
% of Patients satisfied with the dentistry they have received	0	0	N/A	91.9%	92.7%	92.5%
% of Patients satisfied with the time they had to wait for an appointment	0	0	N/A	89.6%	87.4%	87.0%

^{*} This is based on patients treated on this contract for their most recent course of treatment.

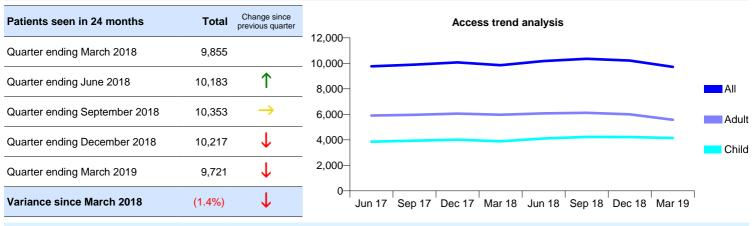


Q54 - Vital Signs At a Glance Contract Report for 141070/0001 - Year end March 2019

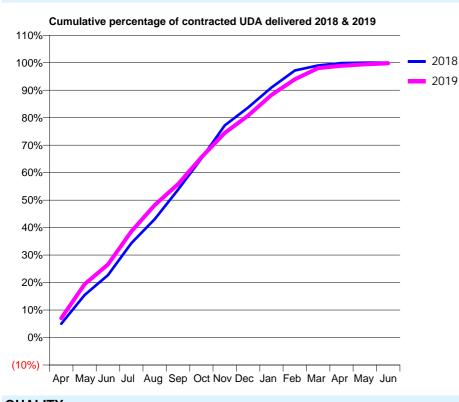
Name or company name	Walsall Dental Practice
Contract type name	GDS Contract
Purpose of contract	General
Contract start date	09/09/2010
Contract end date	

18/19 Contracted general activity (UDA)	29,761
Carry forward general activity (UDA)	-12
18/19 Contracted orthodontic activity (UOA)	0
Carry forward orthodontic activity (UOA)	0
Baseline contract value	£739,469.00

ACCESS*



ACTIVITY



	Adjusted Scheduled Activ	vity (UDA)
Month	2018	2019
April	1,490	2,099
May	4,601	5,783
June	6,759	7,914
July	10,217	11,489
August	12,815	14,340
September	16,009	16,607
October	19,379	19,509
November	22,972	22,160
December	24,903	24,034
January	27,074	26,266
February	28,913	27,963
March	29,463	29,175
April	29,719	29,428
May	29,765	29,582
June	29,773	29,694
Julie	29,113	29,0

QUALITY						
	Quantity	Base Number	Contract	AT	Region	England
% of FP17s for the same patient ID Re-attending within 3 months - Children	336	5,640	6.0%	9.8%	11.5%	11.8%
% of FP17s for the same patient ID Re-attending within 3 months - Adults	729	5,943	12.3%	14.8%	15.2%	15.7%
% of FP17s for the same patient ID Re-attending between 3 & 9 months - Children	2,962	5,640	52.5%	53.3%	60.2%	58.9%
% of FP17s for the same patient ID Re-attending between 3 & 9 months - Adults	2,500	5,943	42.1%	47.6%	51.8%	50.8%
% of FP17s for Band 1 Urgent Courses	893	11,661	7.7%	8.0%	8.1%	9.1%
% of FP17s Relating to Free Repair or Replacements	14	11,661	0.1%	0.7%	0.8%	0.8%
% of FP17s Relating to Continuations	134	11,661	1.1%	0.8%	0.9%	0.9%
% of Patients satisfied with the dentistry they have received	3	3	N/A	91.9%	92.7%	92.5%
% of Patients satisfied with the time they had to wait for an appointment	2	3	N/A	89.6%	87.4%	87.0%

^{*} This is based on patients treated on this contract for their most recent course of treatment.



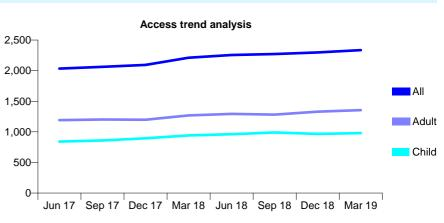
Q54 - Vital Signs At a Glance Contract Report for 141801/0001 - Year end March 2019

Name or company name	AS, BS & BS Bhandal
Contract type name	GDS Contract
Purpose of contract	General
Contract start date	12/01/2009
Contract end date	

18/19 Contracted general activity (UDA)	5,368
Carry forward general activity (UDA)	-25
18/19 Contracted orthodontic activity (UOA)	0
Carry forward orthodontic activity (UOA)	0
Baseline contract value	£133,901.60

ACCESS*

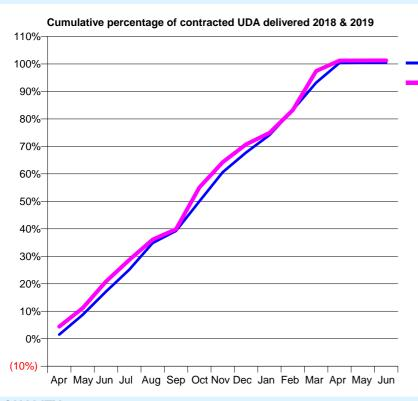




2018

2019

ACTIVITY



Adjusted Scheduled Activity (UDA)					
Month	2018	2019			
April	82	236			
May	466	598			
June	920	1,117			
July	1,350	1,540			
August	1,870	1,937			
September	2,108	2,140			
October	2,684	2,955			
November	3,253	3,449			
December	3,637	3,797			
January	3,978	4,021			
February	4,469	4,467			
March	5,002	5,228			
April	5,389	5,433			
May	5,393	5,436			
June	5,394	5,437			
·	·				

QUALITY

	Quantity	Base Number	Contract	AT	Region	England
% of FP17s for the same patient ID Re-attending within 3 months - Children	60	1,203	5.0%	9.8%	11.5%	11.8%
% of FP17s for the same patient ID Re-attending within 3 months - Adults	145	1,458	9.9%	14.8%	15.2%	15.7%
% of FP17s for the same patient ID Re-attending between 3 & 9 months - Children	527	1,203	43.8%	53.3%	60.2%	58.9%
% of FP17s for the same patient ID Re-attending between 3 & 9 months - Adults	494	1,458	33.9%	47.6%	51.8%	50.8%
% of FP17s for Band 1 Urgent Courses	159	2,639	6.0%	8.0%	8.1%	9.1%
% of FP17s Relating to Free Repair or Replacements	0	2,639	0.0%	0.7%	0.8%	0.8%
% of FP17s Relating to Continuations	0	2,639	0.0%	0.8%	0.9%	0.9%
% of Patients satisfied with the dentistry they have received	0	0	N/A	91.9%	92.7%	92.5%
% of Patients satisfied with the time they had to wait for an appointment	0	0	N/A	89.6%	87.4%	87.0%

^{*} This is based on patients treated on this contract for their most recent course of treatment.



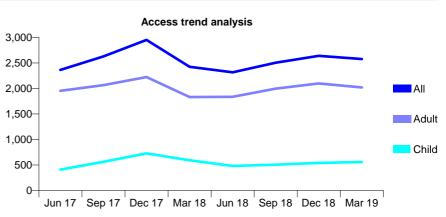
Q54 - Vital Signs At a Glance Contract Report for 142131/0001 - Year end March 2019

Name or company name	New Road Dental Practice
Contract type name	GDS Contract
Purpose of contract	General
Contract start date	01/09/2010
Contract end date	

18/19 Contracted general activity (UDA)	9,064
Carry forward general activity (UDA)	-154
18/19 Contracted orthodontic activity (UOA)	0
Carry forward orthodontic activity (UOA)	0
Baseline contract value	£237,191.01

ACCESS*

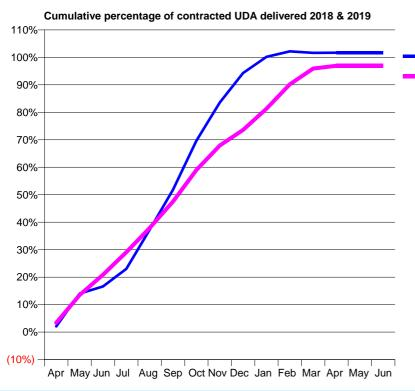




2018

2019

ACTIVITY



Adjusted Scheduled Activi	ty (UDA)
2018	2019
188	307
1,269	1,225
1,506	1,893
2,087	2,636
3,380	3,438
4,697	4,308
6,313	5,346
7,572	6,154
8,546	6,671
9,079	7,369
9,262	8,173
9,211	8,695
9,217	8,785
9,218	8,786
9,218	8,786
	2018 188 1,269 1,506 2,087 3,380 4,697 6,313 7,572 8,546 9,079 9,262 9,211 9,217 9,218

QUALITY

QO/LLITT						
	Quantity	Base Number	Contract	AT	Region	England
% of FP17s for the same patient ID Re-attending within 3 months - Children	21	573	3.7%	9.8%	11.5%	11.8%
% of FP17s for the same patient ID Re-attending within 3 months - Adults	169	2,277	7.4%	14.8%	15.2%	15.7%
% of FP17s for the same patient ID Re-attending between 3 & 9 months - Children	92	573	16.1%	53.3%	60.2%	58.9%
% of FP17s for the same patient ID Re-attending between 3 & 9 months - Adults	705	2,277	31.0%	47.6%	51.8%	50.8%
% of FP17s for Band 1 Urgent Courses	238	2,867	8.3%	8.0%	8.1%	9.1%
% of FP17s Relating to Free Repair or Replacements	25	2,867	0.9%	0.7%	0.8%	0.8%
% of FP17s Relating to Continuations	2	2,867	0.1%	0.8%	0.9%	0.9%
% of Patients satisfied with the dentistry they have received	2	2	N/A	91.9%	92.7%	92.5%
% of Patients satisfied with the time they had to wait for an appointment	2	2	N/A	89.6%	87.4%	87.0%

^{*} This is based on patients treated on this contract for their most recent course of treatment.



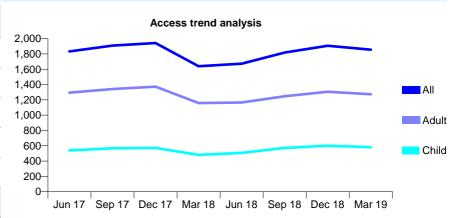
Q54 - Vital Signs At a Glance Contract Report for 142492/0001 - Year end March 2019

Name or company name	Tipton Dental Practice
Contract type name	GDS Contract
Purpose of contract	General
Contract start date	01/04/2013
Contract end date	

18/19 Contracted general activity (UDA)	5,837
Carry forward general activity (UDA)	66
18/19 Contracted orthodontic activity (UOA)	0
Carry forward orthodontic activity (UOA)	0
Baseline contract value	£174,896.53

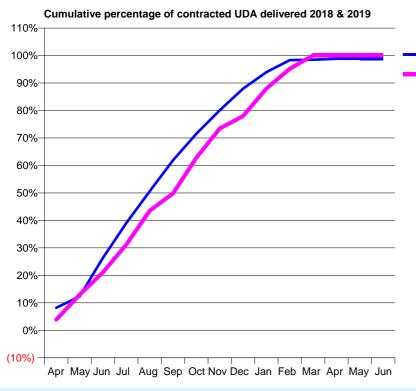
ACCESS*

Patients seen in 24 months	Total	Change since previous quarter
Quarter ending March 2018	1,640	
Quarter ending June 2018	1,673	1
Quarter ending September 2018	1,818	1
Quarter ending December 2018	1,907	1
Quarter ending March 2019	1,856	1
Variance since March 2018	13.2%	1



2019

ACTIVITY



	Adjusted Scheduled Activ	vity (UDA)
Month	2018	2019
April	479	228
May	721	755
June	1,539	1,231
July	2,278	1,821
August	2,954	2,540
September	3,611	2,907
October	4,176	3,664
November	4,673	4,287
December	5,133	4,551
January	5,484	5,135
February	5,740	5,556
March	5,747	5,841
April	5,769	5,840
May	5,771	5,840
June	5,771	5,840

	Quantity	Base Number	Contract	AT	Region	England
% of FP17s for the same patient ID Re-attending within 3 months - Children	21	710	3.0%	9.8%	11.5%	11.8%
% of FP17s for the same patient ID Re-attending within 3 months - Adults	140	1,345	10.4%	14.8%	15.2%	15.7%
% of FP17s for the same patient ID Re-attending between 3 & 9 months - Children	251	710	35.4%	53.3%	60.2%	58.9%
% of FP17s for the same patient ID Re-attending between 3 & 9 months - Adults	374	1,345	27.8%	47.6%	51.8%	50.8%
% of FP17s for Band 1 Urgent Courses	184	2,046	9.0%	8.0%	8.1%	9.1%
% of FP17s Relating to Free Repair or Replacements	6	2,046	0.3%	0.7%	0.8%	0.8%
% of FP17s Relating to Continuations	7	2,046	0.3%	0.8%	0.9%	0.9%
% of Patients satisfied with the dentistry they have received	0	0	N/A	91.9%	92.7%	92.5%
% of Patients satisfied with the time they had to wait for an appointment	0	0	N/A	89.6%	87.4%	87.0%

^{*} This is based on patients treated on this contract for their most recent course of treatment.



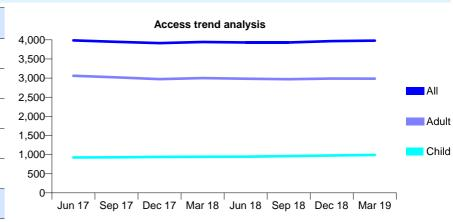
Q54 - Vital Signs At a Glance Contract Report for 142956/0001 - Year end March 2019

Name or company name	Four Oaks Dental Surgery
Contract type name	GDS Contract
Purpose of contract	General
Contract start date	07/09/2012
Contract end date	

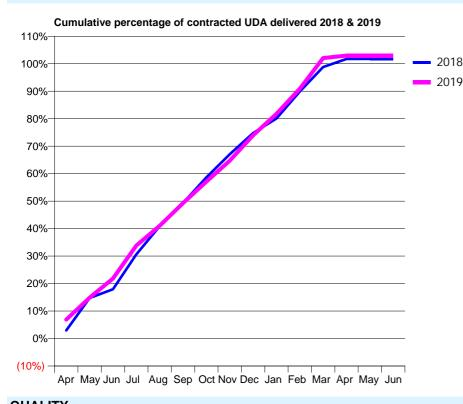
18/19 Contracted general activity (UDA)	8,970
Carry forward general activity (UDA)	-158
18/19 Contracted orthodontic activity (UOA)	0
Carry forward orthodontic activity (UOA)	0
Baseline contract value	£191,534.63

ACCESS*





ACTIVITY



	Adjusted Scheduled Activi	ity (UDA)
Month	2018	2019
April	266	617
May	1,326	1,332
June	1,607	1,958
July	2,749	3,033
August	3,669	3,681
September	4,425	4,418
October	5,261	5,121
November	6,015	5,807
December	6,705	6,631
January	7,183	7,335
February	8,062	8,153
March	8,864	9,155
April	9,126	9,236
May	9,128	9,236
June	9,128	9,236

QUALITY Quantity **Base Number** Contract ΑT Region **England** % of FP17s for the same patient ID Re-attending within 3 months - Children 5.4% 9.8% 11.5% 11.8% 85 1,580 % of FP17s for the same patient ID Re-attending within 3 months - Adults 495 4,491 11.0% 14.8% 15.2% 15.7% % of FP17s for the same patient ID Re-attending between 3 $\&\,9$ months - Children 1,037 1,580 65.6% 53.3% 60.2% 58.9% 51.8% % of FP17s for the same patient ID Re-attending between 3 & 9 months - Adults 4,491 61.0% 47.6% 50.8% 2,738 % of FP17s for Band 1 Urgent Courses 353 5,984 5.9% 8.0% 8.1% 9.1% % of FP17s Relating to Free Repair or Replacements 0.7% 15 5,984 0.3% 0.8% 0.8% % of FP17s Relating to Continuations 5 5.984 0.1% 0.8% 0.9% 0.9% % of Patients satisfied with the dentistry they have received 1 N/A 91.9% 92.7% 92.5% % of Patients satisfied with the time they had to wait for an appointment 1 N/A 89.6% 87.4% 87.0%

^{*} This is based on patients treated on this contract for their most recent course of treatment.



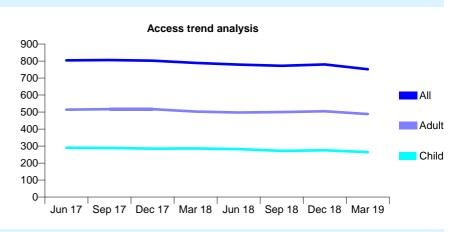
Q54 - Vital Signs At a Glance Contract Report for 145289/0001 - Year end March 2019

Name or company name	Miss P Sanghera
Contract type name	GDS Contract
Purpose of contract	General
Contract start date	01/07/2010
Contract end date	

18/19 Contracted general activity (UDA)	2,800
Carry forward general activity (UDA)	0
18/19 Contracted orthodontic activity (UOA)	0
Carry forward orthodontic activity (UOA)	0
Baseline contract value	£66,329.92

ACCESS*

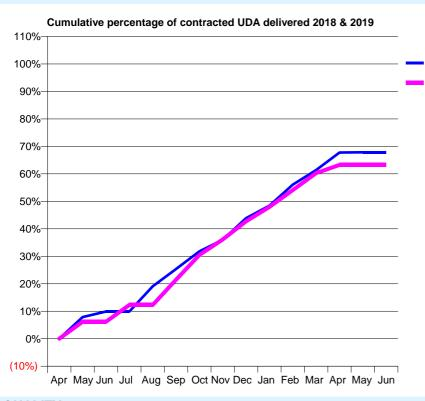
Patients seen in 24 months	Total	Change since previous quarter
Quarter ending March 2018	789	
Quarter ending June 2018	779	1
Quarter ending September 2018	772	\rightarrow
Quarter ending December 2018	780	\rightarrow
Quarter ending March 2019	752	1
Variance since March 2018	(4.7%)	↓



2018

2019

ACTIVITY



	Adjusted Cahadulad Ast	is its (UDA)
	Adjusted Scheduled Act	ivity (UDA)
Month	2018	2019
April	0	0
May	221	172
June	277	172
July	277	344
August	534	344
September	710	600
October	890	853
November	1,009	1,011
December	1,228	1,196
January	1,356	1,343
February	1,570	1,515
March	1,719	1,687
April	1,897	1,771
May	1,900	1,771
June	1,900	1,771

QUALITY

	Quantity	Base Number	Contract	AT	Region	England
% of FP17s for the same patient ID Re-attending within 3 months - Children	20	376	5.3%	9.8%	11.5%	11.8%
% of FP17s for the same patient ID Re-attending within 3 months - Adults	83	695	11.9%	14.8%	15.2%	15.7%
% of FP17s for the same patient ID Re-attending between 3 & 9 months - Children	186	376	49.5%	53.3%	60.2%	58.9%
% of FP17s for the same patient ID Re-attending between 3 & 9 months - Adults	394	695	56.7%	47.6%	51.8%	50.8%
% of FP17s for Band 1 Urgent Courses	12	1,049	1.1%	8.0%	8.1%	9.1%
% of FP17s Relating to Free Repair or Replacements	10	1,049	1.0%	0.7%	0.8%	0.8%
% of FP17s Relating to Continuations	12	1,049	1.1%	0.8%	0.9%	0.9%
% of Patients satisfied with the dentistry they have received	0	0	N/A	91.9%	92.7%	92.5%
% of Patients satisfied with the time they had to wait for an appointment	0	0	N/A	89.6%	87.4%	87.0%

^{*} This is based on patients treated on this contract for their most recent course of treatment.



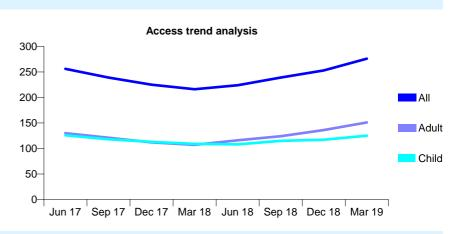
Q54 - Vital Signs At a Glance Contract Report for 148733/0001 - Year end March 2019

Name or company name	Morgan Dental
Contract type name	GDS Contract
Purpose of contract	General and Orthodontic
Contract start date	01/10/2013
Contract end date	

18/19 Contracted general activity (UDA)	773
Carry forward general activity (UDA)	0
18/19 Contracted orthodontic activity (UOA)	900
Carry forward orthodontic activity (UOA)	0
Baseline contract value	£80,636.51

ACCESS*

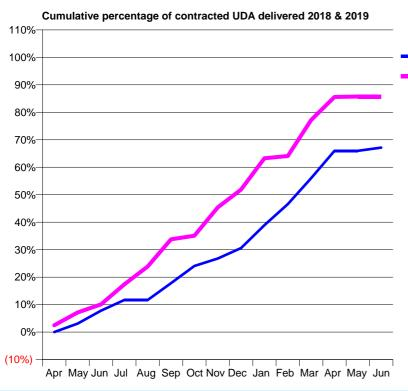
Patients seen in 24 months	Total	Change since previous quarter
Quarter ending March 2018	216	
Quarter ending June 2018	224	1
Quarter ending September 2018	239	1
Quarter ending December 2018	253	1
Quarter ending March 2019	276	1
Variance since March 2018	27.8%	1



2018

2019

ACTIVITY



Adjusted Scheduled Activity (UDA)				
Month	2018	2019		
April	0	19		
May	24	55		
June	60	78		
July	91	134		
August	91	185		
September	138	261		
October	186	271		
November	207	351		
December	236	401		
January	301	489		
February	360	495		
March	433	597		
April	510	662		
May	510	663		
June	519	663		

QUALITY

407.						
	Quantity	Base Number	Contract	AT	Region	England
% of FP17s for the same patient ID Re-attending within 3 months - Children		317	3.5%	9.8%	11.5%	11.8%
% of FP17s for the same patient ID Re-attending within 3 months - Adults	33	190	17.4%	14.8%	15.2%	15.7%
% of FP17s for the same patient ID Re-attending between 3 & 9 months - Children		317	26.5%	53.3%	60.2%	58.9%
% of FP17s for the same patient ID Re-attending between 3 & 9 months - Adults	69	190	36.3%	47.6%	51.8%	50.8%
% of FP17s for Band 1 Urgent Courses	13	338	3.8%	8.0%	8.1%	9.1%
% of FP17s Relating to Free Repair or Replacements	0	338	0.0%	0.7%	0.8%	0.8%
% of FP17s Relating to Continuations	18	338	5.3%	0.8%	0.9%	0.9%
% of Patients satisfied with the dentistry they have received	0	0	N/A	91.9%	92.7%	92.5%
% of Patients satisfied with the time they had to wait for an appointment	0	0	N/A	89.6%	87.4%	87.0%

^{*} This is based on patients treated on this contract for their most recent course of treatment.



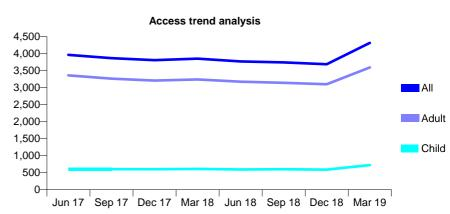
Q54 - Vital Signs At a Glance Contract Report for 149012/0001 - Year end March 2019

Name or company name	Castle View Dental Practice Limited
Contract type name	GDS Contract
Purpose of contract	General
Contract start date	01/01/2007
Contract end date	

18/19 Contracted general activity (UDA)	12,928
Carry forward general activity (UDA)	281
18/19 Contracted orthodontic activity (UOA)	0
Carry forward orthodontic activity (UOA)	0
Baseline contract value	£377,871.83

ACCESS*

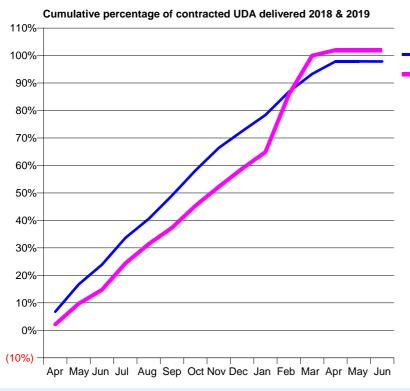




2018

2019

ACTIVITY



Adjusted Scheduled Acti	vity (UDA)
2018	2019
877	282
2,161	1,254
3,090	1,905
4,347	3,149
5,245	4,063
6,342	4,830
7,514	5,861
8,581	6,751
9,366	7,602
10,130	8,391
11,220	11,093
12,060	12,924
12,651	13,182
12,651	13,182
12,646	13,183
	2018 877 2,161 3,090 4,347 5,245 6,342 7,514 8,581 9,366 10,130 11,220 12,060 12,651 12,651

	Quantity	Base Number	Contract	AT	Region	England
% of FP17s for the same patient ID Re-attending within 3 months - Children	38	1,003	3.8%	9.8%	11.5%	11.8%
% of FP17s for the same patient ID Re-attending within 3 months - Adults	474	5,098	9.3%	14.8%	15.2%	15.7%
% of FP17s for the same patient ID Re-attending between 3 & 9 months - Children	553	1,003	55.1%	53.3%	60.2%	58.9%
% of FP17s for the same patient ID Re-attending between 3 & 9 months - Adults	2,817	5,098	55.3%	47.6%	51.8%	50.8%
% of FP17s for Band 1 Urgent Courses	344	6,075	5.7%	8.0%	8.1%	9.1%
% of FP17s Relating to Free Repair or Replacements	46	6,075	0.8%	0.7%	0.8%	0.8%
% of FP17s Relating to Continuations	18	6,075	0.3%	0.8%	0.9%	0.9%
% of Patients satisfied with the dentistry they have received	1	3	N/A	91.9%	92.7%	92.5%
% of Patients satisfied with the time they had to wait for an appointment	3	3	N/A	89.6%	87.4%	87.0%

^{*} This is based on patients treated on this contract for their most recent course of treatment.

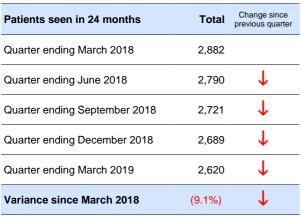


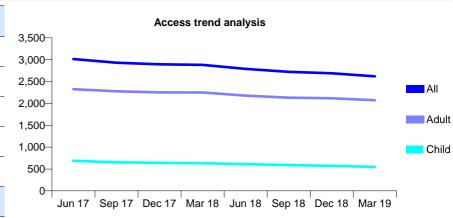
Q54 - Vital Signs At a Glance Contract Report for 150223/0001 - Year end March 2019

Name or company name	Qamar Dental
Contract type name	GDS Contract
Purpose of contract	General
Contract start date	02/08/2013
Contract end date	

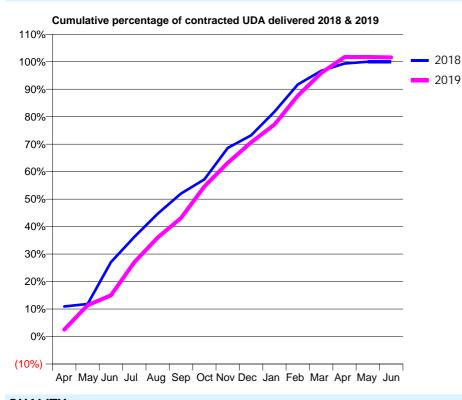
18/19 Contracted general activity (UDA)	8,026
Carry forward general activity (UDA)	0
18/19 Contracted orthodontic activity (UOA)	0
Carry forward orthodontic activity (UOA)	0
Baseline contract value	£244,083.06

ACCESS*





ACTIVITY



	Adjusted Scheduled Activ	ity (UDA)
Month	2018	2019
April	877	203
May	952	917
June	2,172	1,203
July	2,909	2,171
August	3,586	2,889
September	4,177	3,459
October	4,590	4,382
November	5,509	5,073
December	5,876	5,668
January	6,564	6,190
February	7,361	7,034
March	7,759	7,695
April	7,975	8,164
May	8,026	8,166
June	8,026	8,152

QUALITY						
	Quantity	Base Number	Contract	AT	Region	England
% of FP17s for the same patient ID Re-attending within 3 months - Children	29	627	4.6%	9.8%	11.5%	11.8%
% of FP17s for the same patient ID Re-attending within 3 months - Adults	392	2,630	14.9%	14.8%	15.2%	15.7%
% of FP17s for the same patient ID Re-attending between 3 & 9 months - Children		627	39.9%	53.3%	60.2%	58.9%
% of FP17s for the same patient ID Re-attending between 3 & 9 months - Adults		2,630	49.2%	47.6%	51.8%	50.8%
% of FP17s for Band 1 Urgent Courses		3,318	10.1%	8.0%	8.1%	9.1%
% of FP17s Relating to Free Repair or Replacements		3,318	0.6%	0.7%	0.8%	0.8%
% of FP17s Relating to Continuations		3,318	0.2%	0.8%	0.9%	0.9%
% of Patients satisfied with the dentistry they have received	0	0	N/A	91.9%	92.7%	92.5%
% of Patients satisfied with the time they had to wait for an appointment	0	0	N/A	89.6%	87.4%	87.0%

^{*} This is based on patients treated on this contract for their most recent course of treatment.

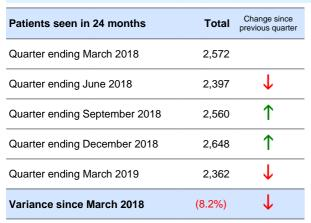


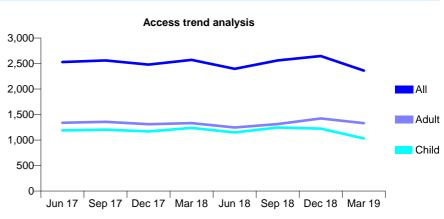
Q54 - Vital Signs At a Glance Contract Report for 150339/0001 - Year end March 2019

Name or company name	Mr H Ahmed
Contract type name	GDS Contract
Purpose of contract	General
Contract start date	01/04/2006
Contract end date	

18/19 Contracted general activity (UDA)	10,078
Carry forward general activity (UDA)	328
18/19 Contracted orthodontic activity (UOA)	0
Carry forward orthodontic activity (UOA)	0
Baseline contract value	£255,981.91

ACCESS*

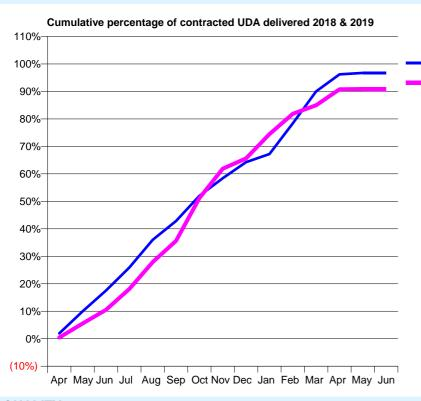




2018

2019

ACTIVITY



	Adjusted Scheduled Activ	ity (UDA)
Month	2018	2019
April	194	43
May	1,007	559
June	1,766	1,059
July	2,612	1,825
August	3,626	2,810
September	4,316	3,589
October	5,239	5,155
November	5,886	6,234
December	6,475	6,614
January	6,773	7,501
February	7,899	8,247
March	9,070	8,562
April	9,695	9,146
May	9,750	9,158
June	9,750	9,158

QUALITY

	Quantity	Base Number	Contract	AT	Region	England
% of FP17s for the same patient ID Re-attending within 3 months - Children	62	1,124	5.5%	9.8%	11.5%	11.8%
% of FP17s for the same patient ID Re-attending within 3 months - Adults	172	1,400	12.3%	14.8%	15.2%	15.7%
% of FP17s for the same patient ID Re-attending between 3 & 9 months - Children	312	1,124	27.8%	53.3%	60.2%	58.9%
% of FP17s for the same patient ID Re-attending between 3 & 9 months - Adults	323	1,400	23.1%	47.6%	51.8%	50.8%
% of FP17s for Band 1 Urgent Courses	223	2,517	8.9%	8.0%	8.1%	9.1%
% of FP17s Relating to Free Repair or Replacements	11	2,517	0.4%	0.7%	0.8%	0.8%
% of FP17s Relating to Continuations	20	2,517	0.8%	0.8%	0.9%	0.9%
% of Patients satisfied with the dentistry they have received	0	1	N/A	91.9%	92.7%	92.5%
% of Patients satisfied with the time they had to wait for an appointment	0	1	N/A	89.6%	87.4%	87.0%

^{*} This is based on patients treated on this contract for their most recent course of treatment.



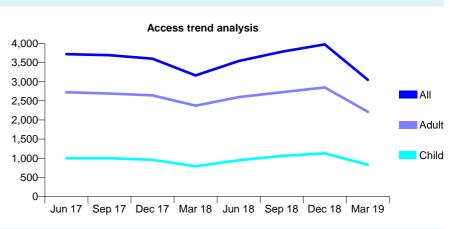
Q54 - Vital Signs At a Glance Contract Report for 150665/0001 - Year end March 2019

Name or company name	Shaw & Jandu Dental Practice
Contract type name	GDS Contract
Purpose of contract	General and Orthodontic
Contract start date	01/04/2009
Contract end date	

18/19 Contracted general activity (UDA)	10,110
Carry forward general activity (UDA)	0
18/19 Contracted orthodontic activity (UOA)	723
Carry forward orthodontic activity (UOA)	-14
Baseline contract value	£265,651.10

ACCESS*

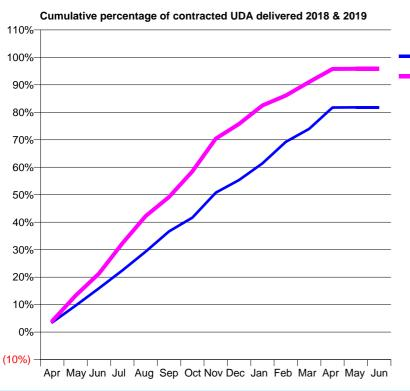
Patients seen in 24 months	Total	Change since previous quarter
Quarter ending March 2018	3,163	
Quarter ending June 2018	3,541	1
Quarter ending September 2018	3,783	1
Quarter ending December 2018	3,974	1
Quarter ending March 2019	3,047	1
Variance since March 2018	(3.7%)	Ţ



2018

2019

ACTIVITY



	Adjusted Scheduled Activ	ity (UDA)
Month	2018	2019
April	359	410
May	977	1,344
June	1,612	2,153
July	2,268	3,264
August	2,964	4,269
September	3,705	4,972
October	4,212	5,914
November	5,131	7,119
December	5,596	7,661
January	6,208	8,340
February	7,001	8,703
March	7,477	9,200
April	8,263	9,681
May	8,270	9,686
June	8,270	9,686

QUALITY

407.						
	Quantity	Base Number	Contract	AT	Region	England
% of FP17s for the same patient ID Re-attending within 3 months - Children	132	1,712	7.7%	9.8%	11.5%	11.8%
% of FP17s for the same patient ID Re-attending within 3 months - Adults	433	4,068	10.6%	14.8%	15.2%	15.7%
% of FP17s for the same patient ID Re-attending between 3 & 9 months - Children	680	1,712	39.7%	53.3%	60.2%	58.9%
% of FP17s for the same patient ID Re-attending between 3 & 9 months - Adults	1,893	4,068	46.5%	47.6%	51.8%	50.8%
% of FP17s for Band 1 Urgent Courses	384	5,604	6.9%	8.0%	8.1%	9.1%
% of FP17s Relating to Free Repair or Replacements	33	5,604	0.6%	0.7%	0.8%	0.8%
% of FP17s Relating to Continuations	18	5,604	0.3%	0.8%	0.9%	0.9%
% of Patients satisfied with the dentistry they have received	1	1	N/A	91.9%	92.7%	92.5%
% of Patients satisfied with the time they had to wait for an appointment	1	1	N/A	89.6%	87.4%	87.0%

^{*} This is based on patients treated on this contract for their most recent course of treatment.



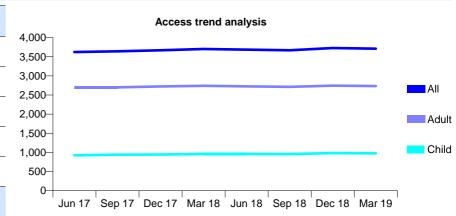
Q54 - Vital Signs At a Glance Contract Report for 151351/0001 - Year end March 2019

Name or company name	Dr N Hayre and Dr AP Najran
Contract type name	GDS Contract
Purpose of contract	General
Contract start date	01/10/2011
Contract end date	

18/19 Contracted general activity (UDA)	11,705
Carry forward general activity (UDA)	-154
18/19 Contracted orthodontic activity (UOA)	0
Carry forward orthodontic activity (UOA)	0
Baseline contract value	£260,226.67

ACCESS*

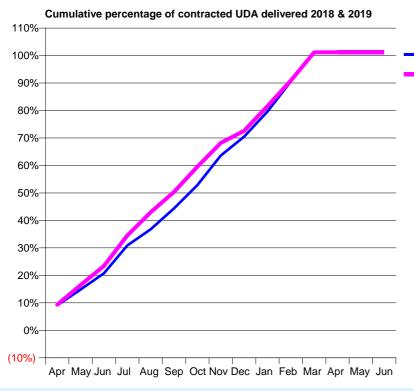
Patients seen in 24 months	Total	Change since previous quarter
Quarter ending March 2018	3,703	
Quarter ending June 2018	3,688	\rightarrow
Quarter ending September 2018	3,670	\rightarrow
Quarter ending December 2018	3,728	\rightarrow
Quarter ending March 2019	3,711	\rightarrow
Variance since March 2018	0.2%	\rightarrow



2018

2019

ACTIVITY



Adjusted Scheduled Activity (UDA		
2018	2019	
1,068	1,092	
1,739	1,931	
2,429	2,743	
3,615	4,041	
4,304	5,029	
5,193	5,896	
6,186	6,969	
7,444	7,980	
8,248	8,499	
9,319	9,549	
10,599	10,637	
11,821	11,840	
11,856	11,844	
11,859	11,844	
11,859	11,844	
	2018 1,068 1,739 2,429 3,615 4,304 5,193 6,186 7,444 8,248 9,319 10,599 11,821 11,856 11,859	

	Quantity	Base Number	Contract	AT	Region	England
% of FP17s for the same patient ID Re-attending within 3 months - Children	101	1,578	6.4%	9.8%	11.5%	11.8%
% of FP17s for the same patient ID Re-attending within 3 months - Adults	439	4,003	11.0%	14.8%	15.2%	15.7%
% of FP17s for the same patient ID Re-attending between 3 & 9 months - Children	1,114	1,578	70.6%	53.3%	60.2%	58.9%
% of FP17s for the same patient ID Re-attending between 3 & 9 months - Adults	2,660	4,003	66.5%	47.6%	51.8%	50.8%
% of FP17s for Band 1 Urgent Courses	264	5,571	4.7%	8.0%	8.1%	9.1%
% of FP17s Relating to Free Repair or Replacements	44	5,571	0.8%	0.7%	0.8%	0.8%
% of FP17s Relating to Continuations	12	5,571	0.2%	0.8%	0.9%	0.9%
% of Patients satisfied with the dentistry they have received	0	0	N/A	91.9%	92.7%	92.5%
% of Patients satisfied with the time they had to wait for an appointment	0	0	N/A	89.6%	87.4%	87.0%

^{*} This is based on patients treated on this contract for their most recent course of treatment.



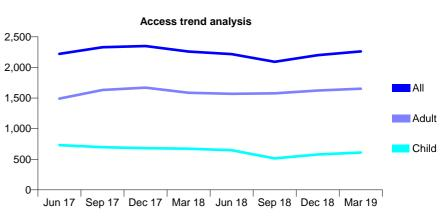
Q54 - Vital Signs At a Glance Contract Report for 154873/0001 - Year end March 2019

Name or company name	Dental Clinique Ltd
Contract type name	GDS Contract
Purpose of contract	General
Contract start date	01/04/2011
Contract end date	

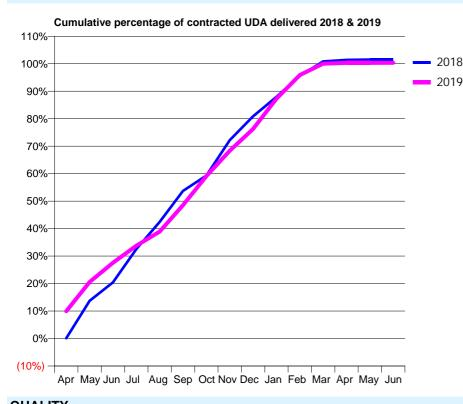
18/19 Contracted general activity (UDA)	6,928
Carry forward general activity (UDA)	-103
18/19 Contracted orthodontic activity (UOA)	0
Carry forward orthodontic activity (UOA)	0
Baseline contract value	£199,078.59

ACCESS*





ACTIVITY



Adjusted Scheduled Activity (UDA)		
Month	2018	2019
April	7	688
May	952	1,425
June	1,416	1,909
July	2,255	2,340
August	2,942	2,696
September	3,721	3,362
October	4,108	4,094
November	5,002	4,734
December	5,601	5,284
January	6,091	6,045
February	6,623	6,644
March	6,986	6,928
April	7,024	6,950
May	7,031	6,950
June	7,031	6,951

QUALITY Quantity **Base Number** Contract ΑT Region **England** 9.8% 11.8% % of FP17s for the same patient ID Re-attending within 3 months - Children 8.1% 11.5% 70 861 15.7% % of FP17s for the same patient ID Re-attending within 3 months - Adults 208 1,961 10.6% 14.8% 15.2% % of FP17s for the same patient ID Re-attending between 3 $\&\,9$ months - Children 60.2% 58.9% 360 861 41.8% 53.3% 1,961 51.8% % of FP17s for the same patient ID Re-attending between 3 & 9 months - Adults 809 41.3% 47.6% 50.8% % of FP17s for Band 1 Urgent Courses 173 2,801 6.2% 8.0% 8.1% 9.1% % of FP17s Relating to Free Repair or Replacements 2.801 0.7% 0.8% 14 0.5% 0.8% % of FP17s Relating to Continuations 16 2.801 0.6% 0.8% 0.9% 0.9% % of Patients satisfied with the dentistry they have received N/A 91.9% 92.7% 92.5% 1 % of Patients satisfied with the time they had to wait for an appointment 1 N/A 89.6% 87.4% 87.0%

^{*} This is based on patients treated on this contract for their most recent course of treatment.

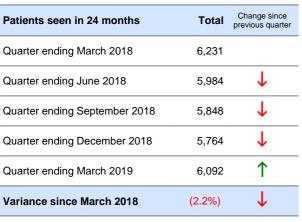


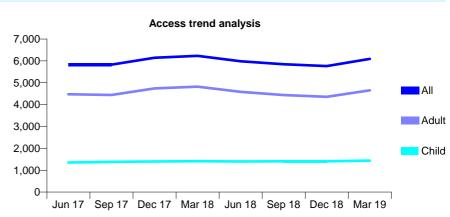
Q54 - Vital Signs At a Glance Contract Report for 155861/0001 - Year end March 2019

Name or company name	P & A Bhandal
Contract type name	GDS Contract
Purpose of contract	General and Orthodontic
Contract start date	25/02/2011
Contract end date	

18/19 Contracted general activity (UDA)	16,221
Carry forward general activity (UDA)	209
18/19 Contracted orthodontic activity (UOA)	554
Carry forward orthodontic activity (UOA)	-18
Baseline contract value	£389,912.62

ACCESS*

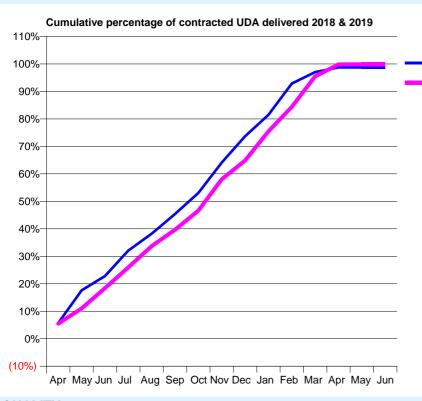




2018

2019

ACTIVITY



Adjusted Scheduled Activity (UDA)					
Month	2018	2019			
April	929	893			
May	2,856	1,789			
June	3,697	2,986			
July	5,206	4,209			
August	6,200	5,470			
September	7,364	6,436			
October	8,608	7,561			
November	10,399	9,413			
December	11,947	10,517			
January	13,217	12,235			
February	15,063	13,683			
March	15,739	15,489			
April	16,014	16,193			
May	16,011	16,201			
June	16,012	16,200			

QUALITY

QO/LETT						
	Quantity	Base Number	Contract	AT	Region	England
% of FP17s for the same patient ID Re-attending within 3 months - Children	247	2,177	11.3%	9.8%	11.5%	11.8%
% of FP17s for the same patient ID Re-attending within 3 months - Adults	460	4,823	9.5%	14.8%	15.2%	15.7%
% of FP17s for the same patient ID Re-attending between 3 & 9 months - Children	1,184	2,177	54.4%	53.3%	60.2%	58.9%
% of FP17s for the same patient ID Re-attending between 3 & 9 months - Adults	1,397	4,823	29.0%	47.6%	51.8%	50.8%
% of FP17s for Band 1 Urgent Courses	337	7,173	4.7%	8.0%	8.1%	9.1%
% of FP17s Relating to Free Repair or Replacements	5	7,173	0.1%	0.7%	0.8%	0.8%
% of FP17s Relating to Continuations	3	7,173	0.0%	0.8%	0.9%	0.9%
% of Patients satisfied with the dentistry they have received	2	2	N/A	91.9%	92.7%	92.5%
% of Patients satisfied with the time they had to wait for an appointment	2	2	N/A	89.6%	87.4%	87.0%

^{*} This is based on patients treated on this contract for their most recent course of treatment.



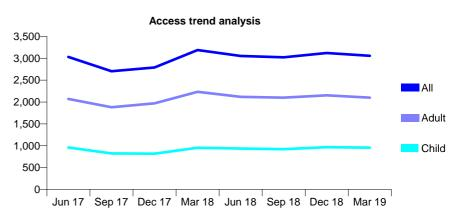
Q54 - Vital Signs At a Glance Contract Report for 157422/0001 - Year end March 2019

Name or company name	Priory Dental Practice
Contract type name	GDS Contract
Purpose of contract	General
Contract start date	01/03/2009
Contract end date	

18/19 Contracted general activity (UDA)	5,749
Carry forward general activity (UDA)	-62
18/19 Contracted orthodontic activity (UOA)	0
Carry forward orthodontic activity (UOA)	0
Baseline contract value	£156,603.98

ACCESS*

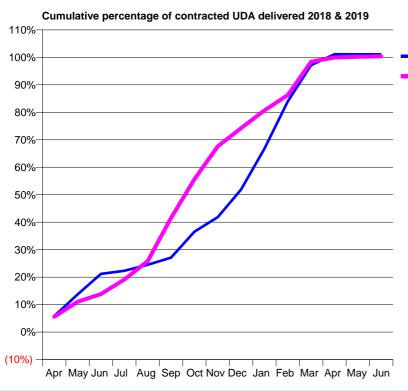
Patients seen in 24 months	Total	Change since previous quarter
Quarter ending March 2018	3,188	
Quarter ending June 2018	3,054	1
Quarter ending September 2018	3,022	1
Quarter ending December 2018	3,121	1
Quarter ending March 2019	3,057	1
Variance since March 2018	(4.1%)	1



2018

2019

ACTIVITY



	Adjusted Scheduled Activ	vity (UDA)
Month	2018	2019
April	337	323
May	789	635
June	1,219	796
July	1,282	1,099
August	1,410	1,486
September	1,557	2,386
October	2,101	3,197
November	2,406	3,886
December	2,981	4,266
January	3,839	4,638
February	4,827	4,960
March	5,586	5,658
April	5,814	5,746
May	5,811	5,760
June	5,812	5,769

QO/LETT 1						
	Quantity	Base Number	Contract	AT	Region	England
% of FP17s for the same patient ID Re-attending within 3 months - Children	63	1,389	4.5%	9.8%	11.5%	11.8%
% of FP17s for the same patient ID Re-attending within 3 months - Adults	198	1,984	10.0%	14.8%	15.2%	15.7%
% of FP17s for the same patient ID Re-attending between 3 & 9 months - Children	684	1,389	49.2%	53.3%	60.2%	58.9%
% of FP17s for the same patient ID Re-attending between 3 & 9 months - Adults	784	1,984	39.5%	47.6%	51.8%	50.8%
% of FP17s for Band 1 Urgent Courses	180	2,866	6.3%	8.0%	8.1%	9.1%
% of FP17s Relating to Free Repair or Replacements	22	2,866	0.8%	0.7%	0.8%	0.8%
% of FP17s Relating to Continuations	8	2,866	0.3%	0.8%	0.9%	0.9%
% of Patients satisfied with the dentistry they have received	1	1	N/A	91.9%	92.7%	92.5%
% of Patients satisfied with the time they had to wait for an appointment	1	1	N/A	89.6%	87.4%	87.0%

^{*} This is based on patients treated on this contract for their most recent course of treatment.



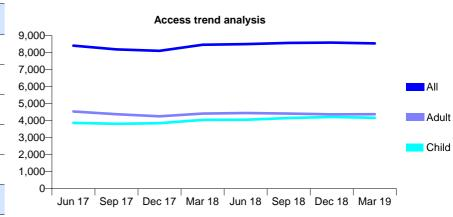
Q54 - Vital Signs At a Glance Contract Report for 158054/0001 - Year end March 2019

Name or company name	Ward End Dental Practice Partnership
Contract type name	GDS Contract
Purpose of contract	General
Contract start date	01/04/2007
Contract end date	

18/19 Contracted general activity (UDA)	23,513
Carry forward general activity (UDA)	-157
18/19 Contracted orthodontic activity (UOA)	0
Carry forward orthodontic activity (UOA)	0
Baseline contract value	£510,560.45

ACCESS*

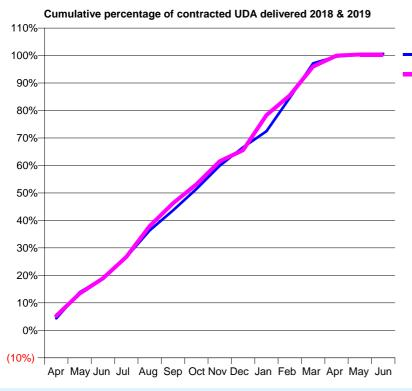




2018

2019

ACTIVITY



Adjusted Scheduled Activity (UDA)					
Month	2018	2019			
April	1,026	1,239			
May	3,257	3,149			
June	4,449	4,450			
July	6,262	6,287			
August	8,553	8,926			
September	10,259	10,870			
October	12,088	12,494			
November	14,093	14,465			
December	15,660	15,418			
January	17,037	18,409			
February	19,906	20,104			
March	22,848	22,571			
April	23,430	23,506			
May	23,605	23,598			
June	23,671	23,598			

	Quantity	Base Number	Contract	AT	Region	England
% of FP17s for the same patient ID Re-attending within 3 months - Children	289	5,192	5.6%	9.8%	11.5%	11.8%
% of FP17s for the same patient ID Re-attending within 3 months - Adults	770	4,861	15.8%	14.8%	15.2%	15.7%
% of FP17s for the same patient ID Re-attending between 3 & 9 months - Children	2,629	5,192	50.6%	53.3%	60.2%	58.9%
% of FP17s for the same patient ID Re-attending between 3 & 9 months - Adults	1,893	4,861	38.9%	47.6%	51.8%	50.8%
% of FP17s for Band 1 Urgent Courses	1,651	10,125	16.3%	8.0%	8.1%	9.1%
% of FP17s Relating to Free Repair or Replacements	6	10,125	0.1%	0.7%	0.8%	0.8%
% of FP17s Relating to Continuations	72	10,125	0.7%	0.8%	0.9%	0.9%
% of Patients satisfied with the dentistry they have received	1	1	N/A	91.9%	92.7%	92.5%
% of Patients satisfied with the time they had to wait for an appointment	1	1	N/A	89.6%	87.4%	87.0%

^{*} This is based on patients treated on this contract for their most recent course of treatment.



Adult

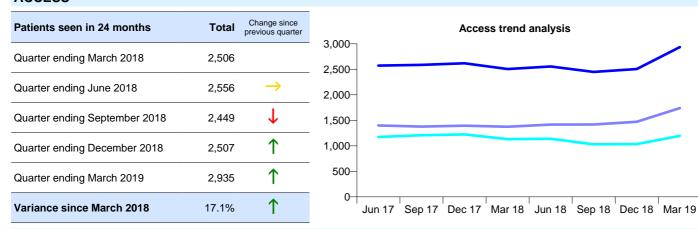
Child

Q54 - Vital Signs At a Glance Contract Report for 158119/0001 - Year end March 2019

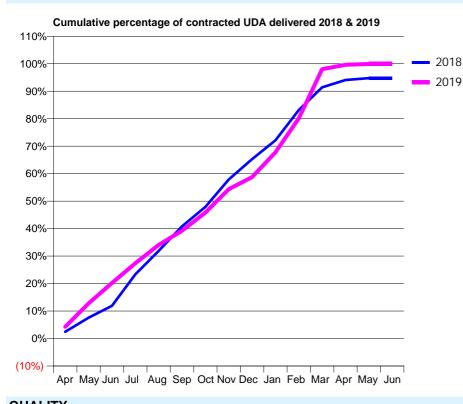
Name or company name	Mr H Ahmed
Contract type name	GDS Contract
Purpose of contract	General
Contract start date	01/04/2006
Contract and date	

18/19 Contracted general activity (UDA)	11,721
Carry forward general activity (UDA)	0
18/19 Contracted orthodontic activity (UOA)	0
Carry forward orthodontic activity (UOA)	0
Baseline contract value	£292,245.93

ACCESS*



ACTIVITY



	Adjusted Scheduled Act	ivity (UDA)
Month	2018	2019
April	288	501
May	888	1,502
June	1,396	2,367
July	2,734	3,211
August	3,738	3,993
September	4,782	4,594
October	5,613	5,371
November	6,785	6,372
December	7,650	6,881
January	8,455	7,944
February	9,747	9,391
March	10,714	11,487
April	11,027	11,675
May	11,107	11,708
June	11,107	11,708

QUALITY						
	Quantity	Base Number	Contract	AT	Region	England
% of FP17s for the same patient ID Re-attending within 3 months - Children	49	1,290	3.8%	9.8%	11.5%	11.8%
% of FP17s for the same patient ID Re-attending within 3 months - Adults	240	1,953	12.3%	14.8%	15.2%	15.7%
% of FP17s for the same patient ID Re-attending between 3 & 9 months - Children	382	1,290	29.6%	53.3%	60.2%	58.9%
% of FP17s for the same patient ID Re-attending between 3 & 9 months - Adults	465	1,953	23.8%	47.6%	51.8%	50.8%
% of FP17s for Band 1 Urgent Courses	288	3,180	9.1%	8.0%	8.1%	9.1%
% of FP17s Relating to Free Repair or Replacements	2	3,180	0.1%	0.7%	0.8%	0.8%
% of FP17s Relating to Continuations	25	3,180	0.8%	0.8%	0.9%	0.9%
% of Patients satisfied with the dentistry they have received	0	0	N/A	91.9%	92.7%	92.5%
% of Patients satisfied with the time they had to wait for an appointment	0	0	N/A	89.6%	87.4%	87.0%

^{*} This is based on patients treated on this contract for their most recent course of treatment.

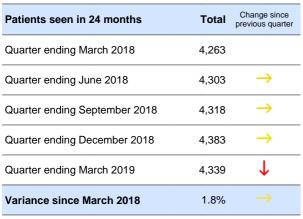


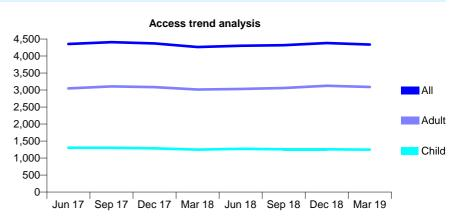
Q54 - Vital Signs At a Glance Contract Report for 159948/0001 - Year end March 2019

Name or company name	Grove Lane Dental Surgery	
Contract type name	GDS Contract	
Purpose of contract	General	
Contract start date	21/02/2011	
Contract end date		

18/19 Contracted general activity (UDA)	13,862
Carry forward general activity (UDA)	-48
18/19 Contracted orthodontic activity (UOA)	0
Carry forward orthodontic activity (UOA)	0
Baseline contract value	£344,815.31

ACCESS*

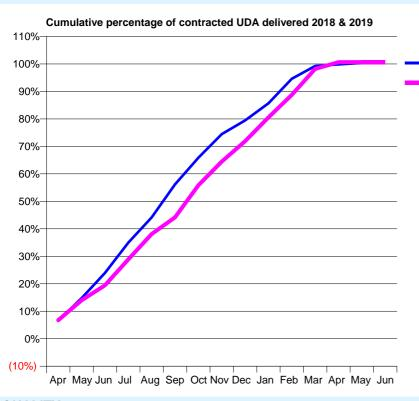




2018

2019

ACTIVITY



·	Adjusted Scheduled Activity (UDA)				
Month	2018	2019			
April	905	935			
May	2,051	1,939			
June	3,319	2,696			
July	4,844	4,002			
August	6,119	5,284			
September	7,785	6,121			
October	9,132	7,743			
November	10,323	8,936			
December	11,012	9,961			
January	11,875	11,162			
February	13,115	12,305			
March	13,758	13,608			
April	13,838	13,947			
May	13,911	13,951			
June	13,911	13,951			

QUALITY

	Quantity	Base Number	Contract	AT	Region	England
% of FP17s for the same patient ID Re-attending within 3 months - Children	86	1,248	6.9%	9.8%	11.5%	11.8%
% of FP17s for the same patient ID Re-attending within 3 months - Adults	663	3,271	20.3%	14.8%	15.2%	15.7%
% of FP17s for the same patient ID Re-attending between 3 & 9 months - Children	325	1,248	26.0%	53.3%	60.2%	58.9%
% of FP17s for the same patient ID Re-attending between 3 & 9 months - Adults	806	3,271	24.6%	47.6%	51.8%	50.8%
% of FP17s for Band 1 Urgent Courses	702	4,557	15.4%	8.0%	8.1%	9.1%
% of FP17s Relating to Free Repair or Replacements	12	4,557	0.3%	0.7%	0.8%	0.8%
% of FP17s Relating to Continuations	0	4,557	0.0%	0.8%	0.9%	0.9%
% of Patients satisfied with the dentistry they have received	1	1	N/A	91.9%	92.7%	92.5%
% of Patients satisfied with the time they had to wait for an appointment	1	1	N/A	89.6%	87.4%	87.0%

^{*} This is based on patients treated on this contract for their most recent course of treatment.

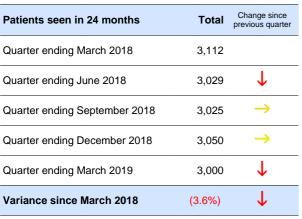


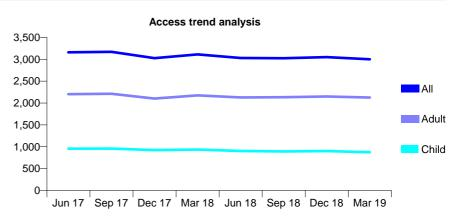
Q54 - Vital Signs At a Glance Contract Report for 160857/0001 - Year end March 2019

Name or company name	Handsworth Dental Care
Contract type name	GDS Contract
Purpose of contract	General
Contract start date	01/09/2015
Contract end date	

18/19 Contracted general activity (UDA)	9,200
Carry forward general activity (UDA)	273
18/19 Contracted orthodontic activity (UOA)	0
Carry forward orthodontic activity (UOA)	0
Baseline contract value	£229,081.90

ACCESS*

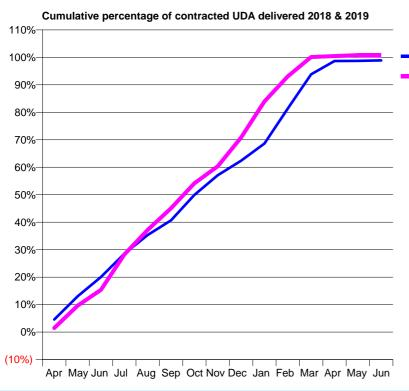




2018

2019

ACTIVITY



	Adjusted Scheduled Activi	ty (UDA)
Month	2018	2019
April	423	137
May	1,199	886
June	1,844	1,417
July	2,625	2,597
August	3,253	3,423
September	3,744	4,148
October	4,593	4,981
November	5,252	5,553
December	5,738	6,513
January	6,315	7,724
February	7,487	8,565
March	8,632	9,211
April	9,077	9,242
May	9,082	9,274
June	9,098	9,275

407.						
	Quantity	Base Number	Contract	AT	Region	England
% of FP17s for the same patient ID Re-attending within 3 months - Children	50	871	5.7%	9.8%	11.5%	11.8%
% of FP17s for the same patient ID Re-attending within 3 months - Adults	191	2,003	9.5%	14.8%	15.2%	15.7%
% of FP17s for the same patient ID Re-attending between 3 & 9 months - Children	238	871	27.3%	53.3%	60.2%	58.9%
% of FP17s for the same patient ID Re-attending between 3 & 9 months - Adults	571	2,003	28.5%	47.6%	51.8%	50.8%
% of FP17s for Band 1 Urgent Courses	209	2,824	7.4%	8.0%	8.1%	9.1%
% of FP17s Relating to Free Repair or Replacements	9	2,824	0.3%	0.7%	0.8%	0.8%
% of FP17s Relating to Continuations	4	2,824	0.1%	0.8%	0.9%	0.9%
% of Patients satisfied with the dentistry they have received	0	0	N/A	91.9%	92.7%	92.5%
% of Patients satisfied with the time they had to wait for an appointment	0	0	N/A	89.6%	87.4%	87.0%

^{*} This is based on patients treated on this contract for their most recent course of treatment.

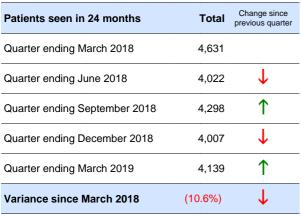


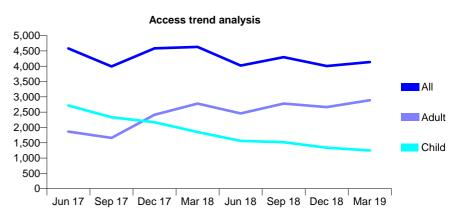
Q54 - Vital Signs At a Glance Contract Report for 161446/0001 - Year end March 2019

Name or company name	Amit A Duggal & Gurpreet K Duggal
Contract type name	GDS Contract
Purpose of contract	General
Contract start date	01/01/2013
Contract end date	

18/19 Contracted general activity (UDA)	9,647
Carry forward general activity (UDA)	383
18/19 Contracted orthodontic activity (UOA)	0
Carry forward orthodontic activity (UOA)	0
Baseline contract value	£234,615.81

ACCESS*

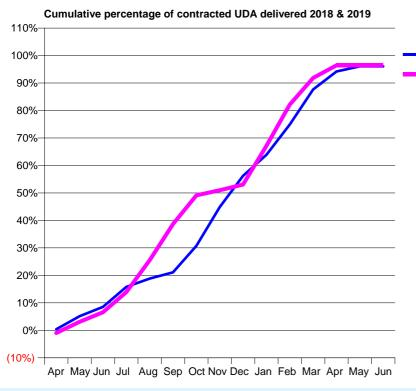




2018

2019

ACTIVITY



	Adjusted Scheduled Act	ivity (UDA)
Month	2018	2019
April	39	-97
May	497	298
June	824	633
July	1,524	1,343
August	1,819	2,465
September	2,036	3,732
October	2,966	4,737
November	4,327	4,918
December	5,423	5,115
January	6,164	6,477
February	7,229	7,925
March	8,456	8,859
April	9,088	9,302
May	9,267	9,302
June	9,264	9,302

	Quantity	Base Number	Contract	AT	Region	England
% of FP17s for the same patient ID Re-attending within 3 months - Children	18	1,676	1.1%	9.8%	11.5%	11.8%
% of FP17s for the same patient ID Re-attending within 3 months - Adults	196	3,855	5.1%	14.8%	15.2%	15.7%
% of FP17s for the same patient ID Re-attending between 3 & 9 months - Children	506	1,676	30.2%	53.3%	60.2%	58.9%
% of FP17s for the same patient ID Re-attending between 3 & 9 months - Adults	1,367	3,855	35.5%	47.6%	51.8%	50.8%
% of FP17s for Band 1 Urgent Courses	254	5,427	4.7%	8.0%	8.1%	9.1%
% of FP17s Relating to Free Repair or Replacements	34	5,427	0.6%	0.7%	0.8%	0.8%
% of FP17s Relating to Continuations	23	5,427	0.4%	0.8%	0.9%	0.9%
% of Patients satisfied with the dentistry they have received	2	2	N/A	91.9%	92.7%	92.5%
% of Patients satisfied with the time they had to wait for an appointment	2	2	N/A	89.6%	87.4%	87.0%

^{*} This is based on patients treated on this contract for their most recent course of treatment.

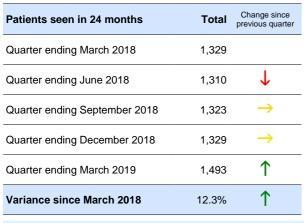


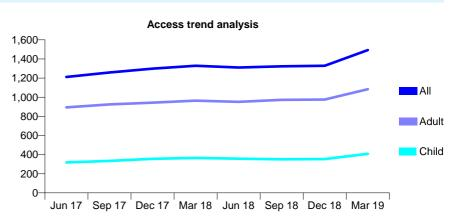
Q54 - Vital Signs At a Glance Contract Report for 162884/0001 - Year end March 2019

Name or company name	Redhill Dental Practice
Contract type name	GDS Contract
Purpose of contract	General
Contract start date	01/02/2010
Contract end date	

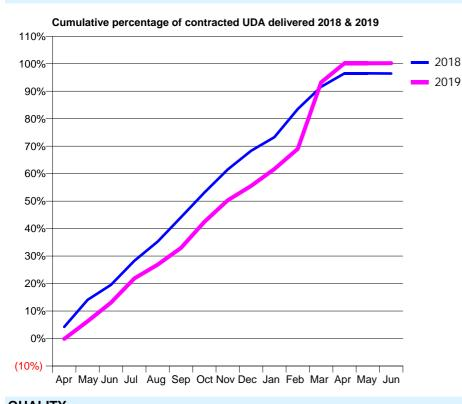
18/19 Contracted general activity (UDA)	4,286
Carry forward general activity (UDA)	153
18/19 Contracted orthodontic activity (UOA)	0
Carry forward orthodontic activity (UOA)	0
Baseline contract value	£108,115.58

ACCESS*





ACTIVITY



	Adjusted Scheduled Activ	ity (UDA)
Month	2018	2019
April	182	-7
May	604	269
June	837	560
July	1,211	937
August	1,513	1,153
September	1,892	1,414
October	2,277	1,820
November	2,637	2,157
December	2,927	2,380
January	3,141	2,645
February	3,581	2,958
March	3,926	3,996
April	4,136	4,293
May	4,136	4,293
June	4,133	4,294

QUALITY						
	Quantity	Base Number	Contract	AT	Region	England
% of FP17s for the same patient ID Re-attending within 3 months - Children	12	501	2.4%	9.8%	11.5%	11.8%
% of FP17s for the same patient ID Re-attending within 3 months - Adults	84	1,217	6.9%	14.8%	15.2%	15.7%
% of FP17s for the same patient ID Re-attending between 3 & 9 months - Children	242	501	48.3%	53.3%	60.2%	58.9%
% of FP17s for the same patient ID Re-attending between 3 & 9 months - Adults	506	1,217	41.6%	47.6%	51.8%	50.8%
% of FP17s for Band 1 Urgent Courses	104	1,726	6.0%	8.0%	8.1%	9.1%
% of FP17s Relating to Free Repair or Replacements	7	1,726	0.4%	0.7%	0.8%	0.8%
% of FP17s Relating to Continuations	5	1,726	0.3%	0.8%	0.9%	0.9%
% of Patients satisfied with the dentistry they have received	0	1	N/A	91.9%	92.7%	92.5%
% of Patients satisfied with the time they had to wait for an appointment	1	1	N/A	89.6%	87.4%	87.0%

^{*} This is based on patients treated on this contract for their most recent course of treatment.

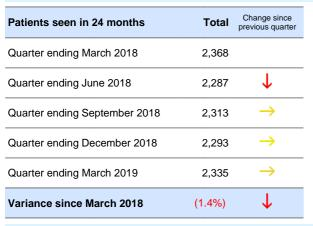


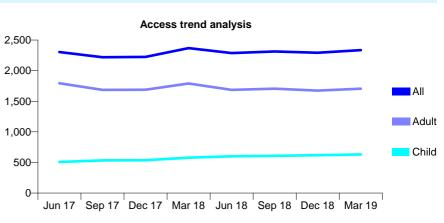
Q54 - Vital Signs At a Glance Contract Report for 163287/0001 - Year end March 2019

Name or company name	Aesthetics Dental and Implant Surgery
Contract type name	GDS Contract
Purpose of contract	General
Contract start date	01/04/2014
Contract end date	

18/19 Contracted general activity (UDA)	5,794
Carry forward general activity (UDA)	3
18/19 Contracted orthodontic activity (UOA)	0
Carry forward orthodontic activity (UOA)	0
Baseline contract value	£123,718.12

ACCESS*

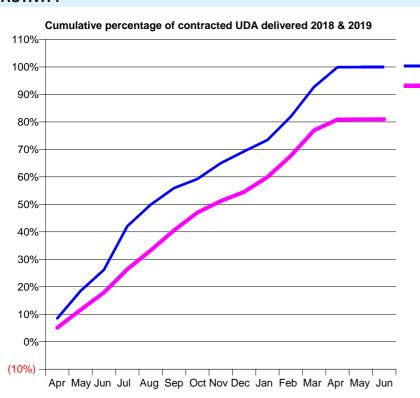




2018

2019

ACTIVITY



	Adjusted Scheduled Activity (UDA)				
Month	2018	2019			
April	491	294			
May	1,072	673			
June	1,517	1,037			
July	2,436	1,527			
August	2,890	1,925			
September	3,239	2,348			
October	3,431	2,723			
November	3,765	2,966			
December	4,013	3,159			
January	4,253	3,472			
February	4,747	3,920			
March	5,373	4,457			
April	5,788	4,685			
May	5,790	4,688			
June	5,791	4,690			

QUALITY

	Quantity	Base Number	Contract	AT	Region	England
% of FP17s for the same patient ID Re-attending within 3 months - Children	52	797	6.5%	9.8%	11.5%	11.8%
% of FP17s for the same patient ID Re-attending within 3 months - Adults	340	1,903	17.9%	14.8%	15.2%	15.7%
% of FP17s for the same patient ID Re-attending between 3 & 9 months - Children	382	797	47.9%	53.3%	60.2%	58.9%
% of FP17s for the same patient ID Re-attending between 3 & 9 months - Adults	498	1,903	26.2%	47.6%	51.8%	50.8%
% of FP17s for Band 1 Urgent Courses	224	2,271	9.9%	8.0%	8.1%	9.1%
% of FP17s Relating to Free Repair or Replacements	35	2,271	1.5%	0.7%	0.8%	0.8%
% of FP17s Relating to Continuations	22	2,271	1.0%	0.8%	0.9%	0.9%
% of Patients satisfied with the dentistry they have received	0	0	N/A	91.9%	92.7%	92.5%
% of Patients satisfied with the time they had to wait for an appointment	0	0	N/A	89.6%	87.4%	87.0%

^{*} This is based on patients treated on this contract for their most recent course of treatment.



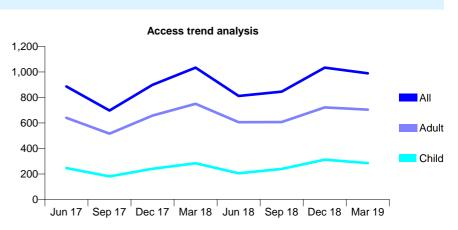
Q54 - Vital Signs At a Glance Contract Report for 163813/0001 - Year end March 2019

Name or company name	Dr M Gibbons & Associates
Contract type name	GDS Contract
Purpose of contract	General
Contract start date	01/10/2014
Contract end date	

18/19 Contracted general activity (UDA)	2,925
Carry forward general activity (UDA)	108
18/19 Contracted orthodontic activity (UOA)	0
Carry forward orthodontic activity (UOA)	0
Baseline contract value	£77,590.46

ACCESS*

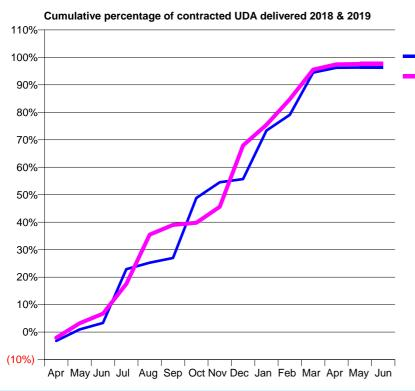
Patients seen in 24 months	Total	Change since previous quarter
Quarter ending March 2018	1,034	
Quarter ending June 2018	812	1
Quarter ending September 2018	846	1
Quarter ending December 2018	1,034	1
Quarter ending March 2019	989	1
Variance since March 2018	(4.4%)	1



2018

2019

ACTIVITY



	Adjusted Scheduled Activ	ity (UDA)
Month	2018	2019
April	-94	-61
May	29	94
June	97	197
July	669	514
August	740	1,038
September	789	1,141
October	1,428	1,164
November	1,595	1,335
December	1,629	1,987
January	2,145	2,207
February	2,313	2,479
March	2,763	2,794
April	2,814	2,851
May	2,817	2,854
June	2,817	2,854

QUALITY

407.						
	Quantity	Base Number	Contract	AT	Region	England
% of FP17s for the same patient ID Re-attending within 3 months - Children	8	402	2.0%	9.8%	11.5%	11.8%
% of FP17s for the same patient ID Re-attending within 3 months - Adults	79	1,025	7.7%	14.8%	15.2%	15.7%
% of FP17s for the same patient ID Re-attending between 3 & 9 months - Children	53	402	13.2%	53.3%	60.2%	58.9%
% of FP17s for the same patient ID Re-attending between 3 & 9 months - Adults	141	1,025	13.8%	47.6%	51.8%	50.8%
% of FP17s for Band 1 Urgent Courses	108	1,434	7.5%	8.0%	8.1%	9.1%
% of FP17s Relating to Free Repair or Replacements	8	1,434	0.6%	0.7%	0.8%	0.8%
% of FP17s Relating to Continuations	27	1,434	1.9%	0.8%	0.9%	0.9%
% of Patients satisfied with the dentistry they have received	0	0	N/A	91.9%	92.7%	92.5%
% of Patients satisfied with the time they had to wait for an appointment	0	0	N/A	89.6%	87.4%	87.0%

^{*} This is based on patients treated on this contract for their most recent course of treatment.

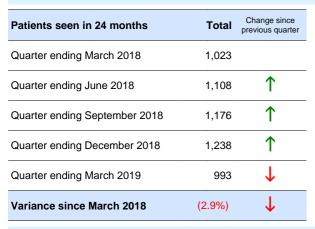


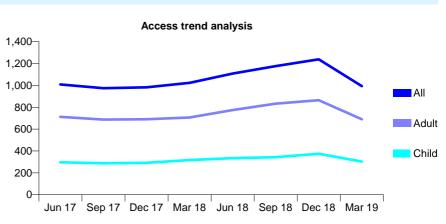
Q54 - Vital Signs At a Glance Contract Report for 171360/0001 - Year end March 2019

Name or company name	Dr AS Bhandal, Dr Balbir Bhandal & Dr Balj
Contract type name	GDS Contract
Purpose of contract	General
Contract start date	09/04/2010
Contract end date	

18/19 Contracted general activity (UDA)	4,033
Carry forward general activity (UDA)	-79
18/19 Contracted orthodontic activity (UOA)	0
Carry forward orthodontic activity (UOA)	0
Baseline contract value	£89,272.99

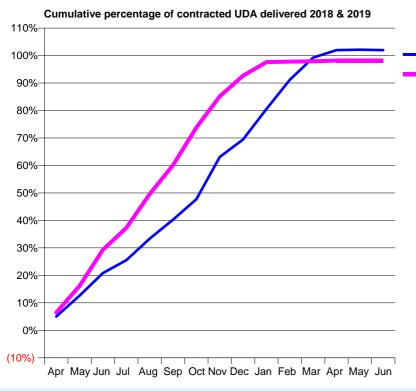
ACCESS*





2019

ACTIVITY



	Adjusted Scheduled Activ	vity (UDA)
Month	2018	2019
April	203	260
May	511	653
June	841	1,184
July	1,029	1,504
August	1,346	2,000
September	1,624	2,424
October	1,925	2,977
November	2,544	3,434
December	2,800	3,737
January	3,248	3,937
February	3,676	3,944
March	4,003	3,949
April	4,113	3,959
May	4,119	3,959
June	4,112	3,959

401.						
	Quantity	Base Number	Contract	AT	Region	England
% of FP17s for the same patient ID Re-attending within 3 months - Children	18	393	4.6%	9.8%	11.5%	11.8%
% of FP17s for the same patient ID Re-attending within 3 months - Adults	71	802	8.9%	14.8%	15.2%	15.7%
% of FP17s for the same patient ID Re-attending between 3 & 9 months - Children	185	393	47.1%	53.3%	60.2%	58.9%
% of FP17s for the same patient ID Re-attending between 3 & 9 months - Adults	337	802	42.0%	47.6%	51.8%	50.8%
% of FP17s for Band 1 Urgent Courses	69	1,161	5.9%	8.0%	8.1%	9.1%
% of FP17s Relating to Free Repair or Replacements	10	1,161	0.9%	0.7%	0.8%	0.8%
% of FP17s Relating to Continuations	1	1,161	0.1%	0.8%	0.9%	0.9%
% of Patients satisfied with the dentistry they have received	1	1	N/A	91.9%	92.7%	92.5%
% of Patients satisfied with the time they had to wait for an appointment	1	1	N/A	89.6%	87.4%	87.0%

^{*} This is based on patients treated on this contract for their most recent course of treatment.



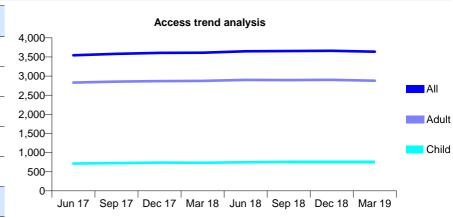
Q54 - Vital Signs At a Glance Contract Report for 171530/0001 - Year end March 2019

Name or company name	Mr T Sunnar & Mr P Sunnar
Contract type name	GDS Contract
Purpose of contract	General
Contract start date	01/04/2012
Contract and date	

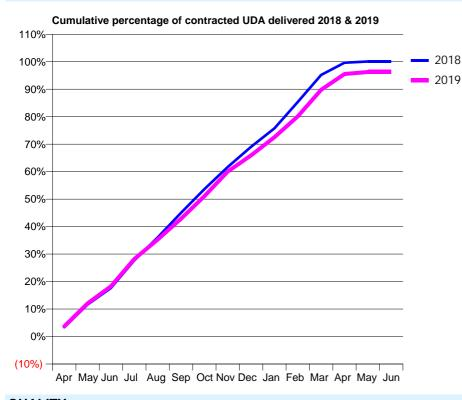
18/19 Contracted general activity (UDA)	12,831
Carry forward general activity (UDA)	-10
18/19 Contracted orthodontic activity (UOA)	0
Carry forward orthodontic activity (UOA)	0
Baseline contract value	£282,720.05

ACCESS*





ACTIVITY



	Adjusted Scheduled Activ	vity (UDA)
Month	2018	2019
April	431	472
May	1,492	1,548
June	2,264	2,345
July	3,553	3,619
August	4,629	4,525
September	5,774	5,500
October	6,879	6,552
November	7,916	7,704
December	8,857	8,459
January	9,721	9,304
February	10,951	10,282
March	12,213	11,519
April	12,785	12,258
May	12,842	12,352
June	12,842	12,352

QUALITY						
	Quantity	Base Number	Contract	AT	Region	England
% of FP17s for the same patient ID Re-attending within 3 months - Children	79	1,272	6.2%	9.8%	11.5%	11.8%
% of FP17s for the same patient ID Re-attending within 3 months - Adults	597	4,616	12.9%	14.8%	15.2%	15.7%
% of FP17s for the same patient ID Re-attending between 3 & 9 months - Children	831	1,272	65.3%	53.3%	60.2%	58.9%
% of FP17s for the same patient ID Re-attending between 3 & 9 months - Adults	3,080	4,616	66.7%	47.6%	51.8%	50.8%
% of FP17s for Band 1 Urgent Courses	374	5,982	6.3%	8.0%	8.1%	9.1%
% of FP17s Relating to Free Repair or Replacements	56	5,982	0.9%	0.7%	0.8%	0.8%
% of FP17s Relating to Continuations	24	5,982	0.4%	0.8%	0.9%	0.9%
% of Patients satisfied with the dentistry they have received	3	3	N/A	91.9%	92.7%	92.5%
% of Patients satisfied with the time they had to wait for an appointment	3	3	N/A	89.6%	87.4%	87.0%

^{*} This is based on patients treated on this contract for their most recent course of treatment.

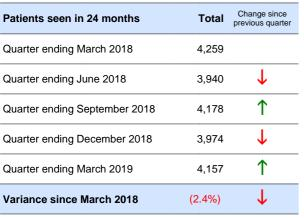


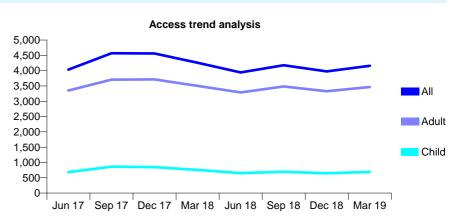
Q54 - Vital Signs At a Glance Contract Report for 171654/0001 - Year end March 2019

Name or company name	Kingswinford Health Centre 2
Contract type name	GDS Contract
Purpose of contract	General and Orthodontic
Contract start date	01/09/2014
Contract end date	

18/19 Contracted general activity (UDA)	11,155
Carry forward general activity (UDA)	374
18/19 Contracted orthodontic activity (UOA)	820
Carry forward orthodontic activity (UOA)	1,215
Baseline contract value	£329,018.08

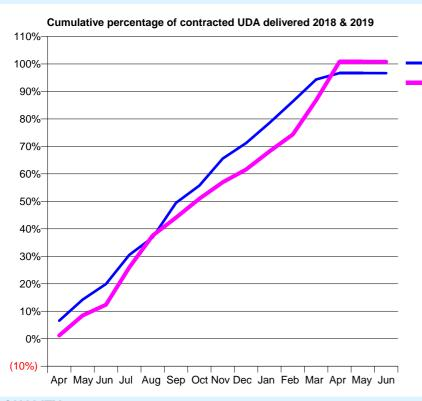
ACCESS*





2018

ACTIVITY



	Adjusted Scheduled Activ	ity (UDA)
Month	2018	2019
April	733	132
May	1,586	943
June	2,221	1,380
July	3,403	2,896
August	4,116	4,188
September	5,515	4,916
October	6,217	5,682
November	7,316	6,353
December	7,940	6,868
January	8,762	7,601
February	9,630	8,292
March	10,524	9,680
April	10,783	11,245
May	10,783	11,243
June	10,782	11,240
		-

QUALITY

QO/LETT						
	Quantity	Base Number	Contract	AT	Region	England
% of FP17s for the same patient ID Re-attending within 3 months - Children	78	1,121	7.0%	9.8%	11.5%	11.8%
% of FP17s for the same patient ID Re-attending within 3 months - Adults	632	4,755	13.3%	14.8%	15.2%	15.7%
% of FP17s for the same patient ID Re-attending between 3 & 9 months - Children	497	1,121	44.3%	53.3%	60.2%	58.9%
% of FP17s for the same patient ID Re-attending between 3 & 9 months - Adults	2,080	4,755	43.7%	47.6%	51.8%	50.8%
% of FP17s for Band 1 Urgent Courses	509	6,096	8.3%	8.0%	8.1%	9.1%
% of FP17s Relating to Free Repair or Replacements	69	6,096	1.1%	0.7%	0.8%	0.8%
% of FP17s Relating to Continuations	39	6,096	0.6%	0.8%	0.9%	0.9%
% of Patients satisfied with the dentistry they have received	4	4	N/A	91.9%	92.7%	92.5%
% of Patients satisfied with the time they had to wait for an appointment	4	4	N/A	89.6%	87.4%	87.0%

^{*} This is based on patients treated on this contract for their most recent course of treatment.

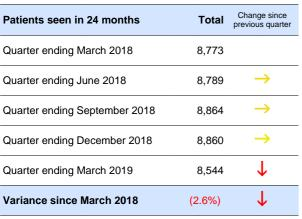


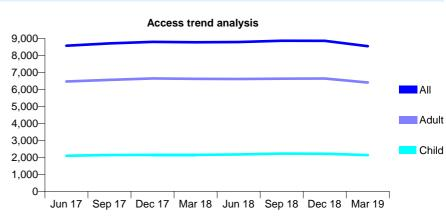
Q54 - Vital Signs At a Glance Contract Report for 172170/0001 - Year end March 2019

Name or company name	Tile Cross Dental practice
Contract type name	GDS Contract
Purpose of contract	General
Contract start date	03/07/2012
Contract end date	

18/19 Contracted general activity (UDA)	28,686
Carry forward general activity (UDA)	-563
18/19 Contracted orthodontic activity (UOA)	0
Carry forward orthodontic activity (UOA)	0
Baseline contract value	£668,495.01

ACCESS*

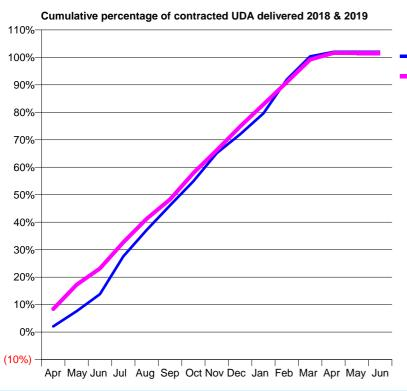




2018

2019

ACTIVITY



	Adjusted Scheduled Activ	ity (UDA)
Month	2018	2019
April	602	2,410
May	2,185	4,950
June	3,967	6,644
July	7,914	9,381
August	10,661	11,833
September	13,233	13,856
October	15,750	16,607
November	18,689	18,990
December	20,650	21,461
January	22,833	23,770
February	26,370	26,095
March	28,781	28,446
April	29,252	29,140
May	29,253	29,128
June	29,250	29,128

407.						
	Quantity	Base Number	Contract	AT	Region	England
% of FP17s for the same patient ID Re-attending within 3 months - Children	148	2,267	6.5%	9.8%	11.5%	11.8%
% of FP17s for the same patient ID Re-attending within 3 months - Adults	1,014	6,876	14.7%	14.8%	15.2%	15.7%
% of FP17s for the same patient ID Re-attending between 3 & 9 months - Children	870	2,267	38.4%	53.3%	60.2%	58.9%
% of FP17s for the same patient ID Re-attending between 3 & 9 months - Adults	2,677	6,876	38.9%	47.6%	51.8%	50.8%
% of FP17s for Band 1 Urgent Courses	842	9,191	9.2%	8.0%	8.1%	9.1%
% of FP17s Relating to Free Repair or Replacements	58	9,191	0.6%	0.7%	0.8%	0.8%
% of FP17s Relating to Continuations	57	9,191	0.6%	0.8%	0.9%	0.9%
% of Patients satisfied with the dentistry they have received	2	2	N/A	91.9%	92.7%	92.5%
% of Patients satisfied with the time they had to wait for an appointment	2	2	N/A	89.6%	87.4%	87.0%

^{*} This is based on patients treated on this contract for their most recent course of treatment.

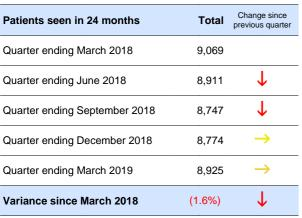


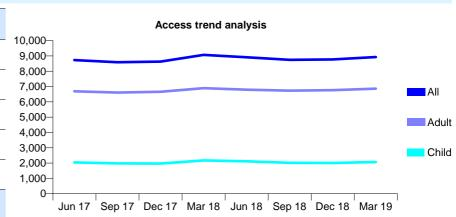
Q54 - Vital Signs At a Glance Contract Report for 172693/0001 - Year end March 2019

Name or company name	The Gables Dental Practice	
Contract type name	GDS Contract	
Purpose of contract	General	
Contract start date	01/02/2009	
Contract end date		

18/19 Contracted general activity (UDA)	34,168
Carry forward general activity (UDA)	-448
18/19 Contracted orthodontic activity (UOA)	0
Carry forward orthodontic activity (UOA)	0
Baseline contract value	£788,512.32

ACCESS*

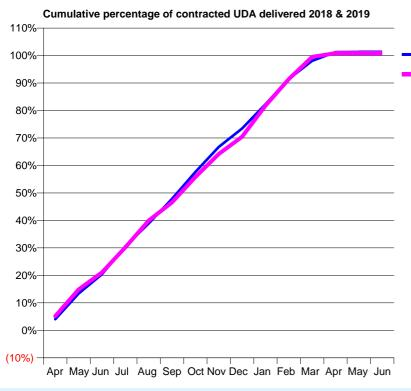




2018

2019

ACTIVITY



Adjusted Scheduled Acti	ivity (UDA)
2018	2019
1,382	1,771
4,569	5,077
6,970	7,205
10,441	10,319
13,289	13,647
16,343	15,906
19,692	19,055
22,794	21,927
25,091	24,066
28,102	27,929
31,248	31,236
33,508	33,999
34,598	34,460
34,617	34,463
34,617	34,463
	2018 1,382 4,569 6,970 10,441 13,289 16,343 19,692 22,794 25,091 28,102 31,248 33,508 34,598 34,617

	Quantity	Base Number	Contract	AT	Region	England
% of FP17s for the same patient ID Re-attending within 3 months - Children	105	2,474	4.2%	9.8%	11.5%	11.8%
% of FP17s for the same patient ID Re-attending within 3 months - Adults	856	7,892	10.8%	14.8%	15.2%	15.7%
% of FP17s for the same patient ID Re-attending between 3 & 9 months - Children	1,016	2,474	41.1%	53.3%	60.2%	58.9%
% of FP17s for the same patient ID Re-attending between 3 & 9 months - Adults	2,793	7,892	35.4%	47.6%	51.8%	50.8%
% of FP17s for Band 1 Urgent Courses	1,257	10,144	12.4%	8.0%	8.1%	9.1%
% of FP17s Relating to Free Repair or Replacements	93	10,144	0.9%	0.7%	0.8%	0.8%
% of FP17s Relating to Continuations	135	10,144	1.3%	0.8%	0.9%	0.9%
% of Patients satisfied with the dentistry they have received	4	4	N/A	91.9%	92.7%	92.5%
% of Patients satisfied with the time they had to wait for an appointment	3	4	N/A	89.6%	87.4%	87.0%

^{*} This is based on patients treated on this contract for their most recent course of treatment.

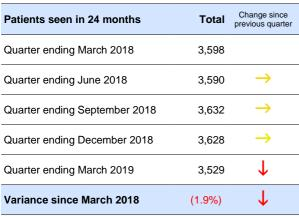


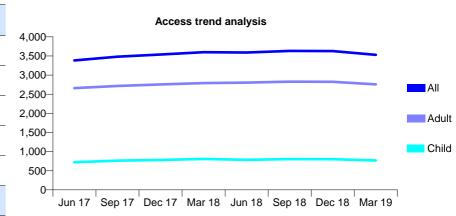
Q54 - Vital Signs At a Glance Contract Report for 173355/0001 - Year end March 2019

Name or company name	Kemberton Dental Practice
Contract type name	GDS Contract
Purpose of contract	General
Contract start date	01/05/2012
Contract and date	

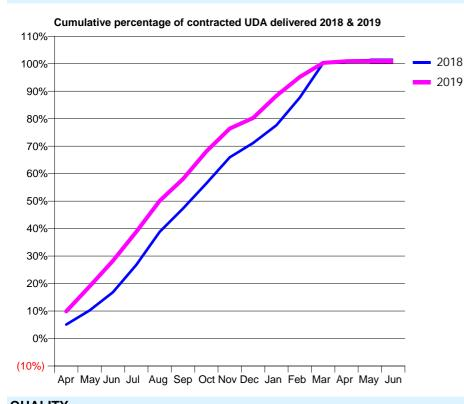
18/19 Contracted general activity (UDA)	11,770
Carry forward general activity (UDA)	-151
18/19 Contracted orthodontic activity (UOA)	0
Carry forward orthodontic activity (UOA)	0
Baseline contract value	£318,369.62

ACCESS*





ACTIVITY



	Adjusted Scheduled Activity (UDA)				
Month	2018	2019			
April	597	1,165			
May	1,204	2,232			
June	1,985	3,329			
July	3,156	4,575			
August	4,571	5,897			
September	5,568	6,833			
October	6,645	8,015			
November	7,761	8,992			
December	8,372	9,444			
January	9,136	10,398			
February	10,322	11,204			
March	11,794	11,807			
April	11,901	11,875			
May	11,920	11,877			
June	11,922	11,877			

QUALITY						
	Quantity	Base Number	Contract	AT	Region	England
% of FP17s for the same patient ID Re-attending within 3 months - Children	109	1,189	9.2%	9.8%	11.5%	11.8%
% of FP17s for the same patient ID Re-attending within 3 months - Adults	586	4,123	14.2%	14.8%	15.2%	15.7%
% of FP17s for the same patient ID Re-attending between 3 & 9 months - Children	675	1,189	56.8%	53.3%	60.2%	58.9%
% of FP17s for the same patient ID Re-attending between 3 & 9 months - Adults	2,303	4,123	55.9%	47.6%	51.8%	50.8%
% of FP17s for Band 1 Urgent Courses	529	5,294	10.0%	8.0%	8.1%	9.1%
% of FP17s Relating to Free Repair or Replacements	119	5,294	2.2%	0.7%	0.8%	0.8%
% of FP17s Relating to Continuations	5	5,294	0.1%	0.8%	0.9%	0.9%
% of Patients satisfied with the dentistry they have received	2	2	N/A	91.9%	92.7%	92.5%
% of Patients satisfied with the time they had to wait for an appointment	2	2	N/A	89.6%	87.4%	87.0%

^{*} This is based on patients treated on this contract for their most recent course of treatment.



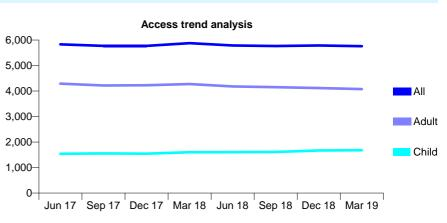
Q54 - Vital Signs At a Glance Contract Report for 173770/0001 - Year end March 2019

Name or company name	Pentwyn Dental Surgery		
Contract type name	GDS Contract		
Purpose of contract	General		
Contract start date	01/10/2012		
Contract end date			

18/19 Contracted general activity (UDA)	17,530
Carry forward general activity (UDA)	135
18/19 Contracted orthodontic activity (UOA)	0
Carry forward orthodontic activity (UOA)	0
Baseline contract value	£404,363.50

ACCESS*

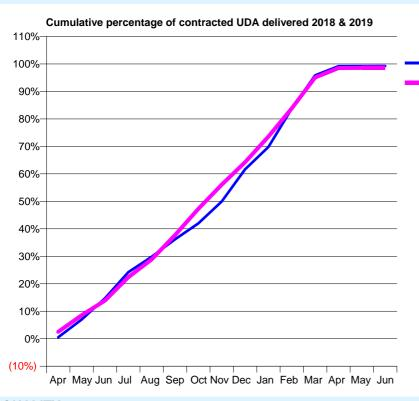




2018

2019

ACTIVITY



	Adjusted Scheduled Activ	vity (UDA)
Month	2018	2019
April	97	446
May	1,223	1,501
June	2,575	2,437
July	4,249	3,926
August	5,232	5,059
September	6,339	6,610
October	7,363	8,289
November	8,755	9,830
December	10,806	11,256
January	12,231	12,901
February	14,687	14,699
March	16,805	16,666
April	17,383	17,269
May	17,389	17,276
June	17,395	17,280

QUALITY

	Quantity	Base Number	Contract	AT	Region	England
% of FP17s for the same patient ID Re-attending within 3 months - Children	190	2,688	7.1%	9.8%	11.5%	11.8%
% of FP17s for the same patient ID Re-attending within 3 months - Adults	744	5,742	13.0%	14.8%	15.2%	15.7%
% of FP17s for the same patient ID Re-attending between 3 & 9 months - Children	1,745	2,688	64.9%	53.3%	60.2%	58.9%
% of FP17s for the same patient ID Re-attending between 3 & 9 months - Adults	3,249	5,742	56.6%	47.6%	51.8%	50.8%
% of FP17s for Band 1 Urgent Courses	420	8,469	5.0%	8.0%	8.1%	9.1%
% of FP17s Relating to Free Repair or Replacements	68	8,469	0.8%	0.7%	0.8%	0.8%
% of FP17s Relating to Continuations	50	8,469	0.6%	0.8%	0.9%	0.9%
% of Patients satisfied with the dentistry they have received	5	6	N/A	91.9%	92.7%	92.5%
% of Patients satisfied with the time they had to wait for an appointment	5	6	N/A	89.6%	87.4%	87.0%

^{*} This is based on patients treated on this contract for their most recent course of treatment.

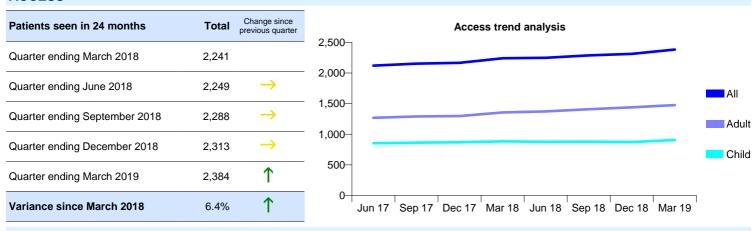


Q54 - Vital Signs At a Glance Contract Report for 175234/0001 - Year end March 2019

Name or company name	Oakville Dental Partnership
Contract type name	GDS Contract
Purpose of contract	General
Contract start date	01/09/2010
Contract end date	

18/19 Contracted general activity (UDA)	5,768
Carry forward general activity (UDA)	210
18/19 Contracted orthodontic activity (UOA)	0
Carry forward orthodontic activity (UOA)	0
Baseline contract value	£151,754.84

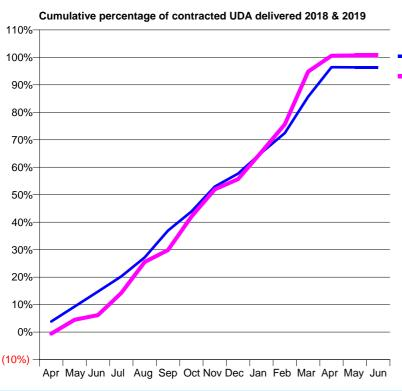
ACCESS*



2018

2019

ACTIVITY



	Adjusted Scheduled Activi	ty (UDA)
Month	2018	2019
April	223	-34
May	537	260
June	851	358
July	1,171	822
August	1,568	1,471
September	2,131	1,722
October	2,530	2,424
November	3,055	2,996
December	3,326	3,212
January	3,765	3,780
February	4,178	4,363
March	4,942	5,467
April	5,560	5,801
May	5,558	5,808
June	5,558	5,808

407.						
	Quantity	Base Number	Contract	AT	Region	England
% of FP17s for the same patient ID Re-attending within 3 months - Children	154	1,571	9.8%	9.8%	11.5%	11.8%
% of FP17s for the same patient ID Re-attending within 3 months - Adults	376	2,248	16.7%	14.8%	15.2%	15.7%
% of FP17s for the same patient ID Re-attending between 3 & 9 months - Children	1,038	1,571	66.1%	53.3%	60.2%	58.9%
% of FP17s for the same patient ID Re-attending between 3 & 9 months - Adults	1,240	2,248	55.2%	47.6%	51.8%	50.8%
% of FP17s for Band 1 Urgent Courses	199	2,988	6.7%	8.0%	8.1%	9.1%
% of FP17s Relating to Free Repair or Replacements	12	2,988	0.4%	0.7%	0.8%	0.8%
% of FP17s Relating to Continuations	60	2,988	2.0%	0.8%	0.9%	0.9%
% of Patients satisfied with the dentistry they have received	0	0	N/A	91.9%	92.7%	92.5%
% of Patients satisfied with the time they had to wait for an appointment	0	0	N/A	89.6%	87.4%	87.0%

^{*} This is based on patients treated on this contract for their most recent course of treatment.



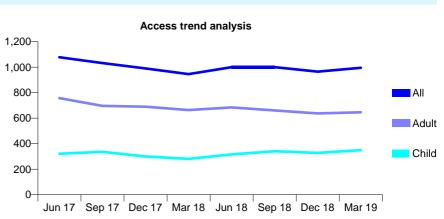
Q54 - Vital Signs At a Glance Contract Report for 176745/0001 - Year end March 2019

Name or company name	Dr V Ansari
Contract type name	GDS Contract
Purpose of contract	General and Orthodontic
Contract start date	01/04/2012
Contract end date	

18/19 Contracted general activity (UDA)	3,216
Carry forward general activity (UDA)	1
18/19 Contracted orthodontic activity (UOA)	2,050
Carry forward orthodontic activity (UOA)	-48
Baseline contract value	£221,376.51

ACCESS*

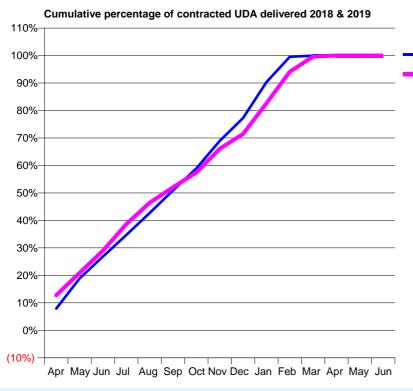




2018

2019

ACTIVITY



Adjusted Scheduled Activity (UDA)					
Month	2018	2019			
April	254	411			
May	608	673			
June	864	932			
July	1,116	1,242			
August	1,374	1,493			
September	1,637	1,674			
October	1,895	1,848			
November	2,218	2,125			
December	2,485	2,298			
January	2,904	2,657			
February	3,202	3,027			
March	3,214	3,204			
April	3,214	3,216			
May	3,214	3,216			
June	3,214	3,216			

	Quantity	Base Number	Contract	AT	Region	England
% of FP17s for the same patient ID Re-attending within 3 months - Children	34	793	4.3%	9.8%	11.5%	11.8%
% of FP17s for the same patient ID Re-attending within 3 months - Adults	64	776	8.2%	14.8%	15.2%	15.7%
% of FP17s for the same patient ID Re-attending between 3 & 9 months - Children	166	793	20.9%	53.3%	60.2%	58.9%
% of FP17s for the same patient ID Re-attending between 3 & 9 months - Adults	381	776	49.1%	47.6%	51.8%	50.8%
% of FP17s for Band 1 Urgent Courses	45	1,231	3.7%	8.0%	8.1%	9.1%
% of FP17s Relating to Free Repair or Replacements	0	1,231	0.0%	0.7%	0.8%	0.8%
% of FP17s Relating to Continuations	5	1,231	0.4%	0.8%	0.9%	0.9%
% of Patients satisfied with the dentistry they have received	0	0	N/A	91.9%	92.7%	92.5%
% of Patients satisfied with the time they had to wait for an appointment	0	0	N/A	89.6%	87.4%	87.0%

^{*} This is based on patients treated on this contract for their most recent course of treatment.

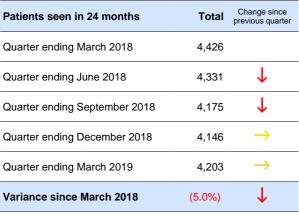


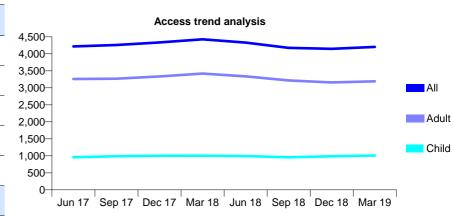
Q54 - Vital Signs At a Glance Contract Report for 176753/0001 - Year end March 2019

Name or company name	Roseville Dental Practice
Contract type name	GDS Contract
Purpose of contract	General
Contract start date	01/06/2010
Contract end date	

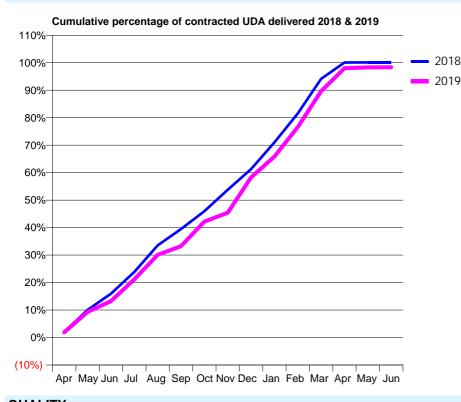
18/19 Contracted general activity (UDA)	10,949
Carry forward general activity (UDA)	-13
18/19 Contracted orthodontic activity (UOA)	0
Carry forward orthodontic activity (UOA)	0
Baseline contract value	£254,971.63

ACCESS*





ACTIVITY



	Adjusted Scheduled Activ	vity (UDA)
Month	2018	2019
April	222	207
May	1,100	1,020
June	1,746	1,449
July	2,612	2,319
August	3,674	3,295
September	4,321	3,638
October	5,034	4,619
November	5,890	4,972
December	6,709	6,377
January	7,776	7,211
February	8,929	8,388
March	10,307	9,814
April	10,958	10,731
May	10,963	10,763
June	10,963	10,771

QUALITY Quantity **Base Number** Contract ΑT Region **England** 9.8% % of FP17s for the same patient ID Re-attending within 3 months - Children 9.2% 11.5% 11.8% 116 1,264 15.7% % of FP17s for the same patient ID Re-attending within 3 months - Adults 640 4,095 15.6% 14.8% 15.2% % of FP17s for the same patient ID Re-attending between 3 $\&\,9$ months - Children 60.2% 58.9% 551 1,264 43.6% 53.3% 51.8% % of FP17s for the same patient ID Re-attending between 3 & 9 months - Adults 2,025 49.5% 47.6% 50.8% 4,095 % of FP17s for Band 1 Urgent Courses 546 4,560 12.0% 8.0% 8.1% 9.1% % of FP17s Relating to Free Repair or Replacements 21 0.7% 0.8% 4,560 0.5% 0.8% % of FP17s Relating to Continuations 36 4.560 0.8% 0.8% 0.9% 0.9% % of Patients satisfied with the dentistry they have received 2 2 N/A 91.9% 92.7% 92.5% % of Patients satisfied with the time they had to wait for an appointment 2 N/A 89.6% 87.4% 87.0%

^{*} This is based on patients treated on this contract for their most recent course of treatment.

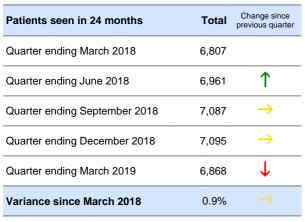


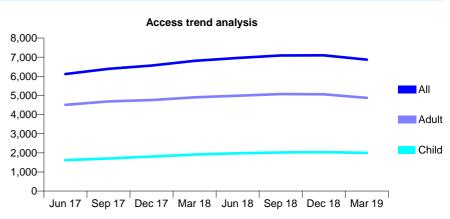
Q54 - Vital Signs At a Glance Contract Report for 177407/0001 - Year end March 2019

Name or company name	BST Partnership	
Contract type name	PDS Plus Contract	
Purpose of contract	General	
Contract start date	01/01/2011	
Contract end date	31/03/2019	

18/19 Contracted general activity (UDA)	14,000
Carry forward general activity (UDA)	-280
18/19 Contracted orthodontic activity (UOA)	0
Carry forward orthodontic activity (UOA)	0
Baseline contract value	£181,155.80

ACCESS*

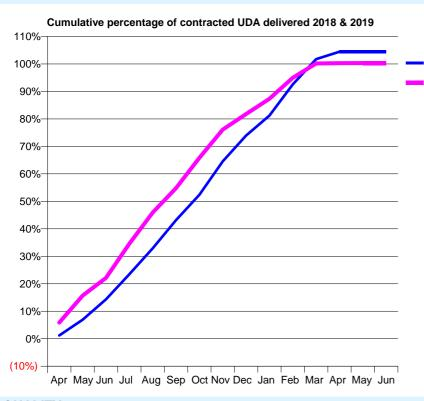




2018

2019

ACTIVITY



	Adjusted Scheduled Act	ivity (UDA)
Month	2018	2019
April	166	823
May	969	2,197
June	2,004	3,095
July	3,285	4,841
August	4,604	6,425
September	6,042	7,669
October	7,334	9,215
November	9,039	10,656
December	10,351	11,447
January	11,369	12,227
February	12,960	13,294
March	14,243	14,022
April	14,623	14,041
May	14,624	14,042
June	14,624	14,042

QUALITY

	Quantity	Base Number	Contract	AT	Region	England
% of FP17s for the same patient ID Re-attending within 3 months - Children	173	2,634	6.6%	9.8%	11.5%	11.8%
% of FP17s for the same patient ID Re-attending within 3 months - Adults	800	5,659	14.1%	14.8%	15.2%	15.7%
% of FP17s for the same patient ID Re-attending between 3 & 9 months - Children	1,561	2,634	59.3%	53.3%	60.2%	58.9%
% of FP17s for the same patient ID Re-attending between 3 & 9 months - Adults	2,748	5,659	48.6%	47.6%	51.8%	50.8%
% of FP17s for Band 1 Urgent Courses	710	7,357	9.7%	8.0%	8.1%	9.1%
% of FP17s Relating to Free Repair or Replacements	62	7,357	0.8%	0.7%	0.8%	0.8%
% of FP17s Relating to Continuations	115	7,357	1.6%	0.8%	0.9%	0.9%
% of Patients satisfied with the dentistry they have received	1	1	N/A	91.9%	92.7%	92.5%
% of Patients satisfied with the time they had to wait for an appointment	1	1	N/A	89.6%	87.4%	87.0%

^{*} This is based on patients treated on this contract for their most recent course of treatment.



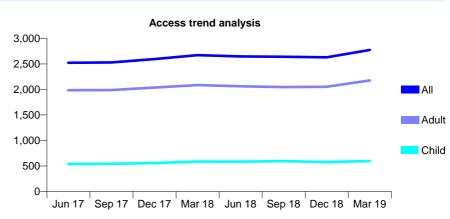
Q54 - Vital Signs At a Glance Contract Report for 177407/0003 - Year end March 2019

Name or company name	BST Partnership
Contract type name	GDS Contract
Purpose of contract	General
Contract start date	01/04/2012
Contract end date	

18/19 Contracted general activity (UDA)	7,350
Carry forward general activity (UDA)	232
18/19 Contracted orthodontic activity (UOA)	0
Carry forward orthodontic activity (UOA)	0
Baseline contract value	£163,860.42

ACCESS*

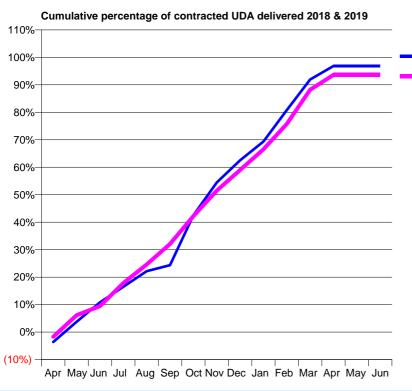




2018

2019

ACTIVITY



	Adjusted Scheduled Activ	ity (UDA)
Month	2018	2019
April	-265	-125
May	277	452
June	796	695
July	1,213	1,313
August	1,631	1,809
September	1,792	2,358
October	3,124	3,103
November	4,002	3,784
December	4,593	4,335
January	5,096	4,889
February	5,939	5,569
March	6,757	6,483
April	7,118	6,880
May	7,118	6,880
June	7,118	6,880

QO/LLITT						
	Quantity	Base Number	Contract	AT	Region	England
% of FP17s for the same patient ID Re-attending within 3 months - Children	59	779	7.6%	9.8%	11.5%	11.8%
% of FP17s for the same patient ID Re-attending within 3 months - Adults		2,746	14.7%	14.8%	15.2%	15.7%
% of FP17s for the same patient ID Re-attending between 3 & 9 months - Children	407	779	52.2%	53.3%	60.2%	58.9%
% of FP17s for the same patient ID Re-attending between 3 & 9 months - Adults	1,296	2,746	47.2%	47.6%	51.8%	50.8%
% of FP17s for Band 1 Urgent Courses	339	3,530	9.6%	8.0%	8.1%	9.1%
% of FP17s Relating to Free Repair or Replacements	41	3,530	1.2%	0.7%	0.8%	0.8%
% of FP17s Relating to Continuations	96	3,530	2.7%	0.8%	0.9%	0.9%
% of Patients satisfied with the dentistry they have received	2	2	N/A	91.9%	92.7%	92.5%
% of Patients satisfied with the time they had to wait for an appointment	2	2	N/A	89.6%	87.4%	87.0%

^{*} This is based on patients treated on this contract for their most recent course of treatment.

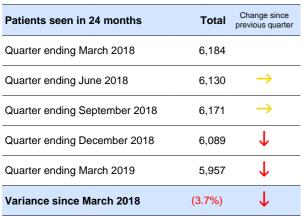


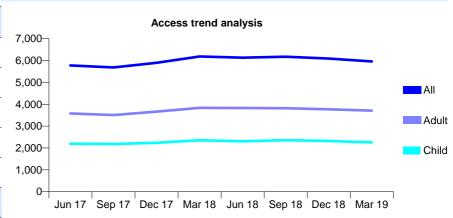
Q54 - Vital Signs At a Glance Contract Report for 177407/0005 - Year end March 2019

Name or company name	BST Partnership
Contract type name	GDS Contract
Purpose of contract	General
Contract start date	01/04/2013
Contract end date	

18/19 Contracted general activity (UDA)	15,774
Carry forward general activity (UDA)	118
18/19 Contracted orthodontic activity (UOA)	0
Carry forward orthodontic activity (UOA)	0
Baseline contract value	£385,125.56

ACCESS*

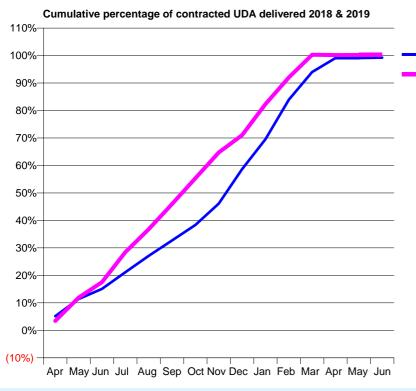




2018

2019

ACTIVITY



Adjusted Scheduled Activity (UDA)				
2018	2019			
809	541			
1,802	1,878			
2,378	2,761			
3,332	4,485			
4,275	5,806			
5,158	7,246			
6,051	8,731			
7,273	10,211			
9,248	11,204			
10,968	12,982			
13,237	14,512			
14,828	15,819			
15,631	15,801			
15,633	15,802			
15,656	15,803			
	2018 809 1,802 2,378 3,332 4,275 5,158 6,051 7,273 9,248 10,968 13,237 14,828 15,631 15,633			

	Quantity	Base Number	Contract	AT	Region	England
% of FP17s for the same patient ID Re-attending within 3 months - Children	302	2,802	10.8%	9.8%	11.5%	11.8%
% of FP17s for the same patient ID Re-attending within 3 months - Adults	816	4,250	19.2%	14.8%	15.2%	15.7%
% of FP17s for the same patient ID Re-attending between 3 & 9 months - Children	1,117	2,802	39.9%	53.3%	60.2%	58.9%
% of FP17s for the same patient ID Re-attending between 3 & 9 months - Adults	1,359	4,250	32.0%	47.6%	51.8%	50.8%
% of FP17s for Band 1 Urgent Courses	1,081	6,761	16.0%	8.0%	8.1%	9.1%
% of FP17s Relating to Free Repair or Replacements	6	6,761	0.1%	0.7%	0.8%	0.8%
% of FP17s Relating to Continuations	0	6,761	0.0%	0.8%	0.9%	0.9%
% of Patients satisfied with the dentistry they have received	1	1	N/A	91.9%	92.7%	92.5%
% of Patients satisfied with the time they had to wait for an appointment	1	1	N/A	89.6%	87.4%	87.0%

^{*} This is based on patients treated on this contract for their most recent course of treatment.

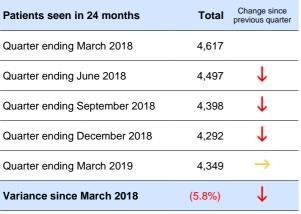


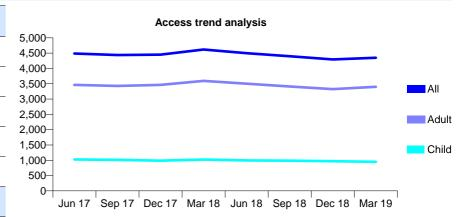
Q54 - Vital Signs At a Glance Contract Report for 178853/0001 - Year end March 2019

Name or company name	OraCo Ltd
Contract type name	GDS Contract
Purpose of contract	General
Contract start date	01/04/2011
Contract end date	

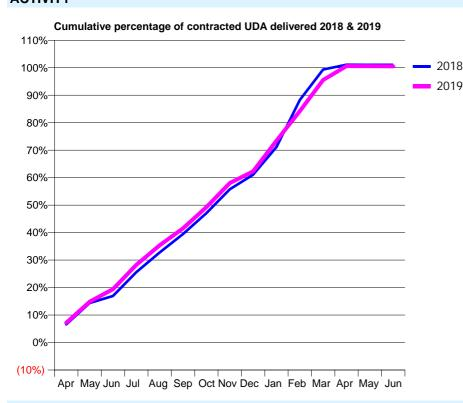
18/19 Contracted general activity (UDA)	14,447
Carry forward general activity (UDA)	-149
18/19 Contracted orthodontic activity (UOA)	0
Carry forward orthodontic activity (UOA)	0
Baseline contract value	£411,546.35

ACCESS*





ACTIVITY



Adjusted Scheduled Activity (UDA)				
Month	2018	2019		
April	956	1,041		
May	2,077	2,144		
June	2,449	2,804		
July	3,701	4,083		
August	4,734	5,114		
September	5,703	5,999		
October	6,800	7,118		
November	8,054	8,385		
December	8,820	8,998		
January	10,278	10,607		
February	12,748	12,166		
March	14,355	13,800		
April	14,605	14,533		
May	14,596	14,532		
June	14,596	14,518		

QUALITY Quantity **Base Number** Contract ΑT Region **England** % of FP17s for the same patient ID Re-attending within 3 months - Children 6.1% 9.8% 11.5% 11.8% 94 1,539 % of FP17s for the same patient ID Re-attending within 3 months - Adults 514 3,757 13.7% 14.8% 15.2% 15.7% % of FP17s for the same patient ID Re-attending between 3 $\&\,9$ months - Children 60.2% 897 1,539 58.3% 53.3% 58.9% % of FP17s for the same patient ID Re-attending between 3 & 9 months - Adults 1,584 42.2% 47.6% 51.8% 50.8% 3,757 % of FP17s for Band 1 Urgent Courses 428 5,397 7.9% 8.0% 8.1% 9.1% % of FP17s Relating to Free Repair or Replacements 0.7% 139 5,397 2.6% 0.8% 0.8% % of FP17s Relating to Continuations 63 5.397 1.2% 0.8% 0.9% 0.9% % of Patients satisfied with the dentistry they have received 2 2 N/A 91.9% 92.7% 92.5% % of Patients satisfied with the time they had to wait for an appointment 1 N/A 89.6% 87.4% 87.0%

^{*} This is based on patients treated on this contract for their most recent course of treatment.

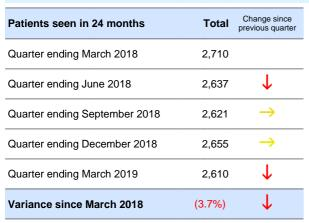


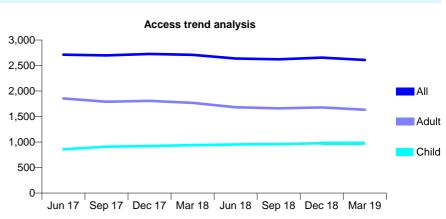
Q54 - Vital Signs At a Glance Contract Report for 180009/0001 - Year end March 2019

Name or company name	Aesthetic Dental Implant Surgery
Contract type name	GDS Contract
Purpose of contract	General
Contract start date	01/11/2011
Contract end date	

18/19 Contracted general activity (UDA)	4,305
Carry forward general activity (UDA)	-37
18/19 Contracted orthodontic activity (UOA)	0
Carry forward orthodontic activity (UOA)	0
Baseline contract value	£99,793.14

ACCESS*

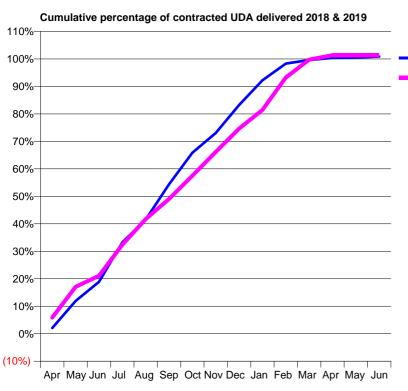




2018

2019

ACTIVITY



	Adjusted Scheduled Activ	ity (UDA)
Month	2018	2019
April	89	254
May	513	735
June	813	907
July	1,429	1,394
August	1,789	1,796
September	2,340	2,111
October	2,836	2,475
November	3,145	2,848
December	3,583	3,213
January	3,970	3,507
February	4,231	4,014
March	4,287	4,294
April	4,322	4,363
May	4,326	4,363
June	4,342	4,363

QUALITY

	Quantity	Base Number	Contract	AT	Region	England
% of FP17s for the same patient ID Re-attending within 3 months - Children	106	1,264	8.4%	9.8%	11.5%	11.8%
% of FP17s for the same patient ID Re-attending within 3 months - Adults	404	1,822	22.2%	14.8%	15.2%	15.7%
% of FP17s for the same patient ID Re-attending between 3 & 9 months - Children	517	1,264	40.9%	53.3%	60.2%	58.9%
% of FP17s for the same patient ID Re-attending between 3 & 9 months - Adults	463	1,822	25.4%	47.6%	51.8%	50.8%
% of FP17s for Band 1 Urgent Courses	301	2,167	13.9%	8.0%	8.1%	9.1%
% of FP17s Relating to Free Repair or Replacements	7	2,167	0.3%	0.7%	0.8%	0.8%
% of FP17s Relating to Continuations	7	2,167	0.3%	0.8%	0.9%	0.9%
% of Patients satisfied with the dentistry they have received	0	0	N/A	91.9%	92.7%	92.5%
% of Patients satisfied with the time they had to wait for an appointment	0	0	N/A	89.6%	87.4%	87.0%

^{*} This is based on patients treated on this contract for their most recent course of treatment.

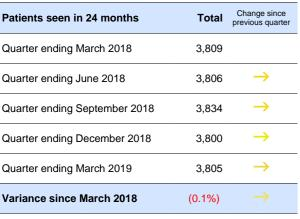


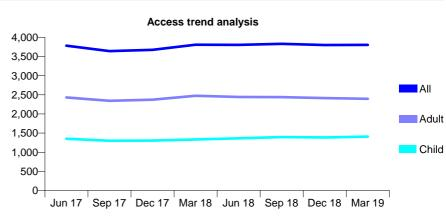
Q54 - Vital Signs At a Glance Contract Report for 180017/0001 - Year end March 2019

Name or company name	Dr AS Bhandal, Dr Balbir Bhandal & Dr Balj
Contract type name	GDS Contract
Purpose of contract	General
Contract start date	28/05/2010
Contract end date	

18/19 Contracted general activity (UDA)	10,544
Carry forward general activity (UDA)	-58
18/19 Contracted orthodontic activity (UOA)	0
Carry forward orthodontic activity (UOA)	0
Baseline contract value	£249,000.68

ACCESS*

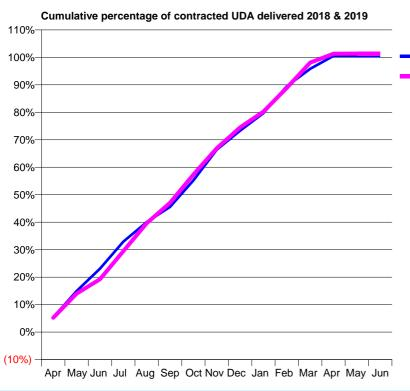




2018

2019

ACTIVITY



Adjusted Scheduled Activity (UDA)				
Month	2018	2019		
April	568	552		
May	1,578	1,477		
June	2,434	2,028		
July	3,471	3,104		
August	4,221	4,178		
September	4,804	4,961		
October	5,819	6,045		
November	6,998	7,056		
December	7,725	7,855		
January	8,403	8,461		
February	9,436	9,375		
March	10,101	10,342		
April	10,600	10,682		
May	10,602	10,686		
June	10,602	10,686		

QO/LETT 1						
	Quantity	Base Number	Contract	AT	Region	England
% of FP17s for the same patient ID Re-attending within 3 months - Children	129	1,901	6.8%	9.8%	11.5%	11.8%
% of FP17s for the same patient ID Re-attending within 3 months - Adults	304	2,752	11.0%	14.8%	15.2%	15.7%
% of FP17s for the same patient ID Re-attending between 3 & 9 months - Children	844	1,901	44.4%	53.3%	60.2%	58.9%
% of FP17s for the same patient ID Re-attending between 3 & 9 months - Adults	1,097	2,752	39.9%	47.6%	51.8%	50.8%
% of FP17s for Band 1 Urgent Courses	163	4,656	3.5%	8.0%	8.1%	9.1%
% of FP17s Relating to Free Repair or Replacements	2	4,656	0.0%	0.7%	0.8%	0.8%
% of FP17s Relating to Continuations	2	4,656	0.0%	0.8%	0.9%	0.9%
% of Patients satisfied with the dentistry they have received	0	2	N/A	91.9%	92.7%	92.5%
% of Patients satisfied with the time they had to wait for an appointment	2	2	N/A	89.6%	87.4%	87.0%

^{*} This is based on patients treated on this contract for their most recent course of treatment.

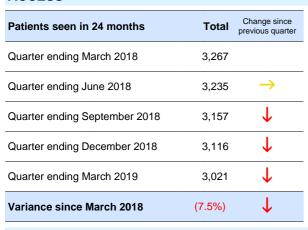


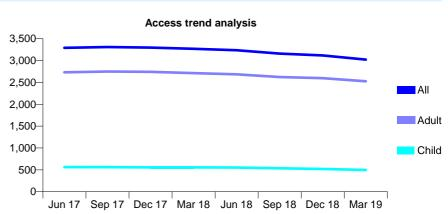
Q54 - Vital Signs At a Glance Contract Report for 181544/0001 - Year end March 2019

Name or company name	Pelsall Road Dental Partnership	
Contract type name	GDS Contract	
Purpose of contract	General	
Contract start date	30/07/2012	
Contract end date		

18/19 Contracted general activity (UDA)	8,071
Carry forward general activity (UDA)	-124
18/19 Contracted orthodontic activity (UOA)	0
Carry forward orthodontic activity (UOA)	0
Baseline contract value	£297,798.01

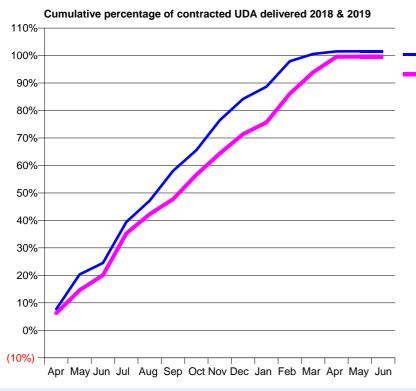
ACCESS*





2019

ACTIVITY



	Adjusted Scheduled Activ	ity (UDA)
Month	2018	2019
April	624	504
May	1,643	1,179
June	1,978	1,621
July	3,182	2,845
August	3,809	3,413
September	4,680	3,852
October	5,291	4,569
November	6,169	5,193
December	6,797	5,764
January	7,156	6,108
February	7,903	6,948
March	8,116	7,579
April	8,192	8,035
May	8,195	8,038
June	8,195	8,038

	Quantity	Base Number	Contract	AT	Region	England
% of FP17s for the same patient ID Re-attending within 3 months - Children	30	744	4.0%	9.8%	11.5%	11.8%
% of FP17s for the same patient ID Re-attending within 3 months - Adults	315	3,325	9.5%	14.8%	15.2%	15.7%
% of FP17s for the same patient ID Re-attending between 3 & 9 months - Children	495	744	66.5%	53.3%	60.2%	58.9%
% of FP17s for the same patient ID Re-attending between 3 & 9 months - Adults	1,949	3,325	58.6%	47.6%	51.8%	50.8%
% of FP17s for Band 1 Urgent Courses	197	4,237	4.6%	8.0%	8.1%	9.1%
% of FP17s Relating to Free Repair or Replacements	3	4,237	0.1%	0.7%	0.8%	0.8%
% of FP17s Relating to Continuations	63	4,237	1.5%	0.8%	0.9%	0.9%
% of Patients satisfied with the dentistry they have received	1	1	N/A	91.9%	92.7%	92.5%
% of Patients satisfied with the time they had to wait for an appointment	1	1	N/A	89.6%	87.4%	87.0%

^{*} This is based on patients treated on this contract for their most recent course of treatment.



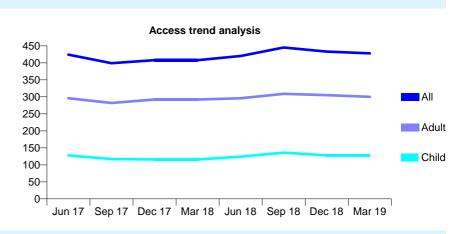
Q54 - Vital Signs At a Glance Contract Report for 183628/0001 - Year end March 2019

Name or company name	Greenwood Dental Clinic
Contract type name	GDS Contract
Purpose of contract	General
Contract start date	09/11/2013
Contract and data	

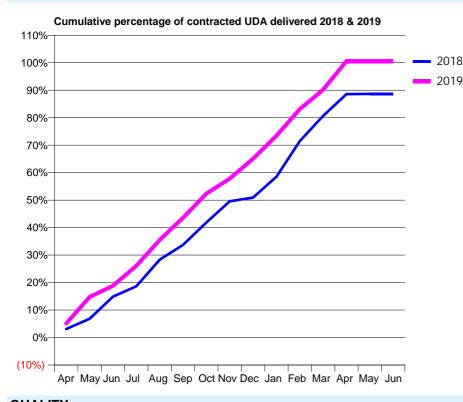
18/19 Contracted general activity (UDA)	1,150
Carry forward general activity (UDA)	0
18/19 Contracted orthodontic activity (UOA)	0
Carry forward orthodontic activity (UOA)	0
Baseline contract value	£26,283.05

ACCESS*

Patients seen in 24 months	Total	Change since previous quarter
Quarter ending March 2018	408	
Quarter ending June 2018	420	1
Quarter ending September 2018	445	1
Quarter ending December 2018	433	1
Quarter ending March 2019	428	1
Variance since March 2018	4.9%	1



ACTIVITY



Month 2018 April 36 May 79 June 171	2019 59
May 79	59
June 171	170
	217
July 214	300
August 326	408
September 388	501
October 482	602
November 570	665
December 586	748
January 673	844
February 822	956
March 927	1,037
April 1,019	1,157
May 1,020	1,157
June 1,020	1,157

QUALITY Quantity **Base Number** Contract ΑT Region **England** 9.8% % of FP17s for the same patient ID Re-attending within 3 months - Children 7.8% 11.5% 11.8% 13 166 15.7% % of FP17s for the same patient ID Re-attending within 3 months - Adults 68 388 17.5% 14.8% 15.2% % of FP17s for the same patient ID Re-attending between 3 $\&\,9$ months - Children 60.2% 58.9% 80 166 48.2% 53.3% % of FP17s for the same patient ID Re-attending between 3 & 9 months - Adults 184 388 47.4% 47.6% 51.8% 50.8% % of FP17s for Band 1 Urgent Courses 72 561 12.8% 8.0% 8.1% 9.1% % of FP17s Relating to Free Repair or Replacements 0.7% 0.8% 0 561 0.0% 0.8% % of FP17s Relating to Continuations 5 561 0.9% 0.8% 0.9% 0.9% % of Patients satisfied with the dentistry they have received 1 N/A 91.9% 92.7% 92.5% % of Patients satisfied with the time they had to wait for an appointment 1 N/A 89.6% 87.4% 87.0%

^{*} This is based on patients treated on this contract for their most recent course of treatment.



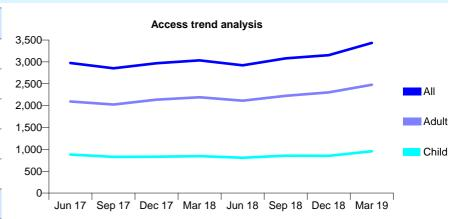
Q54 - Vital Signs At a Glance Contract Report for 184152/0001 - Year end March 2019

Name or company name	Cromer Road Dental Care
Contract type name	GDS Contract
Purpose of contract	General
Contract start date	01/02/2009
Contract end date	

18/19 Contracted general activity (UDA)	13,947
Carry forward general activity (UDA)	0
18/19 Contracted orthodontic activity (UOA)	0
Carry forward orthodontic activity (UOA)	0
Baseline contract value	£423,256.72

ACCESS*

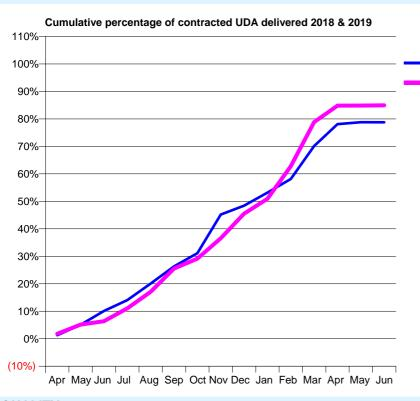




2018

2019

ACTIVITY



	Adjusted Scheduled Acti	ivity (UDA)
Month	2018	2019
April	178	252
May	709	715
June	1,406	889
July	1,960	1,543
August	2,800	2,385
September	3,670	3,564
October	4,340	4,064
November	6,300	5,098
December	6,754	6,347
January	7,414	7,101
February	8,109	8,758
March	9,779	10,995
April	10,891	11,830
May	10,989	11,833
June	10,983	11,848

QUALITY

	Quantity	Base Number	Contract	AT	Region	England
% of FP17s for the same patient ID Re-attending within 3 months - Children	68	1,114	6.1%	9.8%	11.5%	11.8%
% of FP17s for the same patient ID Re-attending within 3 months - Adults	350	2,700	13.0%	14.8%	15.2%	15.7%
% of FP17s for the same patient ID Re-attending between 3 & 9 months - Children	284	1,114	25.5%	53.3%	60.2%	58.9%
% of FP17s for the same patient ID Re-attending between 3 & 9 months - Adults	696	2,700	25.8%	47.6%	51.8%	50.8%
% of FP17s for Band 1 Urgent Courses	425	3,762	11.3%	8.0%	8.1%	9.1%
% of FP17s Relating to Free Repair or Replacements	30	3,762	0.8%	0.7%	0.8%	0.8%
% of FP17s Relating to Continuations	9	3,762	0.2%	0.8%	0.9%	0.9%
% of Patients satisfied with the dentistry they have received	1	1	N/A	91.9%	92.7%	92.5%
% of Patients satisfied with the time they had to wait for an appointment	0	1	N/A	89.6%	87.4%	87.0%

^{*} This is based on patients treated on this contract for their most recent course of treatment.

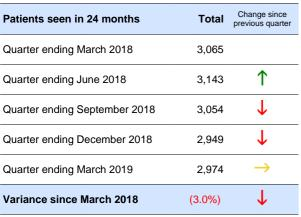


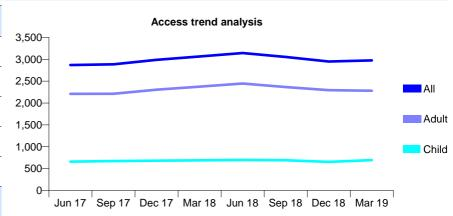
Q54 - Vital Signs At a Glance Contract Report for 184780/0001 - Year end March 2019

Name or company name	Short Heath Dental Practice
Contract type name	GDS Contract
Purpose of contract	General
Contract start date	15/10/2014
Contract end date	

18/19 Contracted general activity (UDA)	7,926
Carry forward general activity (UDA)	-14
18/19 Contracted orthodontic activity (UOA)	0
Carry forward orthodontic activity (UOA)	0
Baseline contract value	£192,725.73

ACCESS*

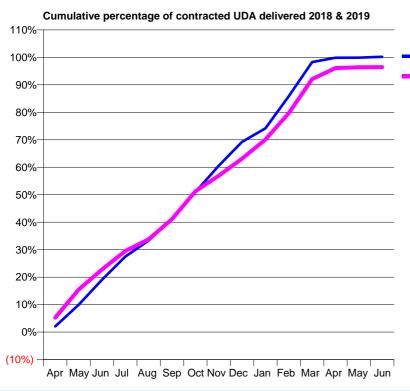




2018

2019

ACTIVITY



	Adjusted Scheduled Activ	vity (UDA)
Month	2018	2019
April	167	416
May	787	1,229
June	1,510	1,803
July	2,179	2,341
August	2,643	2,678
September	3,271	3,257
October	4,038	4,060
November	4,801	4,510
December	5,489	5,004
January	5,877	5,555
February	6,806	6,317
March	7,788	7,298
April	7,913	7,616
May	7,916	7,638
June	7,941	7,642

QUALITY

407.						
	Quantity	Base Number	Contract	AT	Region	England
% of FP17s for the same patient ID Re-attending within 3 months - Children	44	919	4.8%	9.8%	11.5%	11.8%
% of FP17s for the same patient ID Re-attending within 3 months - Adults	234	2,444	9.6%	14.8%	15.2%	15.7%
% of FP17s for the same patient ID Re-attending between 3 & 9 months - Children	501	919	54.5%	53.3%	60.2%	58.9%
% of FP17s for the same patient ID Re-attending between 3 & 9 months - Adults	1,036	2,444	42.4%	47.6%	51.8%	50.8%
% of FP17s for Band 1 Urgent Courses	278	3,438	8.1%	8.0%	8.1%	9.1%
% of FP17s Relating to Free Repair or Replacements	22	3,438	0.6%	0.7%	0.8%	0.8%
% of FP17s Relating to Continuations	48	3,438	1.4%	0.8%	0.9%	0.9%
% of Patients satisfied with the dentistry they have received	0	0	N/A	91.9%	92.7%	92.5%
% of Patients satisfied with the time they had to wait for an appointment	0	0	N/A	89.6%	87.4%	87.0%

^{*} This is based on patients treated on this contract for their most recent course of treatment.

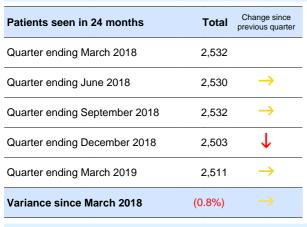


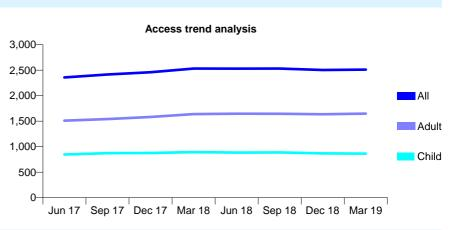
Q54 - Vital Signs At a Glance Contract Report for 184926/0001 - Year end March 2019

Name or company name	Mrs Jaspreet Kiran Kaur Pahal
Contract type name	GDS Contract
Purpose of contract	General and Orthodontic
Contract start date	01/01/2016
Contract end date	

18/19 Contracted general activity (UDA)	7,545
Carry forward general activity (UDA)	84
18/19 Contracted orthodontic activity (UOA)	451
Carry forward orthodontic activity (UOA)	0
Baseline contract value	£210,717.78

ACCESS*

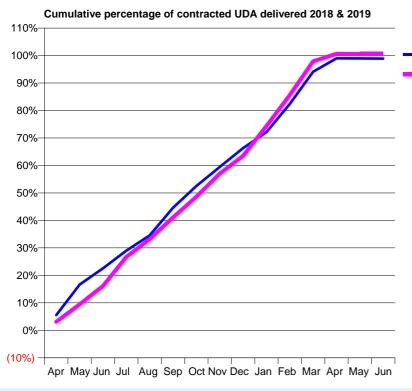




2018

2019

ACTIVITY



	Adjusted Scheduled Activ	vity (UDA)
Month	2018	2019
April	418	236
May	1,254	712
June	1,702	1,217
July	2,188	2,013
August	2,607	2,505
September	3,365	3,099
October	3,963	3,669
November	4,487	4,301
December	5,003	4,789
January	5,440	5,609
February	6,217	6,460
March	7,100	7,386
April	7,468	7,592
May	7,465	7,588
June	7,461	7,589

	Quantity	Base Number	Contract	AT	Region	England
% of FP17s for the same patient ID Re-attending within 3 months - Children	144	1,405	10.2%	9.8%	11.5%	11.8%
% of FP17s for the same patient ID Re-attending within 3 months - Adults	426	2,483	17.2%	14.8%	15.2%	15.7%
% of FP17s for the same patient ID Re-attending between 3 & 9 months - Children	906	1,405	64.5%	53.3%	60.2%	58.9%
% of FP17s for the same patient ID Re-attending between 3 & 9 months - Adults	1,441	2,483	58.0%	47.6%	51.8%	50.8%
% of FP17s for Band 1 Urgent Courses	309	3,787	8.2%	8.0%	8.1%	9.1%
% of FP17s Relating to Free Repair or Replacements	12	3,787	0.3%	0.7%	0.8%	0.8%
% of FP17s Relating to Continuations	9	3,787	0.2%	0.8%	0.9%	0.9%
% of Patients satisfied with the dentistry they have received	1	1	N/A	91.9%	92.7%	92.5%
% of Patients satisfied with the time they had to wait for an appointment	1	1	N/A	89.6%	87.4%	87.0%

^{*} This is based on patients treated on this contract for their most recent course of treatment.

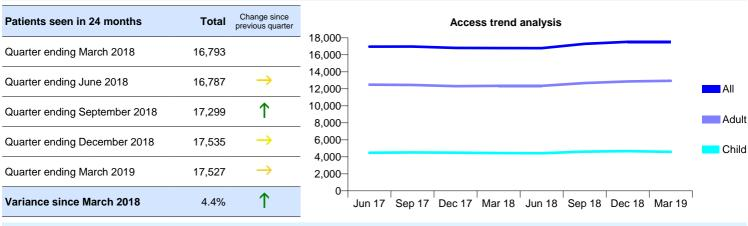


Q54 - Vital Signs At a Glance Contract Report for 186813/0001 - Year end March 2019

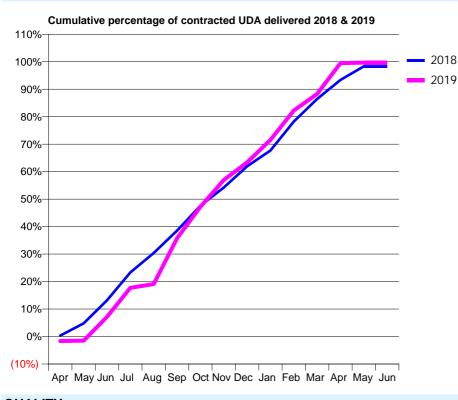
Name or company name	The Smile Centre(Birmingham) Ltd
Contract type name	GDS Contract
Purpose of contract	General and Orthodontic
Contract start date	28/06/2012
Contract end date	

18/19 Contracted general activity (UDA)	45,903
Carry forward general activity (UDA)	766
18/19 Contracted orthodontic activity (UOA)	2
Carry forward orthodontic activity (UOA)	0
Baseline contract value	£1,172,392.19

ACCESS*



ACTIVITY



	Adjusted Scheduled Ac	tivity (UDA)
Month	2018	2019
April	159	-764
May	2,195	-697
June	6,044	3,273
July	10,701	8,139
August	13,953	8,762
September	17,686	16,405
October	21,849	21,657
November	24,891	26,143
December	28,423	29,082
January	31,073	32,849
February	35,903	37,751
March	39,685	40,519
April	42,874	45,681
May	45,135	45,750
June	45,136	45,758
-		

QUALITY						
	Quantity	Base Number	Contract	AT	Region	England
% of FP17s for the same patient ID Re-attending within 3 months - Children	282	5,276	5.3%	9.8%	11.5%	11.8%
% of FP17s for the same patient ID Re-attending within 3 months - Adults	2,031	13,924	14.6%	14.8%	15.2%	15.7%
% of FP17s for the same patient ID Re-attending between 3 & 9 months - Children	1,968	5,276	37.3%	53.3%	60.2%	58.9%
% of FP17s for the same patient ID Re-attending between 3 & 9 months - Adults	5,126	13,924	36.8%	47.6%	51.8%	50.8%
% of FP17s for Band 1 Urgent Courses	313	17,681	1.8%	8.0%	8.1%	9.1%
% of FP17s Relating to Free Repair or Replacements	422	17,681	2.4%	0.7%	0.8%	0.8%
% of FP17s Relating to Continuations	225	17,681	1.3%	0.8%	0.9%	0.9%
% of Patients satisfied with the dentistry they have received	7	8	N/A	91.9%	92.7%	92.5%
% of Patients satisfied with the time they had to wait for an appointment	7	8	N/A	89.6%	87.4%	87.0%

^{*} This is based on patients treated on this contract for their most recent course of treatment.



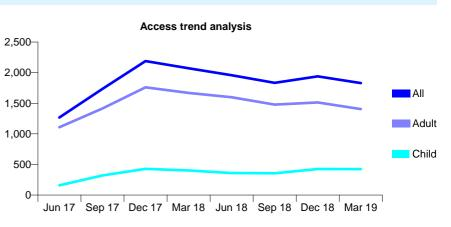
Q54 - Vital Signs At a Glance Contract Report for 188441/0001 - Year end March 2019

Name or company name	Mr Sukhbir Singh & Mr L A Shiels
Contract type name	GDS Contract
Purpose of contract	General
Contract start date	01/12/2011
Contract end date	

18/19 Contracted general activity (UDA)	4,374
Carry forward general activity (UDA)	168
18/19 Contracted orthodontic activity (UOA)	0
Carry forward orthodontic activity (UOA)	0
Baseline contract value	£98,652.40

ACCESS*

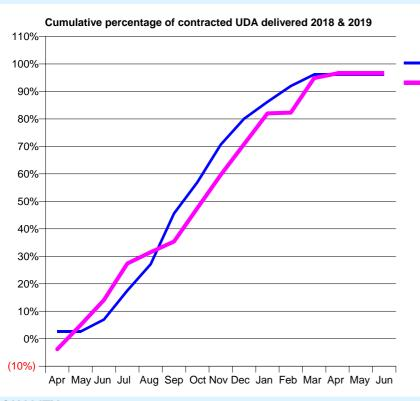




2018

2019

ACTIVITY



	Adjusted Scheduled Activ	ity (UDA)
Month	2018	2019
April	114	-168
May	114	219
June	306	616
July	767	1,196
August	1,186	1,378
September	1,993	1,547
October	2,490	2,080
November	3,089	2,609
December	3,501	3,096
January	3,770	3,586
February	4,022	3,598
March	4,205	4,148
April	4,205	4,224
May	4,205	4,224
June	4,205	4,224

	Quantity	Base Number	Contract	AT	Region	England
% of FP17s for the same patient ID Re-attending within 3 months - Children	16	463	3.5%	9.8%	11.5%	11.8%
% of FP17s for the same patient ID Re-attending within 3 months - Adults	88	1,447	6.1%	14.8%	15.2%	15.7%
% of FP17s for the same patient ID Re-attending between 3 & 9 months - Children	94	463	20.3%	53.3%	60.2%	58.9%
% of FP17s for the same patient ID Re-attending between 3 & 9 months - Adults	339	1,447	23.4%	47.6%	51.8%	50.8%
% of FP17s for Band 1 Urgent Courses	111	1,962	5.7%	8.0%	8.1%	9.1%
% of FP17s Relating to Free Repair or Replacements	5	1,962	0.3%	0.7%	0.8%	0.8%
% of FP17s Relating to Continuations	12	1,962	0.6%	0.8%	0.9%	0.9%
% of Patients satisfied with the dentistry they have received	1	1	N/A	91.9%	92.7%	92.5%
% of Patients satisfied with the time they had to wait for an appointment	0	1	N/A	89.6%	87.4%	87.0%

^{*} This is based on patients treated on this contract for their most recent course of treatment.



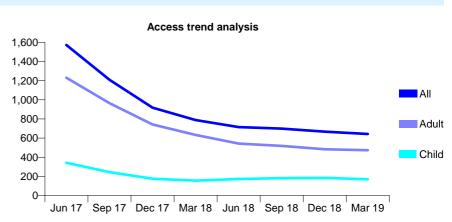
Q54 - Vital Signs At a Glance Contract Report for 188441/0002 - Year end March 2019

Name or company name	Mr Sukhbir Singh & Mr L A Shiels
Contract type name	GDS Contract
Purpose of contract	General
Contract start date	01/12/2011
Contract end date	

18/19 Contracted general activity (UDA)	1,685
Carry forward general activity (UDA)	0
18/19 Contracted orthodontic activity (UOA)	0
Carry forward orthodontic activity (UOA)	0
Baseline contract value	£34,401.80

ACCESS*

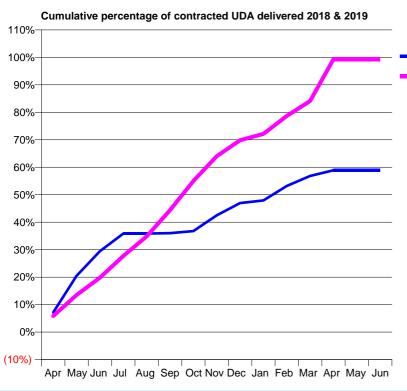
Patients seen in 24 months	Total	Change since previous quarter
Quarter ending March 2018	788	
Quarter ending June 2018	715	$\overline{}$
Quarter ending September 2018	699	\
Quarter ending December 2018	667	$\overline{\downarrow}$
Quarter ending March 2019	643	$\overline{}$
Variance since March 2018	(18.4%)	1



2018

2019

ACTIVITY



	Adjusted Scheduled Activ	ity (UDA)
Month	2018	2019
April	265	99
May	756	228
June	1,085	334
July	1,322	467
August	1,322	587
September	1,328	748
October	1,355	927
November	1,566	1,079
December	1,731	1,177
January	1,766	1,216
February	1,961	1,325
March	2,094	1,417
April	2,171	1,673
May	2,171	1,673
June	2,171	1,673

QUALITY

46.1						
	Quantity	Base Number	Contract	AT	Region	England
% of FP17s for the same patient ID Re-attending within 3 months - Children	7	200	3.5%	9.8%	11.5%	11.8%
% of FP17s for the same patient ID Re-attending within 3 months - Adults	29	409	7.1%	14.8%	15.2%	15.7%
% of FP17s for the same patient ID Re-attending between 3 & 9 months - Children	35	200	17.5%	53.3%	60.2%	58.9%
% of FP17s for the same patient ID Re-attending between 3 & 9 months - Adults	64	409	15.6%	47.6%	51.8%	50.8%
% of FP17s for Band 1 Urgent Courses	22	667	3.3%	8.0%	8.1%	9.1%
% of FP17s Relating to Free Repair or Replacements	1	667	0.1%	0.7%	0.8%	0.8%
% of FP17s Relating to Continuations	9	667	1.3%	0.8%	0.9%	0.9%
% of Patients satisfied with the dentistry they have received	1	1	N/A	91.9%	92.7%	92.5%
% of Patients satisfied with the time they had to wait for an appointment	1	1	N/A	89.6%	87.4%	87.0%

^{*} This is based on patients treated on this contract for their most recent course of treatment.

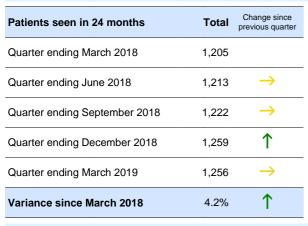


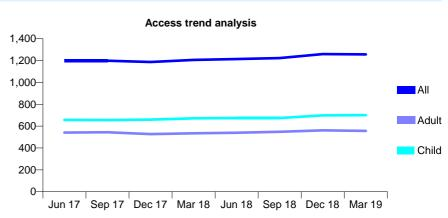
Q54 - Vital Signs At a Glance Contract Report for 188514/0001 - Year end March 2019

Name or company name	The Wall Heath Dental Practice	
Contract type name	GDS Contract	
Purpose of contract	General	
Contract start date	01/09/2008	
Contract end date		

18/19 Contracted general activity (UDA)	3,710
Carry forward general activity (UDA)	0
18/19 Contracted orthodontic activity (UOA)	0
Carry forward orthodontic activity (UOA)	0
Baseline contract value	£100,355.98

ACCESS*

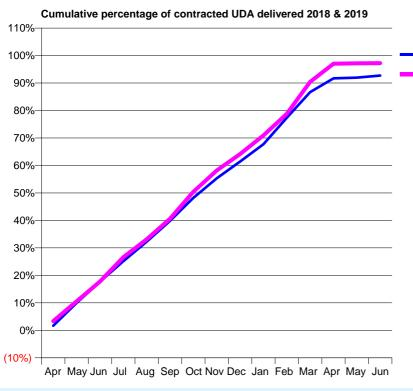




2018

2019

ACTIVITY



	Adjusted Scheduled Activity	ty (UDA)
Month	2018	2019
April	63	125
May	371	392
June	656	659
July	934	988
August	1,197	1,230
September	1,478	1,506
October	1,789	1,870
November	2,052	2,159
December	2,279	2,380
January	2,512	2,631
February	2,871	2,925
March	3,217	3,354
April	3,401	3,600
May	3,411	3,605
June	3,439	3,607

	Quantity	Base Number	Contract	AT	Region	England
% of FP17s for the same patient ID Re-attending within 3 months - Children	90	1,292	7.0%	9.8%	11.5%	11.8%
% of FP17s for the same patient ID Re-attending within 3 months - Adults	147	821	17.9%	14.8%	15.2%	15.7%
% of FP17s for the same patient ID Re-attending between 3 & 9 months - Children	890	1,292	68.9%	53.3%	60.2%	58.9%
% of FP17s for the same patient ID Re-attending between 3 & 9 months - Adults	480	821	58.5%	47.6%	51.8%	50.8%
% of FP17s for Band 1 Urgent Courses	140	2,128	6.6%	8.0%	8.1%	9.1%
% of FP17s Relating to Free Repair or Replacements	1	2,128	0.0%	0.7%	0.8%	0.8%
% of FP17s Relating to Continuations	25	2,128	1.2%	0.8%	0.9%	0.9%
% of Patients satisfied with the dentistry they have received	0	0	N/A	91.9%	92.7%	92.5%
% of Patients satisfied with the time they had to wait for an appointment	0	0	N/A	89.6%	87.4%	87.0%

^{*} This is based on patients treated on this contract for their most recent course of treatment.

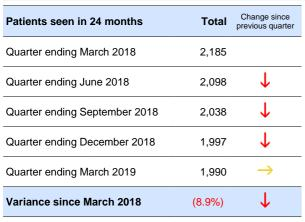


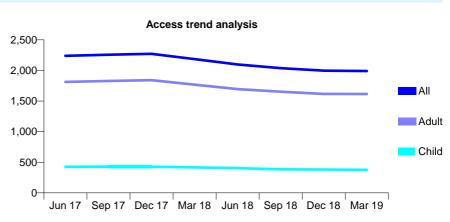
Q54 - Vital Signs At a Glance Contract Report for 189030/0001 - Year end March 2019

Name or company name	Wordsley Dental Practice
Contract type name	GDS Contract
Purpose of contract	General
Contract start date	01/12/2015
Contract and data	

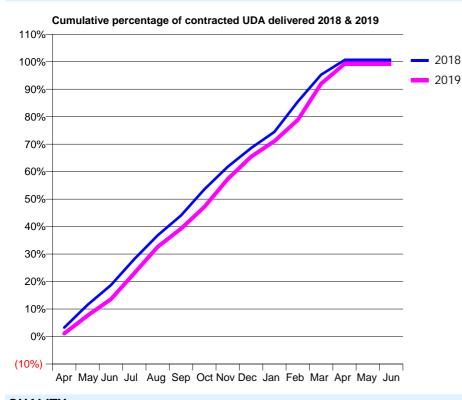
18/19 Contracted general activity (UDA)	6,934
Carry forward general activity (UDA)	-41
18/19 Contracted orthodontic activity (UOA)	0
Carry forward orthodontic activity (UOA)	0
Baseline contract value	£155,567.97

ACCESS*





ACTIVITY



Adjusted Scheduled Activi	ty (UDA)
2018	2019
226	76
802	532
1,299	942
1,954	1,599
2,553	2,262
3,055	2,722
3,714	3,270
4,285	3,973
4,755	4,537
5,165	4,931
5,927	5,464
6,607	6,378
6,975	6,879
6,976	6,879
6,976	6,879
	2018 226 802 1,299 1,954 2,553 3,055 3,714 4,285 4,755 5,165 5,927 6,607 6,975 6,976

QUALITY						
	Quantity	Base Number	Contract	AT	Region	England
% of FP17s for the same patient ID Re-attending within 3 months - Children	20	519	3.9%	9.8%	11.5%	11.8%
% of FP17s for the same patient ID Re-attending within 3 months - Adults	285	2,641	10.8%	14.8%	15.2%	15.7%
% of FP17s for the same patient ID Re-attending between 3 & 9 months - Children	281	519	54.1%	53.3%	60.2%	58.9%
% of FP17s for the same patient ID Re-attending between 3 & 9 months - Adults	1,752	2,641	66.3%	47.6%	51.8%	50.8%
% of FP17s for Band 1 Urgent Courses	91	3,186	2.9%	8.0%	8.1%	9.1%
% of FP17s Relating to Free Repair or Replacements	42	3,186	1.3%	0.7%	0.8%	0.8%
% of FP17s Relating to Continuations	56	3,186	1.8%	0.8%	0.9%	0.9%
% of Patients satisfied with the dentistry they have received	0	1	N/A	91.9%	92.7%	92.5%
% of Patients satisfied with the time they had to wait for an appointment	0	1	N/A	89.6%	87.4%	87.0%

^{*} This is based on patients treated on this contract for their most recent course of treatment.

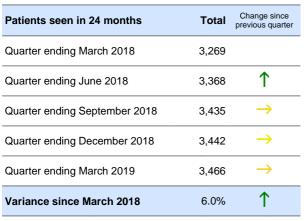


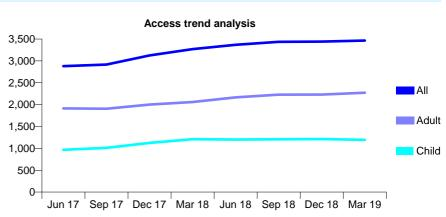
Q54 - Vital Signs At a Glance Contract Report for 189758/0001 - Year end March 2019

Name or company name	Stratford Road Dental Surgery
Contract type name	GDS Contract
Purpose of contract	General
Contract start date	01/06/2011
Contract end date	

18/19 Contracted general activity (UDA)	14,796
Carry forward general activity (UDA)	-207
18/19 Contracted orthodontic activity (UOA)	0
Carry forward orthodontic activity (UOA)	0
Baseline contract value	£410,273.37

ACCESS*

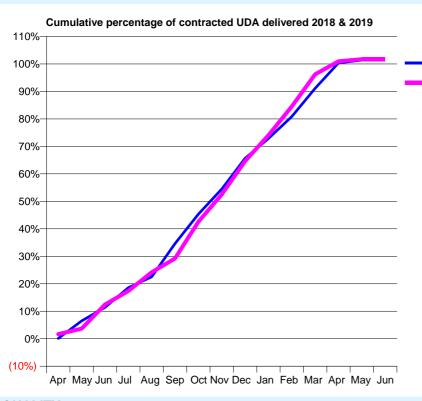




2018

2019

ACTIVITY



	Adjusted Scheduled Activ	vity (UDA)
Month	2018	2019
April	16	249
May	962	540
June	1,683	1,837
July	2,747	2,568
August	3,333	3,577
September	5,123	4,320
October	6,707	6,301
November	8,061	7,770
December	9,712	9,559
January	10,777	10,957
February	11,965	12,507
March	13,480	14,236
April	14,851	14,940
May	15,004	15,049
June	15,004	15,049

QUALITY

	Quantity	Base Number	Contract	AT	Region	England
% of FP17s for the same patient ID Re-attending within 3 months - Children	65	1,278	5.1%	9.8%	11.5%	11.8%
% of FP17s for the same patient ID Re-attending within 3 months - Adults	168	2,231	7.5%	14.8%	15.2%	15.7%
% of FP17s for the same patient ID Re-attending between 3 & 9 months - Children	426	1,278	33.3%	53.3%	60.2%	58.9%
% of FP17s for the same patient ID Re-attending between 3 & 9 months - Adults	619	2,231	27.7%	47.6%	51.8%	50.8%
% of FP17s for Band 1 Urgent Courses	203	3,405	6.0%	8.0%	8.1%	9.1%
% of FP17s Relating to Free Repair or Replacements	12	3,405	0.4%	0.7%	0.8%	0.8%
% of FP17s Relating to Continuations	0	3,405	0.0%	0.8%	0.9%	0.9%
% of Patients satisfied with the dentistry they have received	1	1	N/A	91.9%	92.7%	92.5%
% of Patients satisfied with the time they had to wait for an appointment	0	1	N/A	89.6%	87.4%	87.0%

^{*} This is based on patients treated on this contract for their most recent course of treatment.

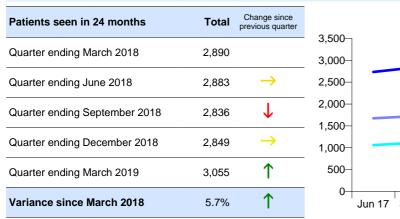


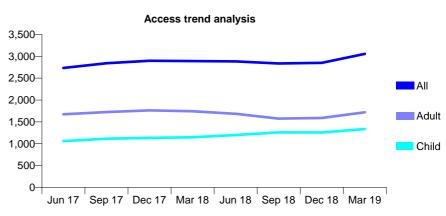
Q54 - Vital Signs At a Glance Contract Report for 190012/0001 - Year end March 2019

Name or company name	Smile by Smile Wolverhampton
Contract type name	GDS Contract
Purpose of contract	General
Contract start date	01/10/2012
Contract end date	

18/19 Contracted general activity (UDA)	6,174
Carry forward general activity (UDA)	-123
18/19 Contracted orthodontic activity (UOA)	0
Carry forward orthodontic activity (UOA)	0
Baseline contract value	£138,953.86

ACCESS*

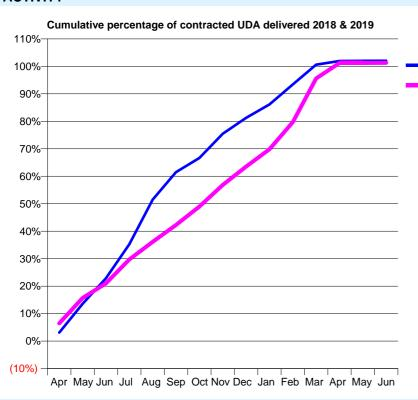




2018

2019

ACTIVITY



Adjusted Scheduled Activity (UDA				
Month	2018	2019		
April	193	401		
May	840	971		
June	1,412	1,299		
July	2,176	1,835		
August	3,180	2,231		
September	3,797	2,610		
October	4,114	3,023		
November	4,658	3,509		
December	5,015	3,921		
January	5,318	4,311		
February	5,768	4,921		
March	6,211	5,902		
April	6,293	6,249		
May	6,298	6,249		
June	6,299	6,253		

QUALITY

QO/LLITT						
	Quantity	Base Number	Contract	AT	Region	England
% of FP17s for the same patient ID Re-attending within 3 months - Children	171	1,986	8.6%	9.8%	11.5%	11.8%
% of FP17s for the same patient ID Re-attending within 3 months - Adults	172	1,292	13.3%	14.8%	15.2%	15.7%
% of FP17s for the same patient ID Re-attending between 3 & 9 months - Children	1,147	1,986	57.8%	53.3%	60.2%	58.9%
% of FP17s for the same patient ID Re-attending between 3 & 9 months - Adults	419	1,292	32.4%	47.6%	51.8%	50.8%
% of FP17s for Band 1 Urgent Courses	115	3,413	3.4%	8.0%	8.1%	9.1%
% of FP17s Relating to Free Repair or Replacements	0	3,413	0.0%	0.7%	0.8%	0.8%
% of FP17s Relating to Continuations	1	3,413	0.0%	0.8%	0.9%	0.9%
% of Patients satisfied with the dentistry they have received	0	0	N/A	91.9%	92.7%	92.5%
% of Patients satisfied with the time they had to wait for an appointment	0	0	N/A	89.6%	87.4%	87.0%

^{*} This is based on patients treated on this contract for their most recent course of treatment.

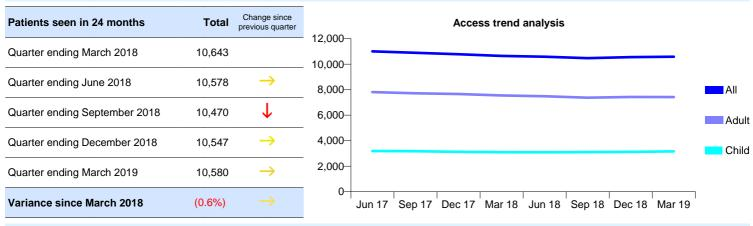


Q54 - Vital Signs At a Glance Contract Report for 190195/0008 - Year end March 2019

Name or company name	Xeon Smiles UK Ltd
Contract type name	GDS Contract
Purpose of contract	General
Contract start date	01/04/2010
Contract end date	

18/19 Contracted general activity (UDA)	29,744
Carry forward general activity (UDA)	0
18/19 Contracted orthodontic activity (UOA)	0
Carry forward orthodontic activity (UOA)	0
Baseline contract value	£740,031.57

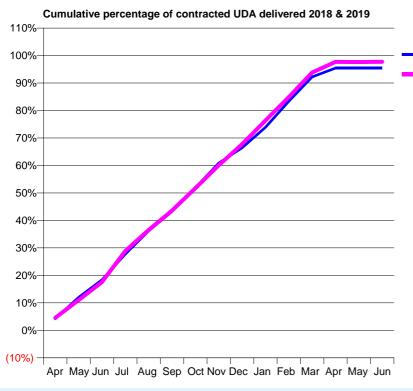
ACCESS*



2018

2019

ACTIVITY



	Adjusted Scheduled Act	ivity (UDA)
Month	2018	2019
April	1,250	1,361
May	3,570	3,272
June	5,463	5,219
July	8,252	8,594
August	10,766	10,865
September	12,855	12,967
October	15,428	15,387
November	18,101	17,871
December	19,752	20,143
January	21,974	22,701
February	24,795	25,249
March	27,423	27,910
April	28,383	29,057
May	28,378	29,045
June	28,378	29,063

	Quantity	Base Number	Contract	AT	Region	England
% of FP17s for the same patient ID Re-attending within 3 months - Children	163	4,163	3.9%	9.8%	11.5%	11.8%
% of FP17s for the same patient ID Re-attending within 3 months - Adults	913	8,303	11.0%	14.8%	15.2%	15.7%
% of FP17s for the same patient ID Re-attending between 3 & 9 months - Children	2,299	4,163	55.2%	53.3%	60.2%	58.9%
% of FP17s for the same patient ID Re-attending between 3 & 9 months - Adults	3,513	8,303	42.3%	47.6%	51.8%	50.8%
% of FP17s for Band 1 Urgent Courses	926	12,447	7.4%	8.0%	8.1%	9.1%
% of FP17s Relating to Free Repair or Replacements	115	12,447	0.9%	0.7%	0.8%	0.8%
% of FP17s Relating to Continuations	25	12,447	0.2%	0.8%	0.9%	0.9%
% of Patients satisfied with the dentistry they have received	2	2	N/A	91.9%	92.7%	92.5%
% of Patients satisfied with the time they had to wait for an appointment	2	2	N/A	89.6%	87.4%	87.0%

^{*} This is based on patients treated on this contract for their most recent course of treatment.



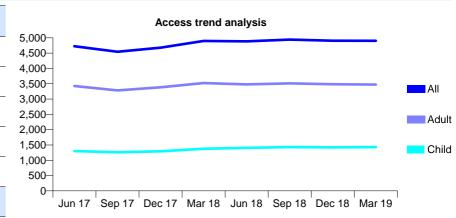
Q54 - Vital Signs At a Glance Contract Report for 190195/0019 - Year end March 2019

Name or company name	Xeon Smiles UK Ltd
Contract type name	GDS Contract
Purpose of contract	General
Contract start date	18/07/2012
Contract and date	

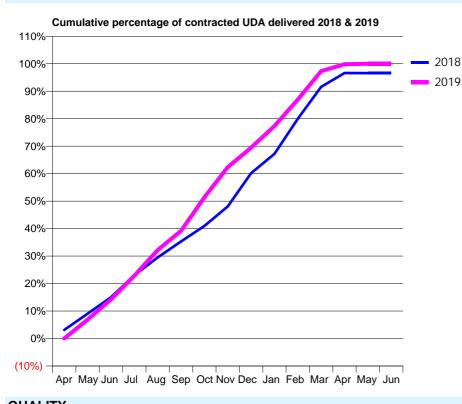
18/19 Contracted general activity (UDA)	16,944
Carry forward general activity (UDA)	576
18/19 Contracted orthodontic activity (UOA)	0
Carry forward orthodontic activity (UOA)	0
Baseline contract value	£411,875.93

ACCESS*





ACTIVITY



	Adjusted Scheduled Acti	vity (UDA)
Month	2018	2019
April	533	2
May	1,533	1,169
June	2,542	2,406
July	3,900	3,872
August	5,000	5,454
September	5,985	6,637
October	6,939	8,707
November	8,143	10,571
December	10,192	11,766
January	11,389	13,103
February	13,549	14,734
March	15,516	16,492
April	16,371	16,915
May	16,367	16,941
June	16,368	16,941

QUALITY						
	Quantity	Base Number	Contract	AT	Region	England
% of FP17s for the same patient ID Re-attending within 3 months - Children	198	2,182	9.1%	9.8%	11.5%	11.8%
% of FP17s for the same patient ID Re-attending within 3 months - Adults	1,034	4,837	21.4%	14.8%	15.2%	15.7%
% of FP17s for the same patient ID Re-attending between 3 & 9 months - Children	1,369	2,182	62.7%	53.3%	60.2%	58.9%
% of FP17s for the same patient ID Re-attending between 3 & 9 months - Adults	2,226	4,837	46.0%	47.6%	51.8%	50.8%
% of FP17s for Band 1 Urgent Courses	774	6,927	11.2%	8.0%	8.1%	9.1%
% of FP17s Relating to Free Repair or Replacements	88	6,927	1.3%	0.7%	0.8%	0.8%
% of FP17s Relating to Continuations	3	6,927	0.0%	0.8%	0.9%	0.9%
% of Patients satisfied with the dentistry they have received	1	2	N/A	91.9%	92.7%	92.5%
% of Patients satisfied with the time they had to wait for an appointment	1	2	N/A	89.6%	87.4%	87.0%

^{*} This is based on patients treated on this contract for their most recent course of treatment.

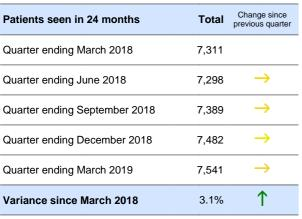


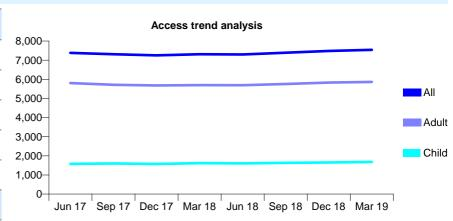
Q54 - Vital Signs At a Glance Contract Report for 190489/0001 - Year end March 2019

Name or company name	Titley, Darby, Dehal and Associates
Contract type name	GDS Contract
Purpose of contract	General and Orthodontic
Contract start date	01/11/2011
Contract end date	

18/19 Contracted general activity (UDA)	27,023
Carry forward general activity (UDA)	0
18/19 Contracted orthodontic activity (UOA)	205
Carry forward orthodontic activity (UOA)	0
Baseline contract value	£667,635.97

ACCESS*

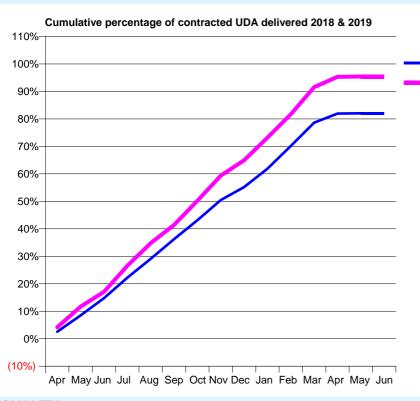




2018

2019

ACTIVITY



	Adjusted Scheduled Acti	vity (UDA)
Month	2018	2019
April	690	1,132
May	2,301	3,163
June	3,991	4,606
July	6,003	7,169
August	7,861	9,404
September	9,787	11,191
October	11,651	13,567
November	13,638	16,038
December	14,907	17,547
January	16,717	19,776
February	18,955	22,068
March	21,241	24,741
April	22,142	25,758
May	22,161	25,789
June	22,165	25,789

	Quantity	Base Number	Contract	AT	Region	England
% of FP17s for the same patient ID Re-attending within 3 months - Children	191	2,736	7.0%	9.8%	11.5%	11.8%
% of FP17s for the same patient ID Re-attending within 3 months - Adults	1,401	9,484	14.8%	14.8%	15.2%	15.7%
% of FP17s for the same patient ID Re-attending between 3 & 9 months - Children	1,831	2,736	66.9%	53.3%	60.2%	58.9%
% of FP17s for the same patient ID Re-attending between 3 & 9 months - Adults	5,786	9,484	61.0%	47.6%	51.8%	50.8%
% of FP17s for Band 1 Urgent Courses	1,009	12,221	8.3%	8.0%	8.1%	9.1%
% of FP17s Relating to Free Repair or Replacements	105	12,221	0.9%	0.7%	0.8%	0.8%
% of FP17s Relating to Continuations	133	12,221	1.1%	0.8%	0.9%	0.9%
% of Patients satisfied with the dentistry they have received	2	2	N/A	91.9%	92.7%	92.5%
% of Patients satisfied with the time they had to wait for an appointment	2	2	N/A	89.6%	87.4%	87.0%

^{*} This is based on patients treated on this contract for their most recent course of treatment.



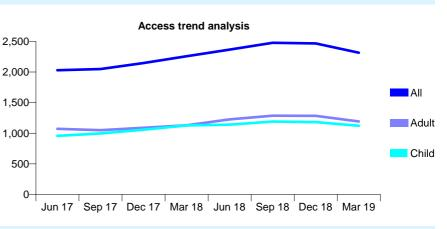
Q54 - Vital Signs At a Glance Contract Report for 193542/0001 - Year end March 2019

Name or company name	Newtown Dental Practice
Contract type name	GDS Contract
Purpose of contract	General
Contract start date	01/07/2011
Contract end date	

18/19 Contracted general activity (UDA)	3,875
Carry forward general activity (UDA)	-77
18/19 Contracted orthodontic activity (UOA)	0
Carry forward orthodontic activity (UOA)	0
Baseline contract value	£99,245.35

ACCESS*

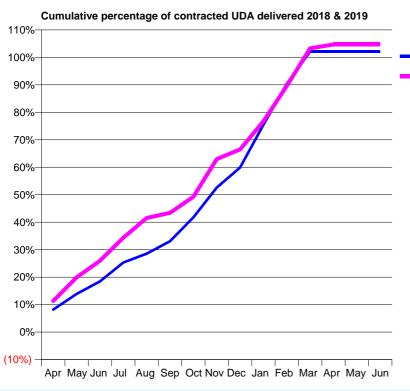




2018

2019

ACTIVITY



	Adjusted Scheduled Activ	ity (UDA)
Month	2018	2019
April	317	440
May	539	772
June	716	1,006
July	981	1,331
August	1,106	1,610
September	1,281	1,682
October	1,618	1,909
November	2,039	2,440
December	2,322	2,576
January	2,925	2,974
February	3,501	3,471
March	3,957	4,003
April	3,957	4,056
May	3,957	4,056
June	3,957	4,056

QO/LETT						
	Quantity	Base Number	Contract	AT	Region	England
% of FP17s for the same patient ID Re-attending within 3 months - Children	14	905	1.5%	9.8%	11.5%	11.8%
% of FP17s for the same patient ID Re-attending within 3 months - Adults	14	975	1.4%	14.8%	15.2%	15.7%
% of FP17s for the same patient ID Re-attending between 3 & 9 months - Children	288	905	31.8%	53.3%	60.2%	58.9%
% of FP17s for the same patient ID Re-attending between 3 & 9 months - Adults	166	975	17.0%	47.6%	51.8%	50.8%
% of FP17s for Band 1 Urgent Courses	194	1,910	10.2%	8.0%	8.1%	9.1%
% of FP17s Relating to Free Repair or Replacements	0	1,910	0.0%	0.7%	0.8%	0.8%
% of FP17s Relating to Continuations	0	1,910	0.0%	0.8%	0.9%	0.9%
% of Patients satisfied with the dentistry they have received	0	0	N/A	91.9%	92.7%	92.5%
% of Patients satisfied with the time they had to wait for an appointment	0	0	N/A	89.6%	87.4%	87.0%

^{*} This is based on patients treated on this contract for their most recent course of treatment.

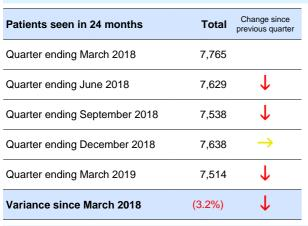


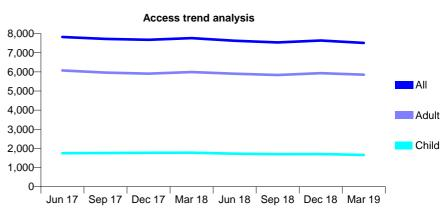
Q54 - Vital Signs At a Glance Contract Report for 195685/0001 - Year end March 2019

Name or company name	Wolverhampton dental care	
Contract type name	GDS Contract	
Purpose of contract	General	
Contract start date	01/04/2014	
Contract end date		

18/19 Contracted general activity (UDA)	22,943
Carry forward general activity (UDA)	-459
18/19 Contracted orthodontic activity (UOA)	0
Carry forward orthodontic activity (UOA)	0
Baseline contract value	£497,018.12

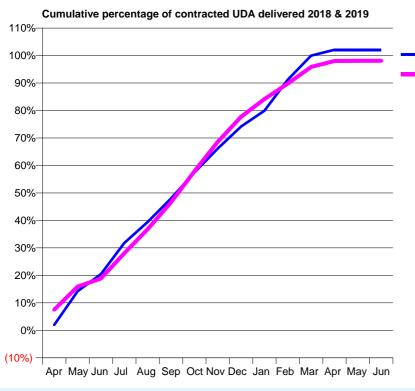
ACCESS*





2019

ACTIVITY



	Adjusted Scheduled Activ	ity (UDA)
Month	2018	2019
April	459	1,730
May	3,268	3,653
June	4,698	4,328
July	7,293	6,436
August	9,050	8,449
September	11,008	10,686
October	13,173	13,271
November	15,175	15,739
December	17,017	17,830
January	18,338	19,308
February	20,934	20,604
March	22,935	21,992
April	23,418	22,486
May	23,423	22,501
June	23,421	22,504

	Quantity	Base Number	Contract	AT	Region	England
% of FP17s for the same patient ID Re-attending within 3 months - Children	170	2,220	7.7%	9.8%	11.5%	11.8%
% of FP17s for the same patient ID Re-attending within 3 months - Adults	1,337	7,958	16.8%	14.8%	15.2%	15.7%
% of FP17s for the same patient ID Re-attending between 3 & 9 months - Children	1,282	2,220	57.7%	53.3%	60.2%	58.9%
% of FP17s for the same patient ID Re-attending between 3 & 9 months - Adults	3,623	7,958	45.5%	47.6%	51.8%	50.8%
% of FP17s for Band 1 Urgent Courses	998	10,278	9.7%	8.0%	8.1%	9.1%
% of FP17s Relating to Free Repair or Replacements	84	10,278	0.8%	0.7%	0.8%	0.8%
% of FP17s Relating to Continuations	180	10,278	1.8%	0.8%	0.9%	0.9%
% of Patients satisfied with the dentistry they have received	0	0	N/A	91.9%	92.7%	92.5%
% of Patients satisfied with the time they had to wait for an appointment	0	0	N/A	89.6%	87.4%	87.0%

^{*} This is based on patients treated on this contract for their most recent course of treatment.

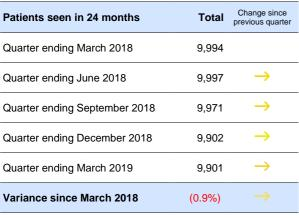


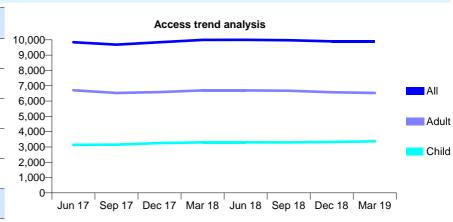
Q54 - Vital Signs At a Glance Contract Report for 196606/0001 - Year end March 2019

Name or company name	Mr Anil Tandon and Mr Anoup Nandra
Contract type name	GDS Contract
Purpose of contract	General
Contract start date	01/04/2012
Contract end date	

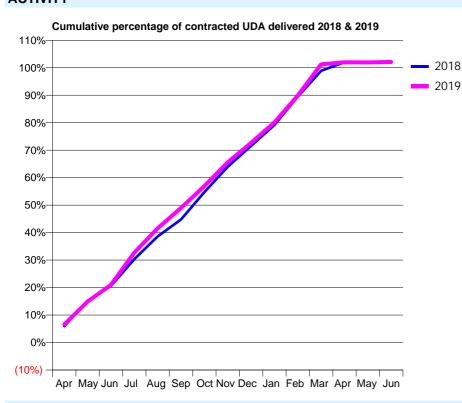
18/19 Contracted general activity (UDA)	29,289
Carry forward general activity (UDA)	-585
18/19 Contracted orthodontic activity (UOA)	0
Carry forward orthodontic activity (UOA)	0
Baseline contract value	£914,007.16

ACCESS*





ACTIVITY



Adjusted Scheduled Activ	ity (UDA)
2018	2019
1,739	1,923
4,450	4,368
6,032	6,162
8,891	9,587
11,317	12,182
13,119	14,350
16,031	16,670
18,731	19,213
20,957	21,277
23,191	23,475
26,207	26,322
28,957	29,649
29,880	29,872
29,907	29,853
29,925	29,900
	2018 1,739 4,450 6,032 8,891 11,317 13,119 16,031 18,731 20,957 23,191 26,207 28,957 29,880 29,907

QUALITY						
	Quantity	Base Number	Contract	AT	Region	England
% of FP17s for the same patient ID Re-attending within 3 months - Children	359	4,870	7.4%	9.8%	11.5%	11.8%
% of FP17s for the same patient ID Re-attending within 3 months - Adults	1,034	8,126	12.7%	14.8%	15.2%	15.7%
% of FP17s for the same patient ID Re-attending between 3 & 9 months - Children	2,746	4,870	56.4%	53.3%	60.2%	58.9%
% of FP17s for the same patient ID Re-attending between 3 & 9 months - Adults	4,075	8,126	50.1%	47.6%	51.8%	50.8%
% of FP17s for Band 1 Urgent Courses	1,190	12,773	9.3%	8.0%	8.1%	9.1%
% of FP17s Relating to Free Repair or Replacements	14	12,773	0.1%	0.7%	0.8%	0.8%
% of FP17s Relating to Continuations	18	12,773	0.1%	0.8%	0.9%	0.9%
% of Patients satisfied with the dentistry they have received	2	2	N/A	91.9%	92.7%	92.5%
% of Patients satisfied with the time they had to wait for an appointment	2	2	N/A	89.6%	87.4%	87.0%

^{*} This is based on patients treated on this contract for their most recent course of treatment.

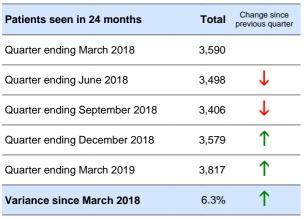


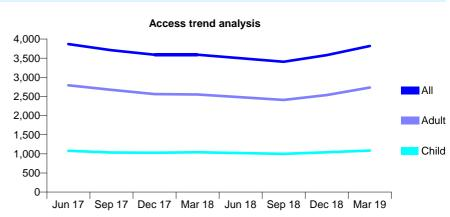
Q54 - Vital Signs At a Glance Contract Report for 197734/0001 - Year end March 2019

Name or company name	Robinson & Dicker Dental Practice
Contract type name	GDS Contract
Purpose of contract	General
Contract start date	01/04/2006
Contract end date	

18/19 Contracted general activity (UDA)	10,906
Carry forward general activity (UDA)	0
18/19 Contracted orthodontic activity (UOA)	0
Carry forward orthodontic activity (UOA)	0
Baseline contract value	£263,406.38

ACCESS*

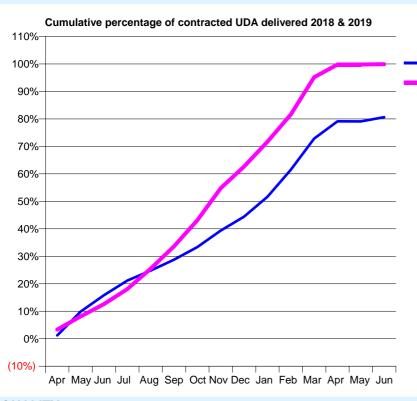




2018

2019

ACTIVITY



	Adjusted Scheduled Acti	vity (UDA)
Month	2018	2019
April	133	364
May	1,075	885
June	1,727	1,375
July	2,308	1,970
August	2,703	2,780
September	3,138	3,667
October	3,637	4,705
November	4,294	5,976
December	4,845	6,833
January	5,634	7,819
February	6,707	8,900
March	7,940	10,379
April	8,630	10,883
May	8,624	10,882
June	8,794	10,894
·	·	

QUALITY

	Quantity	Base Number	Contract	AT	Region	England
% of FP17s for the same patient ID Re-attending within 3 months - Children	113	1,590	7.1%	9.8%	11.5%	11.8%
% of FP17s for the same patient ID Re-attending within 3 months - Adults	576	3,872	14.9%	14.8%	15.2%	15.7%
% of FP17s for the same patient ID Re-attending between 3 & 9 months - Children	849	1,590	53.4%	53.3%	60.2%	58.9%
% of FP17s for the same patient ID Re-attending between 3 & 9 months - Adults	1,881	3,872	48.6%	47.6%	51.8%	50.8%
% of FP17s for Band 1 Urgent Courses	296	5,313	5.6%	8.0%	8.1%	9.1%
% of FP17s Relating to Free Repair or Replacements	66	5,313	1.2%	0.7%	0.8%	0.8%
% of FP17s Relating to Continuations	24	5,313	0.5%	0.8%	0.9%	0.9%
% of Patients satisfied with the dentistry they have received	4	5	N/A	91.9%	92.7%	92.5%
% of Patients satisfied with the time they had to wait for an appointment	4	5	N/A	89.6%	87.4%	87.0%

^{*} This is based on patients treated on this contract for their most recent course of treatment.



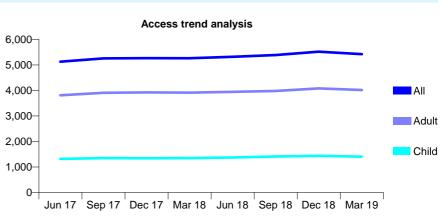
Q54 - Vital Signs At a Glance Contract Report for 198412/0001 - Year end March 2019

Name or company name	Castle Care Dental Practice
Contract type name	GDS Contract
Purpose of contract	General
Contract start date	01/07/2010
Contract end date	

18/19 Contracted general activity (UDA)	13,080
Carry forward general activity (UDA)	-102
18/19 Contracted orthodontic activity (UOA)	0
Carry forward orthodontic activity (UOA)	0
Baseline contract value	£328,393.72

ACCESS*

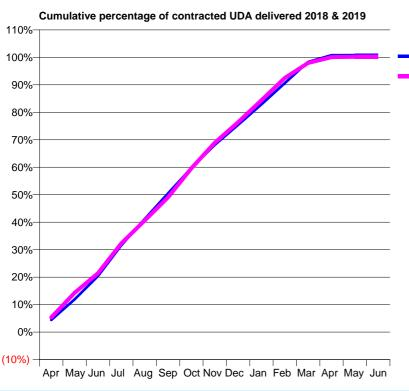




2018

2019

ACTIVITY



	Adjusted Scheduled Activ	vity (UDA)
Month	2018	2019
April	577	701
May	1,559	1,871
June	2,664	2,801
July	4,130	4,227
August	5,384	5,311
September	6,603	6,412
October	7,812	7,797
November	8,912	9,015
December	9,864	9,990
January	10,838	11,037
February	11,850	12,101
March	12,861	12,811
April	13,179	13,092
May	13,182	13,104
June	13,182	13,104

	Quantity	Base Number	Contract	AT	Region	England
% of FP17s for the same patient ID Re-attending within 3 months - Children	112	1,874	6.0%	9.8%	11.5%	11.8%
% of FP17s for the same patient ID Re-attending within 3 months - Adults	601	5,164	11.6%	14.8%	15.2%	15.7%
% of FP17s for the same patient ID Re-attending between 3 & 9 months - Children	1,055	1,874	56.3%	53.3%	60.2%	58.9%
% of FP17s for the same patient ID Re-attending between 3 & 9 months - Adults	2,858	5,164	55.3%	47.6%	51.8%	50.8%
% of FP17s for Band 1 Urgent Courses	673	6,991	9.6%	8.0%	8.1%	9.1%
% of FP17s Relating to Free Repair or Replacements	68	6,991	1.0%	0.7%	0.8%	0.8%
% of FP17s Relating to Continuations	20	6,991	0.3%	0.8%	0.9%	0.9%
% of Patients satisfied with the dentistry they have received	3	3	N/A	91.9%	92.7%	92.5%
% of Patients satisfied with the time they had to wait for an appointment	3	3	N/A	89.6%	87.4%	87.0%

^{*} This is based on patients treated on this contract for their most recent course of treatment.



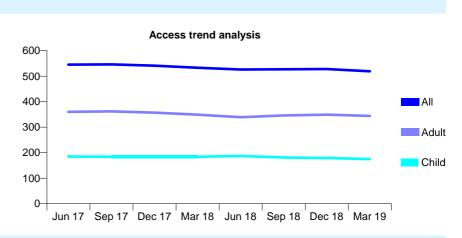
Q54 - Vital Signs At a Glance Contract Report for 210285/0001 - Year end March 2019

Name or company name	MR MI WEBB
Contract type name	GDS Contract
Purpose of contract	General
Contract start date	01/04/2006
Contract end date	

18/19 Contracted general activity (UDA)	1,800
Carry forward general activity (UDA)	0
18/19 Contracted orthodontic activity (UOA)	0
Carry forward orthodontic activity (UOA)	0
Baseline contract value	£41,938.45

ACCESS*

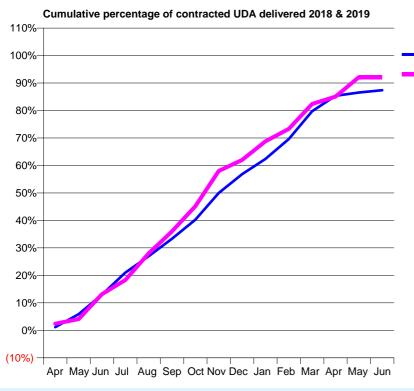
Patients seen in 24 months	Total	Change since previous quarter
Quarter ending March 2018	533	
Quarter ending June 2018	526	1
Quarter ending September 2018	527	\rightarrow
Quarter ending December 2018	528	\rightarrow
Quarter ending March 2019	519	1
Variance since March 2018	(2.6%)	Ţ



2018

2019

ACTIVITY



Adjusted Scheduled Activity (UDA)				
Month	2018	2019		
April	23	44		
May	118	74		
June	259	237		
July	419	329		
August	540	504		
September	667	648		
October	805	813		
November	1,000	1,044		
December	1,136	1,116		
January	1,247	1,238		
February	1,392	1,320		
March	1,595	1,483		
April	1,707	1,531		
May	1,731	1,658		
June	1,748	1,658		

	Quantity	Base Number	Contract	AT	Region	England
% of FP17s for the same patient ID Re-attending within 3 months - Children	16	280	5.7%	9.8%	11.5%	11.8%
% of FP17s for the same patient ID Re-attending within 3 months - Adults	77	490	15.7%	14.8%	15.2%	15.7%
% of FP17s for the same patient ID Re-attending between 3 & 9 months - Children	173	280	61.8%	53.3%	60.2%	58.9%
% of FP17s for the same patient ID Re-attending between 3 & 9 months - Adults	301	490	61.4%	47.6%	51.8%	50.8%
% of FP17s for Band 1 Urgent Courses	76	771	9.9%	8.0%	8.1%	9.1%
% of FP17s Relating to Free Repair or Replacements	0	771	0.0%	0.7%	0.8%	0.8%
% of FP17s Relating to Continuations	16	771	2.1%	0.8%	0.9%	0.9%
% of Patients satisfied with the dentistry they have received	0	0	N/A	91.9%	92.7%	92.5%
% of Patients satisfied with the time they had to wait for an appointment	0	0	N/A	89.6%	87.4%	87.0%

^{*} This is based on patients treated on this contract for their most recent course of treatment.

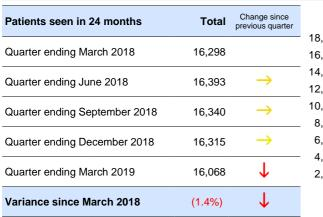


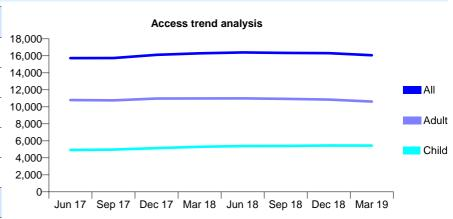
Q54 - Vital Signs At a Glance Contract Report for 214299/0002 - Year end March 2019

Name or company name	MR JS KAINTH
Contract type name	GDS Contract
Purpose of contract	General
Contract start date	28/01/2013
Contract end date	

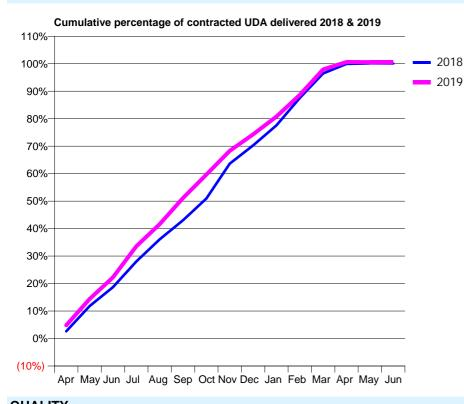
18/19 Contracted general activity (UDA)	37,779
Carry forward general activity (UDA)	-24
18/19 Contracted orthodontic activity (UOA)	0
Carry forward orthodontic activity (UOA)	0
Baseline contract value	£949,533.90

ACCESS*





ACTIVITY



Adjusted Scheduled Activity (UDA)				
Month	2018	2019		
April	993	1,821		
May	4,462	5,443		
June	7,062	8,415		
July	10,591	12,685		
August	13,640	15,728		
September	16,260	19,308		
October	19,250	22,541		
November	24,044	25,806		
December	26,542	28,060		
January	29,302	30,519		
February	33,084	33,491		
March	36,447	36,995		
April	37,749	38,010		
May	37,831	37,996		
June	37,804	37,996		

QUALITY						
	Quantity	Base Number	Contract	AT	Region	England
% of FP17s for the same patient ID Re-attending within 3 months - Children	518	7,584	6.8%	9.8%	11.5%	11.8%
% of FP17s for the same patient ID Re-attending within 3 months - Adults	1,424	10,139	14.0%	14.8%	15.2%	15.7%
% of FP17s for the same patient ID Re-attending between 3 & 9 months - Children	4,158	7,584	54.8%	53.3%	60.2%	58.9%
% of FP17s for the same patient ID Re-attending between 3 & 9 months - Adults	3,549	10,139	35.0%	47.6%	51.8%	50.8%
% of FP17s for Band 1 Urgent Courses	2,030	17,138	11.8%	8.0%	8.1%	9.1%
% of FP17s Relating to Free Repair or Replacements	174	17,138	1.0%	0.7%	0.8%	0.8%
% of FP17s Relating to Continuations	214	17,138	1.2%	0.8%	0.9%	0.9%
% of Patients satisfied with the dentistry they have received	5	6	N/A	91.9%	92.7%	92.5%
% of Patients satisfied with the time they had to wait for an appointment	4	6	N/A	89.6%	87.4%	87.0%

^{*} This is based on patients treated on this contract for their most recent course of treatment.

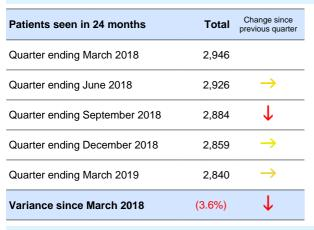


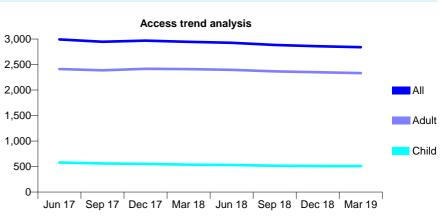
Q54 - Vital Signs At a Glance Contract Report for 215465/0001 - Year end March 2019

Name or company name	MR GM SMITH
Contract type name	GDS Contract
Purpose of contract	General
Contract start date	01/04/2006
Contract end date	

18/19 Contracted general activity (UDA)	9,458
Carry forward general activity (UDA)	0
18/19 Contracted orthodontic activity (UOA)	0
Carry forward orthodontic activity (UOA)	0
Baseline contract value	£225,727.55

ACCESS*

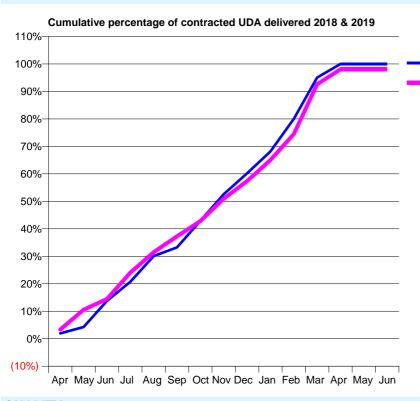




2018

2019

ACTIVITY



	Adjusted Scheduled Activity (UDA)					
Month	2018	2019				
April	184	316				
May	402	1,000				
June	1,302	1,367				
July	1,960	2,273				
August	2,845	2,981				
September	3,146	3,524				
October	4,058	4,049				
November	4,976	4,819				
December	5,691	5,425				
January	6,446	6,152				
February	7,569	7,045				
March	8,989	8,757				
April	9,458	9,272				
May	9,458	9,272				
June	9,458	9,272				

QUALITY

	Quantity	Base Number	Contract	AT	Region	England
% of FP17s for the same patient ID Re-attending within 3 months - Children	43	689	6.2%	9.8%	11.5%	11.8%
% of FP17s for the same patient ID Re-attending within 3 months - Adults	661	3,277	20.2%	14.8%	15.2%	15.7%
% of FP17s for the same patient ID Re-attending between 3 & 9 months - Children	333	689	48.3%	53.3%	60.2%	58.9%
% of FP17s for the same patient ID Re-attending between 3 & 9 months - Adults	1,219	3,277	37.2%	47.6%	51.8%	50.8%
% of FP17s for Band 1 Urgent Courses	423	3,939	10.7%	8.0%	8.1%	9.1%
% of FP17s Relating to Free Repair or Replacements	66	3,939	1.7%	0.7%	0.8%	0.8%
% of FP17s Relating to Continuations	78	3,939	2.0%	0.8%	0.9%	0.9%
% of Patients satisfied with the dentistry they have received	3	3	N/A	91.9%	92.7%	92.5%
% of Patients satisfied with the time they had to wait for an appointment	3	3	N/A	89.6%	87.4%	87.0%

^{*} This is based on patients treated on this contract for their most recent course of treatment.

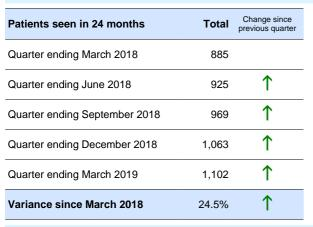


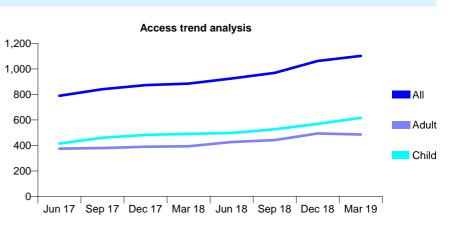
Q54 - Vital Signs At a Glance Contract Report for 215732/0001 - Year end March 2019

Name or company name	Hall Green Dental Practice
Contract type name	GDS Contract
Purpose of contract	General
Contract start date	01/04/2006
Contract end date	

18/19 Contracted general activity (UDA)	2,225
Carry forward general activity (UDA)	-44
18/19 Contracted orthodontic activity (UOA)	0
Carry forward orthodontic activity (UOA)	0
Baseline contract value	£56,233.31

ACCESS*

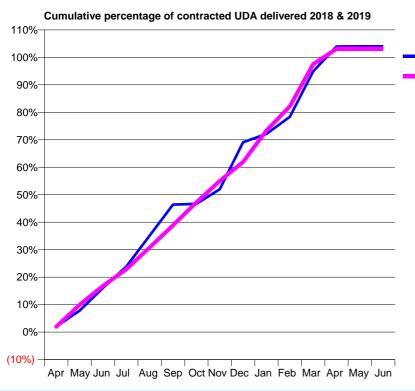




2018

2019

ACTIVITY



	Adjusted Scheduled Activ	ity (UDA)
Month	2018	2019
April	45	44
May	174	222
June	358	374
July	531	509
August	781	686
September	1,033	865
October	1,039	1,051
November	1,157	1,224
December	1,538	1,378
January	1,605	1,632
February	1,743	1,829
March	2,111	2,169
April	2,313	2,294
May	2,314	2,294
June	2,314	2,294

QO/LETT						
	Quantity	Base Number	Contract	AT	Region	England
% of FP17s for the same patient ID Re-attending within 3 months - Children	16	712	2.2%	9.8%	11.5%	11.8%
% of FP17s for the same patient ID Re-attending within 3 months - Adults	27	465	5.8%	14.8%	15.2%	15.7%
% of FP17s for the same patient ID Re-attending between 3 & 9 months - Children	371	712	52.1%	53.3%	60.2%	58.9%
% of FP17s for the same patient ID Re-attending between 3 & 9 months - Adults	134	465	28.8%	47.6%	51.8%	50.8%
% of FP17s for Band 1 Urgent Courses	71	1,169	6.1%	8.0%	8.1%	9.1%
% of FP17s Relating to Free Repair or Replacements	0	1,169	0.0%	0.7%	0.8%	0.8%
% of FP17s Relating to Continuations	0	1,169	0.0%	0.8%	0.9%	0.9%
% of Patients satisfied with the dentistry they have received	0	0	N/A	91.9%	92.7%	92.5%
% of Patients satisfied with the time they had to wait for an appointment	0	0	N/A	89.6%	87.4%	87.0%

^{*} This is based on patients treated on this contract for their most recent course of treatment.

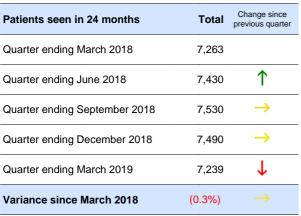


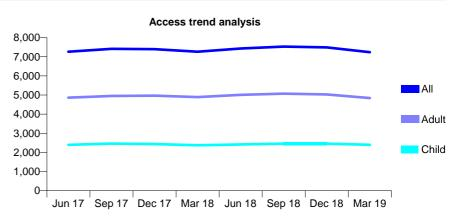
Q54 - Vital Signs At a Glance Contract Report for 219916/0001 - Year end March 2019

Name or company name	MR M KHOJA
Contract type name	GDS Contract
Purpose of contract	General
Contract start date	01/04/2006
Contract end date	

18/19 Contracted general activity (UDA)	22,689
Carry forward general activity (UDA)	-453
18/19 Contracted orthodontic activity (UOA)	0
Carry forward orthodontic activity (UOA)	0
Baseline contract value	£610,965.19

ACCESS*

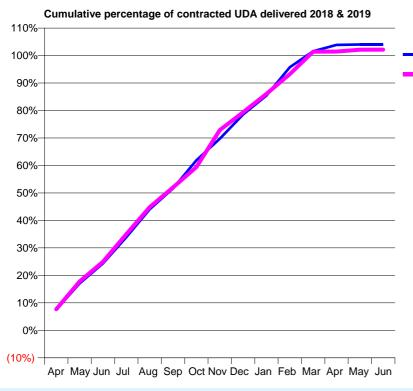




2018

2019

ACTIVITY



Adjusted Scheduled Activity (UDA)				
Month	2018	2019		
April	1,706	1,742		
May	3,873	4,033		
June	5,519	5,658		
July	7,690	7,942		
August	9,998	10,171		
September	11,716	11,796		
October	14,038	13,476		
November	15,815	16,525		
December	17,818	18,004		
January	19,382	19,522		
February	21,723	21,155		
March	23,044	23,005		
April	23,563	23,017		
May	23,596	23,173		
June	23,598	23,176		

	Quantity	Base Number	Contract	AT	Region	England
% of FP17s for the same patient ID Re-attending within 3 months - Children	214	2,835	7.5%	9.8%	11.5%	11.8%
% of FP17s for the same patient ID Re-attending within 3 months - Adults	809	5,135	15.8%	14.8%	15.2%	15.7%
% of FP17s for the same patient ID Re-attending between 3 & 9 months - Children	890	2,835	31.4%	53.3%	60.2%	58.9%
% of FP17s for the same patient ID Re-attending between 3 & 9 months - Adults	1,584	5,135	30.8%	47.6%	51.8%	50.8%
% of FP17s for Band 1 Urgent Courses	1,161	7,828	14.8%	8.0%	8.1%	9.1%
% of FP17s Relating to Free Repair or Replacements	36	7,828	0.5%	0.7%	0.8%	0.8%
% of FP17s Relating to Continuations	0	7,828	0.0%	0.8%	0.9%	0.9%
% of Patients satisfied with the dentistry they have received	0	0	N/A	91.9%	92.7%	92.5%
% of Patients satisfied with the time they had to wait for an appointment	0	0	N/A	89.6%	87.4%	87.0%

^{*} This is based on patients treated on this contract for their most recent course of treatment.

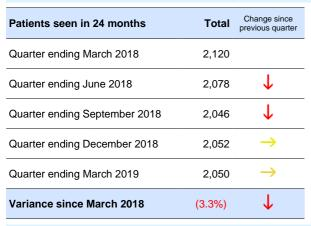


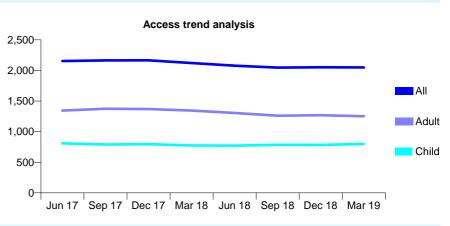
Q54 - Vital Signs At a Glance Contract Report for 219916/0002 - Year end March 2019

Name or company name	MR M KHOJA
Contract type name	GDS Contract
Purpose of contract	General
Contract start date	01/04/2006
Contract end date	

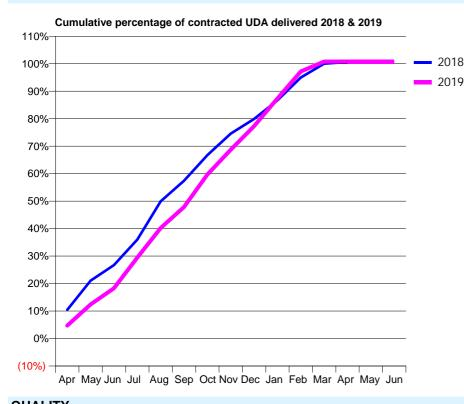
18/19 Contracted general activity (UDA)	5,632
Carry forward general activity (UDA)	-35
18/19 Contracted orthodontic activity (UOA)	0
Carry forward orthodontic activity (UOA)	0
Baseline contract value	£156,011.62

ACCESS*





ACTIVITY



	Adjusted Scheduled Activ	rity (UDA)
Month	2018	2019
April	588	264
May	1,188	698
June	1,505	1,032
July	2,029	1,659
August	2,812	2,265
September	3,234	2,696
October	3,757	3,362
November	4,199	3,870
December	4,500	4,352
January	4,881	4,920
February	5,350	5,474
March	5,632	5,675
April	5,666	5,676
May	5,668	5,677
June	5,668	5,677

QUALITY Quantity **Base Number** Contract ΑT Region **England** 9.8% % of FP17s for the same patient ID Re-attending within 3 months - Children 14.6% 11.5% 11.8% 161 1,102 % of FP17s for the same patient ID Re-attending within 3 months - Adults 318 1,553 20.5% 14.8% 15.2% 15.7% % of FP17s for the same patient ID Re-attending between 3 $\&\,9$ months - Children 60.2% 435 1,102 39.5% 53.3% 58.9% % of FP17s for the same patient ID Re-attending between 3 & 9 months - Adults 503 32.4% 47.6% 51.8% 50.8% 1,553 % of FP17s for Band 1 Urgent Courses 572 2,637 21.7% 8.0% 8.1% 9.1% % of FP17s Relating to Free Repair or Replacements 0.7% 0.8% 14 2,637 0.5% 0.8% % of FP17s Relating to Continuations 1 2.637 0.0% 0.8% 0.9% 0.9% % of Patients satisfied with the dentistry they have received N/A 91.9% 92.7% 92.5% 0 0 % of Patients satisfied with the time they had to wait for an appointment 0 N/A 89.6% 87.4% 87.0%

^{*} This is based on patients treated on this contract for their most recent course of treatment.



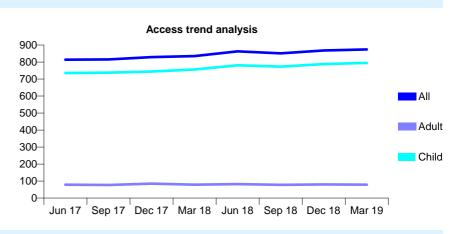
Q54 - Vital Signs At a Glance Contract Report for 220108/0001 - Year end March 2019

Name or company name	MR TR JONES
Contract type name	GDS Contract
Purpose of contract	General
Contract start date	01/04/2006
Contract end date	

18/19 Contracted general activity (UDA)	2,000
Carry forward general activity (UDA)	0
18/19 Contracted orthodontic activity (UOA)	0
Carry forward orthodontic activity (UOA)	0
Baseline contract value	£45,052.46

ACCESS*

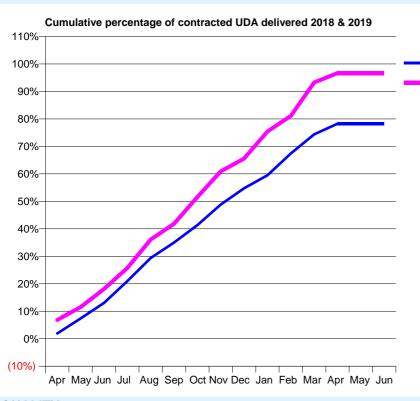
Patients seen in 24 months	Total	Change since previous quarter
Quarter ending March 2018	835	
Quarter ending June 2018	863	1
Quarter ending September 2018	851	1
Quarter ending December 2018	868	\rightarrow
Quarter ending March 2019	874	\rightarrow
Variance since March 2018	4.7%	1



2018

2019

ACTIVITY



	Adjusted Scheduled Activit	ty (UDA)
Month	2018	2019
April	49	137
May	192	230
June	338	361
July	544	515
August	763	722
September	909	837
October	1,074	1,031
November	1,268	1,218
December	1,422	1,311
January	1,546	1,508
February	1,751	1,622
March	1,932	1,864
April	2,033	1,933
May	2,033	1,933
June	2,033	1,933

QUALITY

	Quantity	Base Number	Contract	AT	Region	England
% of FP17s for the same patient ID Re-attending within 3 months - Children	196	1,596	12.3%	9.8%	11.5%	11.8%
% of FP17s for the same patient ID Re-attending within 3 months - Adults	0	0	N/A	14.8%	15.2%	15.7%
% of FP17s for the same patient ID Re-attending between 3 & 9 months - Children	1,089	1,596	68.2%	53.3%	60.2%	58.9%
% of FP17s for the same patient ID Re-attending between 3 & 9 months - Adults	0	0	N/A	47.6%	51.8%	50.8%
% of FP17s for Band 1 Urgent Courses	26	1,572	1.7%	8.0%	8.1%	9.1%
% of FP17s Relating to Free Repair or Replacements	0	1,572	0.0%	0.7%	0.8%	0.8%
% of FP17s Relating to Continuations	21	1,572	1.3%	0.8%	0.9%	0.9%
% of Patients satisfied with the dentistry they have received	0	0	N/A	91.9%	92.7%	92.5%
% of Patients satisfied with the time they had to wait for an appointment	0	0	N/A	89.6%	87.4%	87.0%

^{*} This is based on patients treated on this contract for their most recent course of treatment.



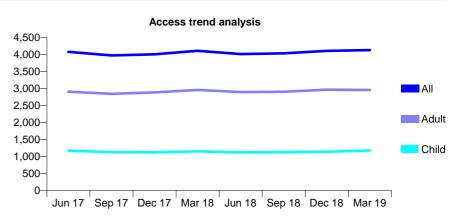
Q54 - Vital Signs At a Glance Contract Report for 220124/0001 - Year end March 2019

Name or company name	MR PK PATEL
Contract type name	GDS Contract
Purpose of contract	General and Orthodontic
Contract start date	01/04/2006
Contract end date	

18/19 Contracted general activity (UDA)	11,324
Carry forward general activity (UDA)	-171
18/19 Contracted orthodontic activity (UOA)	234
Carry forward orthodontic activity (UOA)	-4
Baseline contract value	£357,141.45

ACCESS*

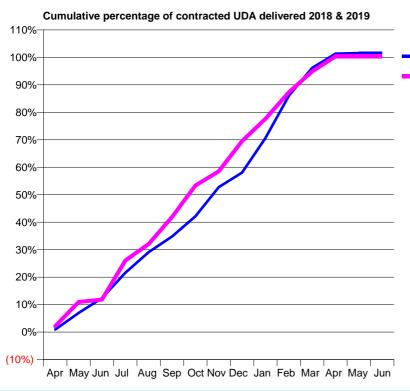




2018

2019

ACTIVITY



	Adjusted Scheduled Acti	vity (UDA)
Month	2018	2019
April	109	247
May	791	1,242
June	1,399	1,338
July	2,443	2,951
August	3,297	3,632
September	3,940	4,741
October	4,769	6,040
November	5,974	6,628
December	6,574	7,871
January	7,998	8,789
February	9,737	9,882
March	10,888	10,738
April	11,475	11,362
May	11,496	11,362
June	11,496	11,362

QUALITY

QO/LETT						
	Quantity	Base Number	Contract	AT	Region	England
% of FP17s for the same patient ID Re-attending within 3 months - Children	76	1,412	5.4%	9.8%	11.5%	11.8%
% of FP17s for the same patient ID Re-attending within 3 months - Adults	425	3,425	12.4%	14.8%	15.2%	15.7%
% of FP17s for the same patient ID Re-attending between 3 & 9 months - Children	610	1,412	43.2%	53.3%	60.2%	58.9%
% of FP17s for the same patient ID Re-attending between 3 & 9 months - Adults	1,251	3,425	36.5%	47.6%	51.8%	50.8%
% of FP17s for Band 1 Urgent Courses	475	4,825	9.8%	8.0%	8.1%	9.1%
% of FP17s Relating to Free Repair or Replacements	19	4,825	0.4%	0.7%	0.8%	0.8%
% of FP17s Relating to Continuations	58	4,825	1.2%	0.8%	0.9%	0.9%
% of Patients satisfied with the dentistry they have received	4	5	N/A	91.9%	92.7%	92.5%
% of Patients satisfied with the time they had to wait for an appointment	4	5	N/A	89.6%	87.4%	87.0%

^{*} This is based on patients treated on this contract for their most recent course of treatment.

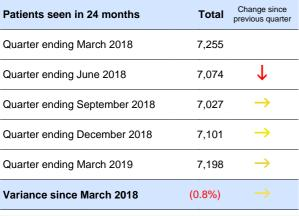


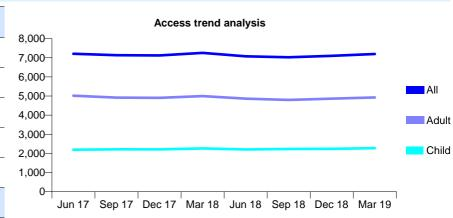
Q54 - Vital Signs At a Glance Contract Report for 220922/0001 - Year end March 2019

Name or company name	MR JS SIDHU
Contract type name	GDS Contract
Purpose of contract	General and Orthodontic
Contract start date	01/04/2006
Contract end date	

18/19 Contracted general activity (UDA)	19,884
Carry forward general activity (UDA)	0
18/19 Contracted orthodontic activity (UOA)	22
Carry forward orthodontic activity (UOA)	0
Baseline contract value	£517,560.45

ACCESS*

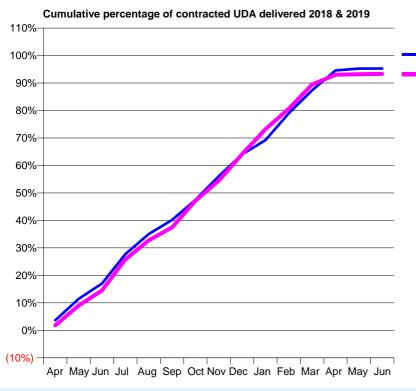




2018

2019

ACTIVITY



	Adjusted Scheduled Ac	tivity (UDA)
Month	2018	2019
April	724	358
May	2,273	1,794
June	3,387	2,882
July	5,507	5,129
August	6,966	6,508
September	7,982	7,444
October	9,437	9,373
November	11,150	10,824
December	12,724	12,742
January	13,760	14,552
February	15,710	16,037
March	17,369	17,782
April	18,809	18,494
May	18,936	18,529
June	18,939	18,554

	Quantity	Base Number	Contract	AT	Region	England
% of FP17s for the same patient ID Re-attending within 3 months - Children	97	2,316	4.2%	9.8%	11.5%	11.8%
% of FP17s for the same patient ID Re-attending within 3 months - Adults	637	5,175	12.3%	14.8%	15.2%	15.7%
% of FP17s for the same patient ID Re-attending between 3 & 9 months - Children	811	2,316	35.0%	53.3%	60.2%	58.9%
% of FP17s for the same patient ID Re-attending between 3 & 9 months - Adults	1,831	5,175	35.4%	47.6%	51.8%	50.8%
% of FP17s for Band 1 Urgent Courses	484	7,176	6.7%	8.0%	8.1%	9.1%
% of FP17s Relating to Free Repair or Replacements	77	7,176	1.1%	0.7%	0.8%	0.8%
% of FP17s Relating to Continuations	29	7,176	0.4%	0.8%	0.9%	0.9%
% of Patients satisfied with the dentistry they have received	2	3	N/A	91.9%	92.7%	92.5%
% of Patients satisfied with the time they had to wait for an appointment	2	3	N/A	89.6%	87.4%	87.0%

^{*} This is based on patients treated on this contract for their most recent course of treatment.



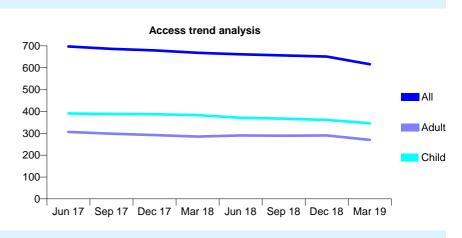
Q54 - Vital Signs At a Glance Contract Report for 221309/0001 - Year end March 2019

Name or company name	MR IC WILSON
Contract type name	GDS Contract
Purpose of contract	General
Contract start date	01/04/2006
Contract end date	

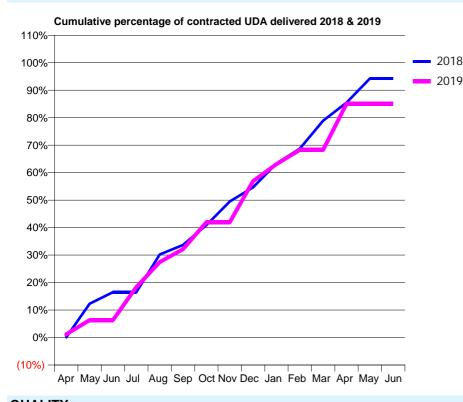
40/40 O (marked and marked) (Color (UDA)	4 000
18/19 Contracted general activity (UDA)	1,800
Carry forward general activity (UDA)	0
18/19 Contracted orthodontic activity (UOA)	0
Carry forward orthodontic activity (UOA)	0
Baseline contract value	£44,327.53

ACCESS*

Patients seen in 24 months	Total	Change since previous quarter
Quarter ending March 2018	668	
Quarter ending June 2018	661	\
Quarter ending September 2018	656	\rightarrow
Quarter ending December 2018	651	\rightarrow
Quarter ending March 2019	616	1
Variance since March 2018	(7.8%)	\



ACTIVITY



	Adjusted Scheduled Activity (UDA)			
Month	2018	2019		
April	2	21		
May	222	114		
June	297	114		
July	297	330		
August	544	494		
September	606	578		
October	736	755		
November	891	755		
December	984	1,025		
January	1,140	1,135		
February	1,237	1,229		
March	1,420	1,229		
April	1,538	1,531		
May	1,697	1,531		
June	1,697	1,531		

QUALITY Quantity **Base Number** Contract ΑT Region **England** 9.8% % of FP17s for the same patient ID Re-attending within 3 months - Children 51 493 10.3% 11.5% 11.8% 15.7% % of FP17s for the same patient ID Re-attending within 3 months - Adults 62 311 19.9% 14.8% 15.2% % of FP17s for the same patient ID Re-attending between 3 $\&\,9$ months - Children 60.2% 58.9% 304 493 61.7% 53.3% % of FP17s for the same patient ID Re-attending between 3 & 9 months - Adults 166 311 53.4% 47.6% 51.8% 50.8% % of FP17s for Band 1 Urgent Courses 76 852 8.9% 8.0% 8.1% 9.1% % of FP17s Relating to Free Repair or Replacements 2 852 0.2% 0.7% 0.8% 0.8% % of FP17s Relating to Continuations 18 852 2.1% 0.8% 0.9% 0.9% % of Patients satisfied with the dentistry they have received 0 0 N/A 91.9% 92.7% 92.5% % of Patients satisfied with the time they had to wait for an appointment 0 N/A 89.6% 87.4% 87.0%

^{*} This is based on patients treated on this contract for their most recent course of treatment.

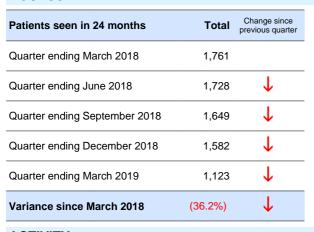


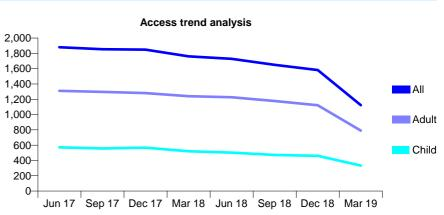
Q54 - Vital Signs At a Glance Contract Report for 224472/0002 - Year end March 2019

Name or company name	MRS AC HADDON
Contract type name	GDS Contract
Purpose of contract	General
Contract start date	28/09/2011
Contract end date	30/11/2018

18/19 Contracted general activity (UDA)	5,589
Carry forward general activity (UDA)	0
18/19 Contracted orthodontic activity (UOA)	0
Carry forward orthodontic activity (UOA)	0
Baseline contract value	£169,661.23

ACCESS*

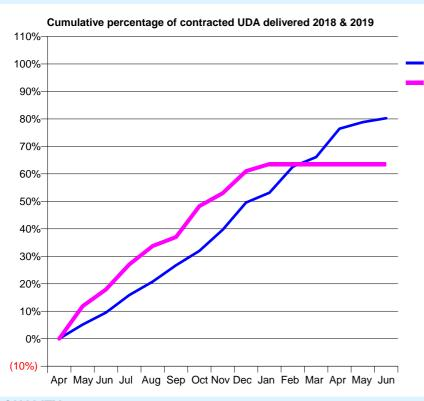




2018

2019

ACTIVITY



Adjusted Scheduled Activity (UDA)			
Month	2018	2019	
April	0	0	
May	432	663	
June	798	1,002	
July	1,332	1,511	
August	1,742	1,885	
September	2,242	2,067	
October	2,680	2,696	
November	3,328	2,962	
December	4,153	3,410	
January	4,455	3,553	
February	5,249	3,553	
March	5,540	3,553	
April	6,407	3,553	
May	6,609	3,553	
June	6,728	3,553	

QUALITY

	Quantity	Base Number	Contract	AT	Region	England
% of FP17s for the same patient ID Re-attending within 3 months - Children	42	440	9.5%	9.8%	11.5%	11.8%
% of FP17s for the same patient ID Re-attending within 3 months - Adults	408	1,305	31.3%	14.8%	15.2%	15.7%
% of FP17s for the same patient ID Re-attending between 3 & 9 months - Children	221	440	50.2%	53.3%	60.2%	58.9%
% of FP17s for the same patient ID Re-attending between 3 & 9 months - Adults	556	1,305	42.6%	47.6%	51.8%	50.8%
% of FP17s for Band 1 Urgent Courses	99	1,327	7.5%	8.0%	8.1%	9.1%
% of FP17s Relating to Free Repair or Replacements	13	1,327	1.0%	0.7%	0.8%	0.8%
% of FP17s Relating to Continuations	35	1,327	2.6%	0.8%	0.9%	0.9%
% of Patients satisfied with the dentistry they have received	2	2	N/A	91.9%	92.7%	92.5%
% of Patients satisfied with the time they had to wait for an appointment	2	2	N/A	89.6%	87.4%	87.0%

^{*} This is based on patients treated on this contract for their most recent course of treatment.



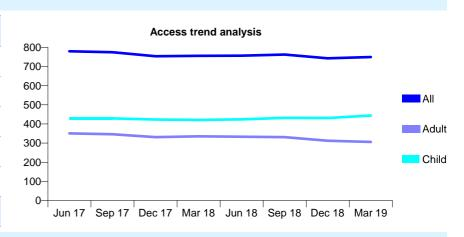
Q54 - Vital Signs At a Glance Contract Report for 231282/0001 - Year end March 2019

Name or company name	MR SD LOESCHER
Contract type name	GDS Contract
Purpose of contract	General
Contract start date	01/04/2006
Contract end date	

18/19 Contracted general activity (UDA)	1,566
Carry forward general activity (UDA)	-31
18/19 Contracted orthodontic activity (UOA)	0
Carry forward orthodontic activity (UOA)	0
Baseline contract value	£38,361.52

ACCESS*

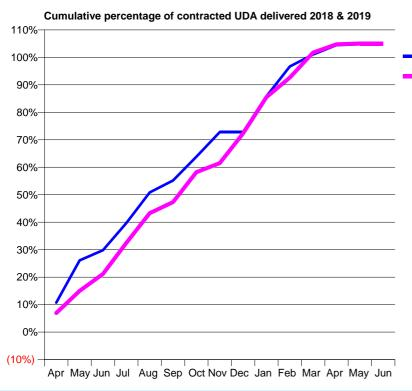
Patients seen in 24 months	Total	Change since previous quarter
Quarter ending March 2018	756	
Quarter ending June 2018	757	\rightarrow
Quarter ending September 2018	763	\rightarrow
Quarter ending December 2018	743	1
Quarter ending March 2019	750	\rightarrow
Variance since March 2018	(0.8%)	\rightarrow



2018

2019

ACTIVITY



	Adjusted Scheduled Activi	ty (UDA)
Month	2018	2019
April	168	109
May	409	235
June	467	331
July	621	508
August	796	678
September	864	741
October	999	912
November	1,140	963
December	1,140	1,132
January	1,343	1,339
February	1,514	1,450
March	1,582	1,593
April	1,636	1,640
May	1,641	1,645
June	1,641	1,645

QUALITY

QO/LLITT						
	Quantity	Base Number	Contract	AT	Region	England
% of FP17s for the same patient ID Re-attending within 3 months - Children	31	746	4.2%	9.8%	11.5%	11.8%
% of FP17s for the same patient ID Re-attending within 3 months - Adults	33	397	8.3%	14.8%	15.2%	15.7%
% of FP17s for the same patient ID Re-attending between 3 & 9 months - Children	523	746	70.1%	53.3%	60.2%	58.9%
% of FP17s for the same patient ID Re-attending between 3 & 9 months - Adults	235	397	59.2%	47.6%	51.8%	50.8%
% of FP17s for Band 1 Urgent Courses	26	1,142	2.3%	8.0%	8.1%	9.1%
% of FP17s Relating to Free Repair or Replacements	2	1,142	0.2%	0.7%	0.8%	0.8%
% of FP17s Relating to Continuations	1	1,142	0.1%	0.8%	0.9%	0.9%
% of Patients satisfied with the dentistry they have received	0	0	N/A	91.9%	92.7%	92.5%
% of Patients satisfied with the time they had to wait for an appointment	0	0	N/A	89.6%	87.4%	87.0%

^{*} This is based on patients treated on this contract for their most recent course of treatment.

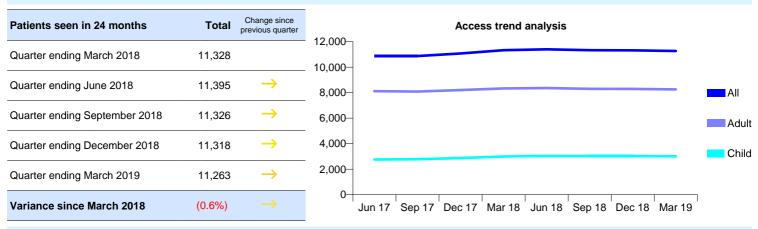


Q54 - Vital Signs At a Glance Contract Report for 234761/0001 - Year end March 2019

Name or company name	MR RS TOBIN
Contract type name	GDS Contract
Purpose of contract	General
Contract start date	01/04/2009
Contract end date	

18/19 Contracted general activity (UDA)	37,040
Carry forward general activity (UDA)	0
18/19 Contracted orthodontic activity (UOA)	0
Carry forward orthodontic activity (UOA)	0
Baseline contract value	£987,510.64

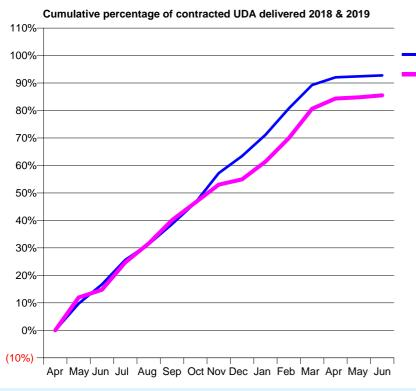
ACCESS*



2018

2019

ACTIVITY



	Adjusted Scheduled Act	ivity (UDA)
Month	2018	2019
April	0	0
May	3,600	4,429
June	6,190	5,460
July	9,497	9,168
August	11,617	11,711
September	14,311	14,851
October	17,208	17,232
November	21,190	19,631
December	23,490	20,347
January	26,353	22,737
February	29,911	25,903
March	33,067	29,871
April	34,099	31,241
May	34,229	31,403
June	34,356	31,683

	Quantity	Base Number	Contract	AT	Region	England
% of FP17s for the same patient ID Re-attending within 3 months - Children	296	3,852	7.7%	9.8%	11.5%	11.8%
% of FP17s for the same patient ID Re-attending within 3 months - Adults	1,819	10,755	16.9%	14.8%	15.2%	15.7%
% of FP17s for the same patient ID Re-attending between 3 & 9 months - Children	2,088	3,852	54.2%	53.3%	60.2%	58.9%
% of FP17s for the same patient ID Re-attending between 3 & 9 months - Adults	5,557	10,755	51.7%	47.6%	51.8%	50.8%
% of FP17s for Band 1 Urgent Courses	2,112	14,384	14.7%	8.0%	8.1%	9.1%
% of FP17s Relating to Free Repair or Replacements	125	14,384	0.9%	0.7%	0.8%	0.8%
% of FP17s Relating to Continuations	79	14,384	0.5%	0.8%	0.9%	0.9%
% of Patients satisfied with the dentistry they have received	7	8	N/A	91.9%	92.7%	92.5%
% of Patients satisfied with the time they had to wait for an appointment	7	8	N/A	89.6%	87.4%	87.0%

^{*} This is based on patients treated on this contract for their most recent course of treatment.



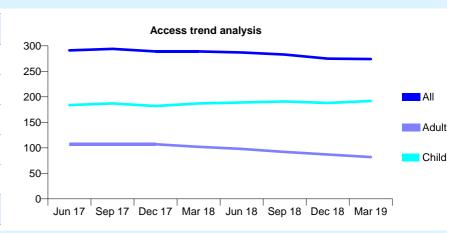
Q54 - Vital Signs At a Glance Contract Report for 234982/0001 - Year end March 2019

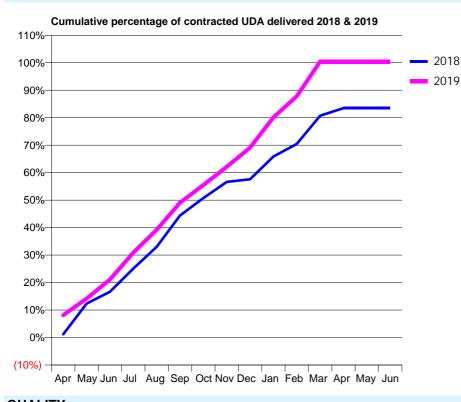
Name or company name	MR CJ HIRST
Contract type name	GDS Contract
Purpose of contract	General
Contract start date	01/04/2006
Contract and date	

18/19 Contracted general activity (UDA)	420
Carry forward general activity (UDA)	0
18/19 Contracted orthodontic activity (UOA)	0
Carry forward orthodontic activity (UOA)	0
Baseline contract value	£10,604.24

ACCESS*

Patients seen in 24 months	Total	Change since previous quarter
Quarter ending March 2018	289	
Quarter ending June 2018	287	\rightarrow
Quarter ending September 2018	283	1
Quarter ending December 2018	275	1
Quarter ending March 2019	274	\rightarrow
Variance since March 2018	(5.2%)	Ţ





	Adjusted Scheduled Activi	ty (UDA)
Month	2018	2019
April	6	34
May	63	60
June	85	89
July	128	130
August	168	165
September	226	206
October	259	233
November	289	261
December	294	290
January	336	337
February	359	369
March	412	422
April	426	422
May	426	422
June	426	422

QUALITY						
	Quantity	Base Number	Contract	AT	Region	England
% of FP17s for the same patient ID Re-attending within 3 months - Children	7	267	2.6%	9.8%	11.5%	11.8%
% of FP17s for the same patient ID Re-attending within 3 months - Adults	0	71	0.0%	14.8%	15.2%	15.7%
% of FP17s for the same patient ID Re-attending between 3 & 9 months - Children	157	267	58.8%	53.3%	60.2%	58.9%
% of FP17s for the same patient ID Re-attending between 3 & 9 months - Adults	37	71	52.1%	47.6%	51.8%	50.8%
% of FP17s for Band 1 Urgent Courses	9	328	2.7%	8.0%	8.1%	9.1%
% of FP17s Relating to Free Repair or Replacements	0	328	0.0%	0.7%	0.8%	0.8%
% of FP17s Relating to Continuations	1	328	0.3%	0.8%	0.9%	0.9%
% of Patients satisfied with the dentistry they have received	0	0	N/A	91.9%	92.7%	92.5%
% of Patients satisfied with the time they had to wait for an appointment	0	0	N/A	89.6%	87.4%	87.0%

^{*} This is based on patients treated on this contract for their most recent course of treatment.



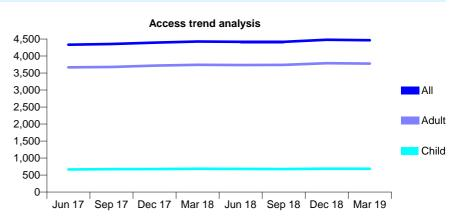
Q54 - Vital Signs At a Glance Contract Report for 239046/0001 - Year end March 2019

Name or company name	MR DW PANNELL	
Contract type name	GDS Contract	
Purpose of contract	General	
Contract start date	01/04/2006	
Contract end date		

18/19 Contracted general activity (UDA)	13,464
Carry forward general activity (UDA)	0
18/19 Contracted orthodontic activity (UOA)	0
Carry forward orthodontic activity (UOA)	0
Baseline contract value	£281,912.73

ACCESS*

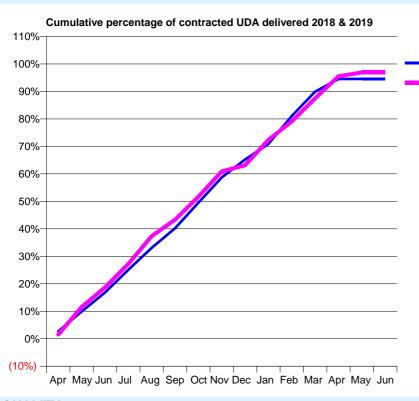




2018

2019

ACTIVITY



	Adjusted Scheduled Activity (UDA)				
Month	2018	2019			
April	360	206			
May	1,331	1,554			
June	2,261	2,511			
July	3,376	3,663			
August	4,451	5,031			
September	5,410	5,830			
October	6,663	6,959			
November	7,903	8,196			
December	8,782	8,500			
January	9,547	9,742			
February	10,914	10,646			
March	12,108	11,778			
April	12,724	12,859			
May	12,726	13,049			
June	12,726	13,049			

QUALITY

	Quantity	Base Number	Contract	AT	Region	England
% of FP17s for the same patient ID Re-attending within 3 months - Children	54	963	5.6%	9.8%	11.5%	11.8%
% of FP17s for the same patient ID Re-attending within 3 months - Adults	864	5,537	15.6%	14.8%	15.2%	15.7%
% of FP17s for the same patient ID Re-attending between 3 & 9 months - Children	613	963	63.7%	53.3%	60.2%	58.9%
% of FP17s for the same patient ID Re-attending between 3 & 9 months - Adults	3,294	5,537	59.5%	47.6%	51.8%	50.8%
% of FP17s for Band 1 Urgent Courses	193	6,804	2.8%	8.0%	8.1%	9.1%
% of FP17s Relating to Free Repair or Replacements	99	6,804	1.5%	0.7%	0.8%	0.8%
% of FP17s Relating to Continuations	204	6,804	3.0%	0.8%	0.9%	0.9%
% of Patients satisfied with the dentistry they have received	5	5	N/A	91.9%	92.7%	92.5%
% of Patients satisfied with the time they had to wait for an appointment	5	5	N/A	89.6%	87.4%	87.0%

^{*} This is based on patients treated on this contract for their most recent course of treatment.

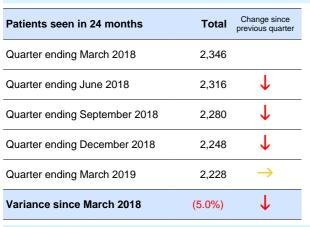


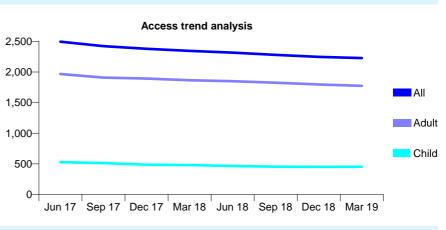
Q54 - Vital Signs At a Glance Contract Report for 240672/0002 - Year end March 2019

Name or company name	MISS CR RUMLEY
Contract type name	GDS Contract
Purpose of contract	General
Contract start date	01/08/2014
Contract end date	

18/19 Contracted general activity (UDA)	7,324
Carry forward general activity (UDA)	206
18/19 Contracted orthodontic activity (UOA)	0
Carry forward orthodontic activity (UOA)	0
Baseline contract value	£198,565.76

ACCESS*

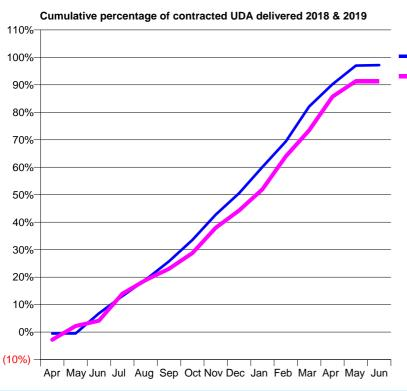




2018

2019

ACTIVITY



	Adjusted Scheduled Activ	ity (UDA)
Month	2018	2019
April	-39	-206
May	-36	164
June	501	305
July	958	1,023
August	1,398	1,386
September	1,887	1,690
October	2,456	2,106
November	3,133	2,782
December	3,701	3,241
January	4,402	3,808
February	5,083	4,685
March	6,011	5,379
April	6,608	6,277
May	7,104	6,691
June	7,118	6,691

407.						
	Quantity	Base Number	Contract	AT	Region	England
% of FP17s for the same patient ID Re-attending within 3 months - Children	38	608	6.3%	9.8%	11.5%	11.8%
% of FP17s for the same patient ID Re-attending within 3 months - Adults	214	2,172	9.9%	14.8%	15.2%	15.7%
% of FP17s for the same patient ID Re-attending between 3 & 9 months - Children	338	608	55.6%	53.3%	60.2%	58.9%
% of FP17s for the same patient ID Re-attending between 3 & 9 months - Adults	1,174	2,172	54.1%	47.6%	51.8%	50.8%
% of FP17s for Band 1 Urgent Courses	177	2,888	6.1%	8.0%	8.1%	9.1%
% of FP17s Relating to Free Repair or Replacements	20	2,888	0.7%	0.7%	0.8%	0.8%
% of FP17s Relating to Continuations	21	2,888	0.7%	0.8%	0.9%	0.9%
% of Patients satisfied with the dentistry they have received	0	0	N/A	91.9%	92.7%	92.5%
% of Patients satisfied with the time they had to wait for an appointment	0	0	N/A	89.6%	87.4%	87.0%

^{*} This is based on patients treated on this contract for their most recent course of treatment.



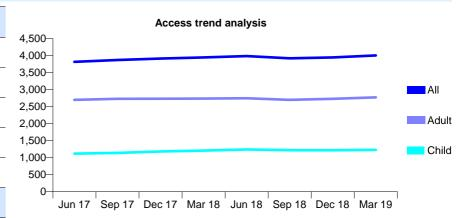
Q54 - Vital Signs At a Glance Contract Report for 241083/0001 - Year end March 2019

Name or company name	Dental Surgery
Contract type name	GDS Contract
Purpose of contract	General
Contract start date	01/04/2006
Contract end date	

18/19 Contracted general activity (UDA)	10,987
Carry forward general activity (UDA)	-71
18/19 Contracted orthodontic activity (UOA)	0
Carry forward orthodontic activity (UOA)	-2
Baseline contract value	£352,762.74

ACCESS*

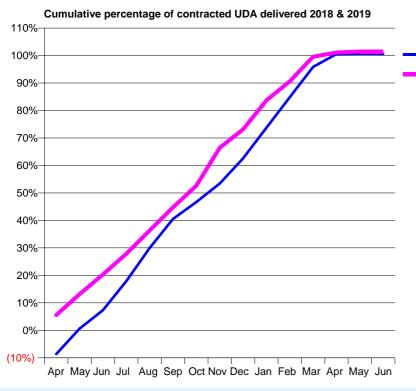
Patients seen in 24 months	Total	Change since previous quarter
Quarter ending March 2018	3,947	
Quarter ending June 2018	3,988	\rightarrow
Quarter ending September 2018	3,921	1
Quarter ending December 2018	3,948	\rightarrow
Quarter ending March 2019	4,005	\rightarrow
Variance since March 2018	1.5%	\rightarrow



2018

2019

ACTIVITY



	Adjusted Scheduled Act	ivity (UDA)
Month	2018	2019
April	-1,002	608
May	71	1,449
June	849	2,232
July	2,074	3,060
August	3,476	3,996
September	4,696	4,916
October	5,414	5,788
November	6,194	7,299
December	7,252	8,032
January	8,547	9,195
February	9,834	9,957
March	11,113	10,939
April	11,655	11,108
May	11,671	11,147
June	11,663	11,147

	Quantity	Base Number	Contract	AT	Region	England
% of FP17s for the same patient ID Re-attending within 3 months - Children	85	1,339	6.3%	9.8%	11.5%	11.8%
% of FP17s for the same patient ID Re-attending within 3 months - Adults	321	2,809	11.4%	14.8%	15.2%	15.7%
% of FP17s for the same patient ID Re-attending between 3 & 9 months - Children	515	1,339	38.5%	53.3%	60.2%	58.9%
% of FP17s for the same patient ID Re-attending between 3 & 9 months - Adults	995	2,809	35.4%	47.6%	51.8%	50.8%
% of FP17s for Band 1 Urgent Courses	134	3,338	4.0%	8.0%	8.1%	9.1%
% of FP17s Relating to Free Repair or Replacements	19	3,338	0.6%	0.7%	0.8%	0.8%
% of FP17s Relating to Continuations	21	3,338	0.6%	0.8%	0.9%	0.9%
% of Patients satisfied with the dentistry they have received	0	0	N/A	91.9%	92.7%	92.5%
% of Patients satisfied with the time they had to wait for an appointment	0	0	N/A	89.6%	87.4%	87.0%

^{*} This is based on patients treated on this contract for their most recent course of treatment.

Figures in italics indicate the base number of FP17s or Patient Questionnaire responses are less than 100. N/A is shown where the base number of responses is less than 10 during the period. % is calculated as Quantity/Base number*100

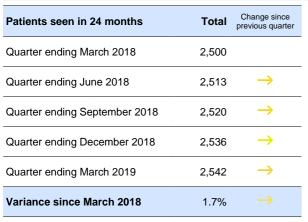


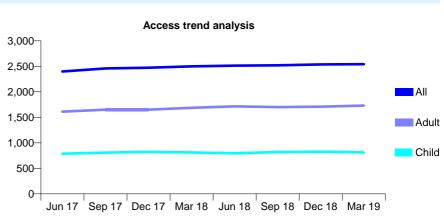
Q54 - Vital Signs At a Glance Contract Report for 244228/0001 - Year end March 2019

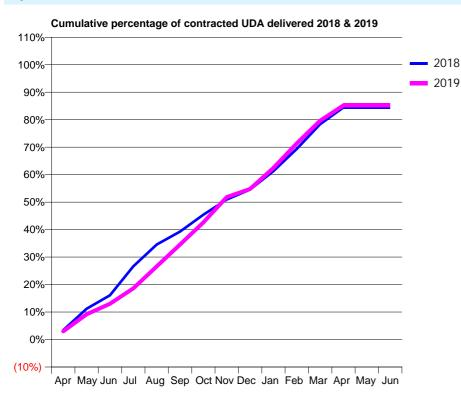
Name or company name	MR JS BARDHA
Contract type name	GDS Contract
Purpose of contract	General and Orthodontic
Contract start date	01/04/2006
Contract end date	

18/19 Contracted general activity (UDA)	9,698
Carry forward general activity (UDA)	0
18/19 Contracted orthodontic activity (UOA)	204
Carry forward orthodontic activity (UOA)	-4
Baseline contract value	£282,844.69

ACCESS*







	Adjusted Scheduled Activity (UDA)			
Month	2018	2019		
April	332	292		
May	1,087	890		
June	1,563	1,261		
July	2,583	1,805		
August	3,352	2,579		
September	3,808	3,351		
October	4,405	4,135		
November	4,940	5,027		
December	5,292	5,312		
January	5,943	6,056		
February	6,728	6,925		
March	7,599	7,722		
April	8,191	8,267		
May	8,191	8,267		
June	8,191	8,267		
-				

QUALITY						
	Quantity	Base Number	Contract	AT	Region	England
% of FP17s for the same patient ID Re-attending within 3 months - Children	68	1,022	6.7%	9.8%	11.5%	11.8%
% of FP17s for the same patient ID Re-attending within 3 months - Adults	217	1,812	12.0%	14.8%	15.2%	15.7%
% of FP17s for the same patient ID Re-attending between 3 & 9 months - Children	433	1,022	42.4%	53.3%	60.2%	58.9%
% of FP17s for the same patient ID Re-attending between 3 & 9 months - Adults	711	1,812	39.2%	47.6%	51.8%	50.8%
% of FP17s for Band 1 Urgent Courses	138	2,803	4.9%	8.0%	8.1%	9.1%
% of FP17s Relating to Free Repair or Replacements	0	2,803	0.0%	0.7%	0.8%	0.8%
% of FP17s Relating to Continuations	38	2,803	1.4%	0.8%	0.9%	0.9%
% of Patients satisfied with the dentistry they have received	0	0	N/A	91.9%	92.7%	92.5%
% of Patients satisfied with the time they had to wait for an appointment	0	0	N/A	89.6%	87.4%	87.0%

^{*} This is based on patients treated on this contract for their most recent course of treatment.

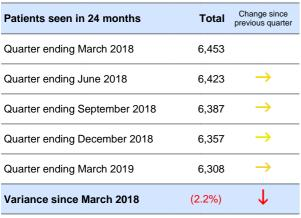


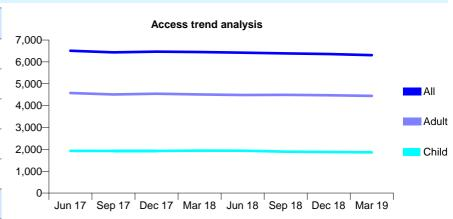
Q54 - Vital Signs At a Glance Contract Report for 245860/0001 - Year end March 2019

Name or company name	MR M BINAMIN
Contract type name	GDS Contract
Purpose of contract	General
Contract start date	01/04/2006
Contract end date	

18/19 Contracted general activity (UDA)	12,244
Carry forward general activity (UDA)	486
18/19 Contracted orthodontic activity (UOA)	0
Carry forward orthodontic activity (UOA)	0
Baseline contract value	£298,040.07

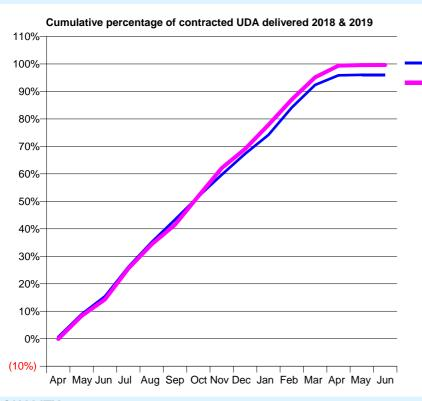
ACCESS*





2018

ACTIVITY



	Adjusted Scheduled Activity (UDA)				
Month	2018	2019			
April	74	-12			
May	1,095	1,016			
June	1,889	1,750			
July	3,196	3,124			
August	4,306	4,206			
September	5,308	5,080			
October	6,333	6,351			
November	7,309	7,605			
December	8,239	8,456			
January	9,082	9,531			
February	10,302	10,658			
March	11,307	11,646			
April	11,738	12,169			
May	11,758	12,193			
June	11,758	12,194			

QUALITY

	Quantity	Base Number	Contract	AT	Region	England
% of FP17s for the same patient ID Re-attending within 3 months - Children	161	2,825	5.7%	9.8%	11.5%	11.8%
% of FP17s for the same patient ID Re-attending within 3 months - Adults	990	6,434	15.4%	14.8%	15.2%	15.7%
% of FP17s for the same patient ID Re-attending between 3 & 9 months - Children	1,775	2,825	62.8%	53.3%	60.2%	58.9%
% of FP17s for the same patient ID Re-attending between 3 & 9 months - Adults	3,652	6,434	56.8%	47.6%	51.8%	50.8%
% of FP17s for Band 1 Urgent Courses	615	8,126	7.6%	8.0%	8.1%	9.1%
% of FP17s Relating to Free Repair or Replacements	42	8,126	0.5%	0.7%	0.8%	0.8%
% of FP17s Relating to Continuations	10	8,126	0.1%	0.8%	0.9%	0.9%
% of Patients satisfied with the dentistry they have received	5	5	N/A	91.9%	92.7%	92.5%
% of Patients satisfied with the time they had to wait for an appointment	4	5	N/A	89.6%	87.4%	87.0%

^{*} This is based on patients treated on this contract for their most recent course of treatment.

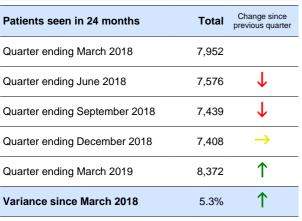


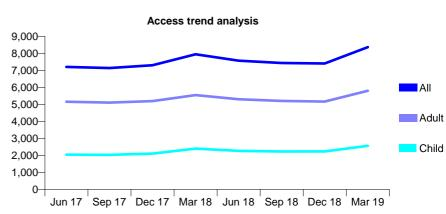
Q54 - Vital Signs At a Glance Contract Report for 250333/0001 - Year end March 2019

Name or company name	MR JS JANDU
Contract type name	GDS Contract
Purpose of contract	General and Orthodontic
Contract start date	01/04/2008
Contract end date	

18/19 Contracted general activity (UDA)	22,064
Carry forward general activity (UDA)	612
18/19 Contracted orthodontic activity (UOA)	999
Carry forward orthodontic activity (UOA)	1
Baseline contract value	£654,984.19

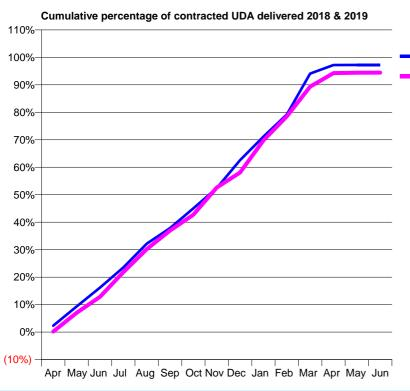
ACCESS*





2019

ACTIVITY



	Adjusted Scheduled Activ	vity (UDA)
Month	2018	2019
April	519	38
May	2,061	1,556
June	3,566	2,828
July	5,193	4,812
August	7,095	6,661
September	8,350	8,150
October	9,935	9,431
November	11,565	11,610
December	13,804	12,817
January	15,695	15,389
February	17,472	17,319
March	20,754	19,712
April	21,447	20,794
May	21,452	20,827
June	21,452	20,835

QO/LLITT						
	Quantity	Base Number	Contract	AT	Region	England
% of FP17s for the same patient ID Re-attending within 3 months - Children	249	3,585	6.9%	9.8%	11.5%	11.8%
% of FP17s for the same patient ID Re-attending within 3 months - Adults	859	7,293	11.8%	14.8%	15.2%	15.7%
% of FP17s for the same patient ID Re-attending between 3 & 9 months - Children	1,670	3,585	46.6%	53.3%	60.2%	58.9%
% of FP17s for the same patient ID Re-attending between 3 & 9 months - Adults	3,217	7,293	44.1%	47.6%	51.8%	50.8%
% of FP17s for Band 1 Urgent Courses	848	11,001	7.7%	8.0%	8.1%	9.1%
% of FP17s Relating to Free Repair or Replacements	68	11,001	0.6%	0.7%	0.8%	0.8%
% of FP17s Relating to Continuations	7	11,001	0.1%	0.8%	0.9%	0.9%
% of Patients satisfied with the dentistry they have received	1	1	N/A	91.9%	92.7%	92.5%
% of Patients satisfied with the time they had to wait for an appointment	1	1	N/A	89.6%	87.4%	87.0%

^{*} This is based on patients treated on this contract for their most recent course of treatment.

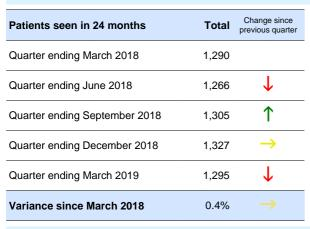


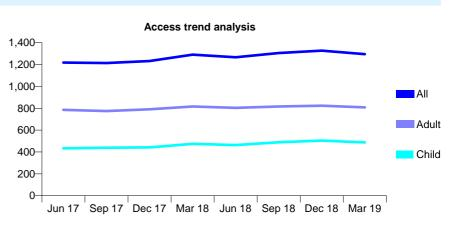
Q54 - Vital Signs At a Glance Contract Report for 250333/0002 - Year end March 2019

Name or company name	MR JS JANDU
Contract type name	GDS Contract
Purpose of contract	General
Contract start date	01/10/2012
Contract end date	

18/19 Contracted general activity (UDA)	4,213
Carry forward general activity (UDA)	0
18/19 Contracted orthodontic activity (UOA)	0
Carry forward orthodontic activity (UOA)	0
Baseline contract value	£115,599.85

ACCESS*

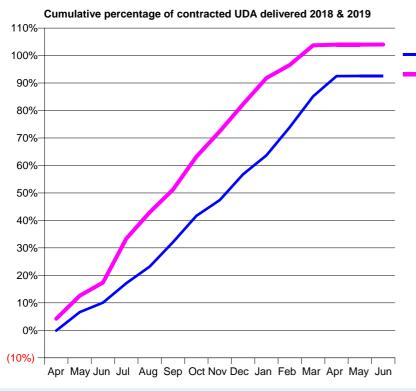




2018

2019

ACTIVITY



	Adjusted Scheduled Activ	ity (UDA)
Month	2018	2019
April	-6	178
May	278	531
June	424	732
July	722	1,407
August	978	1,809
September	1,351	2,158
October	1,754	2,662
November	1,997	3,051
December	2,392	3,466
January	2,682	3,869
February	3,115	4,068
March	3,587	4,370
April	3,897	4,379
May	3,900	4,379
June	3,900	4,382

401.						
	Quantity	Base Number	Contract	AT	Region	England
% of FP17s for the same patient ID Re-attending within 3 months - Children	26	661	3.9%	9.8%	11.5%	11.8%
% of FP17s for the same patient ID Re-attending within 3 months - Adults	138	1,060	13.0%	14.8%	15.2%	15.7%
% of FP17s for the same patient ID Re-attending between 3 & 9 months - Children	376	661	56.9%	53.3%	60.2%	58.9%
% of FP17s for the same patient ID Re-attending between 3 & 9 months - Adults	571	1,060	53.9%	47.6%	51.8%	50.8%
% of FP17s for Band 1 Urgent Courses	118	1,646	7.2%	8.0%	8.1%	9.1%
% of FP17s Relating to Free Repair or Replacements	7	1,646	0.4%	0.7%	0.8%	0.8%
% of FP17s Relating to Continuations	9	1,646	0.5%	0.8%	0.9%	0.9%
% of Patients satisfied with the dentistry they have received	0	0	N/A	91.9%	92.7%	92.5%
% of Patients satisfied with the time they had to wait for an appointment	0	0	N/A	89.6%	87.4%	87.0%

^{*} This is based on patients treated on this contract for their most recent course of treatment.

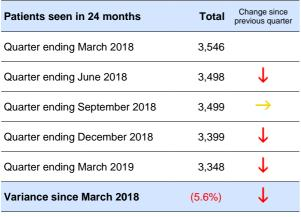


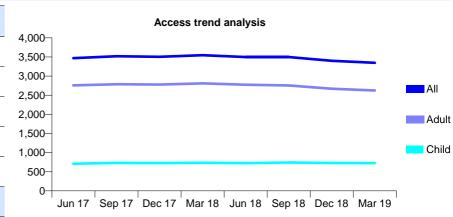
Q54 - Vital Signs At a Glance Contract Report for 251623/0001 - Year end March 2019

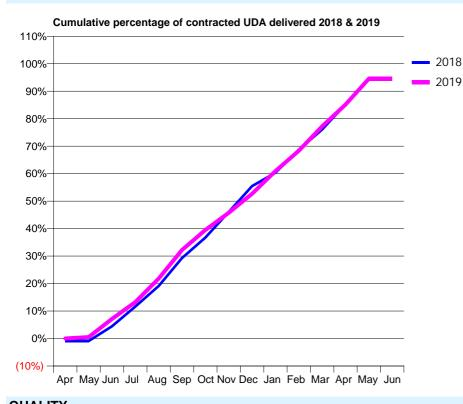
Name or company name	MR F HEYDARI-BATENI
Contract type name	GDS Contract
Purpose of contract	General
Contract start date	01/04/2006
Contract end date	

18/19 Contracted general activity (UDA)	10,700
Carry forward general activity (UDA)	0
18/19 Contracted orthodontic activity (UOA)	0
Carry forward orthodontic activity (UOA)	0
Baseline contract value	£231,743.63

ACCESS*







Adjusted Scheduled Activity (UDA)				
Month	2018	2019		
April	-106	0		
May	-106	56		
June	503	763		
July	1,309	1,419		
August	2,154	2,334		
September	3,297	3,450		
October	4,140	4,229		
November	5,185	4,898		
December	6,246	5,636		
January	6,792	6,521		
February	7,735	7,311		
March	8,566	8,265		
April	9,599	9,110		
May	10,675	10,119		
June	10,675	10,119		

QUALITY						
	Quantity	Base Number	Contract	AT	Region	England
% of FP17s for the same patient ID Re-attending within 3 months - Children	39	1,069	3.6%	9.8%	11.5%	11.8%
% of FP17s for the same patient ID Re-attending within 3 months - Adults	460	3,940	11.7%	14.8%	15.2%	15.7%
% of FP17s for the same patient ID Re-attending between 3 & 9 months - Children	648	1,069	60.6%	53.3%	60.2%	58.9%
% of FP17s for the same patient ID Re-attending between 3 & 9 months - Adults	2,394	3,940	60.8%	47.6%	51.8%	50.8%
% of FP17s for Band 1 Urgent Courses	308	4,773	6.5%	8.0%	8.1%	9.1%
% of FP17s Relating to Free Repair or Replacements	20	4,773	0.4%	0.7%	0.8%	0.8%
% of FP17s Relating to Continuations	26	4,773	0.5%	0.8%	0.9%	0.9%
% of Patients satisfied with the dentistry they have received	0	0	N/A	91.9%	92.7%	92.5%
% of Patients satisfied with the time they had to wait for an appointment	0	0	N/A	89.6%	87.4%	87.0%

^{*} This is based on patients treated on this contract for their most recent course of treatment.

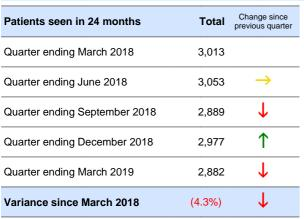


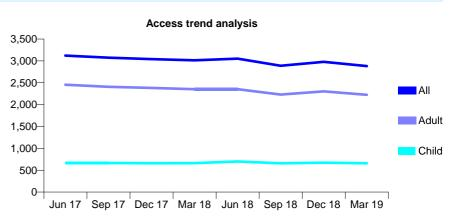
Q54 - Vital Signs At a Glance Contract Report for 251941/0001 - Year end March 2019

Name or company name	MR JS CHUHAN
Contract type name	GDS Contract
Purpose of contract	General
Contract start date	01/04/2006
Contract end date	

18/19 Contracted general activity (UDA)	12,721
Carry forward general activity (UDA)	0
18/19 Contracted orthodontic activity (UOA)	0
Carry forward orthodontic activity (UOA)	0
Baseline contract value	£351,418.99

ACCESS*

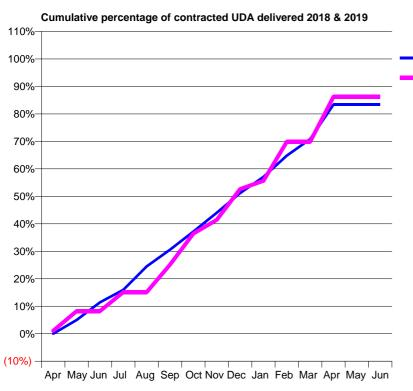




2018

2019

ACTIVITY



Adjusted Scheduled Activity (UDA)					
Month	2018	2019			
April	0	142			
May	635	1,047			
June	1,450	1,047			
July	2,032	1,923			
August	3,119	1,923			
September	3,888	3,196			
October	4,731	4,636			
November	5,601	5,272			
December	6,508	6,697			
January	7,261	7,076			
February	8,243	8,887			
March	9,005	8,887			
April	10,608	10,969			
May	10,608	10,969			
June	10,608	10,969			

QUALITY

	Quantity	Base Number	Contract	AT	Region	England
% of FP17s for the same patient ID Re-attending within 3 months - Children	70	700	10.0%	9.8%	11.5%	11.8%
% of FP17s for the same patient ID Re-attending within 3 months - Adults	550	2,566	21.4%	14.8%	15.2%	15.7%
% of FP17s for the same patient ID Re-attending between 3 & 9 months - Children	163	700	23.3%	53.3%	60.2%	58.9%
% of FP17s for the same patient ID Re-attending between 3 & 9 months - Adults	810	2,566	31.6%	47.6%	51.8%	50.8%
% of FP17s for Band 1 Urgent Courses	431	3,432	12.6%	8.0%	8.1%	9.1%
% of FP17s Relating to Free Repair or Replacements	64	3,432	1.9%	0.7%	0.8%	0.8%
% of FP17s Relating to Continuations	9	3,432	0.3%	0.8%	0.9%	0.9%
% of Patients satisfied with the dentistry they have received	3	3	N/A	91.9%	92.7%	92.5%
% of Patients satisfied with the time they had to wait for an appointment	3	3	N/A	89.6%	87.4%	87.0%

^{*} This is based on patients treated on this contract for their most recent course of treatment.

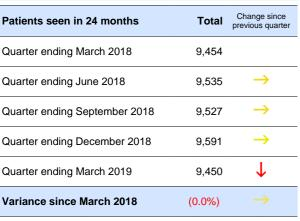


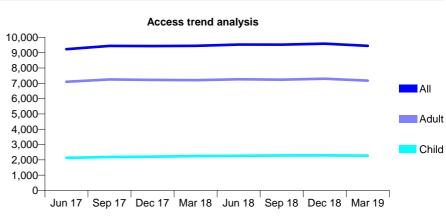
Q54 - Vital Signs At a Glance Contract Report for 253693/0001 - Year end March 2019

Name or company name	MR OS DHILLON
Contract type name	GDS Contract
Purpose of contract	General
Contract start date	01/04/2006
Contract end date	

18/19 Contracted general activity (UDA)	32,861
Carry forward general activity (UDA)	0
18/19 Contracted orthodontic activity (UOA)	0
Carry forward orthodontic activity (UOA)	0
Baseline contract value	£862,549.84

ACCESS*

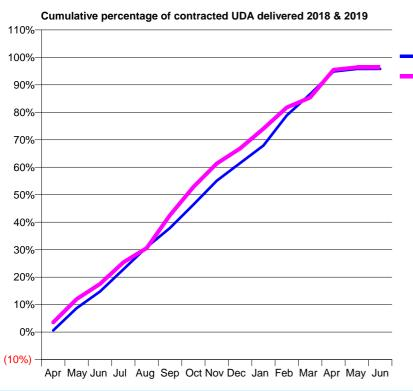




2018

2019

ACTIVITY



Adjusted Scheduled Activity (UDA)				
2018	2019			
204	1,178			
2,867	3,948			
4,841	5,764			
7,501	8,345			
10,163	10,048			
12,450	13,993			
15,247	17,356			
18,106	20,155			
20,202	21,957			
22,306	24,337			
25,917	26,873			
28,460	28,053			
31,162	31,367			
31,474	31,664			
31,476	31,664			
	2018 204 2,867 4,841 7,501 10,163 12,450 15,247 18,106 20,202 22,306 25,917 28,460 31,162 31,474			

	Quantity	Base Number	Contract	AT	Region	England
% of FP17s for the same patient ID Re-attending within 3 months - Children		3,066	6.5%	9.8%	11.5%	11.8%
% of FP17s for the same patient ID Re-attending within 3 months - Adults	1,642	10,134	16.2%	14.8%	15.2%	15.7%
% of FP17s for the same patient ID Re-attending between 3 & 9 months - Children	1,732	3,066	56.5%	53.3%	60.2%	58.9%
% of FP17s for the same patient ID Re-attending between 3 & 9 months - Adults	5,691	10,134	56.2%	47.6%	51.8%	50.8%
% of FP17s for Band 1 Urgent Courses	954	13,585	7.0%	8.0%	8.1%	9.1%
% of FP17s Relating to Free Repair or Replacements	285	13,585	2.1%	0.7%	0.8%	0.8%
% of FP17s Relating to Continuations	132	13,585	1.0%	0.8%	0.9%	0.9%
% of Patients satisfied with the dentistry they have received	3	3	N/A	91.9%	92.7%	92.5%
% of Patients satisfied with the time they had to wait for an appointment	3	3	N/A	89.6%	87.4%	87.0%

^{*} This is based on patients treated on this contract for their most recent course of treatment.



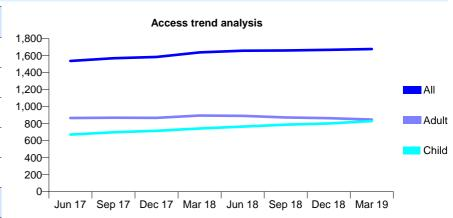
Q54 - Vital Signs At a Glance Contract Report for 257842/0001 - Year end March 2019

Name or company name	MR N JAIN
Contract type name	GDS Contract
Purpose of contract	General
Contract start date	01/08/2014
Contract end date	

18/19 Contracted general activity (UDA)	4,806
Carry forward general activity (UDA)	-56
18/19 Contracted orthodontic activity (UOA)	0
Carry forward orthodontic activity (UOA)	0
Baseline contract value	£117,867.10

ACCESS*

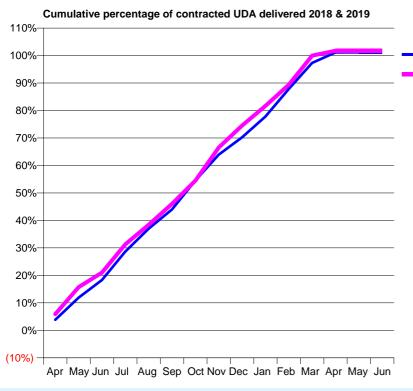
Patients seen in 24 months	Total	Change since previous quarter
Quarter ending March 2018	1,638	
Quarter ending June 2018	1,658	\rightarrow
Quarter ending September 2018	1,661	\rightarrow
Quarter ending December 2018	1,668	\rightarrow
Quarter ending March 2019	1,678	\rightarrow
Variance since March 2018	2.4%	1



2018

2019

ACTIVITY



Adjusted Scheduled Activity (UDA)				
2018	2019			
184	284			
572	756			
880	1,010			
1,378	1,504			
1,778	1,847			
2,114	2,211			
2,621	2,618			
3,073	3,197			
3,375	3,582			
3,740	3,925			
4,223	4,296			
4,676	4,805			
4,861	4,890			
4,862	4,890			
4,862	4,890			
	2018 184 572 880 1,378 1,778 2,114 2,621 3,073 3,375 3,740 4,223 4,676 4,861 4,862			

	Quantity	Base Number	Contract	AT	Region	England
% of FP17s for the same patient ID Re-attending within 3 months - Children	37	1,216	3.0%	9.8%	11.5%	11.8%
% of FP17s for the same patient ID Re-attending within 3 months - Adults	74	1,044	7.1%	14.8%	15.2%	15.7%
% of FP17s for the same patient ID Re-attending between 3 & 9 months - Children	724	1,216	59.5%	53.3%	60.2%	58.9%
% of FP17s for the same patient ID Re-attending between 3 & 9 months - Adults	641	1,044	61.4%	47.6%	51.8%	50.8%
% of FP17s for Band 1 Urgent Courses	43	2,230	1.9%	8.0%	8.1%	9.1%
% of FP17s Relating to Free Repair or Replacements	7	2,230	0.3%	0.7%	0.8%	0.8%
% of FP17s Relating to Continuations	3	2,230	0.1%	0.8%	0.9%	0.9%
% of Patients satisfied with the dentistry they have received	0	0	N/A	91.9%	92.7%	92.5%
% of Patients satisfied with the time they had to wait for an appointment	0	0	N/A	89.6%	87.4%	87.0%

^{*} This is based on patients treated on this contract for their most recent course of treatment.



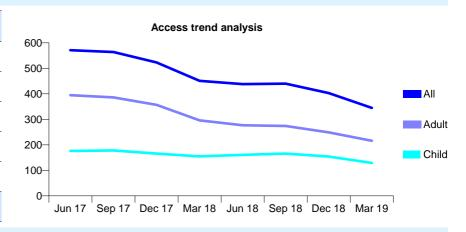
Q54 - Vital Signs At a Glance Contract Report for 258202/0001 - Year end March 2019

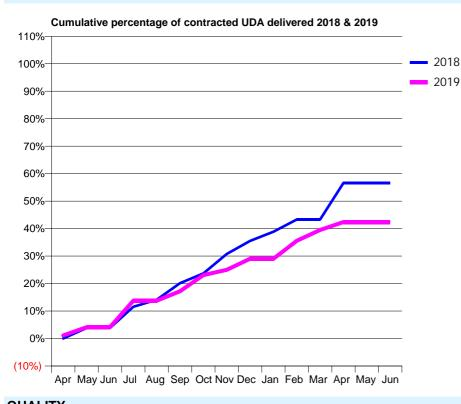
Name or company name	MR H SINGH
Contract type name	GDS Contract
Purpose of contract	General
Contract start date	01/08/2009
Contract and date	

18/19 Contracted general activity (UDA)	2,609
Carry forward general activity (UDA)	0
18/19 Contracted orthodontic activity (UOA)	0
Carry forward orthodontic activity (UOA)	0
Baseline contract value	£61,449.84

ACCESS*

Patients seen in 24 months	Total	Change since previous quarter
Quarter ending March 2018	451	
Quarter ending June 2018	438	1
Quarter ending September 2018	440	\rightarrow
Quarter ending December 2018	403	1
Quarter ending March 2019	345	1
Variance since March 2018	(23.5%)	\





	Adjusted Scheduled Activ	ity (UDA)
Month	2018	2019
April	0	30
May	100	108
June	100	108
July	301	360
August	368	360
September	526	448
October	618	603
November	803	652
December	927	757
January	1,014	757
February	1,130	928
March	1,130	1,030
April	1,478	1,106
May	1,478	1,106
June	1,478	1,106

QUALITY						
	Quantity	Base Number	Contract	AT	Region	England
% of FP17s for the same patient ID Re-attending within 3 months - Children	23	218	10.6%	9.8%	11.5%	11.8%
% of FP17s for the same patient ID Re-attending within 3 months - Adults	48	279	17.2%	14.8%	15.2%	15.7%
% of FP17s for the same patient ID Re-attending between 3 & 9 months - Children	116	218	53.2%	53.3%	60.2%	58.9%
% of FP17s for the same patient ID Re-attending between 3 & 9 months - Adults	136	279	48.7%	47.6%	51.8%	50.8%
% of FP17s for Band 1 Urgent Courses	43	415	10.4%	8.0%	8.1%	9.1%
% of FP17s Relating to Free Repair or Replacements	0	415	0.0%	0.7%	0.8%	0.8%
% of FP17s Relating to Continuations	0	415	0.0%	0.8%	0.9%	0.9%
% of Patients satisfied with the dentistry they have received	0	0	N/A	91.9%	92.7%	92.5%
% of Patients satisfied with the time they had to wait for an appointment	0	0	N/A	89.6%	87.4%	87.0%

^{*} This is based on patients treated on this contract for their most recent course of treatment.

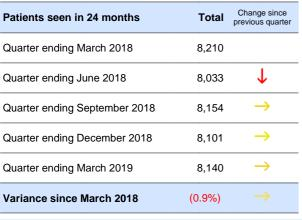


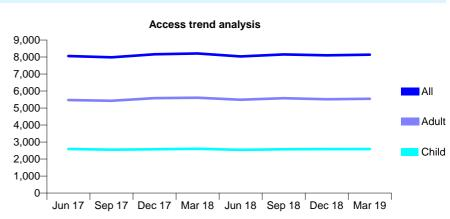
Q54 - Vital Signs At a Glance Contract Report for 258237/0001 - Year end March 2019

Name or company name	MR SH KHAN
Contract type name	GDS Contract
Purpose of contract	General
Contract start date	01/04/2006
Contract end date	

18/19 Contracted general activity (UDA)	21,314
Carry forward general activity (UDA)	495
18/19 Contracted orthodontic activity (UOA)	0
Carry forward orthodontic activity (UOA)	0
Baseline contract value	£544,151.02

ACCESS*

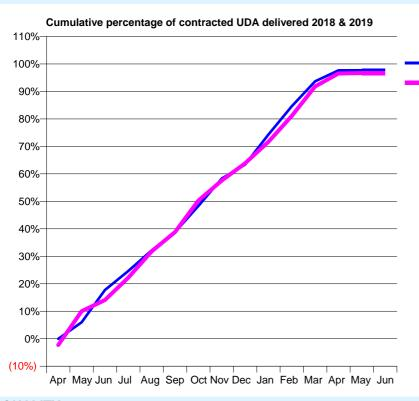




2018

2019

ACTIVITY



	Adjusted Scheduled Act	ivity (UDA)
Month	2018	2019
April	-13	-495
May	1,276	2,135
June	3,776	3,005
July	5,251	4,742
August	6,858	6,781
September	8,269	8,274
October	10,297	10,720
November	12,427	12,266
December	13,500	13,608
January	15,834	15,271
February	18,034	17,282
March	19,962	19,568
April	20,815	20,574
May	20,819	20,604
June	20,819	20,606

QUALITY

~~·						
	Quantity	Base Number	Contract	AT	Region	England
% of FP17s for the same patient ID Re-attending within 3 months - Children	168	2,939	5.7%	9.8%	11.5%	11.8%
% of FP17s for the same patient ID Re-attending within 3 months - Adults	754	5,947	12.7%	14.8%	15.2%	15.7%
% of FP17s for the same patient ID Re-attending between 3 & 9 months - Children	1,092	2,939	37.2%	53.3%	60.2%	58.9%
% of FP17s for the same patient ID Re-attending between 3 & 9 months - Adults	2,146	5,947	36.1%	47.6%	51.8%	50.8%
% of FP17s for Band 1 Urgent Courses	1,307	8,943	14.6%	8.0%	8.1%	9.1%
% of FP17s Relating to Free Repair or Replacements	42	8,943	0.5%	0.7%	0.8%	0.8%
% of FP17s Relating to Continuations	53	8,943	0.6%	0.8%	0.9%	0.9%
% of Patients satisfied with the dentistry they have received	3	3	N/A	91.9%	92.7%	92.5%
% of Patients satisfied with the time they had to wait for an appointment	3	3	N/A	89.6%	87.4%	87.0%

^{*} This is based on patients treated on this contract for their most recent course of treatment.

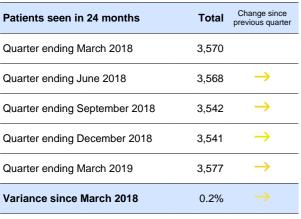


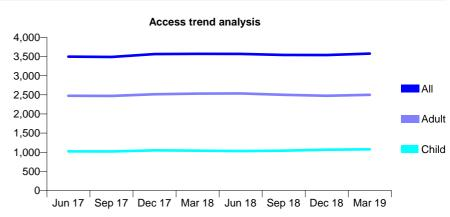
Q54 - Vital Signs At a Glance Contract Report for 258709/0001 - Year end March 2019

Name or company name	MR G DHERI
Contract type name	GDS Contract
Purpose of contract	General
Contract start date	01/04/2006
Contract end date	

18/19 Contracted general activity (UDA)	8,839
Carry forward general activity (UDA)	164
18/19 Contracted orthodontic activity (UOA)	0
Carry forward orthodontic activity (UOA)	0
Baseline contract value	£244,233.94

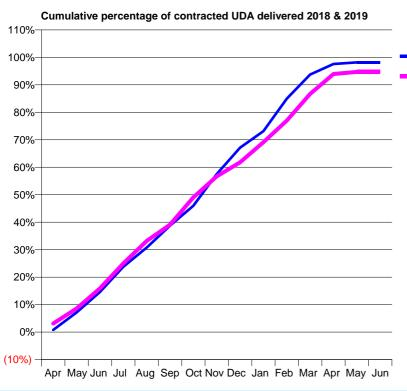
ACCESS*





2019

ACTIVITY



	Adjusted Scheduled Act	tivity (UDA)
Month	2018	2019
April	71	277
May	636	761
June	1,290	1,406
July	2,104	2,211
August	2,722	2,934
September	3,422	3,456
October	4,066	4,336
November	5,085	5,010
December	5,931	5,463
January	6,465	6,109
February	7,511	6,804
March	8,286	7,661
April	8,623	8,303
May	8,675	8,371
June	8,675	8,371

QUALITY

	Quantity	Base Number	Contract	AT	Region	England
% of FP17s for the same patient ID Re-attending within 3 months - Children		1,667	5.0%	9.8%	11.5%	11.8%
% of FP17s for the same patient ID Re-attending within 3 months - Adults	401	3,513	11.4%	14.8%	15.2%	15.7%
% of FP17s for the same patient ID Re-attending between 3 & 9 months - Children	1,118	1,667	67.1%	53.3%	60.2%	58.9%
% of FP17s for the same patient ID Re-attending between 3 & 9 months - Adults	2,162	3,513	61.5%	47.6%	51.8%	50.8%
% of FP17s for Band 1 Urgent Courses	315	5,298	5.9%	8.0%	8.1%	9.1%
% of FP17s Relating to Free Repair or Replacements	18	5,298	0.3%	0.7%	0.8%	0.8%
% of FP17s Relating to Continuations	23	5,298	0.4%	0.8%	0.9%	0.9%
% of Patients satisfied with the dentistry they have received	1	1	N/A	91.9%	92.7%	92.5%
% of Patients satisfied with the time they had to wait for an appointment	1	1	N/A	89.6%	87.4%	87.0%

^{*} This is based on patients treated on this contract for their most recent course of treatment.



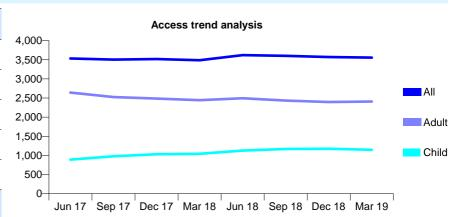
Q54 - Vital Signs At a Glance Contract Report for 264776/0001 - Year end March 2019

Name or company name	MR SB MAHALEKAM
Contract type name	GDS Contract
Purpose of contract	General
Contract start date	01/04/2006
Contract end date	

18/19 Contracted general activity (UDA)	10,247
Carry forward general activity (UDA)	1
18/19 Contracted orthodontic activity (UOA)	0
Carry forward orthodontic activity (UOA)	0
Baseline contract value	£374,998.64

ACCESS*

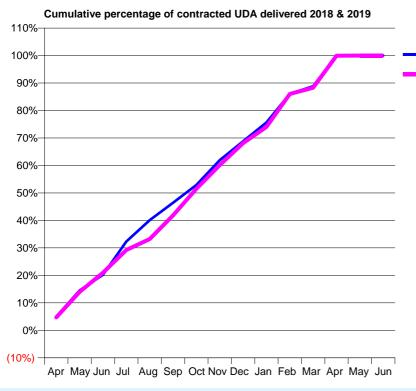




2018

2019

ACTIVITY



	Adjusted Scheduled	Activity (UDA)
Month	2018	2019
April	508	484
May	1,488	1,434
June	2,070	2,147
July	3,312	2,994
August	4,107	3,404
September	4,755	4,284
October	5,423	5,278
November	6,348	6,161
December	7,047	6,979
January	7,752	7,583
February	8,817	8,813
March	9,103	9,049
April	10,243	10,238
May	10,245	10,246
June	10,246	10,245

	Quantity	Base Number	Contract	AT	Region	England
% of FP17s for the same patient ID Re-attending within 3 months - Children	107	1,332	8.0%	9.8%	11.5%	11.8%
% of FP17s for the same patient ID Re-attending within 3 months - Adults	556	2,721	20.4%	14.8%	15.2%	15.7%
% of FP17s for the same patient ID Re-attending between 3 & 9 months - Children	361	1,332	27.1%	53.3%	60.2%	58.9%
% of FP17s for the same patient ID Re-attending between 3 & 9 months - Adults	707	2,721	26.0%	47.6%	51.8%	50.8%
% of FP17s for Band 1 Urgent Courses	843	4,006	21.0%	8.0%	8.1%	9.1%
% of FP17s Relating to Free Repair or Replacements	2	4,006	0.0%	0.7%	0.8%	0.8%
% of FP17s Relating to Continuations	4	4,006	0.1%	0.8%	0.9%	0.9%
% of Patients satisfied with the dentistry they have received	0	0	N/A	91.9%	92.7%	92.5%
% of Patients satisfied with the time they had to wait for an appointment	0	0	N/A	89.6%	87.4%	87.0%

^{*} This is based on patients treated on this contract for their most recent course of treatment.

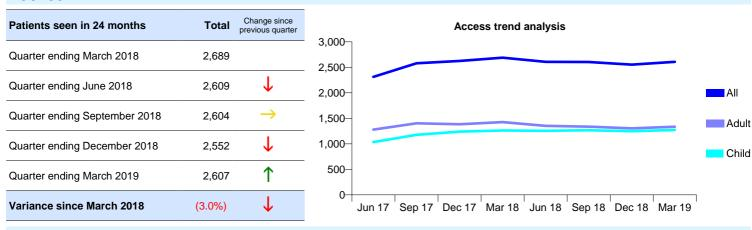


Q54 - Vital Signs At a Glance Contract Report for 266574/0001 - Year end March 2019

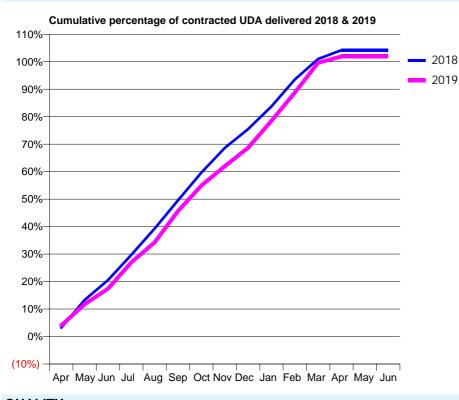
Name or company name	MS N KAUR
Contract type name	GDS Contract
Purpose of contract	General
Contract start date	01/10/2015
Contract end date	

18/19 Contracted general activity (UDA)	5,792
Carry forward general activity (UDA)	-115
18/19 Contracted orthodontic activity (UOA)	0
Carry forward orthodontic activity (UOA)	0
Baseline contract value	£149,761.48

ACCESS*



2019



	Adjusted Scheduled Activ	vity (UDA)
Month	2018	2019
April	186	232
May	772	682
June	1,188	1,005
July	1,720	1,561
August	2,276	1,987
September	2,871	2,642
October	3,455	3,183
November	3,976	3,589
December	4,372	3,977
January	4,850	4,544
February	5,416	5,141
March	5,851	5,771
April	6,035	5,903
May	6,035	5,903
June	6,035	5,903
		-

QUALITY						
	Quantity	Base Number	Contract	AT	Region	England
% of FP17s for the same patient ID Re-attending within 3 months - Children	66	1,276	5.2%	9.8%	11.5%	11.8%
% of FP17s for the same patient ID Re-attending within 3 months - Adults	108	1,206	9.0%	14.8%	15.2%	15.7%
% of FP17s for the same patient ID Re-attending between 3 & 9 months - Children	389	1,276	30.5%	53.3%	60.2%	58.9%
% of FP17s for the same patient ID Re-attending between 3 & 9 months - Adults	290	1,206	24.0%	47.6%	51.8%	50.8%
% of FP17s for Band 1 Urgent Courses	213	2,451	8.7%	8.0%	8.1%	9.1%
% of FP17s Relating to Free Repair or Replacements	0	2,451	0.0%	0.7%	0.8%	0.8%
% of FP17s Relating to Continuations	7	2,451	0.3%	0.8%	0.9%	0.9%
% of Patients satisfied with the dentistry they have received	0	0	N/A	91.9%	92.7%	92.5%
% of Patients satisfied with the time they had to wait for an appointment	0	0	N/A	89.6%	87.4%	87.0%

^{*} This is based on patients treated on this contract for their most recent course of treatment.



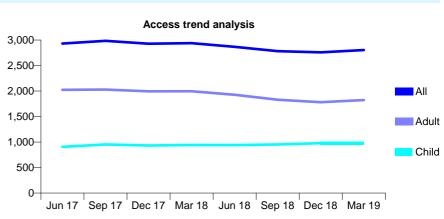
Q54 - Vital Signs At a Glance Contract Report for 273708/0006 - Year end March 2019

Name or company name	MR G MOORE
Contract type name	GDS Contract
Purpose of contract	General
Contract start date	01/04/2010
Contract end date	

18/19 Contracted general activity (UDA)	7,809
Carry forward general activity (UDA)	-119
18/19 Contracted orthodontic activity (UOA)	0
Carry forward orthodontic activity (UOA)	0
Baseline contract value	£187,613.77

ACCESS*

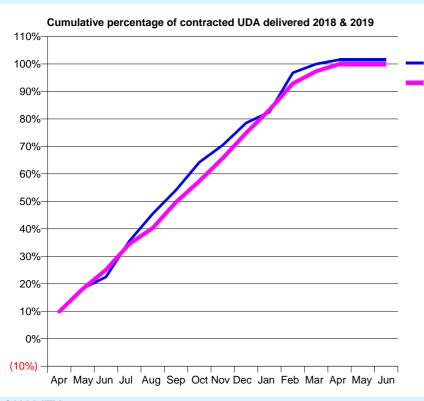




2018

2019

ACTIVITY



	Adjusted Scheduled Activit	ty (UDA)
Month	2018	2019
April	770	771
May	1,428	1,413
June	1,755	1,956
July	2,774	2,694
August	3,552	3,146
September	4,225	3,880
October	5,015	4,480
November	5,502	5,133
December	6,129	5,845
January	6,442	6,504
February	7,558	7,251
March	7,806	7,602
April	7,929	7,807
May	7,928	7,807
June	7,928	7,807

QUALITY

	Quantity	Base Number	Contract	AT	Region	England
% of FP17s for the same patient ID Re-attending within 3 months - Children	70	1,422	4.9%	9.8%	11.5%	11.8%
% of FP17s for the same patient ID Re-attending within 3 months - Adults	240	1,982	12.1%	14.8%	15.2%	15.7%
% of FP17s for the same patient ID Re-attending between 3 & 9 months - Children	873	1,422	61.4%	53.3%	60.2%	58.9%
% of FP17s for the same patient ID Re-attending between 3 & 9 months - Adults	894	1,982	45.1%	47.6%	51.8%	50.8%
% of FP17s for Band 1 Urgent Courses	282	3,439	8.2%	8.0%	8.1%	9.1%
% of FP17s Relating to Free Repair or Replacements	4	3,439	0.1%	0.7%	0.8%	0.8%
% of FP17s Relating to Continuations	1	3,439	0.0%	0.8%	0.9%	0.9%
% of Patients satisfied with the dentistry they have received	1	1	N/A	91.9%	92.7%	92.5%
% of Patients satisfied with the time they had to wait for an appointment	1	1	N/A	89.6%	87.4%	87.0%

^{*} This is based on patients treated on this contract for their most recent course of treatment.



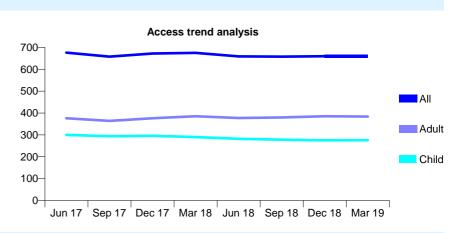
Q54 - Vital Signs At a Glance Contract Report for 273937/0001 - Year end March 2019

Name or company name	MR B GUPTA
Contract type name	GDS Contract
Purpose of contract	General
Contract start date	01/04/2015
Contract end date	

18/19 Contracted general activity (UDA)	2,400
Carry forward general activity (UDA)	8
18/19 Contracted orthodontic activity (UOA)	0
Carry forward orthodontic activity (UOA)	0
Baseline contract value	£61,614.06

ACCESS*

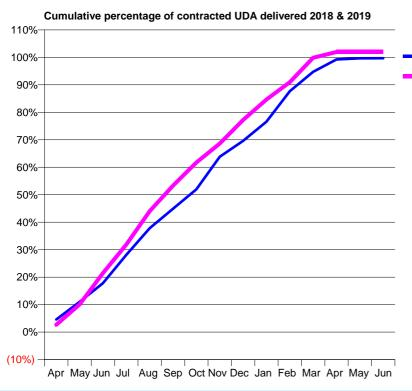
Patients seen in 24 months	Total	Change since previous quarter
Quarter ending March 2018	675	
Quarter ending June 2018	659	
Quarter ending September 2018	658	\rightarrow
Quarter ending December 2018	660	\rightarrow
Quarter ending March 2019	660	\rightarrow
Variance since March 2018	(2.2%)	1



2018

2019

ACTIVITY



Adjusted Scheduled Activity (UDA)			
2018	2019		
110	64		
265	242		
427	516		
675	765		
908	1,057		
1,077	1,279		
1,247	1,481		
1,531	1,647		
1,670	1,852		
1,838	2,031		
2,104	2,183		
2,274	2,396		
2,382	2,447		
2,391	2,447		
2,392	2,447		
	2018 110 265 427 675 908 1,077 1,247 1,531 1,670 1,838 2,104 2,274 2,382 2,391		

407.						
	Quantity	Base Number	Contract	AT	Region	England
% of FP17s for the same patient ID Re-attending within 3 months - Children	53	511	10.4%	9.8%	11.5%	11.8%
% of FP17s for the same patient ID Re-attending within 3 months - Adults	121	656	18.4%	14.8%	15.2%	15.7%
% of FP17s for the same patient ID Re-attending between 3 & 9 months - Children	341	511	66.7%	53.3%	60.2%	58.9%
% of FP17s for the same patient ID Re-attending between 3 & 9 months - Adults	396	656	60.4%	47.6%	51.8%	50.8%
% of FP17s for Band 1 Urgent Courses	63	1,149	5.5%	8.0%	8.1%	9.1%
% of FP17s Relating to Free Repair or Replacements	28	1,149	2.4%	0.7%	0.8%	0.8%
% of FP17s Relating to Continuations	14	1,149	1.2%	0.8%	0.9%	0.9%
% of Patients satisfied with the dentistry they have received	2	2	N/A	91.9%	92.7%	92.5%
% of Patients satisfied with the time they had to wait for an appointment	2	2	N/A	89.6%	87.4%	87.0%

^{*} This is based on patients treated on this contract for their most recent course of treatment.

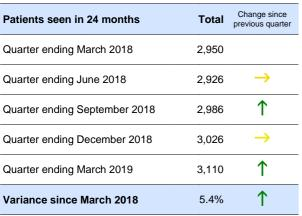


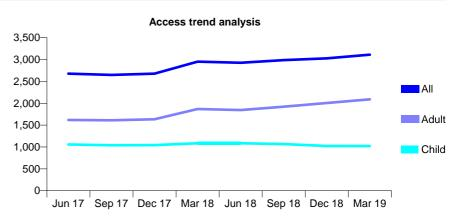
Q54 - Vital Signs At a Glance Contract Report for 274038/0002 - Year end March 2019

Name or company name	MR O PATEL
Contract type name	GDS Contract
Purpose of contract	General
Contract start date	01/04/2009
Contract end date	

18/19 Contracted general activity (UDA)	9,739
Carry forward general activity (UDA)	53
18/19 Contracted orthodontic activity (UOA)	0
Carry forward orthodontic activity (UOA)	0
Baseline contract value	£240,256.25

ACCESS*

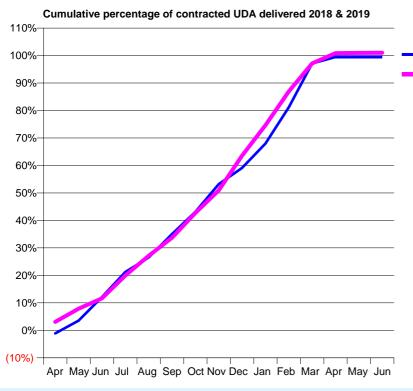




2018

2019

ACTIVITY



	Adjusted Scheduled Activ	vity (UDA)
Month	2018	2019
April	-112	299
May	346	768
June	1,178	1,133
July	2,066	1,942
August	2,582	2,643
September	3,413	3,281
October	4,198	4,160
November	5,181	4,961
December	5,757	6,190
January	6,617	7,270
February	7,906	8,467
March	9,458	9,460
April	9,685	9,823
May	9,685	9,832
June	9,685	9,838

	Quantity	Base Number	Contract	AT	Region	England
% of FP17s for the same patient ID Re-attending within 3 months - Children	220	1,451	15.2%	9.8%	11.5%	11.8%
% of FP17s for the same patient ID Re-attending within 3 months - Adults	619	2,697	23.0%	14.8%	15.2%	15.7%
% of FP17s for the same patient ID Re-attending between 3 & 9 months - Children	653	1,451	45.0%	53.3%	60.2%	58.9%
% of FP17s for the same patient ID Re-attending between 3 & 9 months - Adults	918	2,697	34.0%	47.6%	51.8%	50.8%
% of FP17s for Band 1 Urgent Courses	673	3,764	17.9%	8.0%	8.1%	9.1%
% of FP17s Relating to Free Repair or Replacements	5	3,764	0.1%	0.7%	0.8%	0.8%
% of FP17s Relating to Continuations	1	3,764	0.0%	0.8%	0.9%	0.9%
% of Patients satisfied with the dentistry they have received	1	2	N/A	91.9%	92.7%	92.5%
% of Patients satisfied with the time they had to wait for an appointment	0	2	N/A	89.6%	87.4%	87.0%

^{*} This is based on patients treated on this contract for their most recent course of treatment.

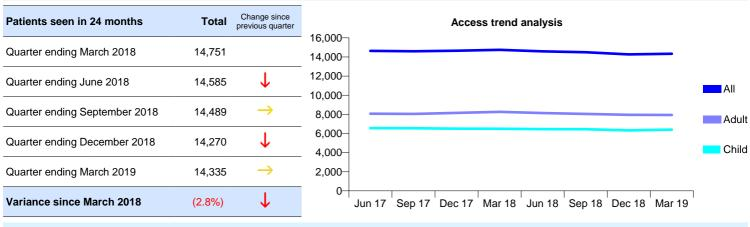


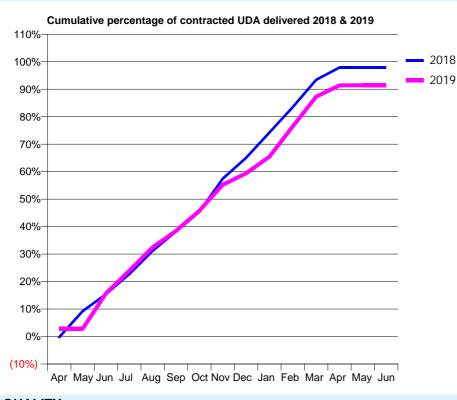
Q54 - Vital Signs At a Glance Contract Report for 275441/0001 - Year end March 2019

Name or company name	MS P ALIPOUR
Contract type name	GDS Contract
Purpose of contract	General
Contract start date	01/04/2009
Contract and date	

18/19 Contracted general activity (UDA)	44,400
Carry forward general activity (UDA)	934
18/19 Contracted orthodontic activity (UOA)	0
Carry forward orthodontic activity (UOA)	0
Baseline contract value	£1,121,173.14

ACCESS*





	Adjusted Scheduled Act	ivity (UDA)
Month	2018	2019
April	-102	1,254
May	4,100	1,254
June	6,852	6,962
July	10,086	10,650
August	13,863	14,427
September	16,976	17,062
October	20,149	20,340
November	25,508	24,529
December	28,874	26,371
January	32,969	29,063
February	37,085	33,955
March	41,478	38,750
April	43,465	40,581
May	43,465	40,589
June	43,466	40,592

QUALITY						
	Quantity	Base Number	Contract	AT	Region	England
% of FP17s for the same patient ID Re-attending within 3 months - Children	215	10,550	2.0%	9.8%	11.5%	11.8%
% of FP17s for the same patient ID Re-attending within 3 months - Adults	363	8,250	4.4%	14.8%	15.2%	15.7%
% of FP17s for the same patient ID Re-attending between 3 & 9 months - Children	7,146	10,550	67.7%	53.3%	60.2%	58.9%
% of FP17s for the same patient ID Re-attending between 3 & 9 months - Adults	3,991	8,250	48.4%	47.6%	51.8%	50.8%
% of FP17s for Band 1 Urgent Courses	567	18,665	3.0%	8.0%	8.1%	9.1%
% of FP17s Relating to Free Repair or Replacements	15	18,665	0.1%	0.7%	0.8%	0.8%
% of FP17s Relating to Continuations	27	18,665	0.1%	0.8%	0.9%	0.9%
% of Patients satisfied with the dentistry they have received	5	7	N/A	91.9%	92.7%	92.5%
% of Patients satisfied with the time they had to wait for an appointment	6	7	N/A	89.6%	87.4%	87.0%

^{*} This is based on patients treated on this contract for their most recent course of treatment.

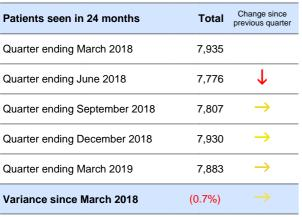


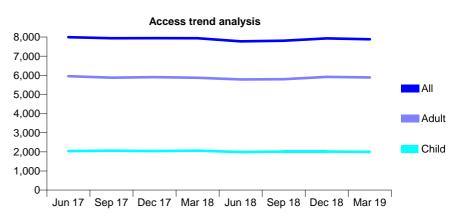
Q54 - Vital Signs At a Glance Contract Report for 300012/0003 - Year end March 2019

Name or company name	MR EE THOMPSON
Contract type name	GDS Contract
Purpose of contract	General and Orthodontic
Contract start date	20/09/2010
Contract end date	

18/19 Contracted general activity (UDA)	24,718
Carry forward general activity (UDA)	0
18/19 Contracted orthodontic activity (UOA)	2,436
Carry forward orthodontic activity (UOA)	-20
Baseline contract value	£818,429.21

ACCESS*

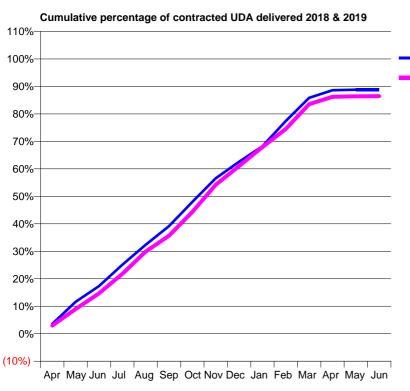




2018

2019

ACTIVITY



	Adjusted Scheduled Activ	ity (UDA)
Month	2018	2019
April	884	728
May	2,869	2,221
June	4,279	3,624
July	6,207	5,384
August	7,997	7,395
September	9,679	8,813
October	11,861	10,961
November	13,987	13,395
December	15,467	15,079
January	16,863	16,794
February	19,140	18,415
March	21,217	20,650
April	21,904	21,309
May	21,949	21,349
June	21,949	21,366

QUALITY

COALIT						
	Quantity	Base Number	Contract	AT	Region	England
% of FP17s for the same patient ID Re-attending within 3 months - Children	193	2,560	7.5%	9.8%	11.5%	11.8%
% of FP17s for the same patient ID Re-attending within 3 months - Adults	971	6,606	14.7%	14.8%	15.2%	15.7%
% of FP17s for the same patient ID Re-attending between 3 & 9 months - Children	1,103	2,560	43.1%	53.3%	60.2%	58.9%
% of FP17s for the same patient ID Re-attending between 3 & 9 months - Adults	2,371	6,606	35.9%	47.6%	51.8%	50.8%
% of FP17s for Band 1 Urgent Courses	842	8,847	9.5%	8.0%	8.1%	9.1%
% of FP17s Relating to Free Repair or Replacements	66	8,847	0.7%	0.7%	0.8%	0.8%
% of FP17s Relating to Continuations	95	8,847	1.1%	0.8%	0.9%	0.9%
% of Patients satisfied with the dentistry they have received	3	3	N/A	91.9%	92.7%	92.5%
% of Patients satisfied with the time they had to wait for an appointment	3	3	N/A	89.6%	87.4%	87.0%

^{*} This is based on patients treated on this contract for their most recent course of treatment.

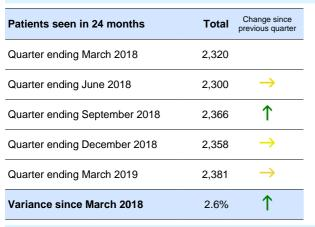


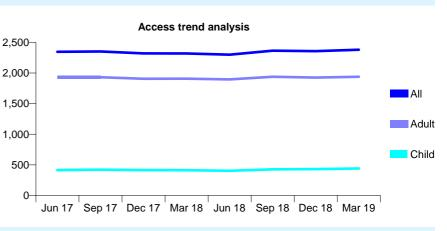
Q54 - Vital Signs At a Glance Contract Report for 301574/0003 - Year end March 2019

Name or company name	The Greens Dental Surgery
Contract type name	GDS Contract
Purpose of contract	General
Contract start date	01/04/2013
Contract end date	

18/19 Contracted general activity (UDA)	7,304
Carry forward general activity (UDA)	-66
18/19 Contracted orthodontic activity (UOA)	0
Carry forward orthodontic activity (UOA)	0
Baseline contract value	£182,513.03

ACCESS*

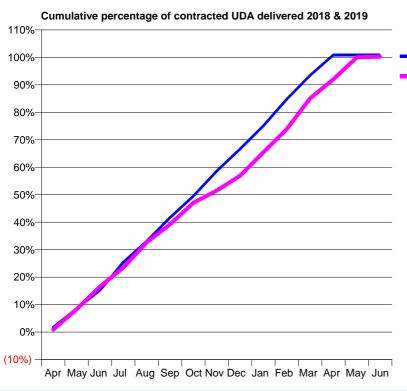




2018

2019

ACTIVITY



	Adjusted Scheduled Activi	ity (UDA)
Month	2018	2019
April	133	66
May	622	610
June	1,114	1,210
July	1,859	1,715
August	2,417	2,386
September	3,043	2,866
October	3,617	3,436
November	4,282	3,764
December	4,868	4,156
January	5,485	4,781
February	6,194	5,398
March	6,826	6,214
April	7,371	6,722
May	7,371	7,304
June	7,371	7,320

QO/LETT 1						
	Quantity	Base Number	Contract	AT	Region	England
% of FP17s for the same patient ID Re-attending within 3 months - Children	47	654	7.2%	9.8%	11.5%	11.8%
% of FP17s for the same patient ID Re-attending within 3 months - Adults	352	2,524	13.9%	14.8%	15.2%	15.7%
% of FP17s for the same patient ID Re-attending between 3 & 9 months - Children	404	654	61.8%	53.3%	60.2%	58.9%
% of FP17s for the same patient ID Re-attending between 3 & 9 months - Adults	1,481	2,524	58.7%	47.6%	51.8%	50.8%
% of FP17s for Band 1 Urgent Courses	133	3,403	3.9%	8.0%	8.1%	9.1%
% of FP17s Relating to Free Repair or Replacements	86	3,403	2.5%	0.7%	0.8%	0.8%
% of FP17s Relating to Continuations	60	3,403	1.8%	0.8%	0.9%	0.9%
% of Patients satisfied with the dentistry they have received	2	2	N/A	91.9%	92.7%	92.5%
% of Patients satisfied with the time they had to wait for an appointment	2	2	N/A	89.6%	87.4%	87.0%

^{*} This is based on patients treated on this contract for their most recent course of treatment.

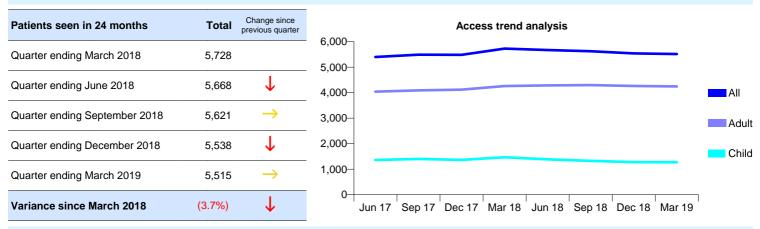


Q54 - Vital Signs At a Glance Contract Report for 303089/0001 - Year end March 2019

Name or company name	Priory Dental Practice (Leamore) Ltd.
Contract type name	GDS Contract
Purpose of contract	General and Orthodontic
Contract start date	01/04/2006
Contract end date	

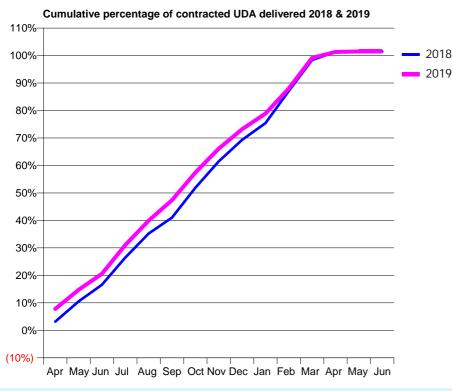
18/19 Contracted general activity (UDA)	14,412
Carry forward general activity (UDA)	-211
18/19 Contracted orthodontic activity (UOA)	273
Carry forward orthodontic activity (UOA)	0
Baseline contract value	£367,671.55

ACCESS*



2019

ACTIVITY



	Adjusted Scheduled Act	ivity (UDA)
Month	2018	2019
April	457	1,126
May	1,520	2,126
June	2,391	2,965
July	3,817	4,479
August	5,076	5,754
September	5,914	6,826
October	7,476	8,275
November	8,863	9,529
December	9,988	10,548
January	10,864	11,369
February	12,555	12,689
March	14,181	14,290
April	14,600	14,601
May	14,616	14,624
June	14,623	14,625

	Quantity	Base Number	Contract	AT	Region	England
% of FP17s for the same patient ID Re-attending within 3 months - Children	78	1,539	5.1%	9.8%	11.5%	11.8%
% of FP17s for the same patient ID Re-attending within 3 months - Adults	556	4,656	11.9%	14.8%	15.2%	15.7%
% of FP17s for the same patient ID Re-attending between 3 & 9 months - Children	702	1,539	45.6%	53.3%	60.2%	58.9%
% of FP17s for the same patient ID Re-attending between 3 & 9 months - Adults	1,978	4,656	42.5%	47.6%	51.8%	50.8%
% of FP17s for Band 1 Urgent Courses	355	6,133	5.8%	8.0%	8.1%	9.1%
% of FP17s Relating to Free Repair or Replacements	34	6,133	0.6%	0.7%	0.8%	0.8%
% of FP17s Relating to Continuations	63	6,133	1.0%	0.8%	0.9%	0.9%
% of Patients satisfied with the dentistry they have received	1	2	N/A	91.9%	92.7%	92.5%
% of Patients satisfied with the time they had to wait for an appointment	1	2	N/A	89.6%	87.4%	87.0%

^{*} This is based on patients treated on this contract for their most recent course of treatment.

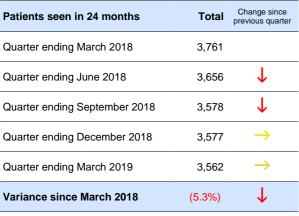


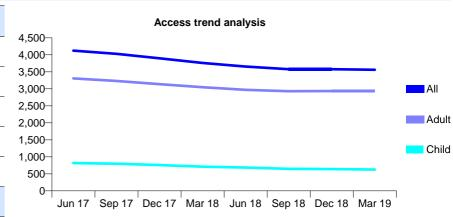
Q54 - Vital Signs At a Glance Contract Report for 324329/0001 - Year end March 2019

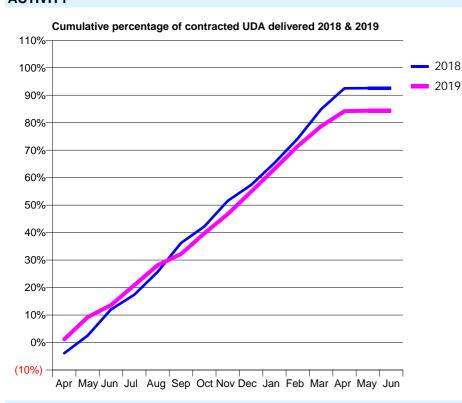
Name or company name	Dovedale Dental Practice
Contract type name	GDS Contract
Purpose of contract	General
Contract start date	01/04/2006
Contract end date	

18/19 Contracted general activity (UDA)	14,603
Carry forward general activity (UDA)	0
18/19 Contracted orthodontic activity (UOA)	0
Carry forward orthodontic activity (UOA)	0
Baseline contract value	£313,114.56

ACCESS*







	Adjusted Scheduled Acti	vity (UDA)
Month	2018	2019
April	-569	173
May	366	1,345
June	1,755	1,989
July	2,541	3,045
August	3,758	4,108
September	5,289	4,702
October	6,168	5,802
November	7,530	6,824
December	8,372	8,009
January	9,542	9,223
February	10,842	10,443
March	12,399	11,495
April	13,508	12,299
May	13,518	12,320
June	13,518	12,320

QUALITY						
	Quantity	Base Number	Contract	AT	Region	England
% of FP17s for the same patient ID Re-attending within 3 months - Children	25	943	2.7%	9.8%	11.5%	11.8%
% of FP17s for the same patient ID Re-attending within 3 months - Adults	387	4,597	8.4%	14.8%	15.2%	15.7%
% of FP17s for the same patient ID Re-attending between 3 & 9 months - Children	681	943	72.2%	53.3%	60.2%	58.9%
% of FP17s for the same patient ID Re-attending between 3 & 9 months - Adults	3,210	4,597	69.8%	47.6%	51.8%	50.8%
% of FP17s for Band 1 Urgent Courses	103	5,502	1.9%	8.0%	8.1%	9.1%
% of FP17s Relating to Free Repair or Replacements	4	5,502	0.1%	0.7%	0.8%	0.8%
% of FP17s Relating to Continuations	0	5,502	0.0%	0.8%	0.9%	0.9%
% of Patients satisfied with the dentistry they have received	2	2	N/A	91.9%	92.7%	92.5%
% of Patients satisfied with the time they had to wait for an appointment	1	2	N/A	89.6%	87.4%	87.0%

^{*} This is based on patients treated on this contract for their most recent course of treatment.



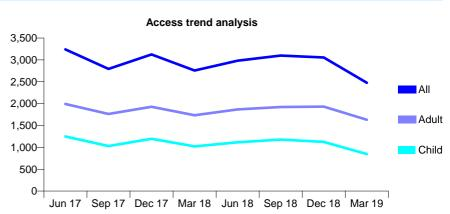
Q54 - Vital Signs At a Glance Contract Report for 325708/0002 - Year end March 2019

Name or company name	Balbir S Bhandal, Amrik S Bhandal & Baljit
Contract type name	GDS Contract
Purpose of contract	General and Orthodontic
Contract start date	01/04/2006
Contract end date	

18/19 Contracted general activity (UDA)	8,791
Carry forward general activity (UDA)	-111
18/19 Contracted orthodontic activity (UOA)	3,636
Carry forward orthodontic activity (UOA)	52
Baseline contract value	£456,541.25

ACCESS*

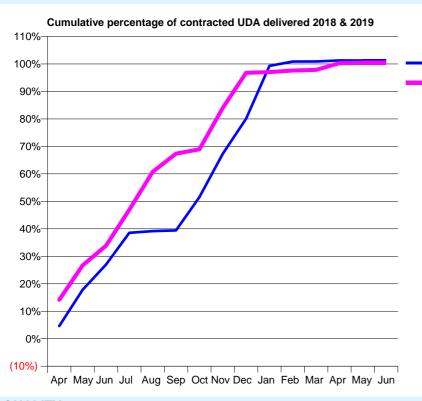




2018

2019

ACTIVITY



	Adjusted Scheduled Activity (UDA)				
Month	2018	2019			
April	407	1,245			
May	1,567	2,348			
June	2,368	2,976			
July	3,389	4,127			
August	3,442	5,338			
September	3,465	5,921			
October	4,529	6,057			
November	5,914	7,381			
December	7,036	8,507			
January	8,728	8,529			
February	8,867	8,579			
March	8,869	8,600			
April	8,904	8,815			
May	8,902	8,821			
June	8,902	8,820			

	Quantity	Base Number	Contract	AT	Region	England
% of FP17s for the same patient ID Re-attending within 3 months - Children	102	1,461	7.0%	9.8%	11.5%	11.8%
% of FP17s for the same patient ID Re-attending within 3 months - Adults	139	1,581	8.8%	14.8%	15.2%	15.7%
% of FP17s for the same patient ID Re-attending between 3 & 9 months - Children	356	1,461	24.4%	53.3%	60.2%	58.9%
% of FP17s for the same patient ID Re-attending between 3 & 9 months - Adults	303	1,581	19.2%	47.6%	51.8%	50.8%
% of FP17s for Band 1 Urgent Courses	170	2,575	6.6%	8.0%	8.1%	9.1%
% of FP17s Relating to Free Repair or Replacements	4	2,575	0.2%	0.7%	0.8%	0.8%
% of FP17s Relating to Continuations	1	2,575	0.0%	0.8%	0.9%	0.9%
% of Patients satisfied with the dentistry they have received	0	0	N/A	91.9%	92.7%	92.5%
% of Patients satisfied with the time they had to wait for an appointment	0	0	N/A	89.6%	87.4%	87.0%

^{*} This is based on patients treated on this contract for their most recent course of treatment.



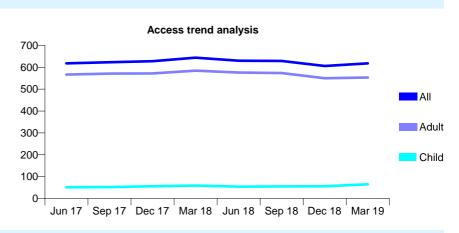
Q54 - Vital Signs At a Glance Contract Report for 325708/0003 - Year end March 2019

Name or company name	Balbir S Bhandal, Amrik S Bhandal & Baljit
Contract type name	GDS Contract
Purpose of contract	General
Contract start date	01/04/2006
Contract end date	

18/19 Contracted general activity (UDA)	1,823
Carry forward general activity (UDA)	35
18/19 Contracted orthodontic activity (UOA)	0
Carry forward orthodontic activity (UOA)	0
Baseline contract value	£42,645.31

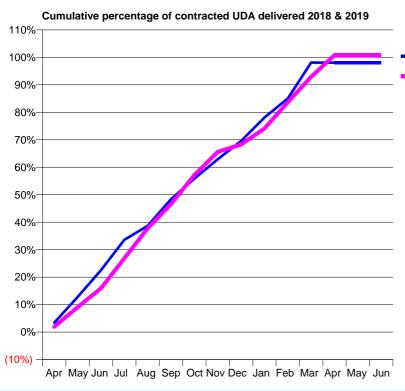
ACCESS*

Patients seen in 24 months	Total	Change since previous quarter
Quarter ending March 2018	644	
Quarter ending June 2018	630	1
Quarter ending September 2018	629	\rightarrow
Quarter ending December 2018	606	1
Quarter ending March 2019	618	\rightarrow
Variance since March 2018	(4.0%)	↓



2019

ACTIVITY



	Adjusted Scheduled Activi	ity (UDA)
Month	2018	2019
April	63	35
May	233	166
June	411	290
July	612	490
August	705	689
September	882	849
October	1,018	1,042
November	1,147	1,196
December	1,268	1,245
January	1,423	1,351
February	1,550	1,525
March	1,788	1,694
April	1,787	1,838
May	1,787	1,838
June	1,787	1,838

QUALITY

	Quantity	Base Number	Contract	AT	Region	England
% of FP17s for the same patient ID Re-attending within 3 months - Children	1	62	1.6%	9.8%	11.5%	11.8%
% of FP17s for the same patient ID Re-attending within 3 months - Adults	53	586	9.0%	14.8%	15.2%	15.7%
% of FP17s for the same patient ID Re-attending between 3 & 9 months - Children	19	62	30.6%	53.3%	60.2%	58.9%
% of FP17s for the same patient ID Re-attending between 3 & 9 months - Adults	287	586	49.0%	47.6%	51.8%	50.8%
% of FP17s for Band 1 Urgent Courses	70	692	10.1%	8.0%	8.1%	9.1%
% of FP17s Relating to Free Repair or Replacements	5	692	0.7%	0.7%	0.8%	0.8%
% of FP17s Relating to Continuations	3	692	0.4%	0.8%	0.9%	0.9%
% of Patients satisfied with the dentistry they have received	1	1	N/A	91.9%	92.7%	92.5%
% of Patients satisfied with the time they had to wait for an appointment	1	1	N/A	89.6%	87.4%	87.0%

^{*} This is based on patients treated on this contract for their most recent course of treatment.



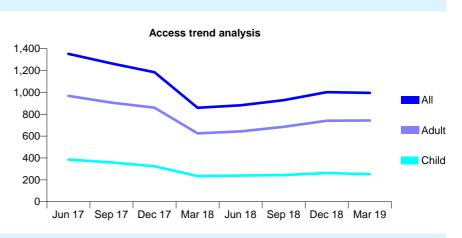
Q54 - Vital Signs At a Glance Contract Report for 325708/0004 - Year end March 2019

Name or company name	Balbir S Bhandal, Amrik S Bhandal & Baljit
Contract type name	GDS Contract
Purpose of contract	General
Contract start date	01/04/2006
Contract end date	

18/19 Contracted general activity (UDA)	4,086
Carry forward general activity (UDA)	-10
18/19 Contracted orthodontic activity (UOA)	0
Carry forward orthodontic activity (UOA)	0
Baseline contract value	£101,921.11

ACCESS*

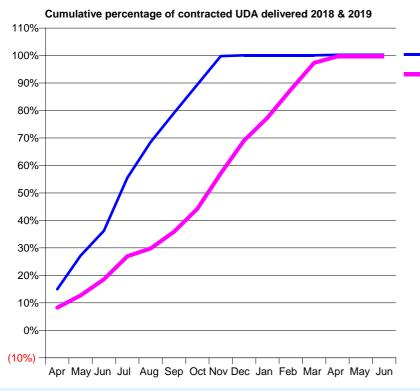
Patients seen in 24 months	Total	Change since previous quarter
Quarter ending March 2018	859	
Quarter ending June 2018	882	1
Quarter ending September 2018	929	1
Quarter ending December 2018	1,002	1
Quarter ending March 2019	995	\rightarrow
Variance since March 2018	15.8%	1



2018

2019

ACTIVITY



Adjusted Scheduled Activity (UDA)				
Month	2018	2019		
April	611	338		
May	1,111	519		
June	1,481	759		
July	2,267	1,101		
August	2,801	1,218		
September	3,231	1,466		
October	3,655	1,808		
November	4,078	2,333		
December	4,090	2,823		
January	4,090	3,162		
February	4,090	3,579		
March	4,090	3,978		
April	4,097	4,073		
May	4,097	4,073		
June	4,097	4,073		

	Quantity	Base Number	Contract	AT	Region	England
% of FP17s for the same patient ID Re-attending within 3 months - Children	17	340	5.0%	9.8%	11.5%	11.8%
% of FP17s for the same patient ID Re-attending within 3 months - Adults	80	892	9.0%	14.8%	15.2%	15.7%
% of FP17s for the same patient ID Re-attending between 3 & 9 months - Children	143	340	42.1%	53.3%	60.2%	58.9%
% of FP17s for the same patient ID Re-attending between 3 & 9 months - Adults	252	892	28.3%	47.6%	51.8%	50.8%
% of FP17s for Band 1 Urgent Courses	53	1,244	4.3%	8.0%	8.1%	9.1%
% of FP17s Relating to Free Repair or Replacements	5	1,244	0.4%	0.7%	0.8%	0.8%
% of FP17s Relating to Continuations	1	1,244	0.1%	0.8%	0.9%	0.9%
% of Patients satisfied with the dentistry they have received	0	0	N/A	91.9%	92.7%	92.5%
% of Patients satisfied with the time they had to wait for an appointment	0	0	N/A	89.6%	87.4%	87.0%

^{*} This is based on patients treated on this contract for their most recent course of treatment.

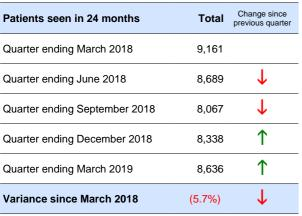


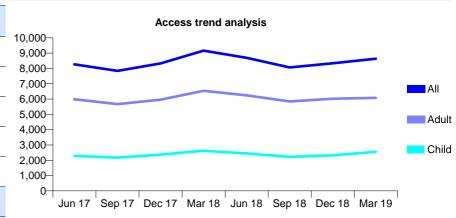
Q54 - Vital Signs At a Glance Contract Report for 325708/0005 - Year end March 2019

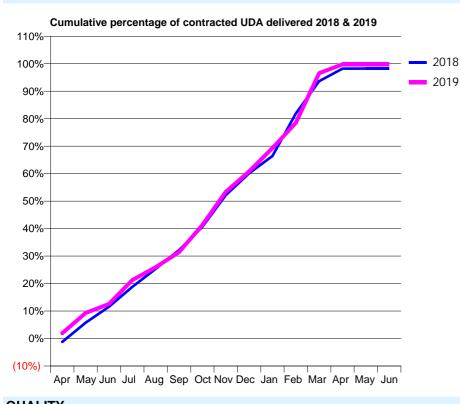
Name or company name	Balbir S Bhandal, Amrik S Bhandal & Baljit
Contract type name	GDS Contract
Purpose of contract	General
Contract start date	01/04/2006
Contract end date	

18/19 Contracted general activity (UDA)	25,351
Carry forward general activity (UDA)	446
18/19 Contracted orthodontic activity (UOA)	0
Carry forward orthodontic activity (UOA)	0
Baseline contract value	£634,392.04

ACCESS*







Adjusted Scheduled Activity (UDA				
Month	2018	2019		
April	-316	495		
May	1,459	2,357		
June	2,929	3,183		
July	4,765	5,390		
August	6,424	6,582		
September	8,153	7,964		
October	10,301	10,473		
November	13,232	13,533		
December	15,235	15,413		
January	16,833	17,568		
February	20,763	19,891		
March	23,740	24,474		
April	24,902	25,296		
Мау	24,905	25,302		
June	24,905	25,302		

QUALITY						
	Quantity	Base Number	Contract	AT	Region	England
% of FP17s for the same patient ID Re-attending within 3 months - Children	201	2,938	6.8%	9.8%	11.5%	11.8%
% of FP17s for the same patient ID Re-attending within 3 months - Adults	660	6,415	10.3%	14.8%	15.2%	15.7%
% of FP17s for the same patient ID Re-attending between 3 & 9 months - Children	920	2,938	31.3%	53.3%	60.2%	58.9%
% of FP17s for the same patient ID Re-attending between 3 & 9 months - Adults	2,113	6,415	32.9%	47.6%	51.8%	50.8%
% of FP17s for Band 1 Urgent Courses	804	9,196	8.7%	8.0%	8.1%	9.1%
% of FP17s Relating to Free Repair or Replacements	68	9,196	0.7%	0.7%	0.8%	0.8%
% of FP17s Relating to Continuations	75	9,196	0.8%	0.8%	0.9%	0.9%
% of Patients satisfied with the dentistry they have received	2	3	N/A	91.9%	92.7%	92.5%
% of Patients satisfied with the time they had to wait for an appointment	3	3	N/A	89.6%	87.4%	87.0%

^{*} This is based on patients treated on this contract for their most recent course of treatment.

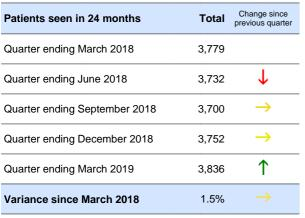


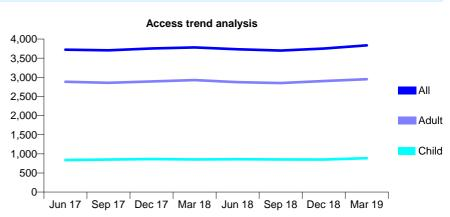
Q54 - Vital Signs At a Glance Contract Report for 325708/0007 - Year end March 2019

Name or company name	Balbir S Bhandal, Amrik S Bhandal & Baljit
Contract type name	GDS Contract
Purpose of contract	General
Contract start date	01/04/2006
Contract end date	

18/19 Contracted general activity (UDA)	14,484
Carry forward general activity (UDA)	504
18/19 Contracted orthodontic activity (UOA)	0
Carry forward orthodontic activity (UOA)	0
Baseline contract value	£427,790.95

ACCESS*

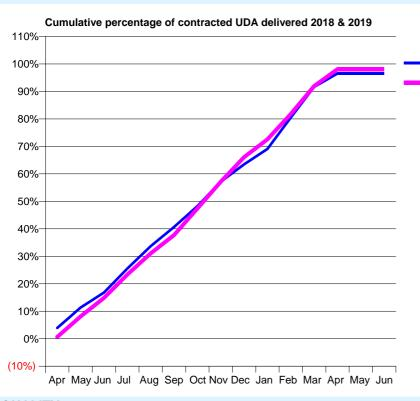




2018

2019

ACTIVITY



	Adjusted Scheduled Acti	vity (UDA)
Month	2018	2019
April	569	96
May	1,642	1,176
June	2,432	2,149
July	3,699	3,379
August	4,876	4,500
September	5,884	5,460
October	6,987	6,860
November	8,274	8,277
December	9,191	9,567
January	10,002	10,507
February	11,661	11,846
March	13,270	13,314
April	13,979	14,209
May	13,979	14,209
June	13,979	14,210

QUALITY

	Quantity	Base Number	Contract	AT	Region	England
% of FP17s for the same patient ID Re-attending within 3 months - Children	35	1,092	3.2%	9.8%	11.5%	11.8%
% of FP17s for the same patient ID Re-attending within 3 months - Adults	576	3,931	14.7%	14.8%	15.2%	15.7%
% of FP17s for the same patient ID Re-attending between 3 & 9 months - Children	602	1,092	55.1%	53.3%	60.2%	58.9%
% of FP17s for the same patient ID Re-attending between 3 & 9 months - Adults	2,089	3,931	53.1%	47.6%	51.8%	50.8%
% of FP17s for Band 1 Urgent Courses	176	5,051	3.5%	8.0%	8.1%	9.1%
% of FP17s Relating to Free Repair or Replacements	14	5,051	0.3%	0.7%	0.8%	0.8%
% of FP17s Relating to Continuations	56	5,051	1.1%	0.8%	0.9%	0.9%
% of Patients satisfied with the dentistry they have received	1	1	N/A	91.9%	92.7%	92.5%
% of Patients satisfied with the time they had to wait for an appointment	1	1	N/A	89.6%	87.4%	87.0%

^{*} This is based on patients treated on this contract for their most recent course of treatment.

Figures in italics indicate the base number of FP17s or Patient Questionnaire responses are less than 100. N/A is shown where the base number of responses is less than 10 during the period. % is calculated as Quantity/Base number*100



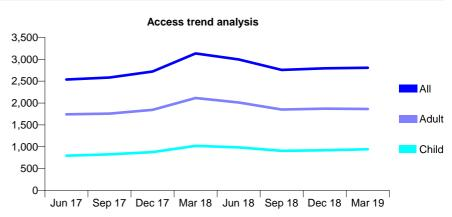
Q54 - Vital Signs At a Glance Contract Report for 325708/0008 - Year end March 2019

Name or company name	Balbir S Bhandal, Amrik S Bhandal & Baljit
Contract type name	GDS Contract
Purpose of contract	General
Contract start date	01/04/2006
Contract end date	

18/19 Contracted general activity (UDA)	7,249
Carry forward general activity (UDA)	-62
18/19 Contracted orthodontic activity (UOA)	0
Carry forward orthodontic activity (UOA)	0
Baseline contract value	£186,009.00

ACCESS*

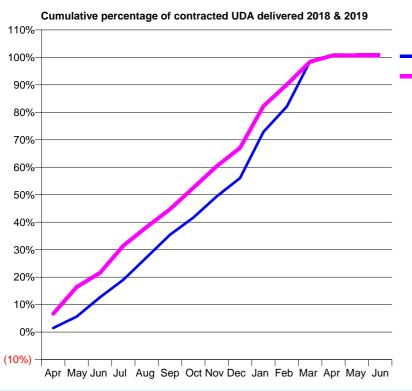
Patients seen in 24 months	Total	Change since previous quarter
Quarter ending March 2018	3,133	
Quarter ending June 2018	2,998	→
Quarter ending September 2018	2,756	
Quarter ending December 2018	2,793	\rightarrow
Quarter ending March 2019	2,807	\rightarrow
Variance since March 2018	(10.4%)	\



2018

2019

ACTIVITY



Adjusted Scheduled Activi	ty (UDA)
2018	2019
109	485
410	1,189
918	1,561
1,381	2,279
1,974	2,773
2,569	3,241
3,022	3,808
3,583	4,377
4,064	4,862
5,279	5,961
5,949	6,529
7,150	7,132
7,320	7,303
7,313	7,301
7,312	7,301
	2018 109 410 918 1,381 1,974 2,569 3,022 3,583 4,064 5,279 5,949 7,150 7,320 7,313

46.1						
	Quantity	Base Number	Contract	AT	Region	England
% of FP17s for the same patient ID Re-attending within 3 months - Children	23	978	2.4%	9.8%	11.5%	11.8%
% of FP17s for the same patient ID Re-attending within 3 months - Adults	79	1,812	4.4%	14.8%	15.2%	15.7%
% of FP17s for the same patient ID Re-attending between 3 & 9 months - Children	340	978	34.8%	53.3%	60.2%	58.9%
% of FP17s for the same patient ID Re-attending between 3 & 9 months - Adults	642	1,812	35.4%	47.6%	51.8%	50.8%
% of FP17s for Band 1 Urgent Courses	103	2,791	3.7%	8.0%	8.1%	9.1%
% of FP17s Relating to Free Repair or Replacements	21	2,791	0.8%	0.7%	0.8%	0.8%
% of FP17s Relating to Continuations	4	2,791	0.1%	0.8%	0.9%	0.9%
% of Patients satisfied with the dentistry they have received	1	1	N/A	91.9%	92.7%	92.5%
% of Patients satisfied with the time they had to wait for an appointment	1	1	N/A	89.6%	87.4%	87.0%

^{*} This is based on patients treated on this contract for their most recent course of treatment.

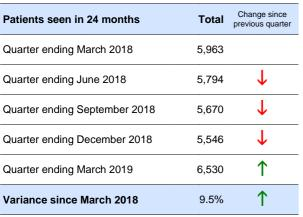


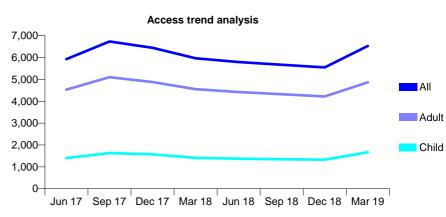
Q54 - Vital Signs At a Glance Contract Report for 325708/0009 - Year end March 2019

Name or company name	Balbir S Bhandal, Amrik S Bhandal & Baljit
Contract type name	GDS Contract
Purpose of contract	General
Contract start date	01/04/2006
Contract end date	

18/19 Contracted general activity (UDA)	19,521
Carry forward general activity (UDA)	-289
18/19 Contracted orthodontic activity (UOA)	0
Carry forward orthodontic activity (UOA)	0
Baseline contract value	£492,900.46

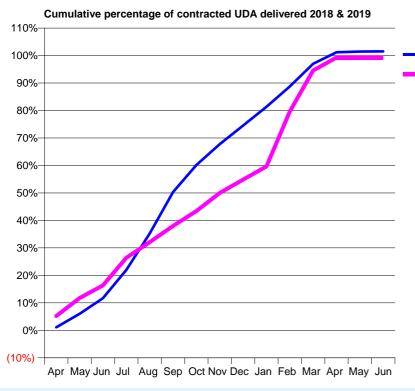
ACCESS*





2019

ACTIVITY



	Adjusted Scheduled Activ	ity (UDA)
Month	2018	2019
April	213	1,017
May	1,179	2,296
June	2,279	3,194
July	4,288	5,154
August	6,877	6,262
September	9,818	7,413
October	11,743	8,474
November	13,228	9,760
December	14,543	10,703
January	15,876	11,640
February	17,326	15,547
March	18,931	18,460
April	19,751	19,379
May	19,806	19,376
June	19,811	19,376

	Quantity	Base Number	Contract	AT	Region	England
% of FP17s for the same patient ID Re-attending within 3 months - Children	102	1,859	5.5%	9.8%	11.5%	11.8%
% of FP17s for the same patient ID Re-attending within 3 months - Adults	649	5,544	11.7%	14.8%	15.2%	15.7%
% of FP17s for the same patient ID Re-attending between 3 & 9 months - Children	735	1,859	39.5%	53.3%	60.2%	58.9%
% of FP17s for the same patient ID Re-attending between 3 & 9 months - Adults	2,352	5,544	42.4%	47.6%	51.8%	50.8%
% of FP17s for Band 1 Urgent Courses	583	7,372	7.9%	8.0%	8.1%	9.1%
% of FP17s Relating to Free Repair or Replacements	59	7,372	0.8%	0.7%	0.8%	0.8%
% of FP17s Relating to Continuations	30	7,372	0.4%	0.8%	0.9%	0.9%
% of Patients satisfied with the dentistry they have received	2	2	N/A	91.9%	92.7%	92.5%
% of Patients satisfied with the time they had to wait for an appointment	2	2	N/A	89.6%	87.4%	87.0%

^{*} This is based on patients treated on this contract for their most recent course of treatment.

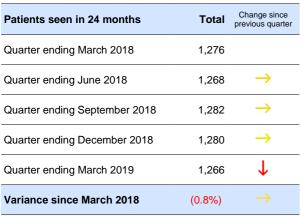


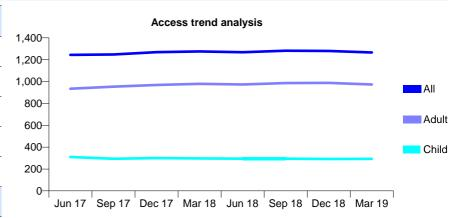
Q54 - Vital Signs At a Glance Contract Report for 325708/0012 - Year end March 2019

Name or company name	Balbir S Bhandal, Amrik S Bhandal & Baljit
Contract type name	GDS Contract
Purpose of contract	General
Contract start date	01/04/2006
Contract end date	

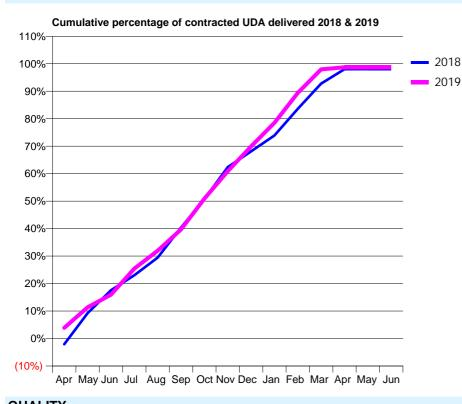
18/19 Contracted general activity (UDA)	3,593
Carry forward general activity (UDA)	70
18/19 Contracted orthodontic activity (UOA)	0
Carry forward orthodontic activity (UOA)	0
Baseline contract value	£103,524.03

ACCESS*





ACTIVITY



Adjusted Scheduled Activity (UDA)				
Month	2018	2019		
April	-75	140		
May	333	408		
June	631	574		
July	827	915		
August	1,059	1,149		
September	1,450	1,426		
October	1,823	1,829		
November	2,241	2,187		
December	2,447	2,512		
January	2,655	2,820		
February	3,003	3,211		
March	3,333	3,519		
April	3,521	3,546		
May	3,522	3,546		
June	3,522	3,546		

QUALITY						
	Quantity	Base Number	Contract	AT	Region	England
% of FP17s for the same patient ID Re-attending within 3 months - Children	6	350	1.7%	9.8%	11.5%	11.8%
% of FP17s for the same patient ID Re-attending within 3 months - Adults	29	968	3.0%	14.8%	15.2%	15.7%
% of FP17s for the same patient ID Re-attending between 3 & 9 months - Children	175	350	50.0%	53.3%	60.2%	58.9%
% of FP17s for the same patient ID Re-attending between 3 & 9 months - Adults	391	968	40.4%	47.6%	51.8%	50.8%
% of FP17s for Band 1 Urgent Courses	96	1,243	7.7%	8.0%	8.1%	9.1%
% of FP17s Relating to Free Repair or Replacements	7	1,243	0.6%	0.7%	0.8%	0.8%
% of FP17s Relating to Continuations	6	1,243	0.5%	0.8%	0.9%	0.9%
% of Patients satisfied with the dentistry they have received	1	1	N/A	91.9%	92.7%	92.5%
% of Patients satisfied with the time they had to wait for an appointment	1	1	N/A	89.6%	87.4%	87.0%

^{*} This is based on patients treated on this contract for their most recent course of treatment.



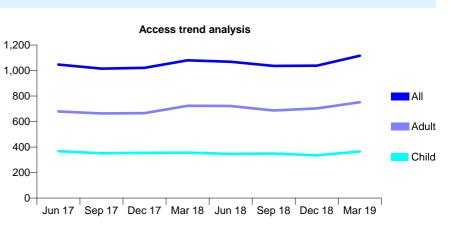
Q54 - Vital Signs At a Glance Contract Report for 325708/0013 - Year end March 2019

Name or company name	Balbir S Bhandal, Amrik S Bhandal & Baljit
Contract type name	GDS Contract
Purpose of contract	General
Contract start date	01/04/2006
Contract end date	

18/19 Contracted general activity (UDA)	3,124
Carry forward general activity (UDA)	82
18/19 Contracted orthodontic activity (UOA)	0
Carry forward orthodontic activity (UOA)	0
Baseline contract value	£74,769.80

ACCESS*

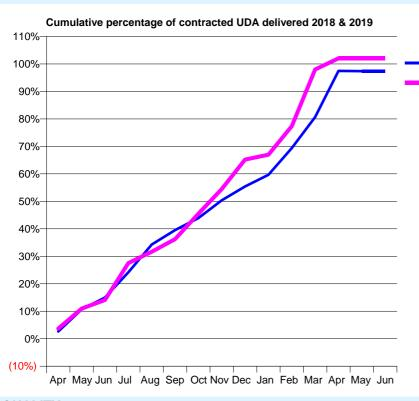




2018

2019

ACTIVITY



Adjusted Scheduled Activity (UDA)				
Month	2018	2019		
April	82	115		
May	333	342		
June	468	440		
July	755	859		
August	1,070	989		
September	1,234	1,132		
October	1,372	1,421		
November	1,573	1,702		
December	1,731	2,037		
January	1,864	2,092		
February	2,168	2,417		
March	2,520	3,061		
April	3,045	3,188		
May	3,042	3,188		
June	3,042	3,188		

QUALITY

	Quantity	Base Number	Contract	AT	Region	England
% of FP17s for the same patient ID Re-attending within 3 months - Children	11	379	2.9%	9.8%	11.5%	11.8%
% of FP17s for the same patient ID Re-attending within 3 months - Adults	46	747	6.2%	14.8%	15.2%	15.7%
% of FP17s for the same patient ID Re-attending between 3 & 9 months - Children	109	379	28.8%	53.3%	60.2%	58.9%
% of FP17s for the same patient ID Re-attending between 3 & 9 months - Adults	185	747	24.8%	47.6%	51.8%	50.8%
% of FP17s for Band 1 Urgent Courses	38	984	3.9%	8.0%	8.1%	9.1%
% of FP17s Relating to Free Repair or Replacements	0	984	0.0%	0.7%	0.8%	0.8%
% of FP17s Relating to Continuations	1	984	0.1%	0.8%	0.9%	0.9%
% of Patients satisfied with the dentistry they have received	1	1	N/A	91.9%	92.7%	92.5%
% of Patients satisfied with the time they had to wait for an appointment	0	1	N/A	89.6%	87.4%	87.0%

^{*} This is based on patients treated on this contract for their most recent course of treatment.

Figures in italics indicate the base number of FP17s or Patient Questionnaire responses are less than 100. N/A is shown where the base number of responses is less than 10 during the period. % is calculated as Quantity/Base number*100



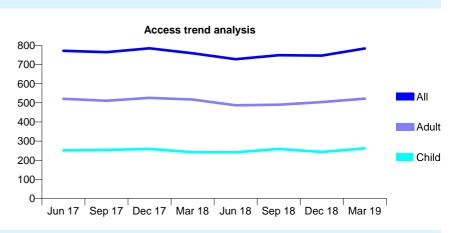
Q54 - Vital Signs At a Glance Contract Report for 325708/0015 - Year end March 2019

Name or company name	Balbir S Bhandal, Amrik S Bhandal & Baljit
Contract type name	GDS Contract
Purpose of contract	General
Contract start date	01/04/2006
Contract end date	

18/19 Contracted general activity (UDA)	1,930
Carry forward general activity (UDA)	20
18/19 Contracted orthodontic activity (UOA)	0
Carry forward orthodontic activity (UOA)	0
Baseline contract value	£52,168.85

ACCESS*

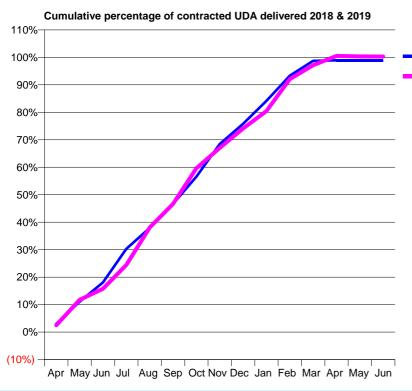
Patients seen in 24 months	Total	Change since previous quarter
Quarter ending March 2018	759	
Quarter ending June 2018	728	1
Quarter ending September 2018	749	1
Quarter ending December 2018	747	\rightarrow
Quarter ending March 2019	784	1
Variance since March 2018	3.3%	1



2018

2019

ACTIVITY



	Adjusted Scheduled Activi	ty (UDA)
Month	2018	2019
April	58	48
May	214	227
June	349	304
July	585	472
August	732	734
September	900	901
October	1,092	1,151
November	1,321	1,294
December	1,463	1,430
January	1,624	1,553
February	1,801	1,777
March	1,905	1,875
April	1,909	1,940
May	1,909	1,937
June	1,909	1,936

QO/LETT						
	Quantity	Base Number	Contract	AT	Region	England
% of FP17s for the same patient ID Re-attending within 3 months - Children	1	262	0.4%	9.8%	11.5%	11.8%
% of FP17s for the same patient ID Re-attending within 3 months - Adults	5	508	1.0%	14.8%	15.2%	15.7%
% of FP17s for the same patient ID Re-attending between 3 & 9 months - Children	82	262	31.3%	53.3%	60.2%	58.9%
% of FP17s for the same patient ID Re-attending between 3 & 9 months - Adults	190	508	37.4%	47.6%	51.8%	50.8%
% of FP17s for Band 1 Urgent Courses	8	786	1.0%	8.0%	8.1%	9.1%
% of FP17s Relating to Free Repair or Replacements	0	786	0.0%	0.7%	0.8%	0.8%
% of FP17s Relating to Continuations	0	786	0.0%	0.8%	0.9%	0.9%
% of Patients satisfied with the dentistry they have received	0	0	N/A	91.9%	92.7%	92.5%
% of Patients satisfied with the time they had to wait for an appointment	0	0	N/A	89.6%	87.4%	87.0%

^{*} This is based on patients treated on this contract for their most recent course of treatment.

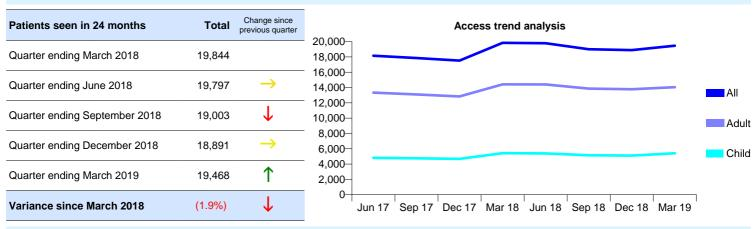


Q54 - Vital Signs At a Glance Contract Report for 325708/0016 - Year end March 2019

Name or company name	Balbir S Bhandal, Amrik S Bhandal & Baljit
Contract type name	GDS Contract
Purpose of contract	General and Orthodontic
Contract start date	01/04/2006
Contract end date	

18/19 Contracted general activity (UDA)	57,385
Carry forward general activity (UDA)	-584
18/19 Contracted orthodontic activity (UOA)	5,362
Carry forward orthodontic activity (UOA)	97
Baseline contract value	£1,910,642.42

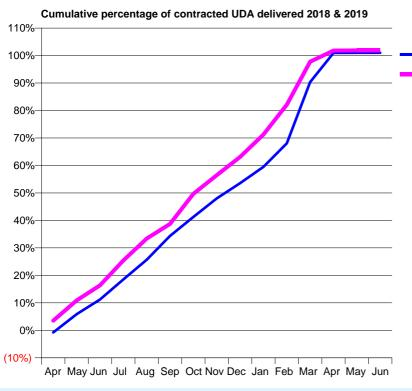
ACCESS*



2018

2019

ACTIVITY



	Adjusted Scheduled Activ	vity (UDA)
Month	2018	2019
April	-448	2,009
May	3,374	6,242
June	6,433	9,396
July	10,622	14,590
August	14,730	19,174
September	19,715	22,213
October	23,685	28,500
November	27,549	32,394
December	30,721	36,197
January	34,132	40,881
February	39,052	47,115
March	51,842	56,106
April	57,917	58,406
May	57,954	58,447
June	57,969	58,448

	Quantity	Base Number	Contract	AT	Region	England
% of FP17s for the same patient ID Re-attending within 3 months - Children	345	6,704	5.1%	9.8%	11.5%	11.8%
% of FP17s for the same patient ID Re-attending within 3 months - Adults	1,493	14,889	10.0%	14.8%	15.2%	15.7%
% of FP17s for the same patient ID Re-attending between 3 & 9 months - Children	2,381	6,704	35.5%	53.3%	60.2%	58.9%
% of FP17s for the same patient ID Re-attending between 3 & 9 months - Adults	4,519	14,889	30.4%	47.6%	51.8%	50.8%
% of FP17s for Band 1 Urgent Courses	2,137	20,026	10.7%	8.0%	8.1%	9.1%
% of FP17s Relating to Free Repair or Replacements	179	20,026	0.9%	0.7%	0.8%	0.8%
% of FP17s Relating to Continuations	86	20,026	0.4%	0.8%	0.9%	0.9%
% of Patients satisfied with the dentistry they have received	11	11	100.0%	91.9%	92.7%	92.5%
% of Patients satisfied with the time they had to wait for an appointment	11	11	100.0%	89.6%	87.4%	87.0%

^{*} This is based on patients treated on this contract for their most recent course of treatment.



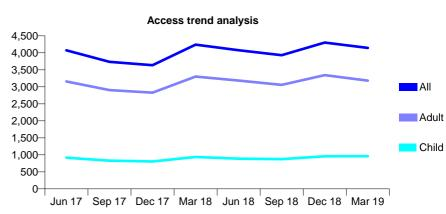
Q54 - Vital Signs At a Glance Contract Report for 325708/0017 - Year end March 2019

Name or company name	Balbir S Bhandal, Amrik S Bhandal & Baljit
Contract type name	GDS Contract
Purpose of contract	General
Contract start date	01/04/2006
Contract end date	

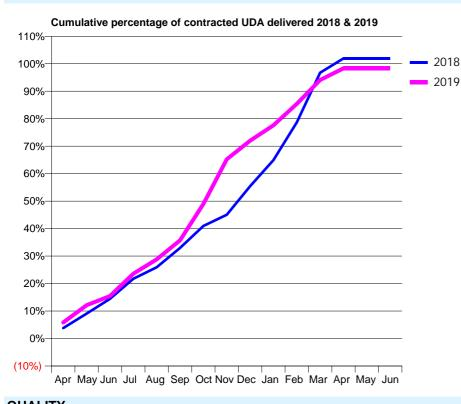
18/19 Contracted general activity (UDA)	11,857
Carry forward general activity (UDA)	-227
18/19 Contracted orthodontic activity (UOA)	0
Carry forward orthodontic activity (UOA)	0
Baseline contract value	£273,460.44

ACCESS*

Patients seen in 24 months	Total	Change since previous quarter
Quarter ending March 2018	4,241	
Quarter ending June 2018	4,076	1
Quarter ending September 2018	3,931	1
Quarter ending December 2018	4,303	1
Quarter ending March 2019	4,144	1
Variance since March 2018	(2.3%)	1



ACTIVITY



	Adjusted Scheduled Act	ivity (UDA)
Month	2018	2019
April	450	692
May	1,076	1,441
June	1,710	1,833
July	2,577	2,795
August	3,075	3,417
September	3,908	4,233
October	4,859	5,806
November	5,343	7,731
December	6,570	8,536
January	7,698	9,202
February	9,327	10,127
March	11,470	11,153
April	12,085	11,658
May	12,085	11,657
June	12,085	11,657

QUALITY						
	Quantity	Base Number	Contract	AT	Region	England
% of FP17s for the same patient ID Re-attending within 3 months - Children	36	1,171	3.1%	9.8%	11.5%	11.8%
% of FP17s for the same patient ID Re-attending within 3 months - Adults	296	3,778	7.8%	14.8%	15.2%	15.7%
% of FP17s for the same patient ID Re-attending between 3 & 9 months - Children	472	1,171	40.3%	53.3%	60.2%	58.9%
% of FP17s for the same patient ID Re-attending between 3 & 9 months - Adults	1,673	3,778	44.3%	47.6%	51.8%	50.8%
% of FP17s for Band 1 Urgent Courses	194	4,866	4.0%	8.0%	8.1%	9.1%
% of FP17s Relating to Free Repair or Replacements	42	4,866	0.9%	0.7%	0.8%	0.8%
% of FP17s Relating to Continuations	31	4,866	0.6%	0.8%	0.9%	0.9%
% of Patients satisfied with the dentistry they have received	3	3	N/A	91.9%	92.7%	92.5%
% of Patients satisfied with the time they had to wait for an appointment	2	3	N/A	89.6%	87.4%	87.0%

^{*} This is based on patients treated on this contract for their most recent course of treatment.

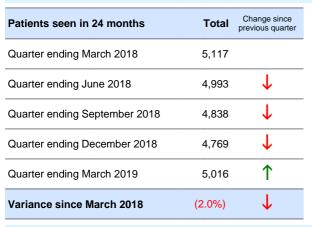


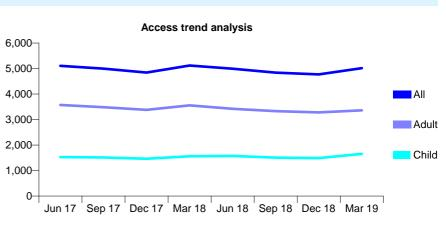
Q54 - Vital Signs At a Glance Contract Report for 325708/0018 - Year end March 2019

Name or company name	Balbir S Bhandal, Amrik S Bhandal & Baljit
Contract type name	GDS Contract
Purpose of contract	General and Orthodontic
Contract start date	01/04/2006
Contract end date	

18/19 Contracted general activity (UDA)	13,769
Carry forward general activity (UDA)	-275
18/19 Contracted orthodontic activity (UOA)	172
Carry forward orthodontic activity (UOA)	0
Baseline contract value	£326,776.43

ACCESS*

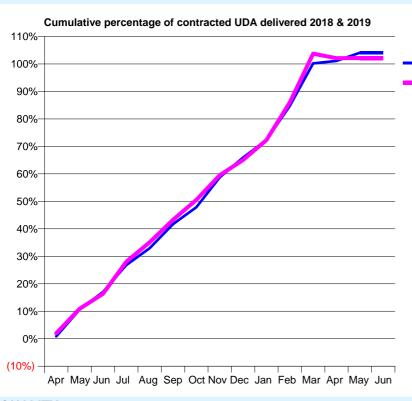




2018

2019

ACTIVITY



	Adjusted Scheduled Activ	vity (UDA)
Month	2018	2019
April	118	275
May	1,460	1,501
June	2,341	2,246
July	3,690	3,861
August	4,536	4,835
September	5,739	5,955
October	6,592	6,957
November	8,087	8,196
December	9,078	8,956
January	9,960	9,957
February	11,665	11,842
March	13,796	14,279
April	13,917	14,054
May	14,330	14,066
June	14,330	14,066

QUALITY

	Quantity	Base Number	Contract	AT	Region	England
% of FP17s for the same patient ID Re-attending within 3 months - Children	102	1,948	5.2%	9.8%	11.5%	11.8%
% of FP17s for the same patient ID Re-attending within 3 months - Adults	376	3,698	10.2%	14.8%	15.2%	15.7%
% of FP17s for the same patient ID Re-attending between 3 & 9 months - Children	787	1,948	40.4%	53.3%	60.2%	58.9%
% of FP17s for the same patient ID Re-attending between 3 & 9 months - Adults	1,350	3,698	36.5%	47.6%	51.8%	50.8%
% of FP17s for Band 1 Urgent Courses	421	5,412	7.8%	8.0%	8.1%	9.1%
% of FP17s Relating to Free Repair or Replacements	39	5,412	0.7%	0.7%	0.8%	0.8%
% of FP17s Relating to Continuations	34	5,412	0.6%	0.8%	0.9%	0.9%
% of Patients satisfied with the dentistry they have received	1	1	N/A	91.9%	92.7%	92.5%
% of Patients satisfied with the time they had to wait for an appointment	1	1	N/A	89.6%	87.4%	87.0%

^{*} This is based on patients treated on this contract for their most recent course of treatment.

Figures in italics indicate the base number of FP17s or Patient Questionnaire responses are less than 100. N/A is shown where the base number of responses is less than 10 during the period. % is calculated as Quantity/Base number*100

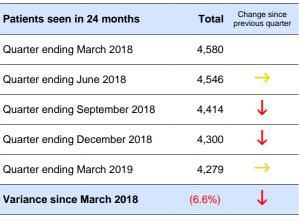


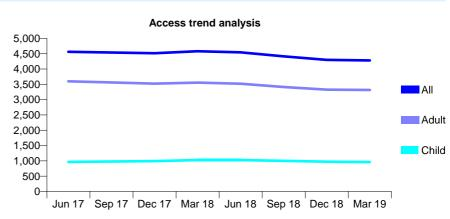
Q54 - Vital Signs At a Glance Contract Report for 325708/0023 - Year end March 2019

Name or company name	Balbir S Bhandal, Amrik S Bhandal & Baljit
Contract type name	GDS Contract
Purpose of contract	General
Contract start date	02/01/2008
Contract end date	

18/19 Contracted general activity (UDA)	13,357
Carry forward general activity (UDA)	80
18/19 Contracted orthodontic activity (UOA)	0
Carry forward orthodontic activity (UOA)	0
Baseline contract value	£326,509.53

ACCESS*

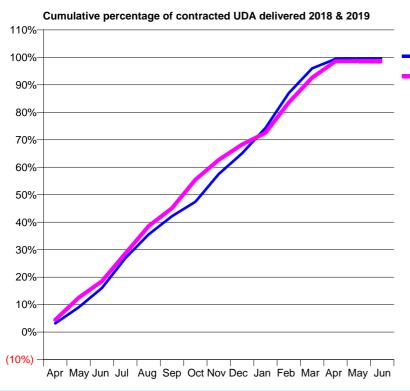




2018

2019

ACTIVITY



	Adjusted Scheduled Activ	ity (UDA)
Month	2018	2019
April	425	597
May	1,203	1,671
June	2,145	2,477
July	3,592	3,824
August	4,754	5,157
September	5,635	6,028
October	6,337	7,407
November	7,682	8,372
December	8,688	9,119
January	9,920	9,684
February	11,621	11,162
March	12,819	12,368
April	13,277	13,166
May	13,277	13,170
June	13,277	13,170

QUALITY

QO/LLITT						
	Quantity	Base Number	Contract	AT	Region	England
% of FP17s for the same patient ID Re-attending within 3 months - Children	75	1,120	6.7%	9.8%	11.5%	11.8%
% of FP17s for the same patient ID Re-attending within 3 months - Adults	520	4,233	12.3%	14.8%	15.2%	15.7%
% of FP17s for the same patient ID Re-attending between 3 & 9 months - Children	491	1,120	43.8%	53.3%	60.2%	58.9%
% of FP17s for the same patient ID Re-attending between 3 & 9 months - Adults	2,343	4,233	55.4%	47.6%	51.8%	50.8%
% of FP17s for Band 1 Urgent Courses	297	5,518	5.4%	8.0%	8.1%	9.1%
% of FP17s Relating to Free Repair or Replacements	39	5,518	0.7%	0.7%	0.8%	0.8%
% of FP17s Relating to Continuations	64	5,518	1.2%	0.8%	0.9%	0.9%
% of Patients satisfied with the dentistry they have received	0	0	N/A	91.9%	92.7%	92.5%
% of Patients satisfied with the time they had to wait for an appointment	0	0	N/A	89.6%	87.4%	87.0%

^{*} This is based on patients treated on this contract for their most recent course of treatment.

Figures in italics indicate the base number of FP17s or Patient Questionnaire responses are less than 100. N/A is shown where the base number of responses is less than 10 during the period. % is calculated as Quantity/Base number*100

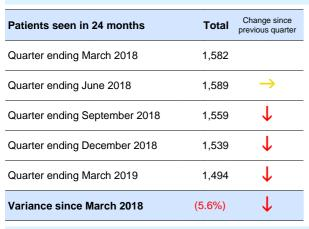


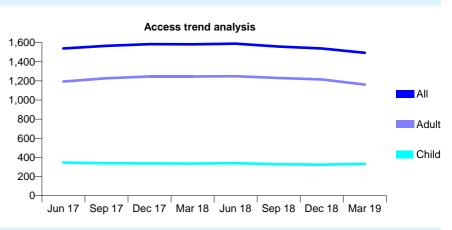
Q54 - Vital Signs At a Glance Contract Report for 326496/0001 - Year end March 2019

Name or company name	MR D MAHGEREFTEH
Contract type name	GDS Contract
Purpose of contract	General
Contract start date	01/04/2006
Contract end date	

18/19 Contracted general activity (UDA)	7,433
Carry forward general activity (UDA)	-148
18/19 Contracted orthodontic activity (UOA)	0
Carry forward orthodontic activity (UOA)	0
Baseline contract value	£237,019.33

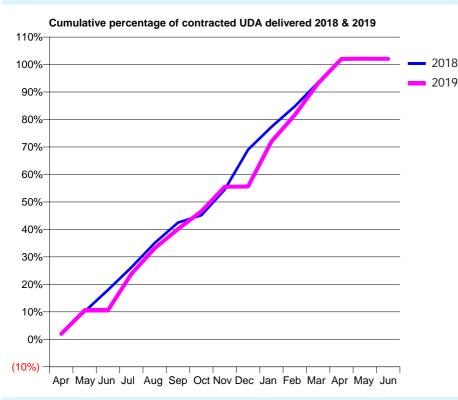
ACCESS*





2019

ACTIVITY



	Adjusted Scheduled Acti	vity (UDA)
Month	2018	2019
April	149	148
May	750	786
June	1,336	786
July	1,945	1,767
August	2,606	2,462
September	3,158	2,982
October	3,355	3,462
November	4,051	4,129
December	5,129	4,133
January	5,745	5,350
February	6,304	6,068
March	6,947	6,925
April	7,568	7,586
May	7,585	7,589
June	7,585	7,586

	Quantity	Base Number	Contract	AT	Region	England
% of FP17s for the same patient ID Re-attending within 3 months - Children	37	542	6.8%	9.8%	11.5%	11.8%
% of FP17s for the same patient ID Re-attending within 3 months - Adults	313	1,824	17.2%	14.8%	15.2%	15.7%
% of FP17s for the same patient ID Re-attending between 3 & 9 months - Children	344	542	63.5%	53.3%	60.2%	58.9%
% of FP17s for the same patient ID Re-attending between 3 & 9 months - Adults	1,113	1,824	61.0%	47.6%	51.8%	50.8%
% of FP17s for Band 1 Urgent Courses	151	2,369	6.4%	8.0%	8.1%	9.1%
% of FP17s Relating to Free Repair or Replacements	37	2,369	1.6%	0.7%	0.8%	0.8%
% of FP17s Relating to Continuations	26	2,369	1.1%	0.8%	0.9%	0.9%
% of Patients satisfied with the dentistry they have received	4	4	N/A	91.9%	92.7%	92.5%
% of Patients satisfied with the time they had to wait for an appointment	4	4	N/A	89.6%	87.4%	87.0%

^{*} This is based on patients treated on this contract for their most recent course of treatment.

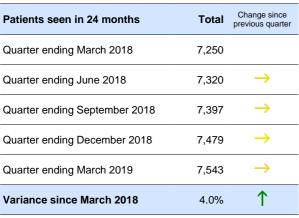


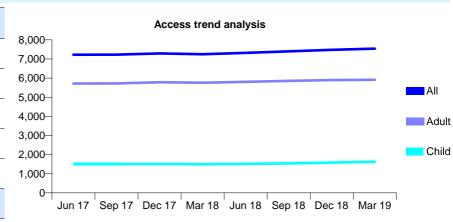
Q54 - Vital Signs At a Glance Contract Report for 326666/0002 - Year end March 2019

Name or company name	Cadbury Dental Practice
Contract type name	GDS Contract
Purpose of contract	General
Contract start date	01/04/2006
Contract end date	

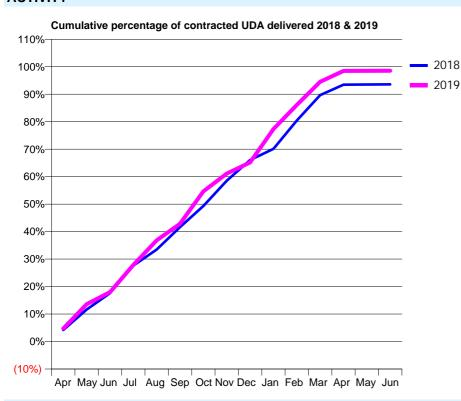
18/19 Contracted general activity (UDA)	16,970
Carry forward general activity (UDA)	0
18/19 Contracted orthodontic activity (UOA)	0
Carry forward orthodontic activity (UOA)	0
Baseline contract value	£449,759.69

ACCESS*





ACTIVITY



	Adjusted Scheduled Acti	vity (UDA)
Month	2018	2019
April	709	799
May	1,974	2,303
June	2,986	3,049
July	4,687	4,728
August	5,683	6,248
September	7,063	7,272
October	8,370	9,273
November	9,930	10,371
December	11,206	11,061
January	11,900	13,119
February	13,648	14,612
March	15,213	16,036
April	15,859	16,714
Мау	15,874	16,716
June	15,879	16,720
,		

QUALITY						
	Quantity	Base Number	Contract	AT	Region	England
% of FP17s for the same patient ID Re-attending within 3 months - Children	102	2,263	4.5%	9.8%	11.5%	11.8%
% of FP17s for the same patient ID Re-attending within 3 months - Adults	696	6,224	11.2%	14.8%	15.2%	15.7%
% of FP17s for the same patient ID Re-attending between 3 & 9 months - Children	1,100	2,263	48.6%	53.3%	60.2%	58.9%
% of FP17s for the same patient ID Re-attending between 3 & 9 months - Adults	2,064	6,224	33.2%	47.6%	51.8%	50.8%
% of FP17s for Band 1 Urgent Courses	562	8,264	6.8%	8.0%	8.1%	9.1%
% of FP17s Relating to Free Repair or Replacements	65	8,264	0.8%	0.7%	0.8%	0.8%
% of FP17s Relating to Continuations	131	8,264	1.6%	0.8%	0.9%	0.9%
% of Patients satisfied with the dentistry they have received	2	2	N/A	91.9%	92.7%	92.5%
% of Patients satisfied with the time they had to wait for an appointment	2	2	N/A	89.6%	87.4%	87.0%

^{*} This is based on patients treated on this contract for their most recent course of treatment.

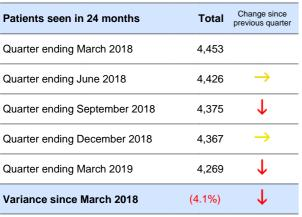


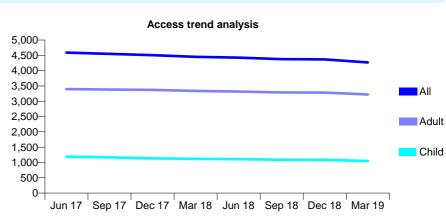
Q54 - Vital Signs At a Glance Contract Report for 327875/0001 - Year end March 2019

Name or company name	MISS S MOSEDALE
Contract type name	GDS Contract
Purpose of contract	General
Contract start date	01/04/2006
Contract end date	

18/19 Contracted general activity (UDA)	16,997
Carry forward general activity (UDA)	0
18/19 Contracted orthodontic activity (UOA)	0
Carry forward orthodontic activity (UOA)	0
Baseline contract value	£384,134.84

ACCESS*

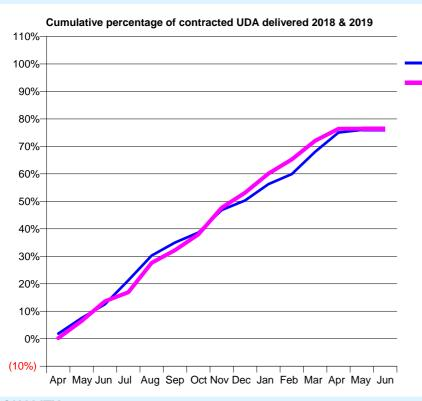




2018

2019

ACTIVITY



	Adjusted Scheduled Activ	ity (UDA)
Month	2018	2019
April	315	38
May	1,281	1,098
June	2,131	2,315
July	3,612	2,871
August	5,147	4,696
September	5,945	5,475
October	6,565	6,455
November	7,964	8,106
December	8,553	9,030
January	9,560	10,216
February	10,186	11,088
March	11,561	12,243
April	12,750	12,988
May	12,915	12,989
June	12,916	12,990

~~·						
	Quantity	Base Number	Contract	AT	Region	England
% of FP17s for the same patient ID Re-attending within 3 months - Children	142	1,866	7.6%	9.8%	11.5%	11.8%
% of FP17s for the same patient ID Re-attending within 3 months - Adults	755	5,387	14.0%	14.8%	15.2%	15.7%
% of FP17s for the same patient ID Re-attending between 3 & 9 months - Children	1,256	1,866	67.3%	53.3%	60.2%	58.9%
% of FP17s for the same patient ID Re-attending between 3 & 9 months - Adults	3,365	5,387	62.5%	47.6%	51.8%	50.8%
% of FP17s for Band 1 Urgent Courses	440	6,926	6.4%	8.0%	8.1%	9.1%
% of FP17s Relating to Free Repair or Replacements	87	6,926	1.3%	0.7%	0.8%	0.8%
% of FP17s Relating to Continuations	43	6,926	0.6%	0.8%	0.9%	0.9%
% of Patients satisfied with the dentistry they have received	3	3	N/A	91.9%	92.7%	92.5%
% of Patients satisfied with the time they had to wait for an appointment	3	3	N/A	89.6%	87.4%	87.0%

^{*} This is based on patients treated on this contract for their most recent course of treatment.



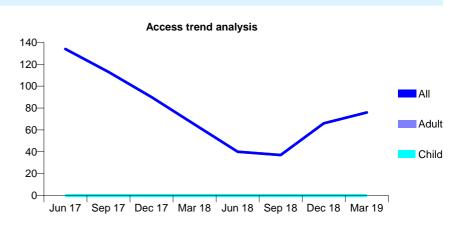
Q54 - Vital Signs At a Glance Contract Report for 328944/0001 - Year end March 2019

Name or company name	MR P TANGRI
Contract type name	PDS Contract
Purpose of contract	General
Contract start date	01/04/2006
Contract end date	17/03/2026

18/19 Contracted general activity (UDA)	165
Carry forward general activity (UDA)	0
18/19 Contracted orthodontic activity (UOA)	0
Carry forward orthodontic activity (UOA)	0
Baseline contract value	£7,535.30

ACCESS*

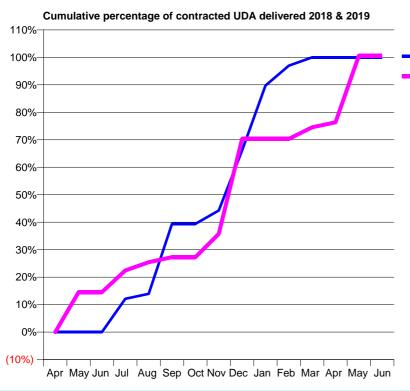
Patients seen in 24 months	Total	Change since previous quarter
Quarter ending March 2018	65	
Quarter ending June 2018	40	1
Quarter ending September 2018	37	1
Quarter ending December 2018	66	1
Quarter ending March 2019	76	1
Variance since March 2018	16.9%	1



2018

2019

ACTIVITY



	Adjusted Scheduled Activ	ity (UDA)
Month	2018	2019
April	0	0
May	0	24
June	0	24
July	20	37
August	23	42
September	65	45
October	65	45
November	73	59
December	109	116
January	148	116
February	160	116
March	165	123
April	165	126
May	165	166
June	165	166

QO/LETT 1						
	Quantity	Base Number	Contract	AT	Region	England
% of FP17s for the same patient ID Re-attending within 3 months - Children	0	0	N/A	9.8%	11.5%	11.8%
% of FP17s for the same patient ID Re-attending within 3 months - Adults	0	50	0.0%	14.8%	15.2%	15.7%
% of FP17s for the same patient ID Re-attending between 3 & 9 months - Children	0	0	N/A	53.3%	60.2%	58.9%
% of FP17s for the same patient ID Re-attending between 3 & 9 months - Adults	0	50	0.0%	47.6%	51.8%	50.8%
% of FP17s for Band 1 Urgent Courses	0	60	0.0%	8.0%	8.1%	9.1%
% of FP17s Relating to Free Repair or Replacements	0	60	0.0%	0.7%	0.8%	0.8%
% of FP17s Relating to Continuations	0	60	0.0%	0.8%	0.9%	0.9%
% of Patients satisfied with the dentistry they have received	0	0	N/A	91.9%	92.7%	92.5%
% of Patients satisfied with the time they had to wait for an appointment	0	0	N/A	89.6%	87.4%	87.0%

^{*} This is based on patients treated on this contract for their most recent course of treatment.

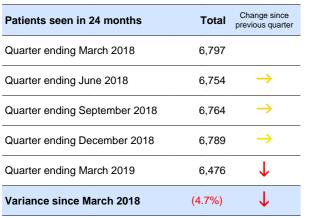


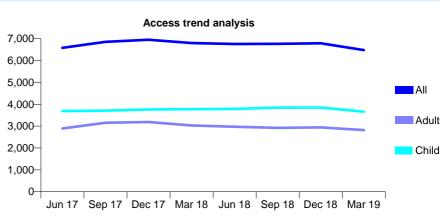
Q54 - Vital Signs At a Glance Contract Report for 328944/0002 - Year end March 2019

Name or company name	MR P TANGRI
Contract type name	GDS Contract
Purpose of contract	General and Orthodontic
Contract start date	01/04/2006
Contract end date	

18/19 Contracted general activity (UDA)	14,197
Carry forward general activity (UDA)	82
18/19 Contracted orthodontic activity (UOA)	22
Carry forward orthodontic activity (UOA)	0
Baseline contract value	£334,137.10

ACCESS*

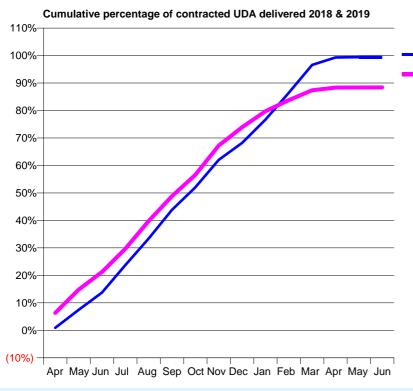




2018

2019

ACTIVITY



	Adjusted Scheduled Acti	vity (UDA)
Month	2018	2019
April	130	900
May	1,056	2,102
June	1,948	3,013
July	3,368	4,217
August	4,744	5,653
September	6,224	6,931
October	7,391	8,037
November	8,807	9,548
December	9,679	10,494
January	10,885	11,320
February	12,272	11,891
March	13,715	12,400
April	14,095	12,544
May	14,114	12,545
June	14,114	12,549

	Quantity	Base Number	Contract	AT	Region	England
% of FP17s for the same patient ID Re-attending within 3 months - Children	574	5,687	10.1%	9.8%	11.5%	11.8%
% of FP17s for the same patient ID Re-attending within 3 months - Adults	345	3,070	11.2%	14.8%	15.2%	15.7%
% of FP17s for the same patient ID Re-attending between 3 & 9 months - Children	2,254	5,687	39.6%	53.3%	60.2%	58.9%
% of FP17s for the same patient ID Re-attending between 3 & 9 months - Adults	346	3,070	11.3%	47.6%	51.8%	50.8%
% of FP17s for Band 1 Urgent Courses	3,739	8,579	43.6%	8.0%	8.1%	9.1%
% of FP17s Relating to Free Repair or Replacements	4	8,579	0.0%	0.7%	0.8%	0.8%
% of FP17s Relating to Continuations	3	8,579	0.0%	0.8%	0.9%	0.9%
% of Patients satisfied with the dentistry they have received	2	2	N/A	91.9%	92.7%	92.5%
% of Patients satisfied with the time they had to wait for an appointment	1	2	N/A	89.6%	87.4%	87.0%

^{*} This is based on patients treated on this contract for their most recent course of treatment.

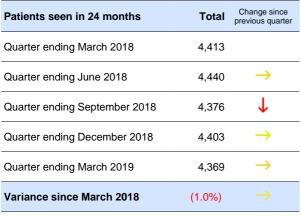


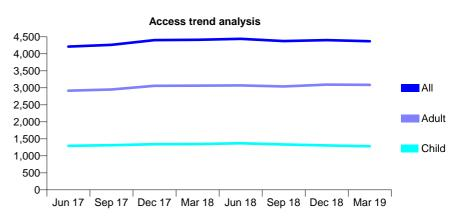
Q54 - Vital Signs At a Glance Contract Report for 330485/0002 - Year end March 2019

Name or company name	MR I AZMAT
Contract type name	GDS Contract
Purpose of contract	General
Contract start date	01/04/2006
Contract end date	

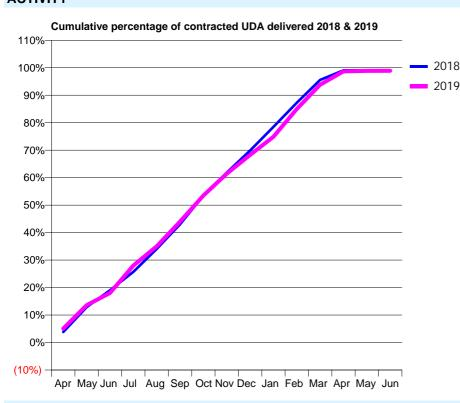
18/19 Contracted general activity (UDA)	10,775
Carry forward general activity (UDA)	101
18/19 Contracted orthodontic activity (UOA)	0
Carry forward orthodontic activity (UOA)	0
Baseline contract value	£230,330.17

ACCESS*





ACTIVITY



	Adjusted Scheduled Activ	vity (UDA)
Month	2018	2019
April	415	547
May	1,388	1,462
June	2,048	1,942
July	2,771	3,018
August	3,671	3,774
September	4,634	4,740
October	5,760	5,762
November	6,663	6,620
December	7,528	7,354
January	8,454	8,069
February	9,401	9,158
March	10,297	10,110
April	10,674	10,633
May	10,674	10,652
June	10,674	10,654

QUALITY Quantity **Base Number** Contract ΑT Region **England** 9.8% % of FP17s for the same patient ID Re-attending within 3 months - Children 7.3% 11.5% 11.8% 98 1,340 % of FP17s for the same patient ID Re-attending within 3 months - Adults 481 3,302 14.6% 14.8% 15.2% 15.7% % of FP17s for the same patient ID Re-attending between 3 $\&\,9$ months - Children 60.2% 58.9% 446 1,340 33.3% 53.3% % of FP17s for the same patient ID Re-attending between 3 & 9 months - Adults 1,110 33.6% 47.6% 51.8% 50.8% 3,302 % of FP17s for Band 1 Urgent Courses 835 4,716 17.7% 8.0% 8.1% 9.1% 4,716 % of FP17s Relating to Free Repair or Replacements 2 0.7% 0.8% 0.0% 0.8% % of FP17s Relating to Continuations 13 4.716 0.3% 0.8% 0.9% 0.9% % of Patients satisfied with the dentistry they have received N/A 91.9% 92.7% 92.5% 1 1 % of Patients satisfied with the time they had to wait for an appointment 1 N/A 89.6% 87.4% 87.0%

^{*} This is based on patients treated on this contract for their most recent course of treatment.

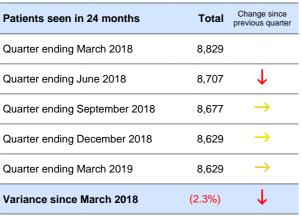


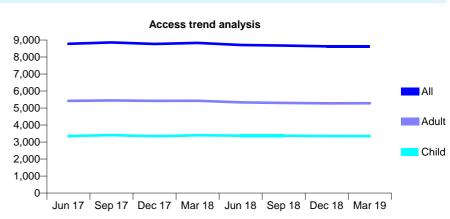
Q54 - Vital Signs At a Glance Contract Report for 330485/0003 - Year end March 2019

Name or company name	MR I AZMAT
Contract type name	GDS Contract
Purpose of contract	General
Contract start date	01/04/2006
Contract end date	

18/19 Contracted general activity (UDA)	24,125
Carry forward general activity (UDA)	871
18/19 Contracted orthodontic activity (UOA)	0
Carry forward orthodontic activity (UOA)	0
Baseline contract value	£515,353.58

ACCESS*

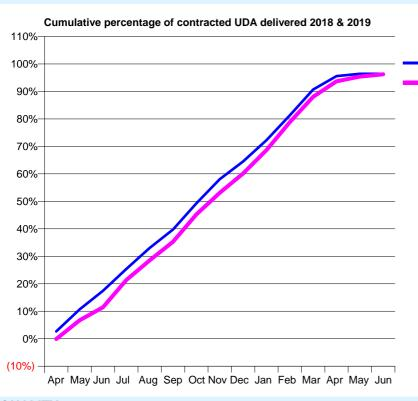




2018

2019

ACTIVITY



	Adjusted Scheduled Activit	ty (UDA)
Month	2018	2019
April	649	-28
May	2,575	1,620
June	4,205	2,761
July	6,126	5,157
August	7,971	6,880
September	9,588	8,511
October	11,884	10,914
November	14,005	12,810
December	15,558	14,502
January	17,428	16,552
February	19,609	19,017
March	21,873	21,235
April	23,056	22,596
May	23,254	23,013
June	23,254	23,218

QUALITY

	Quantity	Base Number	Contract	AT	Region	England
% of FP17s for the same patient ID Re-attending within 3 months - Children	235	3,488	6.7%	9.8%	11.5%	11.8%
% of FP17s for the same patient ID Re-attending within 3 months - Adults	626	5,064	12.4%	14.8%	15.2%	15.7%
% of FP17s for the same patient ID Re-attending between 3 & 9 months - Children	1,036	3,488	29.7%	53.3%	60.2%	58.9%
% of FP17s for the same patient ID Re-attending between 3 & 9 months - Adults	1,440	5,064	28.4%	47.6%	51.8%	50.8%
% of FP17s for Band 1 Urgent Courses	819	8,560	9.6%	8.0%	8.1%	9.1%
% of FP17s Relating to Free Repair or Replacements	2	8,560	0.0%	0.7%	0.8%	0.8%
% of FP17s Relating to Continuations	6	8,560	0.1%	0.8%	0.9%	0.9%
% of Patients satisfied with the dentistry they have received	0	0	N/A	91.9%	92.7%	92.5%
% of Patients satisfied with the time they had to wait for an appointment	0	0	N/A	89.6%	87.4%	87.0%

^{*} This is based on patients treated on this contract for their most recent course of treatment.

Figures in italics indicate the base number of FP17s or Patient Questionnaire responses are less than 100. N/A is shown where the base number of responses is less than 10 during the period. % is calculated as Quantity/Base number*100

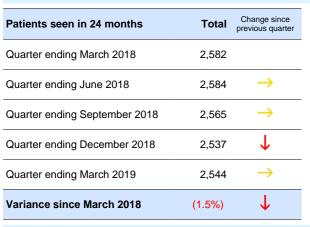


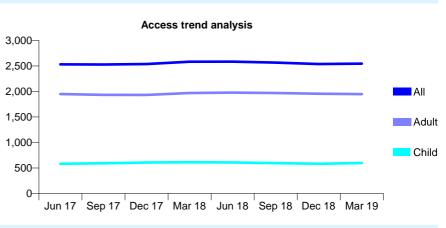
Q54 - Vital Signs At a Glance Contract Report for 330485/0004 - Year end March 2019

Name or company name	MR I AZMAT
Contract type name	GDS Contract
Purpose of contract	General
Contract start date	01/04/2006
Contract end date	

18/19 Contracted general activity (UDA)	7,740
Carry forward general activity (UDA)	269
18/19 Contracted orthodontic activity (UOA)	0
Carry forward orthodontic activity (UOA)	0
Baseline contract value	£165,433.63

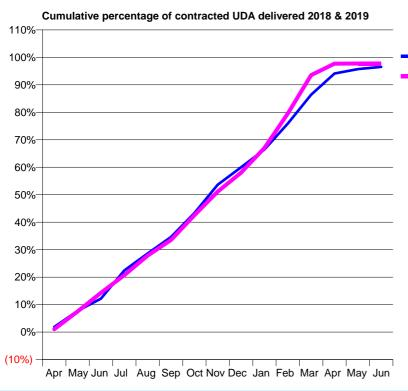
ACCESS*





2019

ACTIVITY



	Adjusted Scheduled Activ	ity (UDA)
Month	2018	2019
April	146	82
May	598	583
June	944	1,108
July	1,737	1,603
August	2,216	2,157
September	2,679	2,594
October	3,353	3,292
November	4,153	3,960
December	4,643	4,492
January	5,143	5,189
February	5,876	6,157
March	6,686	7,239
April	7,285	7,560
May	7,408	7,566
June	7,471	7,566

	Quantity	Base Number	Contract	AT	Region	England
% of FP17s for the same patient ID Re-attending within 3 months - Children	27	677	4.0%	9.8%	11.5%	11.8%
% of FP17s for the same patient ID Re-attending within 3 months - Adults	224	2,166	10.3%	14.8%	15.2%	15.7%
% of FP17s for the same patient ID Re-attending between 3 & 9 months - Children	349	677	51.6%	53.3%	60.2%	58.9%
% of FP17s for the same patient ID Re-attending between 3 & 9 months - Adults	999	2,166	46.1%	47.6%	51.8%	50.8%
% of FP17s for Band 1 Urgent Courses	146	2,781	5.2%	8.0%	8.1%	9.1%
% of FP17s Relating to Free Repair or Replacements	23	2,781	0.8%	0.7%	0.8%	0.8%
% of FP17s Relating to Continuations	41	2,781	1.5%	0.8%	0.9%	0.9%
% of Patients satisfied with the dentistry they have received	2	2	N/A	91.9%	92.7%	92.5%
% of Patients satisfied with the time they had to wait for an appointment	2	2	N/A	89.6%	87.4%	87.0%

^{*} This is based on patients treated on this contract for their most recent course of treatment.



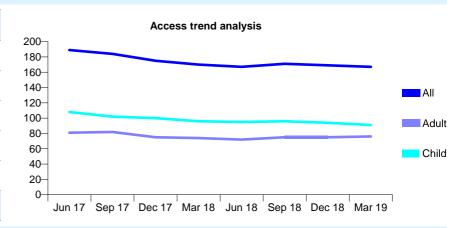
Q54 - Vital Signs At a Glance Contract Report for 331902/0001 - Year end March 2019

Name or company name	MR MA PLUMB
Contract type name	GDS Contract
Purpose of contract	General and Orthodontic
Contract start date	01/04/2006
Contract end date	

18/19 Contracted general activity (UDA)	460
Carry forward general activity (UDA)	0
18/19 Contracted orthodontic activity (UOA)	897
Carry forward orthodontic activity (UOA)	0
Baseline contract value	£73,056.58

ACCESS*

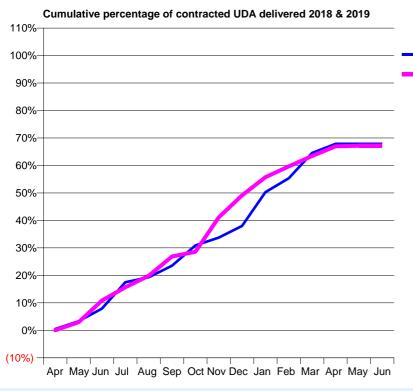
Patients seen in 24 months	ts seen in 24 months Total	
Quarter ending March 2018	170	
Quarter ending June 2018	167	1
Quarter ending September 2018	171	1
Quarter ending December 2018	169	1
Quarter ending March 2019	167	1
Variance since March 2018	(1.8%)	1



2018

2019

ACTIVITY



	Adjusted Scheduled Activ	vity (UDA)
Month	2018	2019
April	2	0
May	15	14
June	36	50
July	80	72
August	89	91
September	108	124
October	142	132
November	155	189
December	175	226
January	231	256
February	255	274
March	297	292
April	312	308
May	312	309
June	312	309

	Quantity	Base Number	Contract	AT	Region	England
% of FP17s for the same patient ID Re-attending within 3 months - Children	17	263	6.5%	9.8%	11.5%	11.8%
% of FP17s for the same patient ID Re-attending within 3 months - Adults	13	88	14.8%	14.8%	15.2%	15.7%
% of FP17s for the same patient ID Re-attending between 3 & 9 months - Children	83	263	31.6%	53.3%	60.2%	58.9%
% of FP17s for the same patient ID Re-attending between 3 & 9 months - Adults	45	88	51.1%	47.6%	51.8%	50.8%
% of FP17s for Band 1 Urgent Courses	15	218	6.9%	8.0%	8.1%	9.1%
% of FP17s Relating to Free Repair or Replacements	0	218	0.0%	0.7%	0.8%	0.8%
% of FP17s Relating to Continuations	1	218	0.5%	0.8%	0.9%	0.9%
% of Patients satisfied with the dentistry they have received	0	0	N/A	91.9%	92.7%	92.5%
% of Patients satisfied with the time they had to wait for an appointment	0	0	N/A	89.6%	87.4%	87.0%

^{*} This is based on patients treated on this contract for their most recent course of treatment.

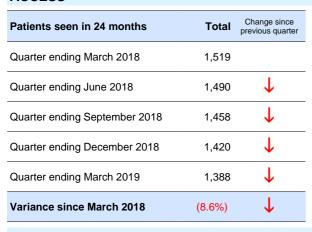


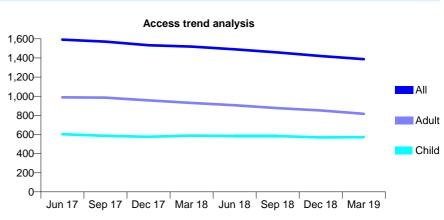
Q54 - Vital Signs At a Glance Contract Report for 332089/0001 - Year end March 2019

Name or company name	MR C BULLARD
Contract type name	GDS Contract
Purpose of contract	General
Contract start date	01/04/2006
Contract and data	

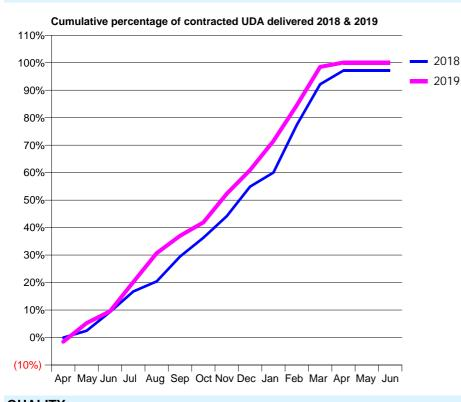
18/19 Contracted general activity (UDA)	4,250
Carry forward general activity (UDA)	178
18/19 Contracted orthodontic activity (UOA)	0
Carry forward orthodontic activity (UOA)	0
Baseline contract value	£107,512.05

ACCESS*





ACTIVITY



Adjusted Scheduled Activ	rity (UDA)
2018	2019
-4	-66
154	223
581	406
1,047	859
1,278	1,305
1,842	1,572
2,268	1,780
2,759	2,223
3,432	2,590
3,753	3,038
4,838	3,592
5,760	4,186
6,072	4,254
6,072	4,254
6,072	4,254
	2018 -4 154 581 1,047 1,278 1,842 2,268 2,759 3,432 3,753 4,838 5,760 6,072 6,072

QUALITY						
	Quantity	Base Number	Contract	AT	Region	England
% of FP17s for the same patient ID Re-attending within 3 months - Children	113	1,058	10.7%	9.8%	11.5%	11.8%
% of FP17s for the same patient ID Re-attending within 3 months - Adults	171	1,010	16.9%	14.8%	15.2%	15.7%
% of FP17s for the same patient ID Re-attending between 3 & 9 months - Children	725	1,058	68.5%	53.3%	60.2%	58.9%
% of FP17s for the same patient ID Re-attending between 3 & 9 months - Adults	605	1,010	59.9%	47.6%	51.8%	50.8%
% of FP17s for Band 1 Urgent Courses	111	1,981	5.6%	8.0%	8.1%	9.1%
% of FP17s Relating to Free Repair or Replacements	10	1,981	0.5%	0.7%	0.8%	0.8%
% of FP17s Relating to Continuations	5	1,981	0.3%	0.8%	0.9%	0.9%
% of Patients satisfied with the dentistry they have received	0	0	N/A	91.9%	92.7%	92.5%
% of Patients satisfied with the time they had to wait for an appointment	0	0	N/A	89.6%	87.4%	87.0%

^{*} This is based on patients treated on this contract for their most recent course of treatment.



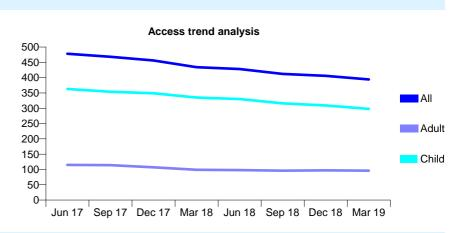
Q54 - Vital Signs At a Glance Contract Report for 334553/0001 - Year end March 2019

Name or company name	MR AF MURPHY
Contract type name	GDS Contract
Purpose of contract	General
Contract start date	01/04/2008
Contract end date	

18/19 Contracted general activity (UDA)	1,250
Carry forward general activity (UDA)	0
18/19 Contracted orthodontic activity (UOA)	0
Carry forward orthodontic activity (UOA)	0
Baseline contract value	£31,720.14

ACCESS*

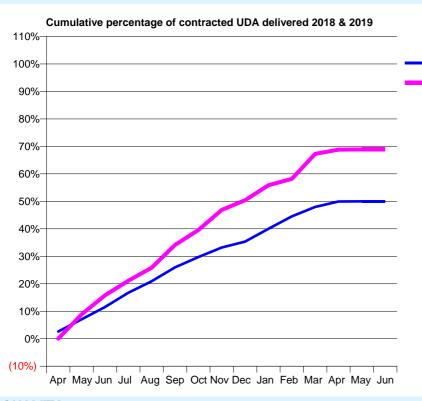
Patients seen in 24 months	Total	Change since previous quarter
Quarter ending March 2018	434	
Quarter ending June 2018	428	1
Quarter ending September 2018	412	1
Quarter ending December 2018	406	1
Quarter ending March 2019	394	1
Variance since March 2018	(9.2%)	Ţ



2018

2019

ACTIVITY



	Adjusted Scheduled Acti	ivity (UDA)
Month	2018	2019
April	52	0
May	142	111
June	230	197
July	334	264
August	419	323
September	519	426
October	594	495
November	664	586
December	707	630
January	800	698
February	890	727
March	959	841
April	999	860
May	1,000	861
June	1,000	861

	Quantity	Base Number	Contract	AT	Region	England
% of FP17s for the same patient ID Re-attending within 3 months - Children	55	549	10.0%	9.8%	11.5%	11.8%
% of FP17s for the same patient ID Re-attending within 3 months - Adults	19	107	17.8%	14.8%	15.2%	15.7%
% of FP17s for the same patient ID Re-attending between 3 & 9 months - Children	388	549	70.7%	53.3%	60.2%	58.9%
% of FP17s for the same patient ID Re-attending between 3 & 9 months - Adults	56	107	52.3%	47.6%	51.8%	50.8%
% of FP17s for Band 1 Urgent Courses	25	647	3.9%	8.0%	8.1%	9.1%
% of FP17s Relating to Free Repair or Replacements	0	647	0.0%	0.7%	0.8%	0.8%
% of FP17s Relating to Continuations	1	647	0.2%	0.8%	0.9%	0.9%
% of Patients satisfied with the dentistry they have received	0	0	N/A	91.9%	92.7%	92.5%
% of Patients satisfied with the time they had to wait for an appointment	0	0	N/A	89.6%	87.4%	87.0%

^{*} This is based on patients treated on this contract for their most recent course of treatment.

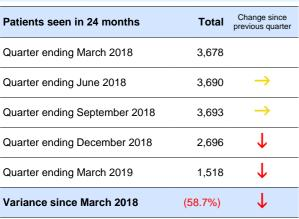


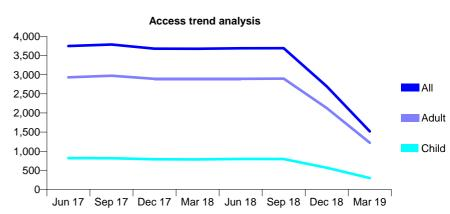
Q54 - Vital Signs At a Glance Contract Report for 335673/0001 - Year end March 2019

Name or company name	MR RS KUDHAIL
Contract type name	PDS Contract
Purpose of contract	General
Contract start date	01/04/2006
Contract end date	30/09/2018

18/19 Contracted general activity (UDA)	6,451
Carry forward general activity (UDA)	0
18/19 Contracted orthodontic activity (UOA)	0
Carry forward orthodontic activity (UOA)	0
Baseline contract value	£192,893.68

ACCESS*

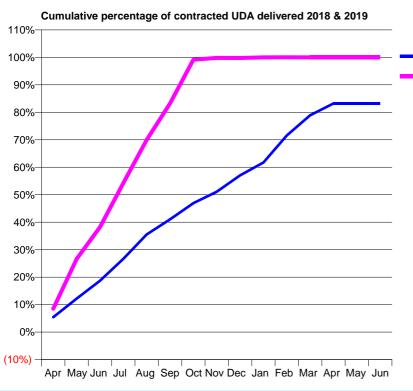




2018

2019

ACTIVITY



	Adjusted Scheduled Activ	ity (UDA)
Month	2018	2019
April	704	551
May	1,574	1,716
June	2,414	2,465
July	3,439	3,497
August	4,585	4,514
September	5,293	5,367
October	6,054	6,396
November	6,592	6,437
December	7,358	6,436
January	7,962	6,451
February	9,233	6,453
March	10,181	6,451
April	10,736	6,451
May	10,738	6,451
June	10,737	6,451

	Quantity	Base Number	Contract	AT	Region	England
% of FP17s for the same patient ID Re-attending within 3 months - Children	37	703	5.3%	9.8%	11.5%	11.8%
% of FP17s for the same patient ID Re-attending within 3 months - Adults	365	2,692	13.6%	14.8%	15.2%	15.7%
% of FP17s for the same patient ID Re-attending between 3 & 9 months - Children	406	703	57.8%	53.3%	60.2%	58.9%
% of FP17s for the same patient ID Re-attending between 3 & 9 months - Adults	1,589	2,692	59.0%	47.6%	51.8%	50.8%
% of FP17s for Band 1 Urgent Courses	179	2,710	6.6%	8.0%	8.1%	9.1%
% of FP17s Relating to Free Repair or Replacements	29	2,710	1.1%	0.7%	0.8%	0.8%
% of FP17s Relating to Continuations	12	2,710	0.4%	0.8%	0.9%	0.9%
% of Patients satisfied with the dentistry they have received	2	2	N/A	91.9%	92.7%	92.5%
% of Patients satisfied with the time they had to wait for an appointment	2	2	N/A	89.6%	87.4%	87.0%

^{*} This is based on patients treated on this contract for their most recent course of treatment.

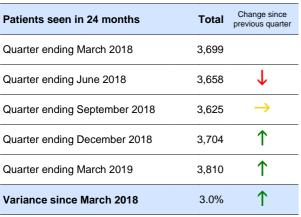


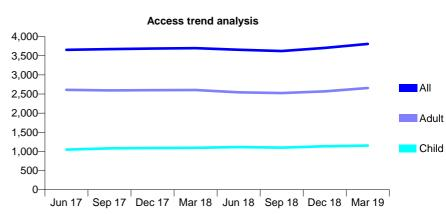
Q54 - Vital Signs At a Glance Contract Report for 336823/0002 - Year end March 2019

Name or company name	MR F SHOJA-ASSADI
Contract type name	GDS Contract
Purpose of contract	General
Contract start date	01/04/2006
Contract end date	

18/19 Contracted general activity (UDA)	14,575
Carry forward general activity (UDA)	3
18/19 Contracted orthodontic activity (UOA)	0
Carry forward orthodontic activity (UOA)	0
Baseline contract value	£385,807.29

ACCESS*

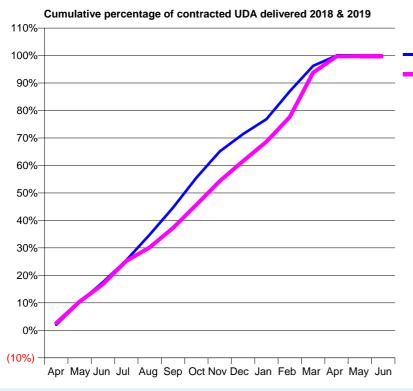




2018

2019

ACTIVITY



	Adjusted Scheduled Acti	vity (UDA)
Month	2018	2019
April	293	379
May	1,502	1,522
June	2,556	2,443
July	3,721	3,681
August	5,073	4,398
September	6,506	5,426
October	8,093	6,659
November	9,488	7,915
December	10,411	8,975
January	11,199	10,006
February	12,682	11,318
March	14,026	13,667
April	14,571	14,530
May	14,571	14,541
June	14,572	14,544

401.						
	Quantity	Base Number	Contract	AT	Region	England
% of FP17s for the same patient ID Re-attending within 3 months - Children	70	1,442	4.9%	9.8%	11.5%	11.8%
% of FP17s for the same patient ID Re-attending within 3 months - Adults	343	3,116	11.0%	14.8%	15.2%	15.7%
% of FP17s for the same patient ID Re-attending between 3 & 9 months - Children	608	1,442	42.2%	53.3%	60.2%	58.9%
% of FP17s for the same patient ID Re-attending between 3 & 9 months - Adults	1,405	3,116	45.1%	47.6%	51.8%	50.8%
% of FP17s for Band 1 Urgent Courses	210	4,608	4.6%	8.0%	8.1%	9.1%
% of FP17s Relating to Free Repair or Replacements	49	4,608	1.1%	0.7%	0.8%	0.8%
% of FP17s Relating to Continuations	16	4,608	0.3%	0.8%	0.9%	0.9%
% of Patients satisfied with the dentistry they have received	0	0	N/A	91.9%	92.7%	92.5%
% of Patients satisfied with the time they had to wait for an appointment	0	0	N/A	89.6%	87.4%	87.0%

^{*} This is based on patients treated on this contract for their most recent course of treatment.



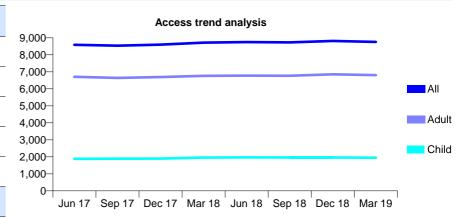
Q54 - Vital Signs At a Glance Contract Report for 339539/0001 - Year end March 2019

Name or company name	MR D BALKRISHNA
Contract type name	GDS Contract
Purpose of contract	General
Contract start date	01/04/2006
Contract and data	

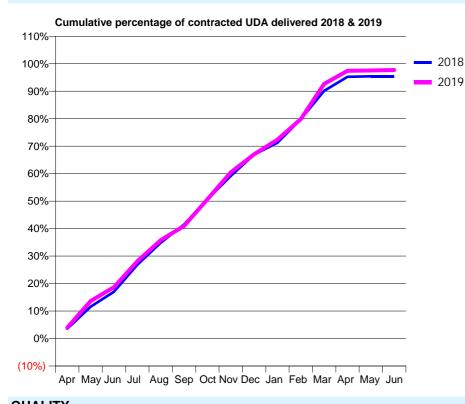
18/19 Contracted general activity (UDA)	26,139
Carry forward general activity (UDA)	0
18/19 Contracted orthodontic activity (UOA)	0
Carry forward orthodontic activity (UOA)	0
Baseline contract value	£662,631.51

ACCESS*

Patients seen in 24 months	Total	Change since previous quarter
Quarter ending March 2018	8,721	
Quarter ending June 2018	8,750	\rightarrow
Quarter ending September 2018	8,731	\rightarrow
Quarter ending December 2018	8,817	\rightarrow
Quarter ending March 2019	8,757	\rightarrow
Variance since March 2018	0.4%	\rightarrow



ACTIVITY



	Adjusted Scheduled Acti	vity (UDA)
Month	2018	2019
April	937	1,035
May	3,028	3,569
June	4,451	4,879
July	7,017	7,345
August	9,109	9,358
September	10,847	10,698
October	13,234	13,240
November	15,464	15,802
December	17,490	17,513
January	18,627	18,918
February	20,869	20,876
March	23,554	24,222
April	24,895	25,466
May	24,936	25,499
June	24,938	25,543

QUALITY						
	Quantity	Base Number	Contract	AT	Region	England
% of FP17s for the same patient ID Re-attending within 3 months - Children	162	2,760	5.9%	9.8%	11.5%	11.8%
% of FP17s for the same patient ID Re-attending within 3 months - Adults	1,322	9,280	14.2%	14.8%	15.2%	15.7%
% of FP17s for the same patient ID Re-attending between 3 & 9 months - Children	1,670	2,760	60.5%	53.3%	60.2%	58.9%
% of FP17s for the same patient ID Re-attending between 3 & 9 months - Adults	5,027	9,280	54.2%	47.6%	51.8%	50.8%
% of FP17s for Band 1 Urgent Courses	914	11,985	7.6%	8.0%	8.1%	9.1%
% of FP17s Relating to Free Repair or Replacements	191	11,985	1.6%	0.7%	0.8%	0.8%
% of FP17s Relating to Continuations	124	11,985	1.0%	0.8%	0.9%	0.9%
% of Patients satisfied with the dentistry they have received	9	9	N/A	91.9%	92.7%	92.5%
% of Patients satisfied with the time they had to wait for an appointment	9	9	N/A	89.6%	87.4%	87.0%

^{*} This is based on patients treated on this contract for their most recent course of treatment.



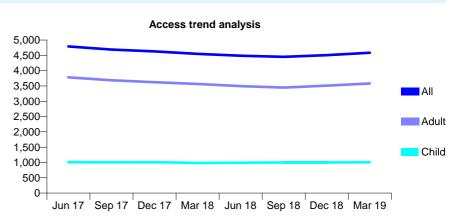
Q54 - Vital Signs At a Glance Contract Report for 345423/0003 - Year end March 2019

Name or company name	MR T MOODLEY
Contract type name	GDS Contract
Purpose of contract	General
Contract start date	01/10/2014
Contract end date	

18/19 Contracted general activity (UDA)	14,085
Carry forward general activity (UDA)	109
18/19 Contracted orthodontic activity (UOA)	0
Carry forward orthodontic activity (UOA)	0
Baseline contract value	£300,754.19

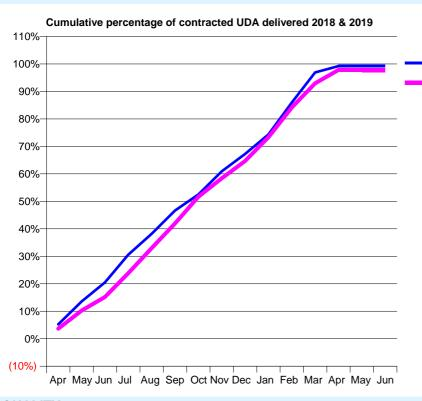
ACCESS*





2018

ACTIVITY



	Adjusted Scheduled Activ	ity (UDA)
Month	2018	2019
April	738	514
May	1,909	1,446
June	2,887	2,142
July	4,308	3,361
August	5,382	4,647
September	6,571	5,907
October	7,395	7,277
November	8,582	8,223
December	9,471	9,108
January	10,472	10,327
February	12,104	11,853
March	13,651	13,088
April	13,976	13,777
May	13,976	13,774
June	13,976	13,774

QUALITY

	Quantity	Base Number	Contract	AT	Region	England
% of FP17s for the same patient ID Re-attending within 3 months - Children	76	1,318	5.8%	9.8%	11.5%	11.8%
% of FP17s for the same patient ID Re-attending within 3 months - Adults	747	4,674	16.0%	14.8%	15.2%	15.7%
% of FP17s for the same patient ID Re-attending between 3 & 9 months - Children	733	1,318	55.6%	53.3%	60.2%	58.9%
% of FP17s for the same patient ID Re-attending between 3 & 9 months - Adults	2,227	4,674	47.6%	47.6%	51.8%	50.8%
% of FP17s for Band 1 Urgent Courses	177	5,677	3.1%	8.0%	8.1%	9.1%
% of FP17s Relating to Free Repair or Replacements	91	5,677	1.6%	0.7%	0.8%	0.8%
% of FP17s Relating to Continuations	180	5,677	3.2%	0.8%	0.9%	0.9%
% of Patients satisfied with the dentistry they have received	2	2	N/A	91.9%	92.7%	92.5%
% of Patients satisfied with the time they had to wait for an appointment	2	2	N/A	89.6%	87.4%	87.0%

^{*} This is based on patients treated on this contract for their most recent course of treatment.

Figures in italics indicate the base number of FP17s or Patient Questionnaire responses are less than 100. N/A is shown where the base number of responses is less than 10 during the period. % is calculated as Quantity/Base number*100

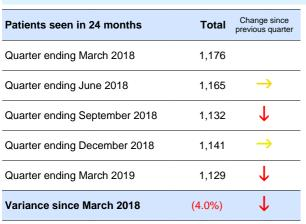


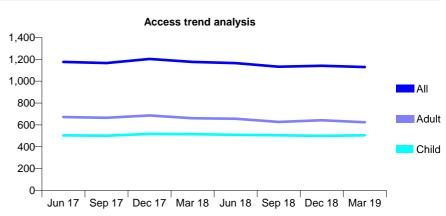
Q54 - Vital Signs At a Glance Contract Report for 345636/0001 - Year end March 2019

Name or company name	MS F FARSHAD
Contract type name	GDS Contract
Purpose of contract	General
Contract start date	01/04/2006
Contract end date	

18/19 Contracted general activity (UDA)	3,655
Carry forward general activity (UDA)	20
18/19 Contracted orthodontic activity (UOA)	0
Carry forward orthodontic activity (UOA)	0
Baseline contract value	£93,297.99

ACCESS*

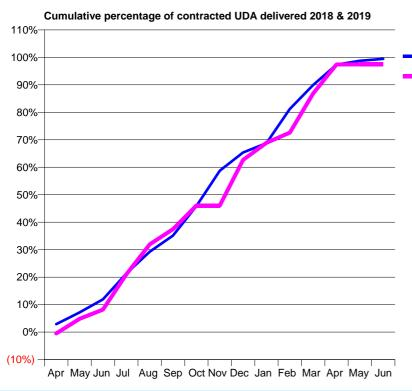




2018

2019

ACTIVITY



	Adjusted Scheduled Activ	ity (UDA)
Month	2018	2019
April	106	-18
May	263	178
June	436	299
July	778	768
August	1,069	1,167
September	1,284	1,369
October	1,676	1,683
November	2,147	1,683
December	2,389	2,291
January	2,514	2,518
February	2,969	2,653
March	3,286	3,174
April	3,558	3,559
May	3,608	3,560
June	3,634	3,560

46.1						
	Quantity	Base Number	Contract	AT	Region	England
% of FP17s for the same patient ID Re-attending within 3 months - Children	43	845	5.1%	9.8%	11.5%	11.8%
% of FP17s for the same patient ID Re-attending within 3 months - Adults	84	794	10.6%	14.8%	15.2%	15.7%
% of FP17s for the same patient ID Re-attending between 3 & 9 months - Children	560	845	66.3%	53.3%	60.2%	58.9%
% of FP17s for the same patient ID Re-attending between 3 & 9 months - Adults	468	794	58.9%	47.6%	51.8%	50.8%
% of FP17s for Band 1 Urgent Courses	148	1,739	8.5%	8.0%	8.1%	9.1%
% of FP17s Relating to Free Repair or Replacements	3	1,739	0.2%	0.7%	0.8%	0.8%
% of FP17s Relating to Continuations	1	1,739	0.1%	0.8%	0.9%	0.9%
% of Patients satisfied with the dentistry they have received	0	0	N/A	91.9%	92.7%	92.5%
% of Patients satisfied with the time they had to wait for an appointment	0	0	N/A	89.6%	87.4%	87.0%

^{*} This is based on patients treated on this contract for their most recent course of treatment.

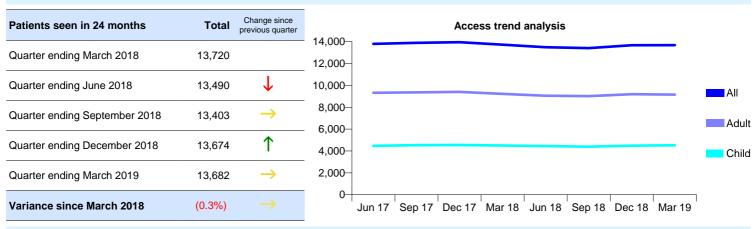


Q54 - Vital Signs At a Glance Contract Report for 345865/0001 - Year end March 2019

Name or company name	Sherwood Dental Practice	
Contract type name	GDS Contract	
Purpose of contract	General	
Contract start date	01/04/2006	
Contract end date		

18/19 Contracted general activity (UDA)	31,270
Carry forward general activity (UDA)	54
18/19 Contracted orthodontic activity (UOA)	0
Carry forward orthodontic activity (UOA)	0
Baseline contract value	£771,194.96

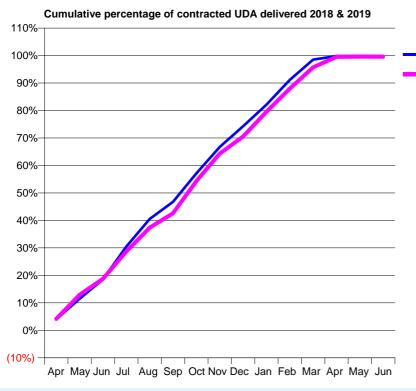
ACCESS*



2018

2019

ACTIVITY



	Adjusted Scheduled Acti	ivity (UDA)
Month	2018	2019
April	1,260	1,305
May	3,595	4,048
June	5,793	5,862
July	9,529	8,967
August	12,674	11,680
September	14,621	13,319
October	17,870	16,982
November	20,871	20,111
December	23,215	22,047
January	25,678	24,865
February	28,500	27,502
March	30,802	29,923
April	31,216	31,121
May	31,225	31,135
June	31,215	31,132

	Quantity	Base Number	Contract	AT	Region	England
% of FP17s for the same patient ID Re-attending within 3 months - Children	254	5,975	4.3%	9.8%	11.5%	11.8%
% of FP17s for the same patient ID Re-attending within 3 months - Adults	804	10,239	7.9%	14.8%	15.2%	15.7%
% of FP17s for the same patient ID Re-attending between 3 & 9 months - Children	3,095	5,975	51.8%	53.3%	60.2%	58.9%
% of FP17s for the same patient ID Re-attending between 3 & 9 months - Adults	4,749	10,239	46.4%	47.6%	51.8%	50.8%
% of FP17s for Band 1 Urgent Courses	769	16,490	4.7%	8.0%	8.1%	9.1%
% of FP17s Relating to Free Repair or Replacements	101	16,490	0.6%	0.7%	0.8%	0.8%
% of FP17s Relating to Continuations	52	16,490	0.3%	0.8%	0.9%	0.9%
% of Patients satisfied with the dentistry they have received	3	3	N/A	91.9%	92.7%	92.5%
% of Patients satisfied with the time they had to wait for an appointment	2	3	N/A	89.6%	87.4%	87.0%

^{*} This is based on patients treated on this contract for their most recent course of treatment.

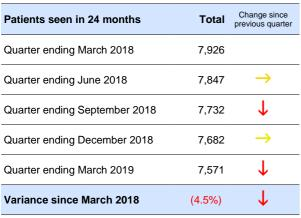


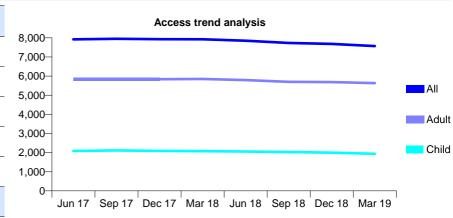
Q54 - Vital Signs At a Glance Contract Report for 345962/0001 - Year end March 2019

Name or company name	MR JS DOSANJH
Contract type name	GDS Contract
Purpose of contract	General
Contract start date	01/04/2006
Contract end date	

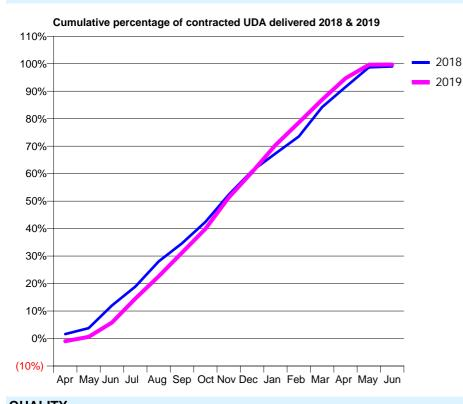
18/19 Contracted general activity (UDA)	20,414
Carry forward general activity (UDA)	204
18/19 Contracted orthodontic activity (UOA)	0
Carry forward orthodontic activity (UOA)	0
Baseline contract value	£506,452.30

ACCESS*





ACTIVITY



	Adjusted Scheduled Activity (UDA)		
Month	2018	2019	
April	329	-204	
May	769	123	
June	2,455	1,187	
July	3,855	2,963	
August	5,730	4,626	
September	7,074	6,380	
October	8,663	8,142	
November	10,686	10,468	
December	12,449	12,362	
January	13,746	14,366	
February	15,009	16,042	
March	17,192	17,744	
April	18,683	19,333	
May	20,144	20,343	
June	20,210	20,353	

QUALITY Quantity **Base Number** Contract ΑT Region **England** 9.8% % of FP17s for the same patient ID Re-attending within 3 months - Children 5.3% 11.5% 11.8% 132 2,511 % of FP17s for the same patient ID Re-attending within 3 months - Adults 1,263 8,251 15.3% 14.8% 15.2% 15.7% % of FP17s for the same patient ID Re-attending between 3 $\&\,9$ months - Children 60.2% 58.9% 1,411 2,511 56.2% 53.3% % of FP17s for the same patient ID Re-attending between 3 & 9 months - Adults 4,807 58.3% 47.6% 51.8% 50.8% 8,251 % of FP17s for Band 1 Urgent Courses 946 10,581 8.9% 8.0% 8.1% 9.1% % of FP17s Relating to Free Repair or Replacements 106 0.7% 10,581 1.0% 0.8% 0.8% % of FP17s Relating to Continuations 32 10.581 0.3% 0.8% 0.9% 0.9% % of Patients satisfied with the dentistry they have received 3 N/A 91.9% 92.7% 92.5% 3 % of Patients satisfied with the time they had to wait for an appointment 3 N/A 89.6% 87.4% 87.0%

^{*} This is based on patients treated on this contract for their most recent course of treatment.

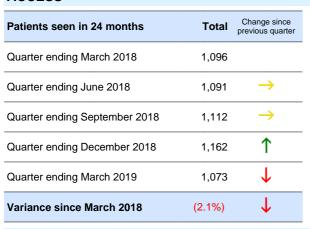


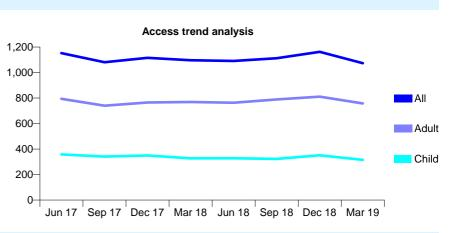
Q54 - Vital Signs At a Glance Contract Report for 358223/0001 - Year end March 2019

Name or company name	MR F YASSIN
Contract type name	GDS Contract
Purpose of contract	General
Contract start date	01/04/2006
Contract end date	

18/19 Contracted general activity (UDA)	2,761
Carry forward general activity (UDA)	-55
18/19 Contracted orthodontic activity (UOA)	0
Carry forward orthodontic activity (UOA)	0
Baseline contract value	£74,407.50

ACCESS*

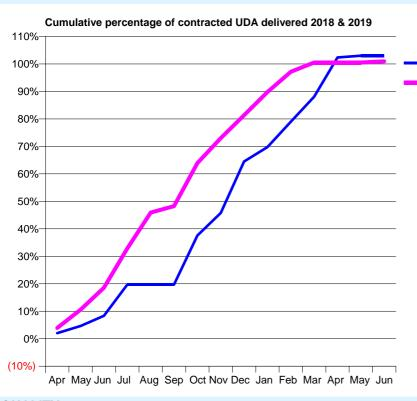




2018

2019

ACTIVITY



	Adjusted Scheduled Activity (UDA)		
Month	2018	2019	
April	56	108	
May	128	293	
June	231	513	
July	544	908	
August	544	1,267	
September	544	1,331	
October	1,037	1,764	
November	1,264	2,016	
December	1,781	2,246	
January	1,925	2,478	
February	2,180	2,682	
March	2,431	2,775	
April	2,826	2,775	
May	2,844	2,775	
June	2,844	2,787	

	Quantity	Base Number	Contract	AT	Region	England
% of FP17s for the same patient ID Re-attending within 3 months - Children	16	299	5.4%	9.8%	11.5%	11.8%
% of FP17s for the same patient ID Re-attending within 3 months - Adults	132	764	17.3%	14.8%	15.2%	15.7%
% of FP17s for the same patient ID Re-attending between 3 & 9 months - Children	47	299	15.7%	53.3%	60.2%	58.9%
% of FP17s for the same patient ID Re-attending between 3 & 9 months - Adults	139	764	18.2%	47.6%	51.8%	50.8%
% of FP17s for Band 1 Urgent Courses	41	942	4.4%	8.0%	8.1%	9.1%
% of FP17s Relating to Free Repair or Replacements	0	942	0.0%	0.7%	0.8%	0.8%
% of FP17s Relating to Continuations	3	942	0.3%	0.8%	0.9%	0.9%
% of Patients satisfied with the dentistry they have received	0	0	N/A	91.9%	92.7%	92.5%
% of Patients satisfied with the time they had to wait for an appointment	0	0	N/A	89.6%	87.4%	87.0%

^{*} This is based on patients treated on this contract for their most recent course of treatment.



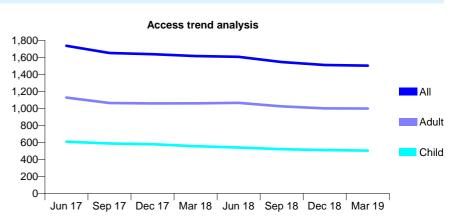
Q54 - Vital Signs At a Glance Contract Report for 361690/0001 - Year end March 2019

Name or company name	MR M AGGARWAL
Contract type name	GDS Contract
Purpose of contract	General
Contract start date	01/04/2006
Contract end date	

18/19 Contracted general activity (UDA)	3,955
Carry forward general activity (UDA)	0
18/19 Contracted orthodontic activity (UOA)	0
Carry forward orthodontic activity (UOA)	0
Baseline contract value	£101,026.57

ACCESS*

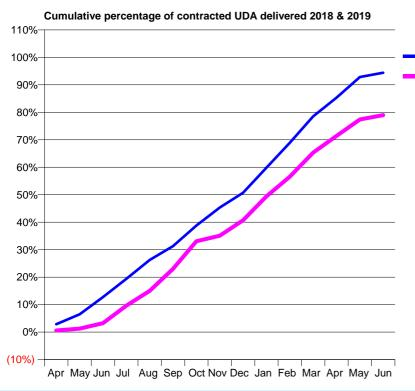




2018

2019

ACTIVITY



Adjusted Scheduled Activity (UDA)				
Month	2018	2019		
April	114	23		
May	257	50		
June	504	128		
July	767	381		
August	1,039	594		
September	1,238	911		
October	1,534	1,308		
November	1,793	1,388		
December	2,005	1,610		
January	2,367	1,954		
February	2,726	2,237		
March	3,104	2,583		
April	3,374	2,824		
May	3,672	3,061		
June	3,734	3,123		

QUALITY

46.1						
	Quantity	Base Number	Contract	AT	Region	England
% of FP17s for the same patient ID Re-attending within 3 months - Children	25	532	4.7%	9.8%	11.5%	11.8%
% of FP17s for the same patient ID Re-attending within 3 months - Adults	71	1,010	7.0%	14.8%	15.2%	15.7%
% of FP17s for the same patient ID Re-attending between 3 & 9 months - Children	234	532	44.0%	53.3%	60.2%	58.9%
% of FP17s for the same patient ID Re-attending between 3 & 9 months - Adults	399	1,010	39.5%	47.6%	51.8%	50.8%
% of FP17s for Band 1 Urgent Courses	79	1,465	5.4%	8.0%	8.1%	9.1%
% of FP17s Relating to Free Repair or Replacements	8	1,465	0.5%	0.7%	0.8%	0.8%
% of FP17s Relating to Continuations	0	1,465	0.0%	0.8%	0.9%	0.9%
% of Patients satisfied with the dentistry they have received	2	3	N/A	91.9%	92.7%	92.5%
% of Patients satisfied with the time they had to wait for an appointment	2	3	N/A	89.6%	87.4%	87.0%

^{*} This is based on patients treated on this contract for their most recent course of treatment.

Figures in italics indicate the base number of FP17s or Patient Questionnaire responses are less than 100. N/A is shown where the base number of responses is less than 10 during the period. % is calculated as Quantity/Base number*100

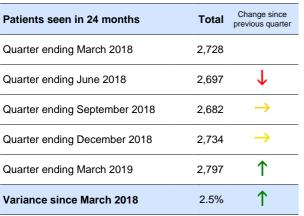


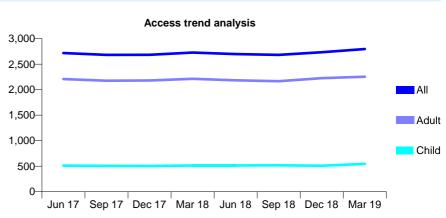
Q54 - Vital Signs At a Glance Contract Report for 372471/0001 - Year end March 2019

Name or company name	A Nandra & E Kara Partnership
Contract type name	GDS Contract
Purpose of contract	General
Contract start date	01/07/2015
Contract end date	

18/19 Contracted general activity (UDA)	8,492
Carry forward general activity (UDA)	-93
18/19 Contracted orthodontic activity (UOA)	0
Carry forward orthodontic activity (UOA)	0
Baseline contract value	£284,198.65

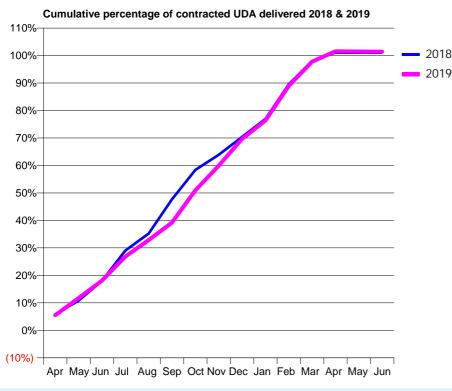
ACCESS*





2019

ACTIVITY



Adjusted Scheduled Activity (UDA)				
Month	2018	2019		
April	496	468		
May	919	998		
June	1,526	1,535		
July	2,465	2,277		
August	2,991	2,790		
September	4,051	3,331		
October	4,958	4,327		
November	5,426	5,090		
December	5,974	5,913		
January	6,532	6,485		
February	7,605	7,554		
March	8,321	8,304		
April	8,584	8,623		
May	8,585	8,614		
June	8,585	8,611		

	Quantity	Base Number	Contract	AT	Region	England
% of FP17s for the same patient ID Re-attending within 3 months - Children	49	753	6.5%	9.8%	11.5%	11.8%
% of FP17s for the same patient ID Re-attending within 3 months - Adults	417	2,980	14.0%	14.8%	15.2%	15.7%
% of FP17s for the same patient ID Re-attending between 3 & 9 months - Children	406	753	53.9%	53.3%	60.2%	58.9%
% of FP17s for the same patient ID Re-attending between 3 & 9 months - Adults	1,424	2,980	47.8%	47.6%	51.8%	50.8%
% of FP17s for Band 1 Urgent Courses	291	3,795	7.7%	8.0%	8.1%	9.1%
% of FP17s Relating to Free Repair or Replacements	33	3,795	0.9%	0.7%	0.8%	0.8%
% of FP17s Relating to Continuations	18	3,795	0.5%	0.8%	0.9%	0.9%
% of Patients satisfied with the dentistry they have received	0	0	N/A	91.9%	92.7%	92.5%
% of Patients satisfied with the time they had to wait for an appointment	0	0	N/A	89.6%	87.4%	87.0%

^{*} This is based on patients treated on this contract for their most recent course of treatment.



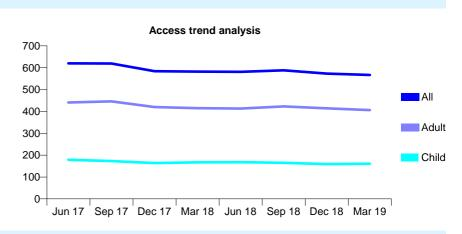
Q54 - Vital Signs At a Glance Contract Report for 564192/0001 - Year end March 2019

Name or company name	MR PJ ROBERTS
Contract type name	GDS Contract
Purpose of contract	General
Contract start date	01/04/2006
Contract end date	

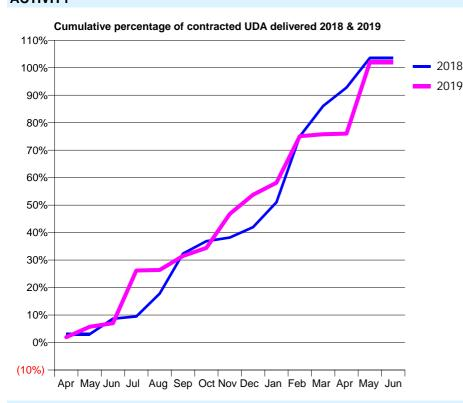
18/19 Contracted general activity (UDA)	1,393
Carry forward general activity (UDA)	-27
18/19 Contracted orthodontic activity (UOA)	0
Carry forward orthodontic activity (UOA)	0
Baseline contract value	£31,696.77

ACCESS*

Patients seen in 24 months	Total	Change since previous quarter
Quarter ending March 2018	582	
Quarter ending June 2018	581	\rightarrow
Quarter ending September 2018	588	\rightarrow
Quarter ending December 2018	573	1
Quarter ending March 2019	567	1
Variance since March 2018	(2.6%)	Ţ



ACTIVITY



	Adjusted Scheduled Activ	ity (UDA)
Month	2018	2019
April	42	27
May	42	80
June	121	98
July	132	365
August	248	368
September	451	439
October	514	480
November	532	652
December	585	749
January	711	810
February	1,045	1,046
March	1,199	1,056
April	1,292	1,059
May	1,443	1,421
June	1,443	1,421

QUALITY Quantity **Base Number** Contract ΑT Region **England** 9.8% % of FP17s for the same patient ID Re-attending within 3 months - Children 2.7% 11.5% 11.8% 6 220 15.7% % of FP17s for the same patient ID Re-attending within 3 months - Adults 38 366 10.4% 14.8% 15.2% % of FP17s for the same patient ID Re-attending between 3 & 9 months - Children 60.2% 58.9% 139 220 63.2% 53.3% % of FP17s for the same patient ID Re-attending between 3 & 9 months - Adults 139 38.0% 47.6% 51.8% 50.8% 366 % of FP17s for Band 1 Urgent Courses 0 629 0.0% 8.0% 8.1% 9.1% % of FP17s Relating to Free Repair or Replacements 629 0.7% 0.8% 4 0.6% 0.8% % of FP17s Relating to Continuations 0 629 0.0% 0.8% 0.9% 0.9% % of Patients satisfied with the dentistry they have received 0 0 N/A 91.9% 92.7% 92.5% % of Patients satisfied with the time they had to wait for an appointment 0 N/A 89.6% 87.4% 87.0%

^{*} This is based on patients treated on this contract for their most recent course of treatment.



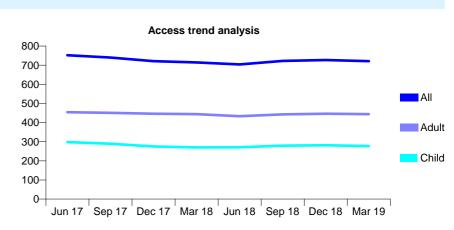
Q54 - Vital Signs At a Glance Contract Report for 565032/0001 - Year end March 2019

Name or company name	MR P CASASOLA
Contract type name	GDS Contract
Purpose of contract	General
Contract start date	01/04/2006
Contract end date	

18/19 Contracted general activity (UDA)	1,450
Carry forward general activity (UDA)	0
18/19 Contracted orthodontic activity (UOA)	0
Carry forward orthodontic activity (UOA)	0
Baseline contract value	£36,585.54

ACCESS*

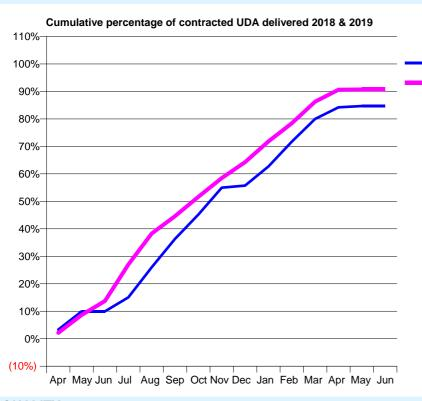
Patients seen in 24 months	Total	Change since previous quarter
Quarter ending March 2018	714	
Quarter ending June 2018	704	1
Quarter ending September 2018	722	1
Quarter ending December 2018	727	\rightarrow
Quarter ending March 2019	721	\rightarrow
Variance since March 2018	1.0%	\rightarrow



2018

2019

ACTIVITY



	Adjusted Scheduled Activity (UDA)				
Month	2018	2019			
April	48	31			
May	144	125			
June	144	199			
July	218	391			
August	377	555			
September	527	647			
October	655	749			
November	797	848			
December	808	932			
January	909	1,041			
February	1,040	1,137			
March	1,160	1,251			
April	1,221	1,314			
May	1,228	1,315			
June	1,228	1,315			

	Quantity	Base Number	Contract	AT	Region	England
% of FP17s for the same patient ID Re-attending within 3 months - Children	13	380	3.4%	9.8%	11.5%	11.8%
% of FP17s for the same patient ID Re-attending within 3 months - Adults	48	490	9.8%	14.8%	15.2%	15.7%
% of FP17s for the same patient ID Re-attending between 3 & 9 months - Children	213	380	56.1%	53.3%	60.2%	58.9%
% of FP17s for the same patient ID Re-attending between 3 & 9 months - Adults	242	490	49.4%	47.6%	51.8%	50.8%
% of FP17s for Band 1 Urgent Courses	0	874	0.0%	8.0%	8.1%	9.1%
% of FP17s Relating to Free Repair or Replacements	3	874	0.3%	0.7%	0.8%	0.8%
% of FP17s Relating to Continuations	0	874	0.0%	0.8%	0.9%	0.9%
% of Patients satisfied with the dentistry they have received	0	0	N/A	91.9%	92.7%	92.5%
% of Patients satisfied with the time they had to wait for an appointment	0	0	N/A	89.6%	87.4%	87.0%

^{*} This is based on patients treated on this contract for their most recent course of treatment.

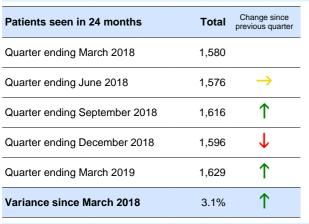


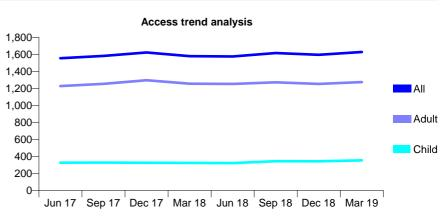
Q54 - Vital Signs At a Glance Contract Report for 568724/0001 - Year end March 2019

Name or company name	MR MD SEGELOV
Contract type name	GDS Contract
Purpose of contract	General
Contract start date	01/04/2006
Contract end date	

18/19 Contracted general activity (UDA)	3,197
Carry forward general activity (UDA)	-62
18/19 Contracted orthodontic activity (UOA)	0
Carry forward orthodontic activity (UOA)	0
Baseline contract value	£87,019.07

ACCESS*

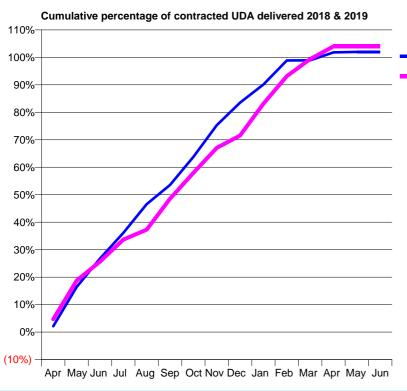




2018

2019

ACTIVITY



	Adjusted Scheduled Activ	ity (UDA)
Month	2018	2019
April	69	150
May	525	600
June	855	820
July	1,154	1,076
August	1,489	1,192
September	1,712	1,552
October	2,039	1,852
November	2,407	2,144
December	2,670	2,286
January	2,881	2,657
February	3,161	2,978
March	3,163	3,176
April	3,254	3,324
May	3,260	3,324
June	3,260	3,324

407.						
	Quantity	Base Number	Contract	AT	Region	England
% of FP17s for the same patient ID Re-attending within 3 months - Children	13	428	3.0%	9.8%	11.5%	11.8%
% of FP17s for the same patient ID Re-attending within 3 months - Adults	94	1,411	6.7%	14.8%	15.2%	15.7%
% of FP17s for the same patient ID Re-attending between 3 & 9 months - Children	195	428	45.6%	53.3%	60.2%	58.9%
% of FP17s for the same patient ID Re-attending between 3 & 9 months - Adults	706	1,411	50.0%	47.6%	51.8%	50.8%
% of FP17s for Band 1 Urgent Courses	99	1,851	5.3%	8.0%	8.1%	9.1%
% of FP17s Relating to Free Repair or Replacements	2	1,851	0.1%	0.7%	0.8%	0.8%
% of FP17s Relating to Continuations	0	1,851	0.0%	0.8%	0.9%	0.9%
% of Patients satisfied with the dentistry they have received	0	0	N/A	91.9%	92.7%	92.5%
% of Patients satisfied with the time they had to wait for an appointment	0	0	N/A	89.6%	87.4%	87.0%

^{*} This is based on patients treated on this contract for their most recent course of treatment.

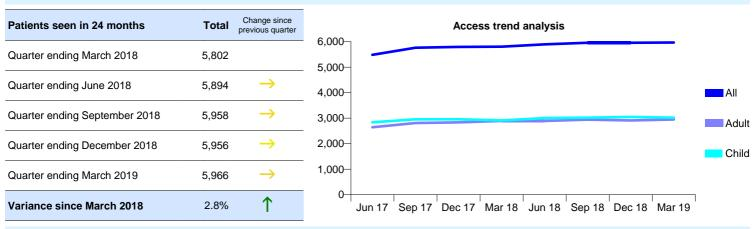


Q54 - Vital Signs At a Glance Contract Report for 570192/0002 - Year end March 2019

Name or company name	Mr A Solanki & Miss K Solanki
Contract type name	GDS Contract
Purpose of contract	General
Contract start date	01/04/2006
Contract end date	

18/19 Contracted general activity (UDA)	16,425
Carry forward general activity (UDA)	-328
18/19 Contracted orthodontic activity (UOA)	0
Carry forward orthodontic activity (UOA)	0
Baseline contract value	£483,944.87

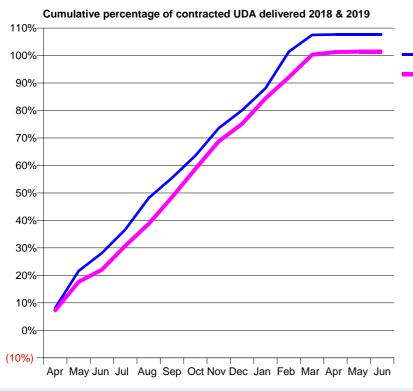
ACCESS*



2018

2019

ACTIVITY



	Adjusted Scheduled Activity (UDA)		
Month	2018	2019	
April	1,279	1,197	
May	3,369	2,894	
June	4,393	3,631	
July	5,729	5,053	
August	7,520	6,362	
September	8,659	7,963	
October	9,924	9,648	
November	11,484	11,293	
December	12,502	12,338	
January	13,747	13,861	
February	15,829	15,119	
March	16,781	16,476	
April	16,803	16,634	
May	16,803	16,652	
June	16,804	16,652	

	Quantity	Base Number	Contract	AT	Region	England
% of FP17s for the same patient ID Re-attending within 3 months - Children	246	4,353	5.7%	9.8%	11.5%	11.8%
% of FP17s for the same patient ID Re-attending within 3 months - Adults	426	3,302	12.9%	14.8%	15.2%	15.7%
% of FP17s for the same patient ID Re-attending between 3 & 9 months - Children	2,368	4,353	54.4%	53.3%	60.2%	58.9%
% of FP17s for the same patient ID Re-attending between 3 & 9 months - Adults	1,411	3,302	42.7%	47.6%	51.8%	50.8%
% of FP17s for Band 1 Urgent Courses	616	7,236	8.5%	8.0%	8.1%	9.1%
% of FP17s Relating to Free Repair or Replacements	0	7,236	0.0%	0.7%	0.8%	0.8%
% of FP17s Relating to Continuations	16	7,236	0.2%	0.8%	0.9%	0.9%
% of Patients satisfied with the dentistry they have received	2	3	N/A	91.9%	92.7%	92.5%
% of Patients satisfied with the time they had to wait for an appointment	3	3	N/A	89.6%	87.4%	87.0%

^{*} This is based on patients treated on this contract for their most recent course of treatment.

Figures in italics indicate the base number of FP17s or Patient Questionnaire responses are less than 100. N/A is shown where the base number of responses is less than 10 during the period. % is calculated as Quantity/Base number*100



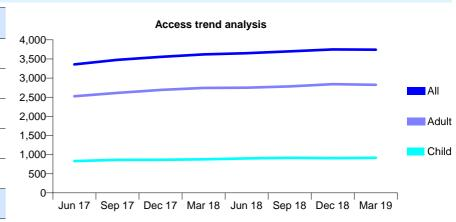
Q54 - Vital Signs At a Glance Contract Report for 576530/0001 - Year end March 2019

Name or company name	MR AK PAL
Contract type name	GDS Contract
Purpose of contract	General
Contract start date	01/04/2006
Contract and date	

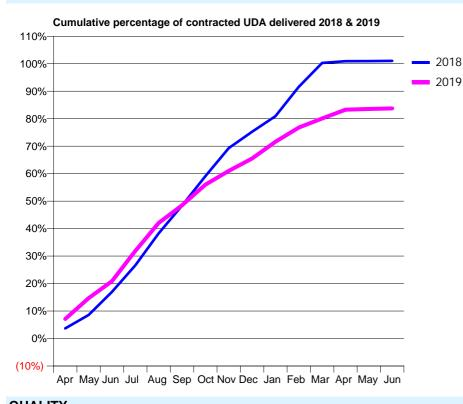
18/19 Contracted general activity (UDA)	6,708
Carry forward general activity (UDA)	-68
18/19 Contracted orthodontic activity (UOA)	0
Carry forward orthodontic activity (UOA)	0
Baseline contract value	£225,660.87

ACCESS*





ACTIVITY



	Adjusted Scheduled Activity (UDA)		
Month	2018	2019	
April	247	477	
May	575	986	
June	1,139	1,398	
July	1,786	2,138	
August	2,568	2,823	
September	3,243	3,252	
October	3,962	3,757	
November	4,649	4,092	
December	5,047	4,395	
January	5,429	4,803	
February	6,144	5,149	
March	6,727	5,371	
April	6,769	5,586	
May	6,772	5,603	
June	6,777	5,617	

QUALITY Quantity **Base Number** Contract ΑT Region **England** % of FP17s for the same patient ID Re-attending within 3 months - Children 7.2% 9.8% 11.5% 11.8% 84 1,162 % of FP17s for the same patient ID Re-attending within 3 months - Adults 324 2,669 12.1% 14.8% 15.2% 15.7% % of FP17s for the same patient ID Re-attending between 3 $\&\,9$ months - Children 575 1,162 49.5% 53.3% 60.2% 58.9% % of FP17s for the same patient ID Re-attending between 3 & 9 months - Adults 35.6% 47.6% 51.8% 50.8% 950 2,669 % of FP17s for Band 1 Urgent Courses 273 3,201 8.5% 8.0% 8.1% 9.1% % of FP17s Relating to Free Repair or Replacements 0.7% 0.7% 23 3,201 0.8% 0.8% % of FP17s Relating to Continuations 13 3.201 0.4% 0.8% 0.9% 0.9% % of Patients satisfied with the dentistry they have received 2 2 N/A 91.9% 92.7% 92.5% % of Patients satisfied with the time they had to wait for an appointment 2 N/A 89.6% 87.4% 87.0%

^{*} This is based on patients treated on this contract for their most recent course of treatment.



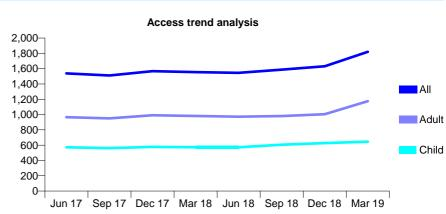
Q54 - Vital Signs At a Glance Contract Report for 577820/0001 - Year end March 2019

Name or company name	Novos Dental Clinic
Contract type name	GDS Contract
Purpose of contract	General
Contract start date	01/04/2006
Contract end date	

18/19 Contracted general activity (UDA)	7,540
Carry forward general activity (UDA)	-77
18/19 Contracted orthodontic activity (UOA)	0
Carry forward orthodontic activity (UOA)	0
Baseline contract value	£226,851.83

ACCESS*

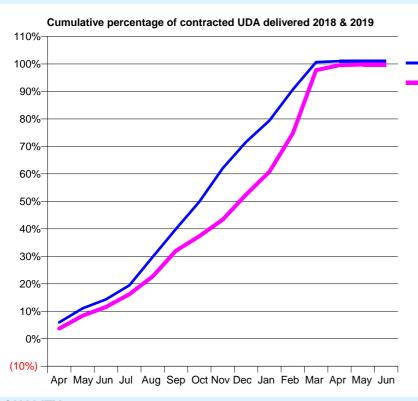
Patients seen in 24 months	Total	Change since previous quarter
Quarter ending March 2018	1,554	
Quarter ending June 2018	1,545	\rightarrow
Quarter ending September 2018	1,587	1
Quarter ending December 2018	1,631	1
Quarter ending March 2019	1,820	1
Variance since March 2018	17.1%	1



2018

2019

ACTIVITY



	Adjusted Scheduled Activ	ity (UDA)
Month	2018	2019
April	448	277
May	833	632
June	1,079	872
July	1,463	1,219
August	2,244	1,710
September	3,015	2,415
October	3,761	2,814
November	4,679	3,269
December	5,399	3,952
January	5,986	4,581
February	6,836	5,633
March	7,588	7,369
April	7,617	7,505
May	7,617	7,523
June	7,617	7,523

QUALITY

	Quantity	Base Number	Contract	AT	Region	England
% of FP17s for the same patient ID Re-attending within 3 months - Children	29	831	3.5%	9.8%	11.5%	11.8%
% of FP17s for the same patient ID Re-attending within 3 months - Adults	128	1,367	9.4%	14.8%	15.2%	15.7%
% of FP17s for the same patient ID Re-attending between 3 & 9 months - Children	432	831	52.0%	53.3%	60.2%	58.9%
% of FP17s for the same patient ID Re-attending between 3 & 9 months - Adults	510	1,367	37.3%	47.6%	51.8%	50.8%
% of FP17s for Band 1 Urgent Courses	151	2,251	6.7%	8.0%	8.1%	9.1%
% of FP17s Relating to Free Repair or Replacements	1	2,251	0.0%	0.7%	0.8%	0.8%
% of FP17s Relating to Continuations	12	2,251	0.5%	0.8%	0.9%	0.9%
% of Patients satisfied with the dentistry they have received	1	1	N/A	91.9%	92.7%	92.5%
% of Patients satisfied with the time they had to wait for an appointment	0	1	N/A	89.6%	87.4%	87.0%

^{*} This is based on patients treated on this contract for their most recent course of treatment.

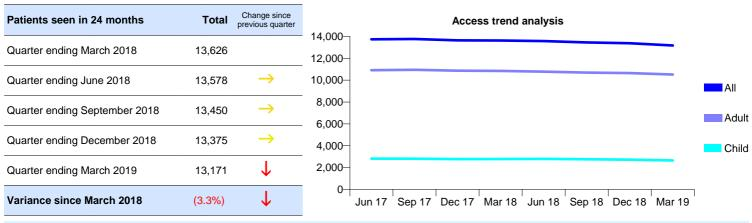


Q54 - Vital Signs At a Glance Contract Report for 619744/0004 - Year end March 2019

Name or company name	MR AM WILLIAMS
Contract type name	GDS Contract
Purpose of contract	General and Orthodontic
Contract start date	01/07/2012
Contract end date	

18/19 Contracted general activity (UDA)	42,273
Carry forward general activity (UDA)	0
18/19 Contracted orthodontic activity (UOA)	1,974
Carry forward orthodontic activity (UOA)	-17
Baseline contract value	£1,132,364.17

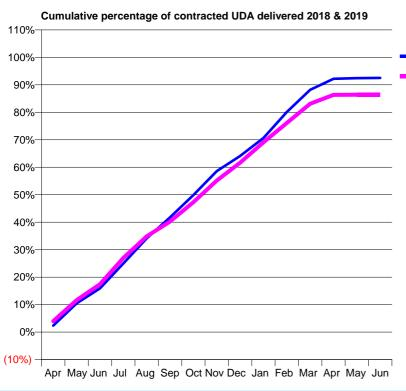
ACCESS*



2018

2019

ACTIVITY



	Adjusted Scheduled Act	ivity (UDA)
Month	2018	2019
April	1,003	1,693
May	4,428	4,915
June	6,737	7,373
July	10,558	11,415
August	14,420	14,737
September	17,653	17,001
October	21,085	19,987
November	24,759	23,310
December	27,092	26,051
January	29,852	29,204
February	33,854	32,176
March	37,274	35,127
April	38,966	36,492
May	39,072	36,521
June	39,096	36,525

COALIT						
	Quantity	Base Number	Contract	AT	Region	England
% of FP17s for the same patient ID Re-attending within 3 months - Children	536	4,301	12.5%	9.8%	11.5%	11.8%
% of FP17s for the same patient ID Re-attending within 3 months - Adults	2,950	16,661	17.7%	14.8%	15.2%	15.7%
% of FP17s for the same patient ID Re-attending between 3 & 9 months - Children	2,567	4,301	59.7%	53.3%	60.2%	58.9%
% of FP17s for the same patient ID Re-attending between 3 & 9 months - Adults	10,118	16,661	60.7%	47.6%	51.8%	50.8%
% of FP17s for Band 1 Urgent Courses	1,799	20,438	8.8%	8.0%	8.1%	9.1%
% of FP17s Relating to Free Repair or Replacements	367	20,438	1.8%	0.7%	0.8%	0.8%
% of FP17s Relating to Continuations	446	20,438	2.2%	0.8%	0.9%	0.9%
% of Patients satisfied with the dentistry they have received	10	10	100.0%	91.9%	92.7%	92.5%
% of Patients satisfied with the time they had to wait for an appointment	9	10	90.0%	89.6%	87.4%	87.0%

^{*} This is based on patients treated on this contract for their most recent course of treatment.



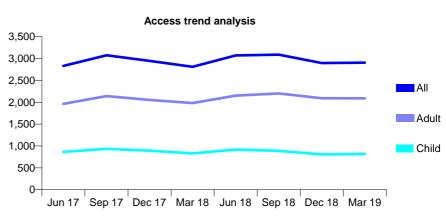
Q54 - Vital Signs At a Glance Contract Report for 629715/0001 - Year end March 2019

Name or company name	MR M GIBBONS
Contract type name	GDS Contract
Purpose of contract	General
Contract start date	01/04/2006
Contract end date	

18/19 Contracted general activity (UDA)	9,814
Carry forward general activity (UDA)	384
18/19 Contracted orthodontic activity (UOA)	0
Carry forward orthodontic activity (UOA)	0
Baseline contract value	£228,957.26

ACCESS*

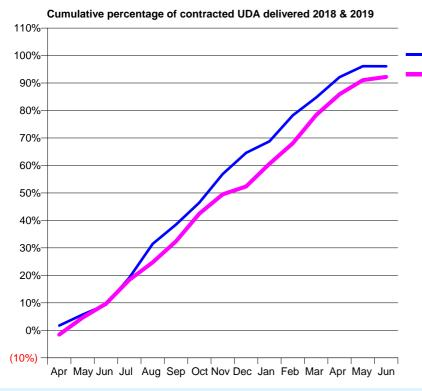




2018

2019

ACTIVITY



Month	2018	2019
	474	
April	171	-157
May	563	453
June	915	952
July	1,880	1,803
August	3,089	2,428
September	3,775	3,181
October	4,562	4,169
November	5,583	4,858
December	6,338	5,138
January	6,749	5,946
February	7,680	6,681
March	8,314	7,687
April	9,042	8,429
May	9,432	8,936
June	9,430	9,051

	Quantity	Base Number	Contract	AT	Region	England
% of FP17s for the same patient ID Re-attending within 3 months - Children	54	1,332	4.1%	9.8%	11.5%	11.8%
% of FP17s for the same patient ID Re-attending within 3 months - Adults	427	3,402	12.6%	14.8%	15.2%	15.7%
% of FP17s for the same patient ID Re-attending between 3 & 9 months - Children	669	1,332	50.2%	53.3%	60.2%	58.9%
% of FP17s for the same patient ID Re-attending between 3 & 9 months - Adults	1,572	3,402	46.2%	47.6%	51.8%	50.8%
% of FP17s for Band 1 Urgent Courses	234	4,862	4.8%	8.0%	8.1%	9.1%
% of FP17s Relating to Free Repair or Replacements	30	4,862	0.6%	0.7%	0.8%	0.8%
% of FP17s Relating to Continuations	62	4,862	1.3%	0.8%	0.9%	0.9%
% of Patients satisfied with the dentistry they have received	0	0	N/A	91.9%	92.7%	92.5%
% of Patients satisfied with the time they had to wait for an appointment	0	0	N/A	89.6%	87.4%	87.0%

^{*} This is based on patients treated on this contract for their most recent course of treatment.



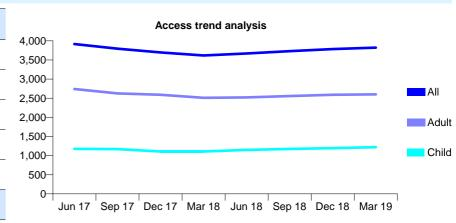
Q54 - Vital Signs At a Glance Contract Report for 629820/0001 - Year end March 2019

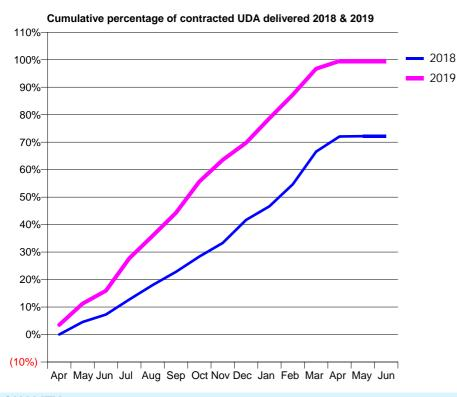
Name or company name	488 Smile Avenue
Contract type name	GDS Contract
Purpose of contract	General
Contract start date	01/04/2006
Contract end date	

18/19 Contracted general activity (UDA)	16,237
Carry forward general activity (UDA)	0
18/19 Contracted orthodontic activity (UOA)	0
Carry forward orthodontic activity (UOA)	0
Baseline contract value	£382,684.07

ACCESS*







	Adjusted Scheduled Activ	ity (UDA)
Month	2018	2019
April	0	570
May	739	1,828
June	1,182	2,592
July	2,070	4,506
August	2,926	5,838
September	3,706	7,192
October	4,610	9,036
November	5,410	10,323
December	6,771	11,328
January	7,579	12,780
February	8,879	14,168
March	10,807	15,703
April	11,700	16,161
May	11,721	16,161
June	11,721	16,161

QUALITY						
	Quantity	Base Number	Contract	AT	Region	England
% of FP17s for the same patient ID Re-attending within 3 months - Children	67	1,458	4.6%	9.8%	11.5%	11.8%
% of FP17s for the same patient ID Re-attending within 3 months - Adults	380	3,094	12.3%	14.8%	15.2%	15.7%
% of FP17s for the same patient ID Re-attending between 3 & 9 months - Children	613	1,458	42.0%	53.3%	60.2%	58.9%
% of FP17s for the same patient ID Re-attending between 3 & 9 months - Adults	1,383	3,094	44.7%	47.6%	51.8%	50.8%
% of FP17s for Band 1 Urgent Courses	377	4,463	8.4%	8.0%	8.1%	9.1%
% of FP17s Relating to Free Repair or Replacements	37	4,463	0.8%	0.7%	0.8%	0.8%
% of FP17s Relating to Continuations	17	4,463	0.4%	0.8%	0.9%	0.9%
% of Patients satisfied with the dentistry they have received	2	2	N/A	91.9%	92.7%	92.5%
% of Patients satisfied with the time they had to wait for an appointment	2	2	N/A	89.6%	87.4%	87.0%

^{*} This is based on patients treated on this contract for their most recent course of treatment.

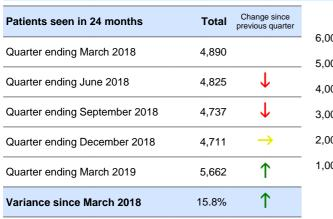


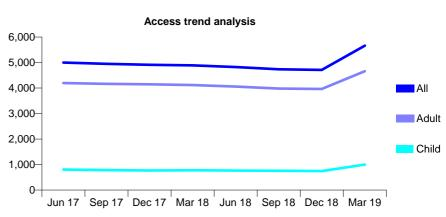
Q54 - Vital Signs At a Glance Contract Report for 630179/0001 - Year end March 2019

Name or company name	Blackheath Dental Practice
Contract type name	GDS Contract
Purpose of contract	General and Orthodontic
Contract start date	01/04/2006
Contract end date	

18/19 Contracted general activity (UDA)	13,502
Carry forward general activity (UDA)	-85
18/19 Contracted orthodontic activity (UOA)	395
Carry forward orthodontic activity (UOA)	7
Baseline contract value	£357,852.14

ACCESS*

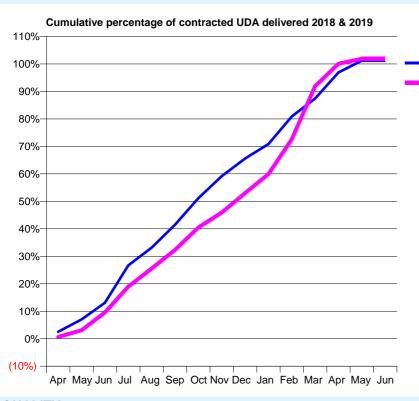




2018

2019

ACTIVITY



	Adjusted Scheduled Activ	rity (UDA)
Month	2018	2019
April	347	85
May	953	420
June	1,768	1,293
July	3,605	2,560
August	4,476	3,450
September	5,601	4,364
October	6,909	5,466
November	7,991	6,200
December	8,854	7,154
January	9,567	8,091
February	10,922	9,804
March	11,802	12,410
April	13,083	13,514
May	13,664	13,758
June	13,664	13,758

QUALITY

407.						
	Quantity	Base Number	Contract	AT	Region	England
% of FP17s for the same patient ID Re-attending within 3 months - Children	52	1,221	4.3%	9.8%	11.5%	11.8%
% of FP17s for the same patient ID Re-attending within 3 months - Adults	483	5,544	8.7%	14.8%	15.2%	15.7%
% of FP17s for the same patient ID Re-attending between 3 & 9 months - Children	498	1,221	40.8%	53.3%	60.2%	58.9%
% of FP17s for the same patient ID Re-attending between 3 & 9 months - Adults	2,551	5,544	46.0%	47.6%	51.8%	50.8%
% of FP17s for Band 1 Urgent Courses	218	6,640	3.3%	8.0%	8.1%	9.1%
% of FP17s Relating to Free Repair or Replacements	37	6,640	0.6%	0.7%	0.8%	0.8%
% of FP17s Relating to Continuations	43	6,640	0.6%	0.8%	0.9%	0.9%
% of Patients satisfied with the dentistry they have received	1	1	N/A	91.9%	92.7%	92.5%
% of Patients satisfied with the time they had to wait for an appointment	1	1	N/A	89.6%	87.4%	87.0%

^{*} This is based on patients treated on this contract for their most recent course of treatment.

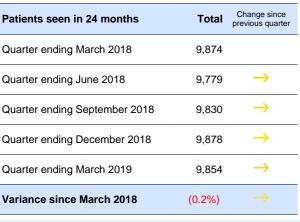


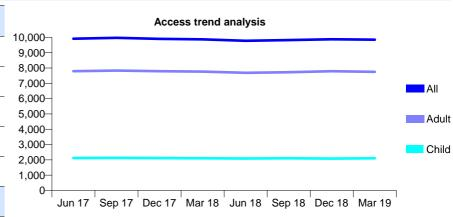
Q54 - Vital Signs At a Glance Contract Report for 631183/0001 - Year end March 2019

Name or company name	Mr Brij Dhody
Contract type name	GDS Contract
Purpose of contract	General
Contract start date	01/04/2006
Contract end date	

18/19 Contracted general activity (UDA)	26,410
Carry forward general activity (UDA)	-509
18/19 Contracted orthodontic activity (UOA)	0
Carry forward orthodontic activity (UOA)	0
Baseline contract value	£653,955.32

ACCESS*

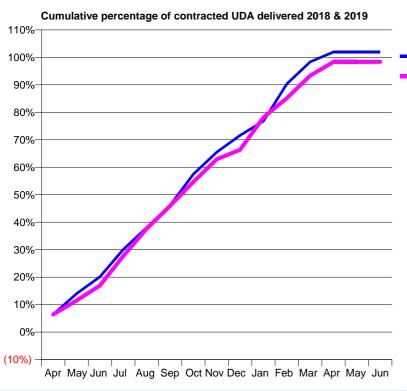




2018

2019

ACTIVITY



	Adjusted Scheduled Activ	rity (UDA)
Month	2018	2019
April	1,704	1,705
May	3,709	3,041
June	5,321	4,475
July	7,947	7,324
August	10,051	9,946
September	12,180	12,124
October	15,179	14,442
November	17,296	16,615
December	18,911	17,524
January	20,280	20,631
February	23,853	22,484
March	25,965	24,644
April	26,918	25,975
May	26,919	25,975
June	26,919	25,978

QUALITY

QO/LETT 1						
	Quantity	Base Number	Contract	AT	Region	England
% of FP17s for the same patient ID Re-attending within 3 months - Children	224	2,970	7.5%	9.8%	11.5%	11.8%
% of FP17s for the same patient ID Re-attending within 3 months - Adults	1,512	9,851	15.3%	14.8%	15.2%	15.7%
% of FP17s for the same patient ID Re-attending between 3 & 9 months - Children	1,557	2,970	52.4%	53.3%	60.2%	58.9%
% of FP17s for the same patient ID Re-attending between 3 & 9 months - Adults	4,842	9,851	49.2%	47.6%	51.8%	50.8%
% of FP17s for Band 1 Urgent Courses	436	11,865	3.7%	8.0%	8.1%	9.1%
% of FP17s Relating to Free Repair or Replacements	56	11,865	0.5%	0.7%	0.8%	0.8%
% of FP17s Relating to Continuations	213	11,865	1.8%	0.8%	0.9%	0.9%
% of Patients satisfied with the dentistry they have received	9	11	81.8%	91.9%	92.7%	92.5%
% of Patients satisfied with the time they had to wait for an appointment	10	11	90.9%	89.6%	87.4%	87.0%

^{*} This is based on patients treated on this contract for their most recent course of treatment.



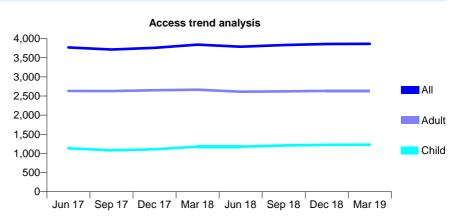
Q54 - Vital Signs At a Glance Contract Report for 638056/0001 - Year end March 2019

Name or company name	Lansdowne Dental	
Contract type name	GDS Contract	
Purpose of contract	General	
Contract start date	01/04/2006	
Contract end date		

18/19 Contracted general activity (UDA)	9,422
Carry forward general activity (UDA)	-61
18/19 Contracted orthodontic activity (UOA)	0
Carry forward orthodontic activity (UOA)	0
Baseline contract value	£251,161.77

ACCESS*

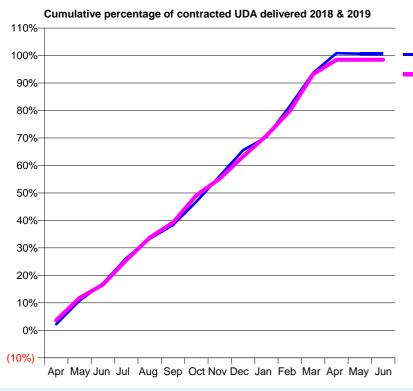




2018

2019

ACTIVITY



	Adjusted Scheduled Activ	ity (UDA)
Month	2018	2019
April	209	346
May	1,024	1,113
June	1,606	1,569
July	2,475	2,410
August	3,138	3,177
September	3,610	3,695
October	4,413	4,630
November	5,291	5,200
December	6,175	5,958
January	6,625	6,676
February	7,688	7,522
March	8,824	8,780
April	9,504	9,276
May	9,484	9,275
June	9,483	9,278

	Quantity	Base Number	Contract	AT	Region	England
% of FP17s for the same patient ID Re-attending within 3 months - Children	89	1,625	5.5%	9.8%	11.5%	11.8%
% of FP17s for the same patient ID Re-attending within 3 months - Adults	285	2,814	10.1%	14.8%	15.2%	15.7%
% of FP17s for the same patient ID Re-attending between 3 & 9 months - Children	832	1,625	51.2%	53.3%	60.2%	58.9%
% of FP17s for the same patient ID Re-attending between 3 & 9 months - Adults	1,171	2,814	41.6%	47.6%	51.8%	50.8%
% of FP17s for Band 1 Urgent Courses	157	4,426	3.5%	8.0%	8.1%	9.1%
% of FP17s Relating to Free Repair or Replacements	44	4,426	1.0%	0.7%	0.8%	0.8%
% of FP17s Relating to Continuations	6	4,426	0.1%	0.8%	0.9%	0.9%
% of Patients satisfied with the dentistry they have received	1	1	N/A	91.9%	92.7%	92.5%
% of Patients satisfied with the time they had to wait for an appointment	1	1	N/A	89.6%	87.4%	87.0%

^{*} This is based on patients treated on this contract for their most recent course of treatment.

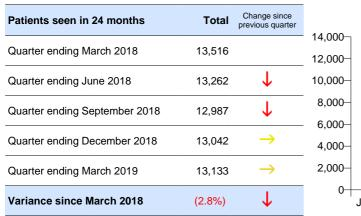


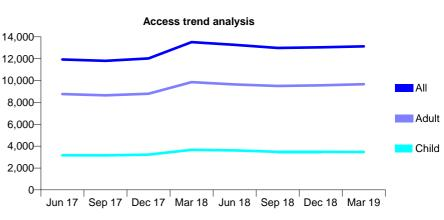
Q54 - Vital Signs At a Glance Contract Report for 638633/0001 - Year end March 2019

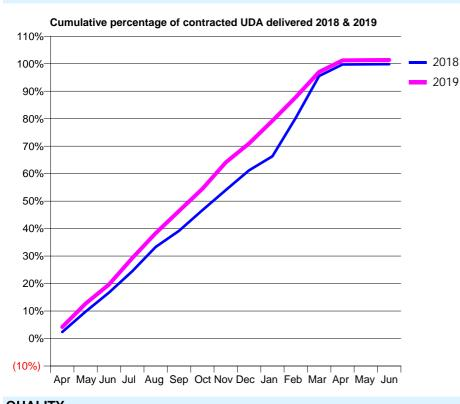
Name or company name	Balbir S Bhandal, Amrik S Bhandal & Baljit
Contract type name	GDS Contract
Purpose of contract	General
Contract start date	01/04/2006
Contract end date	

18/19 Contracted general activity (UDA)	45,033
Carry forward general activity (UDA)	69
18/19 Contracted orthodontic activity (UOA)	0
Carry forward orthodontic activity (UOA)	0
Baseline contract value	£1,207,187.75

ACCESS*







	Adjusted Scheduled Activ	ity (UDA)
Month	2018	2019
April	1,064	1,896
May	4,413	5,727
June	7,520	8,849
July	11,041	13,187
August	15,008	17,270
September	17,646	20,904
October	21,030	24,532
November	24,320	28,852
December	27,556	31,965
January	29,874	35,696
February	36,173	39,560
March	43,022	43,682
April	44,906	45,573
Мау	44,940	45,621
June	44,964	45,646

QUALITY						
	Quantity	Base Number	Contract	AT	Region	England
% of FP17s for the same patient ID Re-attending within 3 months - Children	221	4,143	5.3%	9.8%	11.5%	11.8%
% of FP17s for the same patient ID Re-attending within 3 months - Adults	1,328	10,779	12.3%	14.8%	15.2%	15.7%
% of FP17s for the same patient ID Re-attending between 3 & 9 months - Children	1,870	4,143	45.1%	53.3%	60.2%	58.9%
% of FP17s for the same patient ID Re-attending between 3 & 9 months - Adults	3,635	10,779	33.7%	47.6%	51.8%	50.8%
% of FP17s for Band 1 Urgent Courses	2,206	14,924	14.8%	8.0%	8.1%	9.1%
% of FP17s Relating to Free Repair or Replacements	160	14,924	1.1%	0.7%	0.8%	0.8%
% of FP17s Relating to Continuations	51	14,924	0.3%	0.8%	0.9%	0.9%
% of Patients satisfied with the dentistry they have received	3	4	N/A	91.9%	92.7%	92.5%
% of Patients satisfied with the time they had to wait for an appointment	2	4	N/A	89.6%	87.4%	87.0%

^{*} This is based on patients treated on this contract for their most recent course of treatment.



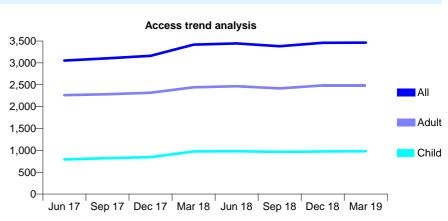
Q54 - Vital Signs At a Glance Contract Report for 638633/0002 - Year end March 2019

Name or company name	Balbir S Bhandal, Amrik S Bhandal & Baljit
Contract type name	GDS Contract
Purpose of contract	General
Contract start date	01/04/2006
Contract end date	

18/19 Contracted general activity (UDA)	9,867
Carry forward general activity (UDA)	-196
18/19 Contracted orthodontic activity (UOA)	0
Carry forward orthodontic activity (UOA)	0
Baseline contract value	£224,288.28

ACCESS*

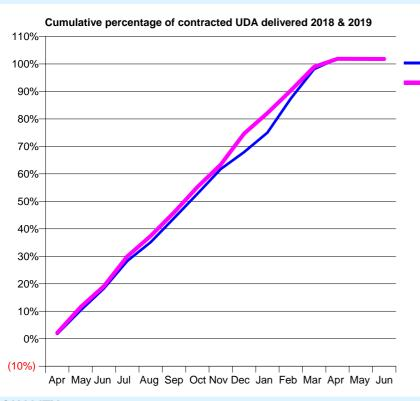




2018

2019

ACTIVITY



Adjusted Scheduled Activity (UDA)				
Month	2018	2019		
April	171	212		
May	1,019	1,136		
June	1,807	1,890		
July	2,792	2,958		
August	3,467	3,691		
September	4,329	4,533		
October	5,203	5,446		
November	6,092	6,256		
December	6,699	7,363		
January	7,401	8,101		
February	8,625	8,912		
March	9,681	9,764		
April	10,062	10,050		
May	10,063	10,045		
June	10,063	10,044		

QUALITY

	Quantity	Base Number	Contract	AT	Region	England
% of FP17s for the same patient ID Re-attending within 3 months - Children	14	1,056	1.3%	9.8%	11.5%	11.8%
% of FP17s for the same patient ID Re-attending within 3 months - Adults	117	2,667	4.4%	14.8%	15.2%	15.7%
% of FP17s for the same patient ID Re-attending between 3 & 9 months - Children	406	1,056	38.4%	53.3%	60.2%	58.9%
% of FP17s for the same patient ID Re-attending between 3 & 9 months - Adults	1,252	2,667	46.9%	47.6%	51.8%	50.8%
% of FP17s for Band 1 Urgent Courses	196	3,698	5.3%	8.0%	8.1%	9.1%
% of FP17s Relating to Free Repair or Replacements	15	3,698	0.4%	0.7%	0.8%	0.8%
% of FP17s Relating to Continuations	9	3,698	0.2%	0.8%	0.9%	0.9%
% of Patients satisfied with the dentistry they have received	3	3	N/A	91.9%	92.7%	92.5%
% of Patients satisfied with the time they had to wait for an appointment	3	3	N/A	89.6%	87.4%	87.0%

^{*} This is based on patients treated on this contract for their most recent course of treatment.



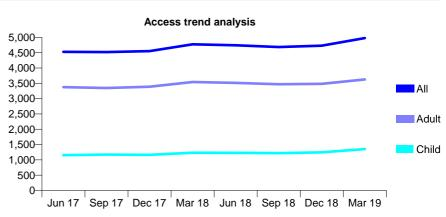
Q54 - Vital Signs At a Glance Contract Report for 638633/0003 - Year end March 2019

Name or company name	Balbir S Bhandal, Amrik S Bhandal & Baljit
Contract type name	GDS Contract
Purpose of contract	General
Contract start date	01/04/2006
Contract end date	

18/19 Contracted general activity (UDA)	13,717
Carry forward general activity (UDA)	-117
18/19 Contracted orthodontic activity (UOA)	0
Carry forward orthodontic activity (UOA)	0
Baseline contract value	£350,284.44

ACCESS*

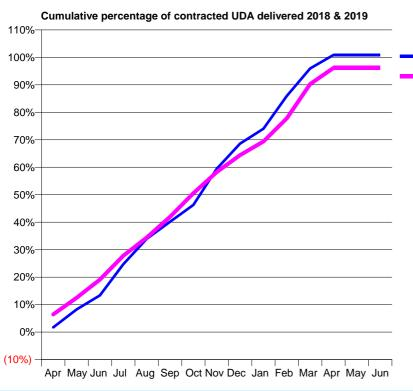




2018

2019

ACTIVITY



	Adjusted Scheduled Activ	vity (UDA)
Month	2018	2019
April	238	883
May	1,134	1,717
June	1,837	2,624
July	3,390	3,812
August	4,655	4,718
September	5,508	5,753
October	6,349	6,933
November	8,156	7,990
December	9,409	8,836
January	10,155	9,520
February	11,788	10,669
March	13,161	12,382
April	13,837	13,185
May	13,835	13,186
June	13,835	13,186

	Quantity	Base Number	Contract	AT	Region	England
% of FP17s for the same patient ID Re-attending within 3 months - Children	26	1,442	1.8%	9.8%	11.5%	11.8%
% of FP17s for the same patient ID Re-attending within 3 months - Adults	246	3,776	6.5%	14.8%	15.2%	15.7%
% of FP17s for the same patient ID Re-attending between 3 & 9 months - Children	558	1,442	38.7%	53.3%	60.2%	58.9%
% of FP17s for the same patient ID Re-attending between 3 & 9 months - Adults	1,615	3,776	42.8%	47.6%	51.8%	50.8%
% of FP17s for Band 1 Urgent Courses	184	5,281	3.5%	8.0%	8.1%	9.1%
% of FP17s Relating to Free Repair or Replacements	58	5,281	1.1%	0.7%	0.8%	0.8%
% of FP17s Relating to Continuations	22	5,281	0.4%	0.8%	0.9%	0.9%
% of Patients satisfied with the dentistry they have received	0	0	N/A	91.9%	92.7%	92.5%
% of Patients satisfied with the time they had to wait for an appointment	0	0	N/A	89.6%	87.4%	87.0%

^{*} This is based on patients treated on this contract for their most recent course of treatment.

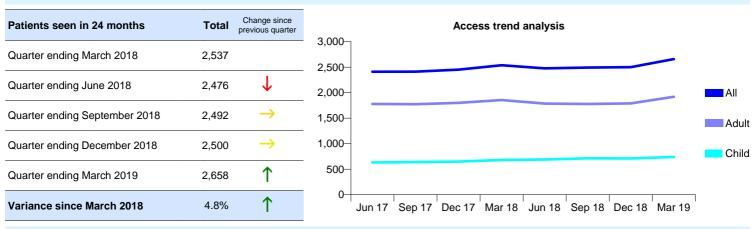


Q54 - Vital Signs At a Glance Contract Report for 638633/0004 - Year end March 2019

Name or company name	Balbir S Bhandal, Amrik S Bhandal & Baljit
Contract type name	GDS Contract
Purpose of contract	General
Contract start date	01/04/2006
Contract end date	

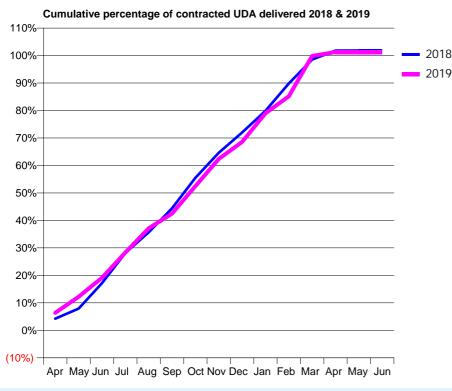
18/19 Contracted general activity (UDA)	7,522
Carry forward general activity (UDA)	-136
18/19 Contracted orthodontic activity (UOA)	0
Carry forward orthodontic activity (UOA)	0
Baseline contract value	£192,027.16

ACCESS*



2019

ACTIVITY



Adjusted Scheduled Activity (UDA)			
Month	2018	2019	
April	318	479	
May	594	919	
June	1,290	1,439	
July	2,115	2,127	
August	2,683	2,793	
September	3,339	3,194	
October	4,173	3,946	
November	4,860	4,690	
December	5,414	5,156	
January	6,009	5,940	
February	6,756	6,407	
March	7,412	7,510	
April	7,657	7,619	
May	7,659	7,619	
June	7,659	7,619	

QUALITY

	Quantity	Base Number	Contract	AT	Region	England
% of FP17s for the same patient ID Re-attending within 3 months - Children	42	913	4.6%	9.8%	11.5%	11.8%
% of FP17s for the same patient ID Re-attending within 3 months - Adults	221	2,101	10.5%	14.8%	15.2%	15.7%
% of FP17s for the same patient ID Re-attending between 3 & 9 months - Children	430	913	47.1%	53.3%	60.2%	58.9%
% of FP17s for the same patient ID Re-attending between 3 & 9 months - Adults	806	2,101	38.4%	47.6%	51.8%	50.8%
% of FP17s for Band 1 Urgent Courses	194	2,979	6.5%	8.0%	8.1%	9.1%
% of FP17s Relating to Free Repair or Replacements	18	2,979	0.6%	0.7%	0.8%	0.8%
% of FP17s Relating to Continuations	14	2,979	0.5%	0.8%	0.9%	0.9%
% of Patients satisfied with the dentistry they have received	0	0	N/A	91.9%	92.7%	92.5%
% of Patients satisfied with the time they had to wait for an appointment	0	0	N/A	89.6%	87.4%	87.0%

^{*} This is based on patients treated on this contract for their most recent course of treatment.



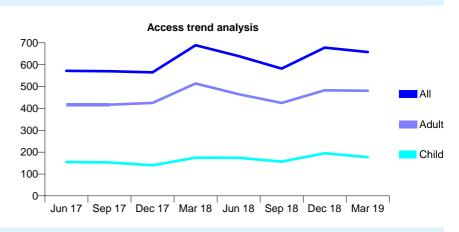
Q54 - Vital Signs At a Glance Contract Report for 638633/0005 - Year end March 2019

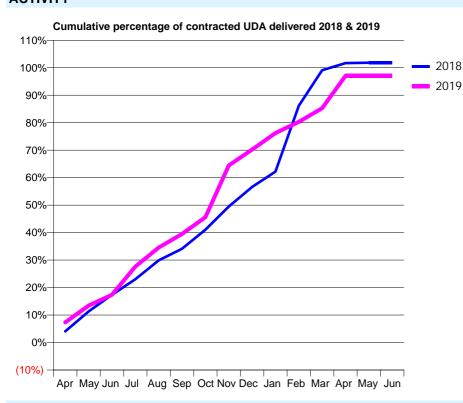
Name or company name	Balbir S Bhandal, Amrik S Bhandal & Baljit
Contract type name	GDS Contract
Purpose of contract	General and Orthodontic
Contract start date	01/04/2006
Contract and data	

18/19 Contracted general activity (UDA)	2,045
Carry forward general activity (UDA)	-38
18/19 Contracted orthodontic activity (UOA)	450
Carry forward orthodontic activity (UOA)	1,049
Baseline contract value	£76,300.28

ACCESS*

Patients seen in 24 months	Total	Change since previous quarter
Quarter ending March 2018	689	
Quarter ending June 2018	639	\
Quarter ending September 2018	582	
Quarter ending December 2018	678	1
Quarter ending March 2019	658	$\overline{\downarrow}$
Variance since March 2018	(4.5%)	\





	Adjusted Scheduled Activ	ity (UDA)
Month	2018	2019
April	83	149
May	231	275
June	355	356
July	471	565
August	611	707
September	698	808
October	839	932
November	1,012	1,318
December	1,157	1,435
January	1,272	1,559
February	1,762	1,642
March	2,026	1,743
April	2,080	1,985
May	2,083	1,985
June	2,083	1,985

QUALITY						
	Quantity	Base Number	Contract	AT	Region	England
% of FP17s for the same patient ID Re-attending within 3 months - Children	32	329	9.7%	9.8%	11.5%	11.8%
% of FP17s for the same patient ID Re-attending within 3 months - Adults	52	601	8.7%	14.8%	15.2%	15.7%
% of FP17s for the same patient ID Re-attending between 3 & 9 months - Children	99	329	30.1%	53.3%	60.2%	58.9%
% of FP17s for the same patient ID Re-attending between 3 & 9 months - Adults	356	601	59.2%	47.6%	51.8%	50.8%
% of FP17s for Band 1 Urgent Courses	39	862	4.5%	8.0%	8.1%	9.1%
% of FP17s Relating to Free Repair or Replacements	1	862	0.1%	0.7%	0.8%	0.8%
% of FP17s Relating to Continuations	2	862	0.2%	0.8%	0.9%	0.9%
% of Patients satisfied with the dentistry they have received	0	0	N/A	91.9%	92.7%	92.5%
% of Patients satisfied with the time they had to wait for an appointment	0	0	N/A	89.6%	87.4%	87.0%

^{*} This is based on patients treated on this contract for their most recent course of treatment.



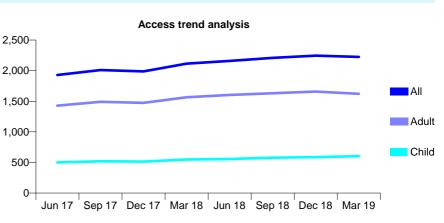
Q54 - Vital Signs At a Glance Contract Report for 638633/0006 - Year end March 2019

Name or company name	Balbir S Bhandal, Amrik S Bhandal & Baljit
Contract type name	GDS Contract
Purpose of contract	General
Contract start date	01/04/2006
Contract end date	

18/19 Contracted general activity (UDA)	6,103
Carry forward general activity (UDA)	-3
18/19 Contracted orthodontic activity (UOA)	0
Carry forward orthodontic activity (UOA)	0
Baseline contract value	£135,638.93

ACCESS*

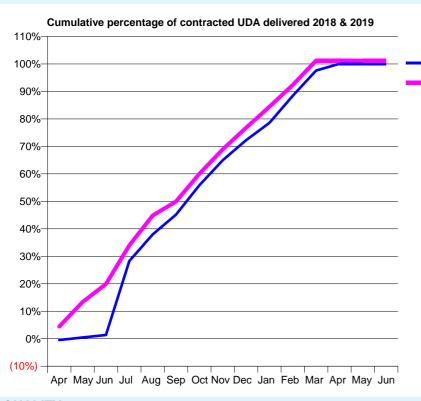




2018

2019

ACTIVITY



	Adjusted Scheduled Acti	vity (UDA)
Month	2018	2019
April	-30	272
May	28	815
June	82	1,215
July	1,725	2,073
August	2,317	2,736
September	2,755	3,047
October	3,409	3,662
November	3,964	4,205
December	4,408	4,683
January	4,795	5,151
February	5,396	5,637
March	5,958	6,179
April	6,106	6,179
May	6,106	6,175
June	6,106	6,175

QUALITY

QO/LETT						
	Quantity	Base Number	Contract	AT	Region	England
% of FP17s for the same patient ID Re-attending within 3 months - Children	16	737	2.2%	9.8%	11.5%	11.8%
% of FP17s for the same patient ID Re-attending within 3 months - Adults	81	1,641	4.9%	14.8%	15.2%	15.7%
% of FP17s for the same patient ID Re-attending between 3 & 9 months - Children	350	737	47.5%	53.3%	60.2%	58.9%
% of FP17s for the same patient ID Re-attending between 3 & 9 months - Adults	656	1,641	40.0%	47.6%	51.8%	50.8%
% of FP17s for Band 1 Urgent Courses	65	2,328	2.8%	8.0%	8.1%	9.1%
% of FP17s Relating to Free Repair or Replacements	16	2,328	0.7%	0.7%	0.8%	0.8%
% of FP17s Relating to Continuations	8	2,328	0.3%	0.8%	0.9%	0.9%
% of Patients satisfied with the dentistry they have received	1	1	N/A	91.9%	92.7%	92.5%
% of Patients satisfied with the time they had to wait for an appointment	1	1	N/A	89.6%	87.4%	87.0%

^{*} This is based on patients treated on this contract for their most recent course of treatment.



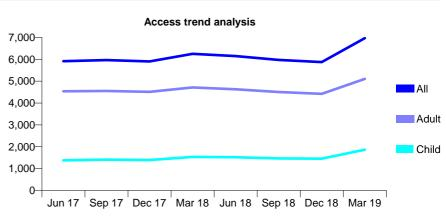
Q54 - Vital Signs At a Glance Contract Report for 638633/0007 - Year end March 2019

Name or company name	Balbir S Bhandal, Amrik S Bhandal & Baljit
Contract type name	GDS Contract
Purpose of contract	General
Contract start date	01/04/2006
Contract end date	

18/19 Contracted general activity (UDA)	19,396
Carry forward general activity (UDA)	269
18/19 Contracted orthodontic activity (UOA)	0
Carry forward orthodontic activity (UOA)	0
Baseline contract value	£457,462.59

ACCESS*

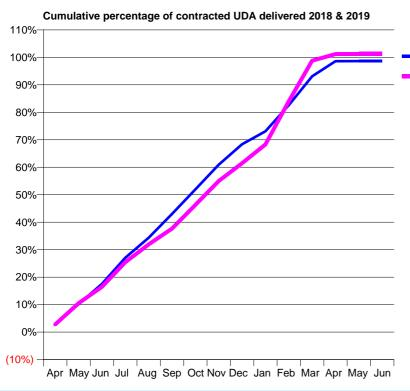




2018

2019

ACTIVITY



	Adjusted Scheduled Act	ivity (UDA)
Month	2018	2019
April	568	547
May	1,980	2,043
June	3,403	3,195
July	5,252	4,934
August	6,664	6,191
September	8,342	7,306
October	10,076	8,976
November	11,819	10,670
December	13,259	11,919
January	14,175	13,245
February	16,019	16,299
March	18,053	19,157
April	19,122	19,623
May	19,126	19,631
June	19,126	19,631

QUALITY

	Quantity	Base Number	Contract	AT	Region	England
% of FP17s for the same patient ID Re-attending within 3 months - Children	107	2,255	4.7%	9.8%	11.5%	11.8%
% of FP17s for the same patient ID Re-attending within 3 months - Adults	706	6,005	11.8%	14.8%	15.2%	15.7%
% of FP17s for the same patient ID Re-attending between 3 & 9 months - Children	881	2,255	39.1%	53.3%	60.2%	58.9%
% of FP17s for the same patient ID Re-attending between 3 & 9 months - Adults	2,433	6,005	40.5%	47.6%	51.8%	50.8%
% of FP17s for Band 1 Urgent Courses	505	8,021	6.3%	8.0%	8.1%	9.1%
% of FP17s Relating to Free Repair or Replacements	74	8,021	0.9%	0.7%	0.8%	0.8%
% of FP17s Relating to Continuations	73	8,021	0.9%	0.8%	0.9%	0.9%
% of Patients satisfied with the dentistry they have received	1	1	N/A	91.9%	92.7%	92.5%
% of Patients satisfied with the time they had to wait for an appointment	1	1	N/A	89.6%	87.4%	87.0%

^{*} This is based on patients treated on this contract for their most recent course of treatment.

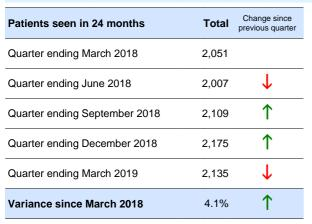


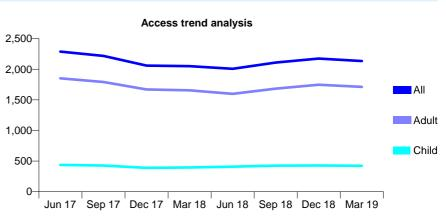
Q54 - Vital Signs At a Glance Contract Report for 638633/0008 - Year end March 2019

Name or company name	Balbir S Bhandal, Amrik S Bhandal & Baljit
Contract type name	GDS Contract
Purpose of contract	General
Contract start date	01/04/2006
Contract end date	

18/19 Contracted general activity (UDA)	9,466
Carry forward general activity (UDA)	161
18/19 Contracted orthodontic activity (UOA)	0
Carry forward orthodontic activity (UOA)	0
Baseline contract value	£233,948.00

ACCESS*

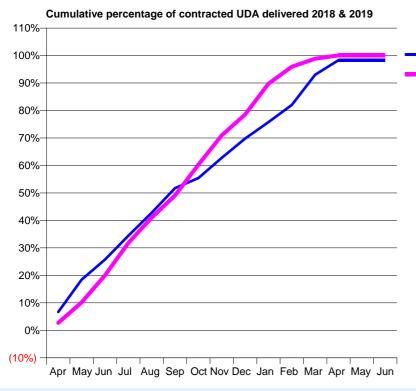




2018

2019

ACTIVITY



2018	
	2019
633	259
1,748	965
2,436	1,892
3,256	3,010
4,050	3,884
4,897	4,645
5,246	5,704
5,941	6,718
6,602	7,435
7,172	8,493
7,762	9,080
8,804	9,356
9,304	9,470
9,304	9,470
9,304	9,470
	1,748 2,436 3,256 4,050 4,897 5,246 5,941 6,602 7,172 7,762 8,804 9,304 9,304

1.5						
	Quantity	Base Number	Contract	AT	Region	England
% of FP17s for the same patient ID Re-attending within 3 months - Children	12	486	2.5%	9.8%	11.5%	11.8%
% of FP17s for the same patient ID Re-attending within 3 months - Adults	165	1,896	8.7%	14.8%	15.2%	15.7%
% of FP17s for the same patient ID Re-attending between 3 & 9 months - Children	174	486	35.8%	53.3%	60.2%	58.9%
% of FP17s for the same patient ID Re-attending between 3 & 9 months - Adults	611	1,896	32.2%	47.6%	51.8%	50.8%
% of FP17s for Band 1 Urgent Courses	213	2,327	9.2%	8.0%	8.1%	9.1%
% of FP17s Relating to Free Repair or Replacements	12	2,327	0.5%	0.7%	0.8%	0.8%
% of FP17s Relating to Continuations	23	2,327	1.0%	0.8%	0.9%	0.9%
% of Patients satisfied with the dentistry they have received	1	1	N/A	91.9%	92.7%	92.5%
% of Patients satisfied with the time they had to wait for an appointment	1	1	N/A	89.6%	87.4%	87.0%

^{*} This is based on patients treated on this contract for their most recent course of treatment.

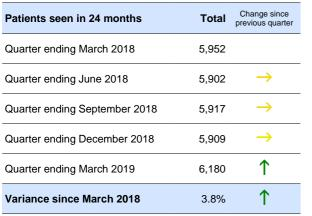


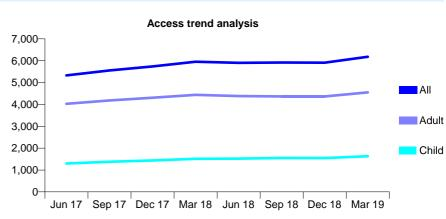
Q54 - Vital Signs At a Glance Contract Report for 638633/0009 - Year end March 2019

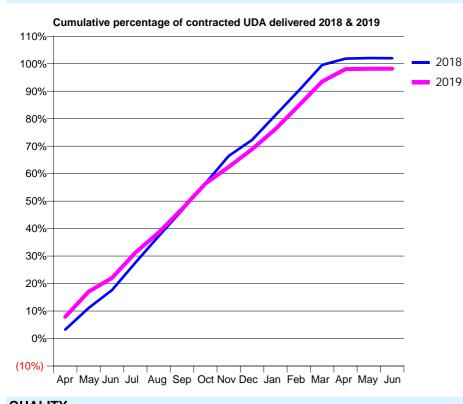
Name or company name	Balbir S Bhandal, Amrik S Bhandal & Baljit
Contract type name	GDS Contract
Purpose of contract	General
Contract start date	01/04/2006
Contract and date	

18/19 Contracted general activity (UDA)	18,695
Carry forward general activity (UDA)	-373
18/19 Contracted orthodontic activity (UOA)	0
Carry forward orthodontic activity (UOA)	0
Baseline contract value	£443,229.65

ACCESS*







	Adjusted Schoduled Activ	ity (LIDA)
	Adjusted Scheduled Activ	ity (UDA)
Month	2018	2019
April	611	1,483
May	2,082	3,186
June	3,291	4,121
July	5,152	5,840
August	6,965	7,215
September	8,718	8,813
October	10,557	10,535
November	12,420	11,675
December	13,513	12,876
January	15,193	14,254
February	16,870	15,852
March	18,612	17,485
April	19,044	18,327
May	19,080	18,349
June	19,068	18,353

QUALITY						
	Quantity	Base Number	Contract	AT	Region	England
% of FP17s for the same patient ID Re-attending within 3 months - Children	71	1,963	3.6%	9.8%	11.5%	11.8%
% of FP17s for the same patient ID Re-attending within 3 months - Adults	425	4,989	8.5%	14.8%	15.2%	15.7%
% of FP17s for the same patient ID Re-attending between 3 & 9 months - Children	945	1,963	48.1%	53.3%	60.2%	58.9%
% of FP17s for the same patient ID Re-attending between 3 & 9 months - Adults	2,458	4,989	49.3%	47.6%	51.8%	50.8%
% of FP17s for Band 1 Urgent Courses	235	7,020	3.3%	8.0%	8.1%	9.1%
% of FP17s Relating to Free Repair or Replacements	58	7,020	0.8%	0.7%	0.8%	0.8%
% of FP17s Relating to Continuations	37	7,020	0.5%	0.8%	0.9%	0.9%
% of Patients satisfied with the dentistry they have received	3	3	N/A	91.9%	92.7%	92.5%
% of Patients satisfied with the time they had to wait for an appointment	3	3	N/A	89.6%	87.4%	87.0%

^{*} This is based on patients treated on this contract for their most recent course of treatment.

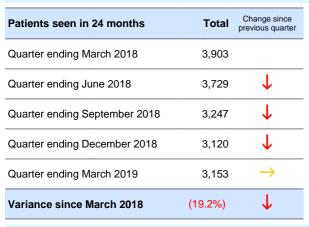


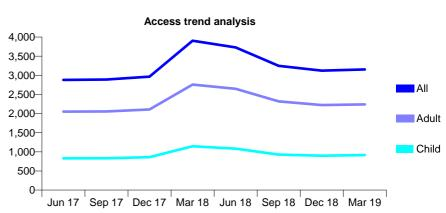
Q54 - Vital Signs At a Glance Contract Report for 638633/0010 - Year end March 2019

Name or company name	Balbir S Bhandal, Amrik S Bhandal & Baljit
Contract type name	GDS Contract
Purpose of contract	General
Contract start date	01/04/2006
Contract end date	

18/19 Contracted general activity (UDA)	11,660
Carry forward general activity (UDA)	-176
18/19 Contracted orthodontic activity (UOA)	0
Carry forward orthodontic activity (UOA)	0
Baseline contract value	£307,267.33

ACCESS*

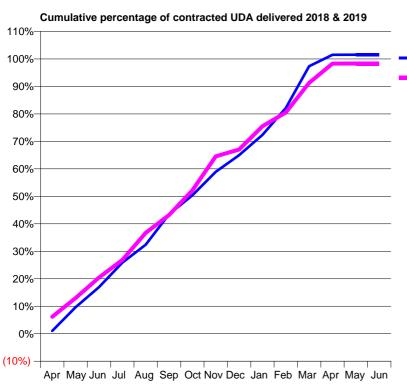




2018

2019

ACTIVITY



	Adjuste	d Scheduled A	ctivity (UDA)
Month		2018	2019
April		119	720
May		1,128	1,515
June		1,973	2,383
July		3,015	3,131
August		3,780	4,281
September		5,065	5,034
October		5,873	6,084
November		6,870	7,526
December		7,574	7,813
January		8,435	8,804
February		9,578	9,387
March		11,352	10,642
April		11,834	11,461
May		11,837	11,464
June		11,837	11,464

QUALITY

QO/LETT						
	Quantity	Base Number	Contract	AT	Region	England
% of FP17s for the same patient ID Re-attending within 3 months - Children	70	1,085	6.5%	9.8%	11.5%	11.8%
% of FP17s for the same patient ID Re-attending within 3 months - Adults	320	2,315	13.8%	14.8%	15.2%	15.7%
% of FP17s for the same patient ID Re-attending between 3 & 9 months - Children	488	1,085	45.0%	53.3%	60.2%	58.9%
% of FP17s for the same patient ID Re-attending between 3 & 9 months - Adults	799	2,315	34.5%	47.6%	51.8%	50.8%
% of FP17s for Band 1 Urgent Courses	291	3,478	8.4%	8.0%	8.1%	9.1%
% of FP17s Relating to Free Repair or Replacements	30	3,478	0.9%	0.7%	0.8%	0.8%
% of FP17s Relating to Continuations	16	3,478	0.5%	0.8%	0.9%	0.9%
% of Patients satisfied with the dentistry they have received	0	0	N/A	91.9%	92.7%	92.5%
% of Patients satisfied with the time they had to wait for an appointment	0	0	N/A	89.6%	87.4%	87.0%

^{*} This is based on patients treated on this contract for their most recent course of treatment.



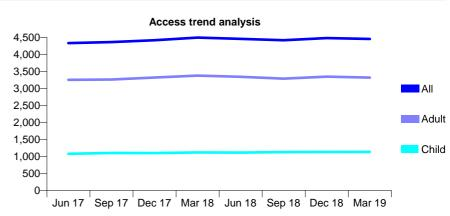
Q54 - Vital Signs At a Glance Contract Report for 638633/0011 - Year end March 2019

Name or company name	Balbir S Bhandal, Amrik S Bhandal & Baljit
Contract type name	GDS Contract
Purpose of contract	General and Orthodontic
Contract start date	01/04/2006
Contract end date	

18/19 Contracted general activity (UDA)	13,730
Carry forward general activity (UDA)	-252
18/19 Contracted orthodontic activity (UOA)	529
Carry forward orthodontic activity (UOA)	10
Baseline contract value	£379,984.73

ACCESS*

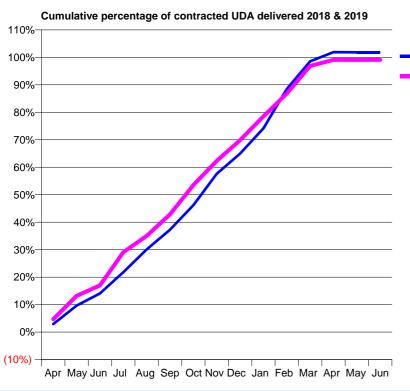
Patients seen in 24 months	Total	Change since previous quarter
Quarter ending March 2018	4,496	
Quarter ending June 2018	4,458	\rightarrow
Quarter ending September 2018	4,418	\rightarrow
Quarter ending December 2018	4,481	\rightarrow
Quarter ending March 2019	4,455	\rightarrow
Variance since March 2018	(0.9%)	\rightarrow



2018

2019

ACTIVITY



	Adjusted Scheduled Activ	ity (UDA)
Month	2018	2019
April	402	646
May	1,323	1,815
June	1,933	2,333
July	2,993	3,990
August	4,132	4,809
September	5,115	5,884
October	6,343	7,349
November	7,913	8,554
December	8,918	9,589
January	10,185	10,778
February	12,150	11,919
March	13,530	13,297
April	13,990	13,606
May	13,982	13,603
June	13,982	13,604

QUALITY

40.1E.1						
	Quantity	Base Number	Contract	AT	Region	England
% of FP17s for the same patient ID Re-attending within 3 months - Children	56	1,654	3.4%	9.8%	11.5%	11.8%
% of FP17s for the same patient ID Re-attending within 3 months - Adults	321	4,398	7.3%	14.8%	15.2%	15.7%
% of FP17s for the same patient ID Re-attending between 3 & 9 months - Children	1,077	1,654	65.1%	53.3%	60.2%	58.9%
% of FP17s for the same patient ID Re-attending between 3 & 9 months - Adults	2,641	4,398	60.1%	47.6%	51.8%	50.8%
% of FP17s for Band 1 Urgent Courses	267	6,034	4.4%	8.0%	8.1%	9.1%
% of FP17s Relating to Free Repair or Replacements	22	6,034	0.4%	0.7%	0.8%	0.8%
% of FP17s Relating to Continuations	12	6,034	0.2%	0.8%	0.9%	0.9%
% of Patients satisfied with the dentistry they have received	3	3	N/A	91.9%	92.7%	92.5%
% of Patients satisfied with the time they had to wait for an appointment	3	3	N/A	89.6%	87.4%	87.0%

^{*} This is based on patients treated on this contract for their most recent course of treatment.

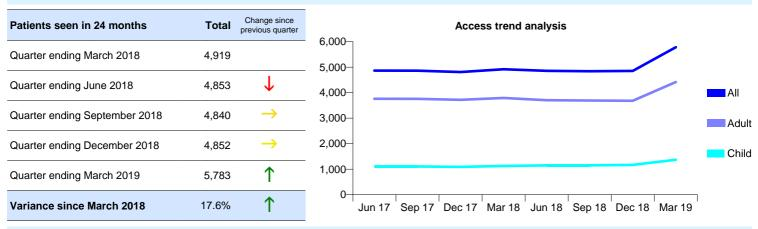


Q54 - Vital Signs At a Glance Contract Report for 638633/0013 - Year end March 2019

Name or company name	Balbir S Bhandal, Amrik S Bhandal & Baljit
Contract type name	GDS Contract
Purpose of contract	General
Contract start date	01/04/2006
Contract end date	

18/19 Contracted general activity (UDA)	16,321
Carry forward general activity (UDA)	411
18/19 Contracted orthodontic activity (UOA)	0
Carry forward orthodontic activity (UOA)	0
Baseline contract value	£357,105.32

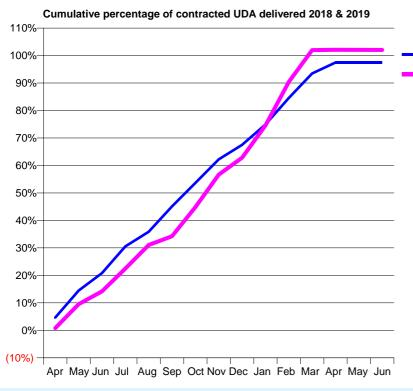
ACCESS*



2018

2019

ACTIVITY



Adjusted Scheduled Activity (UDA)		
Month	2018	2019
April	758	134
May	2,359	1,552
June	3,396	2,316
July	4,985	3,670
August	5,851	5,072
September	7,362	5,585
October	8,752	7,318
November	10,156	9,247
December	11,016	10,249
January	12,222	12,164
February	13,800	14,754
March	15,252	16,639
April	15,908	16,658
May	15,909	16,654
June	15,909	16,653

	Quantity	Base Number	Contract	AT	Region	England
% of FP17s for the same patient ID Re-attending within 3 months - Children	53	1,737	3.1%	9.8%	11.5%	11.8%
% of FP17s for the same patient ID Re-attending within 3 months - Adults	296	5,049	5.9%	14.8%	15.2%	15.7%
% of FP17s for the same patient ID Re-attending between 3 & 9 months - Children	785	1,737	45.2%	53.3%	60.2%	58.9%
% of FP17s for the same patient ID Re-attending between 3 & 9 months - Adults	2,159	5,049	42.8%	47.6%	51.8%	50.8%
% of FP17s for Band 1 Urgent Courses	317	6,616	4.8%	8.0%	8.1%	9.1%
% of FP17s Relating to Free Repair or Replacements	35	6,616	0.5%	0.7%	0.8%	0.8%
% of FP17s Relating to Continuations	14	6,616	0.2%	0.8%	0.9%	0.9%
% of Patients satisfied with the dentistry they have received	7	7	N/A	91.9%	92.7%	92.5%
% of Patients satisfied with the time they had to wait for an appointment	6	7	N/A	89.6%	87.4%	87.0%

^{*} This is based on patients treated on this contract for their most recent course of treatment.

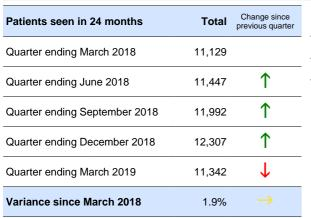


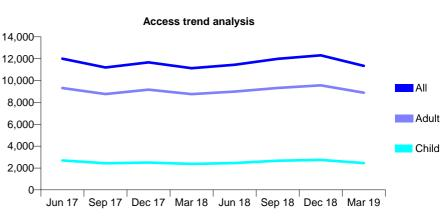
Q54 - Vital Signs At a Glance Contract Report for 638633/0014 - Year end March 2019

Name or company name	Balbir S Bhandal, Amrik S Bhandal & Baljit
Contract type name	GDS Contract
Purpose of contract	General
Contract start date	01/04/2006
Contract end date	

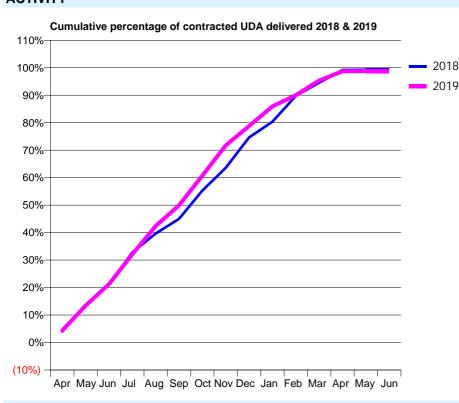
18/19 Contracted general activity (UDA)	39,989
Carry forward general activity (UDA)	295
18/19 Contracted orthodontic activity (UOA)	0
Carry forward orthodontic activity (UOA)	0
Baseline contract value	£960,764.77

ACCESS*





ACTIVITY



2018 1,584 5,464	2019 1,745
· · · · · · · · · · · · · · · · · · ·	1,745
5,464	
	5,369
8,406	8,486
13,111	12,845
15,865	16,965
17,994	19,965
22,110	24,291
25,433	28,695
29,843	31,509
32,131	34,377
35,895	35,989
37,820	38,125
39,653	39,476
39,693	39,510
39,693	39,507
	13,111 15,865 17,994 22,110 25,433 29,843 32,131 35,895 37,820 39,653 39,693

QUALITY Quantity **Base Number** Contract ΑT Region **England** 9.8% 11.8% % of FP17s for the same patient ID Re-attending within 3 months - Children 5.6% 11.5% 175 3,141 % of FP17s for the same patient ID Re-attending within 3 months - Adults 1,141 10,240 11.1% 14.8% 15.2% 15.7% % of FP17s for the same patient ID Re-attending between 3 $\&\,9$ months - Children 60.2% 58.9% 1,410 3,141 44.9% 53.3% 51.8% % of FP17s for the same patient ID Re-attending between 3 & 9 months - Adults 4,066 39.7% 47.6% 50.8% 10,240 % of FP17s for Band 1 Urgent Courses 451 13,369 3.4% 8.0% 8.1% 9.1% % of FP17s Relating to Free Repair or Replacements 0.7% 0.8% 41 13,369 0.3% 0.8% % of FP17s Relating to Continuations 35 13.369 0.3% 0.8% 0.9% 0.9% % of Patients satisfied with the dentistry they have received N/A 91.9% 92.7% 92.5% 0 % of Patients satisfied with the time they had to wait for an appointment 0 N/A 89.6% 87.4% 87.0%

^{*} This is based on patients treated on this contract for their most recent course of treatment.

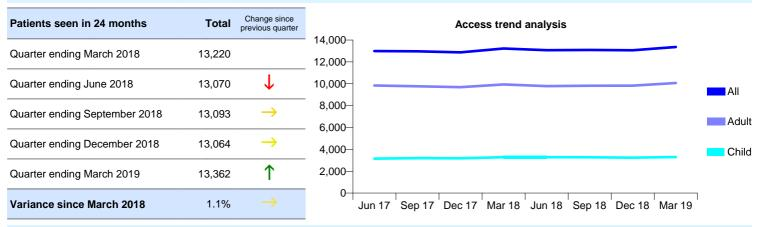


Q54 - Vital Signs At a Glance Contract Report for 638633/0015 - Year end March 2019

Name or company name	Balbir S Bhandal, Amrik S Bhandal & Baljit
Contract type name	GDS Contract
Purpose of contract	General
Contract start date	01/04/2006
Contract end date	

18/19 Contracted general activity (UDA)	42,991
Carry forward general activity (UDA)	1,181
18/19 Contracted orthodontic activity (UOA)	0
Carry forward orthodontic activity (UOA)	0
Baseline contract value	£1,017,937.39

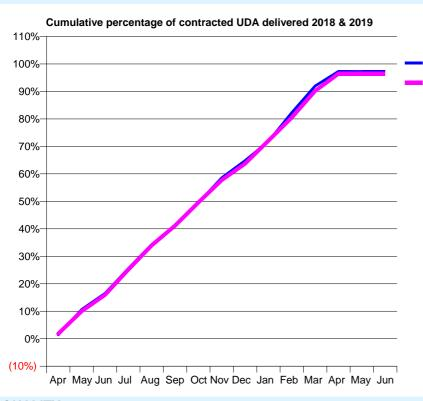
ACCESS*



2018

2019

ACTIVITY



,	Adjusted Scheduled Act	ivity (UDA)
Month	2018	2019
April	602	787
May	4,579	4,306
June	7,098	6,859
July	10,988	10,814
August	14,745	14,603
September	17,716	17,693
October	21,291	21,319
November	25,182	24,826
December	27,861	27,387
January	30,879	30,979
February	35,385	34,607
March	39,544	38,758
April	41,827	41,460
May	41,810	41,453
June	41,810	41,453

QUALITY

407.11.1						
	Quantity	Base Number	Contract	AT	Region	England
% of FP17s for the same patient ID Re-attending within 3 months - Children	180	4,194	4.3%	9.8%	11.5%	11.8%
% of FP17s for the same patient ID Re-attending within 3 months - Adults	1,118	12,251	9.1%	14.8%	15.2%	15.7%
% of FP17s for the same patient ID Re-attending between 3 & 9 months - Children	2,160	4,194	51.5%	53.3%	60.2%	58.9%
% of FP17s for the same patient ID Re-attending between 3 & 9 months - Adults	6,258	12,251	51.1%	47.6%	51.8%	50.8%
% of FP17s for Band 1 Urgent Courses	686	15,853	4.3%	8.0%	8.1%	9.1%
% of FP17s Relating to Free Repair or Replacements	152	15,853	1.0%	0.7%	0.8%	0.8%
% of FP17s Relating to Continuations	81	15,853	0.5%	0.8%	0.9%	0.9%
% of Patients satisfied with the dentistry they have received	6	6	N/A	91.9%	92.7%	92.5%
% of Patients satisfied with the time they had to wait for an appointment	6	6	N/A	89.6%	87.4%	87.0%

^{*} This is based on patients treated on this contract for their most recent course of treatment.

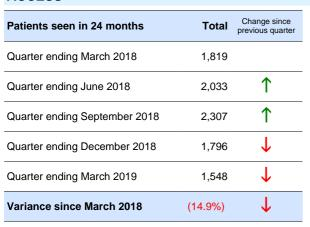


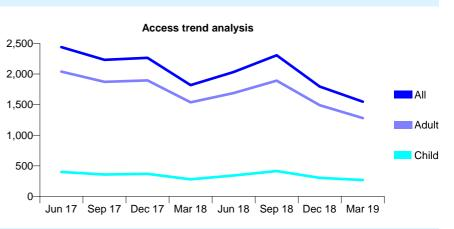
Q54 - Vital Signs At a Glance Contract Report for 638633/0016 - Year end March 2019

Name or company name	Balbir S Bhandal, Amrik S Bhandal & Baljit
Contract type name	GDS Contract
Purpose of contract	General
Contract start date	01/04/2006
Contract end date	

18/19 Contracted general activity (UDA)	6,561
Carry forward general activity (UDA)	-66
18/19 Contracted orthodontic activity (UOA)	0
Carry forward orthodontic activity (UOA)	0
Baseline contract value	£203,561.43

ACCESS*

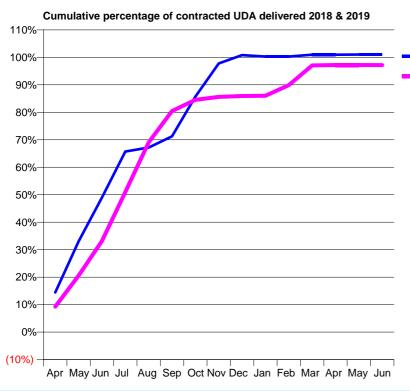




2018

2019

ACTIVITY



	Adjusted Scheduled Activi	ity (UDA)
Month	2018	2019
April	947	609
May	2,168	1,349
June	3,213	2,175
July	4,311	3,344
August	4,406	4,533
September	4,673	5,279
October	5,623	5,547
November	6,416	5,616
December	6,615	5,637
January	6,579	5,644
February	6,579	5,897
March	6,624	6,368
April	6,624	6,377
May	6,627	6,377
June	6,627	6,376

QUALITY

Q0/12111						
	Quantity	Base Number	Contract	AT	Region	England
% of FP17s for the same patient ID Re-attending within 3 months - Children	10	355	2.8%	9.8%	11.5%	11.8%
% of FP17s for the same patient ID Re-attending within 3 months - Adults	59	1,378	4.3%	14.8%	15.2%	15.7%
% of FP17s for the same patient ID Re-attending between 3 & 9 months - Children	51	355	14.4%	53.3%	60.2%	58.9%
% of FP17s for the same patient ID Re-attending between 3 & 9 months - Adults	220	1,378	16.0%	47.6%	51.8%	50.8%
% of FP17s for Band 1 Urgent Courses	21	1,734	1.2%	8.0%	8.1%	9.1%
% of FP17s Relating to Free Repair or Replacements	4	1,734	0.2%	0.7%	0.8%	0.8%
% of FP17s Relating to Continuations	1	1,734	0.1%	0.8%	0.9%	0.9%
% of Patients satisfied with the dentistry they have received	0	0	N/A	91.9%	92.7%	92.5%
% of Patients satisfied with the time they had to wait for an appointment	0	0	N/A	89.6%	87.4%	87.0%

^{*} This is based on patients treated on this contract for their most recent course of treatment.



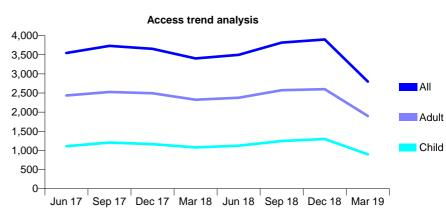
Q54 - Vital Signs At a Glance Contract Report for 638633/0017 - Year end March 2019

Name or company name	Balbir S Bhandal, Amrik S Bhandal & Baljit
Contract type name	GDS Contract
Purpose of contract	General
Contract start date	01/04/2006
Contract end date	

18/19 Contracted general activity (UDA)	11,830
Carry forward general activity (UDA)	-157
18/19 Contracted orthodontic activity (UOA)	0
Carry forward orthodontic activity (UOA)	0
Baseline contract value	£291,248.09

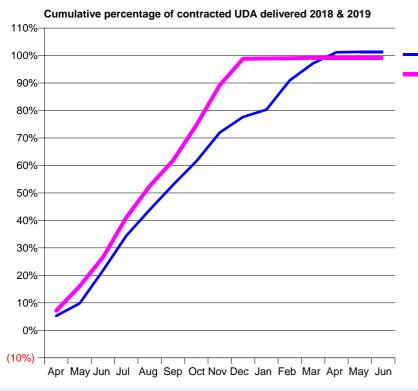
ACCESS*

Patients seen in 24 months	Total	Change since previous quarter
Quarter ending March 2018	3,403	
Quarter ending June 2018	3,499	1
Quarter ending September 2018	3,818	1
Quarter ending December 2018	3,900	1
Quarter ending March 2019	2,800	1
Variance since March 2018	(17.7%)	\



2019

ACTIVITY



	Adjusted Scheduled Activ	ity (UDA)
Month	2018	2019
April	622	843
May	1,160	1,897
June	2,570	3,141
July	4,069	4,857
August	5,192	6,211
September	6,260	7,309
October	7,279	8,832
November	8,517	10,556
December	9,188	11,687
January	9,501	11,705
February	10,765	11,711
March	11,493	11,735
April	11,969	11,735
May	11,987	11,735
June	11,987	11,735

	Quantity	Base Number	Contract	AT	Region	England
% of FP17s for the same patient ID Re-attending within 3 months - Children	62	1,432	4.3%	9.8%	11.5%	11.8%
% of FP17s for the same patient ID Re-attending within 3 months - Adults	366	2,952	12.4%	14.8%	15.2%	15.7%
% of FP17s for the same patient ID Re-attending between 3 & 9 months - Children	664	1,432	46.4%	53.3%	60.2%	58.9%
% of FP17s for the same patient ID Re-attending between 3 & 9 months - Adults	1,233	2,952	41.8%	47.6%	51.8%	50.8%
% of FP17s for Band 1 Urgent Courses	407	4,218	9.6%	8.0%	8.1%	9.1%
% of FP17s Relating to Free Repair or Replacements	60	4,218	1.4%	0.7%	0.8%	0.8%
% of FP17s Relating to Continuations	9	4,218	0.2%	0.8%	0.9%	0.9%
% of Patients satisfied with the dentistry they have received	0	0	N/A	91.9%	92.7%	92.5%
% of Patients satisfied with the time they had to wait for an appointment	0	0	N/A	89.6%	87.4%	87.0%

^{*} This is based on patients treated on this contract for their most recent course of treatment.



Adult

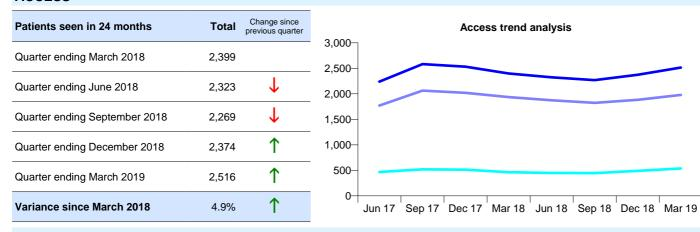
Child

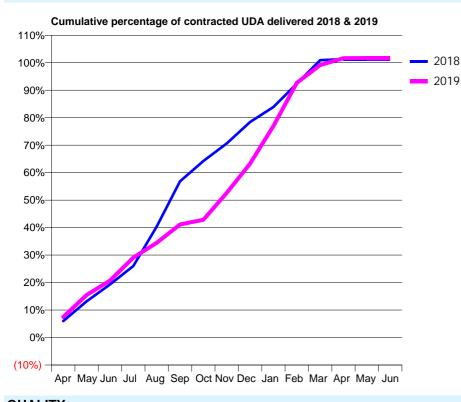
Q54 - Vital Signs At a Glance Contract Report for 638633/0018 - Year end March 2019

Name or company name	Balbir S Bhandal, Amrik S Bhandal & Baljit
Contract type name	GDS Contract
Purpose of contract	General
Contract start date	01/04/2006
Contract and data	

18/19 Contracted general activity (UDA)	7,552
Carry forward general activity (UDA)	-99
18/19 Contracted orthodontic activity (UOA)	0
Carry forward orthodontic activity (UOA)	0
Baseline contract value	£201,225.92

ACCESS*





	Adjusted Scheduled Activi	ty (UDA)
Month	2018	2019
April	451	565
May	996	1,170
June	1,458	1,565
July	1,966	2,197
August	3,048	2,603
September	4,293	3,107
October	4,849	3,235
November	5,335	3,977
December	5,922	4,778
January	6,335	5,814
February	6,979	7,000
March	7,620	7,487
April	7,651	7,676
May	7,651	7,682
June	7,651	7,682

QUALITY						
	Quantity	Base Number	Contract	AT	Region	England
% of FP17s for the same patient ID Re-attending within 3 months - Children	27	621	4.3%	9.8%	11.5%	11.8%
% of FP17s for the same patient ID Re-attending within 3 months - Adults	200	2,125	9.4%	14.8%	15.2%	15.7%
% of FP17s for the same patient ID Re-attending between 3 & 9 months - Children	216	621	34.8%	53.3%	60.2%	58.9%
% of FP17s for the same patient ID Re-attending between 3 & 9 months - Adults	875	2,125	41.2%	47.6%	51.8%	50.8%
% of FP17s for Band 1 Urgent Courses	93	2,780	3.3%	8.0%	8.1%	9.1%
% of FP17s Relating to Free Repair or Replacements	49	2,780	1.8%	0.7%	0.8%	0.8%
% of FP17s Relating to Continuations	9	2,780	0.3%	0.8%	0.9%	0.9%
% of Patients satisfied with the dentistry they have received	0	0	N/A	91.9%	92.7%	92.5%
% of Patients satisfied with the time they had to wait for an appointment	0	0	N/A	89.6%	87.4%	87.0%

^{*} This is based on patients treated on this contract for their most recent course of treatment.



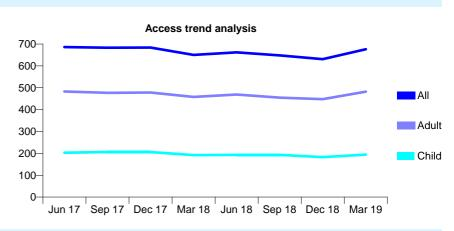
Q54 - Vital Signs At a Glance Contract Report for 638633/0019 - Year end March 2019

Name or company name	Balbir S Bhandal, Amrik S Bhandal & Baljit
Contract type name	GDS Contract
Purpose of contract	General and Orthodontic
Contract start date	01/04/2006
Contract end date	

18/19 Contracted general activity (UDA)	2,037
Carry forward general activity (UDA)	37
18/19 Contracted orthodontic activity (UOA)	147
Carry forward orthodontic activity (UOA)	-2
Baseline contract value	£54,952.32

ACCESS*

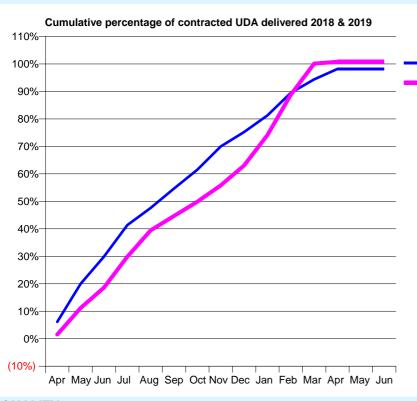
Patients seen in 24 months	Total	Change since previous quarter
Quarter ending March 2018	650	
Quarter ending June 2018	662	\rightarrow
Quarter ending September 2018	648	1
Quarter ending December 2018	631	1
Quarter ending March 2019	676	1
Variance since March 2018	4.0%	1



2018

2019

ACTIVITY



	Adjusted	Scheduled A	Activity (UDA)
Month		2018	2019
April		125	31
May		408	228
June		608	379
July		842	608
August		969	804
September		1,114	910
October		1,253	1,016
November		1,425	1,137
December		1,532	1,284
January		1,655	1,510
February		1,823	1,809
March		1,922	2,039
April		2,000	2,053
May		2,000	2,053
June		2,000	2,053

QUALITY

	Quantity	Base Number	Contract	AT	Region	England
% of FP17s for the same patient ID Re-attending within 3 months - Children	20	302	6.6%	9.8%	11.5%	11.8%
% of FP17s for the same patient ID Re-attending within 3 months - Adults	63	664	9.5%	14.8%	15.2%	15.7%
% of FP17s for the same patient ID Re-attending between 3 & 9 months - Children	161	302	53.3%	53.3%	60.2%	58.9%
% of FP17s for the same patient ID Re-attending between 3 & 9 months - Adults	362	664	54.5%	47.6%	51.8%	50.8%
% of FP17s for Band 1 Urgent Courses	63	939	6.7%	8.0%	8.1%	9.1%
% of FP17s Relating to Free Repair or Replacements	1	939	0.1%	0.7%	0.8%	0.8%
% of FP17s Relating to Continuations	7	939	0.7%	0.8%	0.9%	0.9%
% of Patients satisfied with the dentistry they have received	0	0	N/A	91.9%	92.7%	92.5%
% of Patients satisfied with the time they had to wait for an appointment	0	0	N/A	89.6%	87.4%	87.0%

^{*} This is based on patients treated on this contract for their most recent course of treatment.

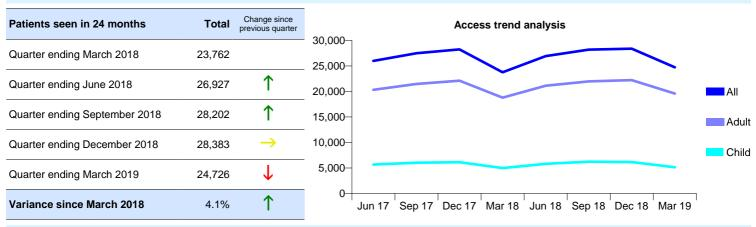


Q54 - Vital Signs At a Glance Contract Report for 638633/0020 - Year end March 2019

Name or company name	Balbir S Bhandal, Amrik S Bhandal & Baljit
Contract type name	GDS Contract
Purpose of contract	General and Orthodontic
Contract start date	01/04/2006
Contract end date	

18/19 Contracted general activity (UDA)	97,227
Carry forward general activity (UDA)	-1,838
18/19 Contracted orthodontic activity (UOA)	6,238
Carry forward orthodontic activity (UOA)	56
Baseline contract value	£3,613,512.49

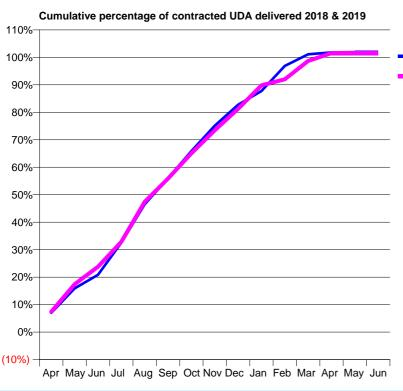
ACCESS*



2018

2019

ACTIVITY



Adjusted Scheduled Act	ivity (UDA)
2018	2019
6,815	7,205
15,499	16,957
20,263	23,099
31,654	31,962
45,239	46,119
54,423	54,337
64,017	63,252
73,040	71,402
80,422	78,992
85,308	87,312
94,172	89,448
98,283	95,956
98,957	98,727
99,066	98,728
99,066	98,728
	2018 6,815 15,499 20,263 31,654 45,239 54,423 64,017 73,040 80,422 85,308 94,172 98,283 98,957 99,066

QUALITY

COALIT						
	Quantity	Base Number	Contract	AT	Region	England
% of FP17s for the same patient ID Re-attending within 3 months - Children	416	7,065	5.9%	9.8%	11.5%	11.8%
% of FP17s for the same patient ID Re-attending within 3 months - Adults	1,610	20,509	7.9%	14.8%	15.2%	15.7%
% of FP17s for the same patient ID Re-attending between 3 & 9 months - Children	1,420	7,065	20.1%	53.3%	60.2%	58.9%
% of FP17s for the same patient ID Re-attending between 3 & 9 months - Adults	3,759	20,509	18.3%	47.6%	51.8%	50.8%
% of FP17s for Band 1 Urgent Courses	1,493	26,942	5.5%	8.0%	8.1%	9.1%
% of FP17s Relating to Free Repair or Replacements	140	26,942	0.5%	0.7%	0.8%	0.8%
% of FP17s Relating to Continuations	205	26,942	0.8%	0.8%	0.9%	0.9%
% of Patients satisfied with the dentistry they have received	5	5	N/A	91.9%	92.7%	92.5%
% of Patients satisfied with the time they had to wait for an appointment	5	5	N/A	89.6%	87.4%	87.0%

^{*} This is based on patients treated on this contract for their most recent course of treatment.

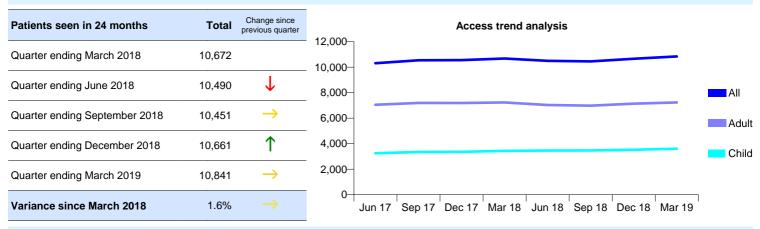


Q54 - Vital Signs At a Glance Contract Report for 638633/0021 - Year end March 2019

Name or company name	Balbir S Bhandal, Amrik S Bhandal & Baljit
Contract type name	GDS Contract
Purpose of contract	General
Contract start date	01/04/2006
Contract end date	

18/19 Contracted general activity (UDA)	30,893
Carry forward general activity (UDA)	-148
18/19 Contracted orthodontic activity (UOA)	0
Carry forward orthodontic activity (UOA)	0
Baseline contract value	£818,589.48

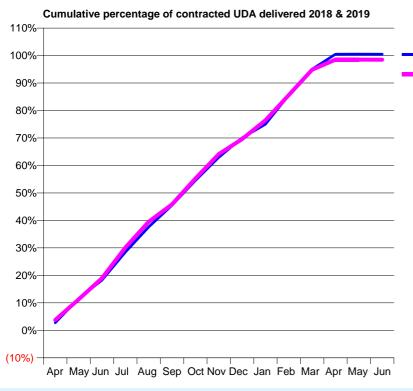
ACCESS*



2018

2019

ACTIVITY



	Adjusted Scheduled Activity (UDA)				
Month	2018	2019			
April	854	1,164			
May	3,574	3,479			
June	5,637	5,857			
July	8,789	9,296			
August	11,618	12,204			
September	14,058	14,162			
October	16,833	17,069			
November	19,453	19,804			
December	21,628	21,495			
January	23,172	23,613			
February	26,448	26,453			
March	29,359	29,301			
April	31,043	30,430			
May	31,046	30,430			
June	31,041	30,427			

	Quantity	Base Number	Contract	AT	Region	England
% of FP17s for the same patient ID Re-attending within 3 months - Children	173	4,165	4.2%	9.8%	11.5%	11.8%
% of FP17s for the same patient ID Re-attending within 3 months - Adults	716	7,702	9.3%	14.8%	15.2%	15.7%
% of FP17s for the same patient ID Re-attending between 3 & 9 months - Children	2,044	4,165	49.1%	53.3%	60.2%	58.9%
% of FP17s for the same patient ID Re-attending between 3 & 9 months - Adults	3,400	7,702	44.1%	47.6%	51.8%	50.8%
% of FP17s for Band 1 Urgent Courses	887	11,667	7.6%	8.0%	8.1%	9.1%
% of FP17s Relating to Free Repair or Replacements	63	11,667	0.5%	0.7%	0.8%	0.8%
% of FP17s Relating to Continuations	12	11,667	0.1%	0.8%	0.9%	0.9%
% of Patients satisfied with the dentistry they have received	2	2	N/A	91.9%	92.7%	92.5%
% of Patients satisfied with the time they had to wait for an appointment	2	2	N/A	89.6%	87.4%	87.0%

^{*} This is based on patients treated on this contract for their most recent course of treatment.

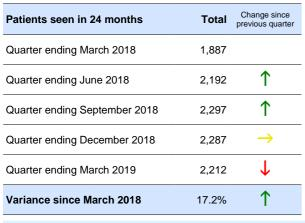


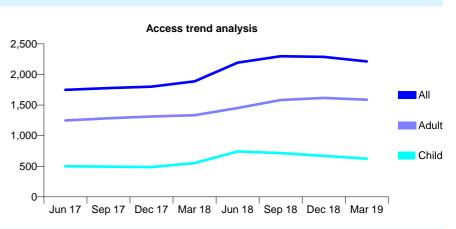
Q54 - Vital Signs At a Glance Contract Report for 643572/0002 - Year end March 2019

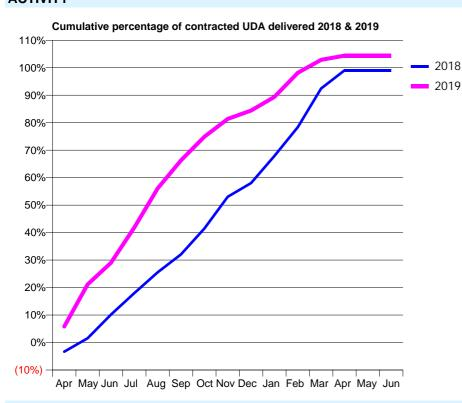
Name or company name	DR JF ALLSOPP
Contract type name	GDS Contract
Purpose of contract	General and Orthodontic
Contract start date	01/04/2006
Contract end date	

18/19 Contracted general activity (UDA)	4,835
Carry forward general activity (UDA)	47
18/19 Contracted orthodontic activity (UOA)	760
Carry forward orthodontic activity (UOA)	-15
Baseline contract value	£169,423.21

ACCESS*







	Adjusted Scheduled Activity (UDA)				
Month	2018	2019			
April	-163	282			
May	76	1,024			
June	491	1,403			
July	870	2,024			
August	1,236	2,714			
September	1,550	3,205			
October	2,006	3,621			
November	2,564	3,934			
December	2,806	4,081			
January	3,284	4,321			
February	3,790	4,745			
March	4,469	4,974			
April	4,787	5,046			
May	4,787	5,046			
June	4,787	5,046			

QUALITY						
	Quantity	Base Number	Contract	AT	Region	England
% of FP17s for the same patient ID Re-attending within 3 months - Children	31	908	3.4%	9.8%	11.5%	11.8%
% of FP17s for the same patient ID Re-attending within 3 months - Adults	262	1,644	15.9%	14.8%	15.2%	15.7%
% of FP17s for the same patient ID Re-attending between 3 & 9 months - Children	270	908	29.7%	53.3%	60.2%	58.9%
% of FP17s for the same patient ID Re-attending between 3 & 9 months - Adults	659	1,644	40.1%	47.6%	51.8%	50.8%
% of FP17s for Band 1 Urgent Courses	108	2,355	4.6%	8.0%	8.1%	9.1%
% of FP17s Relating to Free Repair or Replacements	54	2,355	2.3%	0.7%	0.8%	0.8%
% of FP17s Relating to Continuations	15	2,355	0.6%	0.8%	0.9%	0.9%
% of Patients satisfied with the dentistry they have received	1	1	N/A	91.9%	92.7%	92.5%
% of Patients satisfied with the time they had to wait for an appointment	0	1	N/A	89.6%	87.4%	87.0%

^{*} This is based on patients treated on this contract for their most recent course of treatment.

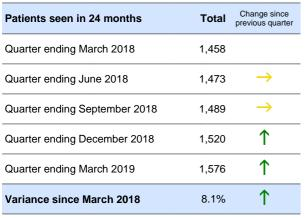


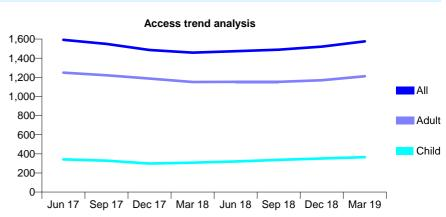
Q54 - Vital Signs At a Glance Contract Report for 650544/0001 - Year end March 2019

Name or company name	MR GD BROWN
Contract type name	GDS Contract
Purpose of contract	General
Contract start date	01/04/2006
Contract end date	

18/19 Contracted general activity (UDA)	6,000
Carry forward general activity (UDA)	112
18/19 Contracted orthodontic activity (UOA)	0
Carry forward orthodontic activity (UOA)	0
Baseline contract value	£162,484.11

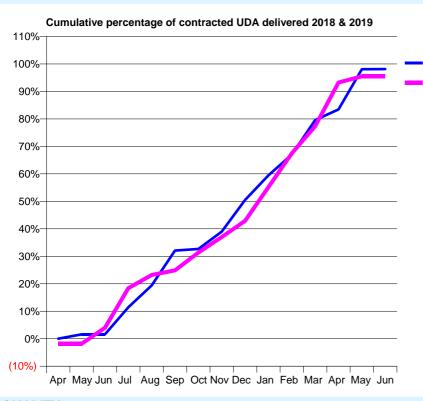
ACCESS*





2018

ACTIVITY



Adjusted Scheduled Activity (UDA)					
Month	2018	2019			
April	0	-112			
May	95	-112			
June	95	239			
July	686	1,104			
August	1,166	1,392			
September	1,926	1,493			
October	1,960	1,881			
November	2,338	2,219			
December	3,030	2,574			
January	3,568	3,310			
February	4,022	4,049			
March	4,772	4,638			
April	5,006	5,593			
May	5,885	5,728			
June	5,888	5,728			

QUALITY

	Quantity	Base Number	Contract	AT	Region	England
% of FP17s for the same patient ID Re-attending within 3 months - Children	12	296	4.1%	9.8%	11.5%	11.8%
% of FP17s for the same patient ID Re-attending within 3 months - Adults	79	989	8.0%	14.8%	15.2%	15.7%
% of FP17s for the same patient ID Re-attending between 3 & 9 months - Children	38	296	12.8%	53.3%	60.2%	58.9%
% of FP17s for the same patient ID Re-attending between 3 & 9 months - Adults	177	989	17.9%	47.6%	51.8%	50.8%
% of FP17s for Band 1 Urgent Courses	66	1,285	5.1%	8.0%	8.1%	9.1%
% of FP17s Relating to Free Repair or Replacements	5	1,285	0.4%	0.7%	0.8%	0.8%
% of FP17s Relating to Continuations	21	1,285	1.6%	0.8%	0.9%	0.9%
% of Patients satisfied with the dentistry they have received	1	1	N/A	91.9%	92.7%	92.5%
% of Patients satisfied with the time they had to wait for an appointment	1	1	N/A	89.6%	87.4%	87.0%

^{*} This is based on patients treated on this contract for their most recent course of treatment.

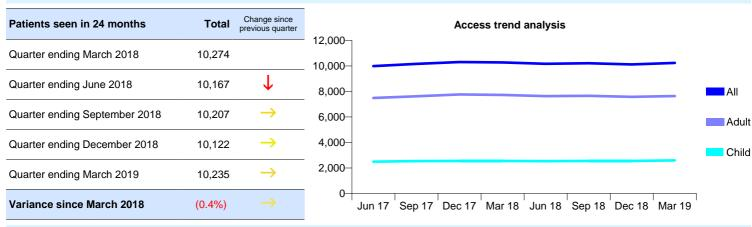


Q54 - Vital Signs At a Glance Contract Report for 658421/0001 - Year end March 2019

Name or company name	Hayers Dental Surgery
Contract type name	GDS Contract
Purpose of contract	General and Orthodontic
Contract start date	01/04/2006
Contract end date	

18/19 Contracted general activity (UDA)	21,866
Carry forward general activity (UDA)	-410
18/19 Contracted orthodontic activity (UOA)	387
Carry forward orthodontic activity (UOA)	294
Baseline contract value	£558,082.99

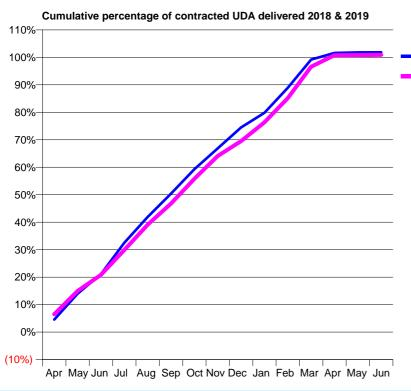
ACCESS*



2018

2019

ACTIVITY



	Adjusted Scheduled Activ	vity (UDA)
Month	2018	2019
April	994	1,426
May	3,057	3,277
June	4,612	4,553
July	7,116	6,542
August	9,167	8,550
September	11,017	10,235
October	12,960	12,197
November	14,628	14,021
December	16,286	15,197
January	17,450	16,689
February	19,442	18,620
March	21,684	21,114
April	22,217	22,033
May	22,257	22,040
June	22,265	22,063

407.						
	Quantity	Base Number	Contract	AT	Region	England
% of FP17s for the same patient ID Re-attending within 3 months - Children	192	2,910	6.6%	9.8%	11.5%	11.8%
% of FP17s for the same patient ID Re-attending within 3 months - Adults	848	7,571	11.2%	14.8%	15.2%	15.7%
% of FP17s for the same patient ID Re-attending between 3 & 9 months - Children	1,208	2,910	41.5%	53.3%	60.2%	58.9%
% of FP17s for the same patient ID Re-attending between 3 & 9 months - Adults	2,331	7,571	30.8%	47.6%	51.8%	50.8%
% of FP17s for Band 1 Urgent Courses	795	9,888	8.0%	8.0%	8.1%	9.1%
% of FP17s Relating to Free Repair or Replacements	99	9,888	1.0%	0.7%	0.8%	0.8%
% of FP17s Relating to Continuations	120	9,888	1.2%	0.8%	0.9%	0.9%
% of Patients satisfied with the dentistry they have received	1	1	N/A	91.9%	92.7%	92.5%
% of Patients satisfied with the time they had to wait for an appointment	1	1	N/A	89.6%	87.4%	87.0%

^{*} This is based on patients treated on this contract for their most recent course of treatment.



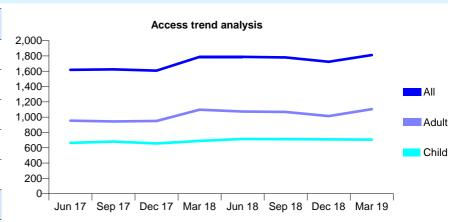
Q54 - Vital Signs At a Glance Contract Report for 658995/0001 - Year end March 2019

Name or company name	MR SR MEHTA
Contract type name	GDS Contract
Purpose of contract	General
Contract start date	16/08/2011
Contract end date	

18/19 Contracted general activity (UDA)	5,107
Carry forward general activity (UDA)	37
18/19 Contracted orthodontic activity (UOA)	0
Carry forward orthodontic activity (UOA)	0
Baseline contract value	£109,048.76

ACCESS*

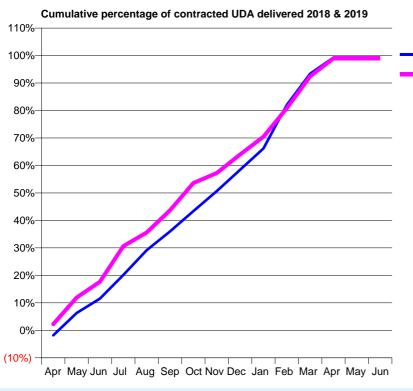
Patients seen in 24 months	Total	Change since previous quarter
Quarter ending March 2018	1,788	
Quarter ending June 2018	1,788	\rightarrow
Quarter ending September 2018	1,780	\rightarrow
Quarter ending December 2018	1,724	1
Quarter ending March 2019	1,811	1
Variance since March 2018	1.3%	\rightarrow



2018

2019

ACTIVITY



Month	2018	2019
April	-94	115
May	323	609
June	590	901
July	1,030	1,564
August	1,490	1,819
September	1,837	2,231
October	2,216	2,737
November	2,587	2,923
December	2,983	3,267
January	3,381	3,599
February	4,189	4,128
March	4,770	4,720
April	5,069	5,055
May	5,069	5,055
June	5,069	5,055

	Quantity	Base Number	Contract	AT	Region	England
% of FP17s for the same patient ID Re-attending within 3 months - Children	45	791	5.7%	9.8%	11.5%	11.8%
% of FP17s for the same patient ID Re-attending within 3 months - Adults	129	997	12.9%	14.8%	15.2%	15.7%
% of FP17s for the same patient ID Re-attending between 3 & 9 months - Children	357	791	45.1%	53.3%	60.2%	58.9%
% of FP17s for the same patient ID Re-attending between 3 & 9 months - Adults	340	997	34.1%	47.6%	51.8%	50.8%
% of FP17s for Band 1 Urgent Courses	98	1,801	5.4%	8.0%	8.1%	9.1%
% of FP17s Relating to Free Repair or Replacements	3	1,801	0.2%	0.7%	0.8%	0.8%
% of FP17s Relating to Continuations	9	1,801	0.5%	0.8%	0.9%	0.9%
% of Patients satisfied with the dentistry they have received	2	2	N/A	91.9%	92.7%	92.5%
% of Patients satisfied with the time they had to wait for an appointment	2	2	N/A	89.6%	87.4%	87.0%

^{*} This is based on patients treated on this contract for their most recent course of treatment.

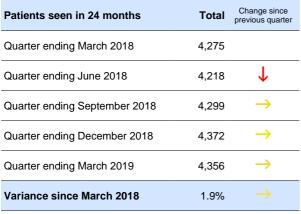


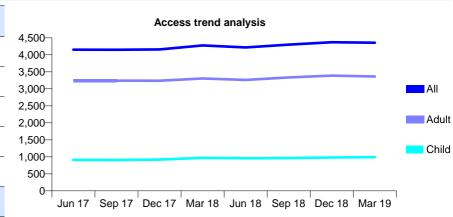
Q54 - Vital Signs At a Glance Contract Report for 660094/0001 - Year end March 2019

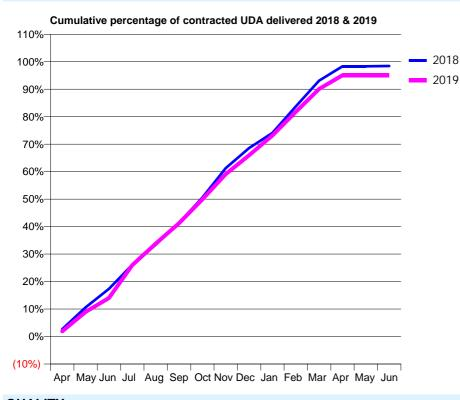
Name or company name	MISS HL PHAM
Contract type name	GDS Contract
Purpose of contract	General
Contract start date	01/04/2006
Contract end date	

18/19 Contracted general activity (UDA)	16,200
Carry forward general activity (UDA)	252
18/19 Contracted orthodontic activity (UOA)	0
Carry forward orthodontic activity (UOA)	0
Baseline contract value	£400,808.59

ACCESS*







	Adjusted Scheduled Acti	vity (UDA)
Month	2018	2019
April	439	310
May	1,720	1,454
June	2,809	2,271
July	4,234	4,213
August	5,409	5,475
September	6,694	6,678
October	8,190	8,086
November	9,928	9,573
December	11,108	10,683
January	12,005	11,854
February	13,564	13,246
March	15,087	14,595
April	15,932	15,400
May	15,932	15,399
June	15,948	15,399

QUALITY						
	Quantity	Base Number	Contract	AT	Region	England
% of FP17s for the same patient ID Re-attending within 3 months - Children	111	1,334	8.3%	9.8%	11.5%	11.8%
% of FP17s for the same patient ID Re-attending within 3 months - Adults	749	4,837	15.5%	14.8%	15.2%	15.7%
% of FP17s for the same patient ID Re-attending between 3 & 9 months - Children	710	1,334	53.2%	53.3%	60.2%	58.9%
% of FP17s for the same patient ID Re-attending between 3 & 9 months - Adults	2,752	4,837	56.9%	47.6%	51.8%	50.8%
% of FP17s for Band 1 Urgent Courses	475	6,092	7.8%	8.0%	8.1%	9.1%
% of FP17s Relating to Free Repair or Replacements	111	6,092	1.8%	0.7%	0.8%	0.8%
% of FP17s Relating to Continuations	75	6,092	1.2%	0.8%	0.9%	0.9%
% of Patients satisfied with the dentistry they have received	2	2	N/A	91.9%	92.7%	92.5%
% of Patients satisfied with the time they had to wait for an appointment	2	2	N/A	89.6%	87.4%	87.0%

^{*} This is based on patients treated on this contract for their most recent course of treatment.

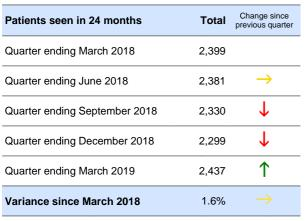


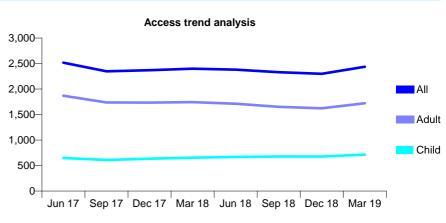
Q54 - Vital Signs At a Glance Contract Report for 673749/0001 - Year end March 2019

Name or company name	MR R KUMAR
Contract type name	GDS Contract
Purpose of contract	General and Orthodontic
Contract start date	01/04/2006
Contract end date	

18/19 Contracted general activity (UDA)	9,973
Carry forward general activity (UDA)	0
18/19 Contracted orthodontic activity (UOA)	210
Carry forward orthodontic activity (UOA)	-4
Baseline contract value	£275,732.80

ACCESS*

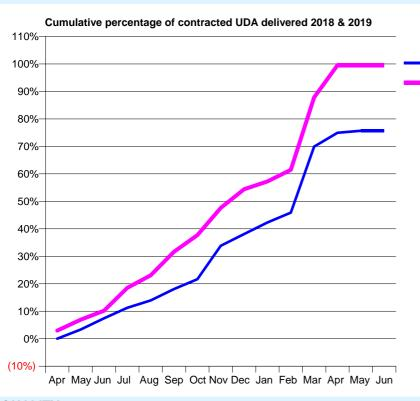




2018

2019

ACTIVITY



Adjusted Scheduled Activity (UDA)				
Month	2018	2019		
April	0	297		
May	333	691		
June	739	1,015		
July	1,122	1,846		
August	1,390	2,304		
September	1,802	3,157		
October	2,159	3,761		
November	3,374	4,747		
December	3,799	5,424		
January	4,219	5,708		
February	4,576	6,128		
March	6,972	8,758		
April	7,475	9,928		
May	7,548	9,928		
June	7,548	9,928		

QUALITY

	Quantity	Base Number	Contract	AT	Region	England
% of FP17s for the same patient ID Re-attending within 3 months - Children	81	1,052	7.7%	9.8%	11.5%	11.8%
% of FP17s for the same patient ID Re-attending within 3 months - Adults	160	1,748	9.2%	14.8%	15.2%	15.7%
% of FP17s for the same patient ID Re-attending between 3 & 9 months - Children	567	1,052	53.9%	53.3%	60.2%	58.9%
% of FP17s for the same patient ID Re-attending between 3 & 9 months - Adults	795	1,748	45.5%	47.6%	51.8%	50.8%
% of FP17s for Band 1 Urgent Courses	119	2,837	4.2%	8.0%	8.1%	9.1%
% of FP17s Relating to Free Repair or Replacements	4	2,837	0.1%	0.7%	0.8%	0.8%
% of FP17s Relating to Continuations	29	2,837	1.0%	0.8%	0.9%	0.9%
% of Patients satisfied with the dentistry they have received	1	1	N/A	91.9%	92.7%	92.5%
% of Patients satisfied with the time they had to wait for an appointment	1	1	N/A	89.6%	87.4%	87.0%

^{*} This is based on patients treated on this contract for their most recent course of treatment.



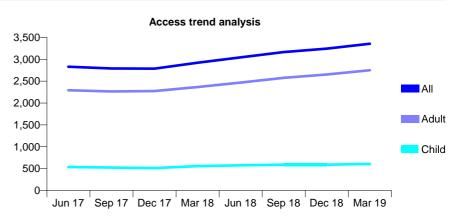
Q54 - Vital Signs At a Glance Contract Report for 677566/0001 - Year end March 2019

Name or company name	MR N KHALED
Contract type name	GDS Contract
Purpose of contract	General
Contract start date	01/12/2006
Contract end date	

18/19 Contracted general activity (UDA)	15,657
Carry forward general activity (UDA)	0
18/19 Contracted orthodontic activity (UOA)	0
Carry forward orthodontic activity (UOA)	0
Baseline contract value	£401,682.84

ACCESS*

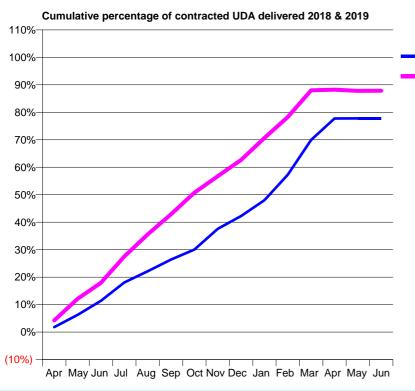
Patients seen in 24 months	Total	Change since previous quarter
Quarter ending March 2018	2,922	
Quarter ending June 2018	3,045	1
Quarter ending September 2018	3,166	1
Quarter ending December 2018	3,244	1
Quarter ending March 2019	3,356	1
Variance since March 2018	14.9%	1



2018

2019

ACTIVITY



Adjusted Scheduled Activity (UDA)					
Month	2018	2019			
April	286	666			
May	983	1,900			
June	1,783	2,809			
July	2,828	4,311			
August	3,466	5,568			
September	4,136	6,717			
October	4,707	7,947			
November	5,884	8,884			
December	6,612	9,811			
January	7,517	11,063			
February	8,972	12,261			
March	10,951	13,776			
April	12,173	13,814			
May	12,174	13,744			
June	12,174	13,754			

QO/LETT						
	Quantity	Base Number	Contract	AT	Region	England
% of FP17s for the same patient ID Re-attending within 3 months - Children	72	807	8.9%	9.8%	11.5%	11.8%
% of FP17s for the same patient ID Re-attending within 3 months - Adults	635	3,312	19.2%	14.8%	15.2%	15.7%
% of FP17s for the same patient ID Re-attending between 3 & 9 months - Children	338	807	41.9%	53.3%	60.2%	58.9%
% of FP17s for the same patient ID Re-attending between 3 & 9 months - Adults	1,120	3,312	33.8%	47.6%	51.8%	50.8%
% of FP17s for Band 1 Urgent Courses	72	3,941	1.8%	8.0%	8.1%	9.1%
% of FP17s Relating to Free Repair or Replacements	75	3,941	1.9%	0.7%	0.8%	0.8%
% of FP17s Relating to Continuations	139	3,941	3.5%	0.8%	0.9%	0.9%
% of Patients satisfied with the dentistry they have received	3	3	N/A	91.9%	92.7%	92.5%
% of Patients satisfied with the time they had to wait for an appointment	3	3	N/A	89.6%	87.4%	87.0%

^{*} This is based on patients treated on this contract for their most recent course of treatment.



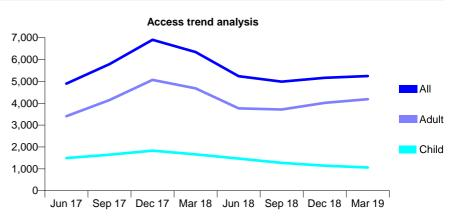
Q54 - Vital Signs At a Glance Contract Report for 677620/0002 - Year end March 2019

Name or company name	MR MA ILYAS
Contract type name	GDS Contract
Purpose of contract	General
Contract start date	01/04/2006
Contract end date	

18/19 Contracted general activity (UDA)	14,933
Carry forward general activity (UDA)	465
18/19 Contracted orthodontic activity (UOA)	0
Carry forward orthodontic activity (UOA)	0
Baseline contract value	£345,403.37

ACCESS*

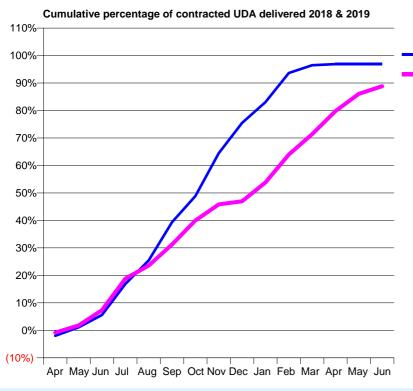
Patients seen in 24 months	Total	Change since previous quarter
Quarter ending March 2018	6,343	
Quarter ending June 2018	5,234	1
Quarter ending September 2018	4,984	1
Quarter ending December 2018	5,162	1
Quarter ending March 2019	5,245	\rightarrow
Variance since March 2018	(17.3%)	1



2018

2019

ACTIVITY



Adjusted Scheduled Activity (UDA)				
Month	2018	2019		
April	-301	-130		
May	165	268		
June	830	1,093		
July	2,518	2,808		
August	3,801	3,516		
September	5,873	4,667		
October	7,297	5,970		
November	9,628	6,844		
December	11,268	7,014		
January	12,403	8,036		
February	13,983	9,555		
March	14,405	10,654		
April	14,465	11,914		
May	14,464	12,850		
June	14,468	13,264		

	Quantity	Base Number	Contract	AT	Region	England
% of FP17s for the same patient ID Re-attending within 3 months - Children	76	1,558	4.9%	9.8%	11.5%	11.8%
% of FP17s for the same patient ID Re-attending within 3 months - Adults	425	5,751	7.4%	14.8%	15.2%	15.7%
% of FP17s for the same patient ID Re-attending between 3 & 9 months - Children	664	1,558	42.6%	53.3%	60.2%	58.9%
% of FP17s for the same patient ID Re-attending between 3 & 9 months - Adults	2,641	5,751	45.9%	47.6%	51.8%	50.8%
% of FP17s for Band 1 Urgent Courses	281	7,366	3.8%	8.0%	8.1%	9.1%
% of FP17s Relating to Free Repair or Replacements	67	7,366	0.9%	0.7%	0.8%	0.8%
% of FP17s Relating to Continuations	15	7,366	0.2%	0.8%	0.9%	0.9%
% of Patients satisfied with the dentistry they have received	3	3	N/A	91.9%	92.7%	92.5%
% of Patients satisfied with the time they had to wait for an appointment	3	3	N/A	89.6%	87.4%	87.0%

^{*} This is based on patients treated on this contract for their most recent course of treatment.



Adult

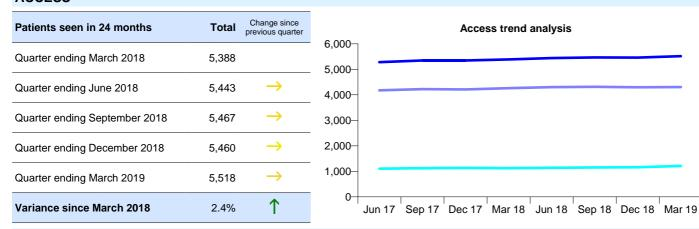
Child

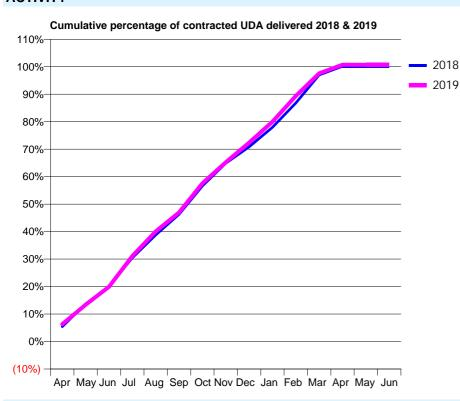
Q54 - Vital Signs At a Glance Contract Report for 678139/0001 - Year end March 2019

Name or company name	MS WP CHEUNG
Contract type name	GDS Contract
Purpose of contract	General
Contract start date	01/04/2006
Contract end date	

18/19 Contracted general activity (UDA)	16,054
Carry forward general activity (UDA)	-27
18/19 Contracted orthodontic activity (UOA)	0
Carry forward orthodontic activity (UOA)	0
Baseline contract value	£345,019.11

ACCESS*





Adjusted Scheduled Activity (UDA)				
Month	2018	2019		
April	867	1,014		
May	2,197	2,147		
June	3,218	3,196		
July	4,889	4,992		
August	6,222	6,429		
September	7,427	7,542		
October	9,086	9,243		
November	10,415	10,469		
December	11,367	11,616		
January	12,512	12,841		
February	13,932	14,344		
March	15,569	15,664		
April	16,082	16,169		
May	16,082	16,167		
June	16,082	16,167		

QUALITY						
	Quantity	Base Number	Contract	AT	Region	England
% of FP17s for the same patient ID Re-attending within 3 months - Children	123	1,872	6.6%	9.8%	11.5%	11.8%
% of FP17s for the same patient ID Re-attending within 3 months - Adults	1,042	6,794	15.3%	14.8%	15.2%	15.7%
% of FP17s for the same patient ID Re-attending between 3 & 9 months - Children	1,184	1,872	63.2%	53.3%	60.2%	58.9%
% of FP17s for the same patient ID Re-attending between 3 & 9 months - Adults	4,228	6,794	62.2%	47.6%	51.8%	50.8%
% of FP17s for Band 1 Urgent Courses	521	8,703	6.0%	8.0%	8.1%	9.1%
% of FP17s Relating to Free Repair or Replacements	87	8,703	1.0%	0.7%	0.8%	0.8%
% of FP17s Relating to Continuations	167	8,703	1.9%	0.8%	0.9%	0.9%
% of Patients satisfied with the dentistry they have received	6	6	N/A	91.9%	92.7%	92.5%
% of Patients satisfied with the time they had to wait for an appointment	4	6	N/A	89.6%	87.4%	87.0%

^{*} This is based on patients treated on this contract for their most recent course of treatment.

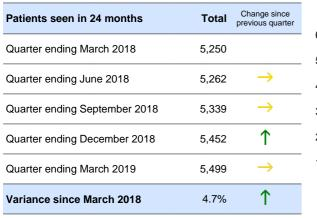


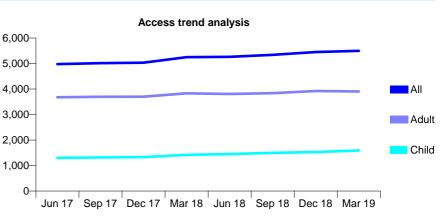
Q54 - Vital Signs At a Glance Contract Report for 678325/0001 - Year end March 2019

Name or company name	Acorn Implant and Dental Practice Ltd
Contract type name	GDS Contract
Purpose of contract	General
Contract start date	01/04/2006
Contract end date	

18/19 Contracted general activity (UDA)	9,855
Carry forward general activity (UDA)	-197
18/19 Contracted orthodontic activity (UOA)	0
Carry forward orthodontic activity (UOA)	0
Baseline contract value	£278,882.45

ACCESS*

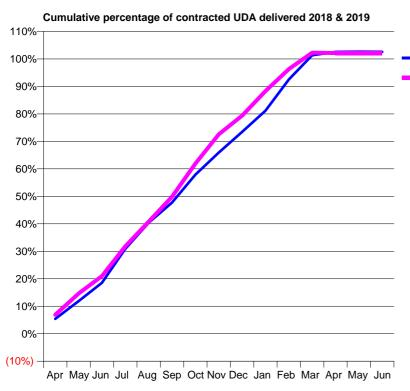




2018

2019

ACTIVITY



	Adjusted Scheduled Activ	vity (UDA)
Month	2018	2019
April	532	677
May	1,171	1,443
June	1,826	2,069
July	3,043	3,136
August	3,982	4,019
September	4,704	4,911
October	5,706	6,099
November	6,495	7,152
December	7,238	7,819
January	7,996	8,701
February	9,116	9,491
March	9,987	10,076
April	10,108	10,067
May	10,114	10,067
June	10,110	10,067

QUALITY

	Quantity	Base Number	Contract	AT	Region	England
% of FP17s for the same patient ID Re-attending within 3 months - Children	149	2,168	6.9%	9.8%	11.5%	11.8%
% of FP17s for the same patient ID Re-attending within 3 months - Adults	461	4,144	11.1%	14.8%	15.2%	15.7%
% of FP17s for the same patient ID Re-attending between 3 & 9 months - Children	1,053	2,168	48.6%	53.3%	60.2%	58.9%
% of FP17s for the same patient ID Re-attending between 3 & 9 months - Adults	1,805	4,144	43.6%	47.6%	51.8%	50.8%
% of FP17s for Band 1 Urgent Courses	251	5,440	4.6%	8.0%	8.1%	9.1%
% of FP17s Relating to Free Repair or Replacements	32	5,440	0.6%	0.7%	0.8%	0.8%
% of FP17s Relating to Continuations	26	5,440	0.5%	0.8%	0.9%	0.9%
% of Patients satisfied with the dentistry they have received	1	1	N/A	91.9%	92.7%	92.5%
% of Patients satisfied with the time they had to wait for an appointment	1	1	N/A	89.6%	87.4%	87.0%

^{*} This is based on patients treated on this contract for their most recent course of treatment.

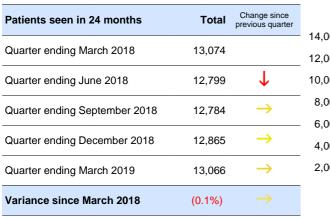


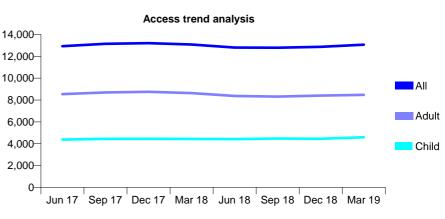
Q54 - Vital Signs At a Glance Contract Report for 682004/0001 - Year end March 2019

Name or company name	Birchfield Dental Practice
Contract type name	GDS Contract
Purpose of contract	General
Contract start date	01/04/2006
Contract end date	

18/19 Contracted general activity (UDA)	45,372
Carry forward general activity (UDA)	1,030
18/19 Contracted orthodontic activity (UOA)	0
Carry forward orthodontic activity (UOA)	0
Baseline contract value	£1,270,464.12

ACCESS*

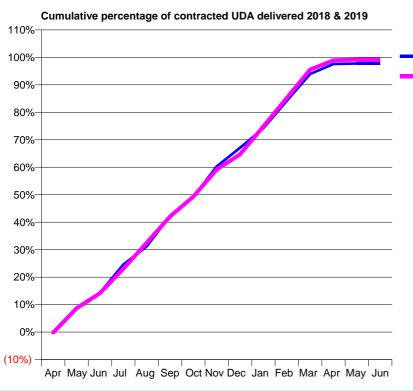




2018

2019

ACTIVITY



Adjusted Scheduled Act	ivity (UDA)
2018	2019
94	-78
3,865	3,947
6,488	6,437
11,163	10,468
14,153	14,746
19,196	19,074
22,327	22,385
27,378	26,847
30,439	29,350
33,679	33,981
38,193	38,671
42,613	43,337
44,264	44,884
44,341	44,989
44,341	44,990
	2018 94 3,865 6,488 11,163 14,153 19,196 22,327 27,378 30,439 33,679 38,193 42,613 44,264 44,341

	Quantity	Base Number	Contract	AT	Region	England
% of FP17s for the same patient ID Re-attending within 3 months - Children	271	5,388	5.0%	9.8%	11.5%	11.8%
% of FP17s for the same patient ID Re-attending within 3 months - Adults	1,225	8,991	13.6%	14.8%	15.2%	15.7%
% of FP17s for the same patient ID Re-attending between 3 & 9 months - Children	2,271	5,388	42.1%	53.3%	60.2%	58.9%
% of FP17s for the same patient ID Re-attending between 3 & 9 months - Adults	3,261	8,991	36.3%	47.6%	51.8%	50.8%
% of FP17s for Band 1 Urgent Courses	1,447	14,417	10.0%	8.0%	8.1%	9.1%
% of FP17s Relating to Free Repair or Replacements	64	14,417	0.4%	0.7%	0.8%	0.8%
% of FP17s Relating to Continuations	68	14,417	0.5%	0.8%	0.9%	0.9%
% of Patients satisfied with the dentistry they have received	1	1	N/A	91.9%	92.7%	92.5%
% of Patients satisfied with the time they had to wait for an appointment	1	1	N/A	89.6%	87.4%	87.0%

^{*} This is based on patients treated on this contract for their most recent course of treatment.



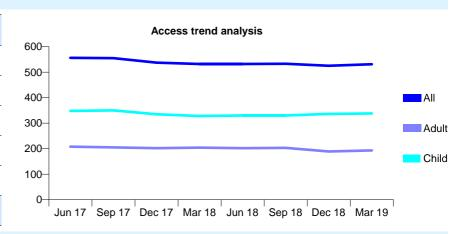
Q54 - Vital Signs At a Glance Contract Report for 682381/0001 - Year end March 2019

Name or company name	MR TF FRASER
Contract type name	GDS Contract
Purpose of contract	General
Contract start date	01/04/2006
Contract end date	

18/19 Contracted general activity (UDA)	1,600
Carry forward general activity (UDA)	0
18/19 Contracted orthodontic activity (UOA)	0
Carry forward orthodontic activity (UOA)	0
Baseline contract value	£41,817.08

ACCESS*

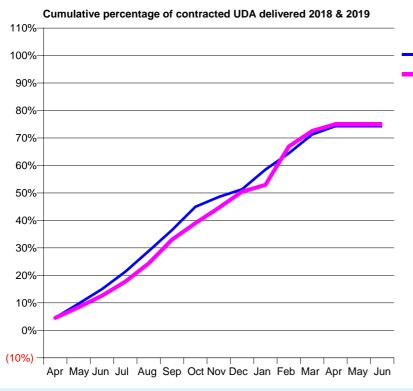
Patients seen in 24 months	Total	Change since previous quarter
Quarter ending March 2018	532	
Quarter ending June 2018	532	\rightarrow
Quarter ending September 2018	533	\rightarrow
Quarter ending December 2018	525	1
Quarter ending March 2019	531	\rightarrow
Variance since March 2018	(0.2%)	\rightarrow



2018

2019

ACTIVITY



	Adjusted Scheduled Activ	ity (UDA)
Month	2018	2019
April	73	72
May	155	135
June	240	202
July	341	284
August	462	390
September	584	528
October	719	624
November	776	713
December	821	808
January	936	847
February	1,031	1,071
March	1,140	1,161
April	1,189	1,200
May	1,189	1,200
June	1,189	1,200

	Quantity	Base Number	Contract	AT	Region	England
% of FP17s for the same patient ID Re-attending within 3 months - Children	24	505	4.8%	9.8%	11.5%	11.8%
% of FP17s for the same patient ID Re-attending within 3 months - Adults	53	271	19.6%	14.8%	15.2%	15.7%
% of FP17s for the same patient ID Re-attending between 3 & 9 months - Children	304	505	60.2%	53.3%	60.2%	58.9%
% of FP17s for the same patient ID Re-attending between 3 & 9 months - Adults	137	271	50.6%	47.6%	51.8%	50.8%
% of FP17s for Band 1 Urgent Courses	37	769	4.8%	8.0%	8.1%	9.1%
% of FP17s Relating to Free Repair or Replacements	0	769	0.0%	0.7%	0.8%	0.8%
% of FP17s Relating to Continuations	13	769	1.7%	0.8%	0.9%	0.9%
% of Patients satisfied with the dentistry they have received	0	1	N/A	91.9%	92.7%	92.5%
% of Patients satisfied with the time they had to wait for an appointment	0	1	N/A	89.6%	87.4%	87.0%

^{*} This is based on patients treated on this contract for their most recent course of treatment.



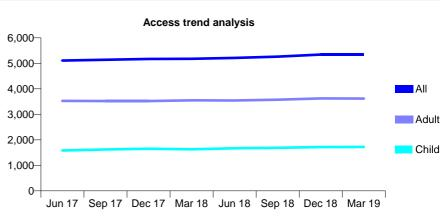
Q54 - Vital Signs At a Glance Contract Report for 686867/0001 - Year end March 2019

Name or company name	City Dental Practice
Contract type name	GDS Contract
Purpose of contract	General
Contract start date	01/04/2006
Contract and date	

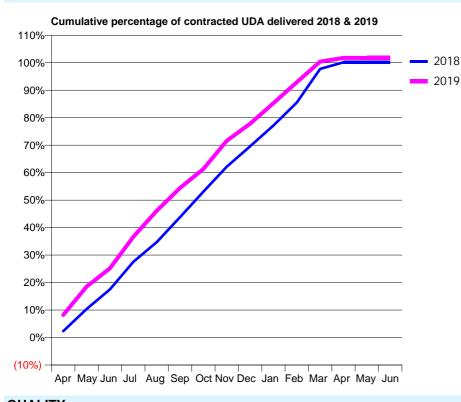
18/19 Contracted general activity (UDA)	18,296
Carry forward general activity (UDA)	-28
18/19 Contracted orthodontic activity (UOA)	0
Carry forward orthodontic activity (UOA)	0
Baseline contract value	£535,885.23

ACCESS*





ACTIVITY



Adjusted Scheduled Act	tivity (UDA)
2018	2019
426	1,509
1,898	3,390
3,201	4,606
5,037	6,708
6,348	8,440
8,010	9,957
9,713	11,225
11,372	13,100
12,729	14,230
14,116	15,603
15,643	16,998
17,886	18,372
18,324	18,617
18,324	18,614
18,324	18,614
	2018 426 1,898 3,201 5,037 6,348 8,010 9,713 11,372 12,729 14,116 15,643 17,886 18,324 18,324

QUALITY						
	Quantity	Base Number	Contract	AT	Region	England
% of FP17s for the same patient ID Re-attending within 3 months - Children	109	2,665	4.1%	9.8%	11.5%	11.8%
% of FP17s for the same patient ID Re-attending within 3 months - Adults	409	4,794	8.5%	14.8%	15.2%	15.7%
% of FP17s for the same patient ID Re-attending between 3 & 9 months - Children	1,789	2,665	67.1%	53.3%	60.2%	58.9%
% of FP17s for the same patient ID Re-attending between 3 & 9 months - Adults	2,819	4,794	58.8%	47.6%	51.8%	50.8%
% of FP17s for Band 1 Urgent Courses	224	7,419	3.0%	8.0%	8.1%	9.1%
% of FP17s Relating to Free Repair or Replacements	42	7,419	0.6%	0.7%	0.8%	0.8%
% of FP17s Relating to Continuations	3	7,419	0.0%	0.8%	0.9%	0.9%
% of Patients satisfied with the dentistry they have received	0	0	N/A	91.9%	92.7%	92.5%
% of Patients satisfied with the time they had to wait for an appointment	0	0	N/A	89.6%	87.4%	87.0%

^{*} This is based on patients treated on this contract for their most recent course of treatment.

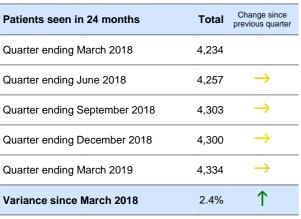


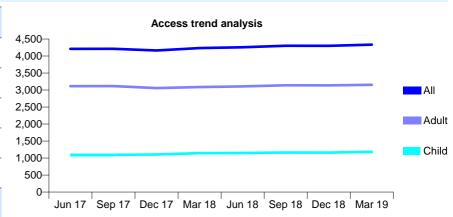
Q54 - Vital Signs At a Glance Contract Report for 686883/0001 - Year end March 2019

Name or company name	MR HS GILL
Contract type name	GDS Contract
Purpose of contract	General
Contract start date	01/04/2006
Contract end date	

18/19 Contracted general activity (UDA)	11,380
Carry forward general activity (UDA)	0
18/19 Contracted orthodontic activity (UOA)	0
Carry forward orthodontic activity (UOA)	0
Baseline contract value	£253,337.59

ACCESS*

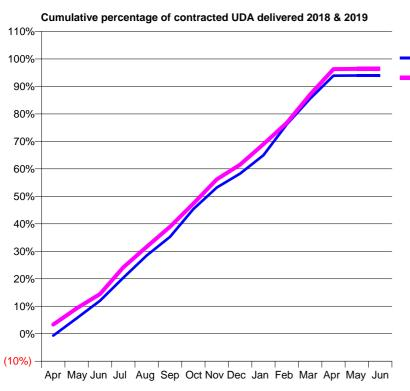




2018

2019

ACTIVITY



	Adjusted Scheduled Activity (UDA)			
Month	2018	2019		
April	-80	380		
May	639	1,052		
June	1,366	1,641		
July	2,317	2,750		
August	3,241	3,602		
September	4,010	4,431		
October	5,162	5,392		
November	6,053	6,391		
December	6,628	7,001		
January	7,392	7,850		
February	8,670	8,734		
March	9,735	9,906		
April	10,685	10,959		
May	10,694	10,967		
June	10,694	10,967		

	Quantity	Base Number	Contract	AT	Region	England
% of FP17s for the same patient ID Re-attending within 3 months - Children	151	1,867	8.1%	9.8%	11.5%	11.8%
% of FP17s for the same patient ID Re-attending within 3 months - Adults	490	4,616	10.6%	14.8%	15.2%	15.7%
% of FP17s for the same patient ID Re-attending between 3 & 9 months - Children	1,228	1,867	65.8%	53.3%	60.2%	58.9%
% of FP17s for the same patient ID Re-attending between 3 & 9 months - Adults	2,809	4,616	60.9%	47.6%	51.8%	50.8%
% of FP17s for Band 1 Urgent Courses	155	5,778	2.7%	8.0%	8.1%	9.1%
% of FP17s Relating to Free Repair or Replacements	29	5,778	0.5%	0.7%	0.8%	0.8%
% of FP17s Relating to Continuations	11	5,778	0.2%	0.8%	0.9%	0.9%
% of Patients satisfied with the dentistry they have received	2	3	N/A	91.9%	92.7%	92.5%
% of Patients satisfied with the time they had to wait for an appointment	2	3	N/A	89.6%	87.4%	87.0%

^{*} This is based on patients treated on this contract for their most recent course of treatment.

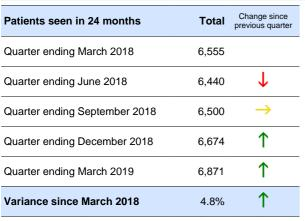


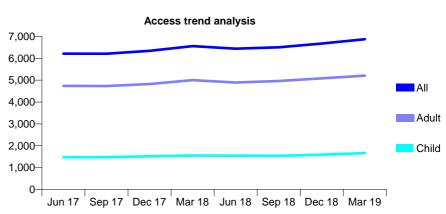
Q54 - Vital Signs At a Glance Contract Report for 686883/0002 - Year end March 2019

Name or company name	MR HS GILL
Contract type name	PDS Plus Contract
Purpose of contract	General
Contract start date	01/11/2010
Contract end date	31/10/2020

18/19 Contracted general activity (UDA)	22,480
Carry forward general activity (UDA)	896
18/19 Contracted orthodontic activity (UOA)	0
Carry forward orthodontic activity (UOA)	0
Baseline contract value	£303,034.42

ACCESS*

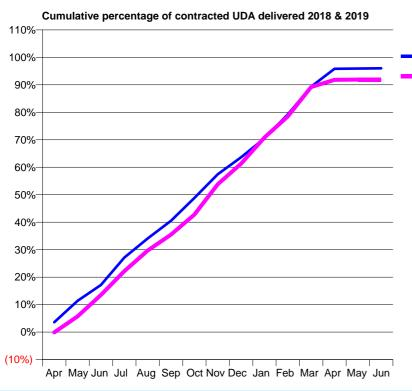




2018

2019

ACTIVITY



Adjusted Scheduled Activity (UDA)			
Month	2018	2019	
April	810	-27	
May	2,560	1,294	
June	3,858	3,039	
July	6,098	4,985	
August	7,663	6,675	
September	9,106	7,980	
October	10,980	9,615	
November	12,916	12,096	
December	14,302	13,779	
January	15,857	15,921	
February	17,809	17,647	
March	20,082	20,053	
April	21,538	20,642	
May	21,563	20,657	
June	21,584	20,657	

QUALITY

407.						
	Quantity	Base Number	Contract	AT	Region	England
% of FP17s for the same patient ID Re-attending within 3 months - Children	209	2,101	9.9%	9.8%	11.5%	11.8%
% of FP17s for the same patient ID Re-attending within 3 months - Adults	1,370	6,061	22.6%	14.8%	15.2%	15.7%
% of FP17s for the same patient ID Re-attending between 3 & 9 months - Children	898	2,101	42.7%	53.3%	60.2%	58.9%
% of FP17s for the same patient ID Re-attending between 3 & 9 months - Adults	1,407	6,061	23.2%	47.6%	51.8%	50.8%
% of FP17s for Band 1 Urgent Courses	2,419	7,928	30.5%	8.0%	8.1%	9.1%
% of FP17s Relating to Free Repair or Replacements	54	7,928	0.7%	0.7%	0.8%	0.8%
% of FP17s Relating to Continuations	55	7,928	0.7%	0.8%	0.9%	0.9%
% of Patients satisfied with the dentistry they have received	2	2	N/A	91.9%	92.7%	92.5%
% of Patients satisfied with the time they had to wait for an appointment	2	2	N/A	89.6%	87.4%	87.0%

^{*} This is based on patients treated on this contract for their most recent course of treatment.



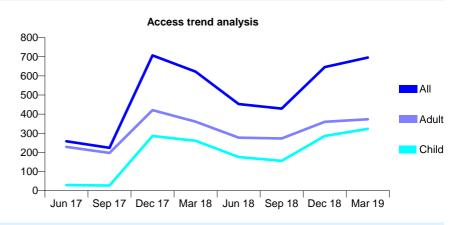
Q54 - Vital Signs At a Glance Contract Report for 688347/0002 - Year end March 2019

Name or company name	MR K HANJI
Contract type name	PDS Contract
Purpose of contract	General
Contract start date	08/03/2012
Contract end date	07/03/2022

18/19 Contracted general activity (UDA)	1,440
Carry forward general activity (UDA)	-28
18/19 Contracted orthodontic activity (UOA)	0
Carry forward orthodontic activity (UOA)	0
Baseline contract value	£72,936.60

ACCESS*

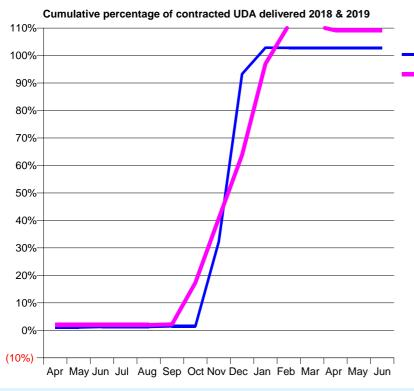
Patients seen in 24 months	Total	Change since previous quarter
Quarter ending March 2018	622	
Quarter ending June 2018	453	
Quarter ending September 2018	429	1
Quarter ending December 2018	646	1
Quarter ending March 2019	696	1
Variance since March 2018	11.9%	1



2018

2019

ACTIVITY



	Adjusted Scheduled Activity	ty (UDA)
Month	2018	2019
April	15	28
May	15	28
June	18	28
July	18	28
August	18	28
September	21	31
October	21	250
November	464	586
December	1,343	919
January	1,481	1,396
February	1,480	1,600
March	1,480	1,600
April	1,480	1,572
May	1,480	1,572
June	1,480	1,572

	Quantity	Base Number	Contract	AT	Region	England
% of FP17s for the same patient ID Re-attending within 3 months - Children	13	305	4.3%	9.8%	11.5%	11.8%
% of FP17s for the same patient ID Re-attending within 3 months - Adults	23	348	6.6%	14.8%	15.2%	15.7%
% of FP17s for the same patient ID Re-attending between 3 & 9 months - Children	5	305	1.6%	53.3%	60.2%	58.9%
% of FP17s for the same patient ID Re-attending between 3 & 9 months - Adults	6	348	1.7%	47.6%	51.8%	50.8%
% of FP17s for Band 1 Urgent Courses	53	649	8.2%	8.0%	8.1%	9.1%
% of FP17s Relating to Free Repair or Replacements	0	649	0.0%	0.7%	0.8%	0.8%
% of FP17s Relating to Continuations	0	649	0.0%	0.8%	0.9%	0.9%
% of Patients satisfied with the dentistry they have received	0	0	N/A	91.9%	92.7%	92.5%
% of Patients satisfied with the time they had to wait for an appointment	0	0	N/A	89.6%	87.4%	87.0%

^{*} This is based on patients treated on this contract for their most recent course of treatment.



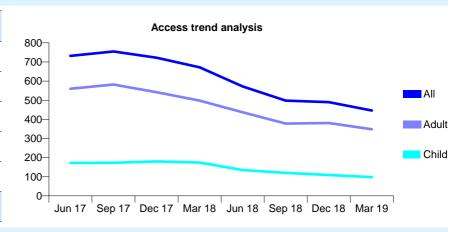
Q54 - Vital Signs At a Glance Contract Report for 688347/0003 - Year end March 2019

Name or company name	MR K HANJI
Contract type name	GDS Contract
Purpose of contract	General
Contract start date	08/03/2012
Contract and date	

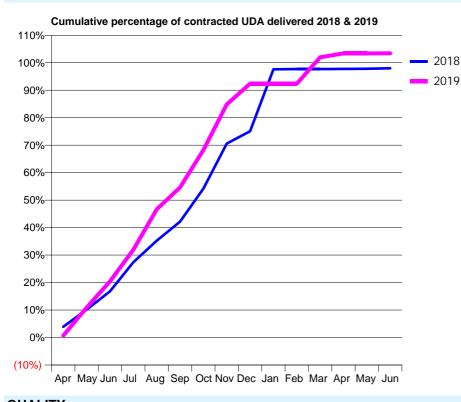
18/19 Contracted general activity (UDA)	1,758
Carry forward general activity (UDA)	35
18/19 Contracted orthodontic activity (UOA)	0
Carry forward orthodontic activity (UOA)	0
Baseline contract value	£46,794.01

ACCESS*

Patients seen in 24 months	Total	Change since previous quarter
Quarter ending March 2018	672	
Quarter ending June 2018	572	1
Quarter ending September 2018	498	1
Quarter ending December 2018	490	1
Quarter ending March 2019	446	1
Variance since March 2018	(33.6%)	\



ACTIVITY



	Adjusted Scheduled Activi	ty (UDA)
Month	2018	2019
April	69	12
May	178	192
June	295	359
July	482	561
August	619	820
September	741	960
October	952	1,199
November	1,241	1,492
December	1,320	1,624
January	1,716	1,624
February	1,717	1,624
March	1,717	1,793
April	1,718	1,818
May	1,719	1,818
June	1,722	1,819

QUALITY						
	Quantity	Base Number	Contract	AT	Region	England
% of FP17s for the same patient ID Re-attending within 3 months - Children	20	107	18.7%	9.8%	11.5%	11.8%
% of FP17s for the same patient ID Re-attending within 3 months - Adults	40	377	10.6%	14.8%	15.2%	15.7%
% of FP17s for the same patient ID Re-attending between 3 & 9 months - Children	2	107	1.9%	53.3%	60.2%	58.9%
% of FP17s for the same patient ID Re-attending between 3 & 9 months - Adults	10	377	2.7%	47.6%	51.8%	50.8%
% of FP17s for Band 1 Urgent Courses	8	480	1.7%	8.0%	8.1%	9.1%
% of FP17s Relating to Free Repair or Replacements	0	480	0.0%	0.7%	0.8%	0.8%
% of FP17s Relating to Continuations	1	480	0.2%	0.8%	0.9%	0.9%
% of Patients satisfied with the dentistry they have received	0	0	N/A	91.9%	92.7%	92.5%
% of Patients satisfied with the time they had to wait for an appointment	0	0	N/A	89.6%	87.4%	87.0%

^{*} This is based on patients treated on this contract for their most recent course of treatment.

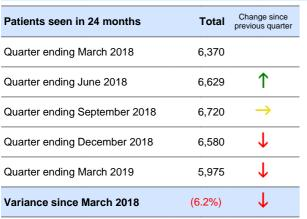


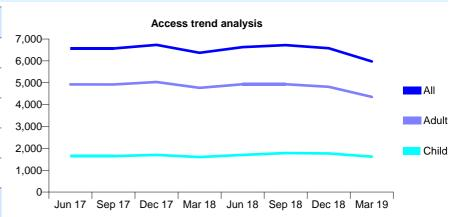
Q54 - Vital Signs At a Glance Contract Report for 688347/0004 - Year end March 2019

Name or company name	MR K HANJI
Contract type name	GDS Contract
Purpose of contract	General
Contract start date	01/05/2012
Contract end date	

18/19 Contracted general activity (UDA)	20,608
Carry forward general activity (UDA)	-412
18/19 Contracted orthodontic activity (UOA)	0
Carry forward orthodontic activity (UOA)	0
Baseline contract value	£553,549.23

ACCESS*

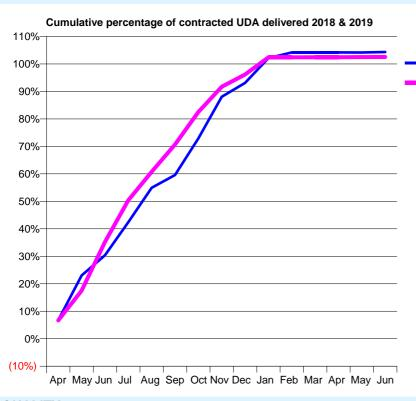




2018

2019

ACTIVITY



	Adjusted Scheduled Acti	ivity (UDA)
Month	2018	2019
April	1,397	1,373
May	4,746	3,608
June	6,258	7,254
July	8,737	10,383
August	11,323	12,526
September	12,276	14,564
October	15,025	17,006
November	18,143	18,897
December	19,182	19,817
January	21,039	21,099
February	21,469	21,099
March	21,469	21,109
April	21,469	21,112
May	21,466	21,121
June	21,499	21,126

QUALITY

	Quantity	Base Number	Contract	AT	Region	England
% of FP17s for the same patient ID Re-attending within 3 months - Children	93	1,541	6.0%	9.8%	11.5%	11.8%
% of FP17s for the same patient ID Re-attending within 3 months - Adults	317	3,532	9.0%	14.8%	15.2%	15.7%
% of FP17s for the same patient ID Re-attending between 3 & 9 months - Children	292	1,541	18.9%	53.3%	60.2%	58.9%
% of FP17s for the same patient ID Re-attending between 3 & 9 months - Adults	756	3,532	21.4%	47.6%	51.8%	50.8%
% of FP17s for Band 1 Urgent Courses	222	5,082	4.4%	8.0%	8.1%	9.1%
% of FP17s Relating to Free Repair or Replacements	13	5,082	0.3%	0.7%	0.8%	0.8%
% of FP17s Relating to Continuations	22	5,082	0.4%	0.8%	0.9%	0.9%
% of Patients satisfied with the dentistry they have received	1	2	N/A	91.9%	92.7%	92.5%
% of Patients satisfied with the time they had to wait for an appointment	1	2	N/A	89.6%	87.4%	87.0%

^{*} This is based on patients treated on this contract for their most recent course of treatment.

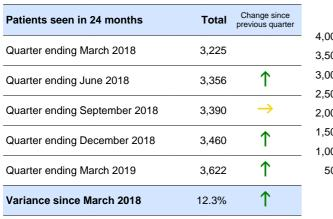


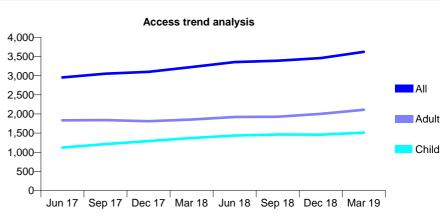
Q54 - Vital Signs At a Glance Contract Report for 688347/0006 - Year end March 2019

Name or company name	MR K HANJI
Contract type name	GDS Contract
Purpose of contract	General
Contract start date	01/09/2014
Contract end date	

18/19 Contracted general activity (UDA)	8,562
Carry forward general activity (UDA)	-171
18/19 Contracted orthodontic activity (UOA)	0
Carry forward orthodontic activity (UOA)	0
Baseline contract value	£228,253.58

ACCESS*

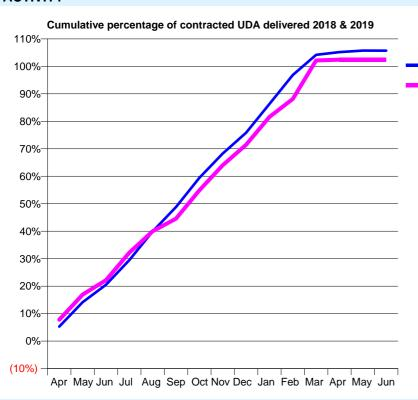




2018

2019

ACTIVITY



	Adjusted Scheduled Activi	ity (UDA)
Month	2018	2019
April	453	669
May	1,215	1,451
June	1,754	1,897
July	2,526	2,756
August	3,422	3,425
September	4,176	3,816
October	5,088	4,698
November	5,845	5,483
December	6,492	6,117
January	7,390	6,984
February	8,291	7,545
March	8,922	8,746
April	9,006	8,768
May	9,052	8,767
June	9,049	8,767

QO/LLITT						
	Quantity	Base Number	Contract	AT	Region	England
% of FP17s for the same patient ID Re-attending within 3 months - Children	58	1,662	3.5%	9.8%	11.5%	11.8%
% of FP17s for the same patient ID Re-attending within 3 months - Adults	99	1,949	5.1%	14.8%	15.2%	15.7%
% of FP17s for the same patient ID Re-attending between 3 & 9 months - Children	649	1,662	39.0%	53.3%	60.2%	58.9%
% of FP17s for the same patient ID Re-attending between 3 & 9 months - Adults	492	1,949	25.2%	47.6%	51.8%	50.8%
% of FP17s for Band 1 Urgent Courses	258	3,552	7.3%	8.0%	8.1%	9.1%
% of FP17s Relating to Free Repair or Replacements	0	3,552	0.0%	0.7%	0.8%	0.8%
% of FP17s Relating to Continuations	0	3,552	0.0%	0.8%	0.9%	0.9%
% of Patients satisfied with the dentistry they have received	0	0	N/A	91.9%	92.7%	92.5%
% of Patients satisfied with the time they had to wait for an appointment	0	0	N/A	89.6%	87.4%	87.0%

^{*} This is based on patients treated on this contract for their most recent course of treatment.



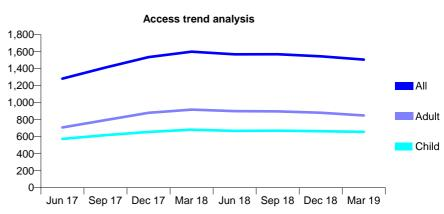
Q54 - Vital Signs At a Glance Contract Report for 689068/0001 - Year end March 2019

Name or company name	MRS S VORA
Contract type name	GDS Contract
Purpose of contract	General
Contract start date	01/04/2006
Contract end date	

18/19 Contracted general activity (UDA)	4,767
Carry forward general activity (UDA)	-95
18/19 Contracted orthodontic activity (UOA)	0
Carry forward orthodontic activity (UOA)	0
Baseline contract value	£58,374.73

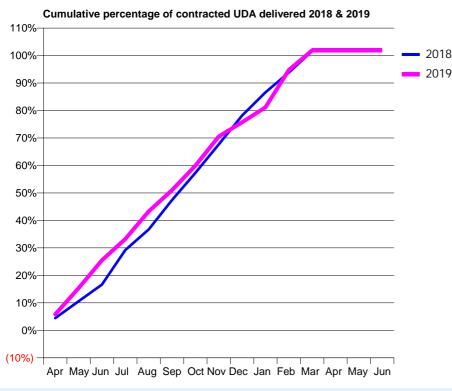
ACCESS*





2019

ACTIVITY



	Adjusted Scheduled Activ	ity (UDA)
Month	2018	2019
April	212	278
May	505	733
June	794	1,215
July	1,393	1,585
August	1,750	2,065
September	2,260	2,431
October	2,732	2,857
November	3,225	3,363
December	3,725	3,608
January	4,128	3,869
February	4,471	4,516
March	4,843	4,856
April	4,868	4,856
May	4,868	4,856
June	4,868	4,856

	Quantity	Base Number	Contract	AT	Region	England
% of FP17s for the same patient ID Re-attending within 3 months - Children	81	899	9.0%	9.8%	11.5%	11.8%
% of FP17s for the same patient ID Re-attending within 3 months - Adults	184	1,040	17.7%	14.8%	15.2%	15.7%
% of FP17s for the same patient ID Re-attending between 3 & 9 months - Children	464	899	51.6%	53.3%	60.2%	58.9%
% of FP17s for the same patient ID Re-attending between 3 & 9 months - Adults	439	1,040	42.2%	47.6%	51.8%	50.8%
% of FP17s for Band 1 Urgent Courses	102	1,921	5.3%	8.0%	8.1%	9.1%
% of FP17s Relating to Free Repair or Replacements	25	1,921	1.3%	0.7%	0.8%	0.8%
% of FP17s Relating to Continuations	38	1,921	2.0%	0.8%	0.9%	0.9%
% of Patients satisfied with the dentistry they have received	0	0	N/A	91.9%	92.7%	92.5%
% of Patients satisfied with the time they had to wait for an appointment	0	0	N/A	89.6%	87.4%	87.0%

^{*} This is based on patients treated on this contract for their most recent course of treatment.



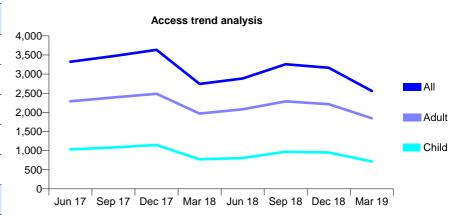
Q54 - Vital Signs At a Glance Contract Report for 732052/0002 - Year end March 2019

Name or company name	Balbir S Bhandal, Amrik S Bhandal & Baljit
Contract type name	GDS Contract
Purpose of contract	General
Contract start date	01/04/2006
Contract and data	

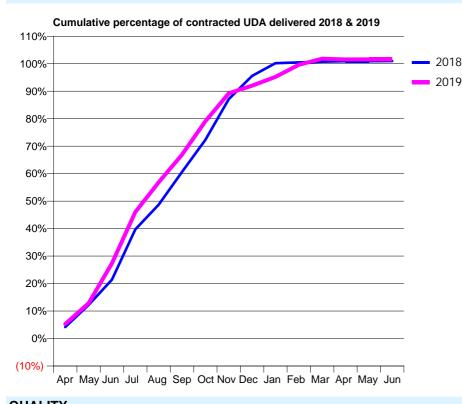
18/19 Contracted general activity (UDA)	10,031
Carry forward general activity (UDA)	-99
18/19 Contracted orthodontic activity (UOA)	0
Carry forward orthodontic activity (UOA)	0
Baseline contract value	£252,525.28

ACCESS*

Patients seen in 24 months	Total	Change since previous quarter
Quarter ending March 2018	2,742	
Quarter ending June 2018	2,886	1
Quarter ending September 2018	3,259	1
Quarter ending December 2018	3,166	1
Quarter ending March 2019	2,560	1
Variance since March 2018	(6.6%)	Ţ



ACTIVITY



Adjusted Scheduled Activity (UDA				
Month	2018	2019		
April	419	531		
May	1,226	1,288		
June	2,149	2,743		
July	3,983	4,616		
August	4,887	5,705		
September	6,080	6,712		
October	7,252	7,931		
November	8,737	8,951		
December	9,586	9,229		
January	10,050	9,550		
February	10,080	9,991		
March	10,106	10,212		
April	10,123	10,188		
May	10,123	10,191		
June	10,131	10,191		

QUALITY Quantity **Base Number** Contract ΑT Region **England** 9.8% % of FP17s for the same patient ID Re-attending within 3 months - Children 58 5.1% 11.5% 11.8% 1,141 15.7% % of FP17s for the same patient ID Re-attending within 3 months - Adults 187 2,312 8.1% 14.8% 15.2% % of FP17s for the same patient ID Re-attending between 3 $\&\,9$ months - Children 53.3% 60.2% 58.9% 348 1,141 30.5% % of FP17s for the same patient ID Re-attending between 3 & 9 months - Adults 624 27.0% 47.6% 51.8% 50.8% 2,312 % of FP17s for Band 1 Urgent Courses 283 3,429 8.3% 8.0% 8.1% 9.1% % of FP17s Relating to Free Repair or Replacements 22 3,429 0.6% 0.7% 0.8% 0.8% 0.3% % of FP17s Relating to Continuations 10 3.429 0.8% 0.9% 0.9% % of Patients satisfied with the dentistry they have received 0 N/A 91.9% 92.7% 92.5% % of Patients satisfied with the time they had to wait for an appointment 0 N/A 89.6% 87.4% 87.0%

^{*} This is based on patients treated on this contract for their most recent course of treatment.

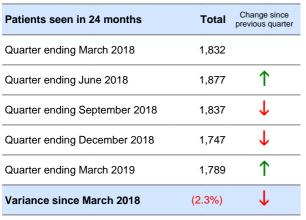


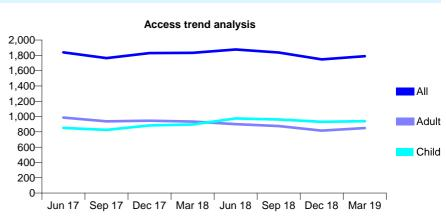
Q54 - Vital Signs At a Glance Contract Report for 735884/0001 - Year end March 2019

Name or company name	MR VJ PATTNI
Contract type name	GDS Contract
Purpose of contract	General
Contract start date	01/04/2006
Contract end date	

18/19 Contracted general activity (UDA)	7,426
Carry forward general activity (UDA)	216
18/19 Contracted orthodontic activity (UOA)	0
Carry forward orthodontic activity (UOA)	0
Baseline contract value	£206,275.20

ACCESS*

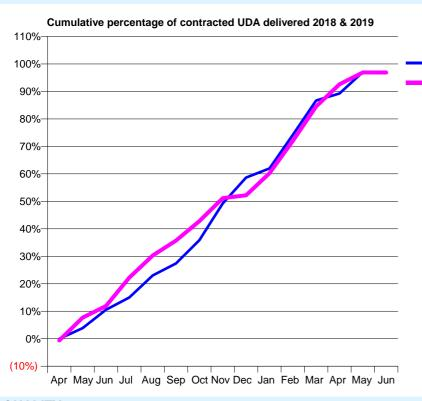




2018

2019

ACTIVITY



	Adjusted Scheduled Activ	ity (UDA)
Month	2018	2019
April	-4	-47
May	287	570
June	781	883
July	1,115	1,651
August	1,709	2,249
September	2,033	2,653
October	2,665	3,178
November	3,655	3,799
December	4,355	3,877
January	4,601	4,471
February	5,509	5,346
March	6,436	6,273
April	6,627	6,876
May	7,207	7,196
June	7,210	7,193

QUALITY

	Quantity	Base Number	Contract	AT	Region	England
% of FP17s for the same patient ID Re-attending within 3 months - Children	47	1,125	4.2%	9.8%	11.5%	11.8%
% of FP17s for the same patient ID Re-attending within 3 months - Adults	69	848	8.1%	14.8%	15.2%	15.7%
% of FP17s for the same patient ID Re-attending between 3 & 9 months - Children	435	1,125	38.7%	53.3%	60.2%	58.9%
% of FP17s for the same patient ID Re-attending between 3 & 9 months - Adults	248	848	29.2%	47.6%	51.8%	50.8%
% of FP17s for Band 1 Urgent Courses	182	2,016	9.0%	8.0%	8.1%	9.1%
% of FP17s Relating to Free Repair or Replacements	1	2,016	0.0%	0.7%	0.8%	0.8%
% of FP17s Relating to Continuations	0	2,016	0.0%	0.8%	0.9%	0.9%
% of Patients satisfied with the dentistry they have received	0	0	N/A	91.9%	92.7%	92.5%
% of Patients satisfied with the time they had to wait for an appointment	0	0	N/A	89.6%	87.4%	87.0%

^{*} This is based on patients treated on this contract for their most recent course of treatment.

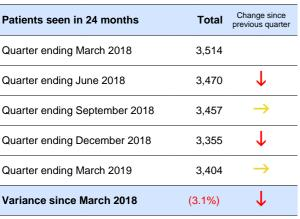


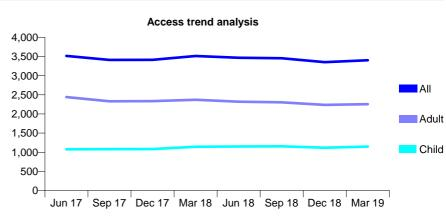
Q54 - Vital Signs At a Glance Contract Report for 735884/0002 - Year end March 2019

Name or company name	MR VJ PATTNI
Contract type name	GDS Contract
Purpose of contract	General
Contract start date	01/04/2011
Contract end date	

18/19 Contracted general activity (UDA)	16,000
Carry forward general activity (UDA)	175
18/19 Contracted orthodontic activity (UOA)	0
Carry forward orthodontic activity (UOA)	0
Baseline contract value	£354,600.74

ACCESS*

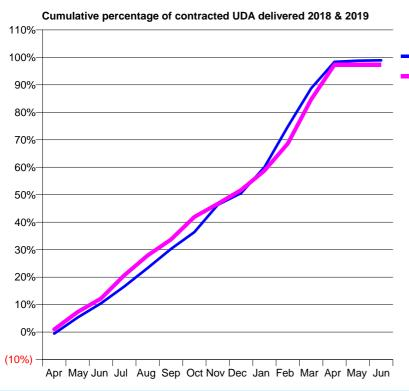




2018

2019

ACTIVITY



	Adjusted Scheduled Activ	vity (UDA)
Month	2018	2019
April	-87	161
May	852	1,173
June	1,677	1,953
July	2,656	3,311
August	3,738	4,467
September	4,845	5,395
October	5,822	6,708
November	7,410	7,472
December	8,094	8,272
January	9,602	9,402
February	11,968	10,977
March	14,189	13,540
April	15,738	15,571
May	15,803	15,572
June	15,824	15,572

QUALITY

QO/LETT 1						
	Quantity	Base Number	Contract	AT	Region	England
% of FP17s for the same patient ID Re-attending within 3 months - Children	127	1,456	8.7%	9.8%	11.5%	11.8%
% of FP17s for the same patient ID Re-attending within 3 months - Adults	276	2,509	11.0%	14.8%	15.2%	15.7%
% of FP17s for the same patient ID Re-attending between 3 & 9 months - Children	733	1,456	50.3%	53.3%	60.2%	58.9%
% of FP17s for the same patient ID Re-attending between 3 & 9 months - Adults	1,137	2,509	45.3%	47.6%	51.8%	50.8%
% of FP17s for Band 1 Urgent Courses	274	3,995	6.9%	8.0%	8.1%	9.1%
% of FP17s Relating to Free Repair or Replacements	14	3,995	0.4%	0.7%	0.8%	0.8%
% of FP17s Relating to Continuations	35	3,995	0.9%	0.8%	0.9%	0.9%
% of Patients satisfied with the dentistry they have received	0	0	N/A	91.9%	92.7%	92.5%
% of Patients satisfied with the time they had to wait for an appointment	0	0	N/A	89.6%	87.4%	87.0%

^{*} This is based on patients treated on this contract for their most recent course of treatment.



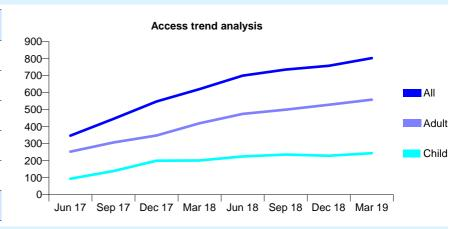
Q54 - Vital Signs At a Glance Contract Report for 740403/0002 - Year end March 2019

Name or company name	MISS JV PATEL
Contract type name	GDS Contract
Purpose of contract	General
Contract start date	01/04/2006
Contract end date	

18/19 Contracted general activity (UDA)	2,997
Carry forward general activity (UDA)	-51
18/19 Contracted orthodontic activity (UOA)	0
Carry forward orthodontic activity (UOA)	0
Baseline contract value	£75,935.34

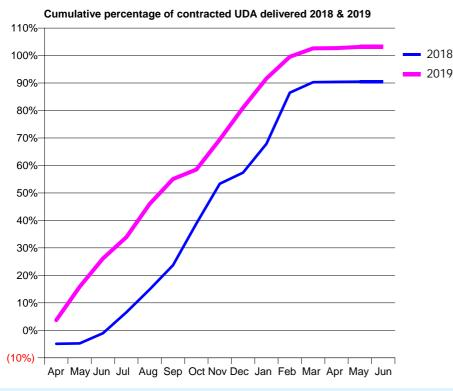
ACCESS*

Patients seen in 24 months	Total	Change since previous quarter
Quarter ending March 2018	621	
Quarter ending June 2018	700	1
Quarter ending September 2018	736	1
Quarter ending December 2018	758	1
Quarter ending March 2019	803	1
Variance since March 2018	29.3%	1



2019

ACTIVITY



	Adjusted Scheduled Acti	vity (UDA)
Month	2018	2019
April	-113	111
May	-110	474
June	-25	784
July	151	1,016
August	343	1,378
September	546	1,650
October	895	1,754
November	1,229	2,081
December	1,322	2,428
January	1,564	2,747
February	1,993	2,983
March	2,080	3,075
April	2,083	3,078
May	2,085	3,090
June	2,085	3,090

	Quantity	Base Number	Contract	AT	Region	England
% of FP17s for the same patient ID Re-attending within 3 months - Children	6	272	2.2%	9.8%	11.5%	11.8%
% of FP17s for the same patient ID Re-attending within 3 months - Adults	29	551	5.3%	14.8%	15.2%	15.7%
% of FP17s for the same patient ID Re-attending between 3 $&9$ months - Children	72	272	26.5%	53.3%	60.2%	58.9%
% of FP17s for the same patient ID Re-attending between 3 & 9 months - Adults	149	551	27.0%	47.6%	51.8%	50.8%
% of FP17s for Band 1 Urgent Courses	72	820	8.8%	8.0%	8.1%	9.1%
% of FP17s Relating to Free Repair or Replacements	0	820	0.0%	0.7%	0.8%	0.8%
% of FP17s Relating to Continuations	0	820	0.0%	0.8%	0.9%	0.9%
% of Patients satisfied with the dentistry they have received	0	0	N/A	91.9%	92.7%	92.5%
% of Patients satisfied with the time they had to wait for an appointment	0	0	N/A	89.6%	87.4%	87.0%

^{*} This is based on patients treated on this contract for their most recent course of treatment.

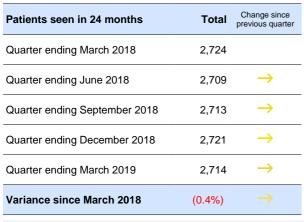


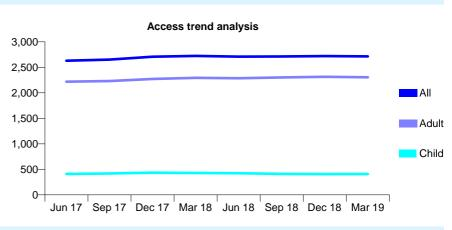
Q54 - Vital Signs At a Glance Contract Report for 745138/0001 - Year end March 2019

Name or company name	MR JM ROBINSON
Contract type name	GDS Contract
Purpose of contract	General
Contract start date	01/04/2006
Contract and date	

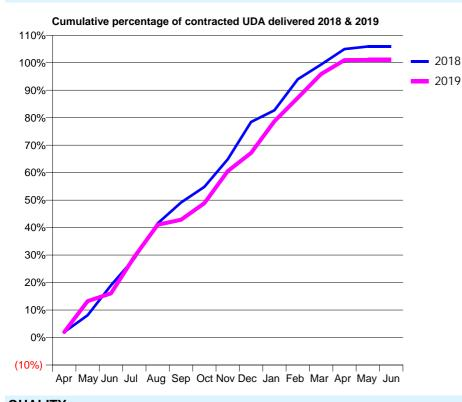
18/19 Contracted general activity (UDA)	7,227
Carry forward general activity (UDA)	-144
18/19 Contracted orthodontic activity (UOA)	0
Carry forward orthodontic activity (UOA)	0
Baseline contract value	£180,025.56

ACCESS*





ACTIVITY



	Adjusted Scheduled Activity (UDA)				
Month	2018	2019			
April	145	144			
May	586	957			
June	1,372	1,163			
July	2,079	2,121			
August	3,003	2,967			
September	3,549	3,098			
October	3,962	3,533			
November	4,688	4,376			
December	5,670	4,855			
January	5,976	5,688			
February	6,793	6,305			
March	7,181	6,930			
April	7,587	7,297			
May	7,654	7,300			
June	7,654	7,300			

QUALITY						
	Quantity	Base Number	Contract	AT	Region	England
% of FP17s for the same patient ID Re-attending within 3 months - Children	13	630	2.1%	9.8%	11.5%	11.8%
% of FP17s for the same patient ID Re-attending within 3 months - Adults	231	3,175	7.3%	14.8%	15.2%	15.7%
% of FP17s for the same patient ID Re-attending between 3 & 9 months - Children	436	630	69.2%	53.3%	60.2%	58.9%
% of FP17s for the same patient ID Re-attending between 3 & 9 months - Adults	1,802	3,175	56.8%	47.6%	51.8%	50.8%
% of FP17s for Band 1 Urgent Courses	217	3,733	5.8%	8.0%	8.1%	9.1%
% of FP17s Relating to Free Repair or Replacements	32	3,733	0.9%	0.7%	0.8%	0.8%
% of FP17s Relating to Continuations	12	3,733	0.3%	0.8%	0.9%	0.9%
% of Patients satisfied with the dentistry they have received	0	0	N/A	91.9%	92.7%	92.5%
% of Patients satisfied with the time they had to wait for an appointment	0	0	N/A	89.6%	87.4%	87.0%

^{*} This is based on patients treated on this contract for their most recent course of treatment.

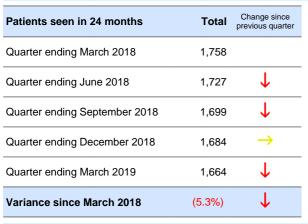


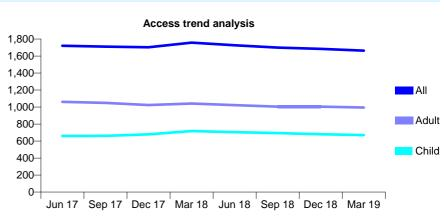
Q54 - Vital Signs At a Glance Contract Report for 748196/0001 - Year end March 2019

Name or company name	MR AM PATTNI
Contract type name	GDS Contract
Purpose of contract	General
Contract start date	01/04/2006
Contract end date	

18/19 Contracted general activity (UDA)	4,099
Carry forward general activity (UDA)	-81
18/19 Contracted orthodontic activity (UOA)	0
Carry forward orthodontic activity (UOA)	0
Baseline contract value	£97,513.93

ACCESS*

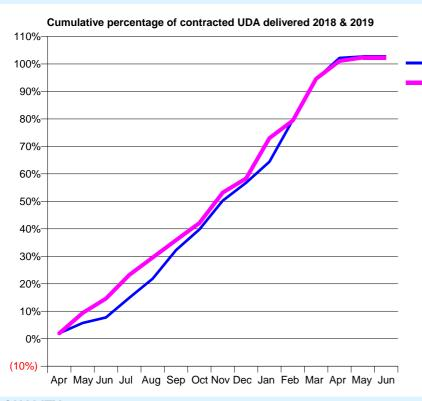




2018

2019

ACTIVITY



	Adjusted Scheduled Activity (UDA)				
Month	2018	2019			
April	82	81			
May	235	383			
June	317	600			
July	611	952			
August	896	1,211			
September	1,321	1,469			
October	1,630	1,725			
November	2,059	2,179			
December	2,326	2,390			
January	2,641	2,992			
February	3,264	3,255			
March	3,872	3,877			
April	4,188	4,142			
May	4,209	4,195			
June	4,209	4,195			

	Quantity	Base Number	Contract	AT	Region	England
% of FP17s for the same patient ID Re-attending within 3 months - Children	75	1,034	7.3%	9.8%	11.5%	11.8%
% of FP17s for the same patient ID Re-attending within 3 months - Adults	56	866	6.5%	14.8%	15.2%	15.7%
% of FP17s for the same patient ID Re-attending between 3 & 9 months - Children	595	1,034	57.5%	53.3%	60.2%	58.9%
% of FP17s for the same patient ID Re-attending between 3 & 9 months - Adults	235	866	27.1%	47.6%	51.8%	50.8%
% of FP17s for Band 1 Urgent Courses	171	1,883	9.1%	8.0%	8.1%	9.1%
% of FP17s Relating to Free Repair or Replacements	2	1,883	0.1%	0.7%	0.8%	0.8%
% of FP17s Relating to Continuations	0	1,883	0.0%	0.8%	0.9%	0.9%
% of Patients satisfied with the dentistry they have received	1	1	N/A	91.9%	92.7%	92.5%
% of Patients satisfied with the time they had to wait for an appointment	1	1	N/A	89.6%	87.4%	87.0%

^{*} This is based on patients treated on this contract for their most recent course of treatment.



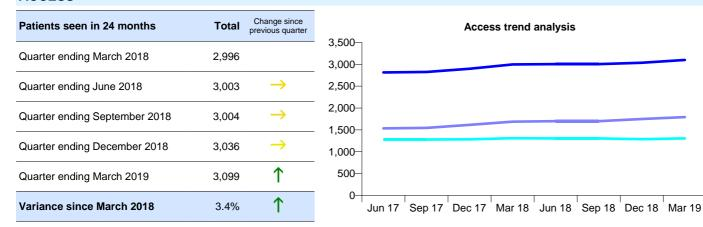
Child

Q54 - Vital Signs At a Glance Contract Report for 749672/0001 - Year end March 2019

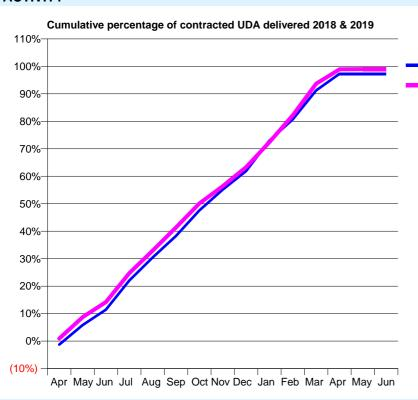
Name or company name	MR SS KELLEY
Contract type name	GDS Contract
Purpose of contract	General
Contract start date	01/04/2006
Contract end date	

18/19 Contracted general activity (UDA)	8,700
Carry forward general activity (UDA)	236
18/19 Contracted orthodontic activity (UOA)	0
Carry forward orthodontic activity (UOA)	0
Baseline contract value	£207,071.96

ACCESS*



ACTIVITY



	Adjusted Scheduled A	ctivity (UDA)
Month	2018	2019
April	-112	83
May	508	758
June	998	1,238
July	1,920	2,152
August	2,648	2,867
September	3,330	3,599
October	4,140	4,360
November	4,797	4,906
December	5,382	5,507
January	6,349	6,301
February	7,021	7,152
March	7,938	8,150
April	8,463	8,605
May	8,464	8,610
June	8,464	8,611

QUALITY

	Quantity	Base Number	Contract	AT	Region	England
% of FP17s for the same patient ID Re-attending within 3 months - Children	211	2,477	8.5%	9.8%	11.5%	11.8%
% of FP17s for the same patient ID Re-attending within 3 months - Adults	328	2,639	12.4%	14.8%	15.2%	15.7%
% of FP17s for the same patient ID Re-attending between 3 & 9 months - Children	1,731	2,477	69.9%	53.3%	60.2%	58.9%
% of FP17s for the same patient ID Re-attending between 3 & 9 months - Adults	1,663	2,639	63.0%	47.6%	51.8%	50.8%
% of FP17s for Band 1 Urgent Courses	180	5,148	3.5%	8.0%	8.1%	9.1%
% of FP17s Relating to Free Repair or Replacements	20	5,148	0.4%	0.7%	0.8%	0.8%
% of FP17s Relating to Continuations	59	5,148	1.1%	0.8%	0.9%	0.9%
% of Patients satisfied with the dentistry they have received	0	0	N/A	91.9%	92.7%	92.5%
% of Patients satisfied with the time they had to wait for an appointment	0	0	N/A	89.6%	87.4%	87.0%

2018

2019

^{*} This is based on patients treated on this contract for their most recent course of treatment.

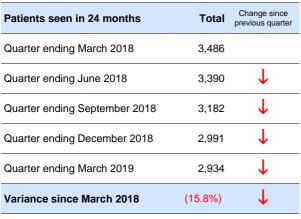


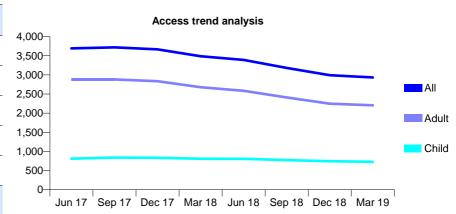
Q54 - Vital Signs At a Glance Contract Report for 754005/0001 - Year end March 2019

Name or company name	MR RN RIDDELL	
Contract type name	GDS Contract	
Purpose of contract	General	
Contract start date	01/04/2006	
Contract end date		

18/19 Contracted general activity (UDA)	5,536
Carry forward general activity (UDA)	-94
18/19 Contracted orthodontic activity (UOA)	0
Carry forward orthodontic activity (UOA)	0
Baseline contract value	£118,209.09

ACCESS*

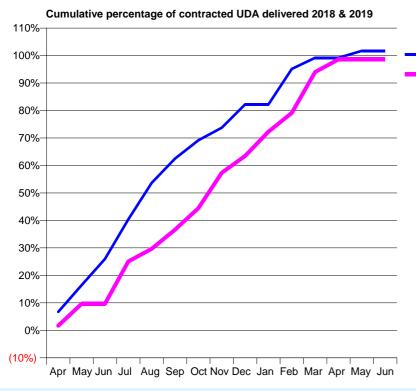




2018

2019

ACTIVITY



	Adjusted Scheduled Activ	ity (UDA)
Month	2018	2019
April	372	94
May	911	534
June	1,438	534
July	2,236	1,387
August	2,970	1,642
September	3,459	2,028
October	3,828	2,461
November	4,081	3,174
December	4,551	3,512
January	4,551	4,000
February	5,266	4,382
March	5,490	5,204
April	5,490	5,458
May	5,630	5,458
June	5,630	5,458

	Quantity	Base Number	Contract	AT	Region	England
% of FP17s for the same patient ID Re-attending within 3 months - Children	48	1,049	4.6%	9.8%	11.5%	11.8%
% of FP17s for the same patient ID Re-attending within 3 months - Adults	217	2,360	9.2%	14.8%	15.2%	15.7%
% of FP17s for the same patient ID Re-attending between 3 & 9 months - Children	644	1,049	61.4%	53.3%	60.2%	58.9%
% of FP17s for the same patient ID Re-attending between 3 & 9 months - Adults	730	2,360	30.9%	47.6%	51.8%	50.8%
% of FP17s for Band 1 Urgent Courses	293	3,481	8.4%	8.0%	8.1%	9.1%
% of FP17s Relating to Free Repair or Replacements	4	3,481	0.1%	0.7%	0.8%	0.8%
% of FP17s Relating to Continuations	13	3,481	0.4%	0.8%	0.9%	0.9%
% of Patients satisfied with the dentistry they have received	1	1	N/A	91.9%	92.7%	92.5%
% of Patients satisfied with the time they had to wait for an appointment	1	1	N/A	89.6%	87.4%	87.0%

^{*} This is based on patients treated on this contract for their most recent course of treatment.



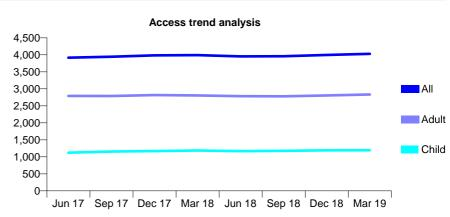
Q54 - Vital Signs At a Glance Contract Report for 763144/0001 - Year end March 2019

Name or company name	MR GS BAHIA
Contract type name	GDS Contract
Purpose of contract	General
Contract start date	01/04/2006
Contract end date	

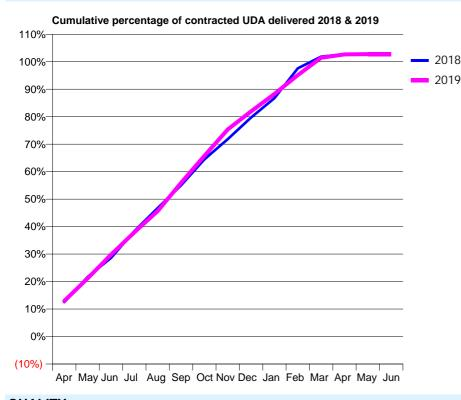
18/19 Contracted general activity (UDA)	7,933
Carry forward general activity (UDA)	-158
18/19 Contracted orthodontic activity (UOA)	0
Carry forward orthodontic activity (UOA)	0
Baseline contract value	£218,218.14

ACCESS*

Patients seen in 24 months	Total	Change since previous quarter
Quarter ending March 2018	3,992	
Quarter ending June 2018	3,953	\rightarrow
Quarter ending September 2018	3,957	\rightarrow
Quarter ending December 2018	3,998	\rightarrow
Quarter ending March 2019	4,029	\rightarrow
Variance since March 2018	0.9%	\rightarrow



ACTIVITY



Adjusted Scheduled Activity (UDA)				
Month	2018	2019		
April	992	1,028		
May	1,720	1,680		
June	2,269	2,364		
July	3,042	3,006		
August	3,708	3,622		
September	4,363	4,434		
October	5,114	5,216		
November	5,699	5,978		
December	6,324	6,500		
January	6,882	7,002		
February	7,744	7,547		
March	8,080	8,047		
April	8,150	8,144		
May	8,157	8,151		
June	8,157	8,151		

QUALITY Quantity **Base Number** Contract ΑT Region **England** 9.8% % of FP17s for the same patient ID Re-attending within 3 months - Children 1.3% 11.5% 11.8% 18 1,376 15.7% % of FP17s for the same patient ID Re-attending within 3 months - Adults 151 3,049 5.0% 14.8% 15.2% % of FP17s for the same patient ID Re-attending between 3 $\&\,9$ months - Children 60.2% 58.9% 738 1,376 53.6% 53.3% % of FP17s for the same patient ID Re-attending between 3 & 9 months - Adults 1,457 47.8% 47.6% 51.8% 50.8% 3,049 % of FP17s for Band 1 Urgent Courses 147 4,447 3.3% 8.0% 8.1% 9.1% % of FP17s Relating to Free Repair or Replacements 4,447 0.1% 0.7% 0.8% 5 0.8% % of FP17s Relating to Continuations 1 4.447 0.0% 0.8% 0.9% 0.9% % of Patients satisfied with the dentistry they have received 0 0 N/A 91.9% 92.7% 92.5% % of Patients satisfied with the time they had to wait for an appointment 0 N/A 89.6% 87.4% 87.0%

^{*} This is based on patients treated on this contract for their most recent course of treatment.

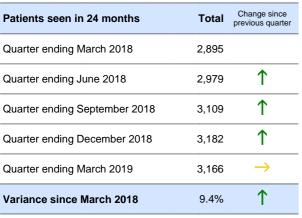


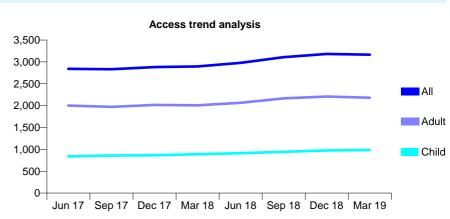
Q54 - Vital Signs At a Glance Contract Report for 764191/0001 - Year end March 2019

Name or company name	MISS KL ROBINSON
Contract type name	GDS Contract
Purpose of contract	General
Contract start date	01/04/2006
Contract end date	

18/19 Contracted general activity (UDA)	7,466
Carry forward general activity (UDA)	-147
18/19 Contracted orthodontic activity (UOA)	0
Carry forward orthodontic activity (UOA)	0
Baseline contract value	£213,046.74

ACCESS*

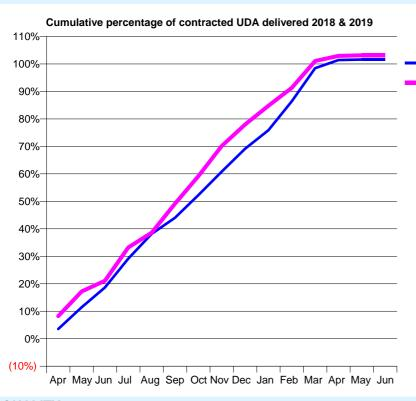




2018

2019

ACTIVITY



	Adjusted Scheduled Activ	ity (UDA)
Month	2018	2019
April	265	614
May	855	1,283
June	1,393	1,575
July	2,178	2,479
August	2,849	2,881
September	3,287	3,669
October	3,902	4,415
November	4,540	5,238
December	5,161	5,818
January	5,665	6,331
February	6,453	6,817
March	7,349	7,546
April	7,573	7,684
May	7,586	7,701
June	7,586	7,701
		_

QUALITY

	Quantity	Base Number	Contract	AT	Region	England
% of FP17s for the same patient ID Re-attending within 3 months - Children	64	1,362	4.7%	9.8%	11.5%	11.8%
% of FP17s for the same patient ID Re-attending within 3 months - Adults	449	2,817	15.9%	14.8%	15.2%	15.7%
% of FP17s for the same patient ID Re-attending between 3 & 9 months - Children	800	1,362	58.7%	53.3%	60.2%	58.9%
% of FP17s for the same patient ID Re-attending between 3 & 9 months - Adults	1,451	2,817	51.5%	47.6%	51.8%	50.8%
% of FP17s for Band 1 Urgent Courses	401	4,162	9.6%	8.0%	8.1%	9.1%
% of FP17s Relating to Free Repair or Replacements	14	4,162	0.3%	0.7%	0.8%	0.8%
% of FP17s Relating to Continuations	9	4,162	0.2%	0.8%	0.9%	0.9%
% of Patients satisfied with the dentistry they have received	1	1	N/A	91.9%	92.7%	92.5%
% of Patients satisfied with the time they had to wait for an appointment	1	1	N/A	89.6%	87.4%	87.0%

^{*} This is based on patients treated on this contract for their most recent course of treatment.

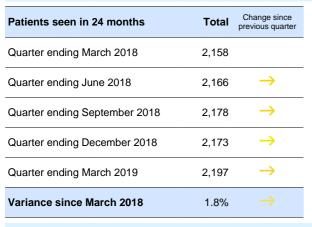


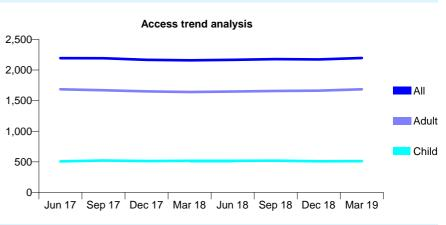
Q54 - Vital Signs At a Glance Contract Report for 765597/0001 - Year end March 2019

Name or company name	MRS N GHABAI
Contract type name	GDS Contract
Purpose of contract	General
Contract start date	01/04/2006
Contract end date	

18/19 Contracted general activity (UDA)	8,368
Carry forward general activity (UDA)	243
18/19 Contracted orthodontic activity (UOA)	0
Carry forward orthodontic activity (UOA)	0
Baseline contract value	£196,414.87

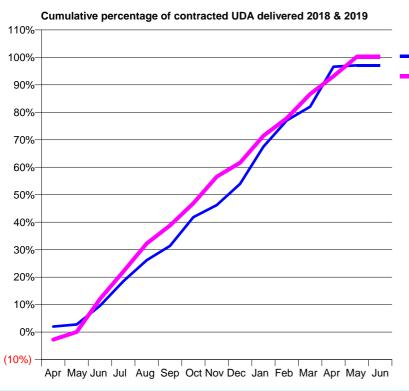
ACCESS*





2019

ACTIVITY



	Adjusted Scheduled Activ	ity (UDA)
Month	2018	2019
April	169	-231
May	232	4
June	800	1,008
July	1,548	1,845
August	2,191	2,700
September	2,626	3,248
October	3,499	3,923
November	3,870	4,734
December	4,516	5,158
January	5,648	5,978
February	6,445	6,516
March	6,863	7,249
April	8,081	7,793
May	8,124	8,389
June	8,124	8,389

QUALITY

QO/LETT 1						
	Quantity	Base Number	Contract	AT	Region	England
% of FP17s for the same patient ID Re-attending within 3 months - Children	79	870	9.1%	9.8%	11.5%	11.8%
% of FP17s for the same patient ID Re-attending within 3 months - Adults	497	2,675	18.6%	14.8%	15.2%	15.7%
% of FP17s for the same patient ID Re-attending between 3 & 9 months - Children	630	870	72.4%	53.3%	60.2%	58.9%
% of FP17s for the same patient ID Re-attending between 3 & 9 months - Adults	1,598	2,675	59.7%	47.6%	51.8%	50.8%
% of FP17s for Band 1 Urgent Courses	278	3,624	7.7%	8.0%	8.1%	9.1%
% of FP17s Relating to Free Repair or Replacements	8	3,624	0.2%	0.7%	0.8%	0.8%
% of FP17s Relating to Continuations	86	3,624	2.4%	0.8%	0.9%	0.9%
% of Patients satisfied with the dentistry they have received	2	2	N/A	91.9%	92.7%	92.5%
% of Patients satisfied with the time they had to wait for an appointment	2	2	N/A	89.6%	87.4%	87.0%

^{*} This is based on patients treated on this contract for their most recent course of treatment.

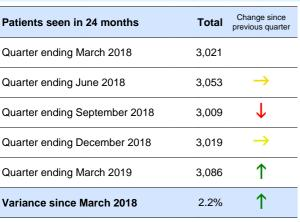


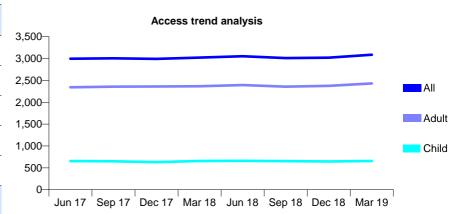
Q54 - Vital Signs At a Glance Contract Report for 765643/0001 - Year end March 2019

Name or company name	MR D SINGH-TERPOT
Contract type name	GDS Contract
Purpose of contract	General
Contract start date	01/04/2006
Contract end date	

18/19 Contracted general activity (UDA)	8,845
Carry forward general activity (UDA)	192
18/19 Contracted orthodontic activity (UOA)	0
Carry forward orthodontic activity (UOA)	0
Baseline contract value	£219,470.59

ACCESS*

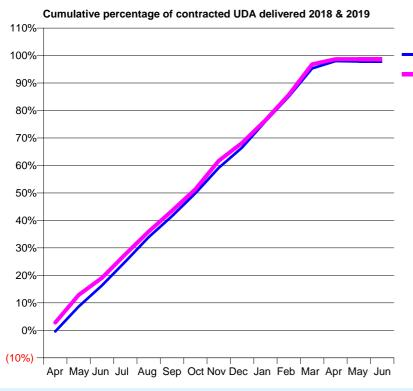




2018

2019

ACTIVITY



	Adjusted Scheduled Activ	ity (UDA)
Month	2018	2019
April	-40	249
May	766	1,138
June	1,444	1,688
July	2,211	2,445
August	3,000	3,179
September	3,674	3,847
October	4,412	4,542
November	5,230	5,458
December	5,882	6,034
January	6,725	6,763
February	7,524	7,583
March	8,430	8,563
April	8,666	8,729
May	8,653	8,730
June	8,652	8,730

	Quantity	Base Number	Contract	AT	Region	England
% of FP17s for the same patient ID Re-attending within 3 months - Children	19	862	2.2%	9.8%	11.5%	11.8%
% of FP17s for the same patient ID Re-attending within 3 months - Adults	432	3,394	12.7%	14.8%	15.2%	15.7%
% of FP17s for the same patient ID Re-attending between 3 & 9 months - Children	435	862	50.5%	53.3%	60.2%	58.9%
% of FP17s for the same patient ID Re-attending between 3 & 9 months - Adults	1,861	3,394	54.8%	47.6%	51.8%	50.8%
% of FP17s for Band 1 Urgent Courses	49	4,177	1.2%	8.0%	8.1%	9.1%
% of FP17s Relating to Free Repair or Replacements	15	4,177	0.4%	0.7%	0.8%	0.8%
% of FP17s Relating to Continuations	15	4,177	0.4%	0.8%	0.9%	0.9%
% of Patients satisfied with the dentistry they have received	1	1	N/A	91.9%	92.7%	92.5%
% of Patients satisfied with the time they had to wait for an appointment	1	1	N/A	89.6%	87.4%	87.0%

^{*} This is based on patients treated on this contract for their most recent course of treatment.



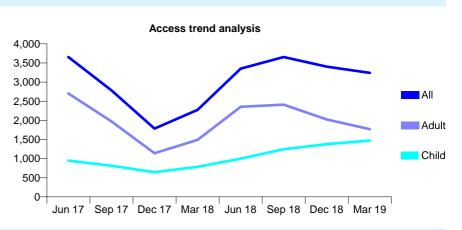
Q54 - Vital Signs At a Glance Contract Report for 766518/0001 - Year end March 2019

Name or company name	MRS CS ILYAS
Contract type name	GDS Contract
Purpose of contract	General
Contract start date	01/10/2014
Contract and data	

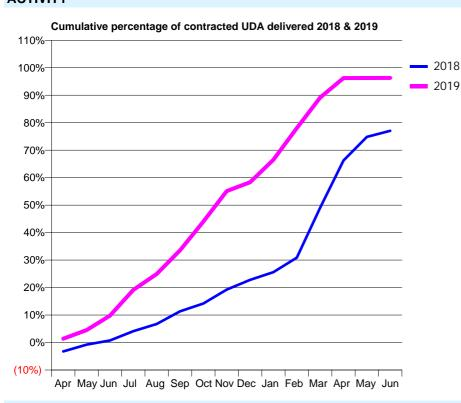
18/19 Contracted general activity (UDA)	9,871
Carry forward general activity (UDA)	0
18/19 Contracted orthodontic activity (UOA)	0
Carry forward orthodontic activity (UOA)	0
Baseline contract value	£210,773.49

ACCESS*

Patients seen in 24 months	Total	Change since previous quarter
Quarter ending March 2018	2,275	
Quarter ending June 2018	3,353	1
Quarter ending September 2018	3,654	1
Quarter ending December 2018	3,403	1
Quarter ending March 2019	3,241	1
Variance since March 2018	42.5%	1



ACTIVITY



Adjusted Scheduled Activity (UDA)			
Month	2018	2019	
April	-323	138	
May	-78	448	
June	72	965	
July	407	1,891	
August	666	2,460	
September	1,119	3,310	
October	1,403	4,344	
November	1,903	5,442	
December	2,252	5,756	
January	2,529	6,566	
February	3,048	7,702	
March	4,840	8,798	
April	6,538	9,499	
May	7,387	9,502	
June	7,603	9,503	

QUALITY						
	Quantity	Base Number	Contract	AT	Region	England
% of FP17s for the same patient ID Re-attending within 3 months - Children	135	2,335	5.8%	9.8%	11.5%	11.8%
% of FP17s for the same patient ID Re-attending within 3 months - Adults	269	3,110	8.6%	14.8%	15.2%	15.7%
% of FP17s for the same patient ID Re-attending between 3 & 9 months - Children	849	2,335	36.4%	53.3%	60.2%	58.9%
% of FP17s for the same patient ID Re-attending between 3 & 9 months - Adults	670	3,110	21.5%	47.6%	51.8%	50.8%
% of FP17s for Band 1 Urgent Courses	161	4,430	3.6%	8.0%	8.1%	9.1%
% of FP17s Relating to Free Repair or Replacements	55	4,430	1.2%	0.7%	0.8%	0.8%
% of FP17s Relating to Continuations	12	4,430	0.3%	0.8%	0.9%	0.9%
% of Patients satisfied with the dentistry they have received	1	2	N/A	91.9%	92.7%	92.5%
% of Patients satisfied with the time they had to wait for an appointment	2	2	N/A	89.6%	87.4%	87.0%

^{*} This is based on patients treated on this contract for their most recent course of treatment.

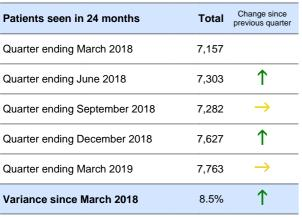


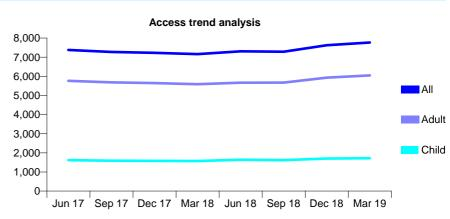
Q54 - Vital Signs At a Glance Contract Report for 769258/0001 - Year end March 2019

Name or company name	MR S TALWAR
Contract type name	GDS Contract
Purpose of contract	General
Contract start date	01/04/2006
Contract end date	

18/19 Contracted general activity (UDA)	23,061
Carry forward general activity (UDA)	0
18/19 Contracted orthodontic activity (UOA)	0
Carry forward orthodontic activity (UOA)	0
Baseline contract value	£557,174.53

ACCESS*

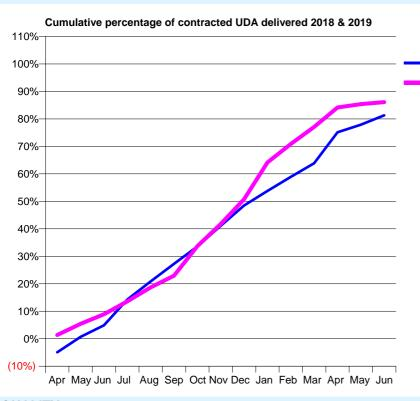




2018

2019

ACTIVITY



	Adjusted Scheduled Activity (UDA)			
Month	2018	2019		
April	-1,145	310		
May	159	1,258		
June	1,126	2,053		
July	3,289	3,138		
August	4,810	4,310		
September	6,279	5,293		
October	7,740	7,772		
November	9,480	9,633		
December	11,179	11,705		
January	12,399	14,793		
February	13,587	16,341		
March	14,725	17,772		
April	17,325	19,404		
May	17,962	19,691		
June	18,745	19,856		

QUALITY

	Quantity	Base Number	Contract	AT	Region	England
% of FP17s for the same patient ID Re-attending within 3 months - Children	224	2,879	7.8%	9.8%	11.5%	11.8%
% of FP17s for the same patient ID Re-attending within 3 months - Adults	1,675	9,672	17.3%	14.8%	15.2%	15.7%
% of FP17s for the same patient ID Re-attending between 3 & 9 months - Children	1,681	2,879	58.4%	53.3%	60.2%	58.9%
% of FP17s for the same patient ID Re-attending between 3 & 9 months - Adults	5,139	9,672	53.1%	47.6%	51.8%	50.8%
% of FP17s for Band 1 Urgent Courses	1,034	11,593	8.9%	8.0%	8.1%	9.1%
% of FP17s Relating to Free Repair or Replacements	153	11,593	1.3%	0.7%	0.8%	0.8%
% of FP17s Relating to Continuations	387	11,593	3.3%	0.8%	0.9%	0.9%
% of Patients satisfied with the dentistry they have received	7	7	N/A	91.9%	92.7%	92.5%
% of Patients satisfied with the time they had to wait for an appointment	7	7	N/A	89.6%	87.4%	87.0%

^{*} This is based on patients treated on this contract for their most recent course of treatment.



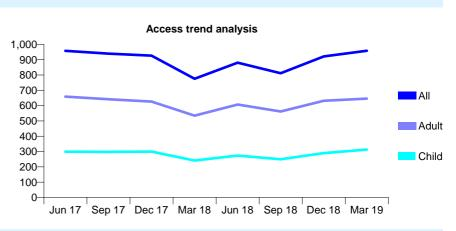
Q54 - Vital Signs At a Glance Contract Report for 769258/0002 - Year end March 2019

Name or company name	MR S TALWAR
Contract type name	GDS Contract
Purpose of contract	General
Contract start date	01/04/2006
Contract end date	

18/19 Contracted general activity (UDA)	4,660
Carry forward general activity (UDA)	0
18/19 Contracted orthodontic activity (UOA)	0
Carry forward orthodontic activity (UOA)	0
Baseline contract value	£113,238.20

ACCESS*

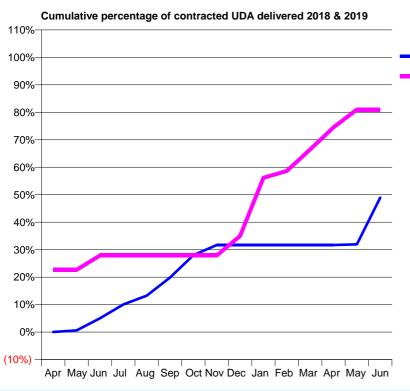
Patients seen in 24 months	Total	Change since previous quarter
Quarter ending March 2018	776	
Quarter ending June 2018	881	1
Quarter ending September 2018	812	1
Quarter ending December 2018	922	1
Quarter ending March 2019	959	1
Variance since March 2018	23.6%	1



2018

2019

ACTIVITY



Adjusted Scheduled Activity (UDA)				
2018	2019			
2	1,057			
29	1,057			
234	1,300			
469	1,300			
618	1,300			
924	1,300			
1,304	1,300			
1,478	1,300			
1,477	1,631			
1,477	2,617			
1,477	2,732			
1,477	3,098			
1,477	3,472			
1,489	3,774			
2,279	3,774			
	2018 2 29 234 469 618 924 1,304 1,478 1,477 1,477 1,477 1,477 1,477 1,477 1,477 1,477 1,477			

QUALITY

	Quantity	Base Number	Contract	AT	Region	England
% of FP17s for the same patient ID Re-attending within 3 months - Children		525	11.2%	9.8%	11.5%	11.8%
% of FP17s for the same patient ID Re-attending within 3 months - Adults	340	1,255	27.1%	14.8%	15.2%	15.7%
% of FP17s for the same patient ID Re-attending between 3 & 9 months - Children	228	525	43.4%	53.3%	60.2%	58.9%
% of FP17s for the same patient ID Re-attending between 3 & 9 months - Adults	501	1,255	39.9%	47.6%	51.8%	50.8%
% of FP17s for Band 1 Urgent Courses	132	1,506	8.8%	8.0%	8.1%	9.1%
% of FP17s Relating to Free Repair or Replacements	19	1,506	1.3%	0.7%	0.8%	0.8%
% of FP17s Relating to Continuations	59	1,506	3.9%	0.8%	0.9%	0.9%
% of Patients satisfied with the dentistry they have received	0	0	N/A	91.9%	92.7%	92.5%
% of Patients satisfied with the time they had to wait for an appointment	0	0	N/A	89.6%	87.4%	87.0%

^{*} This is based on patients treated on this contract for their most recent course of treatment.

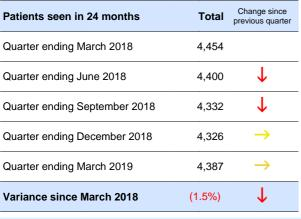


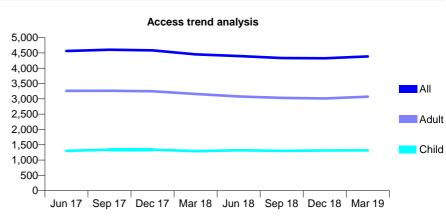
Q54 - Vital Signs At a Glance Contract Report for 769827/0001 - Year end March 2019

Name or company name	MR A HUSSAIN
Contract type name	GDS Contract
Purpose of contract	General
Contract start date	01/04/2006
Contract end date	

18/19 Contracted general activity (UDA)	10,369
Carry forward general activity (UDA)	-207
18/19 Contracted orthodontic activity (UOA)	0
Carry forward orthodontic activity (UOA)	0
Baseline contract value	£259,681.10

ACCESS*

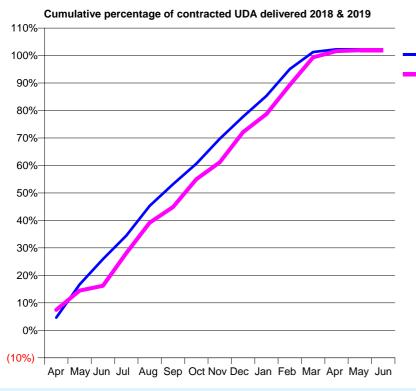




2018

2019

ACTIVITY



Adjusted Scheduled Activity (UDA)					
Month	2018	2019			
April	478	771			
May	1,733	1,501			
June	2,687	1,682			
July	3,575	2,916			
August	4,695	4,062			
September	5,512	4,652			
October	6,288	5,704			
November	7,229	6,339			
December	8,060	7,480			
January	8,847	8,161			
February	9,858	9,262			
March	10,502	10,300			
April	10,602	10,537			
May	10,601	10,568			
June	10,601	10,567			

	Quantity	Base Number	Contract	AT	Region	England
% of FP17s for the same patient ID Re-attending within 3 months - Children	89	1,436	6.2%	9.8%	11.5%	11.8%
% of FP17s for the same patient ID Re-attending within 3 months - Adults	508	3,224	15.8%	14.8%	15.2%	15.7%
% of FP17s for the same patient ID Re-attending between 3 & 9 months - Children	533	1,436	37.1%	53.3%	60.2%	58.9%
% of FP17s for the same patient ID Re-attending between 3 & 9 months - Adults	1,119	3,224	34.7%	47.6%	51.8%	50.8%
% of FP17s for Band 1 Urgent Courses	570	4,146	13.7%	8.0%	8.1%	9.1%
% of FP17s Relating to Free Repair or Replacements	107	4,146	2.6%	0.7%	0.8%	0.8%
% of FP17s Relating to Continuations	17	4,146	0.4%	0.8%	0.9%	0.9%
% of Patients satisfied with the dentistry they have received	3	3	N/A	91.9%	92.7%	92.5%
% of Patients satisfied with the time they had to wait for an appointment	3	3	N/A	89.6%	87.4%	87.0%

^{*} This is based on patients treated on this contract for their most recent course of treatment.

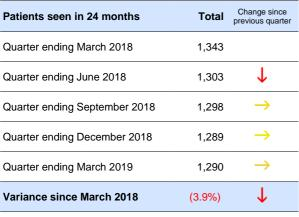


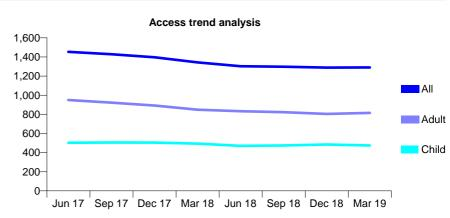
Q54 - Vital Signs At a Glance Contract Report for 769827/0002 - Year end March 2019

Name or company name	MR A HUSSAIN
Contract type name	GDS Contract
Purpose of contract	General
Contract start date	01/11/2010
Contract and date	

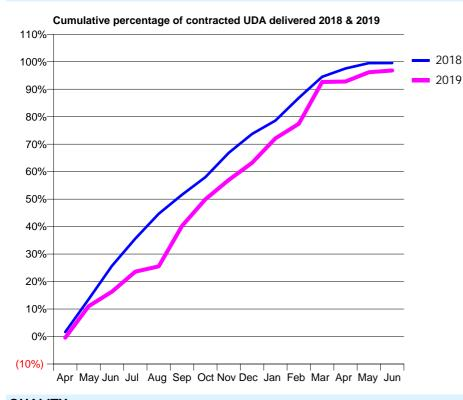
18/19 Contracted general activity (UDA)	3,564
Carry forward general activity (UDA)	16
18/19 Contracted orthodontic activity (UOA)	0
Carry forward orthodontic activity (UOA)	0
Baseline contract value	£93,689.89

ACCESS*





ACTIVITY



	Adjusted Scheduled Activ	ity (UDA)
Month	2018	2019
April	58	-16
May	483	393
June	916	582
July	1,270	841
August	1,591	910
September	1,839	1,435
October	2,067	1,780
November	2,382	2,031
December	2,627	2,253
January	2,801	2,571
February	3,096	2,759
March	3,368	3,300
April	3,477	3,308
May	3,546	3,428
June	3,547	3,451

QUALITY						
	Quantity	Base Number	Contract	AT	Region	England
% of FP17s for the same patient ID Re-attending within 3 months - Children		429	6.3%	9.8%	11.5%	11.8%
% of FP17s for the same patient ID Re-attending within 3 months - Adults	94	781	12.0%	14.8%	15.2%	15.7%
% of FP17s for the same patient ID Re-attending between 3 & 9 months - Children	128	429	29.8%	53.3%	60.2%	58.9%
% of FP17s for the same patient ID Re-attending between 3 & 9 months - Adults	261	781	33.4%	47.6%	51.8%	50.8%
% of FP17s for Band 1 Urgent Courses		1,182	8.5%	8.0%	8.1%	9.1%
% of FP17s Relating to Free Repair or Replacements		1,182	2.7%	0.7%	0.8%	0.8%
% of FP17s Relating to Continuations		1,182	0.3%	0.8%	0.9%	0.9%
% of Patients satisfied with the dentistry they have received	0	0	N/A	91.9%	92.7%	92.5%
% of Patients satisfied with the time they had to wait for an appointment	0	0	N/A	89.6%	87.4%	87.0%

^{*} This is based on patients treated on this contract for their most recent course of treatment.



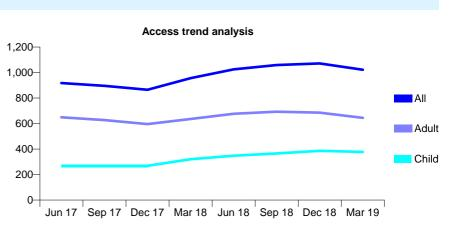
Q54 - Vital Signs At a Glance Contract Report for 769827/0003 - Year end March 2019

Name or company name	MR A HUSSAIN
Contract type name	GDS Contract
Purpose of contract	General
Contract start date	09/11/2012
Contract end date	

18/19 Contracted general activity (UDA)	2,224
Carry forward general activity (UDA)	-6
18/19 Contracted orthodontic activity (UOA)	0
Carry forward orthodontic activity (UOA)	0
Baseline contract value	£58,045.47

ACCESS*

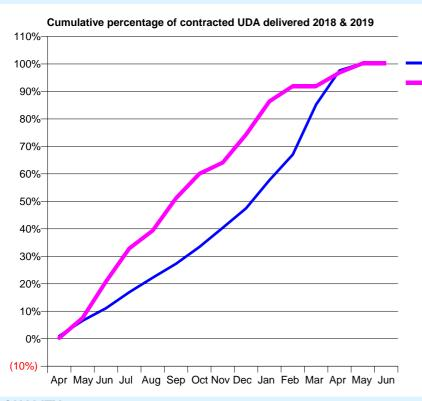




2018

2019

ACTIVITY



	Adjusted Scheduled Activ	ity (UDA)
Month	2018	2019
April	22	6
May	146	169
June	247	462
July	377	731
August	494	876
September	607	1,137
October	742	1,335
November	898	1,426
December	1,056	1,653
January	1,283	1,921
February	1,491	2,044
March	1,895	2,044
April	2,171	2,154
May	2,230	2,230
June	2,230	2,230

QUALITY

	Quantity	Base Number	Contract	AT	Region	England
% of FP17s for the same patient ID Re-attending within 3 months - Children	17	335	5.1%	9.8%	11.5%	11.8%
% of FP17s for the same patient ID Re-attending within 3 months - Adults	49	558	8.8%	14.8%	15.2%	15.7%
% of FP17s for the same patient ID Re-attending between 3 & 9 months - Children	92	335	27.5%	53.3%	60.2%	58.9%
% of FP17s for the same patient ID Re-attending between 3 & 9 months - Adults	148	558	26.5%	47.6%	51.8%	50.8%
% of FP17s for Band 1 Urgent Courses	43	866	5.0%	8.0%	8.1%	9.1%
% of FP17s Relating to Free Repair or Replacements	0	866	0.0%	0.7%	0.8%	0.8%
% of FP17s Relating to Continuations	4	866	0.5%	0.8%	0.9%	0.9%
% of Patients satisfied with the dentistry they have received	1	1	N/A	91.9%	92.7%	92.5%
% of Patients satisfied with the time they had to wait for an appointment	1	1	N/A	89.6%	87.4%	87.0%

^{*} This is based on patients treated on this contract for their most recent course of treatment.

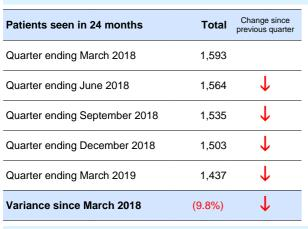


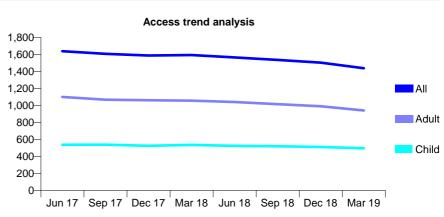
Q54 - Vital Signs At a Glance Contract Report for 769967/0004 - Year end March 2019

Name or company name	MR MA TAI
Contract type name	GDS Contract
Purpose of contract	General
Contract start date	01/04/2012
Contract end date	

18/19 Contracted general activity (UDA)	4,402
Carry forward general activity (UDA)	33
18/19 Contracted orthodontic activity (UOA)	0
Carry forward orthodontic activity (UOA)	0
Baseline contract value	£118,836.83

ACCESS*

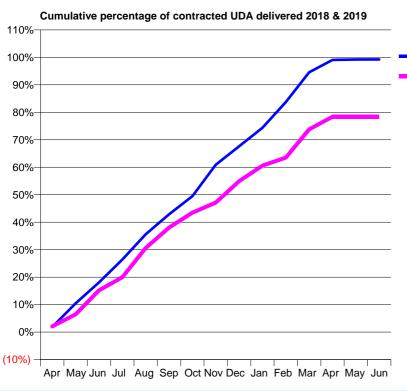




2018

2019

ACTIVITY



Adjusted Scheduled Activity (UDA)					
Month	2018	2019			
April	83	92			
May	461	286			
June	795	668			
July	1,162	878			
August	1,568	1,348			
September	1,887	1,674			
October	2,178	1,914			
November	2,680	2,075			
December	2,977	2,417			
January	3,273	2,666			
February	3,685	2,795			
March	4,163	3,248			
April	4,360	3,451			
May	4,368	3,451			
June	4,369	3,451			

407.						
	Quantity	Base Number	Contract	AT	Region	England
% of FP17s for the same patient ID Re-attending within 3 months - Children		655	4.0%	9.8%	11.5%	11.8%
% of FP17s for the same patient ID Re-attending within 3 months - Adults	194	1,180	16.4%	14.8%	15.2%	15.7%
% of FP17s for the same patient ID Re-attending between 3 & 9 months - Children	389	655	59.4%	53.3%	60.2%	58.9%
% of FP17s for the same patient ID Re-attending between 3 & 9 months - Adults	639	1,180	54.2%	47.6%	51.8%	50.8%
% of FP17s for Band 1 Urgent Courses	131	1,839	7.1%	8.0%	8.1%	9.1%
% of FP17s Relating to Free Repair or Replacements	24	1,839	1.3%	0.7%	0.8%	0.8%
% of FP17s Relating to Continuations	38	1,839	2.1%	0.8%	0.9%	0.9%
% of Patients satisfied with the dentistry they have received	0	0	N/A	91.9%	92.7%	92.5%
% of Patients satisfied with the time they had to wait for an appointment	0	0	N/A	89.6%	87.4%	87.0%

^{*} This is based on patients treated on this contract for their most recent course of treatment.

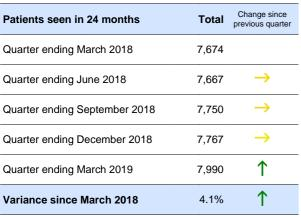


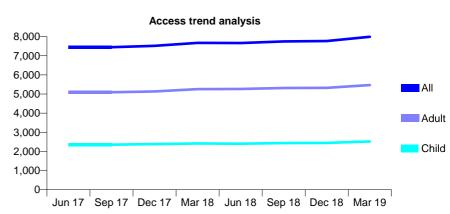
Q54 - Vital Signs At a Glance Contract Report for 770728/0001 - Year end March 2019

Name or company name	Mr TS Jheeta & Mrs MK Jheeta	
Contract type name	GDS Contract	
Purpose of contract	General	
Contract start date	01/04/2006	
Contract end date		

18/19 Contracted general activity (UDA)	20,291
Carry forward general activity (UDA)	203
18/19 Contracted orthodontic activity (UOA)	0
Carry forward orthodontic activity (UOA)	0
Baseline contract value	£581,054.73

ACCESS*

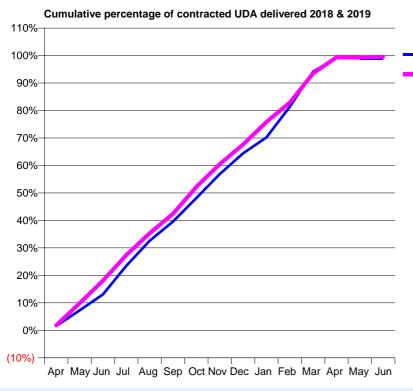




2018

2019

ACTIVITY



Adjusted Scheduled Activity (UDA)					
2018	2019				
320	370				
1,477	2,002				
2,653	3,665				
4,771	5,558				
6,617	7,168				
8,032	8,610				
9,770	10,593				
11,540	12,280				
13,066	13,714				
14,245	15,385				
16,514	16,823				
19,101	18,980				
20,101	20,162				
20,087	20,163				
20,087	20,191				
	2018 320 1,477 2,653 4,771 6,617 8,032 9,770 11,540 13,066 14,245 16,514 19,101 20,101 20,087				

	Quantity	Base Number	Contract	AT	Region	England
% of FP17s for the same patient ID Re-attending within 3 months - Children	179	3,772	4.7%	9.8%	11.5%	11.8%
% of FP17s for the same patient ID Re-attending within 3 months - Adults	758	7,201	10.5%	14.8%	15.2%	15.7%
% of FP17s for the same patient ID Re-attending between 3 & 9 months - Children	2,450	3,772	65.0%	53.3%	60.2%	58.9%
% of FP17s for the same patient ID Re-attending between 3 & 9 months - Adults	4,119	7,201	57.2%	47.6%	51.8%	50.8%
% of FP17s for Band 1 Urgent Courses	639	10,459	6.1%	8.0%	8.1%	9.1%
% of FP17s Relating to Free Repair or Replacements	77	10,459	0.7%	0.7%	0.8%	0.8%
% of FP17s Relating to Continuations	33	10,459	0.3%	0.8%	0.9%	0.9%
% of Patients satisfied with the dentistry they have received	3	3	N/A	91.9%	92.7%	92.5%
% of Patients satisfied with the time they had to wait for an appointment	3	3	N/A	89.6%	87.4%	87.0%

^{*} This is based on patients treated on this contract for their most recent course of treatment.

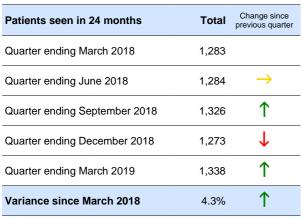


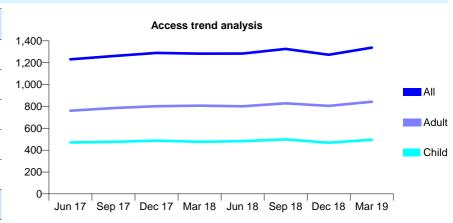
Q54 - Vital Signs At a Glance Contract Report for 776432/0001 - Year end March 2019

Name or company name	MRS AN ARSHAD
Contract type name	GDS Contract
Purpose of contract	General
Contract start date	01/04/2006
Contract and data	

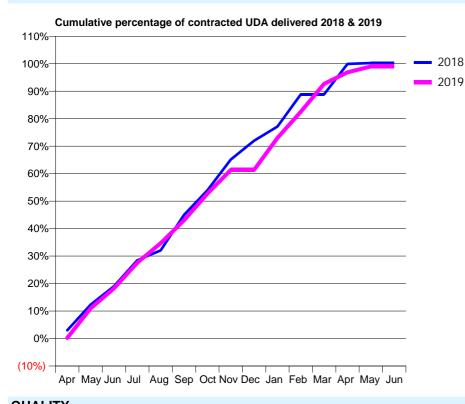
18/19 Contracted general activity (UDA)	3,806
Carry forward general activity (UDA)	-9
18/19 Contracted orthodontic activity (UOA)	0
Carry forward orthodontic activity (UOA)	0
Baseline contract value	£96,256.35

ACCESS*





ACTIVITY



	Adjusted Scheduled Acti	vity (UDA)
Month	2018	2019
April	114	9
May	470	418
June	723	695
July	1,084	1,051
August	1,221	1,320
September	1,712	1,636
October	2,053	2,006
November	2,478	2,335
December	2,739	2,335
January	2,935	2,778
February	3,382	3,140
March	3,382	3,528
April	3,803	3,687
May	3,815	3,768
June	3,815	3,768

QUALITY						
	Quantity	Base Number	Contract	AT	Region	England
% of FP17s for the same patient ID Re-attending within 3 months - Children	44	808	5.4%	9.8%	11.5%	11.8%
% of FP17s for the same patient ID Re-attending within 3 months - Adults	111	1,191	9.3%	14.8%	15.2%	15.7%
% of FP17s for the same patient ID Re-attending between 3 & 9 months - Children	455	808	56.3%	53.3%	60.2%	58.9%
% of FP17s for the same patient ID Re-attending between 3 & 9 months - Adults	672	1,191	56.4%	47.6%	51.8%	50.8%
% of FP17s for Band 1 Urgent Courses	95	1,891	5.0%	8.0%	8.1%	9.1%
% of FP17s Relating to Free Repair or Replacements	0	1,891	0.0%	0.7%	0.8%	0.8%
% of FP17s Relating to Continuations	37	1,891	2.0%	0.8%	0.9%	0.9%
% of Patients satisfied with the dentistry they have received	0	0	N/A	91.9%	92.7%	92.5%
% of Patients satisfied with the time they had to wait for an appointment	0	0	N/A	89.6%	87.4%	87.0%

^{*} This is based on patients treated on this contract for their most recent course of treatment.



All

Adult

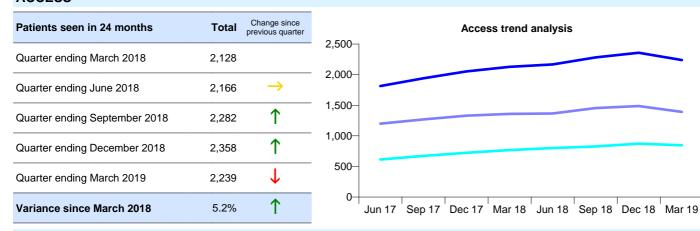
Child

Q54 - Vital Signs At a Glance Contract Report for 786837/0003 - Year end March 2019

Name or company name	Queenshead Dental Surgery
Contract type name	GDS Contract
Purpose of contract	General
Contract start date	01/10/2014
Contract end date	

18/19 Contracted general activity (UDA)	7,265
Carry forward general activity (UDA)	-54
18/19 Contracted orthodontic activity (UOA)	0
Carry forward orthodontic activity (UOA)	0
Baseline contract value	£187,499.03

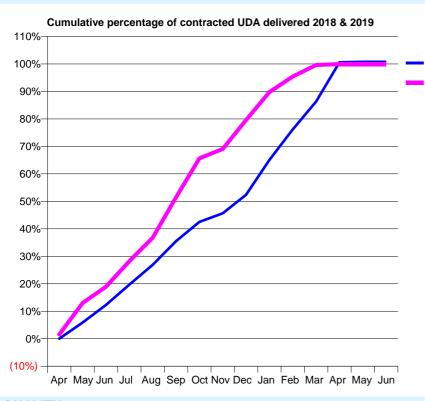
ACCESS*



2018

2019

ACTIVITY



Adjusted Scheduled Act	ivity (UDA)
2018	2019
0	113
429	946
894	1,375
1,428	2,049
1,953	2,671
2,579	3,735
3,087	4,768
3,317	5,016
3,806	5,781
4,727	6,523
5,534	6,934
6,271	7,236
7,308	7,261
7,319	7,261
7,319	7,261
	2018 0 429 894 1,428 1,953 2,579 3,087 3,317 3,806 4,727 5,534 6,271 7,308 7,319

QUALITY

	Quantity	Base Number	Contract	AT	Region	England
% of FP17s for the same patient ID Re-attending within 3 months - Children	70	883	7.9%	9.8%	11.5%	11.8%
% of FP17s for the same patient ID Re-attending within 3 months - Adults	318	1,516	21.0%	14.8%	15.2%	15.7%
% of FP17s for the same patient ID Re-attending between 3 & 9 months - Children	295	883	33.4%	53.3%	60.2%	58.9%
% of FP17s for the same patient ID Re-attending between 3 & 9 months - Adults	424	1,516	28.0%	47.6%	51.8%	50.8%
% of FP17s for Band 1 Urgent Courses	287	2,190	13.1%	8.0%	8.1%	9.1%
% of FP17s Relating to Free Repair or Replacements	65	2,190	3.0%	0.7%	0.8%	0.8%
% of FP17s Relating to Continuations	30	2,190	1.4%	0.8%	0.9%	0.9%
% of Patients satisfied with the dentistry they have received	0	0	N/A	91.9%	92.7%	92.5%
% of Patients satisfied with the time they had to wait for an appointment	0	0	N/A	89.6%	87.4%	87.0%

^{*} This is based on patients treated on this contract for their most recent course of treatment.

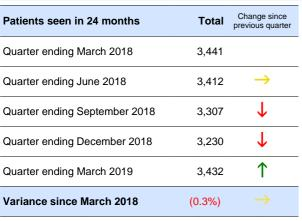


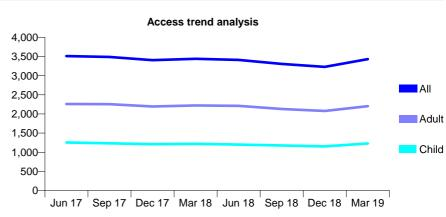
Q54 - Vital Signs At a Glance Contract Report for 804274/0001 - Year end March 2019

Name or company name	MR MC REECE
Contract type name	GDS Contract
Purpose of contract	General
Contract start date	01/04/2006
Contract end date	

18/19 Contracted general activity (UDA)	8,745
Carry forward general activity (UDA)	-174
18/19 Contracted orthodontic activity (UOA)	0
Carry forward orthodontic activity (UOA)	0
Baseline contract value	£193,827.51

ACCESS*

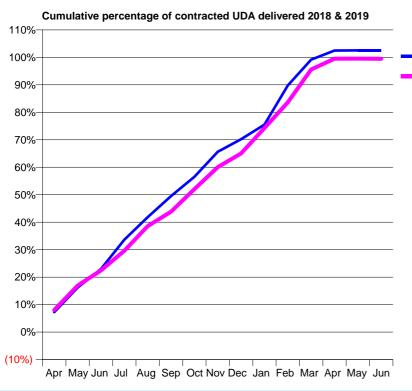




2018

2019

ACTIVITY



Adjusted Scheduled Activ	ity (UDA)
2018	2019
636	706
1,416	1,481
2,008	1,962
2,941	2,589
3,658	3,372
4,329	3,832
4,941	4,548
5,740	5,250
6,138	5,687
6,603	6,493
7,851	7,311
8,670	8,355
8,961	8,699
8,965	8,703
8,964	8,697
	2018 636 1,416 2,008 2,941 3,658 4,329 4,941 5,740 6,138 6,603 7,851 8,670 8,961 8,965

QO/LLITT						
	Quantity	Base Number	Contract	AT	Region	England
% of FP17s for the same patient ID Re-attending within 3 months - Children	82	1,920	4.3%	9.8%	11.5%	11.8%
% of FP17s for the same patient ID Re-attending within 3 months - Adults	362	3,354	10.8%	14.8%	15.2%	15.7%
% of FP17s for the same patient ID Re-attending between 3 & 9 months - Children	1,321	1,920	68.8%	53.3%	60.2%	58.9%
% of FP17s for the same patient ID Re-attending between 3 & 9 months - Adults	2,231	3,354	66.5%	47.6%	51.8%	50.8%
% of FP17s for Band 1 Urgent Courses	249	5,262	4.7%	8.0%	8.1%	9.1%
% of FP17s Relating to Free Repair or Replacements	42	5,262	0.8%	0.7%	0.8%	0.8%
% of FP17s Relating to Continuations	13	5,262	0.2%	0.8%	0.9%	0.9%
% of Patients satisfied with the dentistry they have received	0	0	N/A	91.9%	92.7%	92.5%
% of Patients satisfied with the time they had to wait for an appointment	0	0	N/A	89.6%	87.4%	87.0%

^{*} This is based on patients treated on this contract for their most recent course of treatment.

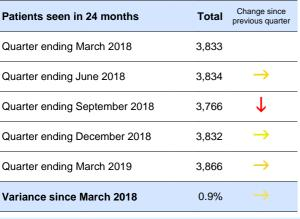


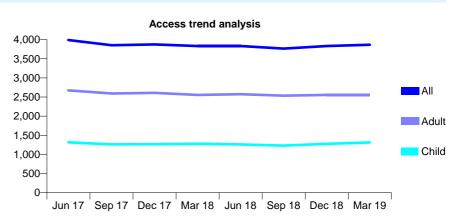
Q54 - Vital Signs At a Glance Contract Report for 804886/0001 - Year end March 2019

Name or company name	Heathfield Dental Surgery	
Contract type name	GDS Contract	
Purpose of contract	General	
Contract start date	01/04/2006	
Contract end date		

18/19 Contracted general activity (UDA)	11,696
Carry forward general activity (UDA)	451
18/19 Contracted orthodontic activity (UOA)	0
Carry forward orthodontic activity (UOA)	0
Baseline contract value	£326,928.06

ACCESS*

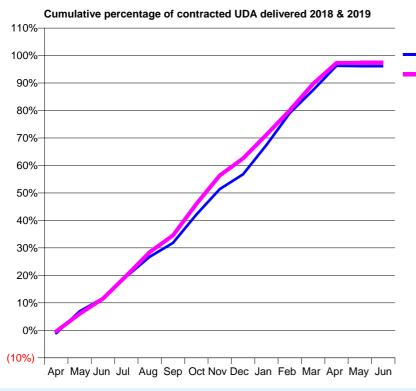




2018

2019

ACTIVITY



	Adjusted Scheduled Activity (UDA)			
Month	2018	2019		
April	-125	-44		
May	810	706		
June	1,371	1,346		
July	2,289	2,320		
August	3,130	3,329		
September	3,723	4,042		
October	4,926	5,379		
November	6,010	6,593		
December	6,641	7,315		
January	7,886	8,327		
February	9,249	9,365		
March	10,228	10,490		
April	11,257	11,382		
May	11,245	11,386		
June	11,245	11,386		

	Quantity	Base Number	Contract	AT	Region	England
% of FP17s for the same patient ID Re-attending within 3 months - Children	124	1,490	8.3%	9.8%	11.5%	11.8%
% of FP17s for the same patient ID Re-attending within 3 months - Adults	563	3,033	18.6%	14.8%	15.2%	15.7%
% of FP17s for the same patient ID Re-attending between 3 & 9 months - Children	570	1,490	38.3%	53.3%	60.2%	58.9%
% of FP17s for the same patient ID Re-attending between 3 & 9 months - Adults	1,036	3,033	34.2%	47.6%	51.8%	50.8%
% of FP17s for Band 1 Urgent Courses	310	3,695	8.4%	8.0%	8.1%	9.1%
% of FP17s Relating to Free Repair or Replacements	30	3,695	0.8%	0.7%	0.8%	0.8%
% of FP17s Relating to Continuations	45	3,695	1.2%	0.8%	0.9%	0.9%
% of Patients satisfied with the dentistry they have received	1	1	N/A	91.9%	92.7%	92.5%
% of Patients satisfied with the time they had to wait for an appointment	1	1	N/A	89.6%	87.4%	87.0%

^{*} This is based on patients treated on this contract for their most recent course of treatment.

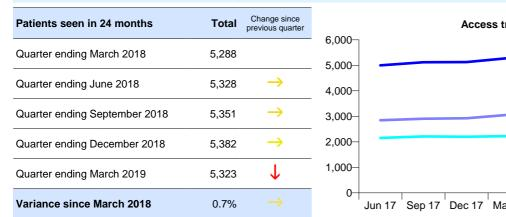


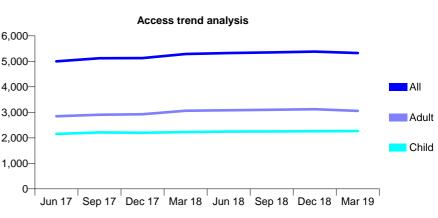
Q54 - Vital Signs At a Glance Contract Report for 804886/0002 - Year end March 2019

Name or company name	Neachells Dental Clinic		
Contract type name	GDS Contract		
Purpose of contract	General		
Contract start date	01/04/2006		
Contract end date			

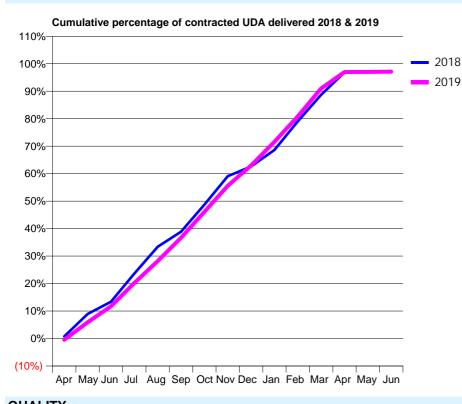
18/19 Contracted general activity (UDA)	18,497
Carry forward general activity (UDA)	564
18/19 Contracted orthodontic activity (UOA)	0
Carry forward orthodontic activity (UOA)	0
Baseline contract value	£485,886.21

ACCESS*





ACTIVITY



Adjusted Scheduled Activity (UDA)			
2018	2019		
141	-87		
1,651	1,091		
2,476	2,164		
4,374	3,737		
6,173	5,212		
7,191	6,781		
9,013	8,527		
10,930	10,283		
11,578	11,647		
12,692	13,245		
14,624	14,961		
16,402	16,832		
17,922	17,939		
17,931	17,942		
17,932	17,963		
	2018 141 1,651 2,476 4,374 6,173 7,191 9,013 10,930 11,578 12,692 14,624 16,402 17,922 17,931		

QUALITY						
	Quantity	Base Number	Contract	AT	Region	England
% of FP17s for the same patient ID Re-attending within 3 months - Children	161	2,749	5.9%	9.8%	11.5%	11.8%
% of FP17s for the same patient ID Re-attending within 3 months - Adults	521	3,403	15.3%	14.8%	15.2%	15.7%
% of FP17s for the same patient ID Re-attending between 3 & 9 months - Children	1,326	2,749	48.2%	53.3%	60.2%	58.9%
% of FP17s for the same patient ID Re-attending between 3 & 9 months - Adults	1,382	3,403	40.6%	47.6%	51.8%	50.8%
% of FP17s for Band 1 Urgent Courses	471	6,124	7.7%	8.0%	8.1%	9.1%
% of FP17s Relating to Free Repair or Replacements	30	6,124	0.5%	0.7%	0.8%	0.8%
% of FP17s Relating to Continuations	132	6,124	2.2%	0.8%	0.9%	0.9%
% of Patients satisfied with the dentistry they have received	0	0	N/A	91.9%	92.7%	92.5%
% of Patients satisfied with the time they had to wait for an appointment	0	0	N/A	89.6%	87.4%	87.0%

^{*} This is based on patients treated on this contract for their most recent course of treatment.

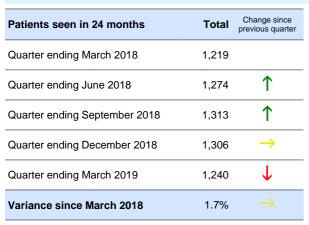


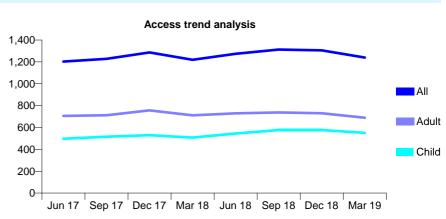
Q54 - Vital Signs At a Glance Contract Report for 812714/0001 - Year end March 2019

Name or company name	A Kotadia & A Kotadia
Contract type name	GDS Contract
Purpose of contract	General
Contract start date	01/04/2006
Contract end date	

18/19 Contracted general activity (UDA)	2,151
Carry forward general activity (UDA)	-43
18/19 Contracted orthodontic activity (UOA)	0
Carry forward orthodontic activity (UOA)	0
Baseline contract value	£61,782.57

ACCESS*

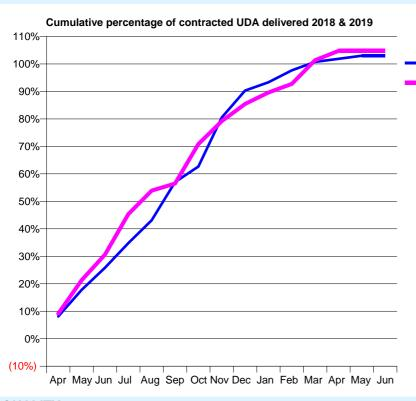




2018

2019

ACTIVITY



	Adjusted Scheduled Activ	vity (UDA)
Month	2018	2019
April	175	196
May	382	458
June	556	658
July	748	975
August	927	1,159
September	1,226	1,215
October	1,348	1,524
November	1,732	1,703
December	1,942	1,838
January	2,007	1,927
February	2,101	1,995
March	2,167	2,180
April	2,191	2,253
May	2,215	2,253
June	2,215	2,253

QUALITY

	Quantity	Base Number	Contract	AT	Region	England
% of FP17s for the same patient ID Re-attending within 3 months - Children	6	745	0.8%	9.8%	11.5%	11.8%
% of FP17s for the same patient ID Re-attending within 3 months - Adults	26	685	3.8%	14.8%	15.2%	15.7%
% of FP17s for the same patient ID Re-attending between 3 & 9 months - Children	347	745	46.6%	53.3%	60.2%	58.9%
% of FP17s for the same patient ID Re-attending between 3 & 9 months - Adults	276	685	40.3%	47.6%	51.8%	50.8%
% of FP17s for Band 1 Urgent Courses	30	1,413	2.1%	8.0%	8.1%	9.1%
% of FP17s Relating to Free Repair or Replacements	1	1,413	0.1%	0.7%	0.8%	0.8%
% of FP17s Relating to Continuations	4	1,413	0.3%	0.8%	0.9%	0.9%
% of Patients satisfied with the dentistry they have received	1	1	N/A	91.9%	92.7%	92.5%
% of Patients satisfied with the time they had to wait for an appointment	1	1	N/A	89.6%	87.4%	87.0%

^{*} This is based on patients treated on this contract for their most recent course of treatment.

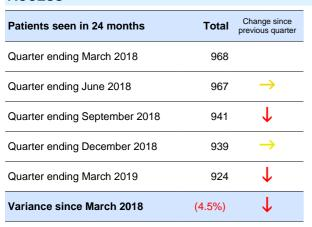


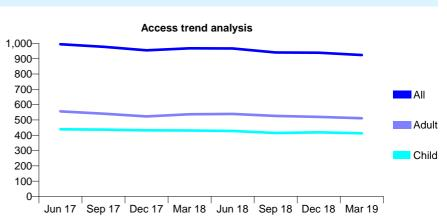
Q54 - Vital Signs At a Glance Contract Report for 813575/0001 - Year end March 2019

Name or company name	MR AJ LUCKHURST
Contract type name	GDS Contract
Purpose of contract	General
Contract start date	01/04/2006
Contract end date	

18/19 Contracted general activity (UDA)	2,298
Carry forward general activity (UDA)	-45
18/19 Contracted orthodontic activity (UOA)	0
Carry forward orthodontic activity (UOA)	0
Baseline contract value	£55,281.57

ACCESS*

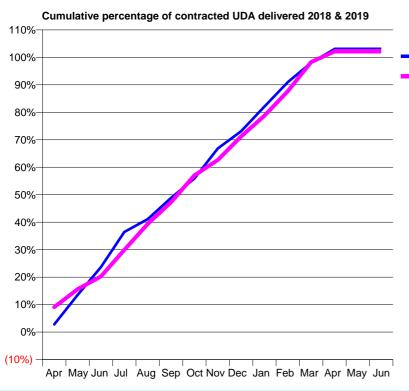




2018

2019

ACTIVITY



2018	2019
64	210
311	359
544	465
838	688
945	905
1,122	1,086
1,284	1,311
1,535	1,439
1,680	1,636
1,886	1,810
2,090	2,015
2,253	2,258
2,367	2,347
2,367	2,347
2,367	2,347
	64 311 544 838 945 1,122 1,284 1,535 1,680 1,886 2,090 2,253 2,367 2,367

407.						
	Quantity	Base Number	Contract	AT	Region	England
% of FP17s for the same patient ID Re-attending within 3 months - Children	39	654	6.0%	9.8%	11.5%	11.8%
% of FP17s for the same patient ID Re-attending within 3 months - Adults	98	673	14.6%	14.8%	15.2%	15.7%
% of FP17s for the same patient ID Re-attending between 3 & 9 months - Children	418	654	63.9%	53.3%	60.2%	58.9%
% of FP17s for the same patient ID Re-attending between 3 & 9 months - Adults	348	673	51.7%	47.6%	51.8%	50.8%
% of FP17s for Band 1 Urgent Courses	82	1,315	6.2%	8.0%	8.1%	9.1%
% of FP17s Relating to Free Repair or Replacements	1	1,315	0.1%	0.7%	0.8%	0.8%
% of FP17s Relating to Continuations	19	1,315	1.4%	0.8%	0.9%	0.9%
% of Patients satisfied with the dentistry they have received	0	0	N/A	91.9%	92.7%	92.5%
% of Patients satisfied with the time they had to wait for an appointment	0	0	N/A	89.6%	87.4%	87.0%

^{*} This is based on patients treated on this contract for their most recent course of treatment.



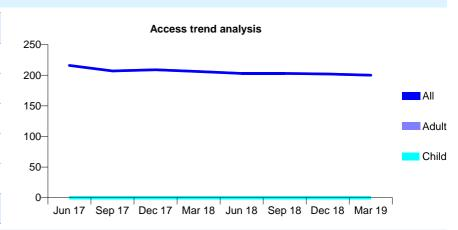
Q54 - Vital Signs At a Glance Contract Report for 820822/0002 - Year end March 2019

Name or company name	MR GJ ALLEN
Contract type name	GDS Contract
Purpose of contract	General
Contract start date	01/04/2006
Contract end date	

18/19 Contracted general activity (UDA)	700
Carry forward general activity (UDA)	-10
18/19 Contracted orthodontic activity (UOA)	0
Carry forward orthodontic activity (UOA)	0
Baseline contract value	£18,725.13

ACCESS*

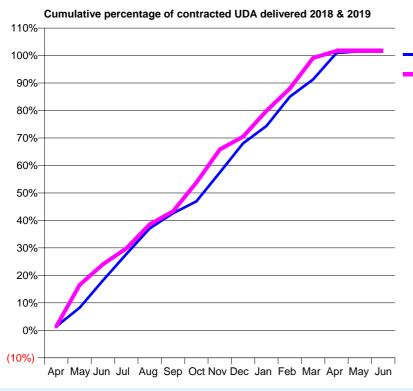
Patients seen in 24 months	Total	Change since previous quarter
Quarter ending March 2018	206	
Quarter ending June 2018	203	1
Quarter ending September 2018	203	\rightarrow
Quarter ending December 2018	202	\rightarrow
Quarter ending March 2019	200	\rightarrow
Variance since March 2018	(2.9%)	↓



2018

2019

ACTIVITY



	Adjusted Scheduled Activi	ty (UDA)
Month	2018	2019
April	10	10
May	58	116
June	127	168
July	194	209
August	260	270
September	298	303
October	328	376
November	402	461
December	476	493
January	521	559
February	595	616
March	639	694
April	706	712
May	711	712
June	711	712

	Quantity	Base Number	Contract	AT	Region	England
% of FP17s for the same patient ID Re-attending within 3 months - Children	0	0	N/A	9.8%	11.5%	11.8%
% of FP17s for the same patient ID Re-attending within 3 months - Adults	43	310	13.9%	14.8%	15.2%	15.7%
% of FP17s for the same patient ID Re-attending between 3 & 9 months - Children	0	0	N/A	53.3%	60.2%	58.9%
% of FP17s for the same patient ID Re-attending between 3 & 9 months - Adults	166	310	53.5%	47.6%	51.8%	50.8%
% of FP17s for Band 1 Urgent Courses	29	294	9.9%	8.0%	8.1%	9.1%
% of FP17s Relating to Free Repair or Replacements	8	294	2.7%	0.7%	0.8%	0.8%
% of FP17s Relating to Continuations	2	294	0.7%	0.8%	0.9%	0.9%
% of Patients satisfied with the dentistry they have received	4	4	N/A	91.9%	92.7%	92.5%
% of Patients satisfied with the time they had to wait for an appointment	4	4	N/A	89.6%	87.4%	87.0%

^{*} This is based on patients treated on this contract for their most recent course of treatment.

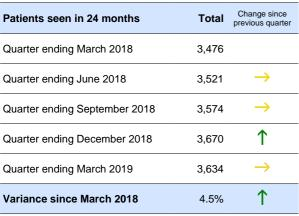


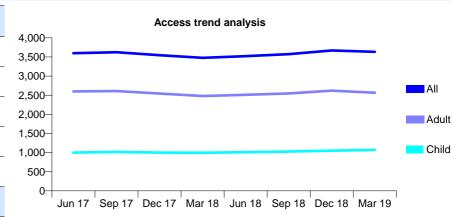
Q54 - Vital Signs At a Glance Contract Report for 822205/0001 - Year end March 2019

Name or company name	Henry Road Dental Practice
Contract type name	GDS Contract
Purpose of contract	General
Contract start date	01/04/2006
Contract end date	

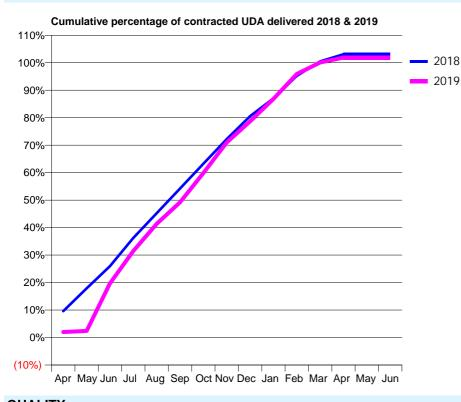
18/19 Contracted general activity (UDA)	12,097
Carry forward general activity (UDA)	-193
18/19 Contracted orthodontic activity (UOA)	0
Carry forward orthodontic activity (UOA)	0
Baseline contract value	£339,287.30

ACCESS*





ACTIVITY



	Adjusted Scheduled Activ	vity (UDA)
Month	2018	2019
April	929	241
May	1,732	292
June	2,512	2,384
July	3,507	3,811
August	4,378	5,004
September	5,248	5,951
October	6,121	7,239
November	6,988	8,587
December	7,793	9,511
January	8,423	10,506
February	9,214	11,602
March	9,724	12,105
April	9,976	12,324
May	9,976	12,324
June	9,976	12,324

QUALITY						
	Quantity	Base Number	Contract	AT	Region	England
% of FP17s for the same patient ID Re-attending within 3 months - Children	99	1,268	7.8%	9.8%	11.5%	11.8%
% of FP17s for the same patient ID Re-attending within 3 months - Adults	378	2,803	13.5%	14.8%	15.2%	15.7%
% of FP17s for the same patient ID Re-attending between 3 $&9$ months - Children	490	1,268	38.6%	53.3%	60.2%	58.9%
% of FP17s for the same patient ID Re-attending between 3 & 9 months - Adults	934	2,803	33.3%	47.6%	51.8%	50.8%
% of FP17s for Band 1 Urgent Courses	329	4,095	8.0%	8.0%	8.1%	9.1%
% of FP17s Relating to Free Repair or Replacements	23	4,095	0.6%	0.7%	0.8%	0.8%
% of FP17s Relating to Continuations	28	4,095	0.7%	0.8%	0.9%	0.9%
% of Patients satisfied with the dentistry they have received	1	1	N/A	91.9%	92.7%	92.5%
% of Patients satisfied with the time they had to wait for an appointment	1	1	N/A	89.6%	87.4%	87.0%

^{*} This is based on patients treated on this contract for their most recent course of treatment.

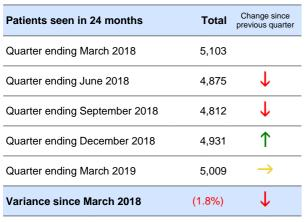


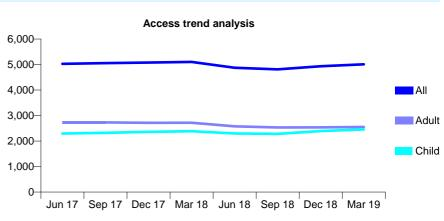
Q54 - Vital Signs At a Glance Contract Report for 824399/0002 - Year end March 2019

Name or company name	MR J SINGH
Contract type name	GDS Contract
Purpose of contract	General
Contract start date	01/04/2006
Contract end date	

18/19 Contracted general activity (UDA)	15,789
Carry forward general activity (UDA)	-257
18/19 Contracted orthodontic activity (UOA)	0
Carry forward orthodontic activity (UOA)	0
Baseline contract value	£409,296.57

ACCESS*

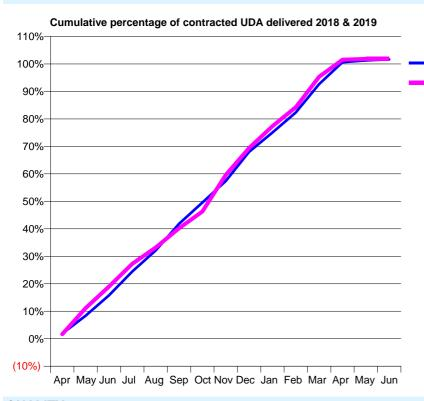




2018

2019

ACTIVITY



	Adjusted Scheduled Activity (UDA)		
Month	2018	2019	
April	295	257	
May	1,324	1,759	
June	2,492	2,994	
July	3,862	4,308	
August	5,071	5,241	
September	6,601	6,343	
October	7,827	7,309	
November	9,059	9,408	
December	10,732	10,954	
January	11,843	12,209	
February	13,002	13,305	
March	14,632	15,054	
April	15,887	16,027	
May	15,992	16,073	
June	16,047	16,080	

	Quantity	Base Number	Contract	AT	Region	England
% of FP17s for the same patient ID Re-attending within 3 months - Children	143	3,304	4.3%	9.8%	11.5%	11.8%
% of FP17s for the same patient ID Re-attending within 3 months - Adults	343	2,760	12.4%	14.8%	15.2%	15.7%
% of FP17s for the same patient ID Re-attending between 3 & 9 months - Children	1,482	3,304	44.9%	53.3%	60.2%	58.9%
% of FP17s for the same patient ID Re-attending between 3 & 9 months - Adults	1,147	2,760	41.6%	47.6%	51.8%	50.8%
% of FP17s for Band 1 Urgent Courses	221	5,900	3.7%	8.0%	8.1%	9.1%
% of FP17s Relating to Free Repair or Replacements	1	5,900	0.0%	0.7%	0.8%	0.8%
% of FP17s Relating to Continuations	50	5,900	0.8%	0.8%	0.9%	0.9%
% of Patients satisfied with the dentistry they have received	4	5	N/A	91.9%	92.7%	92.5%
% of Patients satisfied with the time they had to wait for an appointment	4	5	N/A	89.6%	87.4%	87.0%

^{*} This is based on patients treated on this contract for their most recent course of treatment.

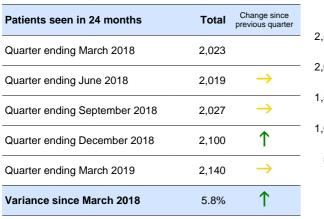


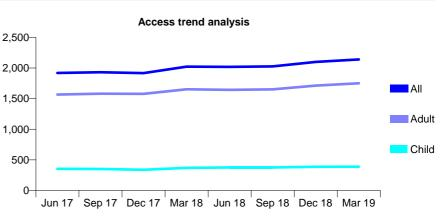
Q54 - Vital Signs At a Glance Contract Report for 825743/0001 - Year end March 2019

Name or company name	MRS A SHARMA
Contract type name	GDS Contract
Purpose of contract	General
Contract start date	01/04/2006
Contract end date	

18/19 Contracted general activity (UDA)	6,723
Carry forward general activity (UDA)	-134
18/19 Contracted orthodontic activity (UOA)	0
Carry forward orthodontic activity (UOA)	0
Baseline contract value	£166,448.27

ACCESS*

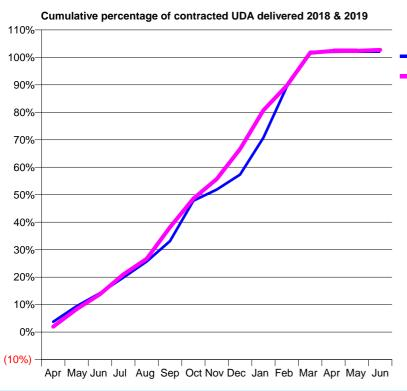




2018

2019

ACTIVITY



	Adjusted Scheduled Activ	ity (UDA)
Month	2018	2019
April	253	134
May	636	564
June	954	927
July	1,334	1,410
August	1,729	1,794
September	2,227	2,565
October	3,215	3,267
November	3,489	3,747
December	3,854	4,479
January	4,759	5,428
February	6,006	6,031
March	6,855	6,832
April	6,857	6,880
May	6,866	6,881
June	6,866	6,904

QUALITY

QO/LLITT						
	Quantity	Base Number	Contract	AT	Region	England
% of FP17s for the same patient ID Re-attending within 3 months - Children	30	626	4.8%	9.8%	11.5%	11.8%
% of FP17s for the same patient ID Re-attending within 3 months - Adults	154	2,427	6.3%	14.8%	15.2%	15.7%
% of FP17s for the same patient ID Re-attending between 3 & 9 months - Children	400	626	63.9%	53.3%	60.2%	58.9%
% of FP17s for the same patient ID Re-attending between 3 & 9 months - Adults	1,554	2,427	64.0%	47.6%	51.8%	50.8%
% of FP17s for Band 1 Urgent Courses	37	2,305	1.6%	8.0%	8.1%	9.1%
% of FP17s Relating to Free Repair or Replacements	2	2,305	0.1%	0.7%	0.8%	0.8%
% of FP17s Relating to Continuations	2	2,305	0.1%	0.8%	0.9%	0.9%
% of Patients satisfied with the dentistry they have received	2	2	N/A	91.9%	92.7%	92.5%
% of Patients satisfied with the time they had to wait for an appointment	2	2	N/A	89.6%	87.4%	87.0%

^{*} This is based on patients treated on this contract for their most recent course of treatment.



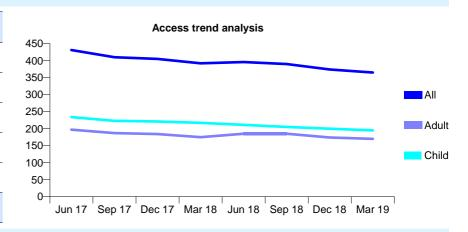
Q54 - Vital Signs At a Glance Contract Report for 826774/0001 - Year end March 2019

Name or company name	MR PJ READY
Contract type name	GDS Contract
Purpose of contract	General
Contract start date	01/04/2006
Contract end date	

18/19 Contracted general activity (UDA)	2,236
Carry forward general activity (UDA)	0
18/19 Contracted orthodontic activity (UOA)	0
Carry forward orthodontic activity (UOA)	0
Baseline contract value	£53,973.16

ACCESS*

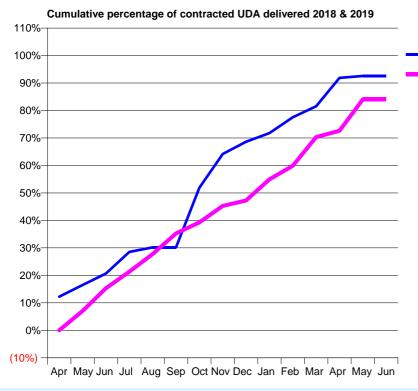
Patients seen in 24 months	Total	Change since previous quarter
Quarter ending March 2018	392	·
Quarter ending June 2018	396	\rightarrow
Quarter ending September 2018	390	1
Quarter ending December 2018	374	1
Quarter ending March 2019	365	\
Variance since March 2018	(6.9%)	Ţ



2018

2019

ACTIVITY



Adjusted Scheduled Activity (UDA)			
Month	2018	2019	
April	274	0	
May	369	158	
June	462	342	
July	638	477	
August	675	621	
September	675	788	
October	1,160	878	
November	1,435	1,012	
December	1,534	1,057	
January	1,605	1,228	
February	1,734	1,339	
March	1,823	1,572	
April	2,054	1,624	
May	2,070	1,880	
June	2,070	1,880	

	Quantity	Base Number	Contract	AT	Region	England
% of FP17s for the same patient ID Re-attending within 3 months - Children	35	363	9.6%	9.8%	11.5%	11.8%
% of FP17s for the same patient ID Re-attending within 3 months - Adults	20	200	10.0%	14.8%	15.2%	15.7%
% of FP17s for the same patient ID Re-attending between 3 & 9 months - Children	246	363	67.8%	53.3%	60.2%	58.9%
% of FP17s for the same patient ID Re-attending between 3 & 9 months - Adults	135	200	67.5%	47.6%	51.8%	50.8%
% of FP17s for Band 1 Urgent Courses	0	578	0.0%	8.0%	8.1%	9.1%
% of FP17s Relating to Free Repair or Replacements	1	578	0.2%	0.7%	0.8%	0.8%
% of FP17s Relating to Continuations	0	578	0.0%	0.8%	0.9%	0.9%
% of Patients satisfied with the dentistry they have received	0	0	N/A	91.9%	92.7%	92.5%
% of Patients satisfied with the time they had to wait for an appointment	0	0	N/A	89.6%	87.4%	87.0%

^{*} This is based on patients treated on this contract for their most recent course of treatment.



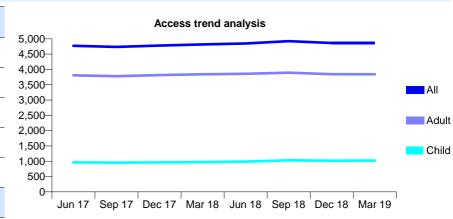
Q54 - Vital Signs At a Glance Contract Report for 827223/0001 - Year end March 2019

Name or company name	MR DC O'SULLIVAN
Contract type name	GDS Contract
Purpose of contract	General
Contract start date	01/04/2006
Contract end date	

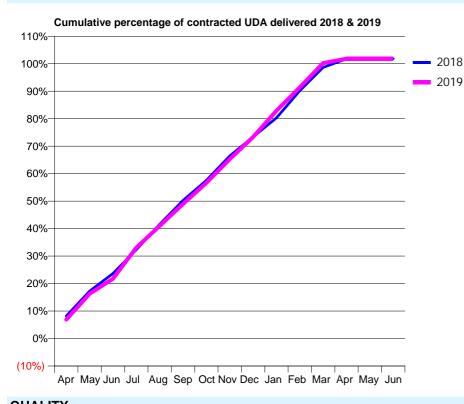
18/19 Contracted general activity (UDA)	10,941
Carry forward general activity (UDA)	-197
18/19 Contracted orthodontic activity (UOA)	0
Carry forward orthodontic activity (UOA)	0
Baseline contract value	£233,620.98

ACCESS*





ACTIVITY



	Adjusted Scheduled Act	ivity (UDA)
Month	2018	2019
April	893	752
May	1,888	1,783
June	2,591	2,379
July	3,535	3,618
August	4,548	4,486
September	5,498	5,355
October	6,296	6,199
November	7,271	7,144
December	8,027	8,023
January	8,781	9,069
February	9,867	10,004
March	10,794	10,966
April	11,134	11,142
May	11,137	11,142
June	11,138	11,142

QUALITY						
	Quantity	Base Number	Contract	AT	Region	England
% of FP17s for the same patient ID Re-attending within 3 months - Children	32	1,367	2.3%	9.8%	11.5%	11.8%
% of FP17s for the same patient ID Re-attending within 3 months - Adults	393	3,894	10.1%	14.8%	15.2%	15.7%
% of FP17s for the same patient ID Re-attending between 3 & 9 months - Children	818	1,367	59.8%	53.3%	60.2%	58.9%
% of FP17s for the same patient ID Re-attending between 3 & 9 months - Adults	927	3,894	23.8%	47.6%	51.8%	50.8%
% of FP17s for Band 1 Urgent Courses	441	5,282	8.3%	8.0%	8.1%	9.1%
% of FP17s Relating to Free Repair or Replacements	18	5,282	0.3%	0.7%	0.8%	0.8%
% of FP17s Relating to Continuations	62	5,282	1.2%	0.8%	0.9%	0.9%
% of Patients satisfied with the dentistry they have received	3	3	N/A	91.9%	92.7%	92.5%
% of Patients satisfied with the time they had to wait for an appointment	3	3	N/A	89.6%	87.4%	87.0%

^{*} This is based on patients treated on this contract for their most recent course of treatment.

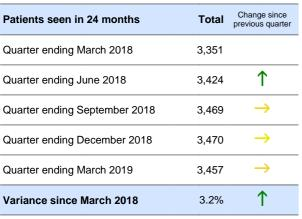


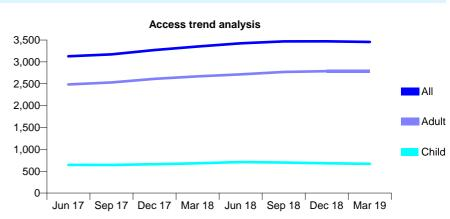
Q54 - Vital Signs At a Glance Contract Report for 833584/0001 - Year end March 2019

Name or company name	MR A KAPNISIS
Contract type name	GDS Contract
Purpose of contract	General
Contract start date	01/04/2006
Contract end date	

18/19 Contracted general activity (UDA)	8,492
Carry forward general activity (UDA)	625
18/19 Contracted orthodontic activity (UOA)	0
Carry forward orthodontic activity (UOA)	0
Baseline contract value	£273,788.64

ACCESS*

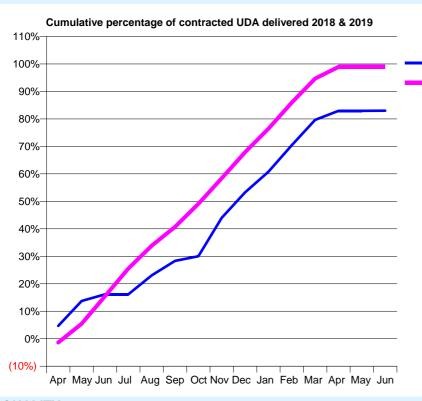




2018

2019

ACTIVITY



	Adjusted Scheduled Activi	ty (UDA)
Month	2018	2019
April	397	-118
May	1,165	465
June	1,371	1,312
July	1,371	2,167
August	1,957	2,877
September	2,406	3,457
October	2,548	4,168
November	3,737	4,960
December	4,522	5,763
January	5,159	6,490
February	5,982	7,299
March	6,763	8,038
April	7,042	8,401
May	7,044	8,401
June	7,047	8,401

QUALITY

	Quantity	Base Number	Contract	AT	Region	England
% of FP17s for the same patient ID Re-attending within 3 months - Children	60	1,104	5.4%	9.8%	11.5%	11.8%
% of FP17s for the same patient ID Re-attending within 3 months - Adults	602	3,845	15.7%	14.8%	15.2%	15.7%
% of FP17s for the same patient ID Re-attending between 3 & 9 months - Children	670	1,104	60.7%	53.3%	60.2%	58.9%
% of FP17s for the same patient ID Re-attending between 3 & 9 months - Adults	1,327	3,845	34.5%	47.6%	51.8%	50.8%
% of FP17s for Band 1 Urgent Courses	293	4,989	5.9%	8.0%	8.1%	9.1%
% of FP17s Relating to Free Repair or Replacements	37	4,989	0.7%	0.7%	0.8%	0.8%
% of FP17s Relating to Continuations	103	4,989	2.1%	0.8%	0.9%	0.9%
% of Patients satisfied with the dentistry they have received	1	1	N/A	91.9%	92.7%	92.5%
% of Patients satisfied with the time they had to wait for an appointment	1	1	N/A	89.6%	87.4%	87.0%

^{*} This is based on patients treated on this contract for their most recent course of treatment.

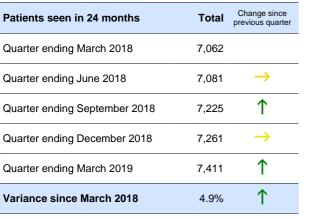


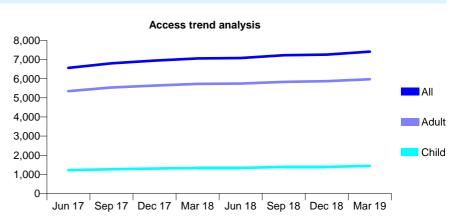
Q54 - Vital Signs At a Glance Contract Report for 835811/0002 - Year end March 2019

Name or company name	Aulak & Corbett Partnership
Contract type name	GDS Contract
Purpose of contract	General
Contract start date	01/10/2015
Contract end date	

18/19 Contracted general activity (UDA)	26,834
Carry forward general activity (UDA)	0
18/19 Contracted orthodontic activity (UOA)	0
Carry forward orthodontic activity (UOA)	0
Baseline contract value	£733,838.14

ACCESS*

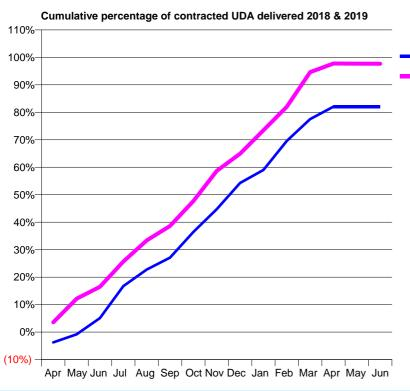




2018

2019

ACTIVITY



	Adjusted Scheduled Act	ivity (UDA)
Month	2018	2019
April	-1,006	962
May	-219	3,269
June	1,370	4,433
July	4,488	6,895
August	6,107	8,951
September	7,268	10,369
October	9,782	12,801
November	12,006	15,741
December	14,560	17,421
January	15,836	19,712
February	18,672	22,012
March	20,792	25,385
April	22,018	26,228
May	22,019	26,216
June	22,020	26,204

	Quantity	Base Number	Contract	AT	Region	England
% of FP17s for the same patient ID Re-attending within 3 months - Children		2,234	5.3%	9.8%	11.5%	11.8%
% of FP17s for the same patient ID Re-attending within 3 months - Adults	1,119	8,947	12.5%	14.8%	15.2%	15.7%
% of FP17s for the same patient ID Re-attending between 3 & 9 months - Children	1,334	2,234	59.7%	53.3%	60.2%	58.9%
% of FP17s for the same patient ID Re-attending between 3 & 9 months - Adults	5,298	8,947	59.2%	47.6%	51.8%	50.8%
% of FP17s for Band 1 Urgent Courses	380	11,095	3.4%	8.0%	8.1%	9.1%
% of FP17s Relating to Free Repair or Replacements	68	11,095	0.6%	0.7%	0.8%	0.8%
% of FP17s Relating to Continuations	268	11,095	2.4%	0.8%	0.9%	0.9%
% of Patients satisfied with the dentistry they have received	2	2	N/A	91.9%	92.7%	92.5%
% of Patients satisfied with the time they had to wait for an appointment	2	2	N/A	89.6%	87.4%	87.0%

^{*} This is based on patients treated on this contract for their most recent course of treatment.

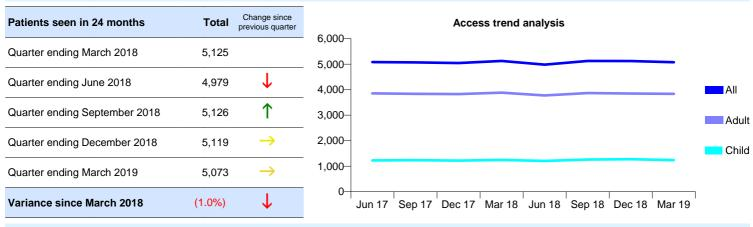


Q54 - Vital Signs At a Glance Contract Report for 847739/0001 - Year end March 2019

Name or company name	MR E MOORE
Contract type name	GDS Contract
Purpose of contract	General
Contract start date	01/04/2006
Contract end date	

18/19 Contracted general activity (UDA)	16,341
Carry forward general activity (UDA)	-93
18/19 Contracted orthodontic activity (UOA)	0
Carry forward orthodontic activity (UOA)	0
Baseline contract value	£444,011.58

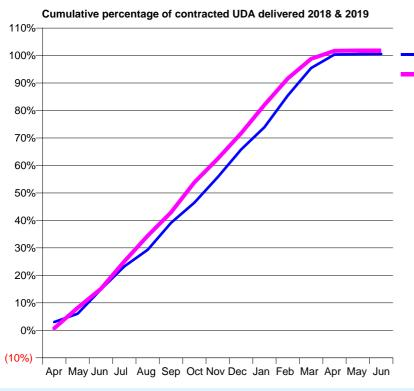
ACCESS*



2018

2019

ACTIVITY



	Adjusted Scheduled Activ	rity (UDA)
Month	2018	2019
April	494	120
May	990	1,343
June	2,432	2,474
July	3,803	4,103
August	4,793	5,622
September	6,391	7,014
October	7,590	8,799
November	9,109	10,207
December	10,747	11,716
January	12,082	13,403
February	13,962	14,978
March	15,600	16,144
April	16,401	16,622
May	16,429	16,639
June	16,435	16,641

	Quantity	Base Number	Contract	AT	Region	England
% of FP17s for the same patient ID Re-attending within 3 months - Children	154	1,621	9.5%	9.8%	11.5%	11.8%
% of FP17s for the same patient ID Re-attending within 3 months - Adults	912	5,085	17.9%	14.8%	15.2%	15.7%
% of FP17s for the same patient ID Re-attending between 3 & 9 months - Children	711	1,621	43.9%	53.3%	60.2%	58.9%
% of FP17s for the same patient ID Re-attending between 3 & 9 months - Adults	2,450	5,085	48.2%	47.6%	51.8%	50.8%
% of FP17s for Band 1 Urgent Courses	843	6,635	12.7%	8.0%	8.1%	9.1%
% of FP17s Relating to Free Repair or Replacements	27	6,635	0.4%	0.7%	0.8%	0.8%
% of FP17s Relating to Continuations	86	6,635	1.3%	0.8%	0.9%	0.9%
% of Patients satisfied with the dentistry they have received	0	0	N/A	91.9%	92.7%	92.5%
% of Patients satisfied with the time they had to wait for an appointment	0	0	N/A	89.6%	87.4%	87.0%

^{*} This is based on patients treated on this contract for their most recent course of treatment.

Figures in italics indicate the base number of FP17s or Patient Questionnaire responses are less than 100. N/A is shown where the base number of responses is less than 10 during the period. % is calculated as Quantity/Base number*100

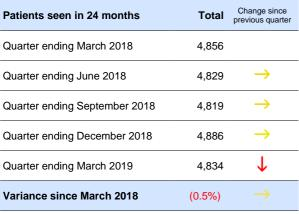


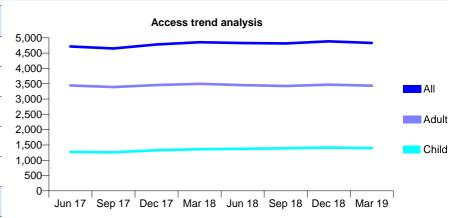
Q54 - Vital Signs At a Glance Contract Report for 848115/0002 - Year end March 2019

Name or company name	MR P PARSOTAM
Contract type name	GDS Contract
Purpose of contract	General
Contract start date	01/04/2013
Contract and date	

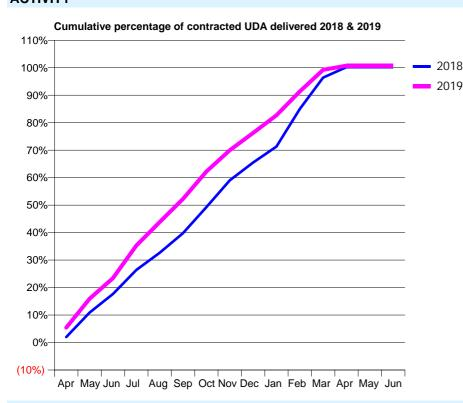
18/19 Contracted general activity (UDA)	14,734
Carry forward general activity (UDA)	-34
18/19 Contracted orthodontic activity (UOA)	0
Carry forward orthodontic activity (UOA)	0
Baseline contract value	£378,168.10

ACCESS*





ACTIVITY



	Adjusted Scheduled Acti	vity (UDA)
Month	2018	2019
April	296	800
May	1,606	2,350
June	2,600	3,452
July	3,889	5,202
August	4,809	6,458
September	5,863	7,699
October	7,259	9,165
November	8,697	10,311
December	9,648	11,235
January	10,507	12,185
February	12,525	13,464
March	14,202	14,622
April	14,767	14,842
May	14,768	14,842
June	14,768	14,842

QUALITY Quantity **Base Number** Contract ΑT Region **England** 9.8% % of FP17s for the same patient ID Re-attending within 3 months - Children 6.8% 11.5% 11.8% 135 1,988 % of FP17s for the same patient ID Re-attending within 3 months - Adults 640 4,725 13.5% 14.8% 15.2% 15.7% % of FP17s for the same patient ID Re-attending between 3 $\&\,9$ months - Children 1,230 1,988 61.9% 53.3% 60.2% 58.9% % of FP17s for the same patient ID Re-attending between 3 & 9 months - Adults 2,726 57.7% 47.6% 51.8% 50.8% 4,725 % of FP17s for Band 1 Urgent Courses 287 5,875 4.9% 8.0% 8.1% 9.1% % of FP17s Relating to Free Repair or Replacements 0.7% 56 5,875 1.0% 0.8% 0.8% % of FP17s Relating to Continuations 148 5.875 2.5% 0.8% 0.9% 0.9% % of Patients satisfied with the dentistry they have received 5 N/A 91.9% 92.7% 92.5% 5 % of Patients satisfied with the time they had to wait for an appointment 5 N/A 89.6% 87.4% 87.0%

^{*} This is based on patients treated on this contract for their most recent course of treatment.

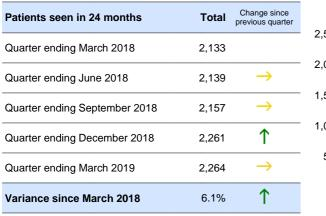


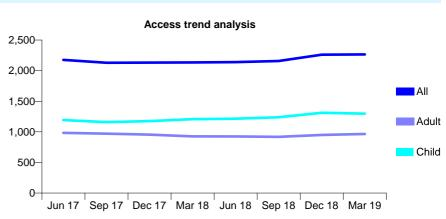
Q54 - Vital Signs At a Glance Contract Report for 849022/0001 - Year end March 2019

Name or company name	MR FL MOHAMED
Contract type name	GDS Contract
Purpose of contract	General
Contract start date	01/04/2006
Contract end date	

18/19 Contracted general activity (UDA)	6,092
Carry forward general activity (UDA)	19
18/19 Contracted orthodontic activity (UOA)	0
Carry forward orthodontic activity (UOA)	0
Baseline contract value	£193,914.55

ACCESS*

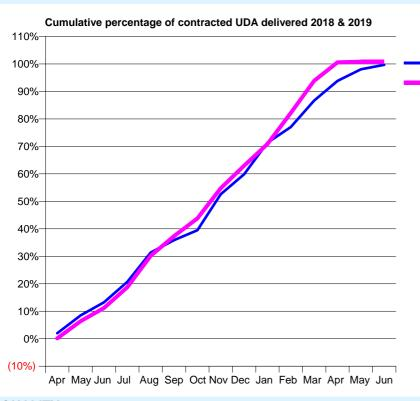




2018

2019

ACTIVITY



	Adjusted Scheduled Activi	ity (UDA)
Month	2018	2019
April	122	8
May	517	389
June	806	681
July	1,261	1,143
August	1,911	1,838
September	2,184	2,273
October	2,404	2,668
November	3,202	3,335
December	3,644	3,836
January	4,345	4,316
February	4,693	5,005
March	5,279	5,717
April	5,715	6,126
May	5,974	6,140
June	6,073	6,140

QUALITY

	Quantity	Base Number	Contract	AT	Region	England
% of FP17s for the same patient ID Re-attending within 3 months - Children	81	1,337	6.1%	9.8%	11.5%	11.8%
% of FP17s for the same patient ID Re-attending within 3 months - Adults	117	886	13.2%	14.8%	15.2%	15.7%
% of FP17s for the same patient ID Re-attending between 3 & 9 months - Children	403	1,337	30.1%	53.3%	60.2%	58.9%
% of FP17s for the same patient ID Re-attending between 3 & 9 months - Adults	191	886	21.6%	47.6%	51.8%	50.8%
% of FP17s for Band 1 Urgent Courses	183	2,175	8.4%	8.0%	8.1%	9.1%
% of FP17s Relating to Free Repair or Replacements	0	2,175	0.0%	0.7%	0.8%	0.8%
% of FP17s Relating to Continuations	5	2,175	0.2%	0.8%	0.9%	0.9%
% of Patients satisfied with the dentistry they have received	1	1	N/A	91.9%	92.7%	92.5%
% of Patients satisfied with the time they had to wait for an appointment	1	1	N/A	89.6%	87.4%	87.0%

^{*} This is based on patients treated on this contract for their most recent course of treatment.

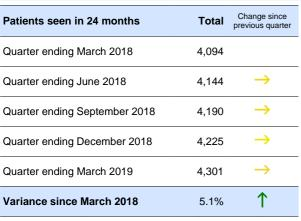


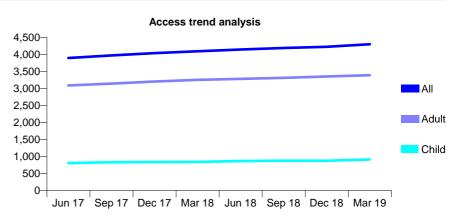
Q54 - Vital Signs At a Glance Contract Report for 853720/0001 - Year end March 2019

Name or company name	MR LY CHEN
Contract type name	GDS Contract
Purpose of contract	General
Contract start date	01/04/2006
Contract end date	

18/19 Contracted general activity (UDA)	14,000
Carry forward general activity (UDA)	347
18/19 Contracted orthodontic activity (UOA)	0
Carry forward orthodontic activity (UOA)	0
Baseline contract value	£341,188.99

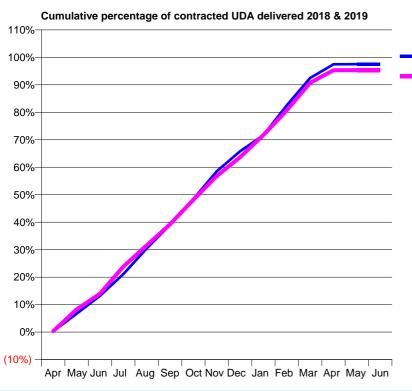
ACCESS*





2019

ACTIVITY



	Adjusted Scheduled Activ	ity (UDA)
Month	2018	2019
April	41	47
May	939	1,157
June	1,845	1,955
July	2,954	3,338
August	4,261	4,418
September	5,458	5,493
October	6,782	6,747
November	8,192	7,947
December	9,213	8,908
January	10,038	10,041
February	11,556	11,303
March	12,945	12,703
April	13,646	13,344
May	13,652	13,346
June	13,652	13,348

QO/LETT 1						
	Quantity	Base Number	Contract	AT	Region	England
% of FP17s for the same patient ID Re-attending within 3 months - Children	91	1,062	8.6%	9.8%	11.5%	11.8%
% of FP17s for the same patient ID Re-attending within 3 months - Adults	457	4,151	11.0%	14.8%	15.2%	15.7%
% of FP17s for the same patient ID Re-attending between 3 & 9 months - Children	403	1,062	37.9%	53.3%	60.2%	58.9%
% of FP17s for the same patient ID Re-attending between 3 & 9 months - Adults	1,977	4,151	47.6%	47.6%	51.8%	50.8%
% of FP17s for Band 1 Urgent Courses	396	5,186	7.6%	8.0%	8.1%	9.1%
% of FP17s Relating to Free Repair or Replacements	33	5,186	0.6%	0.7%	0.8%	0.8%
% of FP17s Relating to Continuations	16	5,186	0.3%	0.8%	0.9%	0.9%
% of Patients satisfied with the dentistry they have received	3	3	N/A	91.9%	92.7%	92.5%
% of Patients satisfied with the time they had to wait for an appointment	3	3	N/A	89.6%	87.4%	87.0%

^{*} This is based on patients treated on this contract for their most recent course of treatment.



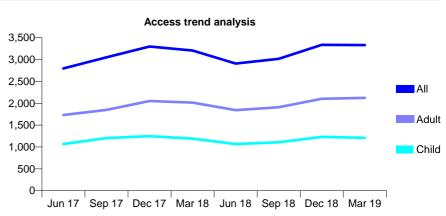
Q54 - Vital Signs At a Glance Contract Report for 854115/0001 - Year end March 2019

Name or company name	Brownhills Dental Practice Partnership
Contract type name	GDS Contract
Purpose of contract	General
Contract start date	01/04/2006
Contract end date	

18/19 Contracted general activity (UDA)	9,418
Carry forward general activity (UDA)	0
18/19 Contracted orthodontic activity (UOA)	0
Carry forward orthodontic activity (UOA)	0
Baseline contract value	£267,243.55

ACCESS*

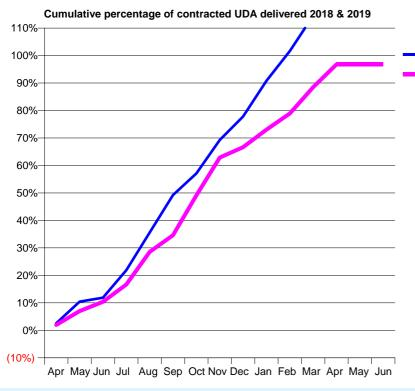




2018

2019

ACTIVITY



	Adjusted Scheduled Activ	ity (UDA)
Month	2018	2019
April	244	186
May	983	659
June	1,118	980
July	2,061	1,571
August	3,355	2,689
September	4,636	3,261
October	5,376	4,624
November	6,524	5,921
December	7,329	6,277
January	8,551	6,879
February	9,570	7,432
March	10,776	8,332
April	11,185	9,115
May	11,185	9,115
June	11,185	9,115

401.						
	Quantity	Base Number	Contract	AT	Region	England
% of FP17s for the same patient ID Re-attending within 3 months - Children	56	1,427	3.9%	9.8%	11.5%	11.8%
% of FP17s for the same patient ID Re-attending within 3 months - Adults	161	1,866	8.6%	14.8%	15.2%	15.7%
% of FP17s for the same patient ID Re-attending between 3 & 9 months - Children	603	1,427	42.3%	53.3%	60.2%	58.9%
% of FP17s for the same patient ID Re-attending between 3 & 9 months - Adults	573	1,866	30.7%	47.6%	51.8%	50.8%
% of FP17s for Band 1 Urgent Courses	120	3,442	3.5%	8.0%	8.1%	9.1%
% of FP17s Relating to Free Repair or Replacements	10	3,442	0.3%	0.7%	0.8%	0.8%
% of FP17s Relating to Continuations	52	3,442	1.5%	0.8%	0.9%	0.9%
% of Patients satisfied with the dentistry they have received	0	0	N/A	91.9%	92.7%	92.5%
% of Patients satisfied with the time they had to wait for an appointment	0	0	N/A	89.6%	87.4%	87.0%

^{*} This is based on patients treated on this contract for their most recent course of treatment.

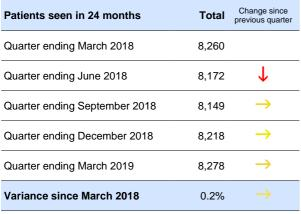


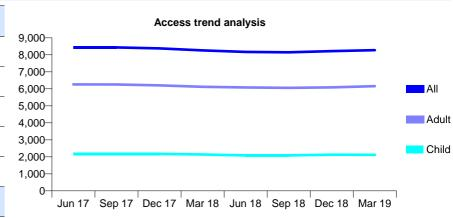
Q54 - Vital Signs At a Glance Contract Report for 854255/0001 - Year end March 2019

Name or company name	MR M DHANDA
Contract type name	GDS Contract
Purpose of contract	General
Contract start date	01/04/2006
Contract end date	

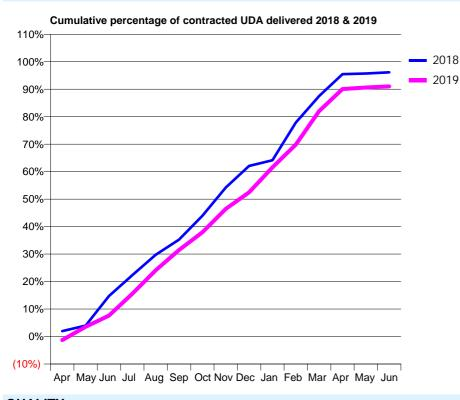
18/19 Contracted general activity (UDA)	22,559
Carry forward general activity (UDA)	872
18/19 Contracted orthodontic activity (UOA)	0
Carry forward orthodontic activity (UOA)	0
Baseline contract value	£548,529.26

ACCESS*





ACTIVITY



	Adjusted Scheduled Acti	vity (UDA)
Month	2018	2019
April	445	-296
May	900	805
June	3,321	1,715
July	5,031	3,511
August	6,715	5,439
September	7,953	7,100
October	9,910	8,557
November	12,232	10,476
December	14,007	11,835
January	14,471	13,884
February	17,566	15,757
March	19,737	18,502
April	21,542	20,318
May	21,594	20,437
June	21,687	20,530

QUALITY						
	Quantity	Base Number	Contract	AT	Region	England
% of FP17s for the same patient ID Re-attending within 3 months - Children	142	2,722	5.2%	9.8%	11.5%	11.8%
% of FP17s for the same patient ID Re-attending within 3 months - Adults	599	7,142	8.4%	14.8%	15.2%	15.7%
% of FP17s for the same patient ID Re-attending between 3 & 9 months - Children	1,359	2,722	49.9%	53.3%	60.2%	58.9%
% of FP17s for the same patient ID Re-attending between 3 & 9 months - Adults	3,495	7,142	48.9%	47.6%	51.8%	50.8%
% of FP17s for Band 1 Urgent Courses	381	9,384	4.1%	8.0%	8.1%	9.1%
% of FP17s Relating to Free Repair or Replacements	40	9,384	0.4%	0.7%	0.8%	0.8%
% of FP17s Relating to Continuations	46	9,384	0.5%	0.8%	0.9%	0.9%
% of Patients satisfied with the dentistry they have received	6	6	N/A	91.9%	92.7%	92.5%
% of Patients satisfied with the time they had to wait for an appointment	6	6	N/A	89.6%	87.4%	87.0%

^{*} This is based on patients treated on this contract for their most recent course of treatment.

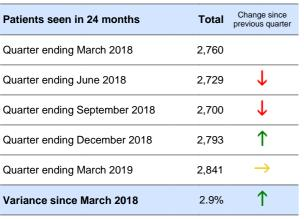


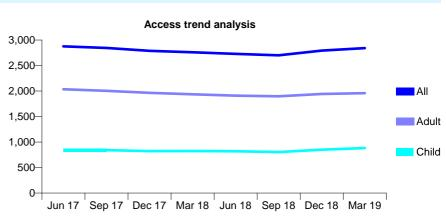
Q54 - Vital Signs At a Glance Contract Report for 857866/0002 - Year end March 2019

Name or company name	Kingsurst Dental Surgery	
Contract type name	GDS Contract	
Purpose of contract	General	
Contract start date	01/09/2006	
Contract end date		

18/19 Contracted general activity (UDA)	16,000
Carry forward general activity (UDA)	0
18/19 Contracted orthodontic activity (UOA)	0
Carry forward orthodontic activity (UOA)	0
Baseline contract value	£341,644.79

ACCESS*

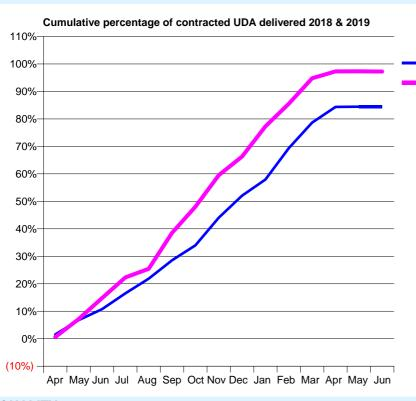




2018

2019

ACTIVITY



	Adjusted Scheduled Activi	ty (UDA)
Month	2018	2019
April	248	94
May	1,085	1,145
June	1,716	2,360
July	2,642	3,566
August	3,495	4,070
September	4,564	6,164
October	5,436	7,685
November	7,049	9,523
December	8,331	10,606
January	9,269	12,365
February	11,098	13,684
March	12,583	15,163
April	13,497	15,564
May	13,508	15,567
June	13,508	15,555

QUALITY

	Quantity	Base Number	Contract	AT	Region	England
% of FP17s for the same patient ID Re-attending within 3 months - Children	79	1,146	6.9%	9.8%	11.5%	11.8%
% of FP17s for the same patient ID Re-attending within 3 months - Adults	424	2,603	16.3%	14.8%	15.2%	15.7%
% of FP17s for the same patient ID Re-attending between 3 & 9 months - Children	596	1,146	52.0%	53.3%	60.2%	58.9%
% of FP17s for the same patient ID Re-attending between 3 & 9 months - Adults	1,337	2,603	51.4%	47.6%	51.8%	50.8%
% of FP17s for Band 1 Urgent Courses	126	3,693	3.4%	8.0%	8.1%	9.1%
% of FP17s Relating to Free Repair or Replacements	75	3,693	2.0%	0.7%	0.8%	0.8%
% of FP17s Relating to Continuations	109	3,693	3.0%	0.8%	0.9%	0.9%
% of Patients satisfied with the dentistry they have received	1	1	N/A	91.9%	92.7%	92.5%
% of Patients satisfied with the time they had to wait for an appointment	1	1	N/A	89.6%	87.4%	87.0%

^{*} This is based on patients treated on this contract for their most recent course of treatment.

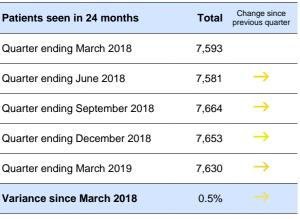


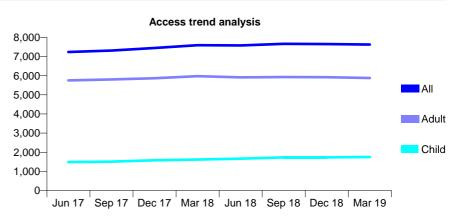
Q54 - Vital Signs At a Glance Contract Report for 858064/0001 - Year end March 2019

Name or company name	MR JE SWINSCOE
Contract type name	GDS Contract
Purpose of contract	General
Contract start date	01/04/2006
Contract end date	

18/19 Contracted general activity (UDA)	23,507
Carry forward general activity (UDA)	395
18/19 Contracted orthodontic activity (UOA)	0
Carry forward orthodontic activity (UOA)	0
Baseline contract value	£676,995.06

ACCESS*

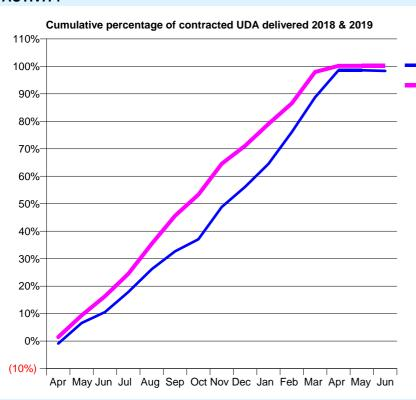




2018

2019

ACTIVITY



	Adjusted Scheduled Ac	tivity (UDA)
Month	2018	2019
April	-211	343
May	1,554	2,200
June	2,484	3,834
July	4,203	5,757
August	6,155	8,319
September	7,678	10,718
October	8,712	12,531
November	11,481	15,174
December	13,196	16,704
January	15,161	18,578
February	17,884	20,340
March	20,862	23,028
April	23,168	23,546
May	23,168	23,552
June	23,111	23,553

QUALITY

QO/LLITT						
	Quantity	Base Number	Contract	AT	Region	England
% of FP17s for the same patient ID Re-attending within 3 months - Children	206	2,822	7.3%	9.8%	11.5%	11.8%
% of FP17s for the same patient ID Re-attending within 3 months - Adults	1,209	8,692	13.9%	14.8%	15.2%	15.7%
% of FP17s for the same patient ID Re-attending between 3 & 9 months - Children	1,743	2,822	61.8%	53.3%	60.2%	58.9%
% of FP17s for the same patient ID Re-attending between 3 & 9 months - Adults	5,023	8,692	57.8%	47.6%	51.8%	50.8%
% of FP17s for Band 1 Urgent Courses	671	11,075	6.1%	8.0%	8.1%	9.1%
% of FP17s Relating to Free Repair or Replacements	154	11,075	1.4%	0.7%	0.8%	0.8%
% of FP17s Relating to Continuations	223	11,075	2.0%	0.8%	0.9%	0.9%
% of Patients satisfied with the dentistry they have received	5	5	N/A	91.9%	92.7%	92.5%
% of Patients satisfied with the time they had to wait for an appointment	5	5	N/A	89.6%	87.4%	87.0%

^{*} This is based on patients treated on this contract for their most recent course of treatment.



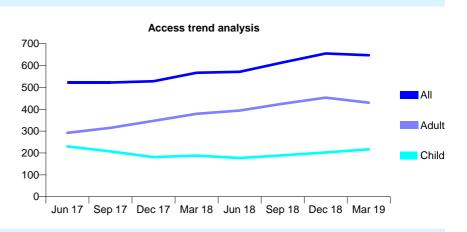
Q54 - Vital Signs At a Glance Contract Report for 858609/0001 - Year end March 2019

Name or company name	MR KS GILL
Contract type name	GDS Contract
Purpose of contract	General
Contract start date	01/03/2010
Contract end date	

18/19 Contracted general activity (UDA)	2,000
Carry forward general activity (UDA)	8
18/19 Contracted orthodontic activity (UOA)	0
Carry forward orthodontic activity (UOA)	0
Baseline contract value	£47,812.17

ACCESS*

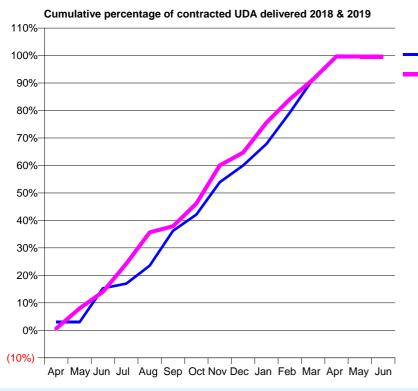
Patients seen in 24 months	Total	Change since previous quarter
Quarter ending March 2018	567	
Quarter ending June 2018	571	\rightarrow
Quarter ending September 2018	614	<u> </u>
Quarter ending December 2018	655	1
Quarter ending March 2019	647	1
Variance since March 2018	14.1%	1



2018

2019

ACTIVITY



Adjusted Scheduled Activity (UDA)				
Month	2018	2019		
April	60	14		
May	60	160		
June	306	281		
July	340	485		
August	471	713		
September	724	757		
October	842	923		
November	1,078	1,201		
December	1,200	1,293		
January	1,357	1,511		
February	1,585	1,682		
March	1,830	1,827		
April	1,992	1,994		
May	1,992	1,993		
June	1,992	1,993		

	Quantity	Base Number	Contract	AT	Region	England
% of FP17s for the same patient ID Re-attending within 3 months - Children	4	303	1.3%	9.8%	11.5%	11.8%
% of FP17s for the same patient ID Re-attending within 3 months - Adults	39	589	6.6%	14.8%	15.2%	15.7%
% of FP17s for the same patient ID Re-attending between 3 & 9 months - Children	100	303	33.0%	53.3%	60.2%	58.9%
% of FP17s for the same patient ID Re-attending between 3 & 9 months - Adults	147	589	25.0%	47.6%	51.8%	50.8%
% of FP17s for Band 1 Urgent Courses	20	905	2.2%	8.0%	8.1%	9.1%
% of FP17s Relating to Free Repair or Replacements	2	905	0.2%	0.7%	0.8%	0.8%
% of FP17s Relating to Continuations	2	905	0.2%	0.8%	0.9%	0.9%
% of Patients satisfied with the dentistry they have received	0	0	N/A	91.9%	92.7%	92.5%
% of Patients satisfied with the time they had to wait for an appointment	0	0	N/A	89.6%	87.4%	87.0%

^{*} This is based on patients treated on this contract for their most recent course of treatment.

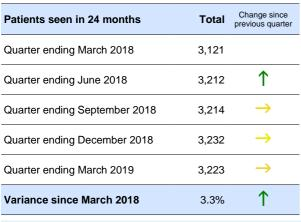


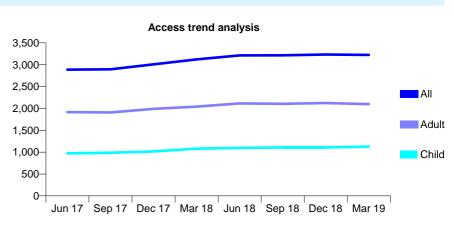
Q54 - Vital Signs At a Glance Contract Report for 859389/0001 - Year end March 2019

Name or company name	MR A KHALIL
Contract type name	GDS Contract
Purpose of contract	General
Contract start date	01/04/2006
Contract end date	

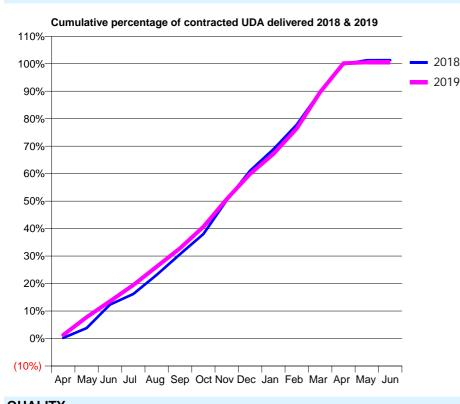
18/19 Contracted general activity (UDA)	11,766
Carry forward general activity (UDA)	-152
18/19 Contracted orthodontic activity (UOA)	0
Carry forward orthodontic activity (UOA)	0
Baseline contract value	£301,069.15

ACCESS*





ACTIVITY



	Adjusted Scheduled Acti	vity (UDA)
Month	2018	2019
April	28	152
May	447	913
June	1,452	1,594
July	1,910	2,290
August	2,726	3,080
September	3,612	3,865
October	4,474	4,783
November	5,924	5,971
December	7,184	7,045
January	8,104	7,904
February	9,162	8,994
March	10,563	10,548
April	11,748	11,786
May	11,917	11,825
June	11,918	11,825

QUALITY Quantity **Base Number** Contract ΑT Region **England** % of FP17s for the same patient ID Re-attending within 3 months - Children 6.1% 9.8% 11.5% 11.8% 65 1,058 % of FP17s for the same patient ID Re-attending within 3 months - Adults 271 2,051 13.2% 14.8% 15.2% 15.7% % of FP17s for the same patient ID Re-attending between 3 $\&\,9$ months - Children 60.2% 280 1,058 26.5% 53.3% 58.9% % of FP17s for the same patient ID Re-attending between 3 & 9 months - Adults 565 27.5% 47.6% 51.8% 50.8% 2,051 % of FP17s for Band 1 Urgent Courses 316 3,087 10.2% 8.0% 8.1% 9.1% % of FP17s Relating to Free Repair or Replacements 0.7% 0.8% 14 3,087 0.5% 0.8% % of FP17s Relating to Continuations 3 3.087 0.1% 0.8% 0.9% 0.9% % of Patients satisfied with the dentistry they have received N/A 91.9% 92.7% 92.5% 0 0 % of Patients satisfied with the time they had to wait for an appointment 0 N/A 89.6% 87.4% 87.0%

^{*} This is based on patients treated on this contract for their most recent course of treatment.



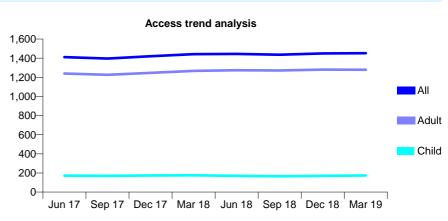
Q54 - Vital Signs At a Glance Contract Report for 901245/0001 - Year end March 2019

Name or company name	MR DG HENDERSON
Contract type name	GDS Contract
Purpose of contract	General and Orthodontic
Contract start date	01/04/2006
Contract end date	

18/19 Contracted general activity (UDA)	3,830
Carry forward general activity (UDA)	41
18/19 Contracted orthodontic activity (UOA)	3
Carry forward orthodontic activity (UOA)	0
Baseline contract value	£101,438.48

ACCESS*

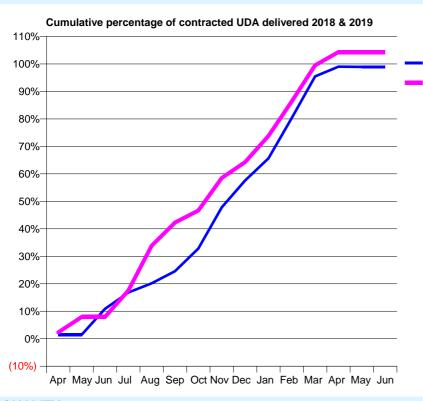




2018

2019

ACTIVITY



	Adjusted Scheduled Activ	ity (UDA)
Month	2018	2019
April	55	88
May	55	304
June	416	304
July	644	670
August	772	1,297
September	941	1,620
October	1,258	1,787
November	1,831	2,240
December	2,205	2,461
January	2,514	2,826
February	3,078	3,309
March	3,657	3,811
April	3,791	3,996
May	3,788	3,996
June	3,788	3,996

QUALITY

	Quantity	Base Number	Contract	AT	Region	England
% of FP17s for the same patient ID Re-attending within 3 months - Children	21	252	8.3%	9.8%	11.5%	11.8%
% of FP17s for the same patient ID Re-attending within 3 months - Adults	338	1,775	19.0%	14.8%	15.2%	15.7%
% of FP17s for the same patient ID Re-attending between 3 & 9 months - Children	141	252	56.0%	53.3%	60.2%	58.9%
% of FP17s for the same patient ID Re-attending between 3 & 9 months - Adults	868	1,775	48.9%	47.6%	51.8%	50.8%
% of FP17s for Band 1 Urgent Courses	312	2,054	15.2%	8.0%	8.1%	9.1%
% of FP17s Relating to Free Repair or Replacements	17	2,054	0.8%	0.7%	0.8%	0.8%
% of FP17s Relating to Continuations	2	2,054	0.1%	0.8%	0.9%	0.9%
% of Patients satisfied with the dentistry they have received	0	0	N/A	91.9%	92.7%	92.5%
% of Patients satisfied with the time they had to wait for an appointment	0	0	N/A	89.6%	87.4%	87.0%

^{*} This is based on patients treated on this contract for their most recent course of treatment.

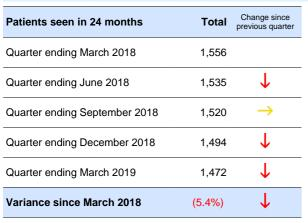


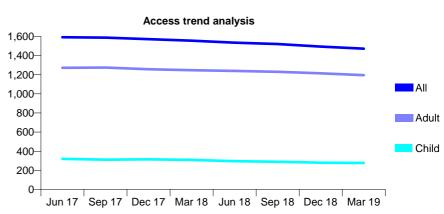
Q54 - Vital Signs At a Glance Contract Report for 909386/0001 - Year end March 2019

Name or company name	MR AN HARGREAVES
Contract type name	GDS Contract
Purpose of contract	General
Contract start date	01/04/2006
Contract end date	

18/19 Contracted general activity (UDA)	4,635
Carry forward general activity (UDA)	39
18/19 Contracted orthodontic activity (UOA)	0
Carry forward orthodontic activity (UOA)	0
Baseline contract value	£135,706.98

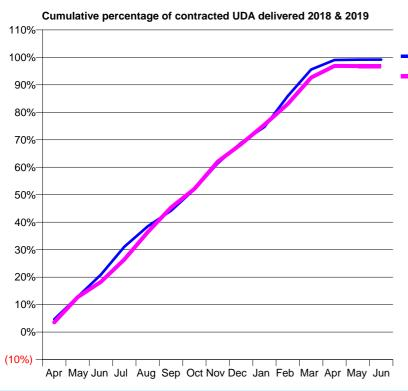
ACCESS*





2019

ACTIVITY



	Adjusted Scheduled Activity (UDA)		
Month	2018	2019	
April	217	166	
May	595	589	
June	970	849	
July	1,440	1,225	
August	1,784	1,686	
September	2,048	2,100	
October	2,409	2,416	
November	2,847	2,875	
December	3,193	3,170	
January	3,462	3,500	
February	3,982	3,850	
March	4,429	4,293	
April	4,590	4,489	
May	4,595	4,487	
June	4,596	4,487	

46.1						
	Quantity	Base Number	Contract	AT	Region	England
% of FP17s for the same patient ID Re-attending within 3 months - Children	14	465	3.0%	9.8%	11.5%	11.8%
% of FP17s for the same patient ID Re-attending within 3 months - Adults	90	1,783	5.0%	14.8%	15.2%	15.7%
% of FP17s for the same patient ID Re-attending between 3 & 9 months - Children	339	465	72.9%	53.3%	60.2%	58.9%
% of FP17s for the same patient ID Re-attending between 3 & 9 months - Adults	1,225	1,783	68.7%	47.6%	51.8%	50.8%
% of FP17s for Band 1 Urgent Courses	51	2,212	2.3%	8.0%	8.1%	9.1%
% of FP17s Relating to Free Repair or Replacements	6	2,212	0.3%	0.7%	0.8%	0.8%
% of FP17s Relating to Continuations	7	2,212	0.3%	0.8%	0.9%	0.9%
% of Patients satisfied with the dentistry they have received	0	0	N/A	91.9%	92.7%	92.5%
% of Patients satisfied with the time they had to wait for an appointment	0	0	N/A	89.6%	87.4%	87.0%

^{*} This is based on patients treated on this contract for their most recent course of treatment.

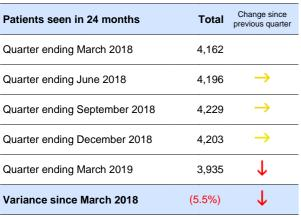


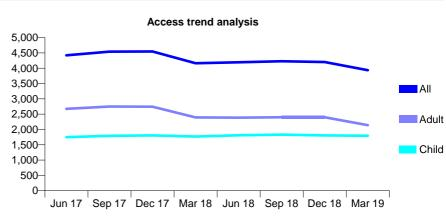
Q54 - Vital Signs At a Glance Contract Report for 913286/0002 - Year end March 2019

Name or company name	Midlands Smile Centres
Contract type name	GDS Contract
Purpose of contract	General
Contract start date	01/04/2006
Contract end date	

18/19 Contracted general activity (UDA)	14,799
Carry forward general activity (UDA)	-226
18/19 Contracted orthodontic activity (UOA)	0
Carry forward orthodontic activity (UOA)	0
Baseline contract value	£371,972.98

ACCESS*

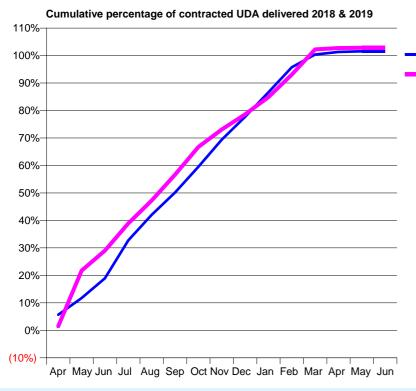




2018

2019

ACTIVITY



	Adjusted Scheduled Act	ivity (UDA)
Month	2018	2019
April	838	226
May	1,739	3,221
June	2,803	4,298
July	4,845	5,763
August	6,223	6,996
September	7,418	8,381
October	8,806	9,877
November	10,270	10,815
December	11,496	11,631
January	12,817	12,562
February	14,169	13,772
March	14,856	15,128
April	14,993	15,205
May	15,025	15,214
June	15,025	15,214

	Quantity	Base Number	Contract	AT	Region	England
% of FP17s for the same patient ID Re-attending within 3 months - Children	156	2,422	6.4%	9.8%	11.5%	11.8%
% of FP17s for the same patient ID Re-attending within 3 months - Adults	506	2,455	20.6%	14.8%	15.2%	15.7%
% of FP17s for the same patient ID Re-attending between 3 & 9 months - Children	1,355	2,422	55.9%	53.3%	60.2%	58.9%
% of FP17s for the same patient ID Re-attending between 3 & 9 months - Adults	966	2,455	39.3%	47.6%	51.8%	50.8%
% of FP17s for Band 1 Urgent Courses	319	4,801	6.6%	8.0%	8.1%	9.1%
% of FP17s Relating to Free Repair or Replacements	6	4,801	0.1%	0.7%	0.8%	0.8%
% of FP17s Relating to Continuations	4	4,801	0.1%	0.8%	0.9%	0.9%
% of Patients satisfied with the dentistry they have received	0	1	N/A	91.9%	92.7%	92.5%
% of Patients satisfied with the time they had to wait for an appointment	1	1	N/A	89.6%	87.4%	87.0%

^{*} This is based on patients treated on this contract for their most recent course of treatment.



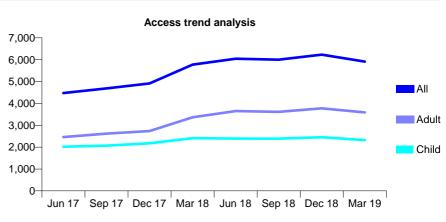
Q54 - Vital Signs At a Glance Contract Report for 913286/0003 - Year end March 2019

Name or company name	Midlands Smile Centres
Contract type name	GDS Contract
Purpose of contract	General
Contract start date	01/04/2006
Contract end date	

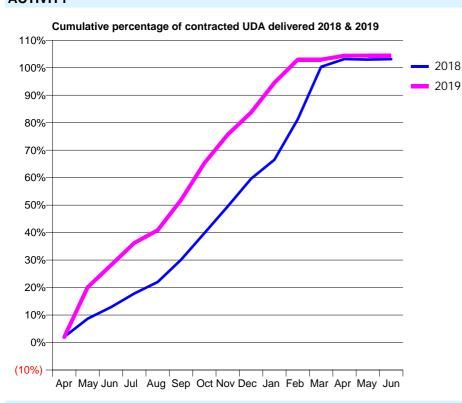
18/19 Contracted general activity (UDA)	13,657
Carry forward general activity (UDA)	-273
18/19 Contracted orthodontic activity (UOA)	0
Carry forward orthodontic activity (UOA)	0
Baseline contract value	£381,524.15

ACCESS*





ACTIVITY



	Adjusted Scheduled Acti	vity (UDA)
Month	2018	2019
April	282	273
May	1,186	2,744
June	1,755	3,839
July	2,436	4,950
August	3,011	5,583
September	4,111	7,081
October	5,435	8,916
November	6,764	10,336
December	8,139	11,431
January	9,087	12,910
February	11,106	14,060
March	13,703	14,060
April	14,089	14,257
May	14,059	14,259
June	14,085	14,259

QUALITY						
	Quantity	Base Number	Contract	AT	Region	England
% of FP17s for the same patient ID Re-attending within 3 months - Children	200	2,542	7.9%	9.8%	11.5%	11.8%
% of FP17s for the same patient ID Re-attending within 3 months - Adults	718	3,429	20.9%	14.8%	15.2%	15.7%
% of FP17s for the same patient ID Re-attending between 3 & 9 months - Children	1,119	2,542	44.0%	53.3%	60.2%	58.9%
% of FP17s for the same patient ID Re-attending between 3 & 9 months - Adults	848	3,429	24.7%	47.6%	51.8%	50.8%
% of FP17s for Band 1 Urgent Courses	832	5,161	16.1%	8.0%	8.1%	9.1%
% of FP17s Relating to Free Repair or Replacements	0	5,161	0.0%	0.7%	0.8%	0.8%
% of FP17s Relating to Continuations	2	5,161	0.0%	0.8%	0.9%	0.9%
% of Patients satisfied with the dentistry they have received	0	0	N/A	91.9%	92.7%	92.5%
% of Patients satisfied with the time they had to wait for an appointment	0	0	N/A	89.6%	87.4%	87.0%

^{*} This is based on patients treated on this contract for their most recent course of treatment.

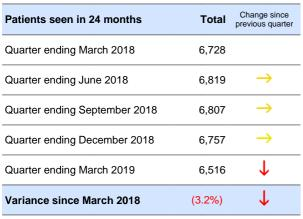


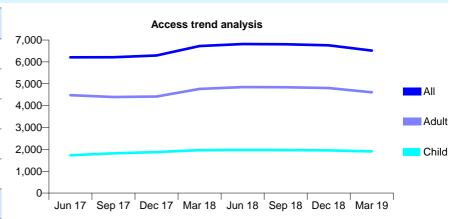
Q54 - Vital Signs At a Glance Contract Report for 913286/0007 - Year end March 2019

Name or company name	Midlands Smile Centres
Contract type name	GDS Contract
Purpose of contract	General
Contract start date	01/04/2009
Contract end date	

18/19 Contracted general activity (UDA)	19,254
Carry forward general activity (UDA)	-162
18/19 Contracted orthodontic activity (UOA)	0
Carry forward orthodontic activity (UOA)	0
Baseline contract value	£492,268.43

ACCESS*

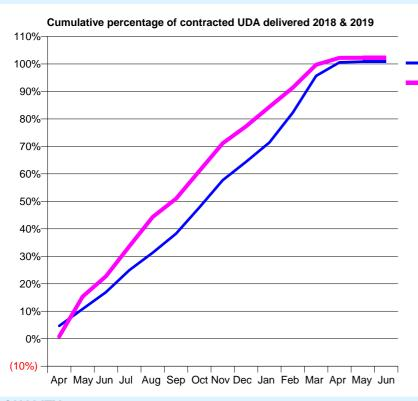




2018

2019

ACTIVITY



	Adjusted Scheduled Acti	vity (UDA)
Month	2018	2019
April	902	162
May	2,080	2,955
June	3,257	4,374
July	4,799	6,474
August	6,023	8,535
September	7,362	9,807
October	9,197	11,755
November	11,113	13,696
December	12,393	14,883
January	13,753	16,248
February	15,844	17,594
March	18,415	19,195
April	19,366	19,676
May	19,416	19,680
June	19,416	19,680

QUALITY

	Quantity	Base Number	Contract	AT	Region	England
% of FP17s for the same patient ID Re-attending within 3 months - Children	224	2,379	9.4%	9.8%	11.5%	11.8%
% of FP17s for the same patient ID Re-attending within 3 months - Adults	1,017	5,736	17.7%	14.8%	15.2%	15.7%
% of FP17s for the same patient ID Re-attending between 3 & 9 months - Children	1,381	2,379	58.0%	53.3%	60.2%	58.9%
% of FP17s for the same patient ID Re-attending between 3 & 9 months - Adults	2,712	5,736	47.3%	47.6%	51.8%	50.8%
% of FP17s for Band 1 Urgent Courses	872	7,949	11.0%	8.0%	8.1%	9.1%
% of FP17s Relating to Free Repair or Replacements	81	7,949	1.0%	0.7%	0.8%	0.8%
% of FP17s Relating to Continuations	26	7,949	0.3%	0.8%	0.9%	0.9%
% of Patients satisfied with the dentistry they have received	1	1	N/A	91.9%	92.7%	92.5%
% of Patients satisfied with the time they had to wait for an appointment	1	1	N/A	89.6%	87.4%	87.0%

^{*} This is based on patients treated on this contract for their most recent course of treatment.

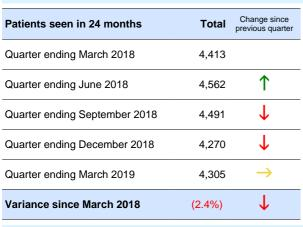


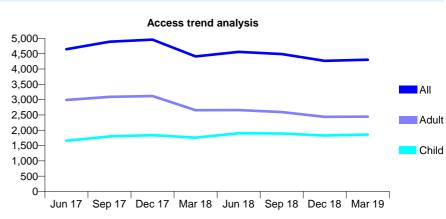
Q54 - Vital Signs At a Glance Contract Report for 913286/0010 - Year end March 2019

Name or company name	Midlands Smile Centres
Contract type name	GDS Contract
Purpose of contract	General
Contract start date	30/04/2013
Contract end date	

18/19 Contracted general activity (UDA)	13,901
Carry forward general activity (UDA)	253
18/19 Contracted orthodontic activity (UOA)	0
Carry forward orthodontic activity (UOA)	0
Baseline contract value	£376,547.89

ACCESS*

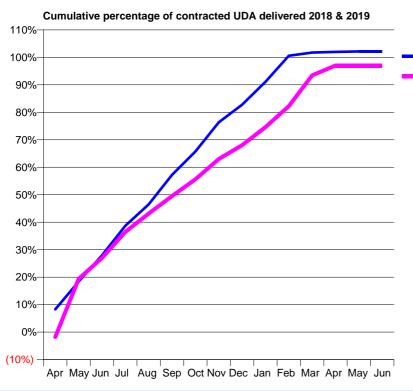




2018

2019

ACTIVITY



	Adjusted Scheduled Activ	ity (UDA)
Month	2018	2019
April	1,109	-253
May	2,459	2,689
June	3,739	3,752
July	5,178	5,064
August	6,224	5,996
September	7,659	6,880
October	8,797	7,728
November	10,217	8,754
December	11,074	9,453
January	12,192	10,369
February	13,464	11,432
March	13,617	12,988
April	13,650	13,487
May	13,673	13,487
June	13,673	13,487

QO/LLITT						
	Quantity	Base Number	Contract	AT	Region	England
% of FP17s for the same patient ID Re-attending within 3 months - Children	164	2,573	6.4%	9.8%	11.5%	11.8%
% of FP17s for the same patient ID Re-attending within 3 months - Adults	375	2,590	14.5%	14.8%	15.2%	15.7%
% of FP17s for the same patient ID Re-attending between 3 & 9 months - Children	1,464	2,573	56.9%	53.3%	60.2%	58.9%
% of FP17s for the same patient ID Re-attending between 3 & 9 months - Adults	1,102	2,590	42.5%	47.6%	51.8%	50.8%
% of FP17s for Band 1 Urgent Courses	455	5,295	8.6%	8.0%	8.1%	9.1%
% of FP17s Relating to Free Repair or Replacements	15	5,295	0.3%	0.7%	0.8%	0.8%
% of FP17s Relating to Continuations	3	5,295	0.1%	0.8%	0.9%	0.9%
% of Patients satisfied with the dentistry they have received	1	1	N/A	91.9%	92.7%	92.5%
% of Patients satisfied with the time they had to wait for an appointment	1	1	N/A	89.6%	87.4%	87.0%

^{*} This is based on patients treated on this contract for their most recent course of treatment.

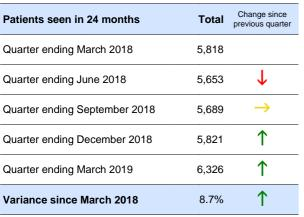


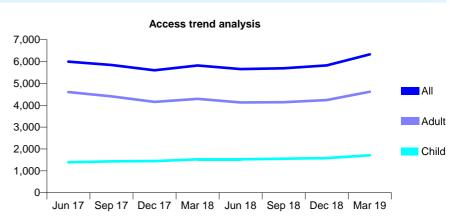
Q54 - Vital Signs At a Glance Contract Report for 913286/0011 - Year end March 2019

Name or company name	Midlands Smile Centres
Contract type name	GDS Contract
Purpose of contract	General
Contract start date	01/07/2013
Contract end date	

18/19 Contracted general activity (UDA)	15,442
Carry forward general activity (UDA)	-252
18/19 Contracted orthodontic activity (UOA)	0
Carry forward orthodontic activity (UOA)	0
Baseline contract value	£350,046.47

ACCESS*

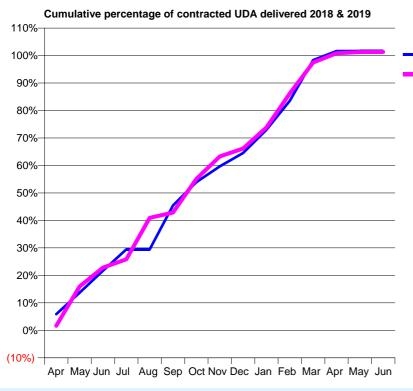




2018

2019

ACTIVITY



	Adjusted Scheduled Acti	vity (UDA)
Month	2018	2019
April	908	252
May	2,117	2,467
June	3,349	3,523
July	4,549	3,992
August	4,549	6,321
September	7,015	6,616
October	8,329	8,511
November	9,214	9,770
December	9,961	10,216
January	11,267	11,401
February	12,898	13,314
March	15,186	15,052
April	15,693	15,573
May	15,694	15,631
June	15,694	15,644

	Quantity	Base Number	Contract	AT	Region	England
% of FP17s for the same patient ID Re-attending within 3 months - Children	146	2,139	6.8%	9.8%	11.5%	11.8%
% of FP17s for the same patient ID Re-attending within 3 months - Adults	729	5,507	13.2%	14.8%	15.2%	15.7%
% of FP17s for the same patient ID Re-attending between 3 & 9 months - Children	1,038	2,139	48.5%	53.3%	60.2%	58.9%
% of FP17s for the same patient ID Re-attending between 3 & 9 months - Adults	2,114	5,507	38.4%	47.6%	51.8%	50.8%
% of FP17s for Band 1 Urgent Courses	986	7,696	12.8%	8.0%	8.1%	9.1%
% of FP17s Relating to Free Repair or Replacements	11	7,696	0.1%	0.7%	0.8%	0.8%
% of FP17s Relating to Continuations	10	7,696	0.1%	0.8%	0.9%	0.9%
% of Patients satisfied with the dentistry they have received	0	0	N/A	91.9%	92.7%	92.5%
% of Patients satisfied with the time they had to wait for an appointment	0	0	N/A	89.6%	87.4%	87.0%

^{*} This is based on patients treated on this contract for their most recent course of treatment.

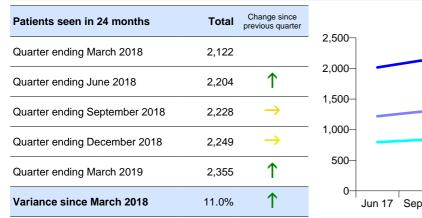


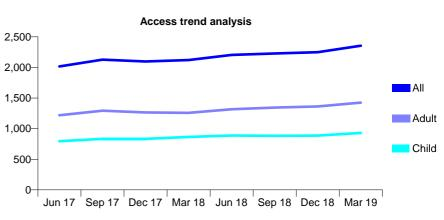
Q54 - Vital Signs At a Glance Contract Report for 913618/0001 - Year end March 2019

Name or company name	Mere Green Dental
Contract type name	GDS Contract
Purpose of contract	General and Orthodontic
Contract start date	01/04/2006
Contract end date	

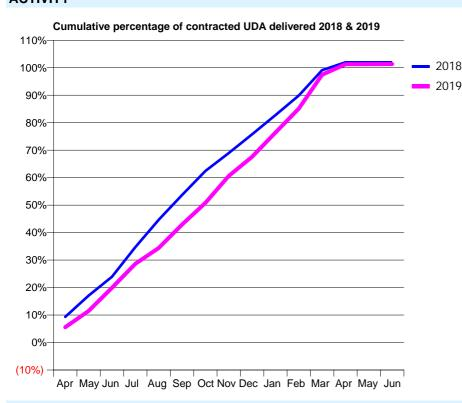
18/19 Contracted general activity (UDA)	5,306
Carry forward general activity (UDA)	-104
18/19 Contracted orthodontic activity (UOA)	959
Carry forward orthodontic activity (UOA)	-19
Baseline contract value	£198,071.83

ACCESS*





ACTIVITY



	Adjusted Scheduled Activity (UDA)			
Month	2018	2019		
April	495	297		
May	908	610		
June	1,270	1,057		
July	1,840	1,520		
August	2,370	1,826		
September	2,847	2,277		
October	3,312	2,695		
November	3,658	3,217		
December	4,020	3,585		
January	4,391	4,055		
February	4,768	4,517		
March	5,259	5,170		
April	5,409	5,374		
May	5,409	5,375		
June	5,411	5,376		

QUALITY Quantity **Base Number** Contract ΑT Region **England** 9.8% % of FP17s for the same patient ID Re-attending within 3 months - Children 6.5% 11.5% 11.8% 95 1,453 % of FP17s for the same patient ID Re-attending within 3 months - Adults 219 1,790 12.2% 14.8% 15.2% 15.7% % of FP17s for the same patient ID Re-attending between 3 $\&\,9$ months - Children 60.2% 727 1,453 50.0% 53.3% 58.9% % of FP17s for the same patient ID Re-attending between 3 & 9 months - Adults 887 1,790 49.6% 47.6% 51.8% 50.8% % of FP17s for Band 1 Urgent Courses 239 3,036 7.9% 8.0% 8.1% 9.1% % of FP17s Relating to Free Repair or Replacements 0.3% 0.7% 0.8% 8 3,036 0.8% % of FP17s Relating to Continuations 9 3.036 0.3% 0.8% 0.9% 0.9% % of Patients satisfied with the dentistry they have received 3 N/A 91.9% 92.7% 92.5% 3 % of Patients satisfied with the time they had to wait for an appointment 2 N/A 89.6% 87.4% 87.0%

^{*} This is based on patients treated on this contract for their most recent course of treatment.



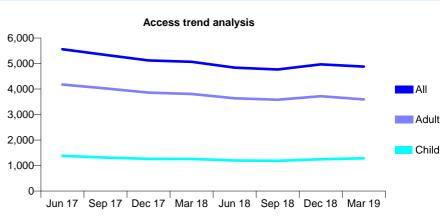
Q54 - Vital Signs At a Glance Contract Report for 921025/0001 - Year end March 2019

Name or company name	OHC Dental Practice Partnership
Contract type name	GDS Contract
Purpose of contract	General
Contract start date	06/04/2007
Contract end date	

18/19 Contracted general activity (UDA)	17,992
Carry forward general activity (UDA)	411
18/19 Contracted orthodontic activity (UOA)	0
Carry forward orthodontic activity (UOA)	0
Baseline contract value	£424,953.86

ACCESS*

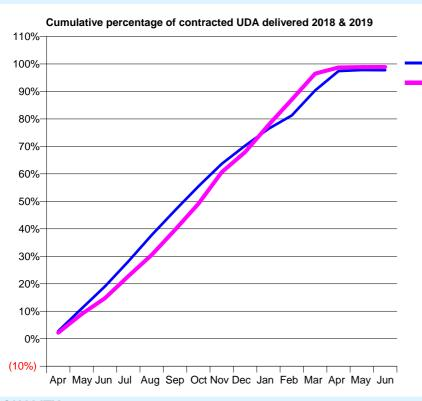




2018

2019

ACTIVITY



	Adjusted Scheduled Activ	vity (UDA)
Month	2018	2019
April	500	396
May	1,971	1,612
June	3,426	2,658
July	5,056	4,091
August	6,786	5,491
September	8,402	7,126
October	9,976	8,831
November	11,452	10,910
December	12,635	12,212
January	13,744	13,986
February	14,621	15,658
March	16,255	17,358
April	17,522	17,761
May	17,592	17,786
June	17,580	17,789

QUALITY

	Quantity	Base Number	Contract	AT	Region	England
% of FP17s for the same patient ID Re-attending within 3 months - Children	125	1,791	7.0%	9.8%	11.5%	11.8%
% of FP17s for the same patient ID Re-attending within 3 months - Adults	875	5,188	16.9%	14.8%	15.2%	15.7%
% of FP17s for the same patient ID Re-attending between 3 & 9 months - Children	869	1,791	48.5%	53.3%	60.2%	58.9%
% of FP17s for the same patient ID Re-attending between 3 & 9 months - Adults	2,389	5,188	46.0%	47.6%	51.8%	50.8%
% of FP17s for Band 1 Urgent Courses	254	6,724	3.8%	8.0%	8.1%	9.1%
% of FP17s Relating to Free Repair or Replacements	281	6,724	4.2%	0.7%	0.8%	0.8%
% of FP17s Relating to Continuations	99	6,724	1.5%	0.8%	0.9%	0.9%
% of Patients satisfied with the dentistry they have received	0	0	N/A	91.9%	92.7%	92.5%
% of Patients satisfied with the time they had to wait for an appointment	0	0	N/A	89.6%	87.4%	87.0%

^{*} This is based on patients treated on this contract for their most recent course of treatment.

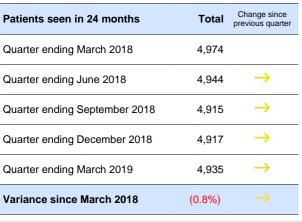


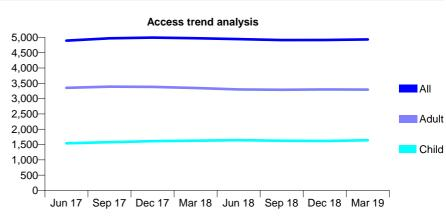
Q54 - Vital Signs At a Glance Contract Report for 921408/0001 - Year end March 2019

Name or company name	MRS AK KHATKAR
Contract type name	GDS Contract
Purpose of contract	General
Contract start date	01/04/2006
Contract end date	

18/19 Contracted general activity (UDA)	8,640
Carry forward general activity (UDA)	-135
18/19 Contracted orthodontic activity (UOA)	0
Carry forward orthodontic activity (UOA)	0
Baseline contract value	£212,488.99

ACCESS*

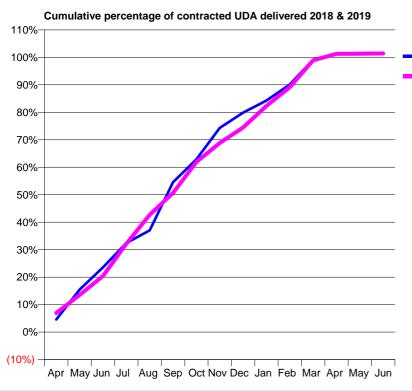




2018

2019

ACTIVITY



Adjusted Scheduled Activ	ity (UDA)
2018	2019
398	600
1,337	1,169
2,034	1,762
2,800	2,778
3,199	3,690
4,712	4,375
5,433	5,347
6,420	5,947
6,900	6,434
7,280	7,111
7,786	7,699
8,563	8,546
8,754	8,750
8,771	8,752
8,776	8,763
	2018 398 1,337 2,034 2,800 3,199 4,712 5,433 6,420 6,900 7,280 7,786 8,563 8,754 8,771

QO/LETT 1						
	Quantity	Base Number	Contract	AT	Region	England
% of FP17s for the same patient ID Re-attending within 3 months - Children	116	2,345	4.9%	9.8%	11.5%	11.8%
% of FP17s for the same patient ID Re-attending within 3 months - Adults	336	3,496	9.6%	14.8%	15.2%	15.7%
% of FP17s for the same patient ID Re-attending between 3 & 9 months - Children	1,507	2,345	64.3%	53.3%	60.2%	58.9%
% of FP17s for the same patient ID Re-attending between 3 & 9 months - Adults	1,395	3,496	39.9%	47.6%	51.8%	50.8%
% of FP17s for Band 1 Urgent Courses	290	5,008	5.8%	8.0%	8.1%	9.1%
% of FP17s Relating to Free Repair or Replacements	25	5,008	0.5%	0.7%	0.8%	0.8%
% of FP17s Relating to Continuations	18	5,008	0.4%	0.8%	0.9%	0.9%
% of Patients satisfied with the dentistry they have received	0	0	N/A	91.9%	92.7%	92.5%
% of Patients satisfied with the time they had to wait for an appointment	0	0	N/A	89.6%	87.4%	87.0%

^{*} This is based on patients treated on this contract for their most recent course of treatment.



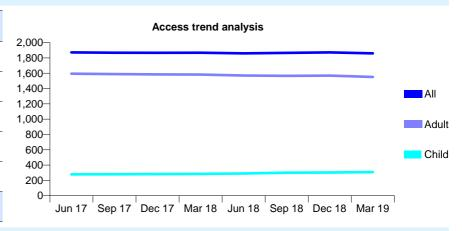
Q54 - Vital Signs At a Glance Contract Report for 924822/0002 - Year end March 2019

Name or company name	Rai Dental Surgery
Contract type name	GDS Contract
Purpose of contract	General
Contract start date	28/01/2013
Contract end date	

18/19 Contracted general activity (UDA)	6,238
Carry forward general activity (UDA)	-124
18/19 Contracted orthodontic activity (UOA)	0
Carry forward orthodontic activity (UOA)	0
Baseline contract value	£183,563.03

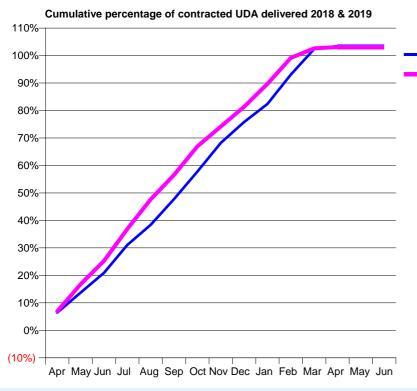
ACCESS*

Patients seen in 24 months	Total	Change since previous quarter
Quarter ending March 2018	1,868	
Quarter ending June 2018	1,860	\rightarrow
Quarter ending September 2018	1,866	\rightarrow
Quarter ending December 2018	1,872	\rightarrow
Quarter ending March 2019	1,860	\rightarrow
Variance since March 2018	(0.4%)	\rightarrow



2019

ACTIVITY



Adjusted Scheduled Activity (UDA)			
Month	2018	2019	
April	402	432	
May	858	1,049	
June	1,304	1,575	
July	1,939	2,302	
August	2,395	2,973	
September	2,978	3,527	
October	3,603	4,176	
November	4,255	4,626	
December	4,728	5,074	
January	5,139	5,594	
February	5,805	6,185	
March	6,385	6,401	
April	6,451	6,429	
May	6,451	6,429	
June	6,451	6,429	

1.5						
	Quantity	Base Number	Contract	AT	Region	England
% of FP17s for the same patient ID Re-attending within 3 months - Children	21	514	4.1%	9.8%	11.5%	11.8%
% of FP17s for the same patient ID Re-attending within 3 months - Adults	359	2,594	13.8%	14.8%	15.2%	15.7%
% of FP17s for the same patient ID Re-attending between 3 & 9 months - Children	365	514	71.0%	53.3%	60.2%	58.9%
% of FP17s for the same patient ID Re-attending between 3 & 9 months - Adults	1,775	2,594	68.4%	47.6%	51.8%	50.8%
% of FP17s for Band 1 Urgent Courses	107	3,099	3.5%	8.0%	8.1%	9.1%
% of FP17s Relating to Free Repair or Replacements	34	3,099	1.1%	0.7%	0.8%	0.8%
% of FP17s Relating to Continuations	27	3,099	0.9%	0.8%	0.9%	0.9%
% of Patients satisfied with the dentistry they have received	1	1	N/A	91.9%	92.7%	92.5%
% of Patients satisfied with the time they had to wait for an appointment	1	1	N/A	89.6%	87.4%	87.0%

^{*} This is based on patients treated on this contract for their most recent course of treatment.



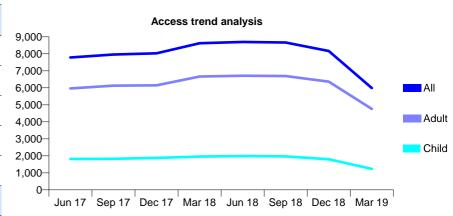
Q54 - Vital Signs At a Glance Contract Report for 925829/0005 - Year end March 2019

Name or company name	MR KS AULAK
Contract type name	PDS Plus Contract
Purpose of contract	General
Contract start date	01/09/2010
Contract end date	31/10/2018

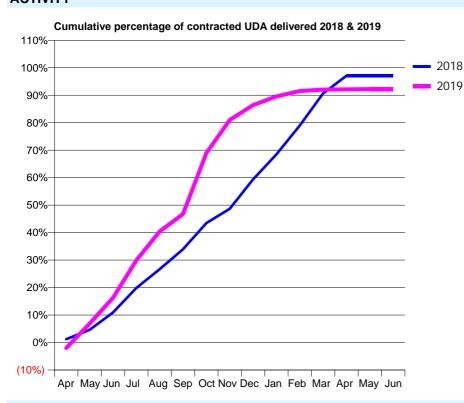
18/19 Contracted general activity (UDA)	12,833
Carry forward general activity (UDA)	639
18/19 Contracted orthodontic activity (UOA)	0
Carry forward orthodontic activity (UOA)	0
Baseline contract value	£188,963.65

ACCESS*

Patients seen in 24 months	Total	Change since previous quarter
Quarter ending March 2018	8,622	
Quarter ending June 2018	8,700	\rightarrow
Quarter ending September 2018	8,666	\rightarrow
Quarter ending December 2018	8,167	1
Quarter ending March 2019	5,992	1
Variance since March 2018	(30.5%)	1



ACTIVITY



	Adjusted Scheduled Activ	vity (UDA)
Month	2018	2019
April	265	-259
May	1,017	882
June	2,399	2,085
July	4,369	3,836
August	5,876	5,189
September	7,467	5,999
October	9,567	8,848
November	10,714	10,393
December	13,064	11,089
January	15,068	11,494
February	17,380	11,744
March	19,946	11,811
April	21,356	11,823
May	21,357	11,834
June	21,357	11,834

QUALITY						
	Quantity	Base Number	Contract	AT	Region	England
% of FP17s for the same patient ID Re-attending within 3 months - Children	92	1,306	7.0%	9.8%	11.5%	11.8%
% of FP17s for the same patient ID Re-attending within 3 months - Adults	634	4,391	14.4%	14.8%	15.2%	15.7%
% of FP17s for the same patient ID Re-attending between 3 & 9 months - Children	516	1,306	39.5%	53.3%	60.2%	58.9%
% of FP17s for the same patient ID Re-attending between 3 & 9 months - Adults	1,371	4,391	31.2%	47.6%	51.8%	50.8%
% of FP17s for Band 1 Urgent Courses	944	5,214	18.1%	8.0%	8.1%	9.1%
% of FP17s Relating to Free Repair or Replacements	20	5,214	0.4%	0.7%	0.8%	0.8%
% of FP17s Relating to Continuations	75	5,214	1.4%	0.8%	0.9%	0.9%
% of Patients satisfied with the dentistry they have received	3	3	N/A	91.9%	92.7%	92.5%
% of Patients satisfied with the time they had to wait for an appointment	3	3	N/A	89.6%	87.4%	87.0%

^{*} This is based on patients treated on this contract for their most recent course of treatment.

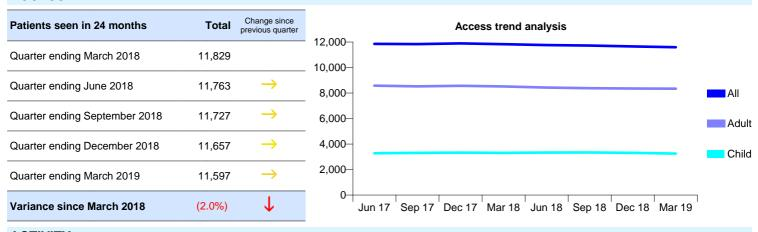


Q54 - Vital Signs At a Glance Contract Report for 927724/0002 - Year end March 2019

Name or company name	Thandi, Chana, & Dehal Dental Surgery
Contract type name	GDS Contract
Purpose of contract	General
Contract start date	01/04/2006
Contract end date	

18/19 Contracted general activity (UDA)	37,097
Carry forward general activity (UDA)	0
18/19 Contracted orthodontic activity (UOA)	0
Carry forward orthodontic activity (UOA)	0
Baseline contract value	£1,004,040.08

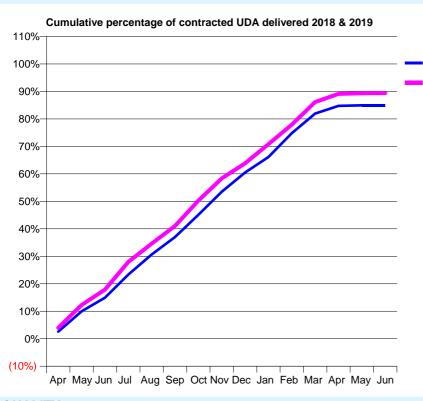
ACCESS*



2018

2019

ACTIVITY



	Adjusted Scheduled Acti	vity (UDA)
Month	2018	2019
April	959	1,492
May	3,703	4,553
June	5,538	6,629
July	8,656	10,366
August	11,371	12,840
September	13,728	15,225
October	16,734	18,641
November	19,838	21,642
December	22,427	23,668
January	24,525	26,277
February	27,751	28,900
March	30,399	31,954
April	31,429	33,055
May	31,507	33,144
June	31,511	33,159

QUALITY

	Quantity	Base Number	Contract	AT	Region	England
% of FP17s for the same patient ID Re-attending within 3 months - Children	183	3,837	4.8%	9.8%	11.5%	11.8%
% of FP17s for the same patient ID Re-attending within 3 months - Adults	1,023	9,251	11.1%	14.8%	15.2%	15.7%
% of FP17s for the same patient ID Re-attending between 3 & 9 months - Children	1,878	3,837	48.9%	53.3%	60.2%	58.9%
% of FP17s for the same patient ID Re-attending between 3 & 9 months - Adults	4,003	9,251	43.3%	47.6%	51.8%	50.8%
% of FP17s for Band 1 Urgent Courses	686	13,152	5.2%	8.0%	8.1%	9.1%
% of FP17s Relating to Free Repair or Replacements	104	13,152	0.8%	0.7%	0.8%	0.8%
% of FP17s Relating to Continuations	76	13,152	0.6%	0.8%	0.9%	0.9%
% of Patients satisfied with the dentistry they have received	1	1	N/A	91.9%	92.7%	92.5%
% of Patients satisfied with the time they had to wait for an appointment	0	1	N/A	89.6%	87.4%	87.0%

^{*} This is based on patients treated on this contract for their most recent course of treatment.

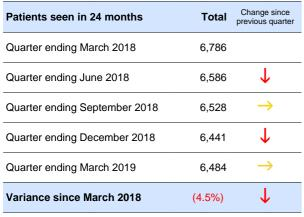


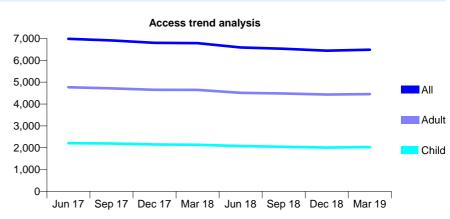
Q54 - Vital Signs At a Glance Contract Report for 931152/0001 - Year end March 2019

Name or company name	MR TS MAROK
Contract type name	GDS Contract
Purpose of contract	General and Orthodontic
Contract start date	01/04/2006
Contract end date	

18/19 Contracted general activity (UDA)	22,662
Carry forward general activity (UDA)	149
18/19 Contracted orthodontic activity (UOA)	20
Carry forward orthodontic activity (UOA)	0
Baseline contract value	£571,872.81

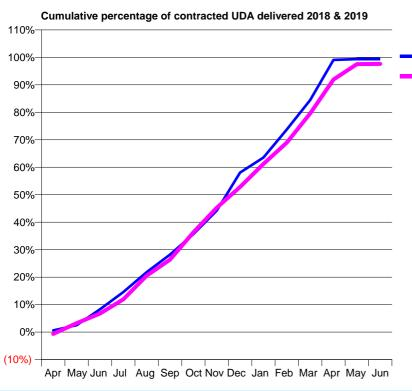
ACCESS*





2019

ACTIVITY



Adjusted Scheduled Activity (UI		
2018	2019	
139	-149	
570	735	
1,880	1,524	
3,302	2,703	
4,947	4,653	
6,395	5,978	
8,083	8,230	
10,024	10,261	
13,155	11,972	
14,397	13,866	
16,713	15,631	
19,128	18,024	
22,443	20,835	
22,511	22,099	
22,513	22,119	
	2018 139 570 1,880 3,302 4,947 6,395 8,083 10,024 13,155 14,397 16,713 19,128 22,443 22,511	

QUALITY

QO/LLITT						
	Quantity	Base Number	Contract	AT	Region	England
% of FP17s for the same patient ID Re-attending within 3 months - Children	233	2,986	7.8%	9.8%	11.5%	11.8%
% of FP17s for the same patient ID Re-attending within 3 months - Adults	595	5,705	10.4%	14.8%	15.2%	15.7%
% of FP17s for the same patient ID Re-attending between 3 & 9 months - Children	1,835	2,986	61.5%	53.3%	60.2%	58.9%
% of FP17s for the same patient ID Re-attending between 3 & 9 months - Adults	3,296	5,705	57.8%	47.6%	51.8%	50.8%
% of FP17s for Band 1 Urgent Courses	380	8,668	4.4%	8.0%	8.1%	9.1%
% of FP17s Relating to Free Repair or Replacements	99	8,668	1.1%	0.7%	0.8%	0.8%
% of FP17s Relating to Continuations	22	8,668	0.3%	0.8%	0.9%	0.9%
% of Patients satisfied with the dentistry they have received	1	1	N/A	91.9%	92.7%	92.5%
% of Patients satisfied with the time they had to wait for an appointment	1	1	N/A	89.6%	87.4%	87.0%

^{*} This is based on patients treated on this contract for their most recent course of treatment.



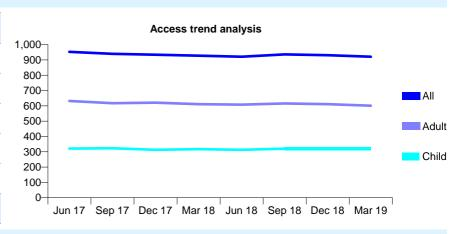
Q54 - Vital Signs At a Glance Contract Report for 931446/0001 - Year end March 2019

Name or company name	MR WW YIP
Contract type name	GDS Contract
Purpose of contract	General
Contract start date	01/04/2006
Contract end date	

18/19 Contracted general activity (UDA)	3,873
Carry forward general activity (UDA)	0
18/19 Contracted orthodontic activity (UOA)	0
Carry forward orthodontic activity (UOA)	0
Baseline contract value	£97,239.97

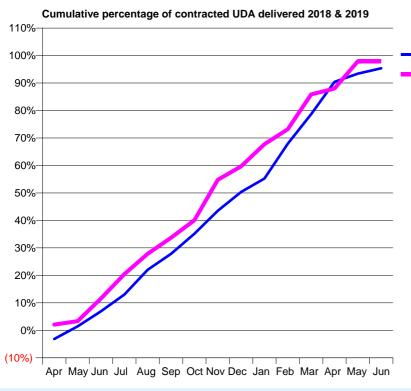
ACCESS*

Patients seen in 24 months	Total	Change since previous quarter
Quarter ending March 2018	928	
Quarter ending June 2018	921	\rightarrow
Quarter ending September 2018	936	\rightarrow
Quarter ending December 2018	931	\rightarrow
Quarter ending March 2019	921	1
Variance since March 2018	(0.8%)	\rightarrow



2019

ACTIVITY



	Adjusted Scheduled Activity (UDA)			
Month	2018	2019		
April	-123	81		
May	56	129		
June	268	449		
July	504	791		
August	853	1,080		
September	1,077	1,304		
October	1,362	1,551		
November	1,685	2,120		
December	1,950	2,311		
January	2,140	2,623		
February	2,632	2,835		
March	3,045	3,325		
April	3,502	3,407		
May	3,618	3,793		
June	3,694	3,793		

1						
	Quantity	Base Number	Contract	AT	Region	England
% of FP17s for the same patient ID Re-attending within 3 months - Children	55	521	10.6%	9.8%	11.5%	11.8%
% of FP17s for the same patient ID Re-attending within 3 months - Adults	260	1,056	24.6%	14.8%	15.2%	15.7%
% of FP17s for the same patient ID Re-attending between 3 & 9 months - Children	322	521	61.8%	53.3%	60.2%	58.9%
% of FP17s for the same patient ID Re-attending between 3 & 9 months - Adults	542	1,056	51.3%	47.6%	51.8%	50.8%
% of FP17s for Band 1 Urgent Courses	226	1,501	15.1%	8.0%	8.1%	9.1%
% of FP17s Relating to Free Repair or Replacements	0	1,501	0.0%	0.7%	0.8%	0.8%
% of FP17s Relating to Continuations	45	1,501	3.0%	0.8%	0.9%	0.9%
% of Patients satisfied with the dentistry they have received	0	0	N/A	91.9%	92.7%	92.5%
% of Patients satisfied with the time they had to wait for an appointment	0	0	N/A	89.6%	87.4%	87.0%

^{*} This is based on patients treated on this contract for their most recent course of treatment.



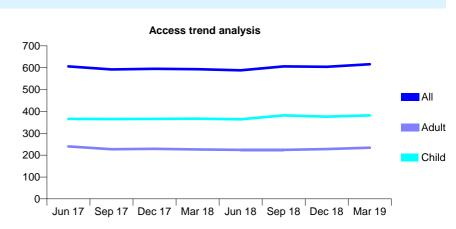
Q54 - Vital Signs At a Glance Contract Report for 936448/0001 - Year end March 2019

Name or company name	MR SW PIPE
Contract type name	GDS Contract
Purpose of contract	General
Contract start date	01/04/2006
Contract and data	

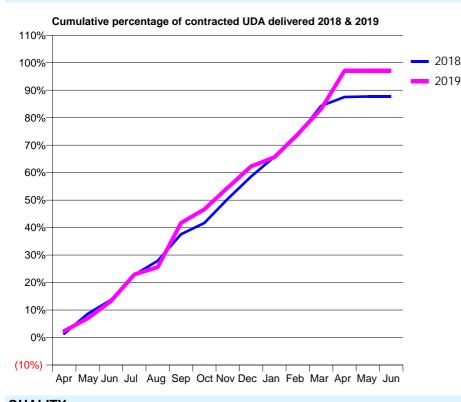
18/19 Contracted general activity (UDA)	1,050
Carry forward general activity (UDA)	0
18/19 Contracted orthodontic activity (UOA)	0
Carry forward orthodontic activity (UOA)	0
Baseline contract value	£26,611.86

ACCESS*

Patients seen in 24 months	Total	Change since previous quarter
Quarter ending March 2018	593	
Quarter ending June 2018	588	\rightarrow
Quarter ending September 2018	606	1
Quarter ending December 2018	604	\rightarrow
Quarter ending March 2019	616	\rightarrow
Variance since March 2018	3.9%	↑



ACTIVITY



Adjusted Scheduled Activity (UDA)		
Month	2018	2019
April	16	25
May	99	73
June	157	139
July	262	241
August	321	269
September	432	438
October	479	490
November	580	573
December	673	654
January	756	689
February	846	777
March	969	873
April	1,007	1,019
May	1,009	1,019
June	1,009	1,019

QUALITY Quantity **Base Number** Contract ΑT Region **England** 9.8% % of FP17s for the same patient ID Re-attending within 3 months - Children 507 2.8% 11.5% 11.8% 14 15.7% % of FP17s for the same patient ID Re-attending within 3 months - Adults 12 191 6.3% 14.8% 15.2% % of FP17s for the same patient ID Re-attending between 3 & 9 months - Children 60.2% 58.9% 292 507 57.6% 53.3% % of FP17s for the same patient ID Re-attending between 3 & 9 months - Adults 104 191 54.5% 47.6% 51.8% 50.8% % of FP17s for Band 1 Urgent Courses 1 742 0.1% 8.0% 8.1% 9.1% % of FP17s Relating to Free Repair or Replacements 742 0.7% 0.8% 1 0.1% 0.8% % of FP17s Relating to Continuations 0 742 0.0% 0.8% 0.9% 0.9% % of Patients satisfied with the dentistry they have received 0 0 N/A 91.9% 92.7% 92.5% % of Patients satisfied with the time they had to wait for an appointment 0 N/A 89.6% 87.4% 87.0%

^{*} This is based on patients treated on this contract for their most recent course of treatment.

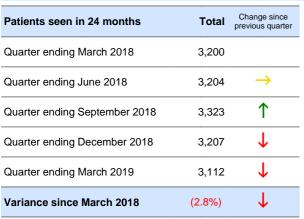


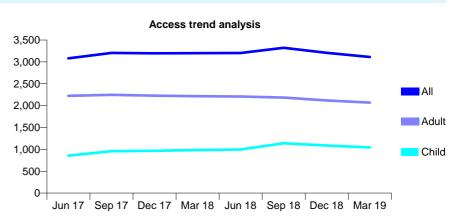
Q54 - Vital Signs At a Glance Contract Report for 936596/0001 - Year end March 2019

Name or company name	MR M ASGHARI TAVANEI GILANI
Contract type name	GDS Contract
Purpose of contract	General
Contract start date	01/04/2006
Contract end date	

18/19 Contracted general activity (UDA)	9,921
Carry forward general activity (UDA)	-198
18/19 Contracted orthodontic activity (UOA)	0
Carry forward orthodontic activity (UOA)	0
Baseline contract value	£285,057.15

ACCESS*

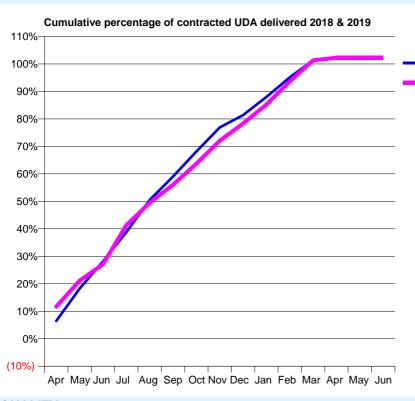




2018

2019

ACTIVITY



Adjusted Scheduled	Activity (UDA)
2018	2019
639	1,162
1,808	2,095
2,789	2,688
3,849	4,098
5,008	4,910
5,854	5,557
6,758	6,321
7,628	7,146
8,075	7,770
8,728	8,453
9,437	9,290
10,052	10,050
10,152	10,144
10,154	10,145
10,154	10,145
	2018 639 1,808 2,789 3,849 5,008 5,854 6,758 7,628 8,075 8,728 9,437 10,052 10,152 10,154

QUALITY

	Quantity	Base Number	Contract	AT	Region	England
% of FP17s for the same patient ID Re-attending within 3 months - Children	91	1,590	5.7%	9.8%	11.5%	11.8%
% of FP17s for the same patient ID Re-attending within 3 months - Adults	384	2,690	14.3%	14.8%	15.2%	15.7%
% of FP17s for the same patient ID Re-attending between 3 & 9 months - Children	817	1,590	51.4%	53.3%	60.2%	58.9%
% of FP17s for the same patient ID Re-attending between 3 & 9 months - Adults	1,270	2,690	47.2%	47.6%	51.8%	50.8%
% of FP17s for Band 1 Urgent Courses	339	4,268	7.9%	8.0%	8.1%	9.1%
% of FP17s Relating to Free Repair or Replacements	5	4,268	0.1%	0.7%	0.8%	0.8%
% of FP17s Relating to Continuations	3	4,268	0.1%	0.8%	0.9%	0.9%
% of Patients satisfied with the dentistry they have received	1	1	N/A	91.9%	92.7%	92.5%
% of Patients satisfied with the time they had to wait for an appointment	1	1	N/A	89.6%	87.4%	87.0%

^{*} This is based on patients treated on this contract for their most recent course of treatment.



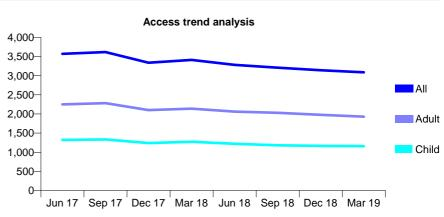
Q54 - Vital Signs At a Glance Contract Report for 938181/0001 - Year end March 2019

Name or company name	MR SS ATTHI
Contract type name	GDS Contract
Purpose of contract	General and Orthodontic
Contract start date	01/04/2006
Contract end date	

18/19 Contracted general activity (UDA)	11,107
Carry forward general activity (UDA)	-222
18/19 Contracted orthodontic activity (UOA)	587
Carry forward orthodontic activity (UOA)	-11
Baseline contract value	£383,750.83

ACCESS*

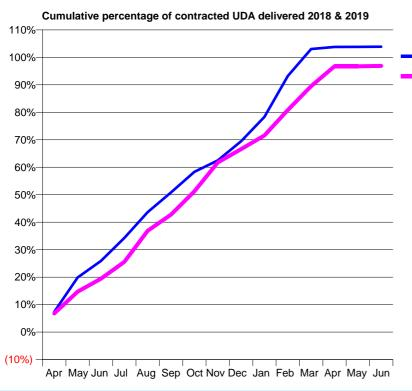




2018

2019

ACTIVITY



Adjusted Scheduled Activity (UDA)				
2018	2019			
821	757			
2,208	1,636			
2,878	2,159			
3,808	2,838			
4,851	4,097			
5,645	4,751			
6,479	5,691			
6,938	6,856			
7,714	7,394			
8,700	7,949			
10,350	8,976			
11,443	9,942			
11,527	10,744			
11,530	10,744			
11,537	10,759			
	2018 821 2,208 2,878 3,808 4,851 5,645 6,479 6,938 7,714 8,700 10,350 11,443 11,527 11,530			

407.						
	Quantity	Base Number	Contract	AT	Region	England
% of FP17s for the same patient ID Re-attending within 3 months - Children	88	1,364	6.5%	9.8%	11.5%	11.8%
% of FP17s for the same patient ID Re-attending within 3 months - Adults	291	1,963	14.8%	14.8%	15.2%	15.7%
% of FP17s for the same patient ID Re-attending between 3 & 9 months - Children	550	1,364	40.3%	53.3%	60.2%	58.9%
% of FP17s for the same patient ID Re-attending between 3 & 9 months - Adults	629	1,963	32.0%	47.6%	51.8%	50.8%
% of FP17s for Band 1 Urgent Courses	776	3,484	22.3%	8.0%	8.1%	9.1%
% of FP17s Relating to Free Repair or Replacements	4	3,484	0.1%	0.7%	0.8%	0.8%
% of FP17s Relating to Continuations	10	3,484	0.3%	0.8%	0.9%	0.9%
% of Patients satisfied with the dentistry they have received	0	0	N/A	91.9%	92.7%	92.5%
% of Patients satisfied with the time they had to wait for an appointment	0	0	N/A	89.6%	87.4%	87.0%

^{*} This is based on patients treated on this contract for their most recent course of treatment.

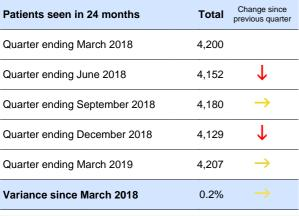


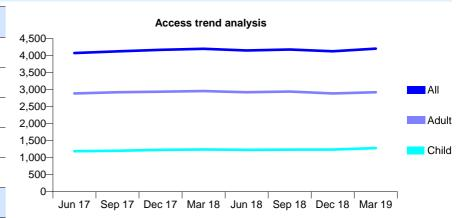
Q54 - Vital Signs At a Glance Contract Report for 942243/0001 - Year end March 2019

Name or company name	MR KS RATRA
Contract type name	GDS Contract
Purpose of contract	General
Contract start date	01/04/2006
Contract end date	

18/19 Contracted general activity (UDA)	12,456
Carry forward general activity (UDA)	153
18/19 Contracted orthodontic activity (UOA)	0
Carry forward orthodontic activity (UOA)	0
Baseline contract value	£306,244.75

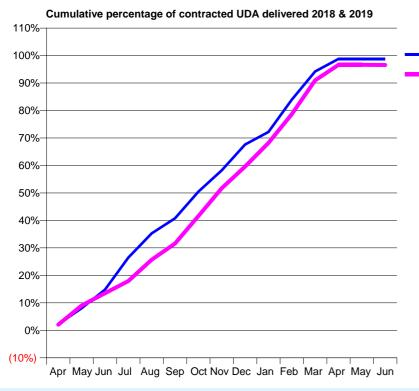
ACCESS*





2019

ACTIVITY



Adjusted Scheduled Activity (UDA)					
Month	2018	2019			
April	272	256			
May	1,006	1,124			
June	1,844	1,681			
July	3,297	2,231			
August	4,394	3,202			
September	5,077	3,935			
October	6,287	5,180			
November	7,252	6,441			
December	8,422	7,424			
January	8,992	8,493			
February	10,458	9,802			
March	11,732	11,332			
April	12,302	12,035			
May	12,302	12,035			
June	12,302	12,026			

	Quantity	Base Number	Contract	AT	Region	England
% of FP17s for the same patient ID Re-attending within 3 months - Children	126	1,743	7.2%	9.8%	11.5%	11.8%
% of FP17s for the same patient ID Re-attending within 3 months - Adults	736	3,871	19.0%	14.8%	15.2%	15.7%
% of FP17s for the same patient ID Re-attending between 3 & 9 months - Children	920	1,743	52.8%	53.3%	60.2%	58.9%
% of FP17s for the same patient ID Re-attending between 3 & 9 months - Adults	1,873	3,871	48.4%	47.6%	51.8%	50.8%
% of FP17s for Band 1 Urgent Courses	474	4,954	9.6%	8.0%	8.1%	9.1%
% of FP17s Relating to Free Repair or Replacements	90	4,954	1.8%	0.7%	0.8%	0.8%
% of FP17s Relating to Continuations	55	4,954	1.1%	0.8%	0.9%	0.9%
% of Patients satisfied with the dentistry they have received	1	1	N/A	91.9%	92.7%	92.5%
% of Patients satisfied with the time they had to wait for an appointment	1	1	N/A	89.6%	87.4%	87.0%

^{*} This is based on patients treated on this contract for their most recent course of treatment.



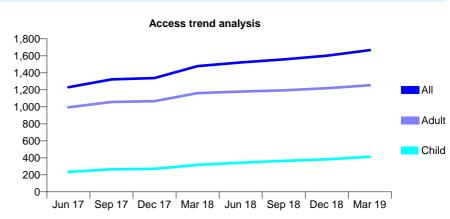
Q54 - Vital Signs At a Glance Contract Report for 943630/0001 - Year end March 2019

Name or company name	MS HJ WAHEED
Contract type name	GDS Contract
Purpose of contract	General
Contract start date	01/10/2015
Contract and date	

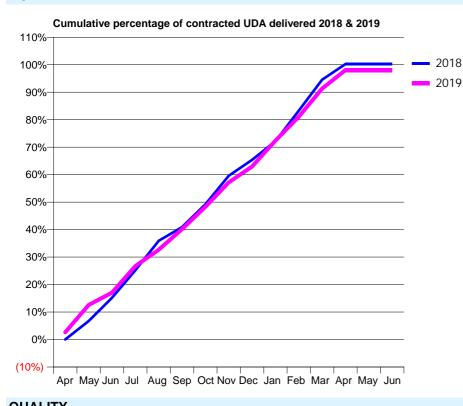
18/19 Contracted general activity (UDA)	3,820
Carry forward general activity (UDA)	-10
18/19 Contracted orthodontic activity (UOA)	0
Carry forward orthodontic activity (UOA)	0
Baseline contract value	£109,035.43

ACCESS*





ACTIVITY



	Adjusted Scheduled Acti	vity (UDA)
Month	2018	2019
April	0	100
May	256	480
June	579	652
July	962	1,021
August	1,373	1,248
September	1,562	1,534
October	1,879	1,845
November	2,277	2,184
December	2,497	2,404
January	2,757	2,764
February	3,182	3,097
March	3,611	3,487
April	3,830	3,746
May	3,830	3,746
June	3,830	3,746

QUALITY						
	Quantity	Base Number	Contract	AT	Region	England
% of FP17s for the same patient ID Re-attending within 3 months - Children	36	510	7.1%	9.8%	11.5%	11.8%
% of FP17s for the same patient ID Re-attending within 3 months - Adults	209	1,557	13.4%	14.8%	15.2%	15.7%
% of FP17s for the same patient ID Re-attending between 3 & 9 months - Children	241	510	47.3%	53.3%	60.2%	58.9%
% of FP17s for the same patient ID Re-attending between 3 & 9 months - Adults	775	1,557	49.8%	47.6%	51.8%	50.8%
% of FP17s for Band 1 Urgent Courses	80	1,584	5.1%	8.0%	8.1%	9.1%
% of FP17s Relating to Free Repair or Replacements	22	1,584	1.4%	0.7%	0.8%	0.8%
% of FP17s Relating to Continuations	37	1,584	2.3%	0.8%	0.9%	0.9%
% of Patients satisfied with the dentistry they have received	1	1	N/A	91.9%	92.7%	92.5%
% of Patients satisfied with the time they had to wait for an appointment	1	1	N/A	89.6%	87.4%	87.0%

^{*} This is based on patients treated on this contract for their most recent course of treatment.



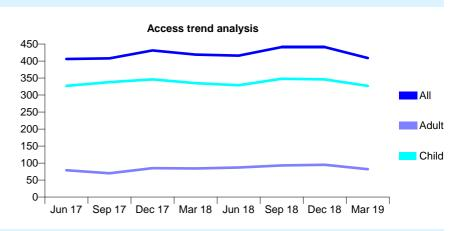
Q54 - Vital Signs At a Glance Contract Report for 943673/0001 - Year end March 2019

Name or company name	MISS H JAGPAL	
Contract type name	GDS Contract	
Purpose of contract	General	
Contract start date	03/07/2009	
Contract end date		

18/19 Contracted general activity (UDA)	826
Carry forward general activity (UDA)	0
18/19 Contracted orthodontic activity (UOA)	0
Carry forward orthodontic activity (UOA)	0
Baseline contract value	£19,857.08

ACCESS*

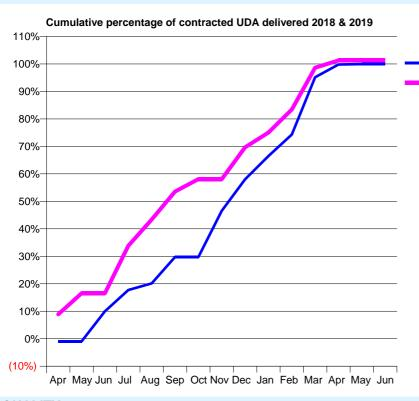
Patients seen in 24 months	Total	Change since previous quarter
Quarter ending March 2018	419	
Quarter ending June 2018	416	\rightarrow
Quarter ending September 2018	441	1
Quarter ending December 2018	441	\rightarrow
Quarter ending March 2019	409	1
Variance since March 2018	(2.4%)	Ţ



2018

2019

ACTIVITY



Adjusted Scheduled Activity (UDA)				
Month	2018	2019		
April	-8	73		
May	-8	137		
June	82	137		
July	146	280		
August	166	358		
September	245	442		
October	245	480		
November	385	480		
December	479	575		
January	549	620		
February	614	689		
March	786	815		
April	824	837		
May	825	837		
June	825	837		

QUALITY

407.11.1						
	Quantity	Base Number	Contract	AT	Region	England
% of FP17s for the same patient ID Re-attending within 3 months - Children	8	445	1.8%	9.8%	11.5%	11.8%
% of FP17s for the same patient ID Re-attending within 3 months - Adults	4	70	5.7%	14.8%	15.2%	15.7%
% of FP17s for the same patient ID Re-attending between 3 & 9 months - Children	276	445	62.0%	53.3%	60.2%	58.9%
% of FP17s for the same patient ID Re-attending between 3 & 9 months - Adults	35	70	50.0%	47.6%	51.8%	50.8%
% of FP17s for Band 1 Urgent Courses	23	505	4.6%	8.0%	8.1%	9.1%
% of FP17s Relating to Free Repair or Replacements	0	505	0.0%	0.7%	0.8%	0.8%
% of FP17s Relating to Continuations	0	505	0.0%	0.8%	0.9%	0.9%
% of Patients satisfied with the dentistry they have received	0	0	N/A	91.9%	92.7%	92.5%
% of Patients satisfied with the time they had to wait for an appointment	0	0	N/A	89.6%	87.4%	87.0%

^{*} This is based on patients treated on this contract for their most recent course of treatment.



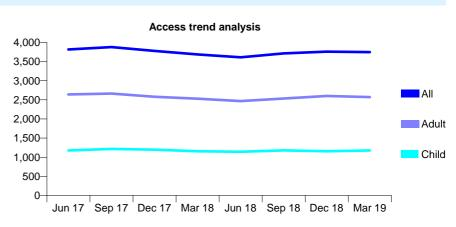
Q54 - Vital Signs At a Glance Contract Report for 944009/0001 - Year end March 2019

Name or company name	MR Z AFZAL
Contract type name	GDS Contract
Purpose of contract	General
Contract start date	01/04/2006
Contract end date	

18/19 Contracted general activity (UDA)	13,582
Carry forward general activity (UDA)	33
18/19 Contracted orthodontic activity (UOA)	0
Carry forward orthodontic activity (UOA)	0
Baseline contract value	£345,909.31

ACCESS*

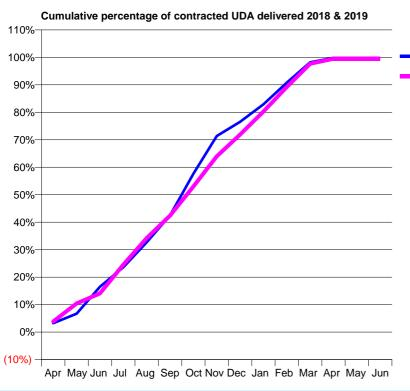
Patients seen in 24 months	Total	Change since previous quarter
Quarter ending March 2018	3,686	
Quarter ending June 2018	3,610	\
Quarter ending September 2018	3,713	1
Quarter ending December 2018	3,759	\rightarrow
Quarter ending March 2019	3,747	\rightarrow
Variance since March 2018	1.7%	\rightarrow



2018

2019

ACTIVITY



	Adjusted Scheduled Activ	ity (UDA)
Month	2018	2019
April	441	527
May	912	1,418
June	2,243	1,912
July	3,205	3,335
August	4,443	4,649
September	5,769	5,757
October	7,826	7,196
November	9,692	8,690
December	10,394	9,765
January	11,259	10,903
February	12,331	12,117
March	13,333	13,263
April	13,557	13,516
May	13,548	13,515
June	13,548	13,515

QUALITY

	Quantity	Base Number	Contract	AT	Region	England
% of FP17s for the same patient ID Re-attending within 3 months - Children	68	1,296	5.2%	9.8%	11.5%	11.8%
% of FP17s for the same patient ID Re-attending within 3 months - Adults	416	2,910	14.3%	14.8%	15.2%	15.7%
% of FP17s for the same patient ID Re-attending between 3 & 9 months - Children	503	1,296	38.8%	53.3%	60.2%	58.9%
% of FP17s for the same patient ID Re-attending between 3 & 9 months - Adults	1,097	2,910	37.7%	47.6%	51.8%	50.8%
% of FP17s for Band 1 Urgent Courses	596	4,190	14.2%	8.0%	8.1%	9.1%
% of FP17s Relating to Free Repair or Replacements	16	4,190	0.4%	0.7%	0.8%	0.8%
% of FP17s Relating to Continuations	5	4,190	0.1%	0.8%	0.9%	0.9%
% of Patients satisfied with the dentistry they have received	0	0	N/A	91.9%	92.7%	92.5%
% of Patients satisfied with the time they had to wait for an appointment	0	0	N/A	89.6%	87.4%	87.0%

^{*} This is based on patients treated on this contract for their most recent course of treatment.



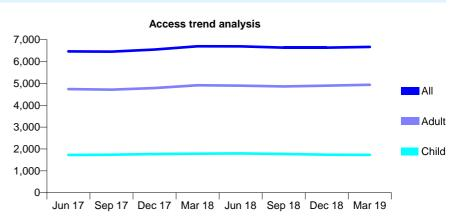
Q54 - Vital Signs At a Glance Contract Report for 944092/0001 - Year end March 2019

Name or company name	MISS SN CHAUDARY
Contract type name	GDS Contract
Purpose of contract	General
Contract start date	17/09/2010
Contract end date	

18/19 Contracted general activity (UDA)	18,528
Carry forward general activity (UDA)	-139
18/19 Contracted orthodontic activity (UOA)	0
Carry forward orthodontic activity (UOA)	0
Baseline contract value	£473,866.63

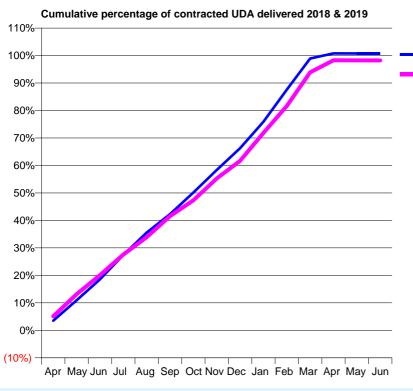
ACCESS*

Patients seen in 24 months	Total	Change since previous quarter
Quarter ending March 2018	6,697	
Quarter ending June 2018	6,692	\rightarrow
Quarter ending September 2018	6,631	\rightarrow
Quarter ending December 2018	6,632	\rightarrow
Quarter ending March 2019	6,666	\rightarrow
Variance since March 2018	(0.5%)	\rightarrow



2019

ACTIVITY



Adjusted Scheduled Act	ivity (UDA)
2018	2019
650	948
2,026	2,440
3,438	3,722
5,083	5,111
6,592	6,280
7,832	7,693
9,290	8,767
10,812	10,241
12,277	11,429
14,063	13,310
16,230	15,127
18,327	17,395
18,672	18,205
18,668	18,203
18,668	18,200
	2018 650 2,026 3,438 5,083 6,592 7,832 9,290 10,812 12,277 14,063 16,230 18,327 18,672 18,668

	Quantity	Base Number	Contract	AT	Region	England
% of FP17s for the same patient ID Re-attending within 3 months - Children	112	2,525	4.4%	9.8%	11.5%	11.8%
% of FP17s for the same patient ID Re-attending within 3 months - Adults	722	6,557	11.0%	14.8%	15.2%	15.7%
% of FP17s for the same patient ID Re-attending between 3 & 9 months - Children	1,694	2,525	67.1%	53.3%	60.2%	58.9%
% of FP17s for the same patient ID Re-attending between 3 & 9 months - Adults	4,179	6,557	63.7%	47.6%	51.8%	50.8%
% of FP17s for Band 1 Urgent Courses	462	9,227	5.0%	8.0%	8.1%	9.1%
% of FP17s Relating to Free Repair or Replacements	73	9,227	0.8%	0.7%	0.8%	0.8%
% of FP17s Relating to Continuations	40	9,227	0.4%	0.8%	0.9%	0.9%
% of Patients satisfied with the dentistry they have received	1	2	N/A	91.9%	92.7%	92.5%
% of Patients satisfied with the time they had to wait for an appointment	2	2	N/A	89.6%	87.4%	87.0%

^{*} This is based on patients treated on this contract for their most recent course of treatment.



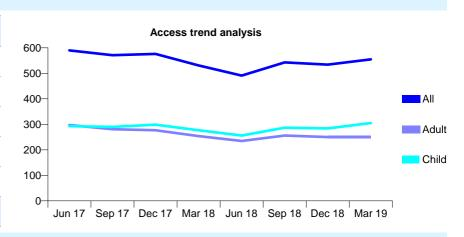
Q54 - Vital Signs At a Glance Contract Report for 946303/0001 - Year end March 2019

Name or company name	MR E ACHEAMPONG
Contract type name	GDS Contract
Purpose of contract	General and Orthodontic
Contract start date	01/04/2006
Contract and date	

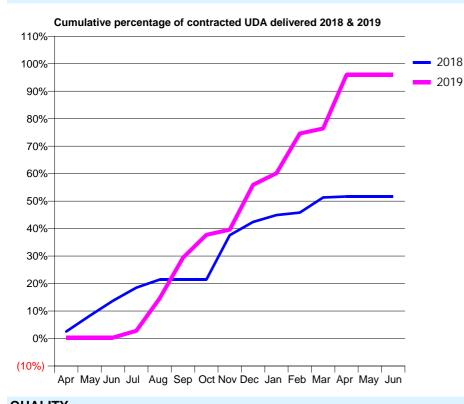
18/19 Contracted general activity (UDA)	1,810
Carry forward general activity (UDA)	0
18/19 Contracted orthodontic activity (UOA)	642
Carry forward orthodontic activity (UOA)	20
Baseline contract value	£87,919.09

ACCESS*

Patients seen in 24 months	Total	Change since previous quarter
Quarter ending March 2018	531	
Quarter ending June 2018	491	1
Quarter ending September 2018	543	1
Quarter ending December 2018	534	1
Quarter ending March 2019	555	1
Variance since March 2018	4.5%	1



ACTIVITY



	Adjusted Scheduled Activit	y (UDA)
Month	2018	2019
April	46	6
May	149	6
June	248	6
July	335	51
August	388	265
September	388	532
October	388	683
November	681	717
December	768	1,012
January	813	1,089
February	829	1,350
March	929	1,383
April	935	1,737
Мау	935	1,737
June	935	1,737

QUALITY						
	Quantity	Base Number	Contract	AT	Region	England
% of FP17s for the same patient ID Re-attending within 3 months - Children	24	517	4.6%	9.8%	11.5%	11.8%
% of FP17s for the same patient ID Re-attending within 3 months - Adults	31	345	9.0%	14.8%	15.2%	15.7%
% of FP17s for the same patient ID Re-attending between 3 & 9 months - Children	252	517	48.7%	53.3%	60.2%	58.9%
% of FP17s for the same patient ID Re-attending between 3 & 9 months - Adults	174	345	50.4%	47.6%	51.8%	50.8%
% of FP17s for Band 1 Urgent Courses	25	776	3.2%	8.0%	8.1%	9.1%
% of FP17s Relating to Free Repair or Replacements	0	776	0.0%	0.7%	0.8%	0.8%
% of FP17s Relating to Continuations	1	776	0.1%	0.8%	0.9%	0.9%
% of Patients satisfied with the dentistry they have received	0	0	N/A	91.9%	92.7%	92.5%
% of Patients satisfied with the time they had to wait for an appointment	0	0	N/A	89.6%	87.4%	87.0%

^{*} This is based on patients treated on this contract for their most recent course of treatment.

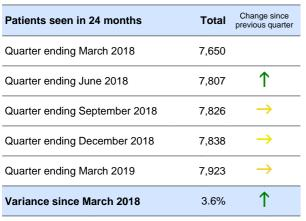


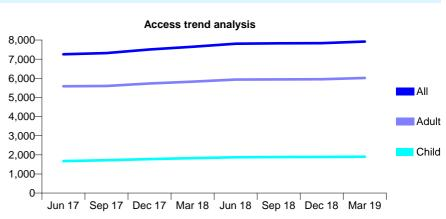
Q54 - Vital Signs At a Glance Contract Report for 960128/0002 - Year end March 2019

Name or company name	MR Z SACRANIE
Contract type name	GDS Contract
Purpose of contract	General
Contract start date	01/11/2006
Contract end date	

18/19 Contracted general activity (UDA)	18,821
Carry forward general activity (UDA)	649
18/19 Contracted orthodontic activity (UOA)	0
Carry forward orthodontic activity (UOA)	0
Baseline contract value	£427,876.75

ACCESS*

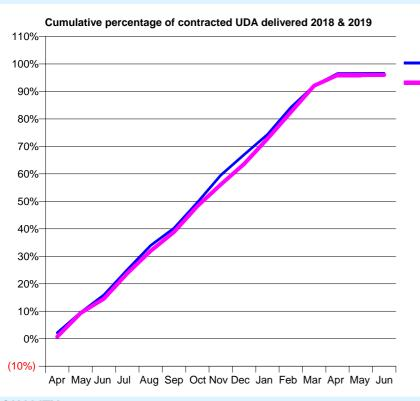




2018

2019

ACTIVITY



Adjusted Scheduled Activity (UDA)					
Month	2018	2019			
April	409	138			
May	1,796	1,756			
June	3,003	2,741			
July	4,728	4,484			
August	6,386	6,019			
September	7,568	7,311			
October	9,333	9,084			
November	11,202	10,558			
December	12,604	11,967			
January	13,986	13,695			
February	15,838	15,512			
March	17,329	17,325			
April	18,160	18,059			
May	18,167	18,056			
June	18,171	18,062			

QUALITY

	Quantity	Base Number	Contract	AT	Region	England
% of FP17s for the same patient ID Re-attending within 3 months - Children	219	2,874	7.6%	9.8%	11.5%	11.8%
% of FP17s for the same patient ID Re-attending within 3 months - Adults	1,151	8,374	13.7%	14.8%	15.2%	15.7%
% of FP17s for the same patient ID Re-attending between 3 & 9 months - Children	1,807	2,874	62.9%	53.3%	60.2%	58.9%
% of FP17s for the same patient ID Re-attending between 3 & 9 months - Adults	4,575	8,374	54.6%	47.6%	51.8%	50.8%
% of FP17s for Band 1 Urgent Courses	925	10,453	8.8%	8.0%	8.1%	9.1%
% of FP17s Relating to Free Repair or Replacements	69	10,453	0.7%	0.7%	0.8%	0.8%
% of FP17s Relating to Continuations	36	10,453	0.3%	0.8%	0.9%	0.9%
% of Patients satisfied with the dentistry they have received	3	3	N/A	91.9%	92.7%	92.5%
% of Patients satisfied with the time they had to wait for an appointment	3	3	N/A	89.6%	87.4%	87.0%

^{*} This is based on patients treated on this contract for their most recent course of treatment.



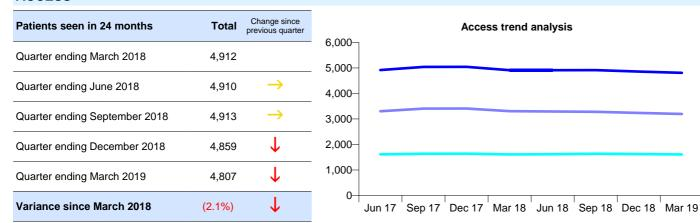
Child

Q54 - Vital Signs At a Glance Contract Report for 960934/0002 - Year end March 2019

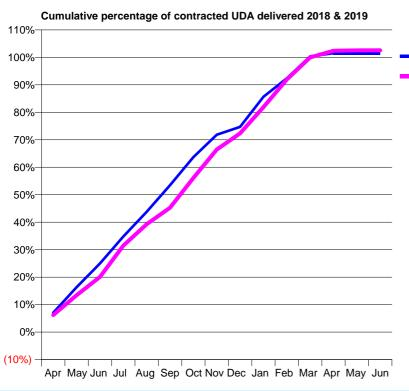
Name or company name	MRS J DHERI
Contract type name	GDS Contract
Purpose of contract	General
Contract start date	19/06/2006
Contract end date	

18/19 Contracted general activity (UDA)	12,396
Carry forward general activity (UDA)	-184
18/19 Contracted orthodontic activity (UOA)	0
Carry forward orthodontic activity (UOA)	0
Baseline contract value	£329,792.68

ACCESS*



ACTIVITY



Adjusted Scheduled Activity (UDA)				
Month	2018	2019		
April	877	770		
May	2,030	1,667		
June	3,096	2,489		
July	4,311	3,899		
August	5,428	4,867		
September	6,624	5,612		
October	7,892	6,952		
November	8,902	8,235		
December	9,257	8,965		
January	10,613	10,150		
February	11,446	11,398		
March	12,436	12,391		
April	12,581	12,690		
May	12,581	12,707		
June	12,581	12,711		

QUALITY

QO/LETT						
	Quantity	Base Number	Contract	AT	Region	England
% of FP17s for the same patient ID Re-attending within 3 months - Children	96	2,543	3.8%	9.8%	11.5%	11.8%
% of FP17s for the same patient ID Re-attending within 3 months - Adults	461	4,455	10.3%	14.8%	15.2%	15.7%
% of FP17s for the same patient ID Re-attending between 3 & 9 months - Children	1,803	2,543	70.9%	53.3%	60.2%	58.9%
% of FP17s for the same patient ID Re-attending between 3 & 9 months - Adults	2,723	4,455	61.1%	47.6%	51.8%	50.8%
% of FP17s for Band 1 Urgent Courses	353	7,138	4.9%	8.0%	8.1%	9.1%
% of FP17s Relating to Free Repair or Replacements	29	7,138	0.4%	0.7%	0.8%	0.8%
% of FP17s Relating to Continuations	18	7,138	0.3%	0.8%	0.9%	0.9%
% of Patients satisfied with the dentistry they have received	0	0	N/A	91.9%	92.7%	92.5%
% of Patients satisfied with the time they had to wait for an appointment	0	0	N/A	89.6%	87.4%	87.0%

2018

2019

^{*} This is based on patients treated on this contract for their most recent course of treatment.

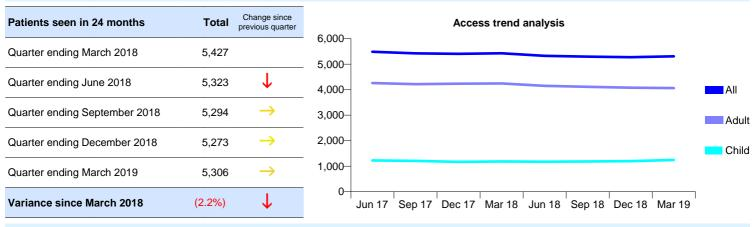


Q54 - Vital Signs At a Glance Contract Report for 968811/0001 - Year end March 2019

Name or company name	MR D CHACKO
Contract type name	GDS Contract
Purpose of contract	General
Contract start date	01/04/2014
Contract end date	

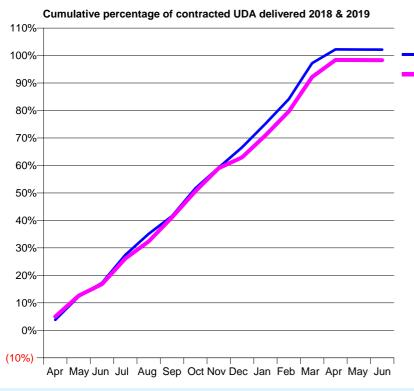
18/19 Contracted general activity (UDA)	16,500
Carry forward general activity (UDA)	-330
18/19 Contracted orthodontic activity (UOA)	0
Carry forward orthodontic activity (UOA)	0
Baseline contract value	£425,615.24

ACCESS*



2019

ACTIVITY



Adjusted Scheduled Activity (UDA)					
2018	2019				
625	825				
2,023	2,082				
2,850	2,772				
4,529	4,310				
5,792	5,343				
6,861	6,779				
8,525	8,352				
9,775	9,740				
10,988	10,389				
12,406	11,710				
13,883	13,144				
16,041	15,208				
16,866	16,236				
16,857	16,232				
16,855	16,219				
	2018 625 2,023 2,850 4,529 5,792 6,861 8,525 9,775 10,988 12,406 13,883 16,041 16,866 16,857				

	Quantity	Base Number	Contract	AT	Region	England
% of FP17s for the same patient ID Re-attending within 3 months - Children	110	1,751	6.3%	9.8%	11.5%	11.8%
% of FP17s for the same patient ID Re-attending within 3 months - Adults	679	5,454	12.4%	14.8%	15.2%	15.7%
% of FP17s for the same patient ID Re-attending between 3 & 9 months - Children	1,057	1,751	60.4%	53.3%	60.2%	58.9%
% of FP17s for the same patient ID Re-attending between 3 & 9 months - Adults	3,223	5,454	59.1%	47.6%	51.8%	50.8%
% of FP17s for Band 1 Urgent Courses	381	7,273	5.2%	8.0%	8.1%	9.1%
% of FP17s Relating to Free Repair or Replacements	97	7,273	1.3%	0.7%	0.8%	0.8%
% of FP17s Relating to Continuations	34	7,273	0.5%	0.8%	0.9%	0.9%
% of Patients satisfied with the dentistry they have received	0	0	N/A	91.9%	92.7%	92.5%
% of Patients satisfied with the time they had to wait for an appointment	0	0	N/A	89.6%	87.4%	87.0%

^{*} This is based on patients treated on this contract for their most recent course of treatment.



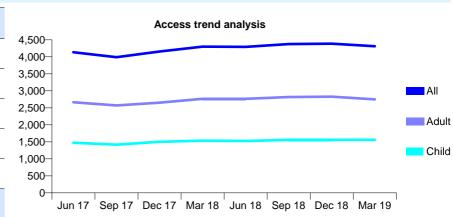
Q54 - Vital Signs At a Glance Contract Report for 976989/0001 - Year end March 2019

Name or company name	MR SS SOHAL
Contract type name	GDS Contract
Purpose of contract	General
Contract start date	23/11/2013
Contract end date	

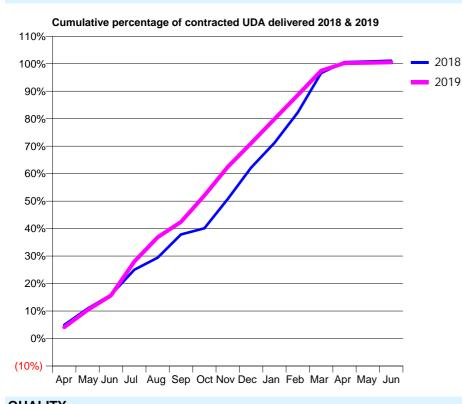
18/19 Contracted general activity (UDA)	12,884
Carry forward general activity (UDA)	-139
18/19 Contracted orthodontic activity (UOA)	0
Carry forward orthodontic activity (UOA)	0
Baseline contract value	£350,142.52

ACCESS*





ACTIVITY



	Adjusted Scheduled Activity (UDA)				
Month	2018	2019			
April	636	529			
May	1,404	1,337			
June	2,047	2,019			
July	3,225	3,606			
August	3,792	4,749			
September	4,878	5,469			
October	5,169	6,704			
November	6,543	8,047			
December	8,008	9,154			
January	9,173	10,291			
February	10,600	11,417			
March	12,448	12,554			
April	12,958	12,913			
May	12,985	12,926			
June	13,023	12,950			

QUALITY						
	Quantity	Base Number	Contract	AT	Region	England
% of FP17s for the same patient ID Re-attending within 3 months - Children	94	2,045	4.6%	9.8%	11.5%	11.8%
% of FP17s for the same patient ID Re-attending within 3 months - Adults	399	3,116	12.8%	14.8%	15.2%	15.7%
% of FP17s for the same patient ID Re-attending between 3 & 9 months - Children	1,193	2,045	58.3%	53.3%	60.2%	58.9%
% of FP17s for the same patient ID Re-attending between 3 & 9 months - Adults	1,404	3,116	45.1%	47.6%	51.8%	50.8%
% of FP17s for Band 1 Urgent Courses	396	5,122	7.7%	8.0%	8.1%	9.1%
% of FP17s Relating to Free Repair or Replacements	14	5,122	0.3%	0.7%	0.8%	0.8%
% of FP17s Relating to Continuations	55	5,122	1.1%	0.8%	0.9%	0.9%
% of Patients satisfied with the dentistry they have received	1	1	N/A	91.9%	92.7%	92.5%
% of Patients satisfied with the time they had to wait for an appointment	0	1	N/A	89.6%	87.4%	87.0%

^{*} This is based on patients treated on this contract for their most recent course of treatment.

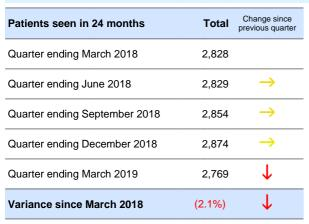


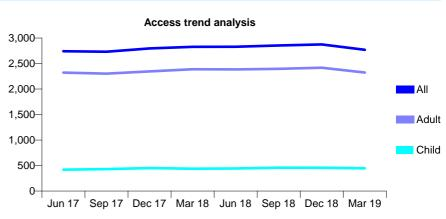
Q54 - Vital Signs At a Glance Contract Report for 993956/0001 - Year end March 2019

Name or company name	SM Bentley Dental Practice	
Contract type name	GDS Contract	
Purpose of contract	General	
Contract start date	01/04/2006	
Contract end date		

18/19 Contracted general activity (UDA)	7,816
Carry forward general activity (UDA)	20
18/19 Contracted orthodontic activity (UOA)	0
Carry forward orthodontic activity (UOA)	0
Baseline contract value	£170,421.43

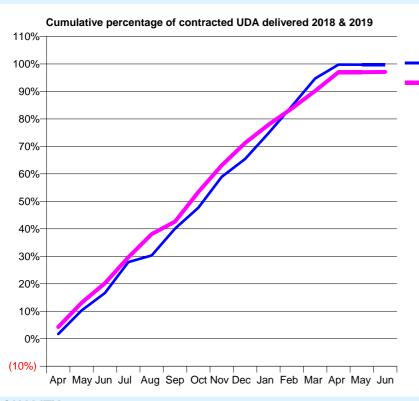
ACCESS*





2018

ACTIVITY



	Adjusted Scheduled Activity (UDA)				
Month	2018	2019			
April	134	333			
May	805	1,024			
June	1,303	1,579			
July	2,181	2,317			
August	2,368	2,976			
September	3,131	3,332			
October	3,729	4,173			
November	4,606	4,932			
December	5,111	5,567			
January	5,845	6,086			
February	6,614	6,551			
March	7,401	7,046			
April	7,796	7,580			
May	7,795	7,580			
June	7,795	7,587			

	Quantity	Base Number	Contract	AT	Region	England
% of FP17s for the same patient ID Re-attending within 3 months - Children	33	582	5.7%	9.8%	11.5%	11.8%
% of FP17s for the same patient ID Re-attending within 3 months - Adults	425	3,111	13.7%	14.8%	15.2%	15.7%
% of FP17s for the same patient ID Re-attending between 3 & 9 months - Children	313	582	53.8%	53.3%	60.2%	58.9%
% of FP17s for the same patient ID Re-attending between 3 & 9 months - Adults	1,613	3,111	51.8%	47.6%	51.8%	50.8%
% of FP17s for Band 1 Urgent Courses	120	3,772	3.2%	8.0%	8.1%	9.1%
% of FP17s Relating to Free Repair or Replacements	54	3,772	1.4%	0.7%	0.8%	0.8%
% of FP17s Relating to Continuations	50	3,772	1.3%	0.8%	0.9%	0.9%
% of Patients satisfied with the dentistry they have received	1	1	N/A	91.9%	92.7%	92.5%
% of Patients satisfied with the time they had to wait for an appointment	1	1	N/A	89.6%	87.4%	87.0%

^{*} This is based on patients treated on this contract for their most recent course of treatment.