

How to download your profile in the current NHS Jobs service user guide

This user guide gives you instructions for how to download your profile in the current NHS Jobs service.

To download your profile, you must:

- have an account to log in
- · previously applied for a job and saved your application form as your profile

Contents

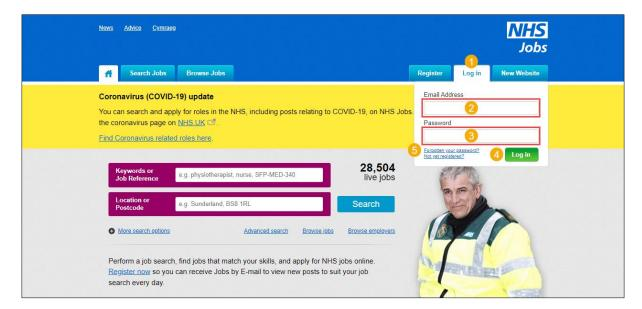
<u>How to download your profile in the current NHS Jobs service user </u>	<u>guide1</u>
Log in	
My Profile	
Download my profile	

Log in

This page gives you instructions for how to log in to the current NHS Jobs service.

Important: You must have an account to log in to the current NHS Jobs service. The website address is https://www.jobs.nhs.uk/.

- 1. Select the 'Log in' tab.
- 2. In the Email Address box, enter the details.
- 3. In the Password box, enter the details.
- **4.** Select the 'Log in' button or
- **5.** Select the 'Forgotton your password? link.



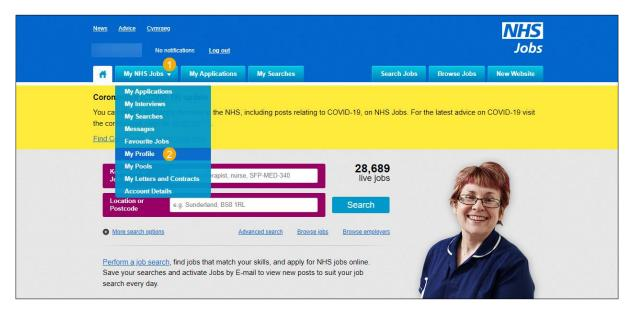
Tip: If you've reset your password, follow steps 1 to 4.

My Profile

This page gives you instructions for how to access your profile.

Important: You must have an account to log in, previously applied for a job and saved your application form as your profile.

- 1. Select the 'My NHS Jobs' tab.
- 2. Select the 'My Profile' option.

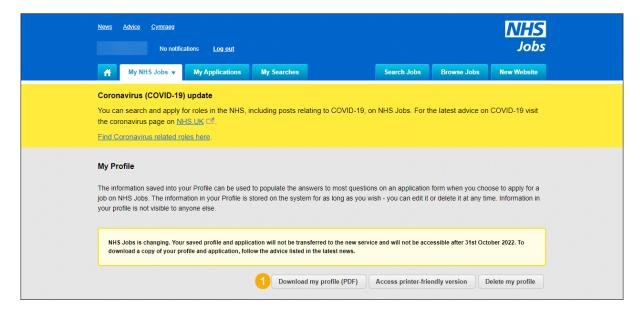


Download my profile

This page gives you instructions for how to download a copy of your profile.

Important: Your data is downloaded in a portable document format (PDF) file. You'll need to keep this for your own records.

1. Select the 'Download my profile (PDF)' button.



Tip: To find out more information, go to a user guide or video from the '**Moving to the new NHS Jobs service**' section of the 'NHS Jobs' webpage.

You've downloaded your profile in the current NHS Jobs service and reached the end of this user guide.